

New York Rangers

Game Notes



Team Media Notes Now Are Available at End of Document

Th	u, Nov 9, 2023	3											N	HL	Gar	ne #′	196
Tea	ew York Range am Game: 13 me Game: 5	3 -	1 - 0	- 1 ((Hoi (Roa		ots)		Te	am	nesota Wild Game: 13 Game: 7		3 - 2	2 - 1	2 (' (Hon (Roa		ts)	
#	Goalie	GP	W	L	OT		SV%	#		Goalie		GP	W	L	OT		SV%
31	Igor Shesterkin	8	6	2	0	2.36	.913	29		Marc-Andre Fleury		6	3	2	1	2.69	.899
32	Jonathan Quick	5	3	0	1	1.77	.935	32		Filip Gustavsson		7	2	3	1	4.89	.871
33	Dylan Garand	-	-	-	-	-	-										
70	Louis Domingue	-	-	-	-	-	-										
# F	P Skater	GP	G	Α	Ρ	+/-	PIM	#	Ρ	Skater		GP	G	Α	Ρ	+/-	PIM
4 C	Braden Schneide	er 12	1	2	3	-2	4	4	D	Jon Merrill		10	0	2	2	0	6
6 C) Zac Jones	3	0	1	1	-3	0	5	D	Jake Middleton		12	2	6	8	-6	10
8 C		12	1	3	4	2	18	6		Dakota Mermis		10	2	3	5	0	21
10 L		12	7	13	20	2	4	_7		Brock Faber		12	1	4	5	7	4
12 C		12	0	0	0	-1	0	10		Vinni Lettieri		7	1	0	1	-2	2
	 Alexis Lafrenière 	12	4	2	6	1	2	12		Matt Boldy		5	1	5	6	2	6
14 C		-	-	-	-	-	-			Joel Eriksson Ek		12	7	6	13	3	20
	C Vincent Trochec		3	4	7	-1	15	17		Marcus Foligno		12	2	4	6	4	11
	R Blake Wheeler	12	0	1	1	-4	8			Nic Petan		-	-	-	-	-	-
20 L		12	9	3	12	4	6	20		Pat Maroon		12	2	7	9	3	11
21 C			0	1	1	0	14			Brandon Duhaime		12	2	0	2	-1	12
	R Kaapo Kakko	12	1	1	2	2	2			Marco Rossi		12	5	2	7	1	2
	Jimmy Vesey	10	1	2	3	2	2			Zach Bogosian		4	0	0	0	0	0
50 L		12	3	1	4	2	6			Jonas Brodin		12	1	5	6	10	2
	Ryan Lindgren	1112	0	1	1	-2	6		-	Connor Dewar		12	2	1	3	-4	6
56 E		12	3	5	8	5	6			Mats Zuccarello		12	3	10	13	-4	4
	C Tyler Pitlick	4	0	1	1	0	0			Ryan Hartman		12 4	7	3	10	3	10
79 E 93 C		<u> </u>	1	6 8	7	5	8			Daemon Hunt Frederick Gaudreau		 6	0	0	0	-2	0
93 C		12	2	0	10	5	4			Marcus Johansson		12	1	7	8	2	0
								90		Kirill Kaprizov		12	4	8	12	-6	2
										· · · · · · · · · · · · · · · · · · ·		12	4	0			
	dent, General Man	ager, and				Chris	Drury			& Governor					(Craig L	
	nate Governor tant General Mana	aor ond				Dyon	Martin			ent of Hockey Opera							Guerin
Gene	ral Manager, Hartfo	ord Wolf Pack				куап	watun			nt General Manager						hris O	
	Coach				Pe	ter Lav	violette			Coach		E a a a		0		Dean E	
	ciate Head Coach				-		ousley	Ass	ista	nt Coaches						Soalter	
Assis	tant Coaches	Mich	nael	Peca			e, Kyle									King,	
			_			(Head						F	Èlum	ıb (Vi	ideo)	, Bob \	Noods
						, Sam											
		۵llai					Benoit ristian										
		7 4101		Joun	Н	mura ((Skills)										
Tonia	ht's Officials																
Refere		Francois S	tt au	rent /		rd Dww	or (10)	Lines	ner	eone	Kilian	McNam	nara (03) 1	ulien I	ournice	(56)
Super			Lau	(C	<i>.</i> , 00	a Dwye		Video			TindH	monuall	ιαια (50), J		s McKie	• •
Ntl. Ar								TUC		490					Com		
	otes Standby Official.																
	,																
	y's Schedule YI @ BOS : 7:00	SEA @ COL : 7:00		Α.			7.00	N	/INI	@ NYR : 7:00	VAN @ OTT	. 7.00	1	^		STL : 7:	00
	HI @ TBL : 7:00	-				DET : T				-	EDM @ SJS			A	RI W	JIL . /:	00
0		NSH @ WPG : 7:00		L	n u	2 CBJ : 7	.30	<u> </u>	-11	@ LAK : 7:30	LDINI @ 515	. 1.30					

New York Rangers: Roster

-	ive (23 Players)					
#	Name	Pos	Ht.	Wt.	Born	Birthplace
4	Braden Schneider	D	6' 3"	211	Sep 20, 2001	Prince Albert, SK, CAN
6	Zac Jones	D	5' 10"	176	Oct 18, 2000	Richmond, VA, USA
8	Jacob Trouba	D	6' 3"	209	Feb 26, 1994	Rochester, MI, USA
10	Artemi Panarin	L	6' 0"	175	Oct 30, 1991	Korkino, RUS
12	Nick Bonino	С	6' 1"	198	Apr 20, 1988	Hartford, CT, USA
13	Alexis Lafrenière	L	6' 1"	194	Oct 11, 2001	St-Eustache, QC, CAN
14	Connor Mackey	D	6' 3"	204	Sep 12, 1996	Tower Lakes, IL, USA
16	Vincent Trocheck	С	5' 11"	187	Jul 11, 1993	Pittsburgh, PA, USA
17	Blake Wheeler	R	6' 5"	222	Aug 31, 1986	Plymouth, MN, USA
20	Chris Kreider	L	6' 3"	233	Apr 30, 1991	Boxford, MA, USA
21	Barclay Goodrow	С	6' 2"	209	Feb 26, 1993	Toronto, ON, CAN
24	Kaapo Kakko	R	6' 2"	205	Feb 13, 2001	Turku, FIN
26	Jimmy Vesey	L	6' 2"	200	May 26, 1993	Boston, MA, USA
31	Igor Shesterkin	G	6' 1"	197	Dec 30, 1995	Moscow, RUS
32	Jonathan Quick	G	6' 1"	215	Jan 21, 1986	Milford, CT, USA
33	Dylan Garand	G	6' 3"	177	Jun 7, 2002	Victoria, BC, CAN
50	Will Cuylle	L	6' 3"	210	Feb 5, 2002	Toronto, ON, CAN
55	Ryan Lindgren	D	6' 0"	193	Feb 11, 1998	Burnsville, MN, USA
56	Erik Gustafsson	D	6' 1"	189	Mar 14, 1992	Nynashamn, SWE
70	Louis Domingue	G	6' 3"	209	Mar 6, 1992	St-Hyacinthe, QC, CAN
71	Tyler Pitlick	С	6' 2"	199	Nov 1, 1991	Minneapolis, MN, USA
79	K'Andre Miller	D	6' 5"	210	Jan 21, 2000	St. Paul, MN, USA
93	Mika Zibanejad	С	6' 2"	201	Apr 18, 1993	Stockholm, SWE
	23 Players Total	Avg:	6' 1"	201	Age: 28.7	

185

208

Feb 17, 1998

Sep 5, 1999

Injured Reserve List (2 Players)

Artemi Panarin (2 Games / 2 Goals) Chris Kreider (4 Games / 4 Goals)

23	Adam Fox
72	Filip Chytil

Goal Streaks

Assist Streaks

D C 5' 11"

6' 2"

Erik Gustafsson (2 Games / 3 Assists) Alexis Lafrenière (2 Games / 2 Assists) Artemi Panarin (7 Games / 9 Assists) Point Streaks

Jericho, NY, USA

Kromeriz, CZE

Chris Kreider (5 Games / 4-2-6) Vincent Trocheck (2 Games / 2-1-3) Will Cuylle (3 Games / 2-1-3) Alexis Lafrenière (2 Games / 0-2-2) Erik Gustafsson (2 Games / 1-3-4) Artemi Panarin (12 Games / 7-13-20)

Minnesota Wild: Roster

Acti	ive (23 Players)					
#	Name	Pos	Ht.	Wt.	Born	Birthplace
4	Jon Merrill	D	6' 3"	204	Feb 3, 1992	Oklahoma City, OK, USA
5	Jake Middleton	D	6' 3"	219	Jan 2, 1996	Wainwright, AB, CAN
6	Dakota Mermis	D	6' 0"	195	Jan 5, 1994	Alton, IL, USA
7	Brock Faber	D	6' 1"	200	Aug 22, 2002	Maple Grove, MN, USA
10	Vinni Lettieri	С	5' 10"	184	Feb 6, 1995	Excelsior, MN, USA
12	Matt Boldy	L	6' 2"	201	Apr 5, 2001	Milford, MA, USA
14	Joel Eriksson Ek	С	6' 3"	207	Jan 29, 1997	Karlstad, SWE
17	Marcus Foligno	L	6' 3"	226	Aug 10, 1991	Buffalo, NY, USA
19	Nic Petan	С	5' 9"	175	Mar 22, 1995	Delta, BC, CAN
20	Pat Maroon	L	6' 3"	234	Apr 23, 1988	St. Louis, MO, USA
21	Brandon Duhaime	R	6' 2"	200	May 22, 1997	Coral Springs, FL, USA
23	Marco Rossi	С	5' 9"	182	Sep 23, 2001	Feldkirch, AUT
24	Zach Bogosian	D	6' 3"	231	Jul 15, 1990	Massena, NY, USA
25	Jonas Brodin	D	6' 2"	196	Jul 12, 1993	Karlstad, SWE
26	Connor Dewar	С	5' 10"	183	Jun 26, 1999	The Pas, MB, CAN
29	Marc-Andre Fleury	G	6' 2"	185	Nov 28, 1984	Sorel, QC, CAN
32	Filip Gustavsson	G	6' 2"	184	Jun 7, 1998	Skelleftea, SWE
36	Mats Zuccarello	R	5' 8"	181	Sep 1, 1987	Oslo, NOR
38	Ryan Hartman	R	6' 0"	197	Sep 20, 1994	Hilton Head Island, SC, USA
48	Daemon Hunt	D	6' 1"	201	May 15, 2002	Brandon, MB, CAN
89	Frederick Gaudreau	С	6' 0"	184	May 1, 1993	Bromont, QC, CAN
90	Marcus Johansson	С	6' 1"	203	Oct 6, 1990	Landskrona, SWE
97	Kirill Kaprizov	L	5' 10"	202	Apr 26, 1997	Novokuznetsk, RUS
	23 Players Total	Avg:	6' 0"	198	Age: 28.8	

Injured Reserve List (2 Players) 33 Alex Goligoski D 5' 11" 173 Jul 30, 1985 Grand Rapids, MN, USA 46 Jared Spurgeon D 5' 9" 166 Nov 29, 1989 Edmonton, AB, CAN

Goal Streaks Joel Eriksson Ek (2 Games / 2 Goals)

Assist Streaks

Mats Zuccarello (3 Games / 3 Assists) Matt Boldy (3 Games / 4 Assists) Brock Faber (2 Games / 2 Assists) Marcus Johansson (2 Games / 2 Assists)

Point Streaks

Marcus Johansson (2 Games / 0-2-2) Matt Boldy (3 Games / 0-4-4) Mats Zuccarello (3 Games / 1-3-4) Joel Eriksson Ek (2 Games / 2-1-3) Brock Faber (2 Games / 0-2-2) Kirill Kaprizov (3 Games / 2-1-3)

New York Rangers: Season Statistics

Pos	#	Skater	GP	G	Α	Р	+/-	PIM	PP	SH	GW	S	%	TOI/g	FO%	Hits	Blks
L	10	Artemi Panarin	12	7	13	20	2	4	1	0	1	44	15.9	19:02	0.0	1	0
L	20	Chris Kreider	12	9	3	12	4	6	6	1	2	33	27.3	18:37	29.4	12	4
D	23	Adam Fox	10	3	8	11	1	6	3	0	1	15	20.0	21:03	0.0	4	12
С	93	Mika Zibanejad	12	2	8	10	5	4	1	0	1	33	6.1	19:40	51.1	2	9
D	56	Erik Gustafsson	12	3	5	8	5	6	0	0	0	19	15.8	18:04	0.0	3	13
С	16	Vincent Trocheck	12	3	4	7	-1	15	2	0	1	20	15.0	19:32	63.0	20	11
D	79	K'Andre Miller	12	1	6	7	7	8	0	0	1	9	11.1	21:52	0.0	10	16
L	13	Alexis Lafrenière	12	4	2	6	1	2	1	0	0	18	22.2	16:03	31.8	5	2
С	72	Filip Chytil	10	0	6	6	0	4	0	0	0	22	0.0	15:55	43.3	4	4
L	50	Will Cuylle	12	3	1	4	2	6	0	0	1	13	23.1	12:36	33.3	30	1
D	8	Jacob Trouba	12	1	3	4	2	18	0	0	0	21	4.8	22:02	0.0	26	44
L	26	Jimmy Vesey	10	1	2	3	2	2	0	0	0	7	14.3	10:17	0.0	8	8
D	4	Braden Schneider	12	1	2	3	-2	4	0	0	0	12	8.3	16:03	0.0	18	24
R	24	Kaapo Kakko	12	1	1	2	2	2	0	0	1	16	6.2	15:05	0.0	0	3
D	6	Zac Jones	3	0	1	1	-3	0	0	0	0	7	0.0	12:53	0.0	1	1
С	71	Tyler Pitlick	4	0	1	1	0	0	0	0	0	3	0.0	10:23	50.0	6	3
С	21	Barclay Goodrow	11	0	1	1	0	14	0	0	0	4	0.0	11:19	64.7	20	6
D	55	Ryan Lindgren	11	0	1	1	-2	6	0	0	0	8	0.0	19:58	0.0	15	14
R	17	Blake Wheeler	12	0	1	1	-4	8	0	0	0	22	0.0	11:47	100.0	4	8
D	14	Connor Mackey	-	-	-	-	-	-	-	-	-	-	-	-	-	-	-
С	12	Nick Bonino	12	0	0	0	-1	0	0	0	0	4	0.0	11:21	57.9	3	36

#	Goaltender	GP	Min	GAA	W	L	ОТ	SO	GA	SVS	SV%	G	Α	PIM
31	Igor Shesterkin	8	457	2.36	6	2	0	0	18	188	.913	0	0	2
32	Jonathan Quick	5	271	1.77	3	0	1	1	8	116	.935	0	0	2
70	Louis Domingue	-	-	-	-	-	-	-	-	-	-	-	-	-

Minnesota Wild: Season Statistics

Pos	#	Skater	GP	G	Α	Р	+/-	PIM	PP	SH	GW	S	%	TOI/g	FO%	Hits	Blks
С	14	Joel Eriksson Ek	12	7	6	13	3	20	3	0	2	40	17.5	20:02	49.2	19	11
R	36	Mats Zuccarello	12	3	10	13	-4	4	0	0	0	33	9.1	18:27	28.6	2	11
L	97	Kirill Kaprizov	12	4	8	12	-6	2	3	0	1	49	8.2	21:54	0.0	3	6
R	38	Ryan Hartman	12	7	3	10	3	10	1	0	0	30	23.3	17:25	44.6	11	9
L	20	Pat Maroon	12	2	7	9	3	11	0	0	0	20	10.0	13:57	57.1	14	4
D	5	Jake Middleton	12	2	6	8	-6	10	0	0	0	12	16.7	18:49	0.0	12	23
С	90	Marcus Johansson	12	1	7	8	2	0	0	0	0	22	4.6	17:36	23.1	4	6
С	23	Marco Rossi	12	5	2	7	1	2	0	0	0	29	17.2	16:05	42.4	2	7
L	17	Marcus Foligno	12	2	4	6	4	11	0	0	0	13	15.4	14:55	33.3	40	6
L	12	Matt Boldy	5	1	5	6	2	6	0	0	0	12	8.3	18:31	40.0	1	2
D	25	Jonas Brodin	12	1	5	6	10	2	0	0	0	22	4.6	23:40	0.0	4	29
D	6	Dakota Mermis	10	2	3	5	0	21	0	0	0	9	22.2	15:54	0.0	5	15
D	7	Brock Faber	12	1	4	5	7	4	0	0	1	15	6.7	23:38	0.0	7	22
С	26	Connor Dewar	12	2	1	3	-4	6	0	1	0	11	18.2	10:26	41.0	15	5
R	21	Brandon Duhaime	12	2	0	2	-1	12	0	1	0	14	14.3	09:38	40.0	28	3
D	4	Jon Merrill	10	0	2	2	0	6	0	0	0	7	0.0	15:03	0.0	4	14
С	10	Vinni Lettieri	7	1	0	1	-2	2	0	0	0	8	12.5	10:00	66.7	6	2
С	19	Nic Petan	-	-	-	-	-	-	-	-	-	-	-	-	-	-	-
D	46	Jared Spurgeon	-	-	-	-	-	-	-	-	-	-	-	-	-	-	-
D	33	Alex Goligoski	2	0	0	0	-3	4	0	0	0	1	0.0	17:07	0.0	2	5
D	48	Daemon Hunt	4	0	0	0	0	0	0	0	0	2	0.0	07:10	0.0	1	5
С	89	Frederick Gaudreau	6	0	0	0	-2	0	0	0	0	9	0.0	14:53	47.5	3	1

#	Goaltender	GP	Min	GAA	W	L	ОТ	SO	GA	SVS	SV%	G	Α	PIM
29	Marc-Andre Fleury	6	357	2.69	3	2	1	0	16	143	.899	0	0	0
32	Filip Gustavsson	7	368	4.89	2	3	1	1	30	203	.871	0	0	0



NEW YORK

Minnesota Wild @ New York Rangers

Team Records

Last game: Tuesday at NY ISLANDERS (4-2 W) Tuesday vs DETROIT (3-5 W) Next game: Friday at BUFFALO Sunday vs COLUMBUS Overall record/streak: 5 - 5 - 2 / Won 2 9 - 2 - 1 / Won 1 Home record/streak: 3 - 2 - 1 / Won 1 3 - 1 - 0 / Won 2 Road record/streak: 2 - 3 - 1 / Won 1 6 - 1 - 1 / OT 1 Last 50 Games: 2 - 2 - 1 4 - 0 - 1 Last 10 Games: 2 - 2 - 1 4 - 0 - 1 -Cocl Games: 2 - 1 2 - 1 2 - 2 - 3 3 - 1 -1 -Cocl Games: 2 - 1 2 - 1 2 - 2 - 3 3 - 1 -1 -Cocl Games: 2 - 1 2 - 1 -Cocl Games: 2 - 1 1 - 2 -Cocl Games: 2 - 0 - 0		Minnesota Wild	New York Rangers
Overall record/streak: 5 - 5 - 2 / Won 2 9 - 2 - 1 / Won 1 Home record/streak: 3 - 2 - 1 / Won 1 3 - 1 - 0 / Won 2 Road record/streak: 2 - 3 - 1 / Won 1 6 - 1 - 1 / OT 1 Last 5 Games: 2 - 2 - 1 4 - 0 - 1 Last 10 Games: 4 - 4 - 2 8 - 1 - 1 1-Goal Games: 2 - 1 2 - 1 2-Goal Games: 2 - 1 2 - 1 2-Goal Games: 2 - 1 2 - 1 3-Goal Games: 2 - 1 2 - 1 3-Goal Games: 2 - 3 3 - 1 Scoring first: 3 - 1 - 1 7 - 1 - 0 4-0 - 1 2 - 1 2 - 1 Opponent scoring first: 2 - 4 - 1 2 - 1 - 0 Leading after 1 period: 2 - 0 - 0 4 - 0 - 1 Trailing after 2 periods: 2 - 0 - 0 5 - 0 - 1 Teal after 1 period: 2 - 1 - 0 2 - 0 Teal after 2 periods: 2 - 5 - 1 0 - 2 - 0 Tealing after 2 periods: 1 - 0 - 1 4 - 0 - 0 OT Record - This Season: 1 - 2 2 - 1 <	Last game:	Tuesday at NY ISLANDERS (4-2 W)	Tuesday vs DETROIT (3-5 W)
Home record/streak: 3 - 2 - 1 / Won 1 3 - 1 - 0 / Won 2 Road record/streak: 2 - 3 - 1 / Won 1 6 - 1 - 1 / OT 1 Last 5 Games: 2 - 2 - 1 4 - 0 - 1 Last 10 Games: 2 - 2 - 1 4 - 0 - 1 1-Goal Games: 1 - 1 - 2 4 - 0 - 1 2-Goal Games: 2 - 1 2 - 1 3-Goal Games: 2 - 3 3 - 1 Scoring first: 3 - 1 - 1 7 - 1 - 1 Opponent scoring first: 2 - 4 - 1 2 - 1 - 0 Leading after 1 period: 2 - 0 - 0 4 - 0 - 1 Trailing after 1 period: 2 - 0 - 0 4 - 0 - 1 Trailing after 1 period: 2 - 1 - 0 2 - 0 Ted after 1 period: 2 - 1 - 0 4 - 0 - 0 Leading after 2 periods: 2 - 0 - 0 5 - 0 - 1 Trailing after 2 periods: 2 - 0 - 0 5 - 0 - 1 OT Record - Franchise: 174 - 174 - 55 226 - 214 - 195 Shotobut Record - Franchise: 1 - 2 2 - 1 Outshooting opponent: 1 - 3 - 1 4 - 1 - 1 Outshototing opponen	Next game:	Friday at BUFFALO	Sunday vs COLUMBUS
Road record/streak: 2-3-1/Won1 6-1-1/OT1 Last 5 Games: 2-2-1 4-0-1 Last 10 Games: 4-4-2 8-1-1 1-Goal Games: 1-1-2 4-0-1 2-Goal Games: 2-1 2-1 3-Goal Games: 2-3 3-1 Scoring first: 3-1 7-1-1 Opponent scoring first: 2-4-1 2-1 Copponent scoring first: 2-4-1 2-1 Deponent scoring first: 2-4-1 2-1 Copponent scoring first: 2-4-1 2-1 Copponent scoring first: 2-4-1 2-1 Copponent scoring first: 2-0-0 4-0-1 Leading after 1 period: 2-0-0 4-0-1 Leading after 2 periods: 2-0-0 5-0-1 Leading after 2 periods: 2-0-1 0-2-0 Tiel after 2 periods: 1-0-1 4-0-0 OT Record - This Season: 1-2 2-1 OT Record - This Season: 1-1 0-1 Shootout Record - Franchise: 84-81 87-75	Overall record/streak:	5 - 5 - 2 / Won 2	9 - 2 - 1 / Won 1
Last 5 Games: 2 - 2 - 1 4 - 0 - 1 Last 10 Games: 4 - 4 - 2 8 - 1 - 1 1-Goal Games: 1 - 1 - 2 4 - 0 - 1 2-Goal Games: 2 - 1 2 - 1 3-Goal Games: 2 - 3 3 - 1 Scoring first: 3 - 1 - 1 7 - 1 - 1 Opponent scoring first: 2 - 4 - 1 2 - 1 - 0 Leading after 1 period: 2 - 0 - 0 4 - 0 - 1 Trailing after 1 period: 1 - 4 - 2 1 - 2 - 0 Ted after 1 period: 2 - 1 - 0 4 - 0 - 0 Leading after 1 period: 2 - 0 - 0 4 - 0 - 0 Trailing after 2 periods: 2 - 0 - 0 5 - 0 - 1 Trailing after 2 periods: 2 - 0 - 0 5 - 0 - 1 Trailing after 2 periods: 1 - 0 - 1 4 - 0 - 0 Trailing after 2 periods: 1 - 0 - 1 4 - 0 - 0 OT Record - This Season: 1 - 2 2 - 1 OT Record - Franchise: 1 - 1 - 1 0 - 1 Shootout Record - Franchise: 84 - 81 87 - 75 Outshooting opponent: 4 - 2 - 1 <th>Home record/streak:</th> <th>3 - 2 - 1 / Won 1</th> <th>3 - 1 - 0 / Won 2</th>	Home record/streak:	3 - 2 - 1 / Won 1	3 - 1 - 0 / Won 2
Last 10 Games: 4 - 4 - 2 8 - 1 - 1 1-Goal Games: 1 - 1 - 2 4 - 0 - 1 2-Goal Games: 2 - 1 2 - 1 3-Goal Games: 2 - 3 3 - 1 Scoring first: 3 - 1 7 - 1 - 1 Opponent scoring first: 2 - 4 - 1 2 - 1 - 0 Main and the end of the end	Road record/streak:	2 - 3 - 1 / Won 1	6 - 1 - 1 / OT 1
1-Goal Games: 1-1-2 4-0-1 2-Goal Games: 2-1 2-1 3-Goal Games: 2-3 3-1 Scoring first: 3-1-1 7-1-1 Opponent scoring first: 2-4-1 2-1-0 Leading after 1 period: 2-0-0 4-0-1 Trailing after 1 period: 1-4-2 1-2-0 Trailing after 1 period: 2-1-0 4-0-1 Leading after 1 period: 2-0-0 4-0-1 Trailing after 2 periods: 2-0-0 5-0-1 Trailing after 2 periods: 2-5-1 0-2-0 Trailing after 2 periods: 1-0-1 4-0-0 OT Record - This Season: 1-2 2-1 OT Record - This Season: 1-2 2-1 OT Record - This Season: 1-1 0-1 Shootout Record - This Season: 1-1 0-1 Shootout Record - Franchise: 84-81 87-75 Outshooting opponent: 4-2-1 5-1-0 Outshooting opponent: 1-3-1 4-1-1 Even shots: 0-0 0-0-0 vs. Attantic: 2-1-0 2-0-0	Last 5 Games:	2 - 2 - 1	4 - 0 - 1
2-Goal Games: 2-1 2-1 3-Goal Games: 2-3 3-1 Corring first: 3-1-1 7-1-1 Opponent scoring first: 2-4-1 2-1-0 Leading after 1 period: 2-0-0 4-0-1 Trailing after 1 period: 2-1-0 4-0-0 Leading after 1 period: 2-1-0 4-0-0 Trailing after 2 periods: 2-0-0 5-0-1 Trailing after 2 periods: 2-5-1 0-2-0 Trailing after 2 periods: 2-5-1 0-2-0 OT Record - This Season: 1-2 2-1 OT Record - This Season: 1-2 2-1 OT Record - This Season: 1-1 0-1 Shootout Record - This Season: 1-1 0-1 Shootout Record - This Season: 1-1 0-1 Outshot by opponent: 4-2-1 5-1-0 Outshot by opponent: 1-3-1 4-1-1 Even shots: 0-0-0 0-0-0 vs. Atlantic: 2-1-0 2-0-0 vs. Metropolitan: 2-3-2 1-1-0 vs. Central: 0-0-0 2-1-1	Last 10 Games:	4 - 4 - 2	8 - 1 - 1
3-Goal Games: 2 - 3 3 - 1 Scoring first: 3 - 1 - 1 7 - 1 - 1 Opponent scoring first: 2 - 4 - 1 2 - 1 - 0 Leading after 1 period: 2 - 0 - 0 4 - 0 - 1 Trailing after 1 period: 2 - 1 - 0 4 - 0 - 0 Leading after 1 period: 2 - 1 - 0 4 - 0 - 0 Leading after 2 periods: 2 - 0 - 0 5 - 0 - 1 Trailing after 2 periods: 2 - 0 - 0 5 - 0 - 1 Trailing after 2 periods: 2 - 5 - 1 0 - 2 - 0 Trailing after 2 periods: 1 - 0 - 1 4 - 0 - 0 OT Record - This Season: 1 - 2 2 - 1 OT Record - Franchise: 174 - 174 - 55 226 - 214 - 195 Shootout Record - Franchise: 1 - 1 0 - 1 Shootout Record - Franchise: 84 - 81 87 - 75 Outshooting opponent: 4 - 2 - 1 5 - 1 - 0 Outshot by opponent: 1 - 3 - 1 4 - 1 - 1 Even shots: 0 - 0 - 0 0 - 0 - 0 vs. Metropolitan: 2 - 3 - 2 1 - 1 - 0 vs. Metropol	1-Goal Games:	1 - 1 - 2	4 - 0 - 1
Scoring first: 3 - 1 - 1 7 - 1 - 1 Opponent scoring first: 2 - 4 - 1 2 - 1 - 0 Leading after 1 period: 2 - 0 - 0 4 - 0 - 1 Trailing after 1 period: 1 - 4 - 2 1 - 2 - 0 Tied after 1 period: 2 - 1 - 0 4 - 0 - 0 Leading after 2 periods: 2 - 0 - 0 5 - 0 - 1 Trailing after 2 periods: 2 - 5 - 1 0 - 2 - 0 Tied after 2 periods: 1 - 0 - 1 4 - 0 - 0 OT Record - This Season: 1 - 2 2 - 1 OT Record - Franchise: 174 - 174 - 55 226 - 214 - 195 Shootout Record - Franchise: 1 - 1 0 - 1 Shootout Record - Franchise: 84 - 81 87 - 75 Outshoting opponent: 4 - 2 - 1 5 - 1 - 0 Outshots by opponent: 1 - 3 - 1 4 - 1 - 1 Even shots: 0 - 0 - 0 0 - 0 - 0 vs. Matrict: 2 - 1 - 0 2 - 0 - 0 vs. EASTERN CONFERENCE: 4 - 4 - 2 3 - 1 - 0 vs. Central: 0 - 0 - 0 2 - 1 - 1 vs. Pacific:	2-Goal Games:	2 - 1	2 - 1
Opponent scoring first: 2 - 4 - 1 2 - 1 - 0 Leading after 1 period: 2 - 0 - 0 4 - 0 - 1 Trailing after 1 period: 1 - 4 - 2 1 - 2 - 0 Tied after 1 period: 2 - 1 - 0 4 - 0 - 0 Leading after 2 periods: 2 - 0 - 0 5 - 0 - 1 Trailing after 2 periods: 2 - 5 - 1 0 - 2 - 0 Tied after 2 periods: 1 - 0 - 1 4 - 0 - 0 Tied after 2 periods: 1 - 0 - 1 4 - 0 - 0 OT Record - This Season: 1 - 2 2 - 1 OT Record - This Season: 1 - 2 2 - 1 OT Record - This Season: 1 - 2 2 - 1 OT Record - This Season: 1 - 1 0 - 1 Shootout Record - This Season: 1 - 1 0 - 1 Shootout Record - This Season: 1 - 1 0 - 1 Shootout Record - This Season: 1 - 1 0 - 1 Shootout Record - This Season: 1 - 1 0 - 1 Outshot by opponent: 1 - 3 - 1 4 - 1 - 1 Even shots: 0 - 0 - 0 0 - 0 - 0 vs. Attantic:	3-Goal Games:	2 - 3	3 - 1
Image: Constraint of the second sec	Scoring first:	3 - 1 - 1	7 - 1 - 1
Trailing after 1 period: 1-4-2 1-2-0 Tied after 1 period: 2-1-0 4-0-0 Leading after 2 periods: 2-0-0 5-0-1 Trailing after 2 periods: 2-5-1 0-2-0 Tied after 2 periods: 1-0-1 4-0-0 OT Record - This Season: 1-2 2-1 OT Record - Franchise: 174-174-55 226-214-195 Shootout Record - This Season: 1-1 0-1 Shootout Record - Franchise: 84-81 87-75 Outshooting opponent: 4-2-1 5-1-0 Outshooting opponent: 1-3-1 4-1-1 Even shots: 0-0-0 0-0-0 vs. Attantic: 2-1-0 2-0-0 vs. Metropolitan: 2-3-2 1-1-0 vs. Central: 0-0-0 2-1-0 vs. Pacific: 1-1-0 4-1-0	Opponent scoring first:	2 - 4 - 1	2 - 1 - 0
Tied after 1 period: 2 - 1 - 0 4 - 0 - 0 Leading after 2 periods: 2 - 0 - 0 5 - 0 - 1 Trailing after 2 periods: 2 - 5 - 1 0 - 2 - 0 Tied after 2 periods: 1 - 0 - 1 4 - 0 - 0 OT Record - This Season: 1 - 2 2 - 1 OT Record - Franchise: 174 - 174 - 55 226 - 214 - 195 Shootout Record - Franchise: 1 - 1 0 - 1 Shootout Record - Franchise: 84 - 81 87 - 75 Outshooting opponent: 4 - 2 - 1 5 - 1 - 0 Outshot by opponent: 1 - 3 - 1 4 - 1 - 1 Even shots: 0 - 0 - 0 0 - 0 - 0 vs. Atlantic: 2 - 1 - 0 2 - 0 - 0 vs. Metropolitan: 2 - 3 - 2 1 - 1 - 0 vs. Central: 0 - 0 - 0 2 - 1 - 0 vs. Central: 0 - 0 - 0 2 - 1 - 0	Leading after 1 period:	2 - 0 - 0	4 - 0 - 1
Leading after 2 periods: 2 - 0 - 0 5 - 0 - 1 1 Trailing after 2 periods: 2 - 5 - 1 0 - 2 - 0 0 Tied after 2 periods: 1 - 0 - 1 4 - 0 - 0 0 OT Record - This Season: 1 - 2 2 - 1 0 OT Record - Franchise: 174 - 174 - 55 226 - 214 - 195 1 OT Record - This Season: 1 - 1 0 - 1 Shootout Record - This Season: 1 - 1 0 - 1 Shootout Record - Franchise: 84 - 81 87 - 75 Outshooting opponent: 4 - 2 - 1 5 - 1 - 0 Outshooting opponent: 1 - 3 - 1 4 - 1 - 1 Even shots: 0 - 0 - 0 0 - 0 - 0 vs. Atlantic: 2 - 1 - 0 2 - 0 - 0 vs. Metropolitan: 2 - 3 - 2 1 - 1 - 0 vs. EASTERN CONFERENCE: 4 - 4 - 2 3 - 1 - 0 vs. Central: 0 - 0 - 0 2 - 1 - 1 vs. Pacific: 1 - 1 - 0 4 - 0 - 0	Trailing after 1 period:	1 - 4 - 2	1 - 2 - 0
Trailing after 2 periods: 2 - 5 - 1 0 - 2 - 0 Tied after 2 periods: 1 - 0 - 1 4 - 0 - 0 OT Record - This Season: 1 - 2 2 - 1 OT Record - Franchise: 174 - 174 - 55 226 - 214 - 195 OT Record - Franchise: 1 - 1 0 - 1 Shootout Record - This Season: 1 - 1 0 - 1 Shootout Record - Franchise: 84 - 81 87 - 75 Outshooting opponent: 4 - 2 - 1 5 - 1 - 0 Outshooting opponent: 1 - 3 - 1 4 - 1 - 1 Even shots: 0 - 0 - 0 0 - 0 - 0 vs. Atlantic: 2 - 1 - 0 2 - 0 - 0 vs. Metropolitan: 2 - 3 - 2 1 - 1 - 0 vs. EASTERN CONFERENCE: 4 - 4 - 2 3 - 1 - 0 vs. Central: 0 - 0 - 0 2 - 1 - 1 vs. Pacific: 1 - 1 - 0 4 - 0 - 0	Tied after 1 period:	2 - 1 - 0	4 - 0 - 0
Image after 2 periods: 1 - 0 - 1 4 - 0 - 0 OT Record - This Season: 1 - 2 2 - 1 OT Record - Franchise: 174 - 174 - 55 226 - 214 - 195 Shootout Record - This Season: 1 - 1 0 - 1 Shootout Record - Franchise: 84 - 81 87 - 75 Outshooting opponent: 4 - 2 - 1 5 - 1 - 0 Outshoot by opponent: 1 - 3 - 1 4 - 1 - 1 Even shots: 0 - 0 - 0 0 - 0 Vs. Atlantic: 2 - 1 - 0 2 - 0 - 0 vs. Metropolitan: 2 - 3 - 2 1 - 1 - 0 vs. EASTERN CONFERENCE: 4 - 4 - 2 3 - 1 - 0 vs. Central: 0 - 0 - 0 2 - 1 - 1 vs. Pacific: 1 - 1 - 0 4 - 0 - 0	Leading after 2 periods:	2 - 0 - 0	5 - 0 - 1
OT Record - This Season: 1 - 2 2 - 1 OT Record - Franchise: 174 - 174 - 55 226 - 214 - 195 Shootout Record - This Season: 1 - 1 0 - 1 Shootout Record - Franchise: 84 - 81 87 - 75 Outshooting opponent: 4 - 2 - 1 5 - 1 - 0 Outshot by opponent: 1 - 3 - 1 4 - 1 - 1 Even shots: 0 - 0 - 0 0 - 0 - 0 Vs. Atlantic: 2 - 3 - 2 1 - 1 - 0 Vs. EASTERN CONFERENCE: 4 - 4 - 2 3 - 1 - 0 vs. Central: 0 - 0 - 0 2 - 1 - 1 vs. Pacific: 1 - 1 - 0 4 - 0 - 0	Trailing after 2 periods:	2 - 5 - 1	0 - 2 - 0
OT Record - Franchise: 174 - 174 - 55 226 - 214 - 195 Shootout Record - This Season: 1 - 1 0 - 1 Shootout Record - Franchise: 84 - 81 87 - 75 Outshooting opponent: 4 - 2 - 1 5 - 1 - 0 Outshooting opponent: 1 - 3 - 1 4 - 1 - 1 Even shots: 0 - 0 - 0 0 - 0 - 0 Vs. Atlantic: 2 - 3 - 2 1 - 1 - 0 vs. EASTERN CONFERENCE: 4 - 4 - 2 3 - 1 - 0 vs. Central: 0 - 0 - 0 2 - 1 - 1 vs. Pacific: 1 - 1 - 0 4 - 0 - 0	Tied after 2 periods:	1 - 0 - 1	4 - 0 - 0
Shootout Record - This Season: 1 - 1 0 - 1 Shootout Record - Franchise: 84 - 81 87 - 75 Outshooting opponent: 4 - 2 - 1 5 - 1 - 0 Outshot by opponent: 1 - 3 - 1 4 - 1 - 1 Even shots: 0 - 0 - 0 0 - 0 - 0 vs. Atlantic: 2 - 1 - 0 2 - 0 - 0 vs. Metropolitan: 2 - 3 - 2 1 - 1 - 0 vs. EASTERN CONFERENCE: 4 - 4 - 2 3 - 1 - 0 vs. Central: 0 - 0 - 0 2 - 1 - 1 vs. Pacific: 1 - 1 - 0 4 - 0 - 0	OT Record - This Season:	1 - 2	2 - 1
Shootout Record - Franchise: 84 - 81 87 - 75 Outshooting opponent: 4 - 2 - 1 5 - 1 - 0 Outshot by opponent: 1 - 3 - 1 4 - 1 - 1 Even shots: 0 - 0 - 0 0 - 0 - 0 vs. Atlantic: 2 - 1 - 0 2 - 0 - 0 vs. Metropolitan: 2 - 3 - 2 1 - 1 - 0 vs. EASTERN CONFERENCE: 4 - 4 - 2 3 - 1 - 0 vs. Central: 0 - 0 - 0 2 - 1 - 1 vs. Pacific: 1 - 1 - 0 4 - 0 - 0	OT Record - Franchise:	174 - 174 - 55	226 - 214 - 195
Outshooting opponent: 4 - 2 - 1 5 - 1 - 0 Outshot by opponent: 1 - 3 - 1 4 - 1 - 1 Even shots: 0 - 0 - 0 0 - 0 - 0 vs. Atlantic: 2 - 1 - 0 2 - 0 - 0 vs. Metropolitan: 2 - 3 - 2 1 - 1 - 0 vs. EASTERN CONFERENCE: 4 - 4 - 2 3 - 1 - 0 vs. Central: 0 - 0 - 0 2 - 1 - 1 vs. Pacific: 1 - 1 - 0 4 - 0 - 0	Shootout Record - This Season:	1 - 1	0 - 1
Outshot by opponent: 1 - 3 - 1 4 - 1 - 1 Even shots: 0 - 0 - 0 0 - 0 - 0 vs. Atlantic: 2 - 1 - 0 2 - 0 - 0 vs. Metropolitan: 2 - 3 - 2 1 - 1 - 0 vs. EASTERN CONFERENCE: 4 - 4 - 2 3 - 1 - 0 vs. Central: 0 - 0 - 0 2 - 1 - 1 vs. Pacific: 1 - 1 - 0 4 - 0 - 0	Shootout Record - Franchise:	84 - 81	87 - 75
Even shots: 0 - 0 - 0 0 - 0 - 0 vs. Atlantic: 2 - 1 - 0 2 - 0 - 0 vs. Metropolitan: 2 - 3 - 2 1 - 1 - 0 vs. EASTERN CONFERENCE: 4 - 4 - 2 3 - 1 - 0 vs. Central: 0 - 0 - 0 2 - 1 - 1 vs. Pacific: 1 - 1 - 0 4 - 0 - 0	Outshooting opponent:	4 - 2 - 1	5 - 1 - 0
vs. Atlantic: 2 - 1 - 0 2 - 0 - 0 vs. Metropolitan: 2 - 3 - 2 1 - 1 - 0 vs. EASTERN CONFERENCE: 4 - 4 - 2 3 - 1 - 0 vs. Central: 0 - 0 - 0 2 - 1 - 1 vs. Pacific: 1 - 1 - 0 4 - 0 - 0	Outshot by opponent:	1 - 3 - 1	4 - 1 - 1
vs. Metropolitan: 2 - 3 - 2 1 - 1 - 0 vs. EASTERN CONFERENCE: 4 - 4 - 2 3 - 1 - 0 vs. Central: 0 - 0 - 0 2 - 1 - 1 vs. Pacific: 1 - 1 - 0 4 - 0 - 0	Even shots:	0 - 0 - 0	0 - 0 - 0
vs. EASTERN CONFERENCE: 4 - 4 - 2 3 - 1 - 0 vs. Central: 0 - 0 - 0 2 - 1 - 1 vs. Pacific: 1 - 1 - 0 4 - 0 - 0	vs. Atlantic:	2 - 1 - 0	2 - 0 - 0
vs. Central: 0 - 0 - 0 2 - 1 - 1 vs. Pacific: 1 - 1 - 0 4 - 0 - 0	vs. Metropolitan:	2 - 3 - 2	1 - 1 - 0
vs. Pacific: 1 - 1 - 0 4 - 0 - 0	vs. EASTERN CONFERENCE:	4 - 4 - 2	3 - 1 - 0
	vs. Central:	0 - 0 - 0	2 - 1 - 1
vs. WESTERN CONFERENCE: 1 - 1 - 0 6 - 1 - 1	vs. Pacific:	1 - 1 - 0	4 - 0 - 0
	vs. WESTERN CONFERENCE:	1 - 1 - 0	6 - 1 - 1

Month-by-Month Record				
	Minnes	ota Wild	New York	Rangers
	W-L-OT	Points	W-L-OT	Points
October:	3-4-2	8	7-2-0	14
November:	2-1-0	4	2-0-1	5
Totals:	5-5-2	12	9-2-1	19



Minnesota Wild @ New York Rangers

Situations

Goals by Period						
	1	2	3	ОТ	Т	Avg
Minnesota Wild:	11	12	20	0	43	3.60
Opponents:	20	11	16	1	48	4.00
New York Rangers:	12	14	11	2	39	3.30
Opponents:	8	9	9	0	26	2.20

Shots by Period						
	1	2	3	ОТ	т	Avg
Minnesota Wild:	109	136	125	8	378	31.5
Opponents:	110	137	142	5	394	32.8
New York Rangers:	114	108	105	3	330	27.5
Opponents:	94	105	119	12	330	27.5

Power Play						
	Minnesota Wild New York Rangers					langers
	G	Att	%	G	Att	%
Overall:	7	46	15.2 (23rd NHL)	14	41	34.1 (2nd NHL)
Home:	2	20	10.0 (27th NHL)	5	15	33.3 (3rd NHL)
Road:	5	26	19.2 (20th NHL)	9	26	34.6 (3rd NHL)
	2 SHORTI	HANDED GOALS	ALLOWED (20th NHL)	1 SHORT	HANDED GOALS	ALLOWED (9th NHL)

Penalty Kill							
	Minnesota Wild				New York Rangers		
	G	Att	%	G	Att	%	
Overall:	13	39	66.7 (32nd NHL)	6	43	86.0 (9th NHL)	
Home:	5	17	70.6 (26th NHL)	4	17	76.5 (16th NHL)	
Road:	8	22	63.6 (32nd NHL)	2	26	92.3 (5th NHL)	
	2 SHORTHANDED GOALS SCORED (4th NHL) 1 SHORTHANDED GOALS SCORED (14th				SCORED (14th NHL)		

Penalties					
Minnesota Wild				New York F	Rangers
G	P Min	Avg./Rank	GP	Min	Avg./Rank
1	2 141	11.8 (22nd NHL)	12	125	10.4 (18th NHL)

	Minnes	Minnesota Wild		k Rangers
	For	Against	For	Against
6 on 5:	0	1	0	0
6 on 4:	0	1	1	0
6 on 3:	0	0	0	0
5 on 5:	32	31	20	19
5 on 4:	5	1	10	1
5 on 3:	1	0	3	0
4 on 4:	1	0	1	0
4 on 3:	1	0	0	0
3 on 3:	0	1	2	0
3 on 4:	0	1	0	0
3 on 5:	0	1	0	0
3 on 6:	0	0	0	0
4 on 5:	2	11	1	6
4 on 6:	0	0	0	0
5 on 6:	1	0	1	0
Empty Net:	1	2	1	0
Penalty Shots:	0	0	0	0
Total:	43	48	39	26



..

Situations

	Minnesota Wild	New York Rangers
Points:	J. Eriksson Ek (13); M. Zuccarello (13); K. Kaprizov (12)	A. Panarin (20); C. Kreider (12); A. Fox (11)
Goals:	J. Eriksson Ek (7); R. Hartman (7); M. Rossi (5)	C. Kreider (9); A. Panarin (7); A. Lafrenière (4)
Assists:	M. Zuccarello (10); K. Kaprizov (8); P. Maroon (7)	A. Panarin (13); A. Fox (8); M. Zibanejad (8)
PP Goals:	K. Kaprizov (3); J. Eriksson Ek (3); R. Hartman (1)	C. Kreider (6); A. Fox (3); V. Trocheck (2)
SH Goals:	C. Dewar (1); B. Duhaime (1)	C. Kreider (1)
GW Goals:	J. Eriksson Ek (2); K. Kaprizov (1); B. Faber (1)	C. Kreider (2); A. Panarin (1); W. Cuylle (1)
3+ Goals:	R. Hartman (1)	-
PIM:	D. Mermis (21); J. Eriksson Ek (20); B. Duhaime (12)	J. Trouba (18); V. Trocheck (15); B. Goodrow (14)
Shots:	K. Kaprizov (49); J. Eriksson Ek (40); M. Zuccarello (33)	A. Panarin (44); C. Kreider (33); M. Zibanejad (33)
+/-:	J. Brodin (10); B. Faber (7); M. Foligno (4)	K. Miller (7); M. Zibanejad (5); E. Gustafsson (5)

Shootout

M	innesota Wild		
Shooter	G/S	%	GDG
Matt Boldy	1/1	100.0	1
Mats Zuccarello	1 / 2	50.0	0
Joel Eriksson Ek	0 / 1	0.0	0
Ryan Hartman	0 / 1	0.0	0
Marco Rossi	0 / 1	0.0	0
Kirill Kaprizov	0 / 2	0.0	0
Marcus Johansson	0 / 1	0.0	0
Pat Maroon	0 / 1	0.0	0
Goaltender	Record	SV/SA	SV%
Marc-Andre Fleury	1 - 1	8/10	.800

New York Rangers						
Shooter	G/S	%	GDG			
Artemi Panarin	1/1	100.0	0			
Vincent Trocheck	0 / 1	0.0	0			
Mika Zibanejad	0 / 1	0.0	0			

Goaltender	Record	SV/SA	SV%
Jonathan Quick	0 - 1	1/3	.333

Power Play

•						
Minnesota Wild						
Skater	G	А	Р			
Joel Eriksson Ek	3	1	4			
Kirill Kaprizov	3	3	6			
Ryan Hartman	1	0	1			
Marcus Johansson	0	1	1			
Mats Zuccarello	0	6	6			

New York Rangers					
Skater	G	Α	Р		
Chris Kreider	6	1	7		
Adam Fox	3	6	9		
Vincent Trocheck	2	2	4		
Alexis Lafrenière	1	0	1		
Artemi Panarin	1	9	10		
Mika Zibanejad	1	5	6		
Filip Chytil	0	1	1		
Erik Gustafsson	0	2	2		

Shorthanded

Minnesota Wild						
Skater	G	Α	Р			
Brandon Duhaime	1	0	1			
Connor Dewar	1	0	1			
Jake Middleton	0	1	1			

New York Rangers						
Skater	G	Α	Р			
Chris Kreider	1	0	1			
K'Andre Miller	0	1	1			
Mika Zibanejad	0	1	1			



Minnesota Wild (1-0-0) @ New York Rangers (0-0-1)

Season Series

	Rangers	Wild	Atte	nd			Goalten	ders				W.	Goal	
Nov 9, 2023	0	0	0				/							
Minnesota	Rangers	Wild	Atte	nd			Goalten	ders				W.	Goal	
Nov 4, 2023	4	5	18,6	578		Marc-And	re Fleury /	Jonatha	n Quick			Matt	Boldy	
Wild Head-to-	-Head Stats													
Skater		GP	G	Α	Р	+/-	PIM	PP	SH	GW	от	S	S%	TOI/G
Mats Zuccarello		1	1	1	2	2	2	0	0	0	0	4	25.0	17:46
Joel Eriksson Ek		1	1	0	1	0	0	0	0	0	0	7	14.3	20:21
Ryan Hartman		1	1	0	1	2	0	0	0	0	0	2	50.0	16:25
Marco Rossi		1	1	0	1	-1	0	0	0	0	0	4	25.0	22:44
Matt Boldy		1	0	1	1	-1	0	0	0	0	0	3	0.0	21:09
Jonas Brodin		1	0	1	1	1	0	0	0	0	0	4	0.0	25:54
Brock Faber		1	0	1	1	1	0	0	0	0	0	0	0.0	24:19
Marcus Foligno		1	0	1	1	0	0	0	0	0	0	2	0.0	15:24
Marcus Johansson		1	0	1	1	2	0	0	0	0	0	0	0.0	19:34
Kirill Kaprizov		1	0	1	1	-1	0	0	0	0	0	6	0.0	24:11
Dakota Mermis Calen Addison		1	0	<u> </u>	<u>1</u> 0	-1	0	0	0	0	0	13	0.0	20:18
Connor Dewar		1	0	0	0	-1	0	0	0	0	0	0	0.0	9:03
Brandon Duhaime		1	0	0	0	-1	0	0	0	0	0	0	0.0	8:02
Daemon Hunt		1	0	0	0	0	0	0	0	0	0	0	0.0	8:18
Vinni Lettieri		1	0	0	0	-1	0	0	0	0	0	1	0.0	10:06
Pat Maroon		1	0	0	0	0	0	0	0	0	0	1	0.0	17:38
Jake Middleton		1	0	0	0	-1	0	0	0	0	0	1	0.0	20:34
Goaltender		GP	GS	W	L	ОТ	GA	A	SV%	SA	SV	GA	SO	τοι
Marc-Andre Fleury		1	0	1	0	0	1.0	5	.929	14	13	1	0	57:19
Filip Gustavsson		1	1	0	0	0	26.1	15	.250	4	1	3	0	6:53
D D														
Power Play	0 - 4 (0%)					Penalty	Kill		0 - 1 (100%	6)				
						Penalty	Kill		0 - 1 (100%	%)				
Rangers Hea	0 - 4 (0%) d-to-Head Stats		G	Δ	D						OT	9	S %	TOUG
Rangers Hea Skater		GP	G	A	P	+/-	PIM	PP	SH	GW	OT	S	S%	TOI/G
Rangers Hea Skater Erik Gustafsson		GP	1	1	2	+/- 1	PIM 0	PP 0	SH 0	GW	0	2	50.0	20:02
Rangers Hea Skater Erik Gustafsson Artemi Panarin		GP 1 1	1 1	1 1	2 2	+/- 1 0	PIM 0 0	PP 0 0	SH 0	GW 0 0	0	2 4	50.0 25.0	20:02 21:31
Rangers Hea Skater Erik Gustafsson Artemi Panarin Chris Kreider		GP 1 1 1	1 1 1	1 1 0	2 2 1	+/- 1	PIM 0	PP 0	SH 0	GW	0 0 0	2	50.0 25.0 33.3	20:02 21:31 19:37
Rangers Hea Skater Erik Gustafsson Artemi Panarin		GP 1 1	1 1	1 1	2 2	+/- 1 0 1	PIM 0 0	PP 0 0	SH 0 0	GW 0 0 0	0	2 4 3	50.0 25.0	20:02 21:31
Rangers Hea Skater Erik Gustafsson Artemi Panarin Chris Kreider Jimmy Vesey		GP 1 1 1 1 1	1 1 1 1	1 1 0 0	2 2 1 1	+/- 1 0 1 1	PIM 0 0 0 0	PP 0 0 0 0	SH 0 0 0 0	GW 0 0 0	0 0 0 0	2 4 3 1	50.0 25.0 33.3 100.0	20:02 21:31 19:37 11:42
Rangers Hea Skater Erik Gustafsson Artemi Panarin Chris Kreider Jimmy Vesey Will Cuylle		GP 1 1 1 1 1 1 1	1 1 1 1 0	1 1 0 0 1	2 2 1 1 1	+/- 1 0 1 1 -1	PIM 0 0 0 0 0	PP 0 0 0 0 0 0 0 0 0	SH 0 0 0 0 0 0	GW 0 0 0 0 0 0	0 0 0 0	2 4 3 1 0	50.0 25.0 33.3 100.0 0.0	20:02 21:31 19:37 11:42 9:59
Rangers Hea Skater Erik Gustafsson Artemi Panarin Chris Kreider Jimmy Vesey Will Cuylle Alexis Lafrenière		GP 1 1 1 1 1 1 1	1 1 1 1 0 0	1 1 0 0 1 1	2 2 1 1 1 1 1	+/- 1 0 1 1 -1 -1	PIM 0 0 0 0 0 0 0 0	PP 0 0 0 0 0 0 0	SH 0 0 0 0 0 0 0 0	GW 0 0 0 0 0 0 0 0 0	0 0 0 0 0 0	2 4 3 1 0 2	50.0 25.0 33.3 100.0 0.0 0.0	20:02 21:31 19:37 11:42 9:59 17:08
Rangers Hea Skater Erik Gustafsson Artemi Panarin Chris Kreider Jimmy Vesey Will Cuylle Alexis Lafrenière Ryan Lindgren		GP 1 1 1 1 1 1 1 1	1 1 1 0 0 0	1 1 0 0 1 1 1 1	2 2 1 1 1 1 1 1	+/- 1 0 1 -1 -1 -1 1	PIM 0 0 0 0 0 0 0 0 0 0	PP 0 0 0 0 0 0 0 0 0	SH 0 0 0 0 0 0 0 0 0	GW 0 0 0 0 0 0 0 0 0	0 0 0 0 0 0 0	2 4 3 1 0 2 1	50.0 25.0 33.3 100.0 0.0 0.0 0.0	20:02 21:31 19:37 11:42 9:59 17:08 20:04
Rangers Hea Skater Erik Gustafsson Artemi Panarin Chris Kreider Jimmy Vesey Will Cuylle Alexis Lafrenière Ryan Lindgren Tyler Pitlick Vincent Trocheck Blake Wheeler		GP 1 1 1 1 1 1 1 1 1 1 1 1 1	1 1 1 0 0 0 0 0 0 0 0 0 0	1 0 0 1 1 1 1 1 1 1 1 1	2 2 1 1 1 1 1 1 1 1 1 1	+/- 1 0 1 1 -1 -1 1 1 -1 -1 -1 -1 -1 -1 -1 -1 -	PIM 0 0 0 0 0 0 0 0 0 0 0 0 0 0	PP 0 0 0 0 0 0 0 0 0 0 0 0 0 0 0 0 0 0	SH 0 0 0 0 0 0 0 0 0 0 0 0 0 0 0	GW 0 0 0 0 0 0 0 0 0 0 0 0 0 0 0	0 0 0 0 0 0 0 0 0 0 0 0 0	2 4 3 1 0 2 1 0 0 0 1	50.0 25.0 33.3 100.0 0.0 0.0 0.0 0.0 0.0 0.0 0.0 0.0 0	20:02 21:31 19:37 11:42 9:59 17:08 20:04 10:21 22:31 11:28
Rangers Hea Skater Erik Gustafsson Artemi Panarin Chris Kreider Jimmy Vesey Will Cuylle Alexis Lafrenière Ryan Lindgren Tyler Pitlick Vincent Trocheck Blake Wheeler Nick Bonino		GP 1 1 1 1 1 1 1 1 1 1 1 1 1 1 1 1	1 1 1 0 0 0 0 0 0 0 0 0 0 0	1 0 0 1 1 1 1 1 1 0	2 2 1 1 1 1 1 1 1 1 1 1 0	+/- 1 0 1 1 -1 -1 1 1 -1 -1 -1 1 -1 1 1 -1 1 1 1 -1 1 1 1 1 -1 1 1 1 1 1 1 1 1 1 1 1 1 1 1 1 1 1 1 1	PIM 0 0 0 0 0 0 0 0 0 0 0 0 0 0 0 0 0	PP 0 0 0 0 0 0 0 0 0 0 0 0 0 0 0 0 0 0	SH 0 0 0 0 0 0 0 0 0 0 0 0 0 0 0 0	GW 0 0 0 0 0 0 0 0 0 0 0 0 0 0 0 0 0	0 0 0 0 0 0 0 0 0 0 0 0 0 0	2 4 3 1 0 2 1 0 0 0 1 0	50.0 25.0 33.3 100.0 0.0 0.0 0.0 0.0 0.0 0.0 0.0 0.0	20:02 21:31 19:37 11:42 9:59 17:08 20:04 10:21 22:31 11:28 12:46
Rangers Hea Skater Erik Gustafsson Artemi Panarin Chris Kreider Jimmy Vesey Will Cuylle Alexis Lafrenière Ryan Lindgren Tyler Pitlick Vincent Trocheck Blake Wheeler Nick Bonino Jonny Brodzinski		GP 1 1 1 1 1 1 1 1 1 1 1 1 1 1 1 1 1	1 1 1 0 0 0 0 0 0 0 0 0 0 0 0 0	1 0 0 1 1 1 1 1 0 0	2 2 1 1 1 1 1 1 1 0 0	+/- 1 0 1 1 -1 -1 1 -1 -1 -1 -1 -1 -1 -1 -1 -1	PIM 0 0 0 0 0 0 0 0 0 0 0 0 0 0 0 0 0 0 0	PP 0 0 0 0 0 0 0 0 0 0 0 0 0 0 0 0 0 0	SH 0 0 0 0 0 0 0 0 0 0 0 0 0 0 0 0 0 0	GW 0 0 0 0 0 0 0 0 0 0 0 0 0 0 0 0 0 0 0	0 0 0 0 0 0 0 0 0 0 0 0 0 0	2 4 3 1 0 2 1 0 0 0 1 0 0 0	50.0 25.0 33.3 100.0 0.0 0.0 0.0 0.0 0.0 0.0 0.0 0.0 0	20:02 21:31 19:37 11:42 9:59 17:08 20:04 10:21 22:31 11:28 12:46 9:13
Rangers Hea Skater Erik Gustafsson Artemi Panarin Chris Kreider Jimmy Vesey Will Cuylle Alexis Lafrenière Ryan Lindgren Tyler Pitlick Vincent Trocheck Blake Wheeler Nick Bonino Jonny Brodzinski Zac Jones		GP 1 1 1 1 1 1 1 1 1 1 1 1 1	1 1 0 0 0 0 0 0 0 0 0 0 0 0 0 0 0	1 0 0 1 1 1 1 1 1 0 0 0 0	2 2 1 1 1 1 1 1 1 0 0 0 0	+/- 1 0 1 -1 -1 -1 1 -1 -1 -1 -1 -1 -1 -1 -1 -1	PIM 0 0 0 0 0 0 0 0 0 0 0 0 0 0 0 0 0 0 0	PP 0 0 0 0 0 0 0 0 0 0 0 0 0 0 0 0 0 0	SH 0 0 0 0 0 0 0 0 0 0 0 0 0 0 0 0 0 0 0	GW 0 0 0 0 0 0 0 0 0 0 0 0 0 0 0 0 0 0 0	0 0 0 0 0 0 0 0 0 0 0 0 0 0 0 0	2 4 3 1 0 2 1 0 0 1 0 0 1 0 0 0 0	50.0 25.0 33.3 100.0 0.0 0.0 0.0 0.0 0.0 0.0 0.0 0.0 0	20:02 21:31 19:37 11:42 9:59 17:08 20:04 10:21 22:31 11:28 12:46 9:13 13:44
Rangers Hea Skater Erik Gustafsson Artemi Panarin Chris Kreider Jimmy Vesey Will Cuylle Alexis Lafrenière Ryan Lindgren Tyler Pitlick Vincent Trocheck Blake Wheeler Nick Bonino Jonny Brodzinski Zac Jones Kaapo Kakko		GP 1 1 1 1 1 1 1 1 1 1 1 1 1	1 1 0 0 0 0 0 0 0 0 0 0 0 0 0 0 0 0 0	1 0 0 1 1 1 1 1 0 0 0 0 0	2 2 1 1 1 1 1 1 1 1 0 0 0 0 0	+/- 1 0 1 1 -1 -1 1 1 -1 -1 1 -1 -1 -1 -1 -1 -1	PIM 0 0 0 0 0 0 0 0 0 0 0 0 0 0 0 0 0 0 0	PP 0 0 0 0 0 0 0 0 0 0 0 0 0 0 0 0 0 0	SH 0 0 0 0 0 0 0 0 0 0 0 0 0 0 0 0 0 0 0	GW 0 0 0 0 0 0 0 0 0 0 0 0 0 0 0 0 0 0 0	0 0 0 0 0 0 0 0 0 0 0 0 0 0 0 0 0 0 0	2 4 3 1 0 2 1 0 0 0 1 0 0 0 0 1	50.0 25.0 33.3 100.0 0.0 0.0 0.0 0.0 0.0 0.0 0.0 0.0 0	20:02 21:31 19:37 11:42 9:59 17:08 20:04 10:21 22:31 11:28 12:46 9:13 13:44 14:53
Rangers Hea Skater Erik Gustafsson Artemi Panarin Chris Kreider Jimmy Vesey Will Cuylle Alexis Lafrenière Ryan Lindgren Tyler Pitlick Vincent Trocheck Blake Wheeler Nick Bonino Jonny Brodzinski Zac Jones Kaapo Kakko K'Andre Miller		GP 1 1 1 1 1 1 1 1 1 1 1 1 1	1 1 1 0 0 0 0 0 0 0 0 0 0 0 0 0 0 0 0 0	1 0 0 1 1 1 1 1 0 0 0 0 0 0	2 2 1 1 1 1 1 1 1 0 0 0 0 0 0 0	+/- 1 0 1 1 -1 -1 1 1 -1 -1 1 -1 -1 -1 -1 -1 -1	PIM 0 0 0 0 0 0 0 0 0 0 0 0 0 0 0 0 0 0 0	PP 0 0 0 0 0 0 0 0 0 0 0 0 0 0 0 0 0 0	SH 0 0 0 0 0 0 0 0 0 0 0 0 0 0 0 0 0 0 0	GW 0 0 0 0 0 0 0 0 0 0 0 0 0 0 0 0 0 0 0	0 0 0 0 0 0 0 0 0 0 0 0 0 0 0 0 0 0 0	2 4 3 1 0 2 1 0 0 1 0 0 0 0 1 0 0 0	50.0 25.0 33.3 100.0 0.0 0.0 0.0 0.0 0.0 0.0 0.0 0.0 0	20:02 21:31 19:37 11:42 9:59 17:08 20:04 10:21 22:31 11:28 12:46 9:13 13:44 14:53 24:34
Rangers Hea Skater Erik Gustafsson Artemi Panarin Chris Kreider Jimmy Vesey Will Cuylle Alexis Lafrenière Ryan Lindgren Tyler Pitlick Vincent Trocheck Blake Wheeler Nick Bonino Jonny Brodzinski Zac Jones Kaapo Kakko K'Andre Miller Braden Schneider		GP 1 1 1 1 1 1 1 1 1 1 1 1 1	1 1 0 0 0 0 0 0 0 0 0 0 0 0 0 0 0 0 0 0	1 0 0 1 1 1 1 1 0 0 0 0 0 0 0 0	2 2 1 1 1 1 1 1 1 0 0 0 0 0 0 0 0 0 0 0	+/- 1 0 1 1 -1 -1 1 1 -1 -1 1 -1 -1 -1 -1 -1 -1	PIM 0 0 0 0 0 0 0 0 0 0 0 0 0 0 0 0 0 0 0	PP 0 0 0 0 0 0 0 0 0 0 0 0 0 0 0 0 0 0	SH 0 0 0 0 0 0 0 0 0 0 0 0 0 0 0 0 0 0 0	GW 0 0 0 0 0 0 0 0 0 0 0 0 0 0 0 0 0 0 0	0 0 0 0 0 0 0 0 0 0 0 0 0 0 0 0 0 0 0	2 4 3 1 0 2 1 0 0 0 0 0 0 0 0 1 0 0 0 0	50.0 25.0 33.3 100.0 0.0 0.0 0.0 0.0 0.0 0.0 0.0 0.0 0	20:02 21:31 19:37 11:42 9:59 17:08 20:04 10:21 22:31 11:28 12:46 9:13 13:44 14:53 24:34 19:05
Rangers Hea Skater Erik Gustafsson Artemi Panarin Chris Kreider Jimmy Vesey Will Cuylle Alexis Lafrenière Ryan Lindgren Tyler Pitlick Vincent Trocheck Blake Wheeler Nick Bonino Jonny Brodzinski Zac Jones Kaapo Kakko K'Andre Miller Braden Schneider Jacob Trouba		GP 1 1 1 1 1 1 1 1 1 1 1 1 1	1 1 1 0 0 0 0 0 0 0 0 0 0 0 0 0 0 0 0 0	1 0 0 1 1 1 1 1 1 0 0 0 0 0 0 0 0 0	2 2 1 1 1 1 1 1 1 1 1 0 0 0 0 0 0 0 0 0	+/- 1 0 1 -1 -1 -1 1 -1 -1 -1 -1 -1 -1 -1 -1 -1	PIM 0 0 0 0 0 0 0 0 0 0 0 0 0	PP 0 0 0 0 0 0 0 0 0 0 0 0 0 0 0 0 0 0	SH 0 0 0 0 0 0 0 0 0 0 0 0 0 0 0 0 0 0 0	GW 0 0 0 0 0 0 0 0 0 0 0 0 0 0 0 0 0 0 0	0 0 0 0 0 0 0 0 0 0 0 0 0 0 0 0 0 0 0	2 4 3 1 0 2 1 0 0 0 1 0 0 0 1 0 0 0 2	50.0 25.0 33.3 100.0 0.0 0.0 0.0 0.0 0.0 0.0 0.0 0.0 0	20:02 21:31 19:37 11:42 9:59 17:08 20:04 10:21 22:31 11:28 12:46 9:13 13:44 14:53 24:34 19:05 26:26
Rangers Hea Skater Erik Gustafsson Artemi Panarin Chris Kreider Jimmy Vesey Will Cuylle Alexis Lafrenière Ryan Lindgren Tyler Pitlick Vincent Trocheck Blake Wheeler Nick Bonino Jonny Brodzinski Zac Jones Kaapo Kakko K'Andre Miller Braden Schneider Jacob Trouba Mika Zibanejad		GP 1 1 1 1 1 1 1 1 1 1 1 1 1	1 1 1 0 0 0 0 0 0 0 0 0 0 0 0 0	1 0 0 1 1 1 1 1 1 0 0 0 0 0 0 0 0 0 0 0 0 0	2 2 1 1 1 1 1 1 1 1 1 1 0 0 0 0 0 0 0 0	+/- 1 0 1 1 -1 -1 1 -1 -1 1 -1 -1 -1 -1 -1 -1 -	PIM 0 0 0 0 0 0 0 0 0 0 0 0 0 0 0 0 0 0 0	PP 0 0 0 0 0 0 0 0 0 0 0 0 0 0 0 0 0 0	SH 0 0 0 0 0 0 0 0 0 0 0 0 0 0 0 0 0 0 0	GW 0 0 0 0 0 0 0 0 0 0 0 0 0 0 0 0 0 0 0	0 0 0 0 0 0 0 0 0 0 0 0 0 0 0 0 0 0 0	2 4 3 1 0 2 1 0 0 0 1 0 0 0 1 0 0 0 1 0 0 2 1	50.0 25.0 33.3 100.0 0.0 0.0 0.0 0.0 0.0 0.0 0.0 0.0 0	20:02 21:31 19:37 11:42 9:59 17:08 20:04 10:21 22:31 11:28 12:46 9:13 13:44 14:53 24:34 19:05 26:26 21:56
Rangers Hea Skater Erik Gustafsson Artemi Panarin Chris Kreider Jimmy Vesey Will Cuylle Alexis Lafrenière Ryan Lindgren Tyler Pitlick Vincent Trocheck Blake Wheeler Nick Bonino Jonny Brodzinski Zac Jones Kaapo Kakko K'Andre Miller Braden Schneider Jacob Trouba		GP 1 1 1 1 1 1 1 1 1 1 1 1 1	1 1 1 0 0 0 0 0 0 0 0 0 0 0 0 0 0 0 0 0	1 0 0 1 1 1 1 1 1 0 0 0 0 0 0 0 0 0	2 2 1 1 1 1 1 1 1 1 1 0 0 0 0 0 0 0 0 0	+/- 1 0 1 -1 -1 -1 1 -1 -1 -1 -1 -1 -1 -1 -1 -1	PIM 0 0 0 0 0 0 0 0 0 0 0 0 0	PP 0 0 0 0 0 0 0 0 0 0 0 0 0 0 0 0 0 0	SH 0 0 0 0 0 0 0 0 0 0 0 0 0 0 0 0 0 0 0	GW 0 0 0 0 0 0 0 0 0 0 0 0 0 0 0 0 0 0 0	0 0 0 0 0 0 0 0 0 0 0 0 0 0 0 0 0 0 0	2 4 3 1 0 2 1 0 0 0 1 0 0 0 1 0 0 0 2	50.0 25.0 33.3 100.0 0.0 0.0 0.0 0.0 0.0 0.0 0.0 0.0 0	20:02 21:31 19:37 11:42 9:59 17:08 20:04 10:21 22:31 11:28 12:46 9:13 13:44 14:53 24:34 19:05 26:26



Minnesota Wild @ New York Rangers Career vs. Opponent

Statu GP G A P +/- PM PP SH GW OT S S% TOUG Net Borino 31 3 6 9 0 8 1 1 1 0 0 0 0 0 0 0 0 1 1 1 0<	Rangers Career vs. Opponent S	tats												
Will Cayle 1 0 1 1 1 1 1 1 1 0 0 0 0 0 10 15 173 Eric Guassisson 15 3 7 10 3 4 1 0 0 1 1 125 120 1737 Sce Jones 3 0 0 1 1 0 0 0 0 0 0 0 0 0 10 11 0 0 0 0 1 1 0 0 0 1 0 1 0 0 0 0 1 0	•		G	A	Р	+/-	PIM	PP	SH	GW	от	S	S%	TOI/G
Barclay Coordinov 13 3 4 7 10 2 0 0 2 0 18 16.7 14.2 Exe Quanta 3 0 0 0 3 2 0 0 0 2 17.39 Zac Jones 3 0 0 1 1 0 0 0 0 0 0 0 0 0 0 0 0 0 1 1 0 0 0 0 0 0 1 1 0 0 0 0 0 0 1 1 0	Nick Bonino	31	3	6	9	0	6	1	1	0	0	49	6.1	15:06
Barclay Coordinov 13 3 4 7 10 2 0 0 2 0 18 16.7 14.2 Exe Quanta 3 0 0 0 3 2 0 0 0 2 17.39 Zac Jones 3 0 0 1 1 0 0 0 0 0 0 0 0 0 0 0 0 0 1 1 0 0 0 0 0 0 1 1 0 0 0 0 0 0 1 1 0	Will Cuylle	1	0	1	1	-1	0	0	0	0	0	0	-	9:59
Enk Gustenson 15 3 7 10 3 4 1 0 1 1 25 12.0 17.3 Kaapo Kakko 5 1 0 0 0 3 2 0 0 0 0 11 0 0 0 14.48 Kaapo Kakko 5 1 0 2 11 6 21 0 0 0 0 14.48 20.0 14.48 0 0 0 0 14.48 22.5 10.0 16.41 20.0 17.41 16.0 0 0 0 0 0 0 0 0 16.41 20.0 17.41 17.3 2 2 0 0 0 0 14.4 20.0 17.41 17.3 17.41 16.0 0 0 0 14.4 20.0 17.41 17.5 18.11 18.11 18.11 18.11 18.11 18.11 18.11 18.11 18.11 18.11 18.11 18.11 18.11 18.11 18.11 18.11 18.11	· · · ·	13	3	4	7	10	2	0	0	2	0	18	16.7	
Zie Jones 3 0 0 0 1 2 0 0 0 0 2 10 14 11	· · ·				10			1	0		1			
Chris Kender 18 9 2 11 6 21 2 0 0 0 40 22.5 1642 Maxis Lafengher 7 0 1 10 0 4 0 0 0 0 11 0.0 17.14 Ryan Lindgrein 7 0 0 0 2 5 0 0 0 0 5 0.0 17.14 Ryan Lindgrein 20 7 17 24 3 2 0 0 0 4 20.0 0 0 0 4 20.0 0 0 0 4 20.0 0 0 0 4 0 0 0 0 14 20.0 17.20 10.0 10 0 10 0 0 0 0 0 0 0 0 0 0 11.2 12.0 12.0 12.0 12.0 10.0 10.0 10.0 10.0 10.0 10.0 10.0 10.0 10.0 10.0 10.0 10.0 10.0<	Zac Jones	3	0	0	0	-3	2	0	0	0	0	2		
Chris Kreder 18 9 2 11 6 21 2 0 0 0 40 22.5 1042 Reas Laffeningen 7 0 1 1 0 4 0 0 0 0 17.14 Ryan Laffeningen 7 0 1 0 4 0 0 0 0 5 0.0 17.14 Ryan Laffeningen 5 1 2 3 7 2 0 0 0 8 12.5 23.20 Tyler Plink 20 7 17 24 3 2 0 0 0 4 20.00 0 0 4 12.00 12.8 12.00 12.00 12.00 12.00 0 0 0 0 0 0 0 0 0 0 0 0 0 12.8 12.00 12.8 14.10 12.00 12.4 12.00 12.4 12.00 12.4 12.00 12.4 12.00 12.4 12.00 12.4 12.00 12.4<	Kaapo Kakko	5	1	0	1	-1	0	0	0	0	0	11	9.1	16:20
Synth Linggen 7 0 1 1 0 4 0 0 0 5 0.0 1840 KAndre Mannin 2 0 <td< td=""><td>· · ·</td><td>18</td><td>9</td><td>2</td><td>11</td><td>6</td><td>21</td><td>2</td><td>0</td><td>0</td><td>0</td><td>40</td><td>22.5</td><td>16:42</td></td<>	· · ·	18	9	2	11	6	21	2	0	0	0	40	22.5	16:42
Conor Mackey 1 0 0 0 2 5 0 0 0 0 - 1550 Arten Planain 20 7 17 24 3 2 0 <td< td=""><td>Alexis Lafrenière</td><td>5</td><td>0</td><td>3</td><td>3</td><td>2</td><td>4</td><td>0</td><td>0</td><td>0</td><td>0</td><td>11</td><td>0.0</td><td>17:14</td></td<>	Alexis Lafrenière	5	0	3	3	2	4	0	0	0	0	11	0.0	17:14
Conor Mackey 1 0 0 0 2 5 0 0 0 0 - 1590 Arteni Paratin 20 7 17 24 3 2 0 <t< td=""><td>Ryan Lindgren</td><td>7</td><td>0</td><td>1</td><td>1</td><td>0</td><td>4</td><td>0</td><td>0</td><td>0</td><td>0</td><td>5</td><td>0.0</td><td>18:41</td></t<>	Ryan Lindgren	7	0	1	1	0	4	0	0	0	0	5	0.0	18:41
Artem Paratin 20 7 17 24 3 2 2 0 0 0 36 194 2006 Prider Bildek 20 3 3 6 1 6 0 0 0 44 2 0 0 0 44 2 0.0 0 0 0 0 0 0 0 0 0 1726 Vincent Trocheck 14 3 5 8 1 8 0 0 1 1 0 67 3.0 2255 Jarony Vessey 12 2 1 3 3 0 0 1 0 16 12.5 15.25	Connor Mackey	1	0	0	0	-2	5	0	0	0	0	0	-	15:50
Tyder Pluck 20 3 3 6 1 6 0 0 0 41 7.3 13.1 17.26 Vincent Tracheck 14 3 6 8 -1 8 0 0 0 0 2 0.0 17.26 Vincent Tracheck 14 3 6 8 -1 8 0 0 0 3.7 8.1 1916 Jacob Trouba 29 2 8 10 4 8 0 1 0 67 3.0 22.55 Blake Wheeler 45 14 27 41 7 22 4 2 5 0 144 10.4 10.8 12.5 15.25 12.2 12.8 12.9 9.12 12.9 9.9	K'Andre Miller	5	1	2	3	7	2	0	0	0	0	8	12.5	23:20
Parten 5 0 0 4 2 0 0 0 2 0.0 17.28 Vancent Trocheck 14 3 5 8 1 8 0 1 0 0 0 10	Artemi Panarin	20	7	17	24	3	2	2	0	0	0	36	19.4	20:06
Vincent Trocheck 14 3 5 8 -1 8 0 0 0 37 8.1 1915 Jaronb Troubed 29 2 8 10 4 8 0 1 0 67 30 2255 Jarony Vesey 12 2 1 3 -3 0 0 0 1 0 16 125 1352 Blake Wheeler 45 14 27 41 7 22 4 2 5 0 14 104 1923 Mac Zhanejad 18 6 5 11 3 4 0 10 0 0 0 161 1828 Goatender CP CS W L OT CA SV% SA SV CA SO TOI Loid Somingue 3 3 2 17 11 8 259 .914 970 87 93	Tyler Pitlick	20	3	3	6	1	6	0	0	0	0	41	7.3	13:17
Jacob Trouba 29 2 8 10 4 8 0 1 1 0 67 3.0 22.5 Binary Vesey 12 2 1 3 3 0 0 1 0 67 3.0 22.5 134 10.4 192.3 Biak Wheeler 45 14 27 41 7 22 4 2 5 0 134 10.4 192.3 Mka Zhanejad 18 6 5 11 3 4 0 1 0 0 47 12.8 162.3 Coaltender GP GS W L OT GAA SV SA SV GA SO TOI Losis Domingue 3 3 1 2 0 2.64 .910 87 93 2 2.157.47 Igor Shesterkin 3 3 2 1 3 4 8 31 0 0 0 59 1.7 2.158 State Sogosian 28 1 <td>Braden Schneider</td> <td>5</td> <td>0</td> <td>0</td> <td>0</td> <td>-4</td> <td>2</td> <td>0</td> <td>0</td> <td>0</td> <td>0</td> <td>2</td> <td>0.0</td> <td>17:26</td>	Braden Schneider	5	0	0	0	-4	2	0	0	0	0	2	0.0	17:26
Jinmy Vesey 12 2 1 3 -3 0 0 1 0 16 12.5 13.52 Blake Wheeler 45 14 27 41 7 22 4 2 5 0 134 10.4 1923 Mac Zibanejad 18 6 5 11 3 4 0 1 0 0 4 12.5 10.4 1923 Mac Zibanejad 3 3 1 2 0 2.64 .910 89 81 8 0 18153 Jonafhan Quick 36 36 17 11 8 2.59 .912 102 93 9 0 18316 Wild Career vs. Opponent Stats Skater CP C P PIM PP SH GW OT S S% TO/F Scach Bogsian 28 1 3 4 -8 31 0 0 0 17 11.8 17.3 2153 Jonas Brodin 17 1 4	Vincent Trocheck	14	3	5	8	-1	8	0	0	0	0	37	8.1	19:15
Jinmy Vesey 12 2 1 3 -3 0 0 1 0 16 12.5 13.8 Biake Wheeler 45 14 27 41 7 22 4 0 1 0 16 12.5 13.2 Biake Wheeler 45 14 27 41 7 22 4 0 1 0 0 4 12.8 18.25 Goatender GP GS W L OT GAA SV% SA SV GA SO TOI Louis Domingue 3 3 1 2 0 2.64 .910 89 81 8 0 181:53 Jonaf And 3 3 2 1 0 2.59 .912 102 93 9 0 183:16 Wild Career vs. Opponent Stats Stater QP A -P PIM PP SH GW OT S S% TOI/G Stater QP G A P PIM	Jacob Trouba	29	2	8	10	4	8	0	1	1	0	67	3.0	22:55
Blake Wheeler 45 14 27 41 7 22 4 2 5 0 134 10.4 19.23 Mika Zibanejad 18 6 5 11 3 4 0 1 0 0 47 12.8 18.25 Goaltender GP GS W L OT GAA SV% SA SV GA SV GA SU	Jimmy Vesey	12	2	1	3	-3	0	0	0	1	0	16	12.5	
Mika Zibanejad 18 6 5 11 3 4 0 1 0 0 47 12.8 18.25 Goaltender GP GS W L OT GAA SV% SA SV GA SO TOI Louis Domingue 3 3 1 2 0 2.44 .910 89 81 8 0 18153 Jonaf Brand -		45	14	27	41	7	22	4	2	5	0	134	10.4	19:23
Louis Domingue 3 3 1 2 0 2.64 .910 89 81 8 0 181:33 Dylan Garand -	Mika Zibanejad	18	6	5	11	3	4	0	1	0	0	47	12.8	
Dylan Garand . <t< th=""><th>Goaltender</th><th>GP</th><th>GS</th><th>W</th><th>L</th><th>ОТ</th><th>GA</th><th>A</th><th>SV%</th><th>SA</th><th>SV</th><th>GA</th><th>SO</th><th>TOI</th></t<>	Goaltender	GP	GS	W	L	ОТ	GA	A	SV%	SA	SV	GA	SO	TOI
Dylan Garand . <t< td=""><td>Louis Domingue</td><td>3</td><td>3</td><td>1</td><td>2</td><td>0</td><td>2.6</td><td>4</td><td>.910</td><td>89</td><td>81</td><td>8</td><td>0</td><td>181:53</td></t<>	Louis Domingue	3	3	1	2	0	2.6	4	.910	89	81	8	0	181:53
Jonathan Quick 36 36 17 11 8 2.59 .904 970 877 93 2 2157.47 Igor Shesterkin 3 3 2 1 0 2.95 .912 102 93 9 0 183.16 Wild Career vs. Opponent Stats Skater GP G A P +/- PIM PP SH GW OT S S% TOI/G Zach Bogosian 28 1 3 4 -8 31 0 0 0 59 1.7 215.3 Jonas Brodin 17 1 4 5 2 2 0 0 0 1.7 1.18 17.39 Jona Brodin 17 1 4 5 2 2 0 0 0 1.8 1.0 1.0 4.8 21.38 Conor Dewar 4 0 0 0 0 0 0 0									-					-
Igor Shesterkin 3 3 2 1 0 2.95 .912 102 93 9 0 183:16 Wild Career vs. Opponent Stats Skater GP G A P +/- PIM PP SH GW OT S S% TOVG Zach Bogosian 28 1 3 4 -8 31 0 0 0 59 1.7 21:53 Matt Boldy 5 2 3 5 1 2 0 0 0 0 14 82 21:38 Comor Dewar 4 0 0 0 2 0 0 0 1 0.0 818 1 0.0 0		36	36	17	11	8	2.5	9	.904	970	877	93	2	2157:47
Wild Career vs. Opponent Stats Skater GP G A P +/- PIM PP SH GW OT S S% TOU/G Zach Bogosian 28 1 3 4 -8 31 0 0 0 0 17 21:53 Jonas Brodin 17 1 4 5 2 2 0 0 0 0 17 11:8 17:39 Jonas Brodin 17 1 4 5 2 0 0 0 0 10 0 91:88 20:00 0 0 0 0 8:41 10.0 91:88 10:00 1 1 0														
Zach Bogosian 28 1 3 4 -8 31 0 0 0 59 1.7 21:53 Matt Boldy 5 2 3 5 1 2 0 0 0 17 11.8 17:39 Jonas Brodin 17 1 4 5 2 0 0 0 0 17 14.8 21:38 Connor Dewar 4 0 0 0 -3 2 0 0 0 10 9:18 Brandon Duhaime 5 0 0 0 -3 2 0 0 0 0 8.11 1 0		CP	6	•	P		DIM	DD	ец	CW	OT	6	50/	TOUG
Matt Boldy 5 2 3 5 1 2 0 0 0 17 11.8 17.39 Jonas Brodin 17 1 4 5 2 2 0 0 0 21 4.8 21:38 Connor Dewar 4 0 0 -2 0 0 0 0 21 4.8 21:38 Brandon Duhaime 5 0 0 -2 0 0 0 0 61 0.0 9:18 Brandon Duhaime 5 0 0 0 -3 2 0 0 0 0 65 17:24 Brock Faber 1 0 1 1 1 0 0 0 0 1 1 1.0 1 1.332 Ryan Hartman 14 2 4 6 -5 10 0 0 0 26 7.7 14:20 Daemon Hunt 1 0 0 0 0 0 0 0 0 16.7 16			G	A	- F	T/-	PIN		эп	(377				
Jonas Brodin 17 1 4 5 2 2 0 0 0 21 4.8 21:38 Connor Dewar 4 0 0 -2 0 0 0 0 1 0.0 9:18 Brandon Duhaime 5 0 0 -3 2 0 0 0 6 0.0 8:41 Joel Eriksson Ek 10 2 3 5 2 2 0 0 0 6 0.0 8:41 Joel Eriksson Ek 1 0 1 1 0 0 0 0 0 0 0 0 0 0 0 17:24 Brock Faber 1 0 1 1 1 0 0 0 1 0 10.0 14:41 13:32 Ryan Hartman 14 2 4 6 -5 10 0 0 0 26 7.7 14:20 Daemon Hunt 1 0 0 0 0 0 0				-		-								
Connor Dewar 4 0 0 -2 0 0 0 1 0.0 9:18 Brandon Duhaime 5 0 0 -3 2 0 0 0 6 0.0 8:41 Joel Eriksson Ek 10 2 3 5 2 2 0 0 0 31 6.5 17:24 Brock Faber 1 0 1 1 0 0 0 0 0 0 40 10.0 14:41 Frederick Gaudreau 8 1 0 1 2 2 0 0 1 0 10.0 14:41 Paren Hartman 14 2 4 6 -5 10 0 0 0 0 0 -8:18 Marcus Johansson 36 9 13 22 -6 2 3 0 1 0 13:132 Vinni Lettieri 2 0 0 -1 0 0 0 3 3 0.0 13:13:131	-						31	0	0	0	0	59	1.7	21:53
Brandon Duhaime 5 0 0 -3 2 0 0 0 6 0.0 8:41 Joel Eriksson Ek 10 2 3 5 2 2 0 0 0 31 6.5 17:24 Brock Faber 1 0 1 1 0 0 0 0 0 0 0 - 24:19 Marcus Foligno 25 4 11 15 7 27 0 0 10 40 10.0 14:41 Frederick Gaudreau 8 1 0 1 2 2 0 0 0 0 0 0 11 9.1 13:32 Ryan Hartman 14 2 4 6 -5 10 0 0 0 - 8:18 Marcus Johansson 36 9 13 22 -6 2 3 0 10 54 16.7 16:27 Kirill Kaprizov 5 1 4 5 -5 2 0 <t< td=""><td>Matt Boldy</td><td>5</td><td>2</td><td>3</td><td>5</td><td>1</td><td>31 2</td><td>0</td><td>0</td><td>0</td><td>0</td><td>59 17</td><td>1.7 11.8</td><td>21:53 17:39</td></t<>	Matt Boldy	5	2	3	5	1	31 2	0	0	0	0	59 17	1.7 11.8	21:53 17:39
Joel Eriksson Ek10235220000316.517:24Brock Faber101110000000-24:19Marcus Foligno254111572700104010.014:41Frederick Gaudreau81012200104010.014:41Frederick Gaudreau8101220000267.714:20Daemon Hunt100000000000-8:18Marcus Johansson3691322-6230105416.716:27Kirill Kaprizov5145-52000310.13:0113:02Pat Maroon20224-547000310.13:0113:01Pat Maroon20224-5470001414.317:30Jake Middleton5011-260001414.317:30Jake Middleton501-2000040.011:24Marco Rossi	Matt Boldy Jonas Brodin	5 17	2 1	3 4	5 5	1 2	31 2 2	0 0 0	0 0 0	0 0 0	0 0 0	59 17 21	1.7 11.8 4.8	21:53 17:39 21:38
Brock Faber 1 0 1 1 1 0 0 0 0 0 0 0 0 - 24:19 Marcus Foligno 25 4 11 15 7 27 0 0 1 0 40 10.0 14:41 Frederick Gaudreau 8 1 0 1 2 2 0 0 1 0 11 9.1 13:32 Ryan Hartman 14 2 4 6 -5 10 16.7 16:27 16:27 16:7 16:27 16:27 16:37 16:27 16:37	Matt Boldy Jonas Brodin Connor Dewar	5 17 4	2 1 0	3 4 0	5 5 0	1 2 -2	31 2 2 0	0 0 0 0	0 0 0 0	0 0 0 0	0 0 0 0	59 17 21 1	1.7 11.8 4.8 0.0	21:53 17:39 21:38 9:18
Marcus Foligno 25 4 11 15 7 27 0 0 1 0 40 10.0 14:41 Frederick Gaudreau 8 1 0 1 2 2 0 0 1 0 11 9.1 13:32 Ryan Hartman 14 2 4 6 -5 10 0 0 0 26 7.7 14:20 Daemon Hunt 1 0 13:01 14:20 13:32 14 12:32 14 13:30 13:01 <td< td=""><td>Matt Boldy Jonas Brodin Connor Dewar Brandon Duhaime</td><td>5 17 4 5</td><td>2 1 0 0</td><td>3 4 0 0</td><td>5 5 0 0</td><td>1 2 -2 -3</td><td>31 2 2 0 2</td><td>0 0 0 0 0</td><td>0 0 0 0</td><td>0 0 0 0</td><td>0 0 0 0</td><td>59 17 21 1 6</td><td>1.7 11.8 4.8 0.0 0.0</td><td>21:53 17:39 21:38 9:18 8:41</td></td<>	Matt Boldy Jonas Brodin Connor Dewar Brandon Duhaime	5 17 4 5	2 1 0 0	3 4 0 0	5 5 0 0	1 2 -2 -3	31 2 2 0 2	0 0 0 0 0	0 0 0 0	0 0 0 0	0 0 0 0	59 17 21 1 6	1.7 11.8 4.8 0.0 0.0	21:53 17:39 21:38 9:18 8:41
Frederick Gaudreau 8 1 0 1 2 2 0 0 1 0 11 9.1 13:32 Ryan Hartman 14 2 4 6 -5 10 0 0 0 26 7.7 14:20 Daemon Hunt 1 0 0 0 0 0 0 0 0 0 0 0 - 8:18 Marcus Johansson 36 9 13 22 -6 2 3 0 1 0 54 16.7 16:27 Kirill Kaprizov 5 1 4 5 -5 2 0 0 0 21 4.8 20:22 Vinni Lettieri 2 0 0 0 0 0 0 37 5.4 12:32 Dakota Mermis 2 0 3 3 0 0 0 0 14 14.3 17:30 Jake Middleton 5 0 1 1 -2 6 0 0 0 <td>Matt Boldy Jonas Brodin Connor Dewar Brandon Duhaime Joel Eriksson Ek</td> <td>5 17 4 5 10</td> <td>2 1 0 0 2</td> <td>3 4 0 0 3</td> <td>5 5 0 0 5</td> <td>1 2 -2 -3 2</td> <td>31 2 2 0 2 2 2</td> <td>0 0 0 0 0</td> <td>0 0 0 0 0 0</td> <td>0 0 0 0 0 0</td> <td>0 0 0 0 0 0</td> <td>59 17 21 1 6 31</td> <td>1.7 11.8 4.8 0.0 0.0 6.5</td> <td>21:53 17:39 21:38 9:18 8:41 17:24</td>	Matt Boldy Jonas Brodin Connor Dewar Brandon Duhaime Joel Eriksson Ek	5 17 4 5 10	2 1 0 0 2	3 4 0 0 3	5 5 0 0 5	1 2 -2 -3 2	31 2 2 0 2 2 2	0 0 0 0 0	0 0 0 0 0 0	0 0 0 0 0 0	0 0 0 0 0 0	59 17 21 1 6 31	1.7 11.8 4.8 0.0 0.0 6.5	21:53 17:39 21:38 9:18 8:41 17:24
Ryan Hartman14246-5100000267.714:20Daemon Hunt10016:27Kirll Kaprizov5145-520000016:27Kirll Kaprizov5145-520000214.820:22Vinni Lettieri2000-10000013:0113:01Pat Maroon20224-5470000110.019:48Jon Merrill18213-501000110.019:48Jon Merrill18213-501000040.011:29Jake Middleton501-26000040.011:29Marco Rossi2101-2000000 <td>Matt Boldy Jonas Brodin Connor Dewar Brandon Duhaime Joel Eriksson Ek Brock Faber</td> <td>5 17 4 5 10 1</td> <td>2 1 0 0 2 0</td> <td>3 4 0 0 3 1</td> <td>5 5 0 0 5 1</td> <td>1 2 -2 -3 2 1</td> <td>31 2 2 0 2 2 2 0</td> <td>0 0 0 0 0 0 0</td> <td>0 0 0 0 0 0 0</td> <td>0 0 0 0 0 0 0</td> <td>0 0 0 0 0 0 0</td> <td>59 17 21 1 6 31 0</td> <td>1.7 11.8 4.8 0.0 0.0 6.5 -</td> <td>21:53 17:39 21:38 9:18 8:41 17:24 24:19</td>	Matt Boldy Jonas Brodin Connor Dewar Brandon Duhaime Joel Eriksson Ek Brock Faber	5 17 4 5 10 1	2 1 0 0 2 0	3 4 0 0 3 1	5 5 0 0 5 1	1 2 -2 -3 2 1	31 2 2 0 2 2 2 0	0 0 0 0 0 0 0	0 0 0 0 0 0 0	0 0 0 0 0 0 0	0 0 0 0 0 0 0	59 17 21 1 6 31 0	1.7 11.8 4.8 0.0 0.0 6.5 -	21:53 17:39 21:38 9:18 8:41 17:24 24:19
Daemon Hunt 1 0 1 <th1< th=""> 1 <th1< th=""> <th1< th=""> <th1< <="" td=""><td>Matt Boldy Jonas Brodin Connor Dewar Brandon Duhaime Joel Eriksson Ek Brock Faber Marcus Foligno</td><td>5 17 4 5 10 1 25</td><td>2 1 0 2 0 4</td><td>3 4 0 3 1 11</td><td>5 5 0 0 5 1 15</td><td>1 2 -2 -3 2 1 7</td><td>31 2 2 0 2 2 2 0 27</td><td>0 0 0 0 0 0 0 0 0</td><td>0 0 0 0 0 0 0 0</td><td>0 0 0 0 0 0 0 1</td><td>0 0 0 0 0 0 0 0 0</td><td>59 17 21 1 6 31 0 40</td><td>1.7 11.8 4.8 0.0 0.0 6.5 - 10.0</td><td>21:53 17:39 21:38 9:18 8:41 17:24 24:19 14:41</td></th1<></th1<></th1<></th1<>	Matt Boldy Jonas Brodin Connor Dewar Brandon Duhaime Joel Eriksson Ek Brock Faber Marcus Foligno	5 17 4 5 10 1 25	2 1 0 2 0 4	3 4 0 3 1 11	5 5 0 0 5 1 15	1 2 -2 -3 2 1 7	31 2 2 0 2 2 2 0 27	0 0 0 0 0 0 0 0 0	0 0 0 0 0 0 0 0	0 0 0 0 0 0 0 1	0 0 0 0 0 0 0 0 0	59 17 21 1 6 31 0 40	1.7 11.8 4.8 0.0 0.0 6.5 - 10.0	21:53 17:39 21:38 9:18 8:41 17:24 24:19 14:41
Marcus Johansson 36 9 13 22 -6 2 3 0 1 0 54 16.7 16:27 Kirill Kaprizov 5 1 4 5 -5 2 0 0 0 21 4.8 20:22 Vinni Lettieri 2 0 0 0 -1 0 0 0 0 3 0.0 13:01 Pat Maroon 20 2 2 4 -5 47 0 0 0 3 0.0 13:01 Pat Maroon 20 2 2 4 -5 47 0 0 0 1 0.0 19:48 Jon Merrill 18 2 1 3 -5 0 1 0 0 0 14 14.3 17:30 Jake Middleton 5 0 1 1 -2 6 0 0 0 4 0.0 11:29 Marco Rossi 2 1 0 1 -2 0 0 0	Matt Boldy Jonas Brodin Connor Dewar Brandon Duhaime Joel Eriksson Ek Brock Faber Marcus Foligno Frederick Gaudreau	5 17 4 5 10 1 25 8	2 1 0 2 0 4 1	3 4 0 3 1 11 0	5 5 0 5 1 15 1	1 2 -2 -3 2 1 7 2	31 2 2 0 2 2 0 2 2 0 27 2	0 0 0 0 0 0 0 0 0 0	0 0 0 0 0 0 0 0 0 0 0 0	0 0 0 0 0 0 0 0 1 1	0 0 0 0 0 0 0 0 0 0	59 17 21 1 6 31 0 40 11	1.7 11.8 4.8 0.0 0.0 6.5 - 10.0 9.1	21:53 17:39 21:38 9:18 8:41 17:24 24:19 14:41 13:32
Kirill Kaprizov 5 1 4 5 -5 2 0 0 0 21 4.8 20:22 Vinni Lettieri 2 0 0 0 -1 0 0 0 0 3 0.0 13:01 Pat Maroon 20 2 2 4 -5 47 0 0 0 3 0.0 13:01 Pat Maroon 20 2 2 4 -5 47 0 0 0 3 0.0 13:01 Dakota Mermis 2 0 3 3 3 0 0 0 0 1 0.0 19:48 Jon Merrill 18 2 1 3 -5 0 1 0 0 0 14 14.3 17:30 Jake Middleton 5 0 1 1 -2 6 0 0 0 4 0.0 11:29 Marco Rossi 2 1 0 1 -2 0 0 0 0 2	Matt Boldy Jonas Brodin Connor Dewar Brandon Duhaime Joel Eriksson Ek Brock Faber Marcus Foligno Frederick Gaudreau Ryan Hartman	5 17 4 5 10 1 25 8 14	2 1 0 2 0 4 1 2	3 4 0 0 3 1 11 0 4	5 5 0 5 1 15 1 6	1 2 -2 -3 2 1 7 2 -5	31 2 2 0 2 2 0 2 2 0 27 2 10	0 0 0 0 0 0 0 0 0 0 0 0	0 0 0 0 0 0 0 0 0 0 0 0 0	0 0 0 0 0 0 0 1 1 1 0	0 0 0 0 0 0 0 0 0 0 0 0	59 17 21 1 6 31 0 40 11 26	1.7 11.8 4.8 0.0 0.0 6.5 - 10.0 9.1 7.7	21:53 17:39 21:38 9:18 8:41 17:24 24:19 14:41 13:32 14:20
Vinni Lettieri 2 0 0 0 -1 0 0 0 0 3 0.0 13:01 Pat Maroon 20 2 2 4 -5 47 0 0 0 37 5.4 12:32 Dakota Mermis 2 0 3 3 3 0 0 0 0 1 0.0 19:48 Jon Merrill 18 2 1 3 -5 0 1 0 0 14 14.3 17:30 Jake Middleton 5 0 1 1 -2 6 0 0 0 18:36 Nic Petan 3 0 0 -2 2 0 0 0 4 0.0 11:29 Marco Rossi 2 1 0 1 -2 0 0 0 0 20 20.0 17:54 Goaltender GP GS W L<	Matt Boldy Jonas Brodin Connor Dewar Brandon Duhaime Joel Eriksson Ek Brock Faber Marcus Foligno Frederick Gaudreau Ryan Hartman Daemon Hunt	5 17 4 5 10 1 25 8 14 1	2 1 0 2 0 4 1 2 0	3 4 0 3 1 11 0 4 0	5 5 0 5 1 15 1 6 0	1 2 -2 -3 2 1 7 2 -5 0	31 2 0 2 2 2 0 27 2 2 10 0	0 0 0 0 0 0 0 0 0 0 0 0 0 0	0 0 0 0 0 0 0 0 0 0 0 0	0 0 0 0 0 0 0 1 1 1 0 0	0 0 0 0 0 0 0 0 0 0 0 0 0 0	59 17 21 1 6 31 0 40 11 26 0	1.7 11.8 4.8 0.0 0.0 6.5 - 10.0 9.1 7.7 -	21:53 17:39 21:38 9:18 8:41 17:24 24:19 14:41 13:32 14:20 8:18
Pat Maroon 20 2 2 4 -5 47 0 0 0 37 5.4 12:32 Dakota Mernis 2 0 3 3 3 0 0 0 0 1 0.0 19:48 Jon Merrill 18 2 1 3 -5 0 1 0 0 14 14.3 17:30 Jake Middleton 5 0 1 1 -2 6 0 0 0 4 0.0 18:36 Nic Petan 3 0 0 -2 2 0 0 0 4 0.0 11:29 Marco Rossi 2 1 0 1 -2 0 0 0 4 2.0 16:34 Mats Zuccarello 7 4 3 7 -3 4 2 0 0 0 20 16:34 Mats Zuccarello GP GS W L OT GAA SV% SA SV GA SO TOI	Matt Boldy Jonas Brodin Connor Dewar Brandon Duhaime Joel Eriksson Ek Brock Faber Marcus Foligno Frederick Gaudreau Ryan Hartman Daemon Hunt Marcus Johansson	5 17 4 5 10 1 25 8 14 1 36	2 1 0 2 0 4 1 2 0 9	3 4 0 3 1 11 0 4 0 13	5 5 0 5 1 15 1 6 0 22	1 2 -2 -3 2 1 7 2 -5 0 -6	31 2 2 0 2 2 0 27 2 10 0 27 2 2	0 0 0 0 0 0 0 0 0 0 0 0 0 3	0 0 0 0 0 0 0 0 0 0 0 0 0 0 0	0 0 0 0 0 0 0 1 1 0 0 0 1	0 0 0 0 0 0 0 0 0 0 0 0 0	59 17 21 1 6 31 0 40 11 26 0 54	1.7 11.8 4.8 0.0 0.0 6.5 - 10.0 9.1 7.7 - 16.7	21:53 17:39 21:38 9:18 8:41 17:24 24:19 14:41 13:32 14:20 8:18 16:27
Dakota Mermis 2 0 3 3 3 0 0 0 0 1 0.0 19:48 Jon Merrill 18 2 1 3 -5 0 1 0 0 14 14.3 17:30 Jake Middleton 5 0 1 1 -2 6 0 0 0 4 10.0 18:36 Nic Petan 3 0 0 -2 2 0 0 0 4 0.0 11:29 Marco Rossi 2 1 0 1 -2 0 0 0 4 20.0 16:34 Mats Zuccarello 7 4 3 7 -3 4 2 0 0 0 20.0 17:54 Goaltender GP GS W L OT GAA SV% SA SV GA SO TOI Marc-Andre Fleury 65 63	Matt Boldy Jonas Brodin Connor Dewar Brandon Duhaime Joel Eriksson Ek Brock Faber Marcus Foligno Frederick Gaudreau Ryan Hartman Daemon Hunt Marcus Johansson Kirill Kaprizov	5 17 4 5 10 1 25 8 14 1 1 36 5	2 1 0 2 0 4 1 2 0 9 1	3 4 0 3 1 11 0 4 0 13 4	5 5 0 5 1 15 1 6 0 22 5	1 2 -2 -3 2 1 7 2 -5 0 -6 -5	31 2 2 0 2 2 0 27 2 7 2 10 0 2 2 2	0 0 0 0 0 0 0 0 0 0 0 0 3 0	0 0 0 0 0 0 0 0 0 0 0 0 0 0 0 0 0	0 0 0 0 0 0 0 1 1 0 0 0 1 0	0 0 0 0 0 0 0 0 0 0 0 0 0 0 0 0	59 17 21 1 6 31 0 40 40 11 26 0 54 21	1.7 11.8 4.8 0.0 0.0 6.5 - 10.0 9.1 7.7 - 16.7 4.8	21:53 17:39 21:38 9:18 8:41 17:24 24:19 14:41 13:32 14:20 8:18 16:27 20:22
Jon Merrill 18 2 1 3 -5 0 1 0 0 14 14.3 17:30 Jake Middleton 5 0 1 1 -2 6 0 0 0 8 0.0 18:36 Nic Petan 3 0 0 -2 2 0 0 0 4 0.0 11:29 Marco Rossi 2 1 0 1 -2 0 0 0 4 20.0 16:34 Mats Zuccarello 7 4 3 7 -3 4 2 0 0 0 20.0 17:54 Goaltender GP GS W L OT GAA SV% SA SV GA SO TOI Marc-Andre Fleury 65 63 34 20 10 2.80 .907 1927 1747 180 4 3856:41	Matt Boldy Jonas Brodin Connor Dewar Brandon Duhaime Joel Eriksson Ek Brock Faber Marcus Foligno Frederick Gaudreau Ryan Hartman Daemon Hunt Marcus Johansson Kirill Kaprizov Vinni Lettieri	5 17 4 5 10 1 25 8 14 1 36 5 2	2 1 0 2 0 4 1 2 0 9 9 1 0	3 4 0 3 1 11 0 4 0 13 4 0	5 5 0 5 1 15 1 6 0 22 5 0	1 -2 -3 2 1 7 2 -5 0 -6 -5 -1	31 2 2 0 2 2 0 27 2 10 0 27 2 2 10 0 2 2 0	0 0 0 0 0 0 0 0 0 0 0 0 0 0 0 0 0 0 0	0 0 0 0 0 0 0 0 0 0 0 0 0 0 0 0 0 0	0 0 0 0 0 0 0 0 1 1 0 0 0 1 0 0	0 0 0 0 0 0 0 0 0 0 0 0 0 0 0 0 0 0	59 17 21 6 31 0 40 40 11 26 0 54 21 3	1.7 11.8 4.8 0.0 6.5 - 10.0 9.1 7.7 - 16.7 4.8 0.0	21:53 17:39 21:38 9:18 8:41 17:24 24:19 14:41 13:32 14:20 8:18 16:27 20:22 13:01
Jake Middleton 5 0 1 1 -2 6 0 0 0 8 0.0 18:36 Nic Petan 3 0 0 -2 2 0 0 0 4 0.0 11:29 Marco Rossi 2 1 0 1 -2 0 0 0 4 20 16:34 Mats Zuccarello 7 4 3 7 -3 4 2 0 0 0 20 20.0 17:54 Goaltender GP GS W L OT GAA SV SA SV GA SO TOI Marc-Andre Fleury 65 63 34 20 10 2.80 .907 1927 1747 180 4 3856:41	Matt Boldy Jonas Brodin Connor Dewar Brandon Duhaime Joel Eriksson Ek Brock Faber Marcus Foligno Frederick Gaudreau Ryan Hartman Daemon Hunt Marcus Johansson Kirill Kaprizov Vinni Lettieri Pat Maroon	5 17 4 5 10 1 25 8 14 1 36 5 2 20	2 1 0 2 0 4 1 2 0 9 9 1 0 2	3 4 0 3 1 11 0 4 0 13 4 0 2	5 5 0 5 1 15 1 6 0 22 5 0 4	1 2 -2 -3 2 1 7 7 2 -5 0 -6 -5 -5 -1 -5	31 2 2 0 2 2 0 27 2 10 0 2 2 2 2 0 0 47	0 0 0 0 0 0 0 0 0 0 0 0 0 0 0 0 0 0 0	0 0 0 0 0 0 0 0 0 0 0 0 0 0 0 0 0 0 0	0 0 0 0 0 0 0 1 1 0 0 1 0 0 0 0	0 0 0 0 0 0 0 0 0 0 0 0 0 0 0 0 0 0 0	59 17 21 1 6 31 0 40 11 26 0 54 21 3 37	1.7 11.8 4.8 0.0 6.5 - 10.0 9.1 7.7 - 16.7 4.8 0.0 5.4	21:53 17:39 21:38 9:18 8:41 17:24 24:19 14:41 13:32 14:20 8:18 16:27 20:22 13:01 12:32
Nic Petan 3 0 0 -2 2 0 0 0 4 0.0 11:29 Marco Rossi 2 1 0 1 -2 0 0 0 0 4 25.0 16:34 Mats Zuccarello 7 4 3 7 -3 4 2 0 0 0 20.0 17:54 Goaltender GP GS W L OT GAA SV SA SV GA SO TOI Marc-Andre Fleury 65 63 34 20 10 2.80 .907 1927 1747 180 4 3856:41	Matt Boldy Jonas Brodin Connor Dewar Brandon Duhaime Joel Eriksson Ek Brock Faber Marcus Foligno Frederick Gaudreau Ryan Hartman Daemon Hunt Marcus Johansson Kirill Kaprizov Vinni Lettieri Pat Maroon Dakota Mermis	5 17 4 5 10 1 25 8 14 1 36 5 2 20 20 2	2 1 0 2 0 4 1 2 0 9 9 1 0 9 2 0	3 4 0 3 1 1 11 0 4 0 13 4 0 2 3	5 5 0 0 5 1 15 1 6 0 22 5 0 4 3	1 2 -2 -3 2 1 7 2 -3 2 1 7 2 -3 0 -6 -5 -5 -1 -5 3	31 2 0 2 0 2 0 27 2 10 0 2 2 0 47 0	0 0 0 0 0 0 0 0 0 0 0 0 0 0 0 0 0 0 0	0 0 0 0 0 0 0 0 0 0 0 0 0 0 0 0 0 0 0	0 0 0 0 0 0 0 1 1 0 0 0 1 0 0 0 0 0 0	0 0 0 0 0 0 0 0 0 0 0 0 0 0 0 0 0 0 0	59 17 21 1 6 31 0 40 11 26 0 54 21 3 37 1	1.7 11.8 4.8 0.0 6.5 - 10.0 9.1 7.7 - 16.7 4.8 0.0 5.4 0.0	21:53 17:39 21:38 9:18 8:41 17:24 24:19 14:41 13:32 14:20 8:18 16:27 20:22 13:01 12:32 19:48
Marco Rossi 2 1 0 1 -2 0 0 0 0 4 25.0 16:34 Mats Zuccarello 7 4 3 7 -3 4 2 0 0 0 20 20.0 17:54 Goaltender GP GS W L OT GAA SV% SA SV GA SO TOI Marc-Andre Fleury 65 63 34 20 10 2.80 .907 1927 1747 180 4 3856:41	Matt Boldy Jonas Brodin Connor Dewar Brandon Duhaime Joel Eriksson Ek Brock Faber Marcus Foligno Frederick Gaudreau Ryan Hartman Daemon Hunt Marcus Johansson Kirill Kaprizov Vinni Lettieri Pat Marcon Dakota Mermis Jon Merrill	5 17 4 5 10 1 25 8 14 1 36 5 2 20 20 2 18	2 1 0 2 0 4 1 2 0 9 9 1 0 9 2 0 2	3 4 0 3 1 11 0 4 0 13 4 0 2 3 1	5 5 0 0 5 1 15 1 6 0 22 5 0 4 3 3	1 2 -2 -3 2 1 7 2 -3 2 1 7 2 -3 0 -6 -5 -5 -1 -5 3 3 -5	31 2 0 2 0 2 0 27 2 10 0 2 2 0 2 0 47 0 0	0 0 0 0 0 0 0 0 0 0 0 0 0 0 0 0 0 0 0	0 0 0 0 0 0 0 0 0 0 0 0 0 0 0 0 0 0 0	0 0 0 0 0 0 0 1 1 0 0 0 0 0 0 0 0 0 0 0	0 0 0 0 0 0 0 0 0 0 0 0 0 0 0 0 0 0 0	59 17 21 1 6 31 0 40 11 26 0 54 21 3 37 1 1 4	1.7 11.8 4.8 0.0 0.0 6.5 - - 10.0 9.1 7.7 - 16.7 4.8 0.0 5.4 0.0 14.3	21:53 17:39 21:38 9:18 8:41 17:24 24:19 14:41 13:32 14:20 8:18 16:27 20:22 13:01 12:32 19:48 17:30
Mats Zuccarello 7 4 3 7 -3 4 2 0 0 20 20.0 17:54 Goaltender GP GS W L OT GAA SV% SA SV GA SO TOI Marc-Andre Fleury 65 63 34 20 10 2.80 .907 1927 1747 180 4 3856:41	Matt Boldy Jonas Brodin Connor Dewar Brandon Duhaime Joel Eriksson Ek Brock Faber Marcus Foligno Frederick Gaudreau Ryan Hartman Daemon Hunt Marcus Johansson Kirill Kaprizov Vinni Lettieri Pat Marcon Dakota Mermis Jon Merrill Jake Middleton	5 17 4 5 10 1 25 8 8 14 1 36 5 2 20 20 2 18 5	2 1 0 2 0 4 1 2 0 9 9 1 0 2 0 0 2 0	3 4 0 0 3 1 1 11 0 4 0 13 4 0 2 3 3 1 1	5 5 0 0 5 1 15 1 6 0 22 5 0 4 3 3 1	1 2 -2 -3 2 1 7 7 2 -5 0 -6 -5 -1 -5 3 3 -5 -2	31 2 0 2 0 2 0 27 2 10 0 2 0 2 0 2 0 0 0 0 6	0 0 0 0 0 0 0 0 0 0 0 0 0 0 0 0 0 0 0	0 0 0 0 0 0 0 0 0 0 0 0 0 0 0 0 0 0 0	0 0 0 0 0 0 1 1 1 0 0 0 0 0 0 0 0 0 0 0	0 0 0 0 0 0 0 0 0 0 0 0 0 0 0 0 0 0 0	59 17 21 1 6 31 0 40 11 26 0 54 21 3 37 1 1 4 8	1.7 11.8 4.8 0.0 6.5 - 10.0 9.1 7.7 - 16.7 4.8 0.0 5.4 8 0.0 5.4 0.0 14.3 0.0	21:53 17:39 21:38 9:18 8:41 17:24 24:19 14:41 13:32 14:20 8:18 16:27 20:22 13:01 12:32 19:48 17:30 18:36
Goaltender GP GS W L OT GAA SV% SA SV GA SO TOI Marc-Andre Fleury 65 63 34 20 10 2.80 .907 1927 1747 180 4 3856:41	Matt Boldy Jonas Brodin Connor Dewar Brandon Duhaime Joel Eriksson Ek Brock Faber Marcus Foligno Frederick Gaudreau Ryan Hartman Daemon Hunt Marcus Johansson Kirill Kaprizov Vinni Lettieri Pat Maroon Dakota Mermis Jon Merrill Jake Middleton Nic Petan	5 17 4 5 10 1 25 8 14 1 36 5 2 20 20 2 2 18 5 3	2 1 0 2 0 4 1 2 0 9 9 1 0 2 0 0 2 0 0 0	3 4 0 0 3 1 11 0 4 0 13 4 0 13 4 0 13 4 0 13 1 0	5 5 0 0 5 1 15 1 6 0 22 5 0 4 3 3 1 0	1 2 -2 -3 2 1 7 2 -5 0 -6 -5 -5 -1 -5 -3 3 -5 -2 -2 -2	31 2 0 2 0 2 0 27 2 10 0 2 0 2 0 0 0 0 6 2	0 0 0 0 0 0 0 0 0 0 0 0 0 0 0 0 0 0 0	0 0 0 0 0 0 0 0 0 0 0 0 0 0 0 0 0 0 0	0 0 0 0 0 0 1 1 1 0 0 0 0 0 0 0 0 0 0 0	0 0 0 0 0 0 0 0 0 0 0 0 0 0 0 0 0 0 0	59 17 21 1 6 31 0 40 11 26 0 54 21 3 37 1 14 8 4	1.7 11.8 4.8 0.0 6.5 - - 10.0 9.1 7.7 - 16.7 4.8 0.0 5.4 0.0 5.4 0.0 0.1 4.3 0.0 0.0	21:53 17:39 21:38 9:18 8:41 17:24 24:19 14:41 13:32 14:20 8:18 16:27 20:22 13:01 12:32 19:48 17:30 18:36 11:29
Marc-Andre Fleury 65 63 34 20 10 2.80 .907 1927 1747 180 4 3856:41	Matt Boldy Jonas Brodin Connor Dewar Brandon Duhaime Joel Eriksson Ek Brock Faber Marcus Foligno Frederick Gaudreau Ryan Hartman Daemon Hunt Marcus Johansson Kirill Kaprizov Vinni Lettieri Pat Maroon Dakota Merrnis Jon Merrill Jake Middleton Nic Petan Marco Rossi	5 17 4 5 10 1 25 8 14 1 36 5 2 20 2 20 2 2 18 5 3 3 2	2 1 0 2 0 4 1 2 0 9 9 1 0 2 0 0 2 0 0 1	3 4 0 3 1 0 4 0 13 4 0 13 4 0 13 1 0 1 0 0 0	5 5 0 5 1 15 1 6 0 22 5 0 4 3 3 1 0 1 0 1	1 2 -3 2 -3 2 -3 2 -5 0 -6 -5 -1 -5 3 -5 -2 -2 -2 -2	31 2 0 2 0 27 2 10 0 2 0 2 0 2 0 0 2 0 0 6 2 0	0 0 0 0 0 0 0 0 0 0 0 0 0 0 0 0 0 0 0	0 0 0 0 0 0 0 0 0 0 0 0 0 0 0 0 0 0 0	0 0 0 0 0 0 0 1 1 1 0 0 0 0 0 0 0 0 0 0	0 0 0 0 0 0 0 0 0 0 0 0 0 0 0 0 0 0 0	59 17 21 1 6 31 0 40 11 26 0 54 21 3 37 1 14 8 4 4	1.7 11.8 4.8 0.0 6.5 - - 10.0 9.1 7.7 - 16.7 4.8 0.0 5.4 0.0 5.4 0.0 14.3 0.0 0.0 25.0	21:53 17:39 21:38 9:18 8:41 17:24 24:19 14:41 13:32 14:20 8:18 16:27 20:22 13:01 12:32 19:48 17:30 18:36 11:29 16:34
	Matt Boldy Jonas Brodin Connor Dewar Brandon Duhaime Joel Eriksson Ek Brock Faber Marcus Foligno Frederick Gaudreau Ryan Hartman Daemon Hunt Marcus Johansson Kirill Kaprizov Vinni Lettieri Pat Marcon Dakota Mermis Jon Merrill Jake Middleton Nic Petan Marco Rossi Marco Rossi	5 17 4 5 10 1 25 8 14 1 36 5 2 20 2 20 2 2 18 5 3 3 2 7	2 1 0 2 0 4 1 2 0 9 9 1 0 2 0 0 2 0 0 0 1 4 4	3 4 0 3 1 11 0 4 0 13 4 0 2 3 1 1 0 2 3 1 0 0 3	5 5 0 0 5 1 15 1 6 0 22 5 0 4 3 3 1 0 1 7 7	1 2 -2 -3 2 1 7 2 -5 0 -5 -5 0 -6 -5 -1 -5 -5 -5 -5 -2 -2 -2 -2 -2 -3	31 2 0 2 0 2 0 27 2 10 0 2 0 2 0 2 0 47 0 6 2 0 47 0 0 4	0 0 0 0 0 0 0 0 0 0 0 0 0 0 0 0 0 0 0	0 0 0 0 0 0 0 0 0 0 0 0 0 0 0 0 0 0 0	0 0 0 0 0 1 1 1 0 0 0 0 0 0 0 0 0 0 0 0	0 0 0 0 0 0 0 0 0 0 0 0 0 0 0 0 0 0 0	59 17 21 1 6 31 0 40 11 26 0 54 21 3 37 1 14 8 4 20	1.7 11.8 4.8 0.0 6.5 - - 10.0 9.1 7.7 - 16.7 4.8 0.0 5.4 0.0 14.3 0.0 0.0 25.0 20.0	21:53 17:39 21:38 9:18 8:41 17:24 24:19 14:41 13:32 14:20 8:18 16:27 20:22 13:01 12:32 19:48 17:30 18:36 11:29 16:34 17:54
	Matt Boldy Jonas Brodin Connor Dewar Brandon Duhaime Joel Eriksson Ek Brock Faber Marcus Foligno Frederick Gaudreau Ryan Hartman Daemon Hunt Marcus Johansson Kirill Kaprizov Vinni Lettieri Pat Marcon Dakota Mermis Jon Merrill Jake Middleton Nic Petan Marco Rossi Marco Rossi	5 17 4 5 10 1 25 8 14 1 36 5 2 20 2 2 20 2 2 18 5 3 2 7 7 GP	2 1 0 2 0 4 1 2 0 9 9 1 0 2 0 0 2 0 0 1 4 GS	3 4 0 0 3 1 1 11 0 4 0 13 4 0 2 3 3 1 1 0 0 3 3 W	5 5 0 0 5 1 15 1 6 0 22 5 0 4 3 3 1 0 1 7 L	1 2 -2 -3 2 1 7 2 -5 0 -5 -5 -5 -5 -5 -5 -5 -5 -2 -2 -2 -2 -2 -3 OT	31 2 2 0 2 2 0 2 2 0 2 7 2 2 10 0 2 2 0 0 4 7 0 0 6 6 2 0 0 4 4 GA	0 0 0 0 0 0 0 0 0 0 0 0 0 0 0 0 0 0 0	0 0 0 0 0 0 0 0 0 0 0 0 0 0 0 0 0 0 0	0 0 0 0 1 1 1 0 0 0 0 0 0 0 0 0 0 0 0 0	0 0 0 0 0 0 0 0 0 0 0 0 0 0 0 0 0 0 0	59 17 21 1 6 31 0 40 11 26 0 54 21 3 37 1 1 4 8 4 4 20 GA	1.7 11.8 4.8 0.0 6.5 - - 10.0 9.1 7.7 - - 16.7 4.8 0.0 5.4 0.0 14.3 0.0 0.0 25.0 20.0 SO	21:53 17:39 21:38 9:18 8:41 17:24 24:19 14:41 13:32 14:20 8:18 16:27 20:22 13:01 12:32 19:48 17:30 18:36 11:29 16:34 17:54 TOI



Minnesota Wild @ New York Rangers Career vs. Opposing Goaltenders

Rangers Career vs. Opposing Goaltenders Stats

		vs Marc-And	re Fleury (#29)			Shootout	
Skater	GP	G	S	S%	G	S	S%
Nick Bonino	18	4	22	18.2	0	1	0.0
Vill Cuylle	1	0	0	-	-	-	-
Barclay Goodrow	11	2	14	14.3	-	-	-
Erik Gustafsson	10	2	15	13.3	-	-	-
Zac Jones	2	0	0	-	-	-	-
Kaapo Kakko	4	1	8	12.5	1	1	100.0
Chris Kreider	18	7	47	14.9	-	-	-
Alexis Lafrenière	4	0	6	0.0	-	-	-
Ryan Lindgren	4	0	4	0.0	-	-	-
Connor Mackey	-	-	-	-	-	-	-
('Andre Miller	4	1	5	20.0	-	-	-
Artemi Panarin	11	9	28	32.1	2	2	100.0
Tyler Pitlick	9	0	10	0.0	-	-	-
Braden Schneider	3	0	2	0.0	-	-	-
/incent Trocheck	15	3	41	7.3	0	3	0.0
lacob Trouba	11	3	31	9.7	-	-	-
limmy Vesey	8	0	12	0.0	-	-	-
Blake Wheeler	25	3	64	4.7	1	1	100.0
Mika Zibanejad	13	4	33	12.1	0	2	0.0
,		vs. Filin Gust	tavsson (#32)	· · · · · · · · · · · · · · · · · · ·		Shootout	
Skater	GP	G	S	S%	G	S	S%
lick Bonino	3	0	7	0.0	1	1	100.0
		0	0		-	-	-
Vill Cuylle	1	0	0	-			-
· · ·	<u> </u>	0	3	- 0.0	-	_	-
Barclay Goodrow					-	-	
Barclay Goodrow Erik Gustafsson	1	0	3	0.0			-
Barclay Goodrow Frik Gustafsson Zac Jones	1 2	0	3	0.0 50.0	-	-	-
Sarclay Goodrow Erik Gustafsson Zac Jones Kaapo Kakko	1 2 1	0 1 0	3 2 0	0.0 50.0 - -	-	-	-
Barclay Goodrow Erik Gustafsson Zac Jones Kaapo Kakko Chris Kreider	1 2 1 1	0 1 0 0	3 2 0 0	0.0 50.0 -			
Barclay Goodrow Erik Gustafsson Zac Jones Kaapo Kakko Chris Kreider Alexis Lafrenière	1 2 1 1 2	0 1 0 0 0	3 2 0 0 4	0.0 50.0 - - 0.0 0.0	- - - -		- - - - -
Vill Cuylle Barclay Goodrow Erik Gustafsson Zac Jones Kaapo Kakko Chris Kreider Alexis Lafrenière Ryan Lindgren Connor Mackey	1 2 1 1 2 2 2	0 1 0 0 0 0 0 0	3 2 0 0 4 1 2	0.0 50.0 - - 0.0	- - - - -		
Barclay Goodrow Erik Gustafsson Zac Jones Kaapo Kakko Chris Kreider Nexis Lafrenière	1 2 1 1 2 2 2 2 2	0 1 0 0 0 0	3 2 0 0 4 1	0.0 50.0 - 0.0 0.0 0.0 0.0	- - - - - -	- - - - - -	
Barclay Goodrow Erik Gustafsson Zac Jones Kaapo Kakko Chris Kreider Nexis Lafrenière Ryan Lindgren Connor Mackey C'Andre Miller	1 2 1 1 2 2 2 2 2 1	0 1 0 0 0 0 0 0 0 0	3 2 0 0 4 1 2 0	0.0 50.0 - 0.0 0.0 0.0 0.0 -	- - - - - - -	- - - - - -	- - - - - - - - -
Barclay Goodrow Fik Gustafsson fac Jones Kaapo Kakko Chris Kreider Jexis Lafrenière Ryan Lindgren Connor Mackey Candre Miller Vrtemi Panarin	1 2 1 1 2 2 2 2 1 2 1 2	0 1 0 0 0 0 0 0 0 0 0 0 0	3 2 0 4 1 2 0 1	0.0 50.0 - 0.0 0.0 0.0 - 0.0 - 0.0	- - - - - - - - -	- - - - - - - - -	- - - - - - - - - -
Barclay Goodrow Erik Gustafsson Zac Jones Zac Jones Zacapo Kakko Chris Kreider Nexis Lafrenière Ryan Lindgren Connor Mackey Candre Miller Artemi Panarin Yler Pitlick	1 2 1 1 2 2 2 2 1 2 2 1 2 2 2 3	0 1 0 0 0 0 0 0 0 0 0 0 2 0	3 2 0 4 1 2 0 1 4 2 2	0.0 50.0 - 0.0 0.0 0.0 - 0.0 - 0.0 50.0	- - - - - - - - - - - - -	- - - - - - - - - - - - - - - - - - -	- - - - - - - - - - - -
Barclay Goodrow Frik Gustafsson fac Jones Kaapo Kakko Chris Kreider Jexis Lafrenière Ryan Lindgren Connor Mackey C'Andre Miller Ardre Miller Vrtemi Panarin Syler Pitlick Iraden Schneider	1 2 1 1 2 2 2 2 1 2 2 1 2 2 3 2 3 2	0 1 0 0 0 0 0 0 0 0 0 2 0 0 0 0 0 0 0 0	3 2 0 4 1 2 0 1 4 2 0 1 4 2 0 0	0.0 50.0 - - 0.0 0.0 - 0.0 50.0 0.0 - - 0.0 50.0 0.0 -	- - - - - - - - - - - - - - - - -	- - - - - - - - - - - - - - - - - - -	- - - - - - - - - - - - - - -
Barclay Goodrow Fik Gustafsson fac Jones Kaapo Kakko Chris Kreider Jexis Lafrenière Ryan Lindgren Connor Mackey Kandre Miller Andre Miller Vitemi Panarin Syler Pitlick Iraden Schneider Vincent Trocheck	1 2 1 1 2 2 2 2 1 2 2 3 2 3 2 3 2 1	0 1 0 0 0 0 0 0 0 0 0 0 2 0 0 0 0 0 0 0	3 2 0 4 1 2 0 1 4 2 0 1 4 2 0 0 0 0 0	0.0 50.0 - - 0.0 0.0 - - 0.0 50.0 0.0 - - - -	- - - - - - - - - - - - - - - - - -	- - - - - - - - - - - - - - - - - - -	- - - - - - - - - - - - - - - - - -
Barclay Goodrow Erik Gustafsson Cac Jones Cac Jones Capo Kakko Chris Kreider Nexis Lafrenière Ryan Lindgren Connor Mackey C'Andre Miller Vartemi Panarin Tyler Pitlick Braden Schneider Vincent Trocheck acob Trouba	1 2 1 1 2 2 2 2 1 2 2 3 2 3 2 3 2 1 2 1	0 1 0 0 0 0 0 0 0 0 2 0 0 0 0 0 0 0 0 0 0 0 0 0	3 2 0 4 1 2 0 1 4 2 0 1 4 2 0 0 0 0 2	0.0 50.0 - 0.0 0.0 0.0 - 0.0 50.0 0.0 - - 0.0 50.0 0.0 - - 0.0 50.0 0.0 0.0 0.0 0.0 0.0 0.	- - - - - - - - - - - - - - - - - - -	- - - - - - - - - - - - - - - - - - -	- - - - - - - - - - - - - - - - - - -
Barclay Goodrow Erik Gustafsson Zac Jones Kaapo Kakko Chris Kreider Nexis Lafrenière Ryan Lindgren Connor Mackey	1 2 1 1 2 2 2 2 1 2 2 3 2 3 2 3 2 1	0 1 0 0 0 0 0 0 0 0 0 0 2 0 0 0 0 0 0 0	3 2 0 4 1 2 0 1 4 2 0 1 4 2 0 0 0 0 0	0.0 50.0 - - 0.0 0.0 - - 0.0 50.0 0.0 - - - -	- - - - - - - - - - - - - - - - - - -	- - - - - - - - - - - - - - - - - - -	- - - - - - - - - - - - - - - - - - -

Wild Career vs. Opposing O	Goaltenders Stat	S					
		vs. Louis Do	mingue (#70)	01/	-	Shootout	00/
skater	GP	G	S	S%	G	S	S%
ach Bogosian	6	0	4	0.0	-	-	-
latt Boldy	-	-	-	-	-	-	-
onas Brodin	2	0	2	0.0	-	-	-
Connor Dewar	-	-	-	-	-	-	-
randon Duhaime		-	-	-	-	-	-
oel Eriksson Ek	1	0	-	0.0 -	-	-	-
Brock Faber	2	0	2				
farcus Foligno				0.0	-	-	-
rederick Gaudreau	1	0	0	-	-	-	-
Ryan Hartman	3	0	6	0.0 -	-	-	-
aemon Hunt	-	-	-		-	-	-
larcus Johansson	5	0	8	0.0	-	-	-
irill Kaprizov	-	-	-	-	-	-	-
'inni Lettieri	-	-	-	-	-	-	-
at Maroon	2	1	8	12.5	-	-	-
akota Mermis	-	-	-	-	-	-	-
on Merrill	-	-	-	-	-	-	-
ake Middleton	-	-	-	-	-	-	-
lic Petan	2	0	1	0.0	-	-	-
larco Rossi	-	-	-	-	-	-	-
lats Zuccarello	4	1	7	14.3	-	-	-
			arand (#33)			Shootout	
kater	GP	G	S	S%	G	S	S%
ach Bogosian	-	-	-	-	-	-	-
latt Boldy	-	-	-	-	-	-	-
onas Brodin	-	-	-	-	-	-	-
onnor Dewar	-	-	-	-	-	-	-
randon Duhaime	-	-	-	-	-	-	-
pel Eriksson Ek	-	-	-	-	-	-	-
rock Faber	-	-	-	-	-	-	-
larcus Foligno	-	-	-	-	-	-	-
rederick Gaudreau	-	-	-	-	-	-	-
tyan Hartman	-	-	-	-	-	-	-
aemon Hunt	-	-	-	-	-	-	-
larcus Johansson	-	-	-	-	-	-	-
irill Kaprizov	-	-	-	-	-	-	-
'inni Lettieri	-	-	-	-	-	-	-
at Maroon	-	-	-	-	-	-	-
akota Mermis	-	-	-	-	-	-	-
on Merrill	-	-	-	-	-	-	-
ake Middleton	-	-	-	-	-	-	-
lic Petan	-	-	-	-	-	-	-
larco Rossi	-	-	-	-	-	-	-
lats Zuccarello	-	-	-	-	-	-	-
		vs. Jonathar	n Quick (#32)			Shootout	
kater	GP	G	S	S%	G	S	S%
ach Bogosian	12	3	16	18.8	-	-	
latt Boldy	2	0	7	0.0	1	1	100.0
onas Brodin	23	2	27	7.4	-	-	-
onnor Dewar	23	0	27	0.0			-
	3	0	3		-		-
randon Duhaime	<u>3</u> 14	6	3	0.0 15.8		-	-
pel Eriksson Ek				-			
rock Faber	1	0	0		-	-	-
larcus Foligno	18	2	18	11.1	-	-	-
rederick Gaudreau	3	1	5	20.0	-	-	-
yan Hartman	15	2	32	6.3	-	-	-
aemon Hunt	1	0	0	-	-	-	-
arcus Johansson	15	3	20	15.0	-	-	-
rill Kaprizov	9	3	27	11.1	0	1	0.0
	2	0	3	0.0	-	-	-
	24	5	36	13.9	-	-	-
at Maroon			-	0.0	-	-	-
inni Lettieri at Maroon akota Mermis	3	0	3	0.0			
at Maroon akota Mermis	3 11	0	3 9	0.0	-	-	-
at Maroon	3						
at Maroon akota Mermis on Merrill ike Middleton	3 11	0	9	0.0	-	-	-
at Maroon akota Mermis on Merrill	3 11 3	0 0	9 4	0.0 0.0	-	-	-

		vs. Igor She	sterkin (#31)			Shootout	
Skater	GP	G	`s ´	S%	G	S	S%
Zach Bogosian	2	0	4	0.0	-	-	-
Matt Boldy	3	2	11	18.2	-	-	-
Jonas Brodin	3	0	3	0.0	-	-	-
Connor Dewar	3	0	1	0.0	-	-	-
Brandon Duhaime	3	0	5	0.0	-	-	-
Joel Eriksson Ek	3	0	12	0.0	-	-	-
Brock Faber	-	-	-	-	-	-	-
Marcus Foligno	3	0	6	0.0	-	-	-
Frederick Gaudreau	5	1	9	11.1	0	1	0.0
Ryan Hartman	3	0	8	0.0	-	-	-
Daemon Hunt	-	-	-	-	-	-	-
Marcus Johansson	2	1	9	11.1	-	-	-
Kirill Kaprizov	3	1	11	9.1	0	1	0.0
Vinni Lettieri	-	-	-	-	-	-	-
Pat Maroon	6	0	5	0.0	-	-	-
Dakota Mermis	1	0	0	-	-	-	-
Jon Merrill	1	1	1	100.0	-	-	-
Jake Middleton	4	0	7	0.0	-	-	-
Nic Petan	-	-	-	-	-	-	-
Marco Rossi	1	0	0	-	-	-	-
Mats Zuccarello	3	3	11	27.3	1	1	100.0

New York Rangers: Game By Game Summary

#											Shootout, +=	
	Date	Team	W-L-OT	Record	GF-GA	Scorers	W Goal	PP	PK	SF-SA	W-L Gitdr.	Attend.
1	10/12/2023	@ Buffalo Sabres	W	1-0-0	5-1	13,20p,10,20s,8	20	1-4	3-3	31-25	31 / 27	19070+
2	10/14/2023	@ Columbus Blue Jackets	L	1-1-0	3-5	56,50,20p	55	1-3	0-1	42-21	90 / 31	16520
3	10/16/2023	Arizona Coyotes	W	2-1-0	2-1	20,16p	16	1-3	4-5	28-27	31 / 39	18006+
4	10/19/2023	Nashville Predators	L	2-2-0	1-4	23p	36	1-4	2-4	24-27	74 / 31	18006+
5	10/21/2023	@ Seattle Kraken	Ŵ	3-2-0	4-1	10,24,13,10	24	0-1	3-3	27-19	32 / 31	17151+
5 6			W									
	10/24/2023	@ Calgary Flames		4-2-0	3-1	13p,20p,56	20	2-5	4-4	20-26	31 / 25	16800
7	10/26/2023	@ Edmonton Oilers	W	5-2-0	3-0	23p,4,13	23	1-3	2-2	32-29	32 / 74	17939
8	10/28/2023	@ Vancouver Canucks	W*	6-2-0	4-3	10p,23p,93p,79	79	3-6	5-6	24-33	31 / 29	18483
9	10/30/2023	@ Winnipeg Jets	W*	7-2-0	3-2	10,20p,93	93	1-3	3-3	26-29	31 / 37	11898
10	11/02/2023	Carolina Hurricanes	W	8-2-0	2-1	20p,50	50	1-5	1-2	26-27	31 / 31	18006+
11	11/04/2023	@ Minnesota Wild	O**	8-2-1	4-5	26,10,56,20	12	0-1	4-4	18-39	29 / 32	18678+
12	11/07/2023	Detroit Red Wings	W	9-2-1	5-3	16,20p,16p,10,50	10	2-3	6-6	32-28	32 / 35	18006+
13	11/09/2023	Minnesota Wild										
14	11/12/2023	Columbus Blue Jackets										
15	11/18/2023	@ New Jersey Devils										
16	11/20/2023	@ Dallas Stars										
17	11/22/2023	@ Pittsburgh Penguins										
18	11/24/2023	@ Philadelphia Flyers										
19	11/25/2023	Boston Bruins										
20	11/27/2023	Buffalo Sabres										
21	11/29/2023	Detroit Red Wings										
22	12/02/2023	@ Nashville Predators										
23	12/03/2023	San Jose Sharks										
24	12/05/2023	@ Ottawa Senators										
25	12/09/2023	@ Washington Capitals										
26	12/10/2023	Los Angeles Kings										
27	12/12/2023	Toronto Maple Leafs										
28	12/15/2023	Anaheim Ducks										
29	12/16/2023	@ Boston Bruins										
		-										
30	12/19/2023	@ Toronto Maple Leafs										
31	12/22/2023	Edmonton Oilers										
32	12/23/2023	Buffalo Sabres										
33	12/27/2023	Washington Capitals										
34	12/29/2023	@ Florida Panthers										
35	12/30/2023	@ Tampa Bay Lightning										
36	01/02/2024	Carolina Hurricanes										
37	01/04/2024	Chicago Blackhawks										
38	01/06/2024	@ Montréal Canadiens										
39	01/08/2024	Vancouver Canucks										
40	01/11/2024	@ St. Louis Blues										
41	01/13/2024	@ Washington Capitals										
42	01/14/2024											
		Washington Capitals										
43	01/16/2024	Seattle Kraken										
44	01/18/2024	@ Vegas Golden Knights										
45	01/20/2024	@ Los Angeles Kings										
46	01/21/2024	@ Anaheim Ducks										
47	01/23/2024	@ San Jose Sharks										
48	01/26/2024	Vegas Golden Knights										
49	01/27/2024	@ Ottawa Senators										
50	02/05/2024	Colorado Avalanche										
51	02/07/2024	Tampa Bay Lightning										
52	02/09/2024	@ Chicago Blackhawks										
53	02/12/2024	Calgary Flames										
53 54	02/12/2024	Montréal Canadiens										
55	02/18/2024	@ New York Islanders										
56	02/20/2024	Dallas Stars										
57	02/22/2024	New Jersey Devils Devile delable Element										
58	02/24/2024	@ Philadelphia Flyers										
59	02/25/2024	@ Columbus Blue Jackets										
60	02/28/2024	Columbus Blue Jackets										
61	03/02/2024	@ Toronto Maple Leafs										
62	03/04/2024	Florida Panthers										
53	03/09/2024	St. Louis Blues										
64	03/11/2024	New Jersey Devils										
65	03/12/2024	@ Carolina Hurricanes										
66	03/12/2024	@ Tampa Bay Lightning										
67	03/14/2024	@ Pittsburgh Penguins										
68	03/17/2024	New York Islanders										
69	03/19/2024	Winnipeg Jets										
70	03/21/2024	@ Boston Bruins										
71	03/23/2024	Florida Panthers										
72	03/26/2024	Philadelphia Flyers										
	03/28/2024	@ Colorado Avalanche										
13	03/30/2024	@ Arizona Coyotes										
73 74	04/01/2024	Pittsburgh Penguins										
74	04/01/2024											
74 75	04/00/0000	New Jersey Devils										
74 75 76	04/03/2024											
74 75 76	04/03/2024 04/05/2024	@ Detroit Red Wings										
74 75 76 77												
73 74 75 76 77 78 79	04/05/2024 04/07/2024	@ Detroit Red Wings										
74 75 76 77 78 79	04/05/2024 04/07/2024 04/09/2024	O Detroit Red Wings Montréal Canadiens O New York Islanders										
74 75 76 77 78	04/05/2024 04/07/2024	@ Detroit Red Wings Montréal Canadiens										

New York Rangers: Player Game By Game Summary

Skaters	: Goals-As	sists (Game-Winnii	ng), Shots / (+/-), TO	1		Goalies: Go	als Allowed/Shots, De	ecision, Minutes F
Date	Opp.	SCHNEIDER #4	JONES #6	TROUBA # 8	PANARIN # 10	BONINO # 12	LAFRENIÈRE # 13	MACKEY # 14
Oct 12	@ BUF	0-0,0/0 15:48	DND	1-0,1/0 21:13	1-1,3/2 15:44	0-0,1/-1 12:41	1-0,3/2 15:29	MIN
Oct 14	@ CBJ	0-0,2/-2 15:48	0-0,4/-2 12:30	0-0,3/-2 20:32	0-1,5/-2 23:32	0-0,0/1 09:56	0-0,1/-2 17:48	MIN
Oct 16	Vs ARI	0-0,1/0 13:24	DND	0-0,3/1 20:43	0-1,4/0 18:11	0-0,0/0 10:45	0-0,0/0 14:37	MIN
Oct 19	Vs NSH	0-0,1/-1 14:17	DND	0-0,2/0 17:32	0-1,4/-1 18:54	0-0,1/0 09:53	0-0,0/-2 12:45	MIN
Oct 21	@ SEA	0-0,3/2 16:52	DND	0-1,1/1 21:27	2-0,5/2 18:39	0-0,0/0 10:27	1-0,1/3 17:03	MIN
Oct 24	@ CGY	0-0,0/0 15:21	DND	0-0,3/0 22:33	0-1,0/-1 15:02	0-0,0/0 12:07	1-0,2/-1 13:37	MIN
Oct 26	@ EDM	1-1,1/1 16:41	DND	0-0,1/1 19:29	0-2,7/1 17:38	0-0,1/0 10:36	1-0,3/1 16:02	MIN
Oct 28	@ VAN	0-0,1/0 13:22	DND	0-0,1/-1 20:50	1-1,3/-1 20:45	0-0,0/-1 09:43	0-0,1/0 17:56	MIN
Oct 30	@ WPG	0-0,1/-1 18:31	DND	0-1,0/1 23:54	1-2,2/1 19:49	0-0,0/0 09:58	0-0,1/0 18:04	MIN
Nov 2	Vs CAR	0-0,1/0 17:41	DND	0-1,2/1 24:56	0-1,3/0 21:10	0-0,1/0 11:04	0-0,2/0 16:46	MIN
Nov 4	@ MIN	0-0,0/-2 19:05	0-0,0/-1 13:44	0-0,2/0 26:26	1-1,4/0 21:31	0-0,0/1 12:46	0-1,2/-1 17:08	DND
Nov 7	Vs DET	0-1,1/1 15:51	0-1,3/0 12:26	0-0,2/0 24:50	1-1(W),4/1 17:32	0-0,0/-1 16:24	0-1,2/1 15:31	DND
Date	Орр.	TROCHECK # 16	WHEELER # 17	KREIDER # 20	GOODROW # 21	BRODZINSKI # 22	FOX # 23	KAKKO # 24
Oct 12	@ BUF	0-0,4/0 18:32	0-0,2/-1 15:00	2-1(W),3/2 14:28	0-0,1/-1 13:04	MIN	0-1,0/2 20:02	0-0,3/1 14:34
Oct 14	@ CBJ	0-1,1/1 21:13	0-0,1/-1 12:11	1-0,4/-1 18:26	0-0,0/1 09:28	MIN	0-2,2/2 24:55	0-0,3/-1 14:39
Oct 16	Vs ARI	1-0(W),3/0 17:09	0-0,4/0 09:43	1-0,3/1 18:29	0-0,0/0 11:10	MIN	0-1,0/0 21:37	0-1,1/1 15:51
Dct 19	Vs NSH	0-0.0/0 22:17	0-0,2/0 12:48	0-0,2/0 20:46	0-0,0/0 10:41	MIN	1-0,2/0 25:17	0-0,2/-1 16:42
Dct 21	@ SEA	0-0,0/-1 13:32	0-0,1/-1 11:45	0-0,1/1 16:10	0-0,2/0 11:27	MIN	0-0,3/0 21:12	1-0(W),1/1 14:44
Dct 24	@ CGY	0-0,2/0 19:39	0-0,0/0 12:50	1-0(W),2/0 18:56	0-0,1/0 12:24	MIN	0-1,0/-1 22:16	0-0,0/0 12:50
Dct 26	@ EDM	0-1,1/1 18:55	0-0,4/0 11:22	0-0,3/0 18:31	0-0,0/0 11:07	MIN	1-1(W),2/0 21:16	0-0,0/0 16:26
Oct 28	@ VAN	0-1,3/0 21:11	0-0,0/0 07:30	0-1,2/0 21:25	0-0,0/-1 10:17	MIN	1-1,4/-1 24:33	0-0,1/0 14:31
Oct 30	@ WPG	0-0,1/-1 18:12	0-0,4/-1 13:32	1-0,5/0 21:05	0-0,0/0 09:29	MIN	0-1,1/-1 23:30	0-0,1/0 17:58
Nov 2	Vs CAR	0-0,2/0 20:22	0-0,2/1 13:27	1-0,2/0 20:42	0-1,0/1 13:22	MIN	0-0,1/0 06:01	0-0,1/0 15:42
Nov 4	@ MIN	0-1,0/-1 22:31	0-1,1/-1 11:28	1-0,3/1 19:37	DND	0-0,0/-1 09:13	INJ	0-0,1/0 14:53
Nov 7	Vs DET	2-0,3/0 21:02	0-0,1/0 09:53	1-1,3/0 14:49	0-0,0/0 12:08	DND	INJ	0-0,2/1 12:10
Date	Opp.	VESEY	CUYLLE	LINDGREN	GUSTAFSSON	PITLICK	CHYTIL	MILLER
		# 26	# 50	# 55	# 56	# 71	#72	# 79
Oct 12	@ BUF	DND	0-0,1/0 12:34	0-0,1/0 19:50	0-0,0/2 15:33	0-0,1/0 12:34	0-1,3/2 15:45	0-1,3/2 23:39
Dct 14	@ CBJ	0-1,2/1 07:34	1-0,3/1 14:54	INJ	1-1,5/2 21:56	DND	0-0,1/-3 16:58	0-0,1/-2 20:25
Oct 16	Vs ARI	DND	0-0,0/0 11:56	0-0,2/0 23:53	0-0,1/0 15:42	0-0,0/0 09:23	0-0,2/0 17:01	0-0,1/1 21:18
Dct 19	Vs NSH	0-0,1/0 10:41	0-0,0/0 13:15	0-0,0/0 18:42	0-0,2/-2 18:58	DND	0-0,2/-2 12:27	0-0,0/-1 20:23
Dct 21	@ SEA	0-0,0/0 10:49	0-0,0/0 14:06	0-0,0/0 19:25	0-0,1/2 17:23	DND	0-3,5/3 19:14	0-2,0/1 21:58
Oct 24	@ CGY	0-0,1/1 12:16	0-0,1/0 13:42	0-0,0/-1 18:47	1-1,1/1 17:15	DND	0-2,2/0 13:40	0-1,0/1 19:31
Oct 26	@ EDM	0-1,0/1 10:38	0-0,1/1 12:53	0-0,1/0 19:50	0-0,1/1 18:14	DND	0-0,3/1 17:09	0-0,0/1 20:45
Oct 28	@ VAN	0-0,0/0 07:53	0-0,1/0 12:16	0-0,0/-1 19:52	0-0,3/0 16:15	DND	0-0,0/-1 18:12	1-0(W),1/1 20:11
Oct 30	@ WPG	0-0,0/0 07:36	0-0,2/-1 11:41	0-0,0/-1 17:46	0-0,1/-1 18:11	DND	0-0,2/0 18:29	0-2,0/2 21:45
Nov 2	Vs CAR	0-0,1/0 10:03	1-0(W),3/1 11:49	0-0,1/0 20:00	0-0,0/0 18:42	DND	0-0,2/0 10:23	0-0,2/1 23:53
Nov 4	@ MIN	1-0,1/1 11:42	0-1,0/-1 09:59	0-1,1/1 20:04	1-1,2/1 20:02	0-1,0/1 10:21	INJ	0-0,0/1 24:34
Nov 7	Vs DET	0-0,1/-2 13:40	1-0,1/1 12:13	0-0,2/0 21:31	0-2,2/-1 18:43	0-0,2/-1 09:15	INJ	0-0,1/-1 24:06
Date	Орр.	ZIBANEJAD # 93	SHESTERKIN # 31	QUICK # 32	DOMINGUE # 70			
Oct 12	@ BUF	0-3,1/2 15:30	1/25 W 60:00	DNP	MIN			
Oct 14	@ CBJ	0-0,4/-1 18:44	5/21 L 56:40	DNP	MIN			
Oct 16	Vs ARI	0-1,3/1 19:37	1/27 W 59:55	DNP	MIN			
Oct 19	Vs NSH	0-1,3/0 20:48	4/18 L 33:51	0/9 26:07	MIN			
Oct 21	@ SEA	0-0,3/1 17:47	DNP	1/19 W 60:00	MIN			
Oct 24	@ CGY	0-0,5/0 19:32	1/26 W 59:48	DNP	MIN			
Oct 26	@ EDM	0-0,3/0 18:43	DNP	0/29 W 59:45	MIN			
Oct 28	@ VAN	1-2,3/-1 23:16	3/33 W 63:22	DNP	MIN			
Oct 30	@ WPG	1-0(W),5/1 22:06	2/29 W 64:11	DNP	MIN			
1 0	Vs CAR	0-0,0/0 22:08	1/27 W 59:28	DNP	MIN			
NOV 2								
Nov 2 Nov 4	@ MIN	0-0,1/1 21:56	INJ	4/39 O 65:00	DNP			

New York Rangers: Head Coach and Player Bios

Head Coach: Peter Laviolette

* Earned his first win as Rangers head coach on Oct. 12 at BUF.

* Named 37th coach in franchise history on June 13, 2023

* Prior to NYR, coached for WSH ('20-23), NSH ('14-20), PHI ('09-14), CAR ('03-09) and NYI ('01-03)

* Ranks 8th all-time in NHL history in wins and first among US-born coaches

* 11th all-time in games coached

* Had led teams to 12 postseason appearances and three Stanley Cup Finals, winning with Carolina in 2006

* Coached Team USA at World Championship in '04, '05 and '14 and Olympics in 2006

* Played in 12 career NHL games, with the Rangers, during the 1988-89 season but spent most of his playing career in the American and International hockey leagues

CAREER RECORD:

761-505-25-151 (W-L-T-OT)

RECORD W/NYR:

9-2-1

#31: Igor Sheste	erkin (G)		6' 1",	197 I	bs. / C	Dec 3	0, 199	5 (27 yea	ars and 31	3 days
shehs-TUHR-kihn, EE- Drafted: 2014 NYR, 4tl Last Win: NOV 2, 2023 Last SO: APR 8, 2023 Career Shootouts: 44/6	n round, 28th pick (118th overall 3 vs CAROLINA @ COLUMBUS (9)	, ,	Regular Season Regular Season Career Season Career vs. Opp	GP 8 166 3	W 6 105 2	L 2 44 1	OT 0 15 0	GAA 2.36 2.37 2.95	SV% .913 .923 .912	SO 0 11 0
2023-24 Highs:	Shots 33 Oct 28, 2023 @ VAN	Saves 30 Oct 28, 2023 @ VAN Point Streak			<u> </u>					
	Winning Streak 4 Games Oct 24 - Nov 2, 2023		Losing Streak -		Shutou	t Stre	ak		1 utout Seque 94:42 Oct 24-28, 20	
Regular Season Career Highs:	Shots 49 Jan 9, 2020 vs NJD	Saves 46 Jan 9, 2020 vs NJD								
	Winning Streak 7 Games 2 Times	Point Streak 7 Games 3 Times	Losing Streak 3 Games 2 Times			ut Stre ames ïmes	ak		152:43 152:43 Apr 12-23, 20	

2023-24

* Earned 100th career win on Oct. 12 at BUF.

2022-23

* Had a career-high 37 wins on the year, tied for the third most in the NHL.

* Only three goaltenders in Rangers history have recorded more wins: Mike Richter (42 in 1993-94), Henrik Lundqvist (39 in 2011-12 & 38 in 200809) and Ed Giacomin (38 in 1968-69).

* Was 17-4-4 on the road, his 17 wins tied for the second most in the NHL.

* On the road, ranked third among goaltender with 20-plus games in GAA (2.36) and save percentage (.920).

* Appeared in the 2023 All-Star Game in Florida.

CAREER

* In 2021-22, won the Vezina Trophy and was a Hart finalist. Finished with the highest save percentage (.935) in franchise history.

#32: Jonathan C	Quick (G)		6' 1"	, 215	lbs. / .	Jan 2	1, 198	6 (37 yea	ars and 29	1 days)
	3 @ EDMONTON (2)	1, 2023	Regular Season Regular Season Career Season Career vs. Opp	GP 5 758 36	W 3 378 17	L 0 277 11	OT 1 85 8	GAA 1.77 2.46 2.59	SV% .935 .911 .904	SO 1 59 2
2023-24 Highs:	Shots 39 Nov 4, 2023 @ MIN	Saves 35 Nov 4, 2023 @ MIN								
	Winning Streak 2 Games Oct 21-26, 2023	Point Streak 4 Games Oct 21 - Nov 7, 2023 (3-0-1)	Losing Streak		Shuto	ut Strea	ak		nutout Seque 137:16 t 21 - Nov 4, :	
Regular Season Career Highs:	Shots 51 2 Times	Saves 51 Dec 13, 2010 @ DET								
	Winning Streak 9 Games Jan 21 - Feb 6, 2010	Point Streak 9 Games Jan 21 - Feb 6, 2010 (9-0-0)	Losing Streak 6 Games Nov 9-22, 2017			ut Stre a Games -22, 20			nutout Seque 202:11 Oct 15-27, 20	

* Is 3-0-1 in four starts with NYR.

* Notched first shutout with NYR on Oct. 26 at EDM; 59 SO is tied for 20th most in NHL history.

* Earned first win with NYR on Oct. 21 at SEA.

* Made Rangers debut on Oct. 19 vs. NSH, making 9 saves on 9 shots in 26:07.

2022-23

* Split season between the LAK and VGK, tallying a 16-15-6 record in 41 games with two shutouts.

* He won his first four starts with Vegas and finished 5-2-2 with the Stanley Cup-winning club.

CAREER

* Among US-born goaltenders, ranks second all-time in wins and fourth in games played.

* Vezina Trophy finalist twice (2011-12, 2015-16) and has been a part of a William M. Jennings Trophy winning duo on two occasions, in 2013-14 and 2017-18 with Los Angeles. He has played in two NHL All-Star Games (2012, 2016) and was named to the NHL's Second All-Star Team in 2012.

* 3x Stanley Cup champion (2023 VGK, 2014 &2012 LAK)

* Played for the United States in the Winter Olympics in 2010 and 2014, and the World Cup of Hockey in 2016.

#33: Dylan Garan	d (G)		6' 3	", 177	′ lbs. /	Jun	7, 200	2 (21 yea	ars and 15	4 days
Drafted: 2020 NYR, 4th r	ound, 10th pick (103rd overall)			GP	w	L	от	GAA	SV%	so
Last Win: -	, I (, ,		Regular Season	-	-	-	-	-	-	-
Last SO: -	00) 0.0		Regular Season Career	-	-	-	-	-	-	-
Career Shootouts: 0/0 (.0	00), 0-0	Regula	r Season Career vs. Opp	-	-	-	-	-	-	-
2023-24 Highs:	Shots	Saves								
	Winning Streak	Point Streak	Losing Streak		Shutou	ut Stre	ak	Sł	nutout Seque	nce
Regular Season Career Highs:	Shots	Saves								
	Winning Streak	Point Streak	Losing Streak		Shutou	ut Stre	ak	Sh	nutout Seque	nce

2023-24

* Recalled by NYR on Nov. 8.

2022-23

* Played his first full professional season with Hartford, posting a 13-14-3 record, .894 save percentage and 3.01 GAA in 32 games.

CAREER

* CHL's Goaltender of the Year and WHL's Goaltender of the Year for 2021-22.

* Among the WHL leaders in all major goaltending categories in 2021-22, including goals-against average (2.16, second), save percentage (.925, second), wins (34, T-1st), and shutouts (four, T-4th).

* In 136 career WHL regular season appearances, accrued a record of 90-31-5-2 with a 2.33 GAA, .919 SV%, and 12 shutouts.

* Led Canada to a gold medal at the 2022 World Junior Championship.

#70: Louis Dor	ningue (G)		6' 3	s", 209) lbs. /	Mar	6, 199	2 (31 yea	ars and 24	7 days
Acquired: Signed by F Last Win: MAY 9, 202	th round, 18th pick (138th overall Rangers as a free agent on July 1 2 vs NY RANGERS (2) vs NASHVILLE (125) /34 (.824), 6-2	Í3, 2022	Regular Season Regular Season Career Season Career vs. Opp	GP - 142 3	W - 59 1	L - 60 2	OT - 10 0	GAA - 3.04 2.64	SV% .905 .910	SO - 2 0
2023-24 Highs:	Shots - Winning Streak	Saves - Point Streak	Losing Streak		Shuto	ut Stre	ak	SI	nutout Seque	nce
Regular Season Career Highs:	- Shots 48 Mar 31, 2017 vs WSH	- Saves 45 Mar 31, 2017 vs WSH	-			-			-	
	Winning Streak 11 Games Nov 29, 2018 - Feb 19, 2019	Point Streak 11 Games Nov 29, 2018 - Feb 19, 2019 (11-0-0)	Losing Streak 6 Games Feb 20-29, 2016		Shuto	ut Stre	ak		hutout Seque 124:06 Jan 7-12, 201	

* Recalled by NYR on Nov. 8.

* Backed up Quick on Nov. 4 and Nov. 7.

2022-23

* Appeared in 45 games with Hartford last season, posting a 22-12-8 record, .911 save percentage and 2.51 goals against average in addition to four shutouts.

CAREER

* Has appeared in 142 career NHL games (126 starts), split between the Pittsburgh Penguins (2021-22), Calgary Flames (2020-21), Vancouver Canucks (2019-20), New Jersey Devils (2019-20), Tampa Bay Lightning (2017-18 –2018-19) and Arizona Coyotes (2014-15 –2016-17), compiling a 59-60-10 record, 3.04 goals against average and .905 save percentage.

	neider (D)			-	-,	1 lbs. / Sep	,	. (, - ,
Drafted: 2020 NYR, 1s	t round, 19th pick (19th over	all)			GP	G	Α	Р	+/-	PIM
Last Goal: OCT 26, 20	23 @ EDMONTON (5)			Regular Season	12	1	2	3	-2	4
Last Assist: NOV 7, 20			Regu	ar Season Career	136	8	24	32	12	29
Career Shootouts: 0/0	(0%), 0 GDG		Regular Seas	on Career vs. Opp	5	0	0	0	-4	2
2023-24 Highs:	Goals	Assists	Points	+/-		PIM		Shots		тоі
•	1	1	2	+2		2		3	1	9:05
	Oct 26, 2023 @ EDM	2 Times	Oct 26, 2023 @ EDM	8 Oct 21, 2023 @ SEA	3	2 Times		t 21, 2023 @ SEA		4, 2023) MIN
	Goal Streak	Assist S	treak	Point Streak						
Regular Season	Goals	Assists	Points	+/-		PIM		Shots		
Career Highs:	8 Times	2 3 Times	4 Times	+2 10 Times		3 Times	:	5 2 Times	Mar	4:38 1, 2023) PHI
	Goal Streak 2 Games	Assist St 2 Gam	ies	Point Streak 2 Games						
	(2 Goals) Nov 22-23, 2022	(2 Assi: Feb 11-15		3 Times						

2023-24

* Recorded first goal and first assist on Oct. 26 at EDM.

2022-23

* Established career-highs in games played (81), goals (5), assists (13) and points (18).

* Ranked fourth among Rangers defensemen in plus/minus and tied for fourth in points.

* Ranked third among Blueshirts d-men in hits with 147 and second in blocked shots (130).

* Played in 100th career game on Feb. 20 vs. WPG.

CAREER

* Has seven goals and 22 assists for 29 points in 125 games over two seasons with the Blueshirts.

* In 2022 playoffs, became the youngest player (20) in Rangers history to record a point (A) in a Game 7, besting Alex Kovalev (21) in 1994 Stanley Cup Final.

#6: Zac Jones (D))			5' î	10", 17	6 lbs. / Oct	18, 200	00 (23 year	s and 2	1 days
JOHNZ, ZAK					GP	G	Α	Р	+/-	PIM
Drafted: 2019 NYR, 3rd r		erall)		Regular Season	3	0	1	1	-3	0
Last Goal: OCT 29, 2022			Regul	lar Season Career	41	1	8	9	-14	6
Last Assist: NOV 7, 2023 Career Shootouts: 0/0 (09			Regular Seaso	on Career vs. Opp	3	0	0	0	-3	2
2023-24 Highs:	Goals	Assists	Points	+/-		PIM		Shots		τοι
	-	1 Nov 7, 2023 vs DET	1 Nov 7, 2023 vs DET	0 Nov 7, 2023 vs DET	3	-	0	4 oct 14, 2023 @ CBJ	Nov	3:44 4, 2023) MIN
	Goal Streak	Assist S	treak	Point Streak						
Regular Season Career Highs:	Goals	Assists	Points	+/- +3		PIM		Shots		TOI 3:46
	Oct 29, 2022 @ DAL	May 5, 2021 vs WSH	2 Times	Oct 29, 202 @ DAL	2	3 Times		2 Times	Nov	3, 2022 BOS
	Goal Streak	Assist S	treak	Point Streak						

* Recorded first point (A) of season on Nov. 7 vs. DET.

2022-23

* Split his 2022-23 season between the Rangers and Hartford.

* At the AHL level, recorded 31 points (8G-23A) in 54 games and a plus-16 rating. Among Wolf Pack defensemen, he ranked first in goals and second in assists and points. In the Calder Cup Playoffs, added six points (2G-4A) in nine games, leading team defensemen in assists and points.

* With NYR, he posted one goal and one assist for two points in 16 games, his goal being a game-winning tally.

CAREER

* In 106 career AHL games, he has collected 17 goals and 49 assists for 66 points.

* Prior to turning pro, skated in 61 career collegiate games over two seasons with UMass (2019-20 and 2020-21), registering 12 goals and 35 assists for 47 points. He helped the Minutemen win the National Championship in 2020-21.

* Has represented the United States in both the World Championship and U20 World Junior Championship.

#8: Jacob Trout	ba (D)			6' 3	, 209	lbs. / Feb 2	6, 1994	(29 years	s and 25	ō days)
Acquired: Acquired from	23 vs CAROLINA (2)	r Ńeal Pionk and a		Regular Season Season Career Career vs. Opp	GP 12 691 29	G 1 71 2	A 3 220 8	P 4 291 10	+/- 2 62 4	PIM 18 549 8
2023-24 Highs:	Goals 1 Oct 12, 2023 @ BUF Goal Streak	Assists 1 3 Times Assist S 2 Gan	nes 2	+/- +1 5 Times		PIM 12 Oct 16, 2023 vs ARI		Shots 3 3 Times	2 Nov	TOI 6:26 4, 2023 9 MIN
		(2 Assi Oct 30 - Nov		(0-2—2) - Nov 2, 2023						
Regular Season Career Highs:	Goals 2 4 Times	Assists 3 2 Times	Points 3 6 Times	+/- +4 9 Times		PIM 17 Feb 4, 2017 @ COL		Shots 8 3 Times	3 Jan 1	TOI 1:07 14, 2017 LAK
	Goal Streak 2 Games 2 Times	Assist S 5 Garr (6 Assi Dec 27, 201 201	nes 5 sts) 6 - Jan 4, Dec 27	Dint Streak 5 Games (1-6—7) 7, 2016 - Jan 4, 2017						

* Ranks first in the NHL in blocked shots with 44.

* Scored goal in opener against BUF on Oct. 12.

2022-23

- * Won Mr. Ranger Award for 2022-23.
- * Played in all 82 games for the second time in his career (2018-19 with WPG).
- * His eight goals were tied for the third most in his career while his 199 shots ranked second.
- * Ranked sixth among NHL defensemen in hits (218) and fourth in blocked shots (196).

* Played in his 600th game on Oct. 14 at WPG.

CAREER

* Named the 28th captain in franchise history on August 9, 2022. Fourth-straight American-born captain for the Rangers.

- * Co-Players' Player Award winner in 2021-22, had a career-high 11 goals in 81 games.
- * Played the first six seasons of his career in Winnipeg (2013-14 2018-19).

#10: Artemi Par	narin (L)				6' 0", 1	175 lbs. / Oc	t 30, 19	91 (32 yea	ars and 9	days)
pah-NAHR-ihn, ar-TEH Acquired: Signed by th Last Goal: NOV 7, 202 Last Assist: NOV 7, 20 Career Shootouts: 24/3	ne Rangers as a free agent 23 vs DETROIT 23 vs DETROIT	on July 1, 2019	Regula	Regular Season r Season Career n Career vs. Opp	GP 12 602 20	G 7 223 7	A 13 458 17	P 20 681 24	+/- 2 140 3	PIM 4 186 2
2023-24 Highs:	Goals 2 Oct 21, 2023 @ SEA	Assists 2 2 Times	Points 3 Oct 30, 2023 @ WPG	+/- +2 2 Times		PIM 2 2 Times		Shots 7 ct 26, 2023 @ EDM	2: Oct 1	FOI 3:32 4, 2023 CBJ
	Goal Streak 2 Games (2 Goals) Oct 28-30, 2023	Assist Si 7 Gam (9 Assis Oct 24 - Nov	ies sts)	Point Streak 12 Games (7-13—20) 12 - Nov 7, 2023						
Regular Season Career Highs:	Goals 4 Feb 11, 2023 @ CAR	Assists 5 Dec 8, 2017 @ NJD	Points 5 4 Times	+/- +5 Dec 31, 20 vs OTT	18	PIM 12 Nov 26, 2021 @ BOS		Shots 8 2 Times	2 Nov 1	FOI 7:57 16, 2019 FLA
	Goal Streak 5 Games (7 Goals) Dec 8-16, 2019	Assist Si 7 Gam (9 Assis Feb 6-18,	ies sts)	Point Streak 13 Games (5-14—19) 7 - Mar 1, 2020						

* Has points in first 12 games (7G-13A), second longest in Rangers history.

* 8th player in NYR history to hit 20-point mark in 12 or fewer games.

* Played in 600th career game on Nov. 2 vs. CAR

2022-23

* Led the Rangers in assists (63) and points (92) while ranking tied for 10th in the NHL in assists.

* Joined Mark Messier and Jean Ratelle as the only Rangers skaters to record three or more 90-point seasons with the team.

* 8th undrafted skater to reach seven 70-point seasons.

* Had 24 multi-point games this season. Since 2019-20, his 99 multi-point games rank sixth in the NHL. His 64 multi-assist games since 19-20 are the second most in the NHL.

* Appeared in the ASG in Florida.

CAREER

* Since 2015-16, ranks second in the NHL in assists and fourth in points.

* Had a career-high 74 assists in 2021-22, first forward in NYR history to notch feat.

#12: Nick Boning	o (C)			6'	1", 198	3 lbs. / Apr 2	0, 1988	(35 years	and 202	2 days)
Acquired: Signed by Ra Last Goal: FEB 25, 202	23 @ WASHINĠTÓN (23	July 1, 2023	•	Regular Season lar Season Career on Career vs. Opp	GP 12 835 31	G 0 158 3	A 0 195 6	P 0 353 9	+/- -1 41 0	PIM 0 243 6
2023-24 Highs:	Goals - Goal Streak	Assists - Assist S	Points -	+/- +1 2 Times Point Streak		PIM -		Shots 1 4 Times	1 Nov	TOI 6:24 7, 2023 DET
Regular Season Career Highs:	Goals 3 3 Times	- Assists 4 Mar 26, 2016 @ DET	Points 5 Mar 26, 2016 @ DET	- +/- +4 6 2 Times		PIM 14 Apr 5, 2021 vs COL	O	Shots 9 ct 29, 2019 vs CHI	2 Oct 1	TOI 3:05 7, 2016 COL
	Goal Streak 4 Games (4 Goals) Dec 4-13, 2022	Assist S 4 Gan (6 Assi Apr 14-19	nes ists)	Point Streak 4 Games (2-6—8) Apr 14-19, 2021						
2022 24										

* Ranks fifth in the NHL in blocked shots (36).

* Made Rangers debut on Oct. 12 at BUF.

2022-23

* Skated in 62 games in 2022-23, split between SJS and PIT, registering 10 goals and nine assists for 19 points.

* It marked the seventh straight season in which he recorded 10 or more goals.

* At the time of being dealt by San Jose on March 3, led all Sharks with 2:14 minutes of shorthanded time on ice per game, as well as 74 blocked shots.

CAREER

* Set career-highs in goals (22), assists (27) and points (49) in 2013-14 with the Ducks while registering seven power play goals.

* Is a two-time Stanley Cup champion, winning in consecutive years with Pittsburgh (2016, 2017). In 105 playoff games, he has tallied 19 goals and 29 assists for 48 points.

* Played three seasons at Boston University, where he recorded 117 points (45G-72A) in 116 career games and won the National Championship with the Terriers in 2009.

#13: Alexis Lafre	enière (L)			6'	1", 19	94 lbs. / Oct 1	11, 20	01 (22 yea	rs and 28	3 days)
la-frehn-YAIR, a-LEHX- Drafted: 2020 NYR, 1st Last Goal: OCT 26, 202 Last Assist: NOV 7, 202 Career Shootouts: 2/6 (round, 1st pick (1st overall) 23 @ EDMONTON (5) 23 vs DETROIT	R	Regular	Regular Season Season Career Career vs. Opp	GP 12 228 5	G 4 51 0	A 2 46 3	P 6 97 3	+/- 1 6 2	PIM 2 80 4
2023-24 Highs:	Goals 1 4 Times	Assists 1 2 Times	Points 1 6 Times	+/- +3 Oct 21, 2023 @ SEA	5	PIM 2 Oct 16, 2023 vs ARI		Shots 3 2 Times	1 Oct 3	TOI 8:04 30, 2023 WPG
	Goal Streak 3 Games (3 Goals) Oct 21-26, 2023	Assist Streak 2 Games (2 Assists) Nov 4-7, 2023		bint Streak 3 Games (3-0—3) 21-26, 2023						
Regular Season Career Highs:	Goals 2 2 Times	Assists 2 5 Times	Points 2 16 Times	+/- +3 4 Times		PIM 7 Feb 23, 2023 @ DET		Shots 5 3 Times	2 Jan 1	TOI 1:21 12, 2023 DAL
	Goal Streak 3 Games (3 Goals) Oct 21-26, 2023	Assist Streak 4 Games (4 Assists) Mar 17-22, 202	(b int Streak 5 Games (2-5—7) 17-27, 2022						

* Has points in back to back games (2A).

* Had goals in a career-long three games (Oct. 21-26).

* Scored Rangers first goal of season on Oct. 12 at BUF.

2022-23

* Set career highs in games played (81), points (39), and assists (23).

* Tabbed three power play goals last season, one of six Rangers to reach the mark.

CAREER

* In 2021-22, he notched 19 goals and 12 assists for 31 points. All 19 of his goals were even-strength, the second most on the Blueshirts that season.

* In his rookie campaign in 2020-21, played in all 56 games for the Rangers, registering 21 points (12G-9A). He became the first teenager to skate in each of the Blueshirts' games in one season in franchise history and his 12 goals were the third-most by a teenager with the Rangers in one season in franchise history.

#14: Connor Ma	ackey (D)			6'	3", 204	4 lbs. / Sep	12, 199	96 (27 yea	irs and 57	7 days)
Acquired: Signed by R	angers as a free agent on J	luly 1, 2023			GP	G	Α	Р	+/-	PIM
Last Goal: MAR 31, 20				Regular Season	-	-	-	-	-	-
Last Assist: APR 3, 20 Career Shootouts: 0/0			Regul	ar Season Career	39	4	7	11	-2	70
	(070), 0 000		Regular Seaso	on Career vs. Opp	1	0	0	0	-2	5
2023-24 Highs:	Goals	Assists	Points	+/-		PIM		Shots		τοι
	-	-	-	-		-		-		-
	Goal Streak	Assist	Streak	Point Streak						
Regular Season Career Highs:	Goals	Assists	Points	+/- +2		PIM 10		Shots		TOI 0:00
Caroor riigho.	Dec 16, 2022 vs STL	7 Times	Dec 16, 2022 vs STL			Apr 3, 2023 @ SEA		4 Times	Apr	6, 2023 SEA
	Goal Streak	Assist 2 Ga (2 Ass Mar 5-7	mes sists)	Point Streak 2 Games (0-2—2) Mar 5-7, 2023						

2023-24

* Recalled by NYR on Nov. 8

2022-23

* Compiled three goals and four assists for seven points in 30 games between the Calgary Flames and Arizona Coyotes in 2022-23.

* Recorded 61 hits and 29 blocked shots in those 30 contests.

CAREER

* Has played in 39 career NHL games over three seasons split with the Flames and Coyotes, notching 11 points (4G-7A).

* Played two seasons at the AHL level with the Stockton Heat, compiling 52 points (8G-44A) in 80 games. In 2021-22 with Stockton, he led team defensemen with 36 points (5G-31A) in 53 games. He was named an AHL All-Star in 2021.

* Prior to turning pro, played three seasons at Minnesota State University, earning All-WCHA First Team honors in his final year.

* Represented the United States at the 2023 and 2021 World Championship.

#16: Vincent Tr	rocheck (C)			5' 1	1", 18	7 lbs. / Jul 1	1, 1993	(30 years	and 12	0 days)
Acquired: Signed by th Last Goal: NOV 7, 202	d round, 3rd pick (64th overall ne Rangers as a free agent on 23 vs DETROIT 023 @ MINNESOTA (1)		•	Regular Season ar Season Career on Career vs. Opp	GP 12 649 14	G 3 175 3	A 4 274 5	P 7 449 8	+/- -1 -6 -1	PIM 15 445 8
2023-24 Highs:	Goals 2 Nov 7, 2023 vs DET Goal Streak	Assists 1 4 Times Assist S 2 Gam (2 Assi Oct 26-28	nes sts)	+/- +1 2 Times Point Streak 2 Games (2-13) Nov 4-7, 2023		PIM 5 Oct 21, 2023 @ SEA	00	Shots 4 ct 12, 2023 @ BUF	2 Nov	TOI 2:31 4, 2023 9 MIN
Regular Season Career Highs:	Goals 3 Feb 12, 2018 @ EDM Goal Streak 4 Games (5 Goals) Jan 23 - Feb 4, 2016	Assists 3 3 Times Assist S 8 Gam (9 Assi Mar 9 - Apr	nes sts)	+/- +4 4 Times Point Streak 13 Games (7-11—18) 27 - Apr 10, 2021		PIM 15 Dec 4, 2021 vs BUF		Shots 10 an 7, 2018 @ CBJ	2 Nov	TOI :6:33 11, 2017 } NJD

* Has 3 pts (2G-1A) in past two games.

* Among NHL skaters with 100 or more faceoffs, ranks second in faceoff percentage (63.0).

* Scored first goal of season on Oct. 16 vs. ARI.

2022-23

* Finished fourth in points (64), assists and tied for fourth in goals (22) in first season with the Rangers.

* His 42 assists were the second most of his career (44 - 2017-18 with FLA).

* Led Rangers with a 56.1 faceoff percentage (min. 25 GP).

* He has played in 80-plus games in four seasons and has recorded 20 or more goals, and 50 or more points in five seasons over his career.

* Played in 600th career game on January 16 at CBJ.

CAREER

* Has played between Rangers, Carolina and Florida.

* Internationally, has competed for the United States at the 2013 IIHF World Junior Championship, winning gold, and the 2014 IIHF World Championship. He also skated for Team North America at the 2016 World Cup of Hockey.

#17: Blake Whe	eler (R)			6'	5", 22	2 lbs. / Aug	31, 198	36 (37 year	s and 6	9 days)
	23 @ MINNESOÌA (1)			Regular Season r Season Career n Career vs. Opp	GP 12 1130 45	G 0 312 14	A 1 611 27	P 1 923 41	+/- -4 61 7	PIM 8 749 22
2023-24 Highs:	Goals -	Assists 1 Nov 4, 2023 @ MIN	Points 1 Nov 4, 2023 @ MIN	+/- +1 Nov 2, 2023 vs CAR	3	PIM 4 2 Times		Shots 4 3 Times	1 Oct	TOI 5:00 12, 2023 9 BUF
	Goal Streak	Assist S	treak	Point Streak						
Regular Season Career Highs:	Goals 4 Mar 3, 2019 @ CBJ	Assists 4 6 Times	Points 5 2 Times	+/- +4 4 Times		PIM 17 Oct 12, 2014 @ LAK	De	Shots 11 ec 14, 2018 @ CHI	2 Jan 2	TOI 7:04 23, 2017 3 ANA
	Goal Streak 5 Games (6 Goals) Apr 1-9, 2016	Assist S 9 Gam (17 Ass Oct 22 - Nov	ists)	Point Streak 11 Games (2-18—20) 8 - Nov 14, 2018						

* Recorded first point (A) with NYR on Nov. 4 at MIN.

* Made Rangers debut on Oct. 12 at BUF.

2022-23

* Skated in 72 games for the Winnipeg Jets in 2022-23, recording 16 goals and 39 assists for 55 points.

* Added seven power play goals, the second most of his career, and a career-high tying six game-winning goals.

* On the Jets, ranked tied for fourth in goals, third in assists and fifth in points.

CAREER

* Played in the 2018 and 2019 NHL All-Star Games and was named an NHL Second Team All-Star in 2017-18.

* Left the Jets as the franchise leader in regular season games played (897), points (812) assists (550), and shots (2,462), while his 262 goals are the third-most in franchise history. He served as captain from 2016-2022.

* Saw career-highs in points (91) in each of the 2017-18 and 2018-19 seasons and a career-high in assists (71) in 2017-18.

* Represented the United States at the 2014 Olympics, 2016 WOC, 2011 WC and 2006 WJC.

#20: Chris Krei	der (L)			6' 3	3", 23	3 lbs. / Apr 3	0, 1991	(32 years	and 192	2 days)
KRIGH-duhr, KRIHS Drafted: 2009 NYR, 1s Last Goal: NOV 7, 202 Last Assist: NOV 7, 2(Career Shootouts: 1/4	023 vs DETROIT	II)	•	Regular Season ar Season Career on Career vs. Opp	GP 12 745 18	G 9 274 9	A 3 215 2	P 12 489 11	+/- 4 111 6	PIM 6 531 21
2023-24 Highs:	Goals 2 Oct 12, 2023 @ BUF	Assists 1 3 Times	Points 3 Oct 12, 2023 @ BUF	+/- +2 Oct 12, 202: @ BUF	3	PIM 4 Oct 21, 2023 @ SEA		Shots 5 ct 30, 2023 @ WPG	2 Oct 2	TOI 1:25 28, 2023 VAN
	Goal Streak 4 Games (4 Goals) Oct 30 - Nov 7, 2023	Assist Stre		Point Streak 5 Games (4-26) 28 - Nov 7, 2023						
Regular Season Career Highs:	Goals 3 5 Times	Assists 3 4 Times	Points 4 2 Times	+/- +3 14 Times		PIM 20 Nov 30, 2019 @ NJD		Shots 8 4 Times	2 Oct 2	TOI 3:26 21, 2021 NSH
	Goal Streak 6 Games (9 Goals) Jan 13-24, 2022	Assist Stre 4 Game (4 Assist Mar 22-29, 2	s s)	Point Streak 7 Games 2 Times						

* Has nine goals in 12 games.

* Surpassed Andy Bathgate for fourth most in team history (273) on Nov. 4 at MIN.

2022-23

* Tallied 36 goals and 18 assists for 54 points in 79 games and a plus-21 rating.

* Ranked second on the team in goals and first in even-strength goals (24).

* The third Rangers skater in the past 25 years to post consecutive 30-goal campaigns, joining Mika Zibanejad (2 from 2018-19 – 2019-20) and Jaromir Jagr (2 from 2005-06 – 2006-07).

- * Surpassed Vic Hadfield for 5th most goals in NYR history (263) on Apr. 5 vs. TBL.
- * Became Rangers franchise leading American-born goal scorer (241) on Dec. 3 vs. CHI.

CAREER

* In franchise history, ranks fifth in goals.

* Is the Rangers all-time leader in playoff goals (40).

* In 2021-22, tied for second most goals in franchise history (52) and established franchise-high in PPG's (26) and GWG's (11)

#21: Barclay Goo	odrow (C)			6' 2	2, 209	lbs. / Feb 2	6, 1993	3 (30 years	and 25	5 days)
GUD-roh, BAHR-klee					GP	G	Α	Р	+/-	PIM
	Tampa Bay in exchange	for a 7th-round		Regular Season	11	0	1	1	0	14
pick in 2022 NHL Draft o	on July 17, 2021. 3 @ PITTSBURGH (27)		Regul	ar Season Career	503	56	102	158	29	445
Last Assist: NOV 2, 202 Career Shootouts: 0/2 (0	3 vs CAROLINA (1)		Regular Seaso	on Career vs. Opp	13	3	4	7	10	2
2023-24 Highs:	Goals -	Assists 1 Nov 2, 2023	Points 1 Nov 2, 2023	+/- +1 2 Times		PIM 12 Oct 16, 2023	0	2 ct 21, 2023	1	TOI 3:22 2, 2023
		vs CAR	vs CAR	2 111163		vs ARI	0	@ SEA		CAR
	Goal Streak	Assist St	reak	Point Streak						
Regular Season	Goals	Assists	Points	+/- +4		PIM 17		Shots		TOI 3:02
Career Highs:	2 Times	2 Times	5 Times	2 Times		2 Times	Ja	an 27, 2022 @ CBJ	Feb '	3.02 14, 2020 WPG
	Goal Streak 3 Games (3 Goals) Jan 24-28, 2022	Assist St 4 Gam (4 Assis May 2-8,	ies sts)	Point Streak 4 Games (0-4—4) May 2-8, 2021						

2023-24

* Recorded first point of season on Nov. 2 vs. CAR.

* Played in 500th career NHL game on Oct. 28 at VAN.

2022-23

- * Played in every game for the second time in his career (2018-19 with SJS).
- * Scored 11 goals and record 31 points to go along with his career-high 20 assists.
- * Totaled 147:44 of shorthanded TOI, the fifth most on New York.
- * Ranked seventh on the Rangers in hits (122) and sixth in blocked shots (64).

CAREER

* Has 56 goals and 101 assists for 157 points in 492 career NHL games with the Rangers, San Jose Sharks and Tampa Bay Lightning.

* Won back-to-back Stanley Cup championships with Tampa Bay in 2020 and 2021.

#23: Adam Fox (D) (*Injured)	5' 11	I", 185 II	os. / Feb	17, 1998	(25 years	and 264	4 days)
FAWX. A-duhm		GP	G	Α	Р	+/-	PIM
Drafted: 2016 CGY, 3rd round, 5th pick (66th overall)	Regular Season	10	3	8	11	1	6
Acquired: Acquired from Carolina in exchange for a second-round pick in the 2019 NHL Entry Draft and a conditional third-round pick	Regular Season Career	295	39	207	246	88	112
in the 2020 NHL Entry Draft on April 30, 2019	Regular Season Career vs. Opp	5	2	4	6	2	2

Last Goal: OCT 28, 2023 @ VANCOUVER (2) Last Assist: OCT 30, 2023 @ WINNIPEG (1) Career Shootouts: 1/4 (25%), 1 GDG

Points +/-PIM TOI 2023-24 Highs: Assists Shots Goals 25:17 Oct 19, 2023 +2 4 Oct 28, 2023 2 Oct 14, 2023 2 3 Times 4 Oct 19, 2023 3 Times 2 Times @ ĆBJ vs NSH @ VAN vs NSH Assist Streak Point Streak Goal Streak 2 Games 4 Games 4 Games (2 Goals) Oct 26-28, 2023 (4 Assists) Oct 24-30, 2023 (2-4—6) Oct 24-30, 2023 **Regular Season** Goals Assists Points +/-PIM Shots TOI +5 Jan 23, 2023 vs FLA 30:52 Dec 31, 2021 @ TBL Career Highs: 2 Jan 19, 2022 5 Mar 25, 2021 5 Mar 25, 2021 6 6 Times 4 Times vs TOR @ PHI @ PHI Goal Streak Assist Streak Point Streak 2 Games 3 Times 7 Games (13 Assists) 12 Games (3-19-22) Mar 17-28, 2021 Mar 17 - Apr 8, 2021

2023-24

* Placed on IR on Nov. 3.

* Had eight assists in 10 games.

* Scored first goal of season on Oct. 19 vs. NSH.

* Became 6th fastest d-man to record 200 assists on Oct. 12 at BUF.

2022-23

* Finalist for the Norris Trophy.

* Among NHL defensemen, ranked tied for fourth in assists (60) and eighth in points (72).

* Joined Brian Leetch as the only two Rangers defensemen to have multiple 60-plus assist seasons.

* Established a career-high of 12 goals, games played (82) and plus/minus (+28).

* Recorded his second straight 70-point season and became the second defenseman to do so with the Rangers, joining Brian Leetch (2 from

1995-96 -1996-97 &2 from 1990-91 -1991-92).

* Became the fourth active defenseman to record back-to-back 70-point seasons.

* Ranked tied for fourth among NHL d-men in game-winning goals (5) and tied for first in takeaways (88).

CAREER

* Won the Norris Trophy in 2020-21.

ko (R)			6' 2	.", 205	lbs. / Feb 13	3, 200 ⁻	1 (22 years	and 26	8 days
				GP	G	Α	Р	+/-	PIM
	ll)		Regular Season	12	1	1	2	2	2
		Regu	lar Season Career	251	45	55	100	0	44
(38%), 0 GDG		Regular Seas	on Career vs. Opp	5	1	0	1	-1	0
Goals	Assists	Points	+/-		PIM		Shots		τοι
1 Oct 21, 2023 @ SEA	1 Oct 16, 2023 vs ARI	1 2 Times	+1 4 Times		2 Nov 2, 2023 vs CAR		3 2 Times	Oct 3	7:58 30, 2023 WPG
Goal Streak	Assist Stre	ak	Point Streak						
Goals	Assists	Points	+/- +3		PIM		Shots		TOI 21:57
6 Times	7 Times	20 Times	3 Times		22 Times	D	ec 10, 2019 @ LAK	Dec	17, 2021 S VGK
Goal Streak 3 Games (3 Goals)	4 Games (4 Assists	s)	Point Streak 5 Games (3-3—6)						
	round, 2nd pick (2nd overa 3 @ SEATTLE (7) 23 vs ARIZONA (9) (38%), 0 GDG Goals 1 Oct 21, 2023 @ SEA Goal Streak 2 6 Times Goal Streak 3 Games	round, 2nd pick (2nd overall) 3 @ SEATTLE (7) 23 vs ARIZONA (9) (38%), 0 GDG Goals Assists 1 Oct 21, 2023 Oct 16, 2023 @ SEA vs ARI Goal Streak Assist Stre - Goals Assist Stre - Goal Streak Assist Stre 3 Games 4 Game: (3 Goals) (4 Assist	round, 2nd pick (2nd overall) 3 @ SEATTLE (7) 23 vs ARIZONA (9) (38%), 0 GDG Goals Assists Points 1 0ct 21, 2023 Oct 16, 2023 2 Times @ SEA vs ARI Goal Streak Assist Streak - Goals Streak Assist Streak 3 Games 4 Games (3 Goals) (4 Assists)	round, 2nd pick (2nd overall) 3 @ SEATTLE (7) 23 vs ARIZONA (9) (38%), 0 GDG Goals Assists Points +/- 1 0ct 21, 2023 Oct 16, 2023 2 Times 4 Times @ SEA Goals Assists Streak Point Streak - Goals Assists Streak Points +/- 2 2 2 4 6 Times 7 Times 20 Times 3 Times Goal Streak Assist Streak 5 Games (3 Goals) (4 Assists) (3-3-6)	GP round, 2nd pick (2nd overall) Regular Season Career 3 @ SEATTLE (7) Regular Season Career 23 vs ARIZONA (9) Regular Season Career vs. Opp 251 Goals Assists Points +/- 1 1 1 4 Oct 21, 2023 Oct 16, 2023 2 Times Goals Assist Streak Points +/- 0 SEA vs ARI - Goals Assist Streak 0 SEA 2 +3 Goals Assist Streak Points +/- 2 2 +3 - 6 Times 7 Times 20 Times 3 Times Goals Streak 3 Games 4 Games 5 Games (3 Goals) (4 Assists) (3-36)	round, 2nd pick (2nd overall) 3 @ SEATTLE (7) 23 vs ARIZONA (9) (38%), 0 GDG Goals Coals Goals Goals Goals Goals Goals Goals Goals Goals Goals Goals Goals Goals Goals Goals Coals	$\begin{array}{c c c c c c c c c c c c c c c c c c c $	$\begin{array}{c c c c c c c c c c c c c c c c c c c $	$ \begin{array}{c c c c c c c c c c c c c c c c c c c $

* Recorded his 100th career point on Oct. 21 at SEA.

2022-23

* Collected career-highs in goals (18), assists (22), points (40) and plus/minus (+12).

- * Ranked tied for fourth on the team with 18 even-strength goals.
- * One of eight Rangers with 40 or more points on the season and one of six forwards.
- * One of seven Blueshirts to play in all 82 games.

CAREER

* In 2020-21, registered 17 points (9G-8A) and a plus-three rating in 48 games with the Rangers. He tied for sixth among NHL players 20 years old or younger in goals.

* In his rookie season (2019-20), recorded 23 points (10G-13A) in 66 games.

* He tallied eight goals and 19 points while he was 18 years old; the 19 points were the most by an 18-year-old in Rangers history and the eight goals were tied for the most by an 18-year-old in franchise history (tied with Manny Malhotra).

#26: Jimmy Ves	sey (L)			6' 2	", 200	lbs. / May 26	6, 1993	3 (30 years	and 16	6 days)
Acquired: Signed by Ra	d round, 5th pick (66th overa angers as a free agent on O			Regular Season	GP 10	G 1	A 2	P 3	+/- 2	PIM 2
Last Assist: OCT 26, 20	1 1		•	ular Season Career son Career vs. Opp	513 12	84 2	79 1	163 3	-48 -3	126 0
2023-24 Highs:	Goals 1 Nov 4, 2023 @ MIN	Assists 1 2 Times	Points 1 3 Times	+/- PIM +1 2 4 Times Oct 28, 2023 @ VAN		0	Shots 2 ct 14, 2023 @ CBJ	1 Nov	TOI 13:40 ov 7, 2023 vs DET	
	Goal Streak	Assist Si	treak	Point Streak						
Regular Season Career Highs:	Goals 3 Mar 12, 2018 vs CAR	Assists 2 2 Times	Points 3 3 Times	+/- +4 Feb 11, 202 @ CAR	3	PIM 10 Jan 21, 2018 @ LAK	De	Shots 7 ec 13, 2016 vs CHI	2 Feb	TOI 5:52 9, 2020 ANA
	Goal Streak 3 Games (3 Goals) Feb 23-27, 2019	Assist St 3 Gam (3 Assis Feb 23-27	nes sts)	Point Streak 4 Games (3-2—5) Nov 24-29, 2019						

2023-24

* Scored first goal of season on Nov. 4 at MIN.

2022-23

- * Tallied 11 goals and 14 assists for 25 points in 81 games with the Rangers.
- * Notched a career-high plus-13 rating, tied a career-high in games played and recorded the second most assists in a season in his career.
- * Played in 500th career NHL game on April at STL.
- * Signed two-year extension on January 4th.
- * Returned to the Rangers after playing three seasons with the club from 2016-17 to 2018-19.

CAREER

* Prior to his professional career, played four seasons at Harvard University, registering 80 goals and 64 assists for 144 points in 128 games. He captured the Hobey Baker Award as the NCAA's top men's ice hockey player in 2015-16.

#50: Will Cuylle (L)			6'	3", 210	0 lbs. / Feb	5, 2002	2 (21 years	s and 270	6 days)
KOO-lee, WIHL-yuhm					GP	G	Α	Р	+/-	PIM
Drafted: 2020 NYR, 2nd	round, 29th pick (60th or	verall)		Regular Season	12	3	1	4	2	6
Last Goal: NOV 7, 2023 Last Assist: NOV 4, 2023			Reg	ular Season Career	16	3	1	4	0	16
Career Shootouts: 0/0 (0		R	egular Sea	son Career vs. Opp	1	0	1	1	-1	0
2023-24 Highs:	Goals	Assists	Points	+/-		PIM		Shots		τοι
	1 3 Times	1 Nov 4, 2023	1 4 Times	+1 4 Times		2 3 Times		3 2 Times		4:54 4, 2023
		@ MIN								ĊBJ
	Goal Streak As		- 3 Game: (2-1—3) Nov 2-7, 20							
Regular Season Career Highs:	Goals	Assists	Points	+/- +1		PIM 5		Shots		TOI 4:54
	3 Times	Nov 4, 2023 @ MIN	4 Times	4 Times		2 Times		2 Times	Oct 1	4, 2023 CBJ
	Goal Streak	Assist Streak -		Point Streak 3 Games (2-13) Nov 2-7, 2023						

* Ranks first among rookies with 30 hits.

* Scored first career GWG on Nov. 2 vs. CAR.

* Scored first career goal/recorded first career NHL point on Oct. 14 at CBJ.

2022-23

* Played in four games with the Rangers after making his NHL debut on January 25 against Toronto.

* Tabbed 45 points (25G-20A) in 69 games with Hartford, the second highest tally on the team. Led club in goals.

CAREER

* Played three seasons with the Windsor Spitfires of the Ontario Hockey League (OHL), notching 163 points (91G-72A) in 184 games.

* In 2021-22, as captain of the Windsor, he posted 43 goals and 37 assists for 80 points and a plus-22 rating. He ranked tied for sixth in the OHL in goals last season. In the 2021-22 postseason, recorded 31 points (15G-16A) in 25 games, ranking fourth in the OHL in playoff points, third in goals and fourth in assists.

* Helped guide Team Canada to a gold medal at the 2022 World Junior Championship, where he posted four points (2G-2A) in seven games.

#55: Ryan Lindg	gren (D)			6' 0'	", 193	lbs. / Feb 11	I, 1998 ((25 years	and 270	days)
Acquired: Acquired fror 2018 NHL Entry Draft, seventh-round pick in t Rick Nash on February Last Goal: FEB 10, 202	ld round, 19th pick (49th o m Boston, along with a firs Ryan Spooner, Matt Bele: the 2019 NHL Entry Draft, / 25, 2018 23 vs SEATTLE (24) 23 @ MINNESOTA (1)	t-round pick in the skey, and a		egular Season Season Career Career vs. Opp	GP 11 268 7	G 0 7 0	A 1 57 1	P 1 64 1	+/- -2 75 0	PIM 6 189 4
2023-24 Highs:	Goals -	Assists 1 Nov 4, 2023 @ MIN	Points 1 Nov 4, 2023 @ MIN	+/- +1 Nov 4, 2023 @ MIN		PIM 2 3 Times		Shots 2 Times	23 Oct 1	OI 3:53 6, 2023 ARI
	Goal Streak	Assist S	treak Poi	int Streak						
Regular Season Career Highs:	Goals 2 Jan 8, 2022 @ ANA	Assists 3 Nov 30, 2022 @ OTT	Points 3 Nov 30, 2022 @ OTT	+/- +5 Jan 23, 2023 vs FLA		PIM 7 Nov 12, 2022 @ NSH	Feb	Shots 5 17, 2023 EDM	24 Apr 2	'OI 4:31 0, 2021 NYI
	Goal Streak	Assist S 3 Gam (4 Assi Feb 20-26	nes 3 sts) (i	i nt Streak Games 0-4—4) 20-26, 2021						

2023-24

* Collected his first point (A) of season on Nov. 4 at MIN.

2022-23

* Recorded a career-high in assists (17) and points (18) in 63 games, while notching a team-high plus-29 rating.

* Named the winner of the 2022-23 Steven McDonald Extra Effort Award, third defenseman to win award.

* Named the winner of the Players' Player Award, as voted on by his teammates.

* On November 30 at Ottawa, Lindgren recorded a career-high threeassist/point game and at the time became the fifth different Rangers defensemen since 2015-16 to record a three-assist game (Fox, McDonagh, Pionk, Skjei).

CAREER

* Across parts of five seasons in the NHL, has tallied seven goals and 56 assists for 63 points and a plus-77 rating in 257 games.

#56: Erik Gusta	fsson (D)			6' 1	", 189	lbs. / Mar 14	4, 1992	(31 years	and 239	days)
	23 vs DETROIT	uly 1, 2023	•	Regular Season lar Season Career on Career vs. Opp	GP 12 391 15	G 3 42 3	A 5 157 7	P 8 199 10	+/- 5 6 3	PIM 6 114 4
2023-24 Highs:	Goals 1 3 Times	Assists 2 Nov 7, 2023 vs DET	Points 2 4 Times	+/- +2 3 Times		PIM 4 Oct 30, 2023 @ WPG		Shots 5 ct 14, 2023 @ CBJ	2 Oct 1	TOI 1:56 4, 2023 CBJ
	Goal Streak -	Assist Streak 2 Games (3 Assists) Nov 4-7, 2023		Point Streak 2 Games (1-3—4) Nov 4-7, 2023						
Regular Season Career Highs:	Goals 3 Dec 17, 2022 vs TOR	Assists 3 5 Times	Points 3 8 Times	+/- +4 Feb 20, 201 @ DET	9	PIM 5 2 Times		Shots 7 2 Times	2 Mar 1	TOI 7:10 18, 2019 VAN
	Goal Streak 3 Games (3 Goals) Mar 18-23, 2019	Assist Streak 8 Games (11 Assists) Dec 27, 2018 - Jar 2019	12, Dec	Point Streak 8 Games (0-11—11) 27, 2018 - Jan 12, 2019						

* Has four points (1G-3A) in last two games.

* Scored first goal with Rangers on Oct. 14 at CBJ.

* Made Rangers debut on Oct. 12 at BUF.

2022-23

* Notched seven goals and 35 assists for 42 points in 70 games and a plus-9 rating, split between the Toronto Maple Leafs and Washington Capitals.

* His goals, assists, points and plus/minus rating ranked second in a single-season over the span of his eight-year career.

* Also skated in two playoff games for the Maple Leafs this past spring, scoring a goal.

CAREER

* Produced a career-high 60 points (17G-43A) in 79 games with the Blackhawks in 2018-19, which ranked sixth among NHL defensemen. In addition, his 17 goals were tied for the third most among defensemen that season.

* Has represented Sweden at the World Championships on four occasions, including the 2018 World Championship when the country earned a gold medal.

#71: Tyler Pitlick	(C)				6' 2",	199 lbs. / No	v 1, 19	991 (32 yea	ars and i	7 days)
	23 @ MINNESOTA (1)		•	Regular Season lar Season Career on Career vs. Opp	GP 4 390 20	G 0 55 3	A 1 51 3	P 1 106 6	+/- 0 0 1	PIM 0 98 6
2023-24 Highs:	Goals - Goal Streak	Assists 1 Nov 4, 2023 @ MIN Assist S	Points 1 Nov 4, 2023 @ MIN itreak	+/- +1 Nov 4, 202: @ MIN Point Streak	3	PIM -	N	Shots 2 lov 7, 2023 vs DET	1 Oct	TOI 2:34 12, 2023 9 BUF
Regular Season Career Highs:			Points 2 7 Times	- +/- +3 3 Times		PIM 8 Feb 27, 2018 vs CGY		Shots 7 3 Times	2 Mar	TOI 4:08 10, 2021 COL
	Goal Streak 3 Games (3 Goals) Dec 23-29, 2018	Assist S 4 Gan (4 Assi Nov 24 - De	nes ists)	Point Streak 4 Games 3 Times						

2023-24

* Made his Rangers debut on Oct. 12 at BUF.

2022-23

* Skated in 61 games for the St. Louis Blues, recording seven goals and nine assists for 16 points.

* Recorded his 100th career point with a goal on March 12, 2023 vs. Vegas.

CAREER

* Has skated in 10 seasons between the Rangers, Blues, Montreal Canadiens, Calgary Flames, Arizona Coyotes, Philadelphia Flyers, Dallas Stars, and Edmonton Oilers.

* In 2017-18 with Dallas, he posted career-highs in games played (80), goals (14), assists (13) and points (27).

* Has compiled 100 or more hits in three of the last six seasons, including 103 with the Blues last year.

#72: Filip Chytil	(C) (*Injured)				6' 2", 2	08 lbs. / Sep	5, 199	9 (24 year	s and 64	l days)
		rall)		egular Season Season Career Career vs. Opp	GP 10 337 7	G 0 64 2	A 6 80 0	P 6 144 2	+/- 0 -11 -5	PIM 4 80 2
2023-24 Highs:	Goals -	Assists 3 Oct 21, 2023 @ SEA	Points 3 Oct 21, 2023 @ SEA	+/- +3 Oct 21, 202 @ SEA	23	PIM 2 2 Times	0	Shots 5 ct 21, 2023 @ SEA	1 Oct 2	FOI 9:14 1, 2023 SEA
	Goal Streak -	Assist S 2 Gan (5 Assi Oct 21-24	nes 2 sts) (int Streak 2 Games (0-5—5) 21-24, 2023						
Regular Season Career Highs:	Goals 2 4 Times	Assists 3 Oct 21, 2023 @ SEA	Points 3 Oct 21, 2023 @ SEA	+/- +3 2 Times		PIM 4 Dec 2, 2022 vs OTT		Shots 6 7 Times	2 Oct 1	FOI 1:02 6, 2021 MTL
	Goal Streak 5 Games (7 Goals) Jan 23 - Feb 8, 2023	Assist S 3 Gan 3 Tim	nes 6 es (int Streak Games (7-2—9) - Feb 10, 2023						

* Placed on IR on Nov. 3.

* Recorded first career three point (3A) game on Oct. 21 at SEA.

2022-23

* Last year, registered a career-high in goals (22), assists (23), points (45) and plus/ minus (+15).

* Among all NHL players who averaged 15 minutes or less of ice time last season, ranked tied for second in points and second in goals

* Ranked ninth among under-23 centers in goals.

* Became the seventh Rangers player in the past 20 years to record a 20-goal season at age 23 or younger. He joins Pavel Buchnevich (21 in 2018-19), J.T. Miller (22 in 2015-16), Chris Kreider (21 in 2014-15), Derek Stepan (21 in 2010-11), Brandon Dubinsky (20 in 2009-10) and Petr Prucha (30 in 2005 06).

CAREER

* Signed a four-year extension on March 29, 2023.

* Represented the Czech Republic in international play in a variety of events, his latest coming at the 2021 World Championships.

#79: K'Andre M	iller (D)			6' 5	5", 210) lbs. / Jan 2 [.]	1, 2000	(23 years	and 29	1 days)
Last Goal: OCT 28, 20 Last Assist: OCT 30, 2	t round, 22nd pick (22nd ov 23 @ VANCOUVER (4) 023 @ WINNIPEG (3)	rerall)		tegular Season Season Career	GP 12 226 5	G 1 22	A 6 60 2	P 7 82 3	+/- 7 51 7	PIM 8 99 2
Career Shootouts: 1/1 2023-24 Highs:	(100%), 1 GDG Goals 1 Oct 28, 2023 @ VAN	Assists 2 2 Times	Points 2 2 Times	+/- +2 2 Times		PIM 4 Nov 7, 2023 vs DET	-	Shots 3 ct 12, 2023 @ BUF	2 Nov	2 TOI 4:34 4, 2023 MIN
	Goal Streak	Assist S 2 Gan (3 Assi Oct 21-24	nes 2 ists)	bint Streak 2 Games (1-2—3) 28-30, 2023						<u> </u>
Regular Season Career Highs:	Goals 2 Mar 19, 2023 vs NSH	Assists 3 Feb 8, 2023 vs VAN	Points 4 Mar 19, 2023 vs NSH	+/- +5 Mar 19, 202 vs NSH	3	PIM 15 Feb 26, 2023 vs LAK		Shots 6 2 Times	2 Oct 2	TOI 7:07 25, 2022 COL
	Goal Streak 2 Games (2 Goals) Jan 10-12, 2023	Assist S 4 Gan (4 Assi Jan 3-10	nes 7 ists)	bint Streak 7 Games (3-6—9) 3-16, 2023						

2023-24

* Leads Rangers with a plus-7 rating.

* Scored first goal of season and notched second career OTG on Oct. 28 at VAN.

2022-23

* Established career-highs in goals (9), assists (34) and points (43), ranking second among Blueshirts defensemen in all three categories.

* Among NHL defensemen that collected 149-plus minutes of shorthanded time-on-ice, Miller ranked third in PP GA/60 with a 4.43 mark. Miller's 61 takeaways were the fifth most among NHL defensemen last season.

* On March 19 against Nashville, recorded most points by a NYR d-man in a period (4).

CAREER

* Since his rookie season in 2020-21, Miller ranks seventh among NHL defensemen in takeaways with 153.

* Among defensemen taken in the 2018 NHL Entry Draft, Miller ranks first in plus/minus, third in ice time per game (21:14) and fourth in games played.

#93: Mika Zibanejad (C)	6	' 2", 201 I	bs. / Apr	18, 1993	(30 years	and 204	4 days)
zih-BAN-ih-jad, MEE-kah		GP	G	Α	Р	+/-	PIM
Drafted: 2011 OTT, 1st round, 6th pick (6th overall)	Regular Season	12	2	8	10	5	4
Acquired: Acquired from Ottawa, along with a second-round pick in	Regular Season Career	779	270	346	616	34	209
the 2018 NHL Entry Draft, in exchange for Derick Brassard and a seventh-round pick in the 2018 NHL Entry Draft on July 18, 2016	Regular Season Career vs. Opp	18	6	5	11	3	4
Last Goal: OCT 30, 2023 @ WINNIPEG (3) Last Assist: NOV 7, 2023 vs DETROIT							

Career Shootouts: 29/69 (42%), 11 GDG

2023-24 Highs:	Goals	Assists	Points	+/- +2	PIM	Shots	TOI 23:16
	2 Times	Oct 12, 2023 @ BUF	2 Times	Oct 12, 2023 @ BUF	2 Times	2 Times	Oct 28, 2023 @ VAN
	Goal StreakAssist Streak2 Games2 Games(2 Goals)(2 Assists)Oct 28-30, 2023Oct 16-19, 2023			Point Streak 2 Games (2-2—4) ct 28-30, 2023			
Regular Season Career Highs:	Goals 5 Mar 5, 2020 vs WSH	Assists 4 Dec 29, 2018 @ NSH	Points 6 2 Times	+/- +5 Mar 17, 2021 vs PHI	PIM 15 Mar 5, 2019 @ DAL	Shots 9 3 Times	TOI 26:24 Mar 11, 2020 @ COL
	Goal Streak 6 Games (11 Goals) Mar 1-11, 2020	Assist Streak 5 Games (8 Assists) Apr 5-13, 2023		Point Streak 9 Games (8-7—15) b 11-27, 2020			

2023-24

* Has two goals and three assists in last five games.

* Scored seventh career OT goal on Oct. 30 at WPG, tied for most in team history.

* Scored first goal of season on Oct. 28 at VAN.

2022-23

* Had a career-high of 91 points (39G-52A), becoming the third Rangers center since 1982-83 to record 90 points in a season (Gretzky, Messier).

* Since 2007-08, only Panarin and Zibanejad have recorded 90 or more points in a season for the Rangers.

* Fourth Rangers player in the past 25 years to record consecutive 80-point seasons. The others: Artemi Panarin (2021-22 –2022-23), Jaromir Jagr (2005-06 –2006-07) and Wayne Gretzky (1996-97 –1997-98).

* Had a career-high 20 power play goals, tied for the third most in the NHL.

* Recorded his second season with 50 or more assists.

* Named the Rangers' Most Valuable Player, as voted on by members of the Rangers media.

Minnesota Wild: Game By Game Summary

											shootout, + =	
#	Date	Team	W-L-OT	Record	GF-GA	Scorers	W Goal	PP	PK	SF-SA	W-L Gitdr.	Attend
1	10/12/2023	Florida Panthers	W	1-0-0	2-0	7,14p	7	1-4	3-3	21-41	32 / 72	18976
2	10/14/2023	@ Toronto Maple Leafs	L	1-1-0	4-7	38,12,23,21	19	0-1	1-3	32-33	35 / 32	18903
3	10/17/2023	@ Montréal Canadiens	W	2-1-0	5-2	21s,26s,14p,97p,14p	14	3-8	5-5	35-28	29 / 35	21105
4	10/19/2023	Los Angeles Kings	L	2-2-0	3-7	26,97,14	80	0-4	0-0	32-27	39 / 29	18689
5	10/21/2023	Columbus Blue Jackets	0*	2-2-1	4-5	6,36,25,90	96	0-3	2-3	28-54	90 / 32	18479
6	10/24/2023	Edmonton Oilers	W	3-2-1	7-4	23,38,38,36,14,38,17	14	0-3	4-5	32-28	32 / 36	1706
7	10/26/2023	@ Philadelphia Flyers	L	3-3-1	2-6	6,17	10	0-2	1-3	28-35	79/32	1714
8	10/27/2023	@ Washington Capitals	0**	3-3-2	2-3	23,38	74	0-5	2-3	41-33	35 / 29	1660
9	10/29/2023	@ New Jersey Devils	L	3-4-2	3-4	20,38p,5	63	1-6	1-3	34-30	41 / 29	16514
10	11/02/2023	New Jersey Devils	L	3-5-2	3-5	97p,23,5	63	1-2	2-5	25-38	41/32	18399
11	11/04/2023	New York Rangers	W**	4-5-2	5-4	38,14,36,23	12	0-4	1-1	39-18	29/32	18678
12	11/07/2023	@ New York Islanders	W	5-5-2	4-2	20,10,97p,14	97	1-4	4-5	31-29	29 / 40	1352
13	11/09/2023	@ New York Rangers										
14	11/10/2023	@ Buffalo Sabres										
15	11/12/2023	Dallas Stars										
16 17	11/18/2023	@ Ottawa Senators										
	11/19/2023	Toronto Maple Leafs										
18	11/24/2023 11/26/2023	Colorado Avalanche @ Detroit Red Wings										
19 20												
20 21	11/28/2023 11/30/2023	St. Louis Blues										
		@ Nashville Predators										
22 23	12/03/2023 12/05/2023	Chicago Blackhawks										
23 24	12/05/2023	@ Calgary Flames @ Vancouver Canucks										
24 25	12/07/2023	@ Edmonton Oilers										
25 26	12/08/2023	@ Seattle Kraken										
20 27	12/10/2023	Calgary Flames										
28	12/14/2023	Vancouver Canucks										
20 29	12/18/2023	@ Pittsburgh Penguins										
29 30	12/18/2023	@ Boston Bruins										
31	12/21/2023	Montréal Canadiens										
32	12/23/2023	Boston Bruins										
33	12/27/2023	Detroit Red Wings										
34	12/30/2023	@ Winnipeg Jets										
35	12/31/2023	Winnipeg Jets										
36	01/02/2024	Calgary Flames										
37	01/04/2024	Tampa Bay Lightning										
38	01/06/2024	@ Columbus Blue Jackets										
39	01/08/2024	Dallas Stars										
40	01/10/2024	@ Dallas Stars										
41	01/12/2024	Philadelphia Flyers										
42	01/13/2024	Arizona Coyotes										
43	01/15/2024	New York Islanders										
44	01/18/2024	@ Tampa Bay Lightning										
45	01/19/2024	@ Florida Panthers										
46	01/21/2024	@ Carolina Hurricanes										
47	01/23/2024	Washington Capitals										
48	01/25/2024	Nashville Predators										
49	01/27/2024	Anaheim Ducks										
50	02/07/2024	@ Chicago Blackhawks										
51	02/09/2024	Pittsburgh Penguins										
52	02/12/2024	@ Vegas Golden Knights										
53	02/14/2024	@ Arizona Coyotes										
54	02/17/2024	Buffalo Sabres										
55	02/19/2024	Vancouver Canucks										
56	02/20/2024	@ Winnipeg Jets										
57	02/23/2024	@ Edmonton Oilers										
58	02/24/2024	@ Seattle Kraken										
59	02/27/2024	Carolina Hurricanes										
60	02/29/2024	@ Nashville Predators										
61	03/02/2024	@ St. Louis Blues										
62	03/03/2024	San Jose Sharks										
63	03/07/2024	@ Arizona Coyotes										
64	03/08/2024	@ Colorado Avalanche										
65	03/10/2024	Nashville Predators										
66	03/12/2024	Arizona Coyotes										
67	03/14/2024	Anaheim Ducks										
68	03/16/2024	@ St. Louis Blues										
69	03/19/2024	@ Anaheim Ducks										
70	03/20/2024	@ Los Angeles Kings										
71	03/23/2024	St. Louis Blues										
72	03/28/2024	San Jose Sharks										
73	03/30/2024	Vegas Golden Knights										
74	04/02/2024	Ottawa Senators										
75	04/04/2024	Colorado Avalanche										
76	04/06/2024	Winnipeg Jets										
77	04/07/2024	@ Chicago Blackhawks										
78	04/09/2024	@ Colorado Avalanche										
79	04/12/2024	@ Vegas Golden Knights										
80	04/13/2024	@ San Jose Sharks										
81	04/15/2024	@ Los Angeles Kings										
	04/18/2024	Seattle Kraken										



Nov 7

@ NYI

INJ

0-1,2/0 16:43

1-0(W),4/0 17:13

2/29 W 59:52

DND

Minnesota Wild: Player Game By Game Summary

Skaters	: Goals-As	sists (Game-Winn	iing), Shots / (+/-), T	IC		Goalies: Go	als Allowed/Shots, D	ecision, Minutes F
Date	Орр.	MERRILL #4	MIDDLETON # 5	MERMIS #6	FABER #7	LETTIERI # 10	BOLDY # 12	ERIKSSON EK # 14
Oct 12	Vs FLA	0-0,0/0 18:19	0-0,1/0 17:23	DNP	1-0(W),1/1 21:33	DNP	0-1,1/1 18:15	1-1,2/1 18:29
Oct 14	@ TOR	0-0,0/-1 17:12	0-1,2/-2 19:54	DNP	0-1,2/3 24:23	DNP	1-0,5/0 16:03	0-0,2/-1 16:41
Oct 17	@ MTL	0-0,0/0 14:26	0-1,0/-1 19:47	0-0,0/-1 10:27	0-0,0/0 23:22	DNP	INJ	2-0(W),4/1 18:04
Oct 19	Vs LAK	0-1,1/0 15:15	0-0,1/-3 18:27	0-1,2/-2 15:05	0-0,2/-1 20:06	DNP	INJ	1-0,4/-2 19:18
Oct 21	Vs CBJ	0-0,0/1 14:30	0-0,1/-1 22:39	1-1,1/2 13:11	0-0,1/-1 26:19	DNP	INJ	0-2,4/1 21:32
Oct 24	Vs EDM	0-0,2/0 16:11	0-3,2/3 18:23	0-0,0/0 14:51	0-0,0/2 25:01	0-0,1/0 08:48	INJ	1-1(W),3/1 21:43
Oct 26	@ PHI	0-1,1/0 17:25	0-0,1/0 16:45	1-0,1/1 17:05	0-0,4/-2 21:31	0-0,1/0 12:33	INJ	0-0,1/-1 17:30
Oct 27	@ WSH	0-0,0/1 10:46	0-0,0/0 17:01	0-0,0/0 18:40	0-0,2/1 26:38	0-0,2/0 11:38	INJ	0-0,4/0 22:34
Oct 29	@ NJD	0-0,3/-1 10:59	1-0,1/0 17:23	0-0,2/1 15:46	0-1,0/0 22:09	0-0,1/-1 08:39	INJ	0-1,3/2 23:43
lov 2	Vs NJD	0-0,0/0 15:34	1-0,2/-1 16:42	0-0,1/-1 15:08	0-0,2/1 25:08	0-0,0/0 05:44	0-2,1/1 21:29	0-0,3/-1 19:10
lov 4	Vs NYR	DNP	0-0,1/-1 20:34	0-1,1/0 20:18	0-1,0/1 24:19	0-0,1/-1 10:06	0-1,3/-1 21:09	1-0,7/0 20:21
lov 7	@ NYI	DNP	0-1,0/0 20:53	0-0,1/0 18:36	0-1,1/2 23:08	1-0,2/0 12:37	0-1,2/1 15:43	1-1,3/2 21:28
Date	Орр.	KHAIRA # 16	FOLIGNO # 17	WALKER # 18	PETAN # 19	MAROON # 20	DUHAIME # 21	ROSSI # 23
Oct 12	Vs FLA	DNP	0-0,0/0 14:31	DNP	DNP	0-0,0/0 10:40	0-0,1/0 07:59	0-0,2/0 13:03
Dct 12	@ TOR	DNP	0-1,1/1 10:47	DNP	DNP	0-0,0/0 11:40	1-0,2/1 12:34	1-0,5/-1 11:49
Oct 17	@ MTL	DNP	0-0,2/0 17:52	DNP	DNP	0-0,2/-1 12:04	1-0,5/1 11:00	0-0,2/0 13:56
Oct 19	Vs LAK	DNP	0-0,0/0 14:56	0-0,1/-1 12:44	DNP	0-1,3/-1 12:04	0-0,1/-1 10:45	0-0,1/0 15:35
Oct 21	VS CBJ	DNP	0-0,0/-1 14:40	0-0,0/-1 07:26	DNP	0-2,3/2 15:53	0-0,1/-1 09:26	0-0,3/-1 15:17
Oct 24	Vs EDM	DNP	1-0,1/0 12:52	DNP	DNP	0-1,1/2 15:11	0-0,1/0 09:09	1-0,2/0 13:03
Oct 26	@ PHI	0-0,1/0 08:05	1-0,2/1 15:16	DNP	DNP	0-1,2/-1 13:52	0-0,0/0 10:37	0-1,1/1 15:27
Oct 27	@ WSH	DNP	0-1,3/1 18:22	DNP	DNP	0-0,5/-1 17:58	0-0,0/0 09:54	1-0,4/1 18:46
Oct 29	@ NJD	DNP	0-1,0/0 15:47	DNP	DNP	1-1,1/1 14:22	0-0,0/1 09:03	0-0,1/0 16:39
Vov 2	Vs NJD	DNP	0-0,1/0 15:03	DNP	DNP	0-0.1/0 13:28	0-0,0/0 07:23	1-1,4/2 20:04
Nov 2	Vs NYR	DNP	0-1,2/0 15:24	DNP	DNP	0-0,1/0 17:38	0-0,0/-1 08:02	1-0,4/-1 22:44
Nov 7	@ NYI	DNP	0-0,1/2 13:32	DNP	DNP	1-1,1/2 12:30	0-0,3/-1 09:46	0-0,0/0 16:45
101 /	(Line)	DIVI	0-0, 1/2 13.32	DIVI	DN	1-1,1/2 12.00	0-0,3/-1 03.40	0-0,0/0 10.45
)ate	Opp.	BRODIN # 25	DEWAR #26	GOLIGOSKI # 33	ZUCCARELLO # 36	HARTMAN # 38	SPURGEON # 46	HUNT # 48
Oct 12	Vs FLA	0-0,2/1 20:58	0-0,1/0 10:52	0-0,1/0 18:11	0-1,1/0 19:16	0-0,1/0 17:56	INJ	DNP
Oct 14	@ TOR	0-1,1/2 25:16	0-1,0/1 13:38	0-0,0/-3 16:04	0-1,1/-1 17:27	1-0,4/-1 17:32	INJ	DNP
Oct 17	@ MTL	0-0,1/2 20:26	1-0,1/0 13:12	INJ	0-3,4/-1 19:00	0-0,4/-1 18:38	INJ	DNP
Oct 19	Vs LAK	0-1,4/0 21:55	1-0,1/-1 10:48	INJ	0-1,2/-3 20:20	0-0,0/-1 16:27	INJ	DNP
Oct 21	Vs CBJ	1-0,1/0 21:43	0-0,0/-1 09:46	INJ	1-0,2/0 18:27	0-1,1/2 16:23	INJ	DNP
Oct 24	Vs EDM	0-0,1/1 23:48	0-0,2/0 10:11	INJ	1-1,4/2 14:55	3-2,5/4 17:28	INJ	DNP
Oct 26	@ PHI	0-0,0/-2 23:00	0-0,0/0 10:39	INJ	0-0,4/-2 18:36	0-0,3/-2 17:28	INJ	DNP
Oct 27	@ WSH	0-0,2/1 25:32	0-0,1/0 12:06	INJ	0-0,3/0 19:35	1-0,4/1 17:40	INJ	0-0,0/0 04:12
Oct 29	@ NJD	0-1,1/1 23:49	0-0,2/-1 08:25	INJ	0-0,4/0 22:47	1-0,3/-1 21:38	INJ	0-0,1/0 05:33
lov 2	Vs NJD	0-1,0/1 27:13	0-0,2/0 07:56	INJ	0-1,1/-1 16:44	0-0,2/-1 16:05	INJ	DNP
lov 4	Vs NYR	0-1,4/1 25:54	0-0,0/-1 09:03	INJ	1-1,4/2 17:46	1-0,2/2 16:25	INJ	0-0,0/0 08:18
lov 7	@ NYI	0-0,5/2 24:30	0-0,1/-1 08:42	INJ	0-1,3/0 16:32	0-0,1/1 15:21	INJ	0-0,1/0 10:40
Date	Орр.	GAUDREAU # 89	JOHANSSON # 90	KAPRIZOV # 97	FLEURY #29	GUSTAVSSON # 32		
Oct 12	Vs FLA	0-0,2/0 15:36	0-0,0/1 12:03	0-1,4/0 19:28	DND	0/41 W 60:00		
Dct 12	@ TOR	0-0,3/1 09:51	0-0,1/-1 15:47	0-1,2/-2 22:04	DND	7/33 L 60:00		
Oct 14	@ MTL	0-0,0/0 18:02	0-0,1/0 18:31	1-2,6/-1 22:04	2/28 W 59:54	DND		
Oct 19	Vs LAK	0-0,0/-1 15:13	0-1,2/-2 19:20	1-0,4/-2 20:40	5/25 L 58:31	DND		
Oct 21	VS LAR Vs CBJ	0-0,4/-1 15:14	1-1,1/2 19:41	0-0,3/0 21:54	DND	5/54 O 63:02		
Det 24	Vs CBJ Vs EDM	0-0,0/-1 15:23	0-1,3/0 17:18	0-3,3/3 18:05	DND	4/28 W 60:00		
Dct 24	@ PHI	INJ	0-1,2/1 17:01	0-0,3/-3 22:48	DND	6/35 L 59:55		
Dct 26 Dct 27	@ PHI @ WSH	INJ	0-1,5/0 21:39	0-0,6/0 24:56	2/33 O 64:13	DND		
Dct 27	@ NJD	INJ	0-0,2/0 19:35	0-0,6/-1 27:30	4/30 L 57:18	DND		
lov 2	Us NJD	INJ	0-0,2/0 19:35	1-0,2/1 22:04	4/30 L 57:18 DND	5/38 L 58:31		
.UV Z		INJ	0-1,0/2 19:34	0-1,6/-1 24:11	1/14 W 57:19	3/4 06:53		
Nov 4	Vs NYR							

Minnesota Wild: Head Coach and Player Bios

Head Coach: Dean Evason

*147-72-25 (.654) as Wild Head Coach

*Named full-time head coach (7/13/20) after being named interim coach (2/14/20)

*T-4th most wins (123) in first 200 games as NHL coach with one franchise

*Reached 100 wins in 5th fewest games (159) in NHL history

*Finalist for 2021 Jack Adams Trophy...Finished 4th in 2022 voting

*Named Wild Assistant Coach (6/6/18)

*242-161-53 (.588) in six seasons (2012-18) as Milwaukee Admirals Head Coach

*7 seasons as Washington Capitals Assistant Coach (2005-12). Capitals claimed 4 straight division titles, advanced to playoffs 5 seasons (2008-12) and won 2010 Presidents Trophy

*Served as co-coach of Calgary (2004-05) and Head Coach of Vancouver (2002-04) and Kamloops (1999-02) in WHL

*372 pts (139-233=372) and 1,002 PIM in 803 career NHL games (13 seasons) as a center with Washington, Hartford, San Jose, Dallas and Calgary (1983-96)

#29: Marc-Andre Fleury (G)	6' 2",	185 II	bs. / N	lov 2	8, 198	4 (38 yea	ars and 34	5 days)
MAHRK-AWN-dray FLUH-ree Drafted: 2003 PIT, 1st round, 1st pick (1st overall) Acquired: from Chicago in exchange for a conditional 2022 first-	Regular Season Regular Season Career	GP 6 991	W 3 547	L 2 317	OT 1 90	GAA 2.69 2.58	SV% .899 .913	SO 0 73
round selection (3/21/22) Last Win: NOV 7, 2023 @ NY ISLANDERS Last SO: FEB 23, 2023 @ COLUMBUS (17) Career Shootouts: 257/353 (.728), 65-40	Regular Season Career vs. Opp		34	20	10	2.80	.907	4

2023-24 Highs:	Shots 33 Oct 27, 2023 @ WSH	Saves 31 Oct 27, 2023 @ WSH			
	Winning Streak 2 Games Nov 4-7, 2023	Point Streak 2 Games Nov 4-7, 2023 (2-0-0)	Losing Streak	Shutout Streak	Shutout Sequence 63:08 Oct 29 - Nov 4, 2023
Regular Season Career Highs:	Shots 51 Jan 28, 2006 @ NYR	Saves 47 Oct 11, 2008 vs NJD			
	Winning Streak 11 Games Nov 17 - Dec 11, 2010	Point Streak 14 Games 2 Times	Losing Streak 6 Games 2 Times	Shutout Streak 2 Games 4 Times	Shutout Sequence 200:41 Feb 26 - Mar 6, 2019

*2-1-1 with 2.26 GAA and .915 SV% in last 4 games

*9 games shy of 1,000

*5 wins shy of passing Patrick Roy (551) for 2nd most wins in NHL history (Martin Brodeur 1st - 691 wins)

*Ranks 3rd in NHL history in wins, 4th in GP, saves and minutes played, 12th in SO

*Stopped 13-of-14 shots faced and 2-of-3 SO attempts in relief vs. NYR (11/4) - 65th career SO win (1st in NHL)

*Passed Terry Sawchuk for 4th most minutes played in NHL history vs. LA (10/19)

*Signed through 2023-24, becomes UFA in 2024-25

2022-23

*Made 46 saves in 4-2 win at WPG (3/8) - T-2nd most saves and shots faced in career/15th time in career with 20 wins/T-3rd most in NHL history *Stopped all 30 shots faced in 2-0 win at CBJ (2/23) - 29th franchise he's shutout - most in NHL history

#32: Filip Gusta	ivsson (G)		6' 2	.", 184	l Ibs. /	/ Jun	7, 199	8 (25 yea	ars and 15	4 days
FIHL-ihp GUHS-tahf-suhn Drafted: 2016 PIT, 2nd round, 25th pick (55th overall)			Regular Season	GP 7	W 2	L 3	OT 1	GAA 4.89	SV% .871	SO 1
Last Win: OCT 24, 202 Last SO: OCT 12, 202	d: 2016 PIT, 2nd round, 25th pick (55th overall) ed: from Ottawa in exchange for Cam Talbot (7/12/22) in: OCT 24, 2023 vs EDMONTON (3) O: OCT 12, 2023 vs FLORIDA (6) * Shootouts: 28/41 (.683), 6-5 4 Highs: Shots Saves 0 ct 21, 2023 Oct 21, 2023 vs CBJ vs CBJ Winning Streak Point Streak 2 Games Oct 21-24, 2023 (1-0-1) r Season Highs: Shots Saves 9 Oct 21, 2023 Oct 21, 2023 vs CBJ vs CBJ Winning Streak Point Streak	,	Regular Season Career ar Season Career vs. Opp	73 2	34 0	25 1	11 0	2.72 4.58	.915 .865	4 0
2023-24 Highs:	54 Oct 21, 2023	49 Oct 21, 2023								
	Winning Streak	2 Games Oct 21-24, 2023	Losing Streak 2 Games Oct 26 - Nov 2, 2023		Shuto	ut Stre	ak		n utout Seque 70:54 Oct 12-14, 20	
Regular Season Career Highs:	54 Oct 21, 2023	49 Oct 21, 2023								
	Winning Streak 6 Games Nov 19 - Dec 18, 2022	Point Streak 10 Games Feb 11 - Mar 12, 2023 (6-0-4)	Losing Streak 8 Games Nov 22, 2021 - Mar 19, 2022			ut Stre ames -7, 202			177:13 28 - Mar 12,	

*Stopped all 41 shots faced in 2-0 win vs. FLA (10/12)...4th goalie in Wild history to record SO in season-opener...T-3rd most saves in a SO in franchise history

*Signed through 2025-26, becomes UFA in 2026-27

2022-23

*Made 51 saves in playoff debut in Game 1 at DAL (4/17) - 5th NHL goalie to record 51-plus saves in playoff debut (since 1955-56)

*Went 21-5-6 with 1.91 GAA, .936 SV% and 3 SO in final 33 games (32 starts) from 11/19/22

*Ranked 2nd in NHL in GAA and SV%

*Allowed 2 goals or less in 25 of 37 starts

*6-0-4 with 1.53 GAA, .946 SV% and 2 SO in career-best 10 game pt streak (2/11-3/12)

*Recorded career-best, 6-game win streak 1.48 GAA, .945 SV% (11/19-12/18)

#4: Jon Merrill (D))			6'	3", 20	4 lbs. / Feb 3	3, 1992	2 (31 years	and 27	8 days)
Acquired: signed as a fr Last Goal: JAN 10, 2023	3 @ ŇY RÀNGERS (47) 23 @ PHILADELPHIA (3)	all)	•	Regular Season ular Season Career son Career vs. Opp	GP 10 557 18	G 0 18 2	A 2 82 1	P 2 100 3	+/- 0 -5 -5	PIM 6 277 0
2023-24 Highs:	Goals - Goal Streak	Assists 1 2 Times Assist 5	Points 1 2 Times Streak	+/- +1 2 Times Point Streak		PIM 2 3 Times	0	Shots 3 ct 29, 2023 @ NJD	1 2023 Oct 1	
Regular Season Career Highs:	- Goals 1 18 Times	- Assists 2 4 Times	Points 2 7 Times	- +/- +4 4 Times		PIM Shots 17 5 Oct 28, 2018 Mar 6, 2018 vs OTT @ CBJ		5 ar 6, 2018	3 Dec	TOI 60:19 19, 2014 5 TBL
	Goal Streak	Assist : 2 Ga (3 Ass Nov 10-1	mes sists)	Point Streak 3 Games 2 Times						

*Ranks 5th on team in blocked shots (14)

*Tallied assist for 100th career NHL point at PHI (10/26)

*Signed through 2024-25, becomes UFA in 2025-26

2022-23

*Career high in GP

*Ranked 5th on team in blocked shots (107)

#5: Jake Middle	eton (D)			6'	' 3", 2 1	9 lbs. / Jan 2	2, 1996	6 (27 years	and 310) days)
Acquired: from San Jo fifth-round selection in Last Goal: NOV 2, 202	23 vs NEW JERSEY (2) 023 @ NY ISLANDERS			egular Season Season Career Career vs. Opp	GP 12 171 5	G 2 9 0	A 6 31 1	P 8 40 1	+/- -6 14 -2	PIM 10 177 6
2023-24 Highs:	Goals 1 2 Times	Assists 3 Oct 24, 2023 vs EDM	Points 3 Oct 24, 2023 vs EDM	+/- +3 Oct 24, 202 vs EDM	3	PIM 4 Oct 27, 2023 @ WSH	Shots 2 3 Times		TOI 22:39 Oct 21, 2023 vs CBJ	
	Goal Streak 2 Games (2 Goals) Oct 29 - Nov 2, 2023	Assist S 2 Gan (2 Assi Oct 14-17	nes 2 sts) (i nt Streak Games 2-0—2) - Nov 2, 2023						
Regular Season Career Highs:	Goals 1 9 Times	Assists 3 Oct 24, 2023 vs EDM	Points 3 Oct 24, 2023 vs EDM	+/- +4 Apr 29, 202 vs COL	2	PIM 14 Nov 9, 2022 @ ANA		Shots 5 vv 26, 2021 vs TOR	2 Mar	FOI 5:01 6, 2022 ANA
	Goal Streak 2 Games (2 Goals) Oct 29 - Nov 2, 2023	Assist S 2 Gan (3 Assi Dec 30, 202 202	nes 2 sts) (1 - Jan 2, Dec 30	i nt Streak Games 1-3—4) 2021 - Jan 2, 2022						

*Leads team defensemen in scoring...Ranks 2nd on team in blocked shots (23), T-5th in assists

*Notched a goal in consecutive games (10/29, 11/2) for first career goal streak

*Recorded career-best 3 assists/points vs. EDM (10/24)

*Tallied an assist in consecutive games (10/14, 10/17) - tied career best point streak (5x)

*Signed through 2024-25, becomes UFA in 2025-26

2022-23

*Ranked 2nd on team in blocked shots (155) and +/- rating (plus-15), 5th in PIM, 6th in hits (115)

*Career highs in GP, points, assists, shots, blocked shots, +/- and TOI/game

#6: Dakota Mern	nis (D)			6' (0", 19	95 lbs. / Jan 5	5, 1994	4 (29 years	s and 307	′ days)
Acquired: signed as free agent (10/9/20) Last Goal: OCT 26, 2023 @ PHILADELPHIA (5) Last Assist: NOV 4, 2023 vs NY RANGERS (1)				Regular Season	GP 10	G 2	A 3	P 5	+/- 0	PIM 21
Career Shootouts: 0/0 (-	r Season Career Career vs. Opp	37 2	3 0	6 3	9 3	7 3	25 0
2023-24 Highs:	Goals 1 2 Times	Assists 1 3 Times	Points 2 Oct 21, 2023 vs CBJ	+/- +2 Oct 21, 2023 vs CBJ	PIM 17 Oct 17, 2023 @ MTL		Shots 2 2 Times		TOI 20:18 Nov 4, 202 vs NYR	
	Goal Streak	Assist Str 2 Game (2 Assist Oct 19-21, 2	es (s)	Point Streak 2 Games (1-2—3) t 19-21, 2023						
Regular Season Career Highs:	Goals 1 3 Times	Assists 2 Mar 7, 2020 @ NYR	Points 2 2 Times	+/- +3 2 Times		PIM 17 Oct 17, 2023 @ MTL		Shots 3 3 Times	2 Mar	FOI 0:41 6, 2020 STL
	Goal Streak	Assist Str 2 Game (2 Assist Oct 19-21, 2	es (s)	Point Streak 2 Games 2 Times						

*Leads team in PIM, ranks 4th in blocked shots (15)

*Has set career highs in goals, points and PIM...GP total ties career best

*Tied career high with 5 blocked shots at NJ (10/29)

*Tied career best with 2-game point streak (1-2=3, 10/19, 10/21)

*Recorded 2 pts (1-1=2) vs. CBJ (10/21) - 2nd career 2 pt game (3/7/20)

*Tallied assist vs. LA (10/19) - 1st point with Wild

*Registered career high 17 PIM at MTL (10/17)

*Named Iowa Wild captain (10/12)

2022-23

*Registered 26 points (5-21=26), 73 PIM, a plus-9 rating and 129 shots in 63 contests with Iowa

#7: Brock Faber	r (D)			6'	1", 200) Ibs. / Aug	22, 200	2 (21 year	s and 78	3 days)
Acquired: from Los Ang	23 vs FLORIDA (11) 23 @ NY ISLANDERS	d pićk (Liam	•	Regular Season ular Season Career son Career vs. Opp	GP 12 14 1	G 1 1 0	A 4 1	P 5 5 1	+/- 7 9 1	PIM 4 0
2023-24 Highs:	Goals 1 Oct 12, 2023 vs FLA	Assists 1 4 Times	Points 1 5 Times	+/- +3 Oct 14, 2023 @ TOR	3	PIM 2 2 Times	Oc	Shots 4 tt 26, 2023 @ PHI	2 Oct 2	TOI 6:38 27, 2023 WSH
	Goal Streak -	Assist Streat 2 Games (2 Assists) Nov 4-7, 202	-	Point Streak 2 Games (0-2—2) Nov 4-7, 2023						
Regular Season Career Highs:	Goals 1 Oct 12, 2023 vs FLA	Assists 1 4 Times	Points 1 5 Times	+/- +3 Oct 14, 2023 @ TOR	3	PIM 2 2 Times	Oc	Shots 4 et 26, 2023 @ PHI	2 Oct 2	TOI 6:38 27, 2023 WSH
	Goal Streak	Assist Streat 2 Games (2 Assists) Nov 4-7, 202	-	Point Streak 2 Games 2 Times						

*Has tallied an assist in consecutive games

*Ranks 2nd on team in TOI/game and +/- rating, 3rd in blocked shots (22)

*Leads NHL rookies in TOI/game and blocked shots, ranks T-1st in +/- rating...Ranks 3rd among defensemen in scoring

*Skated career-high 26:19 vs. CBJ (10/21)

*Tallied first career NHL goal (GWG) and led team in TOI (21:33) vs. FLA (10/12)

*14th player in franchise history to record GWG on first NHL goal

*Signed through 2024-25, becomes RFA in 2025-26

2022-23

*Ranked T-2nd on team in +/- rating in playoffs

*Collected 27 pts (4-23=27), 12 PIM, a +29 rating and 54 blocked shots in 38 games with U. of Minnesota (team captain)

*Big Ten Defensive Player of the Year and First Team All-Big Ten selection

*Tallied 1 assist in 4 games for USA at 2022 Winter Olympics

*Captain of Team USA at 2022 IIHF World Junior Championship: 2 pts (1-1=2) in 5 games

#10: Vinni Lettie	əri (C)			5' 1	0", 18	84 lbs. / Feb (6, 1995	5 (28 years	s and 27	5 days)
Acquired: signed as a free agent (7/1/23) Last Goal: NOV 7, 2023 @ NY ISLANDERS				Regular Season	GP 7	G 1	A 0	P 1	+/- -2	PIM 2
Last Assist: APR 24, 2022 vs ST. LOUIS (10)		Regu	ar Season Career	90	8	11	19	-33	22	
Career Shootouts: 0/0	(0%), 0 GDG		Regular Seas	on Career vs. Opp	2	0	0	0		
2023-24 Highs:	Goals 1 Nov 7, 2023 @ NYI	Assists -	Points 1 Nov 7, 2023 @ NYI	+/- 0 5 Times		PIM 2 Oct 26, 2023 @ PHI	Shots 2 2 Times		TOI 12:37 Nov 7, 2023 @ NYI	
	Goal Streak	Assist S	Streak	Point Streak						
Regular Season Career Highs:	Goals 1 8 Times	Assists 1 11 Times	Points 2 Jan 21, 2022 vs TBL	+/- +2 Jan 26, 202 @ TOR	2	PIM 2 11 Times		Shots 5 2 Times	1 Mar 2	TOI 9:13 25, 2019 s PIT
	Goal Streak 2 Games (2 Goals) Jan 21-26, 2022	Assist S 2 Gar (2 Ass Apr 6-24	mes sists)	Point Streak 2 Games (2-1—3) an 21-26, 2022						

*Scored first goal of season at NYI (11/7) - 21st MN-native to score a goal with the Wild

*Won 4-of-5 faceoffs at PHI (10/26)

*Skated 8:48 in Wild debut vs. EDM (10/24)

*Tallied 3 pts (1-2=3) in 4 games with Iowa

*Signed through 2024-25, becomes UFA in 2025-26

2022-23

*Recorded 49 pts (23-26=49) in 48 games with Providence (AHL)

*Ranked T-1st on team in PPG (11) and GWG (5), 2nd in scoring, goals and shots (163) and T-4th with plus-9 rating

*Played in one game with Boston

#12: Matt Boldy	' (L)			6'	2", 20)1 lbs. / Apr {	5, 200 ⁻	1 (22 years	and 217	′ days)
Last Goal: OCT 14, 202	23 @ NY ISLANDÈŔS	rall)		egular Season Season Career Career vs. Opp	GP 5 133 5	G 1 47 2	A 5 61 3	P 6 108 5	+/- 2 20 1	PIM 6 55 2
2023-24 Highs:	Goals 1 Oct 14, 2023 @ TOR	Assists 2 Nov 2, 2023 vs NJD	Points 2 Nov 2, 2023 vs NJD	+/- +1 3 Times		PIM 2 3 Times	C	Shots 5 0ct 14, 2023 @ TOR	2 Nov	roi 1:29 2, 2023 NJD
	Goal Streak -	Assist S 3 Gan (4 Assi Nov 2-7,	nes 5 ists) (int Streak Games 1-5—6) - Nov 7, 2023						
Regular Season Career Highs:	Goals 3 3 Times	Assists 2 7 Times	Points 4 Feb 14, 2022 vs DET	+/- +3 Mar 27, 202 vs SEA	3	PIM 5 Feb 15, 2023 vs COL		Shots 8 2 Times	2 Feb 1	FOI 5:10 3, 2023 FLA
	Goal Streak 3 Games (6 Goals) Mar 19-23, 2023	Assist S 7 Gan (8 Assi Mar 29 - Apr	nes 12 ists) (3	int Streak 2 Games -12—15) - Apr 26, 2022						

*Has recorded a point in all 5 games he's played in this season

*Tallied 2 assists vs. NJ (11/2) after missing previous 7 games with lower-body injury

*Led team with 4 takeaways vs. FLA (10/12)

*Signed through 2029-30, becomes UFA in 2030-31

2022-23

*Career highs in pts, goals, assists, GP, PPG, PPA, GWG, shots, hits, blocked shots and TOI/game

*Ranked T-1st on team in multi-pt/goal games, 2nd in goals and shots, 3rd in scoring, GWG and PPP (26), 4th in assists and PPG

*Scored most goals by a player age 22 or younger in a season in team history

*Recorded natural hat trick vs. SEA (3/27) - T-2nd in team history w/3 career hat tricks

*Since 2000-01, only 5 NHL players posted more hat tricks before turning 22

*Notched 2nd career hat trick vs. WSH (3/19)

#14: Joel Erikss	son Ek (C)			6' :	3", 207	lbs. / Jan 2	9, 1997	' (26 years	and 28	3 days)
Last Goal: NOV 7, 202	round, 20th pick (20th ove 3 @ NY ISLANDERS 23 @ NY ISLANDERS	rall)	•	Regular Season ular Season Career son Career vs. Opp	GP 12 433 10	G 7 99 2	A 6 120 3	P 13 219 5	+/- 3 42 2	PIM 20 180 2
2023-24 Highs:	Goals 2 Oct 17, 2023 @ MTL	Assists 2 Oct 21, 2023 vs CBJ	Points 2 5 Times	+/- +2 2 Times		PIM 16 Oct 17, 2023 @ MTL		Shots 7 ov 4, 2023 vs NYR	2 Oct 2	TOI 23:43 29, 2023 NJD
	Goal Streak 2 Games (3 Goals) Oct 17-19, 2023	Assist Str 2 Game (3 Assisi Oct 21-24,	es ts)	Point Streak 4 Games (4-3—7) Oct 17-24, 2023						
Regular Season Career Highs:	Goals 3 Oct 19, 2021 vs WPG	Assists 3 Oct 25, 2016 @ BOS	Points 3 6 Times	+/- +3 5 Times		PIM 16 Oct 17, 2023 @ MTL		Shots 8 2 Times	2 Oct 2	TOI 3:43 29, 2023 9 NJD
	Goal Streak 3 Games (5 Goals) Apr 22-26, 2022	Assist Str 5 Game (7 Assis Nov 23 - Dec	es ts)	Point Streak 7 Games (4-3—7) Apr 17-29, 2021						

*1 goal shy of 100...will become 11th player in team history to reach 100 goals

*Owns 4 pts (2-2=4) in last 4 games

*Has tallied a goal in consecutive games

*Leads team in GWG (2), T-1st in scoring, goals and PPG (3), 2nd in shots and PIM, 3rd in hits (19)

*Notched 4-game point streak (4-3=7, 10/17-10/24)

*Recorded 2 PPG at MTL (10/17) - 2nd career 2 PPG game

*Tied career high with 7 hits at TOR (10/14)

*Signed through 2028-29, becomes UFA in 2029-30

2022-23

*2nd on team in PPG and assists, 3rd in scoring, goals and shots, T-3rd in SHG, 4th in PPP (23), 5th in hits (119)

*Led team forwards in blocked shots (55)

*Career highs in points, assists, shots, blocked shots, PIM and GP...PPG tied career best

*Recorded 2 assists at PHI (3/23) - 1st assist was 200th career NHL pt

*Tied team record (Staal) w/10-game road pt streak (5-8=13, 12/31-2/8)

#17: Marcus Foligno (L)	6'	3", 226	lbs. / Aug	10, 199 ⁻	1 (32 yea	rs and 90) days)
foh-LEE-noh		GP	G	Α	Р	+/-	PIM
Drafted: 2009 BUF, 4th round, 13th pick (104th overall)	Regular Season	12	2	4	6	4	11
Acquired: with Tyler Ennis and 3rd-round pick in 2018 NHL Draft from Buffalo in exchange for Jason Pominville, Marco Scandella and	Regular Season Career	755	118	160	278	34	760
4th-round pick in 2018 NHL Draft (6/30/17)	Regular Season Career vs. Opp	25	4	11	15	7	27

Last Goal: OCT 26, 2023 @ PHILADELPHIA (5) Last Assist: NOV 4, 2023 vs NY RANGERS (1) Career Shootouts: 0/4 (0%), 0 GDG

2023-24 Highs: Assists PIM TOI Points +/-Shots Goals 5 Oct 14, 2023 @ TOR +2 Nov 7, 2023 18:22 Oct 27, 2023 @ WSH 3 Oct 27, 2023 2 Times 4 Times 6 Times @ ŃYI @ WSH Assist Streak Goal Streak Point Streak 2 Games 2 Games 4 Games (2 Assists) Oct 27-29, 2023 (2 Goals) Oct 24-26, 2023 (2-2-4) Oct 24-29, 2023 **Regular Season** Goals Assists Points +/-PIM Shots TOI Career Highs: +3 19 Nov 27, 2022 6 Jan 13, 2018 22:13 Apr 12, 2014 12 Times 6 Times 11 Times 7 Times vs ARI vs WPG @ BOS Goal Streak Assist Streak **Point Streak** 3 Games 2 Times 3 Games 2 Times 5 Games (5-2-7) Mar 10-19, 2012

*Ranks 4th in NHL in hits (40)

*Ranks 3rd on team in +/- rating

*Notched 4-game point streak (2-2=4, 10/24-10/29) - 1 shy of tying career best

*Led team with 7 hits vs. FLA (10/12)...also recorded 7 hits at TOR (10/14)

*Signed 4-year extension (9/29), becomes UFA in 2028-29

2022-23

*Led team in hits (237, 14th in NHL) and PIM (13th in NHL) *Recorded season-best, 3-game point streak (1-2=3, 12/31-1/7)

*Registered 2,000th career NHL hit vs. TOR (11/25)

#19: Nic Petan (C)			5' 9	9", 175	lbs. / Mar 2	2, 1995	5 (28 years	and 23 ⁴	l days)
Drafted: 2013 WPG, 2nd	d round, 13th pick (43rd ov	verall)			GP	G	Α	Р	+/-	PIM
Acquired: signed as a fr	ee agent (7/13/22)			Regular Season	-	-	-	-	-	-
Last Goal: APR 13, 202 Last Assist: DEC 1, 202			Reg	ular Season Career	164	7	26	33	-24	44
Career Shootouts: 0/1 (R	egular Sea	son Career vs. Opp	3	0	0	0	-2	2
2023-24 Highs:	Goals	Assists	Points	+/-		PIM		Shots	•	ГОI -
	Goal Streak	Assist Streak		Point Streak						
Regular Season Career Highs:	Goals	Assists	Points	+/- +2				Shots 5		FOI 0:33
	7 Times	2 Times	2 Times	Feb 6, 201 vs ARI	8	2 Times	Ma	ar 22, 2016 vs VAN	Mar 2	2, 2016 VAN
	Goal Streak	Assist Streak 2 Games 2 Times		Point Streak 3 Games (1-2—3) Nov 13-17, 2016						

*Owns 12 pts (1-11=12) in 10 games with Iowa

*Led Iowa in scoring, assists and PPA (6) and ranked 3rd in shots on goal (24) at time of recall (11/6)

*Named Iowa alternate captain (10/12)

2022-23

*Recorded 62 points (23-39=62), a plus-20 rating, 8 GWG, 7 PPG and 50 PIM in 53 games with Iowa

*Ranked T-4th in AHL in GWG

*Led Iowa in points and plus/minus rating, ranked 2nd in assists, T-2nd in PPG, 3rd in goals and shots (154)

*Collected goal and skated season-high 14:44 at NSH (4/13) - 1st NHL goal since 3/2/19 vs. BUF

*Recorded assist vs. WPG (11/23) for first point with Wild

*Skated 14:02 in Wild debut vs. CAR (11/19)

#20: Pat Maroor	ו (L)			6' (3", 234	lbs. / Apr 2	3, 1988	8 (35 years	and 199	days)
Acquired: with Max Cail	3 @ NY ISLANDERS 23 @ NY ISLANDERS	xchange for a 7th		egular Season Season Career Career vs. Opp	GP 12 741 20	G 2 119 2	A 7 178 2	P 9 297 4	+/- 3 33 -5	PIM 11 941 47
2023-24 Highs:	Goals 1 2 Times	Assists 2 Oct 21, 2023 vs CBJ	Points 2 3 Times	+/- +2 3 Times		PIM 5 Oct 26, 2023 @ PHI		Shots 5 ct 27, 2023 @ WSH	1 Oct 2	TOI 7:58 27, 2023 WSH
	Goal Streak -	Assist Str 4 Game (5 Assis Oct 19-26,	es 4 ts)	bint Streak I Games (0-5—5) 19-26, 2023						
Regular Season Career Highs:	Goals 3 Jan 5, 2017 @ BOS	Assists 2 18 Times	Points 3 4 Times	+/- +3 5 Times		PIM 24 Oct 28, 2021 vs ARI		Shots 8 2 Times	2 Feb 2	TOI 1:26 21, 2017 TBL
	Goal Streak 4 Games (4 Goals) Mar 16-21, 2019	Assist St 5 Game (6 Assis Mar 23-31,	es 7 ts)	vint Streak 7 Games (4-3—7) - Nov 3, 2017						

*3 points shy of 300

*Owns 9 points (2-7=9) in last 9 games

*Ranks T-3rd on team in assists

*Recorded 4-game assist streak (0-5=5, 10/19-10/26)

*Tallied 2 assists in 3rd period vs. CBJ (10/21)

*Signed through 2023-24, becomes UFA in 2024-25

2022-23

*Led NHL with a career-high 150 PIM

*Ranked 3rd on team in hits (172). Hit total was second highest of career.

CAREER

*Won 3 consecutive Stanley Cups (2019, 2020 and 2021) and advanced to Stanley Cup Final 4 straight seasons (2019, 2020, 2021 and 2022) *Ranks T-1st among active NHL players in Stanley Cups (Sidney Crosby, Marc-Andre Fleury, Kris Letang, Evgeni Malkin, Alec Martinez and Jonathan Quick)

#21: Brandon D	uhaime (R)			6' 2	", 200	lbs. / May 22	2, 1997	' (26 years	and 170	days)
Last Goal: OCT 17, 202	022 @ MONTRÉAL (57)	rall)	•	Regular Season ar Season Career n Career vs. Opp	GP 12 143 5	G 2 17 0	A 0 12 0	P 2 29 0	+/- -1 3 -3	PIM 12 176 2
2023-24 Highs:	Goals 1 2 Times	Assists -	Points 1 2 Times	+/- +1 3 Times		PIM 7 Oct 17, 2023 @ MTL		Shots 5 ct 17, 2023 @ MTL	12 Oct 1	TOI 2:34 4, 2023 TOR
	Goal Streak 2 Games (2 Goals) Oct 14-17, 2023	Assist St -		Point Streak 2 Games (2-0—2) ct 14-17, 2023						
Regular Season Career Highs:	Goals 1 17 Times	Assists 1 12 Times	Points 2 2 Times	+/- +3 2 Times		PIM 17 2 Times		Shots 5 2 Times	10 Apr 1	OI 5:52 3, 2023 NSH
	Goal Streak 2 Games (2 Goals) Oct 22-25, 2022	Assist St 2 Gam (2 Assis Oct 24-26,	es sts)	Point Streak 3 Games (1-2—3) ct 23-26, 2021						

*2nd on team in hits (28)

*Registered season-high 5 hits vs. NJ (11/2)

*Recorded a goal in consecutive games (10/14, 10/17) - tied career best (3x)

*Tallied SHG and 5 shots at MTL (10/17)

*Signed through 2023-24, becomes UFA in 2024-25

2022-23

*Career high in goals and TOI/game

*Ranked 3rd on team in hits (146)

*Scored 9 seconds into 2nd period vs. NSH (2/19) - tied franchise record for fastest goal from start of 2nd period

#23: Marco Ros	si (C)			5' 9	9", 18	2 lbs. / Sep 2	23, 200)1 (22 year	s and 40	6 days)
	round, 9th pick (9th overall)		R	egular Season	GP 12	G 5	A 2	P 7	+/- 1	PIM 2
Last Goal: NOV 4, 2023 Last Assist: NOV 2, 202 Career Shootouts: 0/1 (23 vs NEW JERSEY (2)		Regular S Regular Season C	Season Career Career vs. Opp	33 2	5 1	3 0	8 1	-7 -2	14 0
2023-24 Highs:	Goals 1 5 Times	Assists 1 2 Times	Points 2 Nov 2, 2023 vs NJD	+/- +2 Nov 2, 2023 vs NJD		PIM 2 Nov 2, 2023 vs NJD		Shots 5 ct 14, 2023 @ TOR	2 Nov	TOI 2:44 4, 2023 NYR
	Goal Streak 2 Games (2 Goals) Nov 2-4, 2023	Assist S -	3	int Streak Games 2-1—3) 24-27, 2023						
Regular Season Career Highs:	Goals 1 5 Times	Assists 1 3 Times	Points 2 Nov 2, 2023 vs NJD	+/- +2 Nov 2, 2023 vs NJD		PIM 4 Nov 15, 2022 @ NSH		Shots 5 ct 14, 2023 @ TOR	2 Nov	TOI 2:44 4, 2023 NYR
	Goal Streak 2 Games (2 Goals) Nov 2-4, 2023	Assist S	3	int Streak Games 2-1—3) 24-27, 2023						

*Owns 6 points (4-2=6) in last 7 games

*Ranks T-1st in goals, T-3rd in shots and T-5th in scoring among NHL rookies

*Ranks 3rd on team in goals, 5th in shots

*Recorded a goal in consecutive games for first career goal streak (2-1=3, 11/2, 11/14)

*Notched goal and skated career-high 22:44 vs. NYR (11/4)

*Tallied 2 points (1-1=2) for first career multi-point game vs. NJ (11/2)

*Collected career best 3-game point streak (2-1=3, 10/24-10/27)

*Tallied first career NHL goal at TOR (10/14, Samsonov)

*Signed through 2024-25, becomes RFA in 2025-26

2022-23

*Collected 6 pts (1-5=6) in 7 GP for Austria at 2023 IIHF World Championship. Led team in scoring, assists and shots (20)

*Recorded 51 points (16-35=51) and 46 PIM in 53 games with Iowa

*Ranked 2nd on team in points, 3rd in assists, 4th in PPG (6) and T-5th in shots (133)

*Tallied assist for first career NHL point vs. MTL (11/1)

#24: Zach Bogos	sian (D)			6'	3", 23 ⁻	1 lbs. / Jul 1	15, 1990	(33 years	and 116	6 days)
	ound, 3rd pick (3rd overal				GP	G	Α	Р	+/-	PIM
	Bay in exchange for a 2028	5 seventh-round		Regular Season	4	0	0	0	0	0
selection (11/8/23) Last Goal: FEB 21, 2023	AVE ANAHEIM (18)		Regu	ular Season Career	787	57	156	213	-82	715
Last Assist: MAR 18, 20 Career Shootouts: 1/1 (7	23 vs MONTRÉAL (9)		Regular Seas	son Career vs. Opp	28	1	3	4	-8	31
023-24 Highs:	Goals	Assists	Points	+/-		PIM		Shots		TOI
	-	-	-	4 Times		-		3 ov 7, 2023 @ MTL	Oct 2	3:10 21, 2023 TOR
	Goal Streak	Assist Stre	ak	Point Streak						
Regular Season Career Highs:	Goals	Assists	Points	+/- +5		PIM 17		Shots		TOI 3:29
	3 Times	2 Times	4 Times	Jan 13, 201 vs FLA	5	4 Times		ar 26, 2012 vs OTT	Mar 2	21, 2017 S PIT
	Goal Streak 2 Games	Assist Stre 3 Games		Point Streak 4 Games						
	4 Times	2 Times		2 Times						

2023-24

*13 games shy of 800

*Skated in 4 games with Tampa Bay

2022-23

*Tallied one assist in 5 playoff games with the Lightning *Recorded 5 pts (1-4=5), 114 hits and 50 blocked shots in 46 regular season games

CAREER

*Won Stanley Cup with Lightning in 2020

#25: Jonas Broo	din (D)			6'	2", 19	6 lbs. / Jul 12	2, 1993	(30 years	and 119	days)
Last Goal: OCT 21, 202	23 vs NY RANGERS (1)	all)	•	Regular Season ular Season Career son Career vs. Opp	GP 12 753 17	G 1 48 1	A 5 171 4	P 6 219 5	+/- 10 81 2	PIM 2 232 2
2023-24 Highs:	Goals 1 Oct 21, 2023 vs CBJ	Assists 1 5 Times	Points 1 6 Times	+/- +2 3 Times		PIM 2 Oct 24, 2023 vs EDM	N	Shots 5 ov 7, 2023 @ NYI	2 Nov	TOI 7:13 2, 2023 NJD
	Goal Streak -	Assist S 3 Gan (3 Ass Oct 29 - No	nes ists)	Point Streak 3 Games (0-3—3) ct 29 - Nov 4, 2023						
Regular Season Career Highs:	Goals 1 48 Times	Assists 3 2 Times	Points 3 2 Times	+/- +4 2 Times		PIM 6 Oct 15, 2015 @ ARI		Shots 7 ov 19, 2016 vs COL	3 Dec 1	TOI 1:54 13, 2014 9 ARI
	Goal Streak 2 Games (2 Goals) May 1-3, 2021	Assist S 4 Gan (4 Ass Feb 16-22	nes ists)	Point Streak 4 Games (0-4—4) Feb 16-22, 2015						

*Leads team in +/- rating (T-5th in NHL), blocked shots (29) and TOI/game

*On a 3-game assist streak (0-3=3) - 1 shy of tying career best

*Played in 744th NHL game at MTL (10/17) to move past Nick Schultz into 3rd place in GP in team history

*Signed through 2027-28, becomes UFA in 2028-29

2022-23

*Led team in TOI/game (22:52), 3rd in +/- (plus-13) and blocked shots (130)

*Tallied 200th career NHL point with an assist vs. LA (10/15) - 4th dman/16th player in Wild history to reach milestone

#26: Connor De	war (C)			5' 10	", 183	3 lbs. / Jun 20	6, 1 <mark>999</mark>	(24 years	s and 13	ō days)
Last Goal: OCT 19, 202	round, 30th pick (92nd ove 23 vs LOS ANGELES (8) 023 @ TORONTO (10) (0%), 0 GDG	erall)	•	Regular Season ar Season Career on Career vs. Opp	GP 12 128 4	G 2 10 0	A 1 17 0	P 3 27 0	+/- -4 -13 -2	PIM 6 81 0
2023-24 Highs:	Goals 1 2 Times	Assists 1 Oct 14, 2023 @ TOR	Points 1 3 Times	+/- +1 Oct 14, 2023 @ TOR		PIM 4 Nov 7, 2023 @ NYI		Shots 2 3 Times	1 Oct 1	TOI 3:38 4, 2023 TOR
	Goal Streak 2 Games (2 Goals) Oct 17-19, 2023	Assist St		Point Streak 3 Games (2-1—3) Det 14-19, 2023						
Regular Season Career Highs:	Goals 1 10 Times	Assists 2 2 Times	Points 2 4 Times	+/- +3 Feb 20, 2022 @ EDM	2	PIM 17 Nov 9, 2022 @ ANA		Shots 4 3 Times	2 Apr 1	TOI 0:32 3, 2023 NSH
	Goal Streak 2 Games 2 Times	Assist St 2 Gam (2 Assis Mar 12-15	ies sts)	Point Streak 3 Games (2-2—4) Dec 3-7, 2022						

*Ranks 4th on team in hits (15)

*Tallied 3-game pt streak (2-1=3, 10/14-10/19) and 2-game goal streak (10/17, 10/19) - both tied career highs

*Notched SHG at MTL (10/17)

*Signed through 2023-24, becomes RFA in 2024-25

2022-23

*Ranked T-10th in NHL in SHG (3)...T-13th in SHP (4)

*Ranked 2nd on team in SHG and 4th in hits (124)

*Career highs GP, goals, assists, points, PIM, shots, hits, blocked shots, TOI/game

#33: Alex Goligo:	ski (D) (*Injured)			5' 1	1", 17	3 lbs. / Jul 3	0, 1985	i (38 years	and 10 ⁴	l days)
goh-lih-GAW-skee Drafted: 2004 PIT, 2nd r Acquired: signed as a fre Last Goal: MAR 15, 202 Last Assist: MAR 15, 20 Career Shootouts: 2/5 (4	ee agent (7/28/21) 3 @ ST. LOUIS (12) 23 @ ST. LOUIS (12)	erall)	•	Regular Season ar Season Career on Career vs. Opp	GP 2 1044 28	G 0 87 2	A 0 378 13	P 0 465 15	+/- -3 60 4	PIM 4 362 10
2023-24 Highs:	Goals -	Assists -	Points -	+/- 0 Oct 12, 202 vs FLA	3	PIM 4 Oct 14, 2023 @ TOR	Oc	Shots 1 ct 12, 2023 vs FLA	1 Oct 1	TOI 8:11 2, 2023 FLA
	Goal Streak	Assist Str	eak	Point Streak						
Regular Season Career Highs:	Goals 2 3 Times	Assists 4 Mar 28, 2014 vs NSH	Points 4 2 Times	+/- +5 2 Times		PIM 4 14 Times		Shots 9 ar 29, 2011 @ PHX	3 Mar 1	TOI 2:07 19, 2011 5 PHI
	Goal Streak 3 Games 3 Times	Assist Str 5 Game (6 Assis Mar 27 - Apr	es ts)	Point Streak 7 Games (4-4—8) Oct 14-30, 2009						

*Placed on LTIR with lower-body injury (10/18)

*Signed through 2023-24, becomes UFA in 2024-25

2022-23

*Recorded 8 blocked shots at DAL (12/4) - T-2nd most in career and in team history

*Tallied GWG and plus-2 rating in 2-1 OT win vs. CAR (11/19) - 3rd career OT goal

*Played in 1,000th NHL game vs. VAN (10/20) - 371st player/123rd defenseman to reach milestone

#36: Mats Zucca	arello (R)			ę	5' 8", 18	31 lbs. / Sep	0 1, 198	37 (36 year	s and 6	8 days)
MATS zoo-ka-REHL-or	1				GP	G	Α	Р	+/-	PIM
Acquired: signed as a f			Re	gular Season	12	3	10	13	-4	4
Last Goal: NOV 4, 2023			Regular S	eason Career	778	189	397	586	54	295
Last Assist: NOV 7, 202 Career Shootouts: 35/7			Regular Season C	areer vs. Opp	7	4	3	7	-3	4
2023-24 Highs:	Goals	Assists 3	Points	+/- +2		PIM 2		Shots		TOI 2:47
	3 Times	Oct 17, 2023 @ MTL	Oct 17, 2023 @ MTL	2 Times		2 Times		5 Times	Oct 2	29, 2023) NJD
	Goal Streak 2 Games (2 Goals) Oct 21-24, 2023	Assist Str 4 Game (6 Assis Oct 12-19,	es 6 ts) (2	nt Streak Games 2-7—9) 2-24, 2023						
Regular Season Career Highs:	Goals	Assists	Points	+/- +4		PIM 10		Shots		TOI 5:58
	2 Times	13 Times	4 Times	4 Times		Jan 4, 2019 @ COL		n 13, 2017 vs TOR	Feb	2, 2019 5 TBL
	Goal Streak 3 Games (5 Goals) Dec 14-18, 2022	Assist Str 6 Game (9 Assis Jan 14-28,	es 10 ts) (5- 2022 Dec 20, 2	nt Streak Games 13—18) 2021 - Jan 28, 2022						

*On 3-game point/assist streak (1-3=4)

*3 assists shy of 400

*Leads team in assists, T-1st in scoring, 3rd in shots

*On season-opening, six-game home point streak (2-5=7) - new franchise record for longest home point streak to start season

*Recorded season-opening 6-game point streak (2-7=9, 10/12-10/24) - T-2nd longest in team history

*Tallied 3 assists at MTL (10/17) - 13th career 3-assist game

*Led team with 4 blocked shots vs. FLA (10/12)

*Signed 2-year extension (9/29), becomes UFA in 2026-27

2022-23

*Set career highs in PPG (9), PPP (29), shots and TOI/game...Point total 2nd highest of career

*Led team in assists, ranked 2nd in scoring and PPP, 3rd in PPG, 4th in goals and shots

*Tied career best with 10-game point streak (7-9=16, 12/1-12/18)

#38: Ryan Hart	man (R)			6'	0", 197	lbs. / Sep	20, 199	4 (29 year	s and 4	days)
Acquired: signed as a Last Goal: NOV 4, 202	23 vs ŇY RÀNGEŔS (1) 2023 vs EDMONTON (6)	rall)		egular Season Season Career Career vs. Opp	GP 12 518 14	G 7 114 2	A 3 129 4	P 10 243 6	+/- 3 58 -5	PIM 10 515 10
2023-24 Highs:	Goals 3 Oct 24, 2023 vs EDM	Assists 2 Oct 24, 2023 vs EDM	Points 5 Oct 24, 2023 vs EDM	+/- +4 Oct 24, 2023 vs EDM	3	PIM 2 5 Times		Shots 5 ct 24, 2023 vs EDM	2 Oct 2	TOI 1:38 29, 2023 NJD
	Goal Streak 2 Games (2 Goals) Oct 27-29, 2023	Assist S 2 Gam (3 Assi Oct 21-24	nes 2 sts) (int Streak Games 3-3—6) 21-24, 2023						
Regular Season Career Highs:	Goals 3 2 Times	Assists 4 Oct 5, 2017 vs PIT	Points 5 2 Times	+/- +5 Oct 5, 2017 vs PIT		PIM 17 3 Times		Shots 10 ec 2, 2021 vs NJD	2 Jan	TOI 7:22 8, 2022 WSH
	Goal Streak 3 Games (3 Goals) Mar 16-21, 2022	Assist S 4 Gam (4 Assi Dec 12, 202 2022	nes 5 sts) (1 - Jan 1, Nov 24	int Streak Games 4-4—8) - Dec 2, 2021						

*Owns 9 points (6-3=9) in last 8 games

*Ranks T-1st on team in goals, 4th in scoring and shots

*Named NHL Third Star of Week (10/30)

*Tied career-high with 5 pts (3-2=5) vs. EDM (10/24) - 2nd career hat trick

*Signed 3-year extension (10/7), becomes UFA in 2027-28

2022-23

*Ranked T-1st on team in GWG, 2nd in PIM, T-5th in shots, 6th in scoring and +/- rating *Tallied 2 SHP (1-1=2) in 2nd period vs. STL (4/8) - 13th player since 1933-34 to record 2 SHP in 20 seconds or less

#46: Jared Spu	rgeon (D) (*Injured)		5' 9", 166 lbs. / Nov 29, 1989 (33 years and 344 days							
SPUHR-juhn Drafted: 2008 NYI, 6th round, 5th pick (156th overall) Acquired: signed as a free agent (9/22/10)				Degular Casaar	GP	G	Α	Р	+/-	PIM
			Regular Season Regular Season Career الم		- 851	- 110	- 260	- 370	- 112	- 144
Last Goal: AUG 2, 2020 @ VANCOUVER (22) Last Assist: APR 21, 2023 vs DALLAS (3) Career Shootouts: 0/2 (0%), 0 GDG		•	Career vs. Opp	19	110 269 379 2 2 4			-2 2		
2023-24 Highs:	Goals	Assists	Points	+/- -		PIM		Shots	•	
	Goal Streak	Assist S	treak F	Point Streak						
Regular Season Career Highs:	Goals 3 Feb 21, 2020 @ EDM	Assists 3 3 Times	Points 3 10 Times	+/- +5 3 Times		PIM 4 3 Times		Shots 8 v 13, 2014 vs BUF	3 Nov 2	TOI 1:06 24, 2017 COL
	Goal Streak 2 Games (3 Goals) Jan 3-5, 2019	Assist S 7 Gan (7 Assi Mar 29 - Apr	nes ists)	Point Streak 7 Games (1-7—8) 9 - Apr 10, 2022						

*Week-to-week due to upper body injury suffered at CHI (10/5)

*Signed through 2026-27, becomes UFA in 2027-28

2022-23

*Ranked 6th in NHL in blocked shots (179), 12th in +/-rating (6th among dmen)

*Tallied assist on GWG vs. NSH (2/19) to become all-time leading scorer among dmen in team history

*Ranked 5th in NHL with +43 rating in 2022

#48: Daemon Hunt	t (D)			6' 1	", 201 I	bs. / May	15, 2002	(21 years	s and 177	7 days)
Drafted: 2020 MIN, 3rd rou	ind, 3rd pick (65th overa	all)			GP	G	Α	Р	+/-	PIM
Last Goal: -		,		Regular Season	4	0	0	0	0	0
Last Assist: - Career Shootouts: 0/0 (0%), 0 GDG		Reg	ular Season Career	4	0	0	0	0	0	
		Regular Sea	son Career vs. Opp	PIM	0	0 0	0	0		
2023-24 Highs:	Goals	Assists	Points	+/-		PIM		Shots		TOI
	-	-	-	0		-		1		0:40
				4 Times				2 Times		7, 2023) NYI
	Goal Streak	Assist St	reak	Point Streak						
Regular Season Career Highs:	Goals -	Assists	Points -	+/- 0 4 Times		PIM -		Shots 1 2 Times	1 Nov	TOI 0:40 7, 2023) NYI
	Goal Streak	Assist St	reak	Point Streak						

*Blocked 3 shots at NYI (11/7)

*Made NHL debut at WSH (10/27)

*Recorded 4 shots and 7 PIM in 4 games with Iowa

2022-23

*Tallied 11 points (2-9=11), a +2 rating, 14 PIM and 64 shots in 59 games in rookie AHL season *Ranked T-1st among AHL rookie defensemen in GWG (2)

#89: Frederick G	Baudreau (C)			6'	0", 184	4 lbs. / May	1, 1993	3 (30 years	and 19	1 days
goo-DROH	a agant on 7/20/21			D 1 0	GP	G	A	P	+/-	PIM
Acquired: signed as free Last Goal: APR 13, 202	23 @ NASHVILLE (6)		Deer	Regular Season	6	0 38	0	0 100	-2	0 24
Last Assist: MAR 23, 2023 @ PHILADELPHIA (16) Career Shootouts: 9/15 (60%), 2 GDG		Re	•	ular Season Career son Career vs. Opp	267 8		62 0		32 24 2 2	
2023-24 Highs:	Goals	Assists	Points	+/- +1		PIM		Shots		TOI 8:02
	-	-	_	Oct 14, 202 @ TOR	3	-	0	ct 21, 2023 vs CBJ	Oct 1	0.02 17, 2023) MTL
	Goal Streak	Assist Streak		Point Streak						
Regular Season Career Highs:	Goals	Assists	Points	+/- +4		PIM 2		Shots	2	TOI 21:01
	3 Times	2 Times	3 Times	May 6, 202 vs BUF	1	12 Times	0	ct 27, 2022 @ OTT		6, 2021 Ø PIT
	Goal Streak 3 Games (3 Goals) Apr 12-16, 2022	Assist Streak 3 Games (5 Assists) May 4-8, 2021		Point Streak 4 Games (3-5—8) Apr 12-17, 2022						

*Missed game at PHI (10/26) with upper body injury to end consecutive GP streak at 143 (since 12/12/21) *Signed through 2027-28, becomes UFA in 2028-29

2022-23

*Led NHL in SO goals (8), ranked T-3rd in SHG (4) and T-6th in SHP (5) *Set career high in goals, SHG, PPG, GP, PIM, blocked shots, shots, FOW and FO

*Tallied 2 SHG including GWG at COL (3/29) to set franchise record for SHG in game

#90: Marcus Joł	hansson (C)				6' 1", 2	03 lbs. / O	ct 6, 199	0 (33 year	s and 33	days)
	23 @ NY ISLANDERS			egular Season Season Career Sareer vs. Opp	GP 12 845 36	G 1 164 9	A 7 297 13	P 8 461 22	+/- 2 -48 -6	PIM 0 120 2
2023-24 Highs:	Goals 1 Oct 21, 2023 vs CBJ	Assists 1 7 Times	Points 2 Oct 21, 2023 vs CBJ	+/- +2 2 Times		PIM -		Shots 5 ct 27, 2023 @ WSH	2 Oct 2	FOI 1:39 7, 2023 WSH
	Goal Streak -	Assist S 5 Gan (5 Assi Oct 19-27	nes 5 sts) (i nt Streak Games 1-5—6) 9-27, 2023						
Regular Season Career Highs:	Goals 2 13 Times	Assists 4 Mar 28, 2017 @ MIN	Points 4 Mar 28, 2017 @ MIN	+/- +3 12 Times	3	PIM 4 3 Times		Shots 8 2 Times	24 Feb	FOI 4:32 7, 2019 NYI
	Goal Streak 4 Games (4 Goals) Feb 5-11, 2017	Assist S 5 Gan (9 Assi Mar 23-31	nes 5 sts) (1	i nt Streak Games -9—10) 23-31, 2017						

*3 assists shy of 300

*Ranks T-3rd on team in assists

*Tallied 5-game point/assist streak (1-5=6, 10/19-10/27) - tied career best

*Signed through 2024-25, becomes UFA in 2025-26

2022-23

*Recorded 18 pts (6-12=18), +6 and 2 GWG in 18 games w/Wild

#97: Kirill Kapri	zov (L)			5' 10'	", 202	2 lbs. / Apr 2	6, 1997	(26 years	s and 196	6 days)
Last Goal: NOV 7, 202	h round, 14th pick (135th ove 23 @ NY ISLANDERS 023 vs NY RANGERS (1)	rall)		Regular Season Season Career Career vs. Opp	GP 12 215 5	G 4 118 1	A 8 128 4	P 12 246 5	+/- -6 35 -5	PIM 2 97 2
2023-24 Highs:	Goals 1 4 Times	Assists 3 Oct 24, 2023 vs EDM	Points 3 2 Times	+/- +3 Oct 24, 2023 vs EDM		PIM 2 Nov 2, 2023 vs NJD		Shots 6 4 Times	2 Oct 2	TOI 7:30 29, 2023 NJD
	Goal Streak 2 Games (2 Goals) Oct 17-19, 2023	Assist St 3 Gam (4 Assist Oct 12-17	es sts)	oint Streak 4 Games (2-4—6) 12-19, 2023						
Regular Season Career Highs:	Goals 3 2 Times	Assists 3 6 Times	Points 4 3 Times	+/- +4 4 Times		PIM 15 Nov 8, 2022 @ LAK		Shots 9 3 Times	2 Oct 2	TOI 7:30 29, 2023 NJD
	Goal Streak 7 Games (7 Goals) Nov 23 - Dec 7, 2022	Assist St 9 Gam (11 Assi Nov 11 - Dec	es fists) (oint Streak 14 Games 9-12—21) 9 - Dec 9, 2022						

*On 3-game pt streak (2-1=3)

*Needs 1 goal to tie Andrew Brunette for 5th-most in franchise history

*Leads team in shots (T-9th in NHL), T-1st in PPG (3), 2nd in assists, 3rd in scoring

*Ranks 6th in PPG, T-6th in goals and 11th in pts since entering NHL in 2020-21

*Skated career-high 27:30 at NJ (10/29)

*Opened season with 4 game pt streak (2-4=6, 10/12-10/19)

*Tallied 3 PPP (1-2=3) at MTL (10/17) - PPG was 40th of career - 5th most in team history

*Named alternate captain (10/10)

*Signed through 2025-26, becomes UFA in 2026-27

2022-23

*Led team in scoring, goals, shots and PPG, T-1st in GWG

*2nd among active NHL players in goals (113), 5th in scoring (232 pts) in first 200 GP

*Set franchise records in PPG (17), point streak (14), assist streak (9) and goal streak (7)

*Tallied 100th career goal at CAR (1/19) - 3rd fastest active player to reach 100 goals (180 GP)

*Scored 3 pts (1-2=3) including 200th point (assist) vs. OTT (12/18) - 4th fastest active player to 200 pts (167 GP)

NEW YORK RANGERS GAME NOTES

LAST GAME

New York Rangers 5, Detroit Red Wings 3 - November 7 - Madison Square Garden NYR Goals: V. Trocheck (2, 3), C. Kreider (9), A. Panarin (7), W. Cuylle (3) DET Goals: M. Rasmussen (2), K. Kostin (1), A. Copp (5) NYR Goalie: J. Quick (W - 25/28) DET Goalie: V. Husso (L - 27/32) NYR Shots: 32 DET Shots: 28 NYR PP: 2/3 NYR PK: 6/6

Game Summary | Event Summary

RECAP/NOTES: New York returned home to begin a three-game homestand and defeated the Red Wings 5-3. New York tied its season high in goals with five (Oct. 12 at BUF) and established a season high in single-period goals with four in the second. Jonathan Quick made his first start with the Rangers at Madison Square Garden, improving to 3-0-1 on the season.



RANGERS RUNDOWN

- The New York Rangers continue a three-game homestand with the second meeting in the past week with the Minnesota Wild, at Madison Square Garden (7:00 PM ET - TV: MSG Network - Radio: ESPN 98.7 FM). The Wild are the first team the Rangers will complete a season-series against.

- Tonight is Military Appreciation Night, presented by Northwell, at MSG.

- The Rangers have points in eight-straight games (7-0-1) and are 3-1-0 at home. In the NHL, New York has the third most wins (9) and points (19).

- It is the fifth time in team history the Blueshirts have won at least nine of their first 12 games of a season (2023-24, 2016-17, 2008-09, 1990-91, 1983-84).

- The Rangers have the NHL's second best power play percentage (34.2) and have scored power play goals in 10 of their first 12 games. The Rangers' 14 power play goals are tied for the fourth most in the league. On the flip side, the Blueshirts' 86.1 penalty kill percentage is ninth in the league.

- The Rangers have the second best (tied) faceoff percentage in the NHL with a 54.9 percent mark. New York has been over 50 percent in the faceoff circle in 10 of 12 games.

- With 219 blocked shots, the Blueshirts rank fourth in the NHL.

- The Blueshirts have the fourth fewest GA/GP (2.17) in the NHL and fourth fewest shots allowed per game in the NHL (27.5).

- The Rangers' defensemen have recorded 35 points, the sixth most in the NHL, and nine goals are tied for the second

most. 32.4 percent of all points recorded this season have come from defensemen, the highest mark in the NHL.

- New York is 7-1-1 when scoring first, tied for the most such wins in the NHL.

UPCOMING GAMES	UPCOMING GAMES (ALL TIMES ET)							
DATE/TIME	OPPONENT/LOCATION	TV	RADIO					
Sun. Nov. 12/7:00 PM	Columbus/Madison Square Garden	MSG Network	ESPN 1050 AM					
Sat. Nov. 18/7:00 PM	New Jersey/Prudential Center	MSG 2	ESPN 1050 AM					
Mon. Nov. 20/8:00 PM	Dallas/American Airlines Center	MSGSN	ESPN 1050 AM					
Wed. Nov. 22/7:00 PM	Pittsburgh/PPG Paints Arena	MSG Network	ESPN 98.7 FM					
Fri. Nov. 24/1:00 PM	Philadelphia/Wells Fargo Center	MSG Network/NHL Net	ESPN 1050 AM					

LAST FIVE GAMES

DATE	OPPONENT	RESULT
Tue, Nov. 7	Detroit	W, 5-3
Sat, Nov. 4	at Minnesota	SOL, 5-4
Thu, Nov. 2	Carolina	W, 2-1
Mon. Oct. 30	at Winnipeg	OTW, 3-2
Sat. Oct. 28	at Vancouver	OTW, 4-3

MAN GAMES LOST - 7

PLAYER	INJURY/REASON	DATES MISSED	CONS. GAMES MISSED
Adam Fox	Lower Body	Nov. 4-7	2
Filip Chytil	Upper Body	Nov. 4-7	2
Igor Shesterkin	Undisclosed	Nov. 4-7	2

RECENT TRANSACTIONS

Nov. 8 - Connor Mackey, Louis Domingue, Dylan Garand recalled from Hartford

- Nov. 7 Jonny Brodzinski, Connor Mackey and Louis Domingue re-assigned to Hartford
- Nov. 5 Jonny Brodzinski, Connor Mackey and Louis Domingue recalled from Hartford
- Nov. 5 Jonny Brodzinski, Connor Mackey and Louis Domingue re-assigned to Hartford
- Nov. 3 Connor Mackey and Louis Domingue recalled from Hartford
- Nov. 3 Jonny Brodzinski recalled from Hartford



ALL-TIME RECORD	18-14-0-1 (37 PTS)				
2023-24	0-0-1				
2022-23	2-0-0				
NYR HOME	9-6-0-0 (18 PTS)				
NYR AWAY	9-8-0-1 (19 PTS)				
LAST FIVE MEETINGS	2-2-1				
LEADING SCORER(S) - CURRENT RANGERS IN CAREER	G: Wheeler (14) - A: Wheeler (27) - Pts: Wheeler (41)				
LEADING SCORER(S) - ALL-TIME IN GAMES W/NYR	G: Kreider (9) - A: McDonagh/Panarin (9) - Pts: McDonagh/ Panarin (12)				
2023-24 SEASON SERIES					
November 4 at Xcel Energy Center	SOL, 5-4 - <u>Game Summary/Event Summary</u>				
November 9 at MSG	7:00 PM ET				

RANGERS AND WILD CONNECTIONS

- The Rangers have five players that are natives of Minnesota: K'Andre Miller (St. Paul/Minnetonka HS), Blake Wheeler (Plymouth/Breck), Rvan Lindgren (Burnsville/Shattuck St. Marv's), Jonny Brodzinski (Ham Lake/Blaine), and Tyler Pitlick (Minneapolis/Centennial HS). Associate Head Coach Phil Housley is from St. Paul and went to South St. Paul High School. - Mats Zuccarello played parts of nine seasons with the Rangers (2010-11 – 2018-19), recording 352 points (113G-239A) in 509 games with the team.

- Nick Bonino played for the Wild during the 2020-21 season, recording 26 points (10G-16A) in 55 games.

- Marc-Andre Fleury and Nick Bonino were teammates on the Pittsburgh Penguins, winning two Stanley Cup championships together. Wild general manager Bill Guerin was the assistant GM of the 2017 Penguins. - Vinni Lettieri played his first two seasons with the Rangers from 2017-18 - 2018-19.

TEAM NOTES

MILITARY APPRECIATION NIGHT

Tomorrow, the Rangers will honor and support those who serve and have served with Military Appreciation Night, presented by Northwell.

Prior to the game, in partnership with Northwell, the Rangers are offering limited spots to a Military Appreciation Fantasy Skate where fans will have the chance to skate alongside Rangers alumni Tom Laidlaw and Nick Fotiu on the ice at Madison Square Garden. Proceeds to benefit Northwell Health Military Liaison Service.

Military Appreciation Night will feature in-arena promotion such as the recognition of military members and a national anthem featuring members of the United States Air Force.

PANARIN ON A PATH

Artemi Panarin is riding a season-opening point streak of 12 games, the longest such streak by a Rangers player since Rod Gilbert recorded an 14-game run in 1972-73.

With seven goals and 13 assists, Panarin is the eighth player in Rangers history to reach the 20-point mark in a season in 12 or fewer games, joining Pavel Bure (11 GP in 2001-02), Carey Wilson (11 GP in 1988-89), Walt Poddubny (11 GP in 1986-87), Rod Gilbert (11 GP in 1972-73), Jaromir Jagr (12 GP in 2006-07), Frank Boucher (12 GP in 1929-30) and Bill Cook (12 GP in 1929-30).

LONGEST POINT STREAKS TO BEGIN A SEASON BY NYR							
PLAYER	PLAYER YEAR STREAK LENGTH						
Rod Gilbert	1972-73	14					
Artemi Panarin 2023-24 12							

At any point of the season, the 12-game streak is tied for the second longest of Panarin's career. This is Panarin's third career point streak of 10 or more games and he is the sixth player in franchise history with at least three double-digit point streaks, joining Rod Gilbert (8x), Mark Messier (4x), Brian Leetch (4x), Mike Rogers (3x) and Jean Ratelle (3x).

The last time a Ranger had a point streak of 12 or more games was Adam Fox (12 GP) from March 17-April 8, 2021. Panarin himself was the last Ranger to post a point streak of 13 games when he did it in 2020.

LONGEST POINT STREAKS OF PANARIN'S CAREER					
DATES	STREAK LENGTH				
Feb. 7-Mar. 1, 2020	13				
Oct. 12-Present	12				
Oct. 24-Nov. 20, 2019	12				

Panarin ranks among the best in the NHL in multiple categories:

PANARIN AMONG NHL RANKS						
CATEGORY NUMBER (NHL RANK)						
Assists	13 (T-4th)					
Points	20 (T-3rd)					
Multi-Point Games	7 (T-1st)					
Power Play Points	10 (T-4th)					

KREIDING HIGH

On Saturday night in Minnesota, Chris Kreider surpassed Andy Bathgate for the fourth most goals in team history (273). With another goal on Tuesday night, Kreider is six goals away from matching Adam Graves for the third most in team history (280).

Kreider has opened the season with nine goals (tied for the fourth most in NHL) in his first 12 games, including a leagueleading six power play goals. His nine goals are the most through the first 12 games of a season in his career.

MOST GOALS IN RANGERS HISTORY							
PLAYER GOALS							
Rod Gilbert	406						
Jean Ratelle	336						
Adam Graves	280						
Chris Kreider	274						

Kreider sits two power play goals away from becoming the fifth player in franchise history to reach 100 PPGs.

MOST PP GOALS IN RANGERS HISTORY							
PLAYER PPGs							
Camille Henry	116						
Rod Gilbert	108						
Brian Leetch	106						
Adam Graves	100						
Chris Kreider	98						

His eight shorthanded goals since 2021-22 are the most in the NHL while his 40 power play goals in that span are the second most.

MOST SHORTHANDED GOALS SINCE 2021-22							
PLAYER SHGs							
Chris Kreider	8						
Elias Pettersson	7						
Mitch Marner	7						

MOST POWER PLAY GOALS SINCE 2021-22						
PLAYER	PPGs					
Leon Draisaitl	59					
Chris Kreider	40					
Mika Zibanejad	36					
Sam Reinhart	35					
David Pastrnak	35					

NEW YORK NETMINDERS

As a team, the Blueshirts have the fifth highest save percentage in the NHL (.921) and fourth lowest GAA (2.13).

Igor Shesterkin has a 6-2-0 record, his six wins tied for the third most in the NHL. Since the 2021-22 season, Igor Shesterkin leads the NHL with 79 wins, ranks second in save percentage (.924) and third in GAA (2.29).

Jonathan Quick has began his Rangers career with a 3-0-1 start and has allowed one or fewer goals in two of those four starts. Among NHL goaltenders who have made four or more starts this season, Quick ranks sixth in save percentage (.935) and tied for fourth in GAA (1.77).

SLAP SHOTS

- Jacob Trouba's 44 blocked shots are the most in the NHL. Nick Bonino ranks fifth with 36 blocked shots and leads all forwards. Since 2021-22, Bonino leads all forwards in blocked shots with 217.

- Among NHL skaters with 100 or more faceoffs, Vincent Trocheck ranks second in faceoff percentage (63.0).

- Will Cuylle ranks first among rookies in hits with 30.

- Erik Gustafsson has recorded eight points (3G-5A), the second most among Rangers defensemen, and four multi-point games this season. He is one point from 200 in his career. He would become the 10th defenseman from the 2012 NHL Entry Draft to reach the feat.

- K'Andre Miller leads the Rangers with a plus-7 rating. Among defensemen who have skated over 26 minutes in SH TOI, Miller ranks 10th in PP GA/60 (2.22).

UPCOMING MILESTONES

PLAYER/COACH	MILESTONE	NEEDS
Erik Gustafsson	200 Career Points	1 Point
Chris Kreider	100 Career PPGs	2 Power Play Goals
Mika Zibanejad	500 Games with NYR	2 Games
Alexis Lafreniere	100 Career Points	3 Points
Nick Bonino	100 Career Assists	5 Assists
Chris Kreider	Tying Adam Graves for 3rd Most Goals in NYR History (280)	6 Goals
Jacob Trouba	300 Career Points	9 Points
New York Rangers	3,000 Wins in Franchise History	9 Wins
Jacob Trouba	700 Career Games	9 Games
Erik Gustafsson	400 Career Games	9 Games
Tyler Pitlick	400 Career Games	10 Games
Chris Kreider	500 Career Points	11 Points
Artemi Panarin	700 Career Points	19 Points
Jonathan Quick	400 Career Wins	22 Wins
Mika Zibanejad	300 Career Goals	30 Goals
Chris Kreider	300 Career Goals	26 Goals
Peter Laviolette	800 Career Wins	39 Wins
Artemi Panarin	500 Career Assists	42 Assists
Peter Laviolette	1,500 Career Games	58 Games
Blake Wheeler	1,200 Career Games	70 Games
Blake Wheeler	1,000 Career Points	77 Points

MILESTONES ACHIEVED

PLAYER	MILESTONE	DATE ACCOMPLISHED		
Chris Kreider	Surpassed Andy Bathgate for 4th Most Goals in NYR History	Nov. 4 at MIN		
Artemi Panarin	600 Career Games	Nov. 2 at CAR		
Barclay Goodrow	500 Career Games	Oct. 28 at VAN		
Kaapo Kakko	100 Career Points	Oct. 21 at SEA		
Igor Shesterkin	100 Career Wins	Oct. 12 at BUF		
Adam Fox	200 Career Assists	Oct. 12 at BUF		

SUPPLEMENTAL STATS

	RECORD BY DAY OF WEEK								
DAY	W	ОТ	PTS						
Monday	2	0	0	4					
Tuesday	2	0	0	4					
Wednesday									
Thursday	3	1	0	6					
Friday									
Saturday	2	1	1	5					
Sunday									

RECORD BY MONTH								
MONTH	W	ОТ	PTS					
October	7	2	0	14				
November	2	0	1	5				
December								
January								
February								
March								
April								

5-GAME SEGMENTS						
GAMES	HOME	ROAD	OVERALL			
1-5	1-1-0	2-1-0	3-2-0			
6-10	1-0-0	4-0-0	5-0-0			
11-15	1-0-0	0-0-1	1-0-1			
16-20						
21-25						
26-30						
31-35						
36-40						
41-45						
46-50						
51-55						
56-60						
61-65						
66-70						
71-75						
76-80						
81-82						

GOAL PRODUCTION										
GOALS FOR									ОТ	
0						0	1	1	0	0
1	1	0	1	0		1	5	5	0	0
2	2	2	0	0		2	2	1	1	0
3	4	3	1	0		3	2	2	0	0
4	3	2	0	1		4	1	0	0	1
5	2	2	0	0		5	1	0	1	0

	GOAL PRODUCTION									
GOALS FORINSTANCESWLOTGOALS AGAINSTINSTANCESWLOT							ΟΤ			
6						6				
7						7				
8						8				

MULTI-POINT GAMES WITH NYR IN 2023-24										
PLAYER	TOTAL	2 PTS	3 PTS	4 PTS	5+ <i>PTS</i>					
Artemi Panarin	7	6	1							
Erik Gustafsson	4	4								
Adam Fox	3	3								
Filip Chytil	2	1	1							
Mika Zibanejad	2		2							
K'Andre Miller	2	2								
Chris Kreider	2	1	1							
Vincent Trocheck	1	1								
Braden Schneider	1	1								

SEASON-HIGHS								
CATEGORY	NUMBER	DATE/OPP.						
MOST GOALS - GAME	5 (2x)	Nov. 7 vs. DET						
MOST GOALS - PERIOD	4	Nov. 7 vs. DET						
MOST PPG SCORED	2 (2x)	Oct. 24 at CGY						
MOST PPGS ALLOWED	2	Oct. 19 vs. NSH						
MOST GOALS ALLOWED - GAME	4 (2x)	Nov. 4 at MIN						
MOST GOALS ALLOWED - PERIOD	3	Nov. 7 vs. DET						
SHORTHANDED GOALS SCORED	1	Oct. 12 at BUF						
MOST SHORTHANDED GOALS ALLOWED	1	Oct. 28 at VAN						
MOST SHOTS - GAME	42	Oct. 14 at CBJ						
MOST HITS	24	Oct. 30 at WPG						
MOST BLOCKED SHOTS	32	Nov. 4 at MIN						
FEWEST SHOTS FOR - GAME	18	Nov. 4 at MIN						
MOST FACEOFF WINS	38	Oct. 12 at BUF						
HIGHEST FACEOFF PERCENTAGE	63.3	Oct. 12 at BUF						
MOST SHOTS ALLOWED - GAME	40	Nov. 4 at MIN						
FEWEST SHOTS ALLOWED - GAME	19	Oct. 21 at SEA						
LARGEST MARGIN OF VICTORY	4	Oct. 12 at BUF						
LARGEST MARGIN OF DEFEAT	3	Oct. 19 vs. NSH						

	BACK-TO-BACK GAMES											
FIRST GAME				SECOND GAME								
DATE	OPP.	RESULT	W	L	ОТ		DATE	OPP.	RESULT	W	L	OT
NOV. 24	@PHI						NOV. 25	BOS				
DEC. 2	@NSH						DEC. 3	SJS				
DEC. 9	@WSH						DEC. 10	LAK				
DEC. 15	ANA						DEC. 16	@BOS				
DEC. 22	EDM						DEC. 23	BUF				
DEC. 29	@FLA						DEC. 30	@TBL				

JAN. 13	@WSH			JAN. 14	WSH			
JAN. 20	@LAK			JAN. 21	@ANA			
JAN. 26	VGK			JAN. 27	@OTT			
FEB. 24	@PHI			FEB. 25	@CBJ			
MAR. 11	NJD			MAR. 12	@CAR			
MAR. 16	@PIT			MAR. 17	NYI			
FIRST GAN	ME TOTALS			SECOND	GAME TO	TALS		

	THE LAST TIME								
CATEGORY	OVERALL	ALL HOME							
POSTED A SHUTOUT	10/26/23 at EDM	3/19/23 vs. NSH	10/26/23 at EDM						
WON IN 5-MIN OVERTIME	10/30/23 at WPG (Zibanejad)	2/6/23 vs. CGY (Lafreniere)	10/30/23 at WPG (Zibanejad)						
PENALTY SHOT GOAL	12/9/15 at VAN (D. Boyle)	2/14/10 vs. TBL (Avery)	12/9/15 at VAN (D. Boyle)						
HAD A PENALTY SHOT	4/8/21 vs. PIT (Kreider)	4/8/21 vs. PIT (Kreider)	2/18/21 at PHI (Buchnevich)						
SHORTHANDED GOAL	10/12/23 at BUF (Kreider)	3/2/23 vs. OTT (Kreider)	10/12/23 at BUF (Kreider)						
SCORED 7 OR MORE GOALS	3/19/23 vs. NSH (7)	3/19/23 vs. NSH (7)	12/18/22 at CHI (7)						
SCORED 8 OR MORE GOALS	11/10/22 at DET (8)	4/6/21 vs. PIT (8)	11/10/22 at DET (8)						
4 GOALS IN A PERIOD	11/7/23 vs. DET (2nd - 4)	11/7/23 vs. DET (2nd - 4)	2/11/23 at CAR (3rd - 4)						
5 GOALS IN A PERIOD	3/19/23 vs. NSH (1st - 6)	3/19/23 vs. NSH (1st - 6)	11/10/22 at DET (3rd - 6)						
6 GOALS IN A PERIOD	3/19/23 vs. NSH (1st - 6)	3/19/23 vs. NSH (1st - 6)	11/10/22 at DET (3rd - 6)						
HAD 40 OR MORE SHOTS	10/14/23 at CBJ (42)	2/20/23 vs. WPG (51)	10/14/23 at CBJ (42)						
HAD 50 OR MORE SHOTS	2/20/23 vs. WPG (51)	2/20/23 vs. WPG (51)	2/15/18 at NYI (50)						

OVERTIME STATS								
PLAYER	CAREER OT WINNERS	LAST OT GOAL						
Artemi Panarin	9	Mar. 11, 2023 at BUF						
Mika Zibanejad	7	Oct. 30 at WPG						
Blake Wheeler	5	Oct. 28, 2022 at ARI (w/WPG)						
Alexis Lafreniere	2	Feb. 6, 2023 vs. CGY						
Adam Fox	2	Jan. 12, 2023 vs. DAL						
Chris Kreider	2	Nov. 1, 2022 vs. PHI						
Vincent Trocheck	2	Mar. 7, 2020 at NYI (w/CAR)						
Erik Gustafsson	2	Feb. 2, 2019 at MIN (w/CHI)						
Jacob Trouba	2	Oct. 22, 2018 vs. STL (w/WPG)						
K'Andre Miller	2	Oct. 28, 2023 at VAN						
Nick Bonino	1	April 13, 2014 vs. COL (w/ANA)						
Filip Chytil	1	Dec. 12, 2022 vs. NJD						
Kaapo Kakko	1	Nov. 12, 2019 vs. PIT						

5-MINUTE OVERTIME RESULTS (2-0)									
GAME	SCORE TIME OF GOAL SCORER								
Oct. 30 at WPG	3-2	4:34	Mika Zibanejad						
Oct. 28 at VAN	4-3	3:48	K'Andre Miller						

SHOOTOUT STATS								
PLAYER	2023-24	2022-23	CAREER					
Artemi Panarin	1-for-1 (100%) - 0 GDG	4-for-6 (66.7%) - 1 GDG	24-for-39 (61.5%) - 8 GDG					
Mika Zibanejad	0-for-1 (0%) - 0 GDG	2-for-7 (28.6%) - 2 GDG	29-for-69 (42.0%) - 11 GDG					
Vincent Trocheck	0-for-1 (0%) - 0 GDG	0-for-2 (0%) - 0 GDG	17-for-49 (34.7%) - 10 GDG					

Nick Bonino	None	2-for-5 (40.0%) - 0 GDG	11-for-31 (35.5%) - 3 GDG
Blake Wheeler	None	0-for-1 (0.0%) - 0 GDG	27-for-75 (36.0%) - 6 GDG
Kappo Kakko	None	2-for-6 (33.3%) - 0 GDG	5-for-13 (38.5%) - 0 GDG
Chris Kreider	None	None	1-for-4 (25.0%) - 1 GDG
Alexis Lafreniere	None	1-for-2 (50%) - 1 GDG	2-for-6 (33.3%) - 1 GDG
Adam Fox	None	0-for-1 (0%) - 0 GDG	1-for-4 (25.0%) - 1 GDG
Filip Chytil	None	0-for-2 (0%) - 0 GDG	0-for-7 (0.0%) - 0 GDG
K'Andre Miller	None	None	1-for-1 (100%) - 1 GDG
Barclay Goodrow	None	None	0-for-2 (0.00%) - 0 GDG

INDIVIDUAL RECORD WHEN									
PLAYER	GOAL	ASSIST	POINT	MULTI-POINT					
Nick Bonino	0-0-0	0-0-0	0-0-0	0-0-0					
Jonny Brodzinski	0-0-0	0-0-0	0-0-0	0-0-0					
Filip Chytil	0-0-0	3-0-0	3-0-0	2-0-0					
Will Cuylle	2-1-0	0-0-1	2-1-1	0-0-0					
Adam Fox	2-1-0	6-1-0	6-2-0	2-1-0					
Barclay Goodrow	0-0-0	1-0-0	1-0-0	0-0-0					
Erik Gustafsson	1-1-1	2-1-1	2-1-1	2-1-1					
Zac Jones	0-0-0	1-0-0	1-0-0	0-0-0					
Kaapo Kakko	1-0-0	1-0-0	2-0-0	0-0-0					
Chris Kreider	6-1-1	3-0-0	7-1-1	2-0-0					
Alexis Lafrenière	4-0-0	1-0-1	5-0-1	0-0-0					
Ryan Lindgren	0-0-0	0-0-1	0-0-1	0-0-0					
K'Andre Miller	1-0-0	4-0-0	5-0-0	2-0-0					
Artemi Panarin	5-0-1	8-2-1	9-2-1	6-0-1					
Tyler Pitlick	0-0-0	0-0-1	0-0-1	0-0-0					
Braden Schneider	1-0-0	1-0-0	1-0-0	0-0-0					
Vincent Trocheck	2-0-0	3-1-1	5-1-1	2-0-0					
Jacob Trouba	1-0-0	3-0-0	4-0-0	0-0-0					
Jimmy Vesey	0-0-1	1-1-0	1-1-1	0-0-0					
Blake Wheeler	0-0-0	0-0-1	0-0-1	0-0-0					
Mika Zibanejad	2-0-0	4-1-0	5-1-0	2-0-0					

(GOALS BY PERIOD WITH NYR									
PLAYER	1ST	2ND	3RD	ОТ	TOTAL					
Nick Bonino										
Jonny Brodzinski										
Filip Chytil										
Will Cuylle			3		3					
Adam Fox		2	1		3					
Barclay Goodrow										
Erik Gustafsson	2	1			3					
Zac Jones										
Kaapo Kakko		1			1					
Chris Kreider	3	2	4		9					
Alexis Lafrenière	1	3			4					
Ryan Lindgren					Ì					

K'Andre Miller				1	1
Artemi Panarin	4	2	1		7
Tyler Pitlick					
Braden Schneider		1			1
Vincent Trocheck	1	1	1		3
Jacob Trouba			1		1
Jimmy Vesey	1				1
Blake Wheeler					
Mika Zibanejad			1	1	2

MINNESOTA WILD HOCKEY CLUB



317 WASHINGTON STREET | SAINT PAUL, MN | PHONE 651.602.6000 | WILD.COM/PRESSBOX | ቻ @MNWILDPR

Minnesota Wild (5-5-2) at New York Rangers (9-2-1)

Thursday, Nov. 9, 2023 | 6 p.m. CT | Madison Square Garden

SERIES NOTES



NEW YORK RANGERS

All-Time Wild Record: 15-14-4 (9-7-2 at Xcel Energy Center, 6-7-2 at New York)

2023-24: Minnesota won the series-opening game, 5-4, in shootout at Xcel Energy Center (11/4)...RW **Mats Zuccarello** led the Wild with two points (1-1=2)...C **Joel Eriksson Ek** (1-0=1), C **Ryan Hartman** (1-0=1) and C **Marco Rossi** (1-0=1) also scored goals for Minnesota...G **Filip Gustavsson** started the game and made one save...G **Marc-Andre Fleury** entered in the first period and saved 13-of-14 shots faced...LW **Artemi Panarin** (1-1=2) and D **Erik Gustafsson** (1-1=2) led the Rangers with two points each... LW **Chris Kreider** (1-0=1) and LW **Jimmy Vesey** (1-0=1) also scored for the Rangers...G **Jonathan Quick** started and saved 36-of-40 shots faced.

WILD LEADERS: LW **Marcus Johansson** leads Minnesota with 22 points (9-13=22) in 36 games against the Rangers...D **Alex Goligoski** has 15 points (2-13=15) in 28 games...LW **Marcus Foligno** owns 15 points (4-11=15) in 25 matches.

WILD GOALIES: Fleury is 34-20-10 with a 2.80 GAA, a .907 SV% and four shutouts in 65 career games (63 starts) against the Rangers...Gustavsson is 0-1-0 with a 4.58 GAA and a .865 SV% in two career starts.

RANGERS LEADERS: RW **Blake Wheeler** leads New York with 41 points (14-27=41) in 45 games against the Wild...Panarin has 24 points (7-17=24) in 20 games against the Wild...C **Mika Zibanejad** has 11 points (6-5=11) in 18 games...Kreider has 11 points (9-2=22) in 18 contests.

RANGERS GOALIES: G **Igor Shesterkin** is 2-1-0 with a 2.95 GAA and a .912 SV% in three starts...Quick is 17-11-8 with a 2.59 GAA and a .904 SV%...G **Louis Domingue** is 1-2-0 with a 2.64 GAA and a .910 SV% in three career games against Minnesota.

CONNECTIONS: Zuccarello recorded 352 points (113-239=352) in 509 games in nine seasons (2010-19) with the Rangers...Wild C **Vinni Lettieri** recorded eight points (2-6=8) in 46 games with the Rangers (2017-19)... New York Director of Player Development **Jed Ortmeyer** played in 39 games with Minnesota (2010-12)...C **Nick Bonino** collected 26 points (10-16=26) in 55 games with Minnesota in 2020-21...D **Ryan Lindgren** hails from Burnsville and skated in two seasons at the University of Minnesota (2016-18)...Miller was born in Saint Paul and played two seasons at Minnetonka High School (2014-16)...C **Tyler Pitlick** is from Minneapolis and played one season at Minnesota State University (2009-10)...Wheeler is from Plymouth and played three seasons at the University of Minnesota (2005-08).

FAST FACTS: Minnesota is on a six-game point streak at Madison Square Garden (4-0-2), out scoring the Rangers 23-14...The Wild is 8-6-1 in its last 15 games against the Rangers in Saint Paul, with seven of those games decided by one goal.

UPCOMING SCHEDULE

DATE	OPPONENT	TIME	INFO
Fri., Nov. 10	at Buffalo	6 p.m.	BSNX/KFAN 100.3 FM
Sun., Nov. 12	vs. Dallas	5 p.m.	BSN/KFAN 100.3 FM
Sat., Nov. 18	at Ottawa (Sweden)	10 a.m.	BSN/KFAN 100.3 FM
Sun., Nov. 18	vs. Toronto (Sweden)	7 a.m.	BSN/KFAN 100.3 FM

GAME BROADCAST

Bally SPORTS

TV: BALLY SPORTS NORTH PLAY-BY-PLAY: Anthony LaPanta COLOR ANALYST: Lou Nanne REPORTER: Kevin Gorg



RADIO: KFAN 100.3 FM PLAY-BY-PLAY: Joe O'Donnell COLOR ANALYST: Tom Reid STUDIO HOST: Kevin Falness

NOTES & MILESTONES

Team: Recorded the 10th three-goal comeback in franchise history in the 5-4 shootout win vs. NYR (11/4) and first since 4/10/22 (6-3 win vs. LAK). **Matt Boldy:** Has recorded a point in all five games played this season (1-5=6).

Jonas Brodin: Currently ranks T-5th in the NHL with a plus-10 rating for the season.

Marc-Andre Fleury: Currently with 25,784 career saves, needs 16 saves to tie (17 to surpass) Patrick Roy (25,800 career saves) for third most in NHL history...Earned the 65th shootout victory of his career vs. NYR (11/4), further extending his own NHL record.

Joel Eriksson Ek: Currently owns 99 career goals. Will become the 11th player in franchise history to reach 100 career goals.

Ryan Hartman: Currently T-1st on Minnesota with seven goals this season... T-3rd in the NHL with six goals since Oct. 24...Awarded the NHL's Third Star of the Week for the week ending Oct. 29 after ranking second in the NHL with five goals (5-2=7) in four appearances.

Kirill Kaprizov: Currently at 118 career goals, needs one goal to tie Andrew Brunette (119 career goals) for fifth-most in franchise history.

Vinni Lettieri: Scored first goal in Wild uniform at NYI (11/7).

Marco Rossi: Ranks T-1st among NHL rookies in goals (five), T-3rd in shots (29) and T-5th in points (5-2=7).

Jared Spurgeon: Set to appear in his 14th season in a Wild sweater (2010-24), second-most in franchise history behind Mikko Koivu (15 seasons, 2005-20)...Currently with 110 career goals, tied with Nino Niederreiter for eighth-most in franchise history, needs one goal to tie Eric Staal for seventh-most in franchise history.

Mats Zuccarello: Finished with two points vs. NYR (11/4) to record a point in his first six home games of the 2023-24 season, setting a new franchise record for a season-opening home-point streak.

INJURIES

Freddy Gaudreau: upper body Alex Goligoski: lower body Jared Spurgeon: upper body

RECENT TRANSACTIONS

October 29 - November 8, 2023

- 11/8/23 Acquired D Zach Bogosian from Tampa Bay in exchange for seventh-round pick in 2025 NHL Draft
 11/8/23 Traded D Calen Addison to San Jose for RW Adam Raska
- and a fifth-round pick in the 2026 NHL Draft.
- 11/6/23Recalled C Nic Petan from Iowa
- 11/1/23 Recalled D Daemon Hunt from Iowa
- 10/30/23 Reassigned D Daemon Hunt and F Jujhar Khaira to Iowa

PRONUNCIATION GUIDE

- #4 Jon Merrill (MAIR-ihl)
- #5 Jake Middleton (MIH-duhl-tuhn)
- #6 Dakota Mermis (MUHR-mihs)
- #7 Brock Faber (FAY-burr)
- #10 Vinni Lettieri (luh-TAYR-ee)
- #12 Matt Boldy (BOHL-dee)
- #14 Joel Eriksson Ek (JUHL AIR-ihk-suhn EHK)
- #17 Marcus Foligno (foh-LEE-noh)
- #19 Nic Petan (peh-TAN)
- #20 Pat Maroon (ma-ROON)
- #21 Brandon Duhaime (doo-HAYM)
- #23 Marco Rossi (RAH-see)
- #25 Jonas Brodin (JOE-nuhs broh-DEEN)
- #26 Connor Dewar (KAW-nuhr DOO-uhr)
- #29 Marc-Andre Fleury (MAHRK-AWN-dray FLUH-ree)
- #32 Filip Gustavsson (FIHL-ihp GUHS-tahf-suhn)
- #33 Alex Goligoski (goh-lih-GAW-skee)
- #36 Mats Zuccarello (MATS zoo-ka-REHL-oh)
- #38 Ryan Hartman (HAHRT-muhn)
- #46 Jared Spurgeon (SPUHR-juhn)
- #48 Daemon Hunt (DAY-muhn HUHNT)
- **#89 Frederick Gaudreau** (goo-DROH)
- **#90 Marcus Johansson** (joh-HAN-sun)
- #97 Kirill Kaprizov (kih-REEL kah-PREE-zawf)
- #TBD Zach Bogosian (buh-GOH-zhuhn)

MINNESOTA WILD MEDIA RESOURCES

MINNESOTA WILD ONLINE PRESS BOX: wild.com/pressbox

MINNESOTA WILD PR X ACCOUNT: @mnwildPR


MINNESOTA WILD MEDIA RELATIONS STAFF:

Aaron Sickman | Director of Media Relations

E: asickman@wild.com | 0: (651) 602-6009

Jackson Riebel | Senior Coordinator, Media Relations E: jackson.riebel@wild.com | C: (507) 272-9624

Dylan Daniel | Coordinator, Media Relations E: dylan.daniel@wild.com | C: (417) 331-0002



HOME SWEET HOME

- Dating back to Nov. 19th, 2022, Minnesota is 26-9-4 at home for a .718 point percentage, tied for the third-most wins and marking the fourthbest home point percentage in the NHL during that span.
- In home games since Nov. 19, 2022, the Wild has allowed 2.49 goals per game (fourth in NHL) and recorded a .916 save percentage (fourth in NHL).
- Minnesota ranked tied for sixth in the NHL with a .659 home point percentage and tied for seventh with 25 home victories during the 2022-23 season.

SHORT (HANDED) KINGS

- The Wild scored two shorthanded goals on the same first-period penalty kill at MTL (10/17), first from Brandon Duhaime at 9:20 and second from Connor Dewar at 9:45, marking the second time in franchise history scoring multiple SHGs on the same penalty kill, the third time in franchise history scoring two SHGs in the same period, and the sixth time in franchise history scoring multiple SHGs in a single game.
- Minnesota currently ranks tied for fourth in the NHL with two shorthanded goals this season.
- Minnesota ranked third in the NHL with 14 shorthanded goals (SHG) during the 2022-23 season.
- The Wild scored its 14th SHG of the season at CHI (4/10), breaking the franchise's previous single-season record set in the 2000-01 season.
- Minnesota recorded two SHG in a single game twice a 10-day span (3/29 at COL, 4/8 vs. STL) after doing so only three times previously in franchise history.

COOL UNDER PRESSURE

- Minnesota went 42-7-8 (.807) last season when obtaining a lead at any point in the game, the seventh-best point percentage in the NHL in such situations.
- The Wild was 31-0-3 (.956) last season when leading through two periods, the third-best point percentage in the NHL. Thus far in 2023-24 the team is 2-0-0 in such situations.
- Minnesota was 15-1-11 (.759) last season in games that became tied with less than five minutes left in regulation, tied for the fifth-most victories in the NHL.

FREE HOCKEY, PLEASE

- Last season Minnesota had 12 victories in games decided past regulation, tied for seventh-most in the NHL during the 2022-23 season.
- The Wild's seven shootout victories last season led the NHL.
- Minnesota skaters scored shootout goals on 21 of 44 attempts (47.7 pct.) in 2022-23, leading the NHL in total shootout goals and in shootout percentage (min. 10 shootout attempts).
- Freddy Gaudreau led the NHL with eight shootout goals last season, while Kirill Kaprizov and Mats Zuccarello were tied for second with five shootout goals each. Since the start of the 2021-22 season, Gaudreau is second in the NHL with nine shootout goals, while Zuccarello is tied for third with eight shootout goals.
- Since the start of the 2021-22 season, Minnesota leads the NHL with 29 victories in extra-session games, three more than the next-closest franchise (Colorado, 26).

HEAD COACH DEAN EVASON

- Since **Dean Evason** took over as head coach on Feb. 14, 2020, Minnesota is 147-72-25 and ranks sixth in the NHL in points (319) and seventh in wins.
- The Wild recorded 123 wins in the team's first 200 games under Evason, tied for the fourth-most by a first-time head coach in NHL history (all games coming with one franchise).

Most Wins Through 200 Games, First-Time NHL Head Coaches

Coach, Team, Seasons	Record
Tom Johnson, BOS, 1970-73	
Mike Keenan, PHI, 1984-87	133-54-13
Bruce Boudreau, WSH, 2007-10	126-53-21
Todd McLellan, SJS, 2008-11	123-50-27
Sheldon Keefe, TOR, 2019-23	123-55-22
Dean Evason, MIN	123-61-16
	Tom Johnson, BOS, 1970-73 Mike Keenan, PHI, 1984-87 Bruce Boudreau, WSH, 2007-10 Todd McLellan, SJS, 2008-11 Sheldon Keefe, TOR, 2019-23

• Evason reached 100 career wins at CHI (Oct. 30, 2022), requiring the fifth fewest (159) games in NHL history to do so.



KIRILL THE THRILL

- **Kirill Kaprizov** ranks third on the Wild with 12 points this season (4-8=12).
- Currently with 42 career PPGs, Kaprizov scored the 40th PPG of his career at MTL (10/17) to become the fifth player in franchise history to reach 40 career PPGs. He joined Zach Parise (69), Mikko Koivu (60), Marian Gaborik (59) and Andrew Brunette (55).
- Kaprizov recorded the 22nd three-point game of his career vs. EDM (10/24, 0-3=3). Only two players have more such games in a Wild sweater (Mikko Koivu, 34 and Marian Gaborik, 29).
- Currently at 118 career goals, Kaprizov needs one goal to tie Andrew Brunette (119 career goals) for fifth-most in franchise history.
- Kaprizov led the Wild with 75 points (40-35=75) last season.
- The left winger led the Wild in both multi-goal games (seven) and three-point games (seven) was tied for first in multi-point games (18).
- Kaprizov recorded his 100th career goal at CAR (1/19/23), becoming the third-fastest active player to reach that mark (180 games), trailing Patrik Laine (179 games) and Alexander Ovechkin (167 games).
- Kaprizov was the first player in Wild history to record his first 200 career points with the franchise in fewer than 200 games.

STONE-COLD KIRILL-ER

- Kaprizov's game-winning goal in overtime vs. CBJ (2/26/23) marked his sixth overtime goal since entering the NHL in 2020-21. The total is tied for fifth-most in the league since the start of the 2020-21 season.
- Kaprizov currently stands at 10 career overtime points in a Wild sweater, tied with Pierre-Marc Bouchard and Marian Gaborik for second-most in franchise history.

All-Time OT Points, Minnesota Wild History

Rk.	Player	OT Points
	IVI. KOIVU	13
2t.	K. Kaprizov	10
2t.	P. Bouchard	10
2t.	M. Gaborik	10
	K. Fiala	

• Kaprizov is tied for first in franchise history with six OT goals, matching teammate Matt Dumba. Six of his 13 career game-winning goals have come in overtime.



MATS-TER OF HIS CRAFT

- **Mats Zuccarello** is tied for first on the Wild with 13 points (3-10=13) this season.
- Finished with two points vs. NYR (11/4) to record a point in his first six home games of the 2023-24 season, setting a new franchise record for a season-opening home-point streak.
- Zuccarello started the season on a six-game point streak, his longest point streak to open a season and tied for the second-longest seasonopening point streak in franchise history.
- The 36-year old Norwegian's 13 points this season rank tied for second in the NHL among players age 33 or older.
- Zuccarello posted 22-45=67 during the 2022-23 season, leading the team in assists, ranking second in points and fourth in goals.
- Zuccarello recorded four points (3-1=4) and his second career hat trick vs. CHI (12/16/23). His last hat trick came Oct. 30, 2015, vs. TOR as a member of the New York Rangers.
- At 35 years, 106 days old, Zuccarello became the oldest player in Wild history to notch a hat trick.
- The native of Oslo, Norway, became the first Norwegian-born NHL player with multiple career hat tricks.
- Zuccarello ranks second among active undrafted NHL players in career points (586), third in career goals (189) and third in career games played (778).

Career Points, Active Undrafted Players

Rk.	Player	Points
1.	Artemi Panarin	
2.	Mats Zuccarello	
3.	Mark Giordano	
4.	Torey Krug	
	Jonathan Marchessault	


Career Goals, Active Undrafted Players

Rk.	Player	Goals
	Artemi Panarin	
2.	Jonathan Marchessault	
3.	Mats Zuccarello	
4.	Tyler Johnson	
5.	Mark Giordano	



BOLDY AND THE BEAUTIFUL

- **Matt Boldy** has recorded a point in all five games played this season (1-5=6).
- Boldy led the team in takeaways (51), tied for first in multi-point games (18), was second in goals (31) and shots on goal (255) and third in points (63) during the 2022-23 season.
- Had 21 points (14-7=21) in his last 16 games and 23 points (15-8=23) in his last 19 games.
- Boldy scored his 31st goal of the 2022-23 season at CHI (4/10) to surpass Marian Gaborik (30 in 2002-03 and 2001-02) for most by a Wild player age 22 or younger.
- Collected his 100th career point (45-55=100) in the 125th game of his career at PIT (4/6). Among players to debut with the franchise, he required the second-fewest games to reach the mark behind Kirill Kaprizov (92 GP).
- Scored 12 goals in the month of March 2023, becoming the third Wild player with as many in a calendar month (Kaprizov, 14 in March 2022; E. Staal, 13 in Feb. 2018).
- Recorded his third career hat trick (3-0=3) vs. SEA (3/27), the first natural hat trick of his career and his second hat trick in a five-game span.
- Became the fourth U.S.-born NHL player to record three hat tricks before turning 22, joining Jimmy Carson (seven), Alex DeBrincat (four) and Jeremy Roenick (four).
- Recorded his second career hat trick vs. WSH (3/19), becoming the seventh player in franchise history to notch multiple hat tricks.
- Has joined Marian Gaborik (67 in 2001-02 & 65 in 2002-03) and Pierre-Marc Bouchard (59 in 2005-06) as the only Wild players to record a 50-point season before age 22.
- Boldy reached the 30-goal mark in the 94th game of his career, joining Kirill Kaprizov (30 goals in first 67 games) and Marian Gaborik (30 goals in first 93 games) as the only players to debut with the Wild and reach the mark in fewer than 100 games.



SPURGEON GENERAL

- **Jared Spurgeon** led the Wild with 179 blocked shots, 25.6 shifts per game and a plus-32 rating last season.
- His single-season blocked shot total ranked third in franchise history behind Greg Zanon (212, 2010-11 season; 196, 2009-10 season).
- He finished sixth in the NHL in blocked shots during the 2022-23 season.
- His plus-32 rating ranked 12th in the NHL and fourth in the Western Conference. Among defenseman, Spurgeon was sixth in the NHL and second in the Western Conference.
- His plus-112 career rating is first in Wild history.
- Spurgeon has played the second most games in franchise history sits third on the team's all-time assist list.

All-Time Games Played, Wild History

Rk.	Player Mikko Koivu	GP
1.		
2.	Jared Spurgeon	
3.	Jonas Brodin	750
4.	Nick Schultz	743
	Ryan Suter	

All-Time Assists, Wild History

	Player	Assists
1.	Mikko Koivu	
1.	Ryan Suter	
3.	Jared Spurgeon	
4.	Pierre-Marc Bouchard	
	Mikael Granlund	

- The Edmonton native was named the second full-time captain in team history on Jan. 3, 2021.
- He is the franchise leader in goals, points, shots on goal, PPG, GWG and blocked shots by a defenseman and ranks second in assists, PPA, PPP, and hits among defensemen.





CROWN JOEL

- Joel Eriksson Ek scored the 97th goal of his career vs. EDM (10/24), moving past Brian Rolston (96 career goals) for sole possession of 11thmost in franchise history.
- Eriksson Ek is currently tied for first on the team lead in scoring (7-6=13) and goals ranks second in shots on goal (40) this season.
- Eriksson Ek has recorded a team-leading four multi-point games this season.
- Eriksson Ek scored two PPGs at MTL (10/17), marking the second time in his career recording multiple PPG in a single game (two PPG vs. WPG, 10/19/21).
- Now with 28 career PPGs, Eriksson Ek is tied for ninth on Minnesota's all-time list with Nino Neiderreiter.
- Eriksson Ek ranked second on the Wild with 12 PPG and 38 assists, third with 247 shots and 23 goals and fourth with 61 points during the 2022-23 season.
- With 61 points (23-38=61) in 78 games last season, Eriksson Ek established a new single-season career high (previously 26-23=49, 2021-22 season).

MARCO POLO

- **Marco Rossi** is currently T-1st among NHL rookies in goals (five), T-3rd in shots (29) and T-5th in points (5-2=7).
- Rossi recorded a point in three consecutive games (2-1=3) from 10/24 to 10/27, a career-long.
- He scored the first goal of his NHL career at TOR (10/14), becoming the ninth Austrian-born player to score a goal in a NHL regular-season game.
- Rossi joined Thomas Vanek (39 goals with Minnesota) and Christoph Brandner (four goals with Minnesota) as the only Austrian-born players to score goals for the Wild.

SHOT THROUGH THE HART

- **Ryan Hartman** is T-1st on Minnesota with seven goals this season and is fourth on the team with 10 points (7-3=10). He is tied for third in the NHL with six goals since 10/24.
- Hartman was awarded the NHL's Third Star of the Week for the week ending Oct. 29 after ranking second in the NHL with five goals (5-2=7) in four appearances.
- Recorded five points (3-2=5) vs. EDM (10/24), marking his second career hat trick (first with MIN) and tying his career-best in points in a game.
- Currently holds a 23.3 shot percentage (seven goals on 30 shots), tied for fourth among NHL players with 30 or more shots this season.

THE MOOSE IS LOOSE


- **Marcus Foligno** is fourth in the NHL with 40 hits this season. He led Minnesota with 237 hits last season.
- Foligno has recorded five 200-hit seasons in his career, including three with the Wild.
- His 3.6 hits per game played were tied for seventh-most in the NHL last season (min. 50 games played).
- Since entering the league in 2011-12, Foligno ranks eighth among NHL players with 2,222 hits.

PHONE BOOTH FREDDY

- **Freddy Gaudreau** finished tied for third in the NHL with four shorthanded goals and tied for sixth in shorthanded points during the 2022-23 season.
- Became the first player in Wild history to record multiple shorthanded goals in a single game, netting two at COL (3/29).
- Gaudreau led the NHL with eight shootout goals last season, tied for the largest since-season total in Wild history (Mikko Koivu, 2006-07 season).

BROCKED AND LOADED

- **Brock Faber** leads all rookie skaters with 23:38 in time on ice per game and 22 blocked shots.
- Faber scored his first NHL goal and recorded his first NHL point with a first-period goal vs. FLA (10/12).
- Faber made his NHL debut with the Wild at CHI (4/10), leading the team in time on ice (21:49) and blocked shots (six) while recording a plus-one rating and one shot on goal.
- Faber's six blocked shots were tied for most among players making their NHL debut since the league began tracking the stat in 2005-06.
- He is one of 33 Minnesota-born players (31 skaters) to wear the Wild sweater in a regular-season game.
- Ranks T-1st among NHL rookies with a plus-seven rating on the season.



IN FULL BLOOM

- Goaltender Marc-Andre Fleury made his season debut at MTL (10/17), making 27 saves in the 5-2 win and improving his record to 27-13-6 all-time against the Canadiens.
- Currently with 25,784 career saves, needs 16 saves to tie (17 to surpass) Patrick Roy (25,800 career saves) for third most in NHL history.
- Currently at 247 career wins, needs four wins to tie (five to surpass) Roy (551 career wins) for second-most all-time.
- Fleury played 58:31 vs. LAK (10/19), moving his career minutes total to 57,164:32 and surpassing Terry Sawchuk (57,155:51) for fourth on the all-time list among NHL goaltenders.
- Fleury notched the 65th shootout win of his career vs. NYR (11/4), further extending his all-time NHL record.
- Finished 24-16-4 for the 2022-23 season, Fleury recorded his 15th career season of 20-plus wins, tied for third-most in NHL history: Patrick Roy (17), Martin Brodeur (16) and Ed Belfour (15).
- With 73 career shutouts, Fleury has recorded a shutout against 29-of-32 NHL teams (St. Louis, Vegas and Minnesota), the most in league history.
- Currently at 990 career games played, Fleury played in his 972nd career game vs. VGK (2/9) to move past Terry Sawchuk for fourth place in NHL history among goalies. Roy currently ranks third with 1,029 career game appearances.
- Fleury faced his 28th career penalty-shot attempt at MTL (10/25). Per NHL Stats, Fleury's 22 saves on 28 all-time attempts trail only Roberto Luongo (33 PS SA, 29 PS saves) for the all-time lead in both categories.

All-Time Minutes Played, NHL Goaltenders

Rk.	Player	Career Minutes Played
1.	Martin Brodeur	74,438:25
2.	Patrick Roy	
	Roberto Luongo	
	Marc-Andre Fleury	

All-Time Games Played, NHL Goaltenders

	Player	Career GP
1.	Martin Brodeur	1,266
	Roberto Luongo	
3.	Patrick Roy	
4.	Marc-Andre Fleury	

All-Time Wins, NHL Goaltenders

	Player	Career Wins
1.	Martin Brodeur	691
2.	Patrick Roy	551
3.	Marc-Andre Fleury	547

All-Time Saves, NHL Goaltenders

KK.	Player	Career Saves
1.	Martin Brodeur	
2.	Roberto Luongo	
3.	Patrick Roy	
4.	Marc-Andre Fleury	25,784



MINNESOTA WILD 2023-24 GAME NOTES TABLES 11/8/23 MINNESOTA WILD MONTH-BY-MONTH

	OCT.	NOV.	DEC.	JAN.	FEB.	MARCH	APRIL	MAY
2000-01	2-7-3	5-7-2	5-3-4	6-5-2	4-7-0	2-8-6	1-2-1	-
2001-02	4-3-4	7-6-2	2-8-3	4-6-5	2-4-1	6-5-3	1-3-3	-
2002-03	8-1-2	5-6-3	7-4-3	5-7-1	7-4-0	9-5-2	1-2-0	-
2003-04	4-6-1	4-6-3	6-2-6	3-6-7	4-5-2	7-4-4	2-0-0	-
2005-06	6-4-2	4-6-1	8-7-1	7-7-0	4-2-1	5-7-2	4-3-1	-
2006-07	9-2-0	4-8-1	7-7-1	7-4-2	8-2-2	10-3-2	3-0-0	-
2007-08	7-3-2	7-6-0	8-6-0	7-4-1	7-5-2	7-4-4	1-0-1	-
2008-09	6-2-1	8-5-0	4-9-1	7-5-1	5-5-2	6-6-4	4-1-0	-
2009-10	5-9-0	5-3-3	10-6-0	7-6-1	3-3-0	7-7-2	1-2-2	-
2010-11	4-4-2	7-6-0	6-5-3	8-4-0	8-5-1	4-8-2	2-3-0	-
2011-12	4-3-3	11-4-0	6-6-3	3-6-1	4-7-2	5-9-1	2-1-1	-
2012-13	-	-	-	4-2-1	6-5-1	11-4-0	5-8-1	-
2013-14	6-4-3	9-4-2	5-9-0	9-4-1	4-0-1	6-5-4	4-1-1	-
2014-15	6-3-0	7-6-1	4-5-3	5-6-2	11-2-1	11-3-0	2-3-1	-
2015-16	7-2-2	4-5-2	9-3-2	3-7-3	5-8-1	10-4-1	0-4-0	-
2016-17	6-2-1	5-6-2	12-1-1	10-2-1	8-3-1	4-10-2	4-1-0	-
2017-18	4-4-2	8-6-1	8-6-0	7-2-2	9-2-2	7-5-3	2-1-1	-
2018-19	7-3-2	7-6-0	4-8-1	8-4-0	5-6-3	5-7-3	1-2-0	-
2019-20	4-9-0	7-2-4	8-6-1	4-4-1	9-4-1	3-2-0	-	-
2020-21	-	-	-	6-4-0	6-2-0	9-5-2	10-3-2	4-2-1
2021-22	5-3-0	10-3-1	4-3-1	8-1-1	4-6-0	10-4-2	12-2-2	
2022-23	4-4-1	6-5-1	11-4-0	6-4-2	7-4-2	10-1-3	2-4-1	
2023-24	3-4-2	2-1-0						
All-Time	111-82-33	130-107-29	134-108-34	134-100-35	130-91-26	154-116-52	64-45-19	4-2-1

2023-24 MONTHLY COMPARISONS

Month	Record	GF-GA*	PP	РК	SF-SA
October	3-4-2	32-38	5-36 (13.9%)	19-28 (72.0%)	283-309
November	2-1-0	12-11	2-10 (20.0%)	7-11 (63.6%)	95-85
December					
January					
February					
March					
April					

2023-24 10-GAME COMPARISONS

Game	Record	GF-GA*	PP	РК	SF-SA
1-10	3-5-2	35-43	6-38 (15.8%)	21-33 (63.6%)	308-347
11-20	2-0-0	11-7	1-8 (12.5%)	5-6 (83.3%)	70-47
21-30					
31-40					
41-50					
51-60					
61-70					
71-82					

2023-24 MINNESOTA WILD GOAL PRODUCTION

Goals for	Times	Wild Record	Goals Against	Times	Wild Record
0			0	1	1-0-0
1			1		
2	3	1-1-1	2	2	2-0-0
3	3	0-3-0	3	1	0-0-1
4	3	1-1-1	4	3	3-0-0
5	2	2-0-0	5	2	0-1-1
6			6	1	0-1-1
7	1	1-0-0	7	2	0-2-0
8			8		
GOALS FOR:	44	5-5-2	GOALS AGAINST:	49	5-5-2

*Includes shootout goals

2023-24 MINNESOTA WILD HIGHS AND LOWS

INDIVIDUAL

Most Goals, Game	3 – Hartman, 10/24 vs EDM
Most Assists, Game	3 – Zuccarello, 10/17 at MTL, Kaprizov, 10/24 vs EDM, Middleton, 10/24 vs EDM
Most Points, Game	5 – Hartman, 10/24 vs EDM
Most Goals, Period	2 – Hartman, 10/24 vs EDM (3rd)
Most Assists, Period	3 – Kaprizov, 10/24 vs EDM (3rd)
Most Points, Period	3 – Hartman, 10/24 vs EDM (3rd)
Most Shots, Game	7 – Kaprizov, 11/4 vs NYR
Most Penalty Minutes, Game	17 – Mermis, 10/17 at MTL
Most Hits, Game	7 – 3x
Most Blocked Shots, Game	5 – Mermis, 10/29 at NJD, Brodin, 11/7 at NYI
Most PPG, Game	2 - Eriksson Ek, 10/17 vs MTL
Most PPG, Season	3 - Eriksson Ek, Kaprizov
Most SHG, Season	1 – Duhaime, Dewar
Most GWG, Season	2 - Eriksson Ek
Most Overtime Goals	
Consecutive Games with a Goal	2 - 8x
Consecutive Games with an Assist	4 – Zuccarello, 10/12-10/19, Maroon, 10/19-10/26
Consecutive Games with a Point	6 – Zuccarello, 10/12-10/24
Most Saves, Game	49 - Gustavsson, 10/21 vs CBJ

TEAM				
Consecutive Games Won	2 - 11/4-11/7			
Consecutive Games Earning a Point	2 - 10/21-10/24, 11/4-11/7			
Consecutive Games Lost, Regulation	2 - 10/29 - 11/2			
Consecutive Games Lost, Regulation and OT/SO	4 - 10/26 - 11/2			
Most Goals For, Period	5 – 10/24 vs EDM (3 rd)			
Most Goals Against, Period	4 – 10/19 vs LAK (1 st)			
Most Goals For, Game	7 - 10/24 vs EDM			
Most Goals Against, Game	7 – 10/14 at TOR, 10/19 vs LAK			
Most Power-Play Goals For, Period	2 - 10/17 at MTL (2 nd)			
Most Power-Play Goals For, Game	3 – 10/17 at MTL			
Most Power-Play Goals Against, Period	2 – 10/26 at PHI (2 nd)			
Most Power-Play Goals Against, Game	3 – 11/2 vs. NJD			
Most Power-Play Attempts For, Game	8 – 10/17 at MTL			
Most Power-Play Attempts Against, Game	5 – 10/17 at MTL, 10/24 vs EDM, 11/2 vs. NJD, 11/7 vs NYI			
Most Shots For, Period	17 – 10/29 at NJD (2 nd)			
Most Shots For, Game	41 – 10/27 at WSH			
Most Shots Against, Period	22 – 10/21 vs CBJ (2nd)			
Most Shots Against, Game	54 – 10/21 vs CBJ			
Most Shots For, Overtime	5 – 10/27 at WSH			
Most Shots Against, Overtime	4 – 10/21 vs CBJ			
Fewest Shots For, Period	4 - 10/26 at PHI (1 st)			
Fewest Shots For, Game	21 – 10/12 vs FLA			
Fewest Shots Against, Period	5 – 11/4 vs NYR (2nd)			
Fewest Shots Against, Game	18 – 11/4 vs NYR			
Most Penalty Minutes Both Teams, Game	84 – 10/17 at MTL			
Most Penalty Minutes Wild, Game	44 – 10/17 at MTL			
Fewest Penalty Minutes Both Teams, Game	8 – 10/19 vs LAK			
Fewest Penalty Minutes Wild, Game	0 – 10/17 vs LAK			

TEAM

2023-24 MULTIPLE POINT GAMES

Player	2 pts.	3 pts.	4 pts.	5 pts.	Total	Record
Joel Eriksson Ek	5				5	4-0-1
Mats Zuccarello	2	1			3	3-0-0
Pat Maroon	3				3	1-1-1
Kirill Kaprizov		2			2	2-0-0
Ryan Hartman				1	1	1-0-0
Dakota Mermis	1				1	0-0-1
Marcus Johansson	1				1	0-0-1
Marco Rossi	1				1	0-1-0
Matt Boldy	1				1	0-1-0
Jake Middleton		1			1	1-0-0

THE LAST TIME:	HOME	ROAD		
Recorded a shutout	10/12/23, 2-0 vs. FLA (Gustavsson, 41 saves)	3/4/23, 3-0 at CGY (Gustavsson, 31 saves)		
Were shutout	3/7/23, 1-0 SOL vs. CGY (Markstrom, 40 saves)	11/8/22, 1-0 at LA (Quick, 22 saves)		
Won a 1-0 game	11/17/16, 1-0 vs. BOS (Dubnyk, 25 saves)	11/11/22, 1-0 at SEA (Fleury, 28 saves)		
Lost a 1-0 game	3/7/23, 1-0 SOL vs. CGY (Markstrom, 40 saves)	11/8/22, 1-0 at LA (Quick, 22 saves)		
Scored 5 or more goals	11/4/23, 5-4 SO win vs. NYR	10/17/23, 5-2 win at MTL		
Allowed 5 or more goals	11/2/23, 5-3 vs. NJD	10/26/23, 6-2 at PHI		
Overcame 2-goal deficit to win	11/4/23 vs. NYR (down 2-0 in 1st, 5-4 SO win)	3/15/23 at STL (Down 3-1 in 1st, 8-5 win)		
Overcame 3-goal deficit to win	11/4/23 vs. NYR (down 3-0 in 1st, 5-4 SO win)	10/8/15 at COL (down 4-1 in 3rd, 5-4 win)		
Overcame 4-goal deficit to win	1/9/10 vs. CHI (down 5-1 in 3rd, 6-5 SO win)	Never		
Surrendered 2-goal lead in loss	11/13/22 vs. SJ (ahead 2-0 in 3rd, 3-2 SOL)	3/13/23 at ARI (ahead 4-2 in 2nd, 5-4 OTL)		
Surrendered 3-goal lead in loss	2/15/19 vs. NJ (ahead 4-1 in 2nd, 5-4 OTL)	5/13/21 at STL (ahead 3-0 in 1st, 7-3 loss)		
Surrendered 4-goal lead in loss	Never	Never		
Had a penalty shot	12/20/16, Staal vs. Varlamov (unsuccessful)	1/28/22, Gaudreau vs. Shesterkin		
		(unsuccessful)		
Scored on a penalty shot	3/22/14, Coyle vs. Howard	12/16/14, Niederreiter vs. Raanta		
Faced a penalty shot	2/9/23, Reilly Smith vs. Fleury (goal)	2/8/23, Faksa vs. Gustavsson (no goal)		
Allowed a penalty shot goal	2/9/23, Reilly Smith vs. Fleury	1/21/14, Jordie Benn vs. Kuemper		
Had a hat trick	10/24/23, Hartman vs. EDM (7-4 win)	11/13/21, Pitlick at SEA (4-2 win)		
Allowed a hat trick	3/6/22, Robertson vs. DAL (6-3 loss)	10/14/23, Matthews at TOR (7-4 loss)		
Scored a shorthanded goal	4/8/23, Hartman, Steel vs. STL (5-3 W)	10/17/23, Duhaime/Dewar at MTL (5-2 win)		
Allowed a shorthanded goal	10/19/23, Lizotte vs. LAK (7-3 loss)	10/27/23, Wilson at WSH (3-2 SOL)		
Scored an empty net goal	10/24/23, Foligno vs. EDM (7-4 win)	4/10/23, Nyquist at CHI (4-2 win)		
Allowed an empty net goal	10/19/23, Kempe, Lizotte vs. LAK (7-3 loss)	4/1/23, Stephenson at VGK (4-1 loss)		
Did not record penalty	10/19/23 vs. LAK (7-3 loss)	4/24/24 at SJ (6-3 win)		
Opponent did not record penalty	1/22/22 vs. DET (4-2 win)	4/14/22 at DAL (3-2 OT win)		
Played in a penalty free game	Never	11/30/13 at COL (3-2 SO loss)		
Won an overtime game	2/26/23 vs. CBJ (Kaprizov)	3/21/23 at NJD (Boldy)		
Lost an overtime game	10/21/23 vs. CBJ (Roslovic)	4/13/23 at NSH (Parssinen)		
Won a shootout	11/4/23 vs. NYR (Boldy)	12/4/22 at DAL (Gaudreau)		
Lost a shootout	4/3/23 vs. VGK (Smith)	10/27/23 at WSH (Carlson)		
Recorded 20+ shots in a period	1/8/23 vs. STL (23 in 3rd, 3-0 loss)	4/24/22 at NSH (22 in 2nd, 5-4 OT win)		
Allowed 20+ shots in a period	10/21/23 vs. CBJ (22 in 2nd, 5-4 OTL)	4/10/23 at CHI (22 in 2nd, 4-2 win)		
Recorded 0 shots in a period	1/10/19 vs. WPG (0 in 3rd, 3-2 win)	11/08/01 at BOS (0 in 3rd, 5-3 win)		
Allowed 0 shots in a period	3/3/13 vs. EDM (0 in 2nd, 4-2 win)	Never		
Recorded 50 or more shots	Record is 49 vs. ANA 12/3/22	Record is 49 at NSH 4/5/22		
Surrendered 50 or more shots	10/21/23 vs. CBJ (54 in 5-4 OT loss)	3/18/21 at COL (55 in 5-1 loss)		