

VAN @ LAK : 7:00

WPG @ OTT : 7:00

NJD @ COL : 7:30

Los Angeles Kings Game Notes



Team Media Notes Now Are Available at End of Document

Wed, Feb 26, 2025											N	HL	Gaı	me #	932
Los Angeles Kings Team Game: 56 Home Game: 25	19	- 3 -	2 (H	7 (6 ome) Road		s)	Те	am G	ouver Canucks ame: 58 ame: 30	11	- 10 -	- 7 (⊢	11 (lome load)	·	s)
# Goalie	GP	W	L	ОТ	GAA	SV%	#	G	oalie	GP	W	L	ОТ	GAA	SV%
31 David Rittich	25	12	11	_1_	2.59	.892	31		turs Silovs	8	1	5	1	3.82	.862
35 Darcy Kuemper	31	18	6	6	2.21	.918	32	Ke	evin Lankinen	35	19	9	7	2.52	.907
# P Skater	GP	G	Α	Р	+/-	PIM	#	P SI	kater	GP	G	Α	Р	+/-	PIM
6 D Joel Edmundson	51	5	9	14	20	16	6		ock Boeser	50	18	17	35	-17	16
7 D Kyle Burroughs	27	0	2	2	3	31	7	D Ca	arson Soucy	55	2	7	9	-15	42
8 D Drew Doughty	8	1	3	4	4	8	8	R Co	onor Garland	57	14	20	34	-5	29
9 R Adrian Kempe	55	25	23	48	16	24	13	L Ar	shdeep Bains	12	1	0	1	-4	0
10 L Tanner Jeannot	52	5	4	9	1	74			lip Hronek	36	3	15	18	8	20
11 C Anze Kopitar	55	13	33	46	10	2	18		rew O'Connor	59	8	10	18	-15	22
12 L Trevor Moore	46	10	15	25	5	8	21		ils Hoglander	53	4	8	12	2	28
14 R Alex Laferriere	51	15	16	31	15	14	24		us Suter	56	14	12	26	2	10
15 C Alex Turcotte	50	7	13	20	10	14	25		ias Pettersson	8	0	1	1	1	2
21 D Jordan Spence	54	3	16	19	15	14	27		erek Forbort	31	0	5	5	-7	30
22 L Kevin Fiala	54	23	15	38	-6	32			arcus Pettersson	53	3	15	18	-4	31
24 C Phillip Danault	54	5	25	30	10	12			ias Pettersson	51	11	24	35	-4	12
26 C Akil Thomas	22	1	2	3	-3	7	43		uinn Hughes	47	14	45	59	15	27
37 L Warren Foegele	55	15	15	30	22	12	44		efer Sherwood	53	13	10	23	-1	22
43 D Jacob Moverare	37	1	4	5	4	8	47		oah Juulsen	35	0	0	0	-12	21
44 D Mikey Anderson	51	6	9	15	5	18			eddy Blueger	57	5	12	17	-8	23
55 R Quinton Byfield	55	11	22	33	7	30			/ler Myers	54	3	15	18	-2	64
61 C Trevor Lewis	43	4	4	8	-2	16			lip Chytil	47	12	11	23	2	18
84 D Vladislav Gavrikov	55	3	16	19	9	12	74		ike DeBrusk	57	21	14	35	<u>-</u> 6	12
92 D Brandt Clarke	53	4	21	25	8	36			akota Joshua	32	3	2	5	-8	22
or B Brandt Glamo	00	•			Ŭ	00			ils Aman	8	0	2	2	-3	0
									ttorio Mancini	16	1	4		-3	2
Dunaldant Altamata Cayaman					Da	مالنمانط									
President, Alternate Governor						bitaille			, Hockey Operations				JI	m Ruti	
Vice President, General Manager				Nial		Blake			Manager		اممنا	- 0-			Allvin
Assistant General Manager Head Coach				ivei		nerson n Hiller	ASS	Islani	General Managers		⊏IIIII Gr	ie Ca anato	iston 5 & R	guay, (Ryan Jo	ohnson
Coaching Staff	D I	Sm.	ith (/	١٥٥٥		Newell	Hea	ıd Coa	ach			an ac		Rick T	
Coaching Stan	D.J.					, Derik			Coaches	Ad	am F	oote		i Sveik	
		Joh	nsor	ı (As	sistant), Mike	, 100			,	N	/larko	Tor	enius (Goalie
	_					nding),								rgei G	
	S	ams	on L			& Cole Video)								Develo ⁄lan Cr	
				L	199161 (video)					C	Oaci	i), Dy		Video)
Tonight's Officials															
Tonight's Officials	10/ 1	100-	ılaıı '	4\ T'	Lincon	ro (24)	Lie				- I	JILL (C	0) 1:	o Make	. (00)
Referees	vves IV	iccai	uey (4), IJ	Luxmo	` '		spersor		L	an Ke	eny (9	o), JO	e Mahor	ı (89)
Supervisor Ntl. Anthem					IVIIKE	Leggo	videc	o Judg	0						
* Denotes Standby Official.															
·															
Today's Schedule															

Los Angeles Kings: Roster

Acti	ive (22 Players)					
#	Name	Pos	Ht.	Wt.	Born	Birthplace
6	Joel Edmundson	D	6' 5"	221	Jun 28, 1993	Brandon, MB, CAN
7	Kyle Burroughs	D	6' 0"	193	Jul 12, 1995	Vancouver, BC, CAN
8	Drew Doughty	D	6' 1"	210	Dec 8, 1989	London, ON, CAN
9	Adrian Kempe	R	6' 2"	200	Sep 13, 1996	Kramfors, SWE
10	Tanner Jeannot	L	6' 2"	220	May 29, 1997	Estevan, SK, CAN
11	Anze Kopitar	С	6' 3"	225	Aug 24, 1987	Jesenice, SVN
12	Trevor Moore	L	5' 11"	195	Mar 31, 1995	Thousand Oaks, CA, USA
14	Alex Laferriere	R	6' 1"	205	Oct 28, 2001	Chatham, NJ, USA
15	Alex Turcotte	С	5' 11"	185	Feb 26, 2001	Elk Grove, IL, USA
21	Jordan Spence	D	5' 11"	180	Feb 24, 2001	Manly, AUS
22	Kevin Fiala	L	6' 0"	205	Jul 22, 1996	St. Gallen, CHE
24	Phillip Danault	С	6' 1"	200	Feb 24, 1993	Victoriaville, QC, CAN
26	Akil Thomas	С	6' 0"	195	Jan 2, 2000	Toronto, ON, CAN
31	David Rittich	G	6' 4"	205	Aug 19, 1992	Jihlava, CZE
35	Darcy Kuemper	G	6' 5"	215	May 5, 1990	Saskatoon, SK, CAN
37	Warren Foegele	L	6' 2"	204	Apr 1, 1996	Markham, ON, CAN
43	Jacob Moverare	D	6' 3"	210	Aug 31, 1998	Ostersund, SWE
44	Mikey Anderson	D	6' 0"	195	May 25, 1999	Roseville, MN, USA
55	Quinton Byfield	R	6' 5"	225	Aug 19, 2002	Newmarket, ON, CAN
61	Trevor Lewis	С	6' 1"	205	Jan 8, 1987	Salt Lake City, UT, USA
84	Vladislav Gavrikov	D	6' 3"	220	Nov 21, 1995	Yaroslavl, RUS
92	Brandt Clarke	D	6' 2"	200	Feb 9, 2003	Nepean, ON, CAN
	22 Players Total	Avg:	6' 1"	205	Age: 29.0	

Goal Streak
Kevin Fiala (2 Games / 2 Goals)

Assist Streak
Jordan Spence (2 Games / 2 Assists)

Point Streak

Joel Edmundson (2 Games / 1-2-3) Kevin Fiala (2 Games / 2-1-3) Jordan Spence (2 Games / 0-2-2)

Vancouver Canucks: Roster

Act	ive (24 Players)					
#	Name	Pos	Ht.	Wt.	Born	Birthplace
6	Brock Boeser	R	6' 1"	208	Feb 25, 1997	Burnsville, MN, USA
7	Carson Soucy	D	6' 5"	208	Jul 27, 1994	Viking, AB, CAN
8	Conor Garland	R	5' 10"	165	Mar 11, 1996	Scituate, MA, USA
13	Arshdeep Bains	L	6' 0"	184	Jan 9, 2001	Surrey, BC, CAN
17	Filip Hronek	D	6' 0"	190	Nov 2, 1997	Hradec Kralove, CZE
18	Drew O'Connor	L	6' 4"	209	Jun 9, 1998	Chatham, NJ, USA
21	Nils Hoglander	L	5' 9"	185	Dec 20, 2000	Bockträsk, SWE
24	Pius Suter	С	5' 11"	179	May 24, 1996	Zurich, CHE
25	Elias Pettersson	D	6' 2"	185	Feb 16, 2004	Vasteras, SWE
27	Derek Forbort	D	6' 4"	216	Mar 4, 1992	Duluth, MN, USA
29	Marcus Pettersson	D	6' 5"	174	May 8, 1996	Skelleftea, SWE
31	Arturs Silovs	G	6' 4"	203	Mar 22, 2001	Riga, LVA
32	Kevin Lankinen	G	6' 2"	190	Apr 28, 1995	Helsinki, FIN
40	Elias Pettersson	С	6' 2"	176	Nov 12, 1998	Sundsvall, SWE
43	Quinn Hughes	D	5' 10"	180	Oct 14, 1999	Orlando, FL, USA
44	Kiefer Sherwood	L	6' 0"	194	Mar 31, 1995	Columbus, OH, USA
47	Noah Juulsen	D	6' 2"	201	Apr 2, 1997	Surrey, BC, CAN
53	Teddy Blueger	С	6' 0"	185	Aug 15, 1994	Riga, LVA
57	Tyler Myers	D	6' 8"	229	Feb 1, 1990	Houston, TX, USA
72	Filip Chytil	С	6' 2"	210	Sep 5, 1999	Kromeriz, CZE
74	Jake DeBrusk	L	6' 1"	198	Oct 17, 1996	Edmonton, AB, CAN
81	Dakota Joshua	С	6' 3"	206	May 15, 1996	Dearborn, MI, USA
88	Nils Aman	С	6' 2"	179	Feb 7, 2000	Avesta, SWE
90	Vittorio Mancini	D	6' 3"	229	May 26, 2002	Hancock, MI, USA
	24 Players Total	Avg:	6' 1"	195	Age: 27.5	
Inju	red Reserve List (1 Players)					
35	Thatcher Demko	G	6' 4"	192	Dec 8, 1995	San Diego, CA, USA

Goal Streak	-
Jake DeBrusk (2 Games / 2 Goals)	Ī

Assist Streak	
No active streaks	

Point Streak	
Jake DeBrusk (2 Games / 2-0-2)	

Los Angeles Kings: Season Statistics

Pos	#	Skater	GP	G	Α	Р	+/-	PIM	PP	SH	GW	S	%	TOI/g	FO%	Hits	Blks
R	9	Adrian Kempe	55	25	23	48	16	24	4	1	3	166	15.1	19:26	43.8	63	25
С	11	Anze Kopitar	55	13	33	46	10	2	3	0	5	71	18.3	19:16	56.2	19	43
L	22	Kevin Fiala	54	23	15	38	-6	32	7	0	4	161	14.3	18:37	42.9	34	20
R	55	Quinton Byfield	55	11	22	33	7	30	1	0	2	105	10.5	18:29	43.4	46	22
R	14	Alex Laferriere	51	15	16	31	15	14	2	0	4	123	12.2	16:47	37.8	86	21
L	37	Warren Foegele	55	15	15	30	22	12	0	0	5	129	11.6	15:59	48.7	51	31
С	24	Phillip Danault	54	5	25	30	10	12	0	0	1	81	6.2	17:53	53.2	61	53
L	12	Trevor Moore	46	10	15	25	5	8	1	1	1	94	10.6	17:03	0.0	49	17
D	92	Brandt Clarke	53	4	21	25	8	36	2	0	0	97	4.1	16:23	0.0	16	93
С	15	Alex Turcotte	50	7	13	20	10	14	0	0	1	59	11.9	12:17	40.4	19	23
D	21	Jordan Spence	54	3	16	19	15	14	0	0	0	57	5.3	17:35	0.0	55	62
D	84	Vladislav Gavrikov	55	3	16	19	9	12	0	0	0	76	4.0	24:00	0.0	25	113
D	44	Mikey Anderson	51	6	9	15	5	18	0	0	0	60	10.0	22:44	0.0	74	88
D	6	Joel Edmundson	51	5	9	14	20	16	0	0	1	64	7.8	20:52	0.0	78	78
L	10	Tanner Jeannot	52	5	4	9	1	74	0	0	1	41	12.2	11:19	40.0	161	30
С	61	Trevor Lewis	43	4	4	8	-2	16	0	0	1	37	10.8	10:19	49.4	71	23
D	43	Jacob Moverare	37	1	4	5	4	8	0	0	0	25	4.0	11:45	0.0	23	46
D	8	Drew Doughty	8	1	3	4	4	8	0	0	0	15	6.7	25:54	0.0	11	13
С	26	Akil Thomas	22	1	2	3	-3	7	0	0	0	19	5.3	09:48	38.9	35	10
D	7	Kyle Burroughs	27	0	2	2	3	31	0	0	0	5	0.0	07:50	0.0	35	11

#	Goaltender	GP	Min	GAA	W	L	ОТ	so	GA	SVS	SV%	G	Α	PIM
35	Darcy Kuemper	31	1847	2.21	18	6	6	2	68	751	.918	0	1	2
31	David Rittich	25	1367	2.59	12	11	1	0	59	477	.892	0	0	2

Vancouver Canucks: Season Statistics

Pos	#	Skater	GP	G	Α	Р	+/-	PIM	PP	SH	GW	s	%	TOI/g	FO%	Hits	Blks
D	43	Quinn Hughes	47	14	45	59	15	27	3	0	3	136	10.3	25:18	0.0	7	44
L	74	Jake DeBrusk	57	21	14	35	-6	12	9	0	3	114	18.4	16:38	27.8	80	34
R	6	Brock Boeser	50	18	17	35	-17	16	7	0	2	102	17.6	17:45	25.8	50	20
С	40	Elias Pettersson	51	11	24	35	-4	12	5	0	1	93	11.8	18:51	45.9	47	60
R	8	Conor Garland	57	14	20	34	-5	29	5	0	2	124	11.3	18:55	33.3	34	36
С	24	Pius Suter	56	14	12	26	2	10	2	1	3	88	15.9	16:28	42.9	31	25
L	44	Kiefer Sherwood	53	13	10	23	-1	22	0	1	3	95	13.7	14:40	42.1	307	25
С	72	Filip Chytil	47	12	11	23	2	18	1	0	1	108	11.1	14:53	47.2	14	11
L	18	Drew O'Connor	59	8	10	18	-15	22	1	1	2	93	8.6	14:34	41.3	58	42
D	17	Filip Hronek	36	3	15	18	8	20	0	0	0	52	5.8	23:42	0.0	56	43
D	29	Marcus Pettersson	53	3	15	18	-4	31	0	0	1	50	6.0	22:06	0.0	61	91
D	57	Tyler Myers	54	3	15	18	-2	64	0	0	0	58	5.2	20:51	0.0	59	98
С	53	Teddy Blueger	57	5	12	17	-8	23	0	0	0	63	7.9	14:22	50.3	78	30
L	21	Nils Hoglander	53	4	8	12	2	28	0	0	1	56	7.1	11:26	0.0	57	16
D	7	Carson Soucy	55	2	7	9	-15	42	0	0	1	60	3.3	18:40	0.0	83	87
С	81	Dakota Joshua	32	3	2	5	-8	22	1	0	0	18	16.7	12:58	75.0	110	14
D	90	Vittorio Mancini	16	1	4	5	-3	2	0	0	0	20	5.0	15:01	0.0	15	20
D	27	Derek Forbort	31	0	5	5	-7	30	0	0	0	23	0.0	17:55	0.0	24	43
С	88	Nils Aman	8	0	2	2	-3	0	0	0	0	4	0.0	10:30	37.0	13	0
L	13	Arshdeep Bains	12	1	0	1	-4	0	0	0	1	7	14.3	10:37	75.0	16	5
D	25	Elias Pettersson	8	0	1	1	1	2	0	0	0	7	0.0	13:10	0.0	14	4
D	47	Noah Juulsen	35	0	0	0	-12	21	0	0	0	26	0.0	16:17	0.0	101	60

#	Goaltender	GP	Min	GAA	W	L	ОТ	so	GA	SVS	SV%	G	Α	PIM
32	Kevin Lankinen	35	2070	2.52	19	9	7	4	87	846	.907	0	1	0
35	Thatcher Demko	17	941	2.87	6	6	3	1	45	367	.891	0	0	0
31	Arturs Silovs	8	424	3.82	1	5	1	0	27	168	.862	0	0	0





Vancouver Canucks @ Los Angeles Kings Team Records

Last game: Sunday at UTAH (12 L) Monday vs VEGAS (2-8 W)		Vancouver Canucks	Los Angeles Kings
Overall record/streak: 26 - 20 - 11 / Lost 2 31 - 17 - 7 / Won 2 Home record/streak: 11 - 10 - 7 / Won 2 19 - 3 - 2 / Won 2 Road record/streak: 15 - 10 - 4 / Lost 2 12 - 14 - 5 / Won 1 Last 5 Games: 3 - 2 - 0 4 - 0 - 1 Last 10 Games: 6 - 3 - 1 5 - 3 - 2 1-Goal Games: 5 - 7 4 - 7 2-Goal Games: 5 - 7 4 - 7 3-Goal Games: 9 - 9 16 - 7 Scoring first: 15 - 6 - 7 20 - 5 - 4 Opponent scoring first: 11 - 14 - 4 11 - 12 - 3 Leading after 1 period: 11 - 2 - 3 12 - 3 - 3 Trailing after 1 period: 6 - 12 - 3 2 - 7 - 1 Teal after 1 period: 9 - 6 - 5 17 - 7 - 3 Leading after 2 periods: 19 - 1 - 6 20 - 0 - 2 Trailing after 2 periods: 7 - 4 - 1 6 - 6 - 4 OT Record - This Season: 5 - 11 3 - 7 OT Record - Franchise: 255 - 236 - 219 229 - 237 - 223 Shootout Record - Franchise: 82 - 86 82 - 85	Last game:	Sunday at UTAH (1-2 L)	Monday vs VEGAS (2-5 W)
Home record/streak: 11-10-7/Won 2 19-3-2/Won 2 Road record/streak: 15-10-4/Lost 2 12-14-5/Won 1 11-3-7 12-14-5/Won 1 11-3-7 12-14-5/Won 1 11-3-7 12-14-5/Won 1 12-14	Next game:	Thursday at ANAHEIM	Friday at DALLAS
Road record/streak: 15-10-4/Lost 2 12-14-5/Won 1 Last 5 Games: 3 - 2 - 0 4 - 0 - 1 Last 10 Games: 6 - 3 - 1 5 - 3 - 2 1-Goal Games: 12 - 4 - 11 11 - 3 - 7 2-Goal Games: 5 - 7 4 - 7 3-Goal Games: 9 - 9 16 - 7 Scoring first: 15 - 6 - 7 20 - 5 - 4 Opponent scoring first: 11 - 14 - 4 11 - 12 - 3 Leading after 1 period: 6 - 12 - 3 2 - 7 - 1 Leading after 1 period: 6 - 12 - 3 2 - 7 - 1 Tiel after 1 period: 9 - 6 - 5 17 - 7 - 3 Leading after 2 periods: 19 - 1 - 6 20 - 0 - 2 Trailing after 2 periods: 0 - 15 - 4 5 - 11 - 1 Tiel after 2 periods: 7 - 4 - 1 6 - 6 - 4 OT Record - This Season: 5 - 11 3 - 7 OT Record - Franchise: 255 - 236 - 219 229 - 237 - 223 Shotout Record - Franchise: 82 - 86 82 - 85 Outshoting opponent: 11 - 5 - 4 17 - 10 - 4 Outshot by opponent:	Overall record/streak:	26 - 20 - 11 / Lost 2	31 - 17 - 7 / Won 2
Last 5 Games: 3 - 2 - 0 4 - 0 - 1 Last 10 Games: 6 - 3 - 1 5 - 3 - 2 1-Goal Games: 12 - 4 - 11 11 - 3 - 7 2-Goal Games: 5 - 7 4 - 7 3-Goal Games: 9 - 9 16 - 7 Scoring first: 15 - 6 - 7 20 - 5 - 4 Opponent scoring first: 11 - 12 - 3 12 - 3 - 3 Leading after 1 period: 11 - 2 - 3 12 - 3 - 3 Trailing after 1 period: 6 - 12 - 3 2 - 7 - 1 Ted after 1 period: 9 - 6 - 5 17 - 7 - 3 Leading after 2 periods: 19 - 1 - 6 20 - 0 - 2 Trailing after 2 periods: 0 - 15 - 4 5 - 11 - 1 Ted after 2 periods: 7 - 4 - 1 6 - 6 - 4 OT Record - This Season: 5 - 11 3 - 7 OT Record - This Season: 5 - 11 1 - 1 Outshot Record - Tranchise: 255 - 236 - 219 229 - 237 - 223 Shootout Record - Franchise: 8 - 86 8 - 85 Outshot by opponent: 11 - 5 - 4 17 - 10 - 4 Outshot by opponent: 15 - 13 - 6 11 - 6 - 2 Even shots:	Home record/streak:	11 - 10 - 7 / Won 2	19 - 3 - 2 / Won 2
Last 10 Games: 6 - 3 - 1 5 - 3 - 2 1-Goal Games: 12 - 4 - 11 11 - 3 - 7 2-Goal Games: 5 - 7 4 - 7 3-Goal Games: 9 - 9 16 - 7 Scoring first: 15 - 6 - 7 20 - 5 - 4 Opponent scoring first: 11 - 14 - 4 11 - 12 - 3 Leading after 1 period: 11 - 2 - 3 12 - 3 - 3 Trailing after 1 period: 6 - 12 - 3 2 - 7 - 1 Teal after 1 period: 9 - 6 - 5 17 - 7 - 3 Leading after 2 periods: 19 - 1 - 6 20 - 0 - 2 Trailing after 2 periods: 0 - 15 - 4 5 - 11 - 1 Teal after 2 periods: 7 - 4 - 1 6 - 6 - 4 OT Record - This Season: 5 - 11 3 - 7 OT Record - Franchise: 255 - 236 - 219 229 - 237 - 223 Shootout Record - This Season: 1 - 1 1 - 2 Shootout Record - Franchise: 82 - 86 82 - 85 Outshooting opponent: 11 - 5 - 4 17 - 10 - 4 Outshot by opponent: 15 - 6 - 2 11 - 6 - 2 Even shots: 0 - 2 - 1 3 - 1 - 1 vs. Altantic: <th>Road record/streak:</th> <th>15 - 10 - 4 / Lost 2</th> <th>12 - 14 - 5 / Won 1</th>	Road record/streak:	15 - 10 - 4 / Lost 2	12 - 14 - 5 / Won 1
1-Goal Games: 12 - 4 - 11 11 - 3 - 7 2-Goal Games: 5 - 7 4 - 7 3-Goal Games: 9 - 9 16 - 7 Scoring first: 15 - 6 - 7 20 - 5 - 4 Opponent scoring first: 11 - 14 - 4 11 - 12 - 3 Leading after 1 period: 6 - 12 - 3 12 - 3 - 3 Trailing after 1 period: 6 - 12 - 3 2 - 7 - 1 Teading after 1 period: 9 - 6 - 5 17 - 7 - 3 Leading after 2 periods: 19 - 1 - 6 20 - 0 - 2 Trailing after 2 periods: 0 - 15 - 4 5 - 11 - 1 Tead after 2 periods: 7 - 4 - 1 6 - 6 - 4 OT Record - This Season: 5 - 11 3 - 7 OT Record - Franchise: 255 - 236 - 219 229 - 237 - 223 Shootout Record - This Season: 1 - 1 1 - 2 Shootout Record - Franchise: 82 - 86 82 - 85 Outshot by opponent: 15 - 13 - 6 11 - 6 - 2 Even shots: 0 - 2 - 1 3 - 1 - 1 vs. Atlantic: 8 - 4 - 3 7 - 5 - 2 vs. Metropolitan: 4 - 5 - 3 9 - 1 - 2 vs. Central:	Last 5 Games:	3 - 2 - 0	4 - 0 - 1
2-Goal Games: 5 - 7 4 - 7 3-Goal Games: 9 - 9 16 - 7 Scoring first: 15 - 6 - 7 20 - 5 - 4 Opponent scoring first: 11 - 14 - 4 11 - 12 - 3 Leading after 1 period: 6 - 12 - 3 2 - 7 - 1 Trailing after 1 period: 6 - 12 - 3 2 - 7 - 1 Tied after 1 period: 9 - 6 - 5 17 - 7 - 3 Leading after 2 periods: 19 - 1 - 6 20 - 0 - 2 Trailing after 2 periods: 0 - 15 - 4 5 - 11 - 1 Tied after 2 periods: 7 - 4 - 1 6 - 6 - 4 OT Record - This Season: 5 - 11 3 - 7 OT Record - Franchise: 255 - 236 - 219 229 - 237 - 223 Shootout Record - This Season: 1 - 1 1 - 2 Shootout Record - Franchise: 82 - 86 82 - 85 Qutshot by opponent: 15 - 4 17 - 10 - 4 Outshot by opponent: 15 - 13 - 6 11 - 6 - 2 Even shots: 0 - 2 - 1 3 - 1 - 1 vs. Atlantic: 8 - 4 - 3 7 - 5 - 2 vs. Metropolitan:	Last 10 Games:	6 - 3 - 1	5 - 3 - 2
3-Goal Games: 9 - 9 16 - 7	1-Goal Games:	12 - 4 - 11	11 - 3 - 7
Scoring first: 15 - 6 - 7 20 - 5 - 4 Opponent scoring first: 11 - 14 - 4 11 - 12 - 3 Leading after 1 period: 11 - 2 - 3 12 - 3 - 3 Trailing after 1 period: 6 - 12 - 3 2 - 7 - 1 Tied after 1 period: 9 - 6 - 5 17 - 7 - 3 Leading after 2 periods: 19 - 1 - 6 20 - 0 - 2 Trailing after 2 periods: 0 - 15 - 4 5 - 11 - 1 Tied after 2 periods: 7 - 4 - 1 6 - 6 - 4 OT Record - This Season: 5 - 11 3 - 7 OT Record - This Season: 5 - 11 1 - 2 Shootout Record - Franchise: 255 - 236 - 219 229 - 237 - 223 Shootout Record - Franchise: 8 2 - 86 82 - 85 Outshooting opponent: 1 - 1 1 - 2 Shootout Record - Franchise: 8 2 - 86 82 - 85 Outshooting opponent: 11 - 5 - 4 17 - 10 - 4 Outshooting opponent: 15 - 13 - 6 11 - 6 - 2 Even shots: 0 - 2 - 1 3 - 1 - 1 vs. Atlantic: 8 - 4 - 3 7 - 5 - 2	2-Goal Games:	5 - 7	4 - 7
Opponent scoring first: 11 - 14 - 4 11 - 12 - 3 Leading after 1 period: 11 - 2 - 3 12 - 3 - 3 Trailing after 1 period: 6 - 12 - 3 2 - 7 - 1 Tied after 1 period: 9 - 6 - 5 17 - 7 - 3 Leading after 2 periods: 19 - 1 - 6 20 - 0 - 2 Trailing after 2 periods: 0 - 15 - 4 5 - 11 - 1 Tied after 2 periods: 7 - 4 - 1 6 - 6 - 4 OT Record - This Season: 5 - 11 3 - 7 OT Record - Franchise: 255 - 236 - 219 229 - 237 - 223 Shootout Record - This Season: 1 - 1 1 - 2 Shootout Record - Franchise: 82 - 86 82 - 85 Outshooting opponent: 11 - 5 - 4 17 - 10 - 4 Outshot by opponent: 15 - 13 - 6 11 - 6 - 2 Even shots: 0 - 2 - 1 3 - 1 - 1 vs. Atlantic: 8 - 4 - 3 7 - 5 - 2 vs. Metropolitan: 4 - 5 - 3 7 - 3 - 2 vs. EASTERN CONFERENCE: 12 - 9 - 6 14 - 8 - 4 vs. Central: 6 - 5 - 3 9 - 1 - 2	3-Goal Games:	9 - 9	16 - 7
Leading after 1 period: 11 - 2 - 3 12 - 3 - 3 Trailing after 1 period: 6 - 12 - 3 2 - 7 - 1 Tied after 1 period: 9 - 6 - 5 17 - 7 - 3 Leading after 2 periods: 19 - 1 - 6 20 - 0 - 2 Trailing after 2 periods: 0 - 15 - 4 5 - 11 - 1 Tied after 2 periods: 7 - 4 - 1 6 - 6 - 4 OT Record - This Season: 5 - 11 3 - 7 OT Record - Franchise: 255 - 236 - 219 229 - 237 - 223 Shootout Record - Franchise: 82 - 86 82 - 85 Outshooting opponent: 11 - 5 - 4 17 - 10 - 4 Outshooting opponent: 15 - 13 - 6 11 - 6 - 2 Even shots: 0 - 2 - 1 3 - 1 - 1 vs. Atlantic: 8 - 4 - 3 7 - 5 - 2 vs. Metropolitan: 4 - 5 - 3 7 - 3 - 2 vs. EASTERN CONFERENCE: 12 - 9 - 6 14 - 8 - 4 vs. Central: 6 - 5 - 3 9 - 1 - 2 vs. Pacific: 8 - 6 - 2 8 - 8 - 1	Scoring first:	15 - 6 - 7	20 - 5 - 4
Trailing after 1 period: 6 - 12 - 3 2 - 7 - 1 Tied after 1 period: 9 - 6 - 5 17 - 7 - 3 Leading after 2 periods: 19 - 1 - 6 20 - 0 - 2 Trailing after 2 periods: 0 - 15 - 4 5 - 11 - 1 Tied after 2 periods: 7 - 4 - 1 6 - 6 - 4 OT Record - This Season: 5 - 11 3 - 7 OT Record - Franchise: 255 - 236 - 219 229 - 237 - 223 Shootout Record - Franchise: 82 - 86 82 - 85 Outshooting opponent: 11 - 5 - 4 17 - 10 - 4 Outshooting opponent: 15 - 13 - 6 11 - 6 - 2 Even shots: 0 - 2 - 1 3 - 1 - 1 vs. Atlantic: 8 - 4 - 3 7 - 5 - 2 vs. Metropolitan: 4 - 5 - 3 7 - 3 - 2 vs. EASTERN CONFERENCE: 12 - 9 - 6 14 - 8 - 4 vs. Central: 6 - 5 - 3 9 - 1 - 2 vs. Pacific: 8 - 6 - 2 8 - 8 - 1	Opponent scoring first:	11 - 14 - 4	11 - 12 - 3
Tied after 1 period: 9 - 6 - 5 17 - 7 - 3 Leading after 2 periods: 19 - 1 - 6 20 - 0 - 2 Trailing after 2 periods: 0 - 15 - 4 5 - 11 - 1 Tied after 2 periods: 7 - 4 - 1 6 - 6 - 4 OT Record - This Season: 5 - 11 3 - 7 OT Record - Franchise: 255 - 236 - 219 229 - 237 - 223 Shootout Record - This Season: 1 - 1 1 - 2 Shootout Record - Franchise: 82 - 86 82 - 85 Outshooting opponent: 11 - 5 - 4 17 - 10 - 4 Outshoot by opponent: 15 - 13 - 6 11 - 6 - 2 Even shots: 0 - 2 - 1 3 - 1 - 1 vs. Atlantic: 8 - 4 - 3 7 - 5 - 2 vs. Metropolitan: 4 - 5 - 3 7 - 3 - 2 vs. EASTERN CONFERENCE: 12 - 9 - 6 14 - 8 - 4 vs. Central: 6 - 5 - 3 9 - 1 - 2 vs. Pacific: 8 - 6 - 2 8 - 8 - 1	Leading after 1 period:	11 - 2 - 3	12 - 3 - 3
Leading after 2 periods: 19 - 1 - 6 20 - 0 - 2 Trailing after 2 periods: 0 - 15 - 4 5 - 11 - 1 Tied after 2 periods: 7 - 4 - 1 6 - 6 - 4 OT Record - This Season: 5 - 11 3 - 7 OT Record - Franchise: 255 - 236 - 219 229 - 237 - 223 Shootout Record - This Season: 1 - 1 1 - 2 Shootout Record - Franchise: 82 - 86 82 - 85 Outshooting opponent: 11 - 5 - 4 17 - 10 - 4 Outshot by opponent: 15 - 13 - 6 11 - 6 - 2 Even shots: 0 - 2 - 1 3 - 1 - 1 vs. Atlantic: 8 - 4 - 3 7 - 5 - 2 vs. Metropolitan: 4 - 5 - 3 7 - 3 - 2 vs. EASTERN CONFERENCE: 12 - 9 - 6 14 - 8 - 4 vs. Central: 6 - 5 - 3 9 - 1 - 2 vs. Pacific: 8 - 6 - 2 8 - 8 - 1	Trailing after 1 period:	6 - 12 - 3	2 - 7 - 1
Trailing after 2 periods: 0 - 15 - 4 5 - 11 - 1 Tied after 2 periods: 7 - 4 - 1 6 - 6 - 4 OT Record - This Season: 5 - 11 3 - 7 OT Record - Franchise: 255 - 236 - 219 229 - 237 - 223 Shootout Record - This Season: 1 - 1 1 - 2 Shootout Record - Franchise: 82 - 86 82 - 85 Outshooting opponent: 11 - 5 - 4 17 - 10 - 4 Outshot by opponent: 15 - 13 - 6 11 - 6 - 2 Even shots: 0 - 2 - 1 3 - 1 - 1 vs. Atlantic: 8 - 4 - 3 7 - 5 - 2 vs. Metropolitan: 4 - 5 - 3 7 - 3 - 2 vs. EASTERN CONFERENCE: 12 - 9 - 6 14 - 8 - 4 vs. Central: 6 - 5 - 3 9 - 1 - 2 vs. Pacific: 8 - 6 - 2 8 - 8 - 1	Tied after 1 period:	9 - 6 - 5	17 - 7 - 3
Tied after 2 periods: 7 - 4 - 1 6 - 6 - 4 OT Record - This Season: 5 - 11 3 - 7 OT Record - Franchise: 255 - 236 - 219 229 - 237 - 223 Shootout Record - This Season: 1 - 1 1 - 2 Shootout Record - Franchise: 82 - 86 82 - 85 Outshooting opponent: 11 - 5 - 4 17 - 10 - 4 Outshot by opponent: 15 - 13 - 6 11 - 6 - 2 Even shots: 0 - 2 - 1 3 - 1 - 1 vs. Atlantic: 8 - 4 - 3 7 - 5 - 2 vs. Metropolitan: 4 - 5 - 3 7 - 3 - 2 vs. EASTERN CONFERENCE: 12 - 9 - 6 14 - 8 - 4 vs. Central: 6 - 5 - 3 9 - 1 - 2 vs. Pacific: 8 - 6 - 2 8 - 8 - 1	Leading after 2 periods:	19 - 1 - 6	20 - 0 - 2
OT Record - This Season: 5 - 11 3 - 7 OT Record - Franchise: 255 - 236 - 219 229 - 237 - 223 Shootout Record - This Season: 1 - 1 1 - 2 Shootout Record - Franchise: 82 - 86 82 - 85 Outshooting opponent: 11 - 5 - 4 17 - 10 - 4 Outshot by opponent: 15 - 13 - 6 11 - 6 - 2 Even shots: 0 - 2 - 1 3 - 1 - 1 vs. Atlantic: 8 - 4 - 3 7 - 5 - 2 vs. Metropolitan: 4 - 5 - 3 7 - 3 - 2 vs. EASTERN CONFERENCE: 12 - 9 - 6 14 - 8 - 4 vs. Central: 6 - 5 - 3 9 - 1 - 2 vs. Pacific: 8 - 6 - 2 8 - 8 - 1	Trailing after 2 periods:	0 - 15 - 4	5 - 11 - 1
OT Record - Franchise: 255 - 236 - 219 229 - 237 - 223 Shootout Record - This Season: 1 - 1 1 - 2 Shootout Record - Franchise: 82 - 86 82 - 85 Outshooting opponent: 11 - 5 - 4 17 - 10 - 4 Outshot by opponent: 15 - 13 - 6 11 - 6 - 2 Even shots: 0 - 2 - 1 3 - 1 - 1 vs. Atlantic: 8 - 4 - 3 7 - 5 - 2 vs. Metropolitan: 4 - 5 - 3 7 - 3 - 2 vs. EASTERN CONFERENCE: 12 - 9 - 6 14 - 8 - 4 vs. Central: 6 - 5 - 3 9 - 1 - 2 vs. Pacific: 8 - 6 - 2 8 - 8 - 1	Tied after 2 periods:	7 - 4 - 1	6 - 6 - 4
Shootout Record - This Season: 1 - 1 1 - 2 Shootout Record - Franchise: 82 - 86 82 - 85 Outshooting opponent: 11 - 5 - 4 17 - 10 - 4 Outshot by opponent: 15 - 13 - 6 11 - 6 - 2 Even shots: 0 - 2 - 1 3 - 1 - 1 vs. Atlantic: 8 - 4 - 3 7 - 5 - 2 vs. Metropolitan: 4 - 5 - 3 7 - 3 - 2 vs. EASTERN CONFERENCE: 12 - 9 - 6 14 - 8 - 4 vs. Central: 6 - 5 - 3 9 - 1 - 2 vs. Pacific: 8 - 6 - 2 8 - 8 - 1	OT Record - This Season:	5 - 11	3 - 7
Shootout Record - Franchise: 82 - 86 82 - 85 Outshooting opponent: 11 - 5 - 4 17 - 10 - 4 Outshot by opponent: 15 - 13 - 6 11 - 6 - 2 Even shots: 0 - 2 - 1 3 - 1 - 1 vs. Atlantic: 8 - 4 - 3 7 - 5 - 2 vs. Metropolitan: 4 - 5 - 3 7 - 3 - 2 vs. EASTERN CONFERENCE: 12 - 9 - 6 14 - 8 - 4 vs. Central: 6 - 5 - 3 9 - 1 - 2 vs. Pacific: 8 - 6 - 2 8 - 8 - 1	OT Record - Franchise:	255 - 236 - 219	229 - 237 - 223
Outshooting opponent: 11 - 5 - 4 17 - 10 - 4 Outshot by opponent: 15 - 13 - 6 11 - 6 - 2 Even shots: 0 - 2 - 1 3 - 1 - 1 vs. Atlantic: 8 - 4 - 3 7 - 5 - 2 vs. Metropolitan: 4 - 5 - 3 7 - 3 - 2 vs. EASTERN CONFERENCE: 12 - 9 - 6 14 - 8 - 4 vs. Central: 6 - 5 - 3 9 - 1 - 2 vs. Pacific: 8 - 6 - 2 8 - 8 - 1	Shootout Record - This Season:	1 - 1	1 - 2
Outshot by opponent: 15 - 13 - 6 11 - 6 - 2 Even shots: 0 - 2 - 1 3 - 1 - 1 vs. Atlantic: 8 - 4 - 3 7 - 5 - 2 vs. Metropolitan: 4 - 5 - 3 7 - 3 - 2 vs. EASTERN CONFERENCE: 12 - 9 - 6 14 - 8 - 4 vs. Central: 6 - 5 - 3 9 - 1 - 2 vs. Pacific: 8 - 6 - 2 8 - 8 - 1	Shootout Record - Franchise:	82 - 86	82 - 85
Even shots: 0 - 2 - 1 3 - 1 - 1 vs. Atlantic: 8 - 4 - 3 7 - 5 - 2 vs. Metropolitan: 4 - 5 - 3 7 - 3 - 2 vs. EASTERN CONFERENCE: 12 - 9 - 6 14 - 8 - 4 vs. Central: 6 - 5 - 3 9 - 1 - 2 vs. Pacific: 8 - 6 - 2 8 - 8 - 1	Outshooting opponent:	11 - 5 - 4	17 - 10 - 4
vs. Atlantic: 8 - 4 - 3 7 - 5 - 2 vs. Metropolitan: 4 - 5 - 3 7 - 3 - 2 vs. EASTERN CONFERENCE: 12 - 9 - 6 14 - 8 - 4 vs. Central: 6 - 5 - 3 9 - 1 - 2 vs. Pacific: 8 - 6 - 2 8 - 8 - 1	Outshot by opponent:	15 - 13 - 6	11 - 6 - 2
vs. Metropolitan: 4 - 5 - 3 7 - 3 - 2 vs. EASTERN CONFERENCE: 12 - 9 - 6 14 - 8 - 4 vs. Central: 6 - 5 - 3 9 - 1 - 2 vs. Pacific: 8 - 6 - 2 8 - 8 - 1	Even shots:	0 - 2 - 1	3 - 1 - 1
vs. EASTERN CONFERENCE: 12 - 9 - 6 14 - 8 - 4 vs. Central: 6 - 5 - 3 9 - 1 - 2 vs. Pacific: 8 - 6 - 2 8 - 8 - 1	vs. Atlantic:	8 - 4 - 3	7 - 5 - 2
vs. Central: 6 - 5 - 3 9 - 1 - 2 vs. Pacific: 8 - 6 - 2 8 - 8 - 1	vs. Metropolitan:	4 - 5 - 3	7 - 3 - 2
vs. Pacific: 8 - 6 - 2 8 - 8 - 1	vs. EASTERN CONFERENCE:	12 - 9 - 6	14 - 8 - 4
1911 Harman	vs. Central:	6 - 5 - 3	9 - 1 - 2
vs. WESTERN CONFERENCE: 14 - 11 - 5 17 - 9 - 3	vs. Pacific:	8 - 6 - 2	8 - 8 - 1
	vs. WESTERN CONFERENCE:	14 - 11 - 5	17 - 9 - 3

Vancouve	r Canucks	Los Angeles Kings				
W-L-OT	Points	W-L-OT	Points			
4-2-3	11	6-3-2	14			
8-5-0	16	8-5-1	17			
5-4-5	15	7-2-2	16			
6-7-2	14	5-7-1	11			
3-2-1	7	5-0-1	11			
26-20-11	63	31-17-7	69			
	W-L-OT 4-2-3 8-5-0 5-4-5 6-7-2 3-2-1	4-2-3 11 8-5-0 16 5-4-5 15 6-7-2 14 3-2-1 7	W-L-OT Points W-L-OT 4-2-3 11 6-3-2 8-5-0 16 8-5-1 5-4-5 15 7-2-2 6-7-2 14 5-7-1 3-2-1 7 5-0-1			





Vancouver Canucks @ Los Angeles Kings Situations

Goals by Period							
	1	2	3	ОТ	Т	Avg	
Vancouver Canucks:	44	57	51	4	156	2.74	
Opponents:	52	46	62	10	170	2.98	
Los Angeles Kings:	42	47	69	2	160	2.91	
Opponents:	33	47	54	5	139	2.53	

Shots by Period							
	1	2	3	ОТ	Т	Avg	
Vancouver Canucks:	466	520	449	18	1453	25.5	
Opponents:	503	532	485	31	1551	27.2	
Los Angeles Kings:	487	492	527	23	1529	27.8	
Opponents:	456	483	443	21	1403	25.5	

Power Play						
		Vancouver 0	Canucks	Los Angeles Kings		
	G	Att	%	G	Att	%
Overall:	36	159	22.6 (14th NHL)	20	128	15.6 (29th NHL)
Home:	15	78	19.2 (22nd NHL)	12	55	21.8 (17th NHL)
Road:	21	81	25.9 (10th NHL)	8	73	11.0 (31st NHL)
	5 SHORT	5 SHORTHANDED GOALS ALLOWED (20th NHL)			HANDED GOALS	ALLOWED (5th NHL)

Penalty Kill								
	Vancouver Canucks				Los Angeles Kings			
	G	Att	%	G	Att	%		
Overall:	31	164	81.1 (9th NHL)	28	157	82.2 (5th NHL)		
Home:	14	74	81.1 (11th NHL)	13	58	77.6 (19th NHL)		
Road:	17	90	81.1 (8th NHL)	15	99	84.8 (1st NHL)		
	2 SHORT	2 SHORTHANDED GOALS SCORED (23rd NHL)			HANDED GOALS	S SCORED (23rd NHL)		

Penalties							
		Vancouver Canucks			Los Angeles Kings		
	GP	Min	Avg./Rank	GP	Min	Avg./Rank	
	57	553	9.7 (29th NHL)	55	441	8.0 (16th NHL)	

	Vancouv	er Canucks	Los Angeles Kings	
	For	Against	For	Against
6 on 5:	4	10	3	8
6 on 4:	0	1	0	1
6 on 3:	0	0	0	0
5 on 5:	102	105	118	87
5 on 4:	33	4	18	2
5 on 3:	2	0	1	0
4 on 4:	1	2	0	4
4 on 3:	0	0	0	0
3 on 3:	3	9	2	5
3 on 4:	0	1	0	0
3 on 5:	0	2	0	4
3 on 6:	0	0	0	0
4 on 5:	2	27	1	23
4 on 6:	0	1	1	1
5 on 6:	8	8	15	4
Empty Net:	9	11	17	9
Penalty Shots:	1	0	1	0
Total:	156	170	160	139





Vancouver Canucks @ Los Angeles Kings Situations

Vancouver Canucks	Los Angeles Kings
Points: Q. Hughes (59); J. DeBrusk (35); B. Boeser (35)	A. Kempe (48); A. Kopitar (46); K. Fiala (38)
Goals: J. DeBrusk (21); B. Boeser (18); Q. Hughes (14)	A. Kempe (25); K. Fiala (23); A. Laferriere (15)
Assists: Q. Hughes (45); E. Pettersson (24); C. Garland (20)	A. Kopitar (33); P. Danault (25); A. Kempe (23)
PP Goals: J. DeBrusk (9); B. Boeser (7); E. Pettersson (5)	K. Fiala (7); A. Kempe (4); A. Kopitar (3)
SH Goals: K. Sherwood (1); P. Suter (1)	T. Moore (1); A. Kempe (1)
GW Goals: J. DeBrusk (3); Q. Hughes (3); P. Suter (3)	W. Foegele (5); A. Kopitar (5); K. Fiala (4)
3+ Goals: J. DeBrusk (1); K. Sherwood (1)	A. Kopitar (1)
PIM: T. Myers (64); C. Soucy (42); D. Forbort (30)	T. Jeannot (74); B. Clarke (36); K. Fiala (32)
Shots: Q. Hughes (136); C. Garland (124); J. DeBrusk (114)	A. Kempe (166); K. Fiala (161); W. Foegele (129)
+/-; Q. Hughes (15); F. Hronek (8); M. Sasson (3)	W. Foegele (22); J. Edmundson (20); A. Kempe (16)

Shootout							
Vancouver Canucks							
Shooter	G/S	%	GDG				
Jake DeBrusk	1/2	50.0	0				
Brock Boeser	0 / 1	0.0	0				
Elias Pettersson	0 / 1	0.0	0				
Conor Garland	0 / 1	0.0	0				
Osaltandan	Danand	O) //O A	0) /0/				

Goaltender	Record	SV/SA	SV%	Goaltender	Record
Kevin Lankinen	1 - 1	6/8	.750	David Rittich	1 - 1
				Darcy Kuemper	0 - 1

Power Play							
Vancouver Canucks							
Skater	G	Α	Р				
Jake DeBrusk	9	4	13				
Brock Boeser	7	7	14				
Elias Pettersson	5	7	12				
Conor Garland	5	6	11				
Quinn Hughes	3	19	22				
Pius Suter	2	2	4				
Dakota Joshua	1	0	1				
Filip Chytil	1	3	4				
Drew O'Connor	1	1	2				
Derek Forbort	0	1	1				
Filip Hronek	0	4	4				
Kiefer Sherwood	0	1	1				
Tyler Myers	0	1	1				

Skater	G	Α	Р
Kevin Fiala	7	7	14
Adrian Kempe	4	5	9
Anze Kopitar	3	11	14
Alex Laferriere	2	2	4
Brandt Clarke	2	5	7
Trevor Moore	1	1	2
Quinton Byfield	1	2	3
Drew Doughty	0	1	1
Joel Edmundson	0	1	1
Jordan Spence	0	4	4

Los Angeles Kings

G/S

2/3

1/1

1/2

0/1

%

66.7

100.0

50.0

0.0

SV/SA

2/4

0/3

GDG

0

0

0

SV%

.500

.000

Shooter

Adrian Kempe

Trevor Moore Kevin Fiala

Alex Laferriere

Shorthanded						
Vancouver Canucks						
Skater	G	Α	Р			
Kiefer Sherwood	1	0	1			
Pius Suter	1	0	1			
Drew O'Connor	1	0	1			
Marcus Pettersson	0	1	1			
Tyler Myers	0	1	1			

Los	Angeles Kings		
Skater	G	Α	Р
Trevor Moore	1	0	1
Adrian Kempe	1	0	1
Phillip Danault	0	1	1
Anze Kopitar	0	1	1
Vladislav Gavrikov	0	1	1



Darcy Kuemper

Power Play

1 - 7 (14.3%)



Vancouver Canucks (1-1-0) @ Los Angeles Kings (1-1-0) Season Series

	S	eason Serie												
Los Angeles	Kings	Canucks	Atte	end			Goaltend	lers				W.	Goal	
Nov 7, 2024	2	4	17,8	355		Kevin La	ankinen / Da	arcy Kue	emper			Quinn	Hughes	
Feb 26, 2025	0	0	C				1							
Vancouver	Kings	Canucks	Atte	end			Goaltend	lers				W.	Goal	
Jan 16, 2025	5	1	18,9	13		Darcy Kı	uemper / Th	atcher D	Demko			Alex 1	Γurcotte	
Canucks Head	to Hood Sta	ato												
Skater	-lu-i leau Gla	GP	G	Α	Р	+/-	PIM	PP	SH	GW	ОТ	s	S%	TOI/G
Quinn Hughes		2	2	1	3	1	2	0	0	1	0	5	40.0	26:24
Conor Garland		2	1	1	2	2	0	1	0	0	0	2	50.0	20:50
Filip Hronek		2	0		2	1	4	0	0	0	0	1	0.0	22:01
Jake DeBrusk		2	1	0	1	0	2	0	0	0	0	6	16.7	16:16
J.T. Miller		2	1	0	1	0	0	0	0	0	0	2	50.0	16:54
Erik Brannstrom		1	0	0	0	-1	0	0	0	0	0		0.0	11:41
Phillip Di Giuseppe		1	0	0	0	-3	0	0	0	0	0	1	0.0	10:27
Derek Forbort		1	0	0	0	-2	0	0	0	0	0	0	0.0	16:09
Jonathan Lekkerimaki		1	0	0	0	-1	0	0	0	0	0	2	0.0	13:01
Aatu Raty		1	0	0	0	0	0	0	0	0	0	1	0.0	8:54
Daniel Sprong		1	0	0	0	1	0	0	0	0	0	0	0.0	9:32
Teddy Blueger		2	0	0	0	-2	0	0	0	0	0	1	0.0	14:35
Brock Boeser		2	0	0	0	-3	2	0	0	0	0	1	0.0	8:26
Vincent Desharnais		2	0	0	0	-1	7	0	0	0	0	1	0.0	15:28
Danton Heinen		2	0	0	0	-1	0	0	0	0	0	0	0.0	14:03
Nils Hoglander		2	0	0	0	0	2	0	0	0	0	5	0.0	13:06
Tyler Myers		2	0	0	0	-2	0	0	0	0	0	1	0.0	18:37
Elias Pettersson		2	0	0	0	-1	0	0	0	0	0	4	0.0	20:28
Kiefer Sherwood		2	0	0	0	-1	4	0	0	0	0	3	0.0	14:42
Carson Soucy		2	0	0	0	0	10	0	0	0	0	4	0.0	17:00
Pius Suter		2	0	0	0	2	0	0	0	0	0	3	0.0	17:44
Goaltender		00		144					6 1 /6/		0) /			TOI
		GP	GS	W	L	ОТ	GAA	١.	SV%	SA	SV	GA	SO	TOI
Kevin Lankinen		1 1	1 GS	W	0	OT	GAA		.929	28	26	2 2	0	60:00
Kevin Lankinen	1 - 8 (12.5%	1	1	1	0	0	2.00 5.01		.929	28 21	26	2	0	60:00
Kevin Lankinen Thatcher Demko Power Play		1	1	1	0	0	2.00 5.01		.929 .762	28 21	26	2	0	60:00
Kevin Lankinen Thatcher Demko Power Play Kings Head-to-		1 1	1 1	1 0	0 1	0 0 Penalty	2.00 5.01 Kill		.929 .762 1 - 7 (85.7°	28 21 %)	26 16	5	0	60:00 59:55
Kevin Lankinen Thatcher Demko Power Play Kings Head-to- Skater		1	1 1	1 0	0 1	0 0 Penalty	2.00 5.01 Kill	PP	.929 .762 1 - 7 (85.79	28 21	26 16 OT	2	0 0	60:00 59:55 TOI/G
Kevin Lankinen Thatcher Demko Power Play Kings Head-to- Skater Alex Turcotte		1 1) GP	1 1	1 0 A	0 1	0 0 Penalty	2.00 5.01 Kill PIM 0	PP 0	.929 .762 1 - 7 (85.79	28 21 %) GW	26 16 OT 0	2 5 S 4	0 0 8 % 50.0	60:00 59:55 TOI/G 16:20
Kevin Lankinen Thatcher Demko Power Play Kings Head-to- Skater Alex Turcotte Quinton Byfield		1 1 1) GP 1 2	1 1 2 1	1 0 A 1 1	0 1	0 0 Penalty +/- 3 0	2.00 5.01 Kill PIM 0 2	PP 0 0	.929 .762 1 - 7 (85.79 SH 0	28 21 %) GW	26 16 OT 0	2 5 S 4 4	0 0 8 % 50.0 25.0	60:00 59:55 TOI/G 16:20 19:14
Kevin Lankinen Thatcher Demko Power Play Kings Head-to- Skater Alex Turcotte Quinton Byfield Kevin Fiala		1 1 1) GP 1 2 2	1 1 2 1	1 0	0 1	0 0 Penalty +/- 3 0	2.00 5.01 Kill PIM 0 2 2	PP 0 0 1	.929 .762 1 - 7 (85.7) SH 0 0	28 21 %) GW 1 0	26 16 OT 0 0	2 5 5	0 0 5% 50.0 25.0 20.0	60:00 59:55 TOI/G 16:20 19:14 19:03
Kevin Lankinen Thatcher Demko Power Play Kings Head-to- Skater Alex Turcotte Quinton Byfield Kevin Fiala Warren Foegele		1 1 1) GP 1 2 2 2	1 1 2 1 1 1	1 0	0 1	0 0 Penalty +/- 3 0 0	2.00 5.01 Kill PIM 0 2 2 0	PP 0 0 1 0	.929 .762 1 - 7 (85.7) SH 0 0 0	28 21 %) GW 1 0 0	26 16 OT 0 0 0	2 5 5 S 4 4 5 4	0 0 5% 50.0 25.0 20.0 25.0	60:00 59:55 TOI/G 16:20 19:14 19:03 16:37
Kevin Lankinen Thatcher Demko Power Play Kings Head-to- Skater Alex Turcotte Quinton Byfield Kevin Fiala Warren Foegele Adrian Kempe		1 1 1) GP 1 2 2 2 2	1 1 2 2 1 1 1	1 0	P 3 2 2 2 2 2 2	0 0 Penalty +/- 3 0 0 1 2	2.00 5.01 Kill PIM 0 2 2 0 2	PP 0 0 1 0 0 0 0 0 0 0 0 0 0 0 0 0 0 0 0	.929 .762 1 - 7 (85.74 SH 0 0 0 0	28 21 %) GW 1 0 0 0	26 16 OT 0 0 0	2 5 5 4 4 5 4 8	5% 50.0 25.0 20.0 25.0 12.5	60:00 59:55 TOI/G 16:20 19:14 19:03 16:37 20:00
Kevin Lankinen Thatcher Demko Power Play Kings Head-to- Skater Alex Turcotte Quinton Byfield Kevin Fiala Warren Foegele Adrian Kempe Trevor Moore		1 1 1) GP 1 2 2 2 2 2 2	1 1 2 2 1 1 1 1 0	1 0 1 1 1 1 2	0 1 1 P 3 2 2 2 2 2 2	0 0 Penalty +/- 3 0 0 1 2	2.00 5.01 Kill PIM 0 2 2 0 2 2	PP 0 0 1 0 0 0 0 0 0	.929 .762 1 - 7 (85.74 SH 0 0 0 0	28 21 %) GW 1 0 0 0 0	26 16 OT 0 0 0 0 0	2 5 8 4 4 5 4 8 3	5% 50.0 25.0 20.0 25.0 12.5 0.0	60:00 59:55 TOI/G 16:20 19:14 19:03 16:37 20:00 17:59
Kevin Lankinen Thatcher Demko Power Play Kings Head-to- Skater Alex Turcotte Quinton Byfield Kevin Fiala Warren Foegele Adrian Kempe Trevor Moore Vladislav Gavrikov		1 1 1) GP 1 2 2 2 2 2 2 2	1 1 1 2 2 1 1 1 1 0	1 0 1 1 1 1 2 0	0 1 1 P 3 2 2 2 2 2 2	0 0 Penalty +/- 3 0 0 1 2 0	2.00 5.01 Kill PIM 0 2 2 0 2 2 2	PP 0 0 0 1 0 0 0 0 0 0 0 0	.929 .762 1 - 7 (85.75 SH 0 0 0 0 0	28 21 %) GW 1 0 0 0 0 0	26 16 OT 0 0 0 0 0 0	2 5 8 4 4 5 4 8 3 2	5% 50.0 25.0 20.0 25.0 12.5 0.0 50.0	60:00 59:55 TOI/G 16:20 19:14 19:03 16:37 20:00 17:59 24:00
Kevin Lankinen Thatcher Demko Power Play Kings Head-to- Skater Alex Turcotte Quinton Byfield Kevin Fiala Warren Foegele Adrian Kempe Trevor Moore Vladislav Gavrikov Alex Laferriere		1 1 1) GP 1 2 2 2 2 2 2 2 2 2	G 2 1 1 1 1 0 1 0	1 0 1 1 1 1 2 0	P 3 2 2 2 2 2 1 1 1	0 0 Penalty +/- 3 0 0 1 2 0 0	2.00 5.01 Kill PIM 0 2 2 0 2 2 0 0	PP 0 0 0 1 0 0 0 0 0 0 0 0 0 0 0 0 0 0 0	.929 .762 1 - 7 (85.74 SH 0 0 0 0 0 0	28 21 %) GW 1 0 0 0 0 0	26 16 0 0 0 0 0 0 0	2 5 8 4 4 5 4 8 8 3 2 2	0 0 0 5% 50.0 25.0 20.0 25.0 12.5 0.0 50.0	60:00 59:55 TOI/G 16:20 19:14 19:03 16:37 20:00 17:59 24:00 17:21
Kevin Lankinen Thatcher Demko Power Play Kings Head-to- Skater Alex Turcotte Quinton Byfield Kevin Fiala Warren Foegele Adrian Kempe Trevor Moore Vladislav Gavrikov Alex Laferriere Mikey Anderson		1 1 1) GP 1 2 2 2 2 2 2 2 2 2 2 2 2 2	1 1 1 2 2 1 1 1 1 0 0 0	1 0 A 1 1 1 1 2 0 1 1	P 3 2 2 2 2 2 1 1 1 1	0 0 Penalty +/- 3 0 0 1 2 0 0 0	2.00 5.01 Kill PIM 0 2 2 0 2 2 0 2 0 0 0	PP 0 0 0 1 0 0 0 0 0 0 0 0 0 0 0 0 0 0 0	.929 .762 1 - 7 (85.74 SH 0 0 0 0 0 0	28 21 %) GW 1 0 0 0 0 0	26 16 0 0 0 0 0 0 0 0	2 5 8 4 4 5 4 8 3 2 2	0 0 0 5% 50.0 25.0 20.0 25.0 25.0 0.0 50.0	60:00 59:55 TOI/G 16:20 19:14 19:03 16:37 20:00 17:59 24:00 17:21 19:02
Kevin Lankinen Thatcher Demko Power Play Kings Head-to- Skater Alex Turcotte Quinton Byfield Kevin Fiala Warren Foegele Adrian Kempe Trevor Moore Vladislav Gavrikov Alex Laferriere Mikey Anderson Brandt Clarke		1 1 1) GP 1 2 2 2 2 2 2 2 2 2 2 2 2 2 2 2 2 2 2	1 1 1 2 2 1 1 1 1 0 0 0 0	1 0 1 1 1 1 1 2 0 1 1 1	P 3 2 2 2 1 1 1 1 1	0 0 Penalty +/- 3 0 0 1 2 0 0 0 0	2.00 5.01 Kill PIM 0 2 2 0 2 2 0 4	PP 0 0 0 1 1 0 0 0 0 0 0 0 0 0 0 0 0 0 0	.929 .762 1 - 7 (85.74 SH 0 0 0 0 0 0 0 0	28 21 %) GW 1 0 0 0 0 0 0 0	26 16 0 0 0 0 0 0 0 0 0 0	2 5 8 4 4 5 4 8 3 2 2 0	5% 50.0 25.0 20.0 25.0 12.5 0.0 50.0 0.0	60:00 59:55 TOI/G 16:20 19:14 19:03 16:37 20:00 17:59 24:00 17:21 19:02 17:30
Kevin Lankinen Thatcher Demko Power Play Kings Head-to- Skater Alex Turcotte Quinton Byfield Kevin Fiala Warren Foegele Adrian Kempe Trevor Moore Vladislav Gavrikov Alex Laferriere Mikey Anderson Brandt Clarke Phillip Danault		1 1 1) GP 1 2 2 2 2 2 2 2 1 1 2 2 2 2 2 2 2 2 2	1 1 1 2 2 1 1 1 1 0 0 0 0 0	1 0 1 1 1 1 2 0 1 1 1 1	P 3 2 2 2 1 1 1 1 1 1	0 0 Penalty +/- 3 0 0 1 2 0 0 0 1 1 1 1	2.00 5.01 Kill PIM 0 2 2 0 2 0 4 0	PP 0 0 0 1 1 0 0 0 0 0 0 0 0 0 0 0 0 0 0	.929 .762 1 - 7 (85.74 SH 0 0 0 0 0 0 0 0 0	28 21 %) GW 1 0 0 0 0 0 0 0 0	26 16 0 0 0 0 0 0 0 0 0 0 0 0 0 0 0 0 0 0	2 5 8 4 4 5 4 8 3 2 2 0 2 6	\$% 50.0 25.0 20.0 25.0 12.5 0.0 50.0 0.0 0.0	60:00 59:55 TOI/G 16:20 19:14 19:03 16:37 20:00 17:59 24:00 17:21 19:02 17:30 18:25
Kevin Lankinen Thatcher Demko Power Play Kings Head-to- Skater Alex Turcotte Quinton Byfield Kevin Fiala Warren Foegele Adrian Kempe Trevor Moore Vladislav Gavrikov Alex Laferriere Mikey Anderson Brandt Clarke Phillip Danault Joel Edmundson		1 1 1) GP 1 2 2 2 2 2 2 2 2 2 2 2 2 2 2 2 2 2 2	1 1 1 2 2 1 1 1 1 0 0 0 0 0 0	1 0 1 1 1 1 2 0 1 1 1 1 1 1	0 1 1 3 2 2 2 2 2 2 1 1 1 1 1 1	0 0 Penalty +/- 3 0 0 1 2 0 0 0 1 1 1 1 1	2.00 5.01 KIII PIM 0 2 2 0 2 2 0 4 0 0	PP 0 0 0 1 1 0 0 0 0 0 0 0 0 0 0 0 0 0 0	.929 .762 1 - 7 (85.74 8H 0 0 0 0 0 0 0 0 0 0	28 21 %) GW 1 0 0 0 0 0 0 0 0 0	26 16 0 0 0 0 0 0 0 0 0 0 0 0 0 0 0 0 0 0	2 5 8 4 4 5 4 8 3 2 2 0 2 6	\$% 50.0 25.0 20.0 25.0 12.5 0.0 50.0 0.0 0.0 0.0	60:00 59:55 TOI/G 16:20 19:14 19:03 16:37 20:00 17:59 24:00 17:21 19:02 17:30 18:25 19:58
Kevin Lankinen Thatcher Demko Power Play Kings Head-to- Skater Alex Turcotte Quinton Byfield Kevin Fiala Warren Foegele Adrian Kempe Trevor Moore Vladislav Gavrikov Alex Laferriere Mikey Anderson Brandt Clarke Phillip Danault Joel Edmundson Anze Kopitar		1 1 1) GP 1 2 2 2 2 2 2 2 2 2 2 2 2 2 2 2 2 2 2	1 1 1 2 2 1 1 1 1 0 0 0 0 0 0	1 0 1 1 1 1 2 0 1 1 1 1 1 1 1 1 1 1 1 1	0 1 1 3 2 2 2 2 2 1 1 1 1 1 1	0 0 Penalty +/- 3 0 0 1 2 0 0 1 1 1 1 1	2.00 5.01 KIII PIM 0 2 2 0 2 2 0 4 0 0 0 0	PP 0 0 0 0 0 0 0 0 0 0 0 0 0 0 0 0 0 0	.929 .762 1 - 7 (85.74 SH 0 0 0 0 0 0 0 0 0 0 0 0	28 21 %) GW 1 0 0 0 0 0 0 0 0 0 0	26 16 0 0 0 0 0 0 0 0 0 0 0 0 0 0 0 0 0 0	2 5 8 4 4 5 4 8 3 2 2 0 2 6 1	\$% 50.0 25.0 20.0 25.0 12.5 0.0 50.0 0.0 0.0 0.0 0.0	TOI/G 16:20 19:14 19:03 16:37 20:00 17:59 24:00 17:21 19:02 17:30 18:25 19:58 20:00
Kevin Lankinen Thatcher Demko Power Play Kings Head-to- Skater Alex Turcotte Quinton Byfield Kevin Fiala Warren Foegele Adrian Kempe Trevor Moore Vladislav Gavrikov Alex Laferriere Mikey Anderson Brandt Clarke Phillip Danault Joel Edmundson Anze Kopitar Samuel Helenius		1 1 1 1) GP 1 2 2 2 2 2 2 2 2 2 2 2 2 2 2 2 2 2 2	1 1 1 2 2 1 1 1 1 0 0 0 0 0 0 0	1 0 1 1 1 1 2 0 1 1 1 1 1 1 1 1 1 1 1 1	0 1 1 3 2 2 2 2 2 1 1 1 1 1 1 1 1	0 0 Penalty +/- 3 0 0 1 2 0 0 1 1 1 1 1 0	2.00 5.01 Kill PIM 0 2 2 0 2 0 4 0 0 0 0 0	PP 0 0 0 0 0 0 0 0 0 0 0 0 0 0 0 0 0 0	.929 .762 1 - 7 (85.74 SH 0 0 0 0 0 0 0 0 0 0 0 0 0	28 21 %) GW 1 0 0 0 0 0 0 0 0 0 0 0	26 16 0 0 0 0 0 0 0 0 0 0 0 0 0 0 0 0 0 0	2 5 8 4 4 5 4 8 3 2 2 0 2 6 1 1	\$% 50.0 25.0 20.0 25.0 50.0 0.0 0.0 0.0 0.0 0.0 0.0 0.0	60:00 59:55 TOI/G 16:20 19:14 19:03 16:37 20:00 17:59 24:00 17:21 19:02 17:30 18:25 19:58 20:00 8:31
Kevin Lankinen Thatcher Demko Power Play Kings Head-to- Skater Alex Turcotte Quinton Byfield Kevin Fiala Warren Foegele Adrian Kempe Trevor Moore Vladislav Gavrikov Alex Laferriere Mikey Anderson Brandt Clarke Phillip Danault Joel Edmundson Anze Kopitar Samuel Helenius Andre Lee		1 1 1) GP 1 2 2 2 2 2 2 2 2 2 2 2 2 2 2 2 2 2 2	1 1 1 2 2 1 1 1 1 0 0 0 0 0 0 0 0	1 0 1 1 1 1 2 0 1 1 1 1 1 1 1 1 1 1 1 1	P 3 2 2 2 2 1 1 1 1 1 0 0	0 0 Penalty +/- 3 0 0 0 1 2 0 0 0 1 1 1 1 1 1 1	2.00 5.01 Kill PIM 0 2 2 0 2 2 0 0 4 0 0 0 0 0	PP 0 0 0 1 1 0 0 0 0 0 0 0 0 0 0 0 0 0 0	.929 .762 1 - 7 (85.74 SH 0 0 0 0 0 0 0 0 0 0 0 0 0 0 0	28 21 %) GW 1 0 0 0 0 0 0 0 0 0 0 0 0 0	26 16 0 0 0 0 0 0 0 0 0 0 0 0 0 0 0 0 0 0	2 5 5 4 4 5 4 8 3 2 2 0 2 6 1 1 0 0 0	\$% 50.0 25.0 20.0 25.0 12.5 0.0 50.0 0.0 0.0 0.0 0.0 0.0	TOI/G 16:20 19:14 19:03 16:37 20:00 17:59 24:00 17:21 19:02 17:30 18:25 19:58 20:00 8:31 6:58
Kevin Lankinen Thatcher Demko Power Play Kings Head-to- Skater Alex Turcotte Quinton Byfield Kevin Fiala Warren Foegele Adrian Kempe Trevor Moore Vladislav Gavrikov Alex Laferriere Mikey Anderson Brandt Clarke Phillip Danault Joel Edmundson Anze Kopitar Samuel Helenius Andre Lee Jacob Moverare		1 1 1) GP 1 2 2 2 2 2 2 2 2 2 2 2 2 2 2 2 2 2 2	1 1 1 2 2 1 1 1 0 0 0 0 0 0 0 0 0	1 0 1 1 1 1 2 0 1 1 1 1 1 1 1 1 1 0 0 0 0	P 3 2 2 2 1 1 1 1 1 0 0 0	0 0 Penalty +/- 3 0 0 0 1 2 0 0 0 1 1 1 1 1 1 1 0 0	2.00 5.01 Kill PIM 0 2 2 0 2 2 0 4 0 0 0 0 0 0 0	PP 0 0 0 1 1 0 0 0 0 0 0 0 0 0 0 0 0 0 0	.929 .762 1 - 7 (85.74 SH 0 0 0 0 0 0 0 0 0 0 0 0 0 0 0 0 0 0	28 21 %) GW 1 0 0 0 0 0 0 0 0 0 0 0 0 0 0 0 0 0 0	26 16 0 0 0 0 0 0 0 0 0 0 0 0 0 0 0 0 0 0	2 5 5 4 4 5 4 8 3 2 2 0 2 6 1 1 0 0 0 0	\$% 50.0 25.0 20.0 25.0 20.0 0.0 0.0 0.0 0.0 0.0 0.0	TOI/G 16:20 19:14 19:03 16:37 20:00 17:59 24:00 17:21 19:02 17:30 18:25 19:58 20:00 8:31 6:58 12:05
Kevin Lankinen Thatcher Demko Power Play Kings Head-to- Skater Alex Turcotte Quinton Byfield Kevin Fiala Warren Foegele Adrian Kempe Trevor Moore Vladislav Gavrikov Alex Laferriere Mikey Anderson Brandt Clarke Phillip Danault Joel Edmundson Anze Kopitar Samuel Helenius Andre Lee Jacob Moverare Akil Thomas		1 1 1 1) GP 1 2 2 2 2 2 2 2 2 2 2 2 2 2 2 2 2 2 2	1 1 1 1 2 2 1 1 1 0 0 0 0 0 0 0 0 0 0 0	1 0 0 1 1 1 1 2 0 1 1 1 1 1 1 1 1 0 0 0 0	P 3 2 2 2 1 1 1 1 1 0 0 0 0	0 0 0 Penalty +/- 3 0 0 0 1 1 2 0 0 0 1 1 1 1 1 1 1 0 - - 1 0 - - - - -	2.00 5.01 Kill PIM 0 2 2 2 0 0 4 0 0 0 0 0 0 0 0	PP 0 0 0 1 1 0 0 0 0 0 0 0 0 0 0 0 0 0 0	.929 .762 1 - 7 (85.74 SH 0 0 0 0 0 0 0 0 0 0 0 0 0 0 0 0 0 0 0	28 21 %) GW 1 0 0 0 0 0 0 0 0 0 0 0 0 0 0 0 0 0 0	26 16 16 0 0 0 0 0 0 0 0 0 0 0 0 0 0 0 0	2 5 5 4 4 5 4 8 3 2 2 0 2 6 1 1 0 0 0 0 0	\$% 50.0 25.0 20.0 25.0 20.0 25.0 0.0 0.0 0.0 0.0 0.0 0.0 0.0	TOI/G 16:20 19:14 19:03 16:37 20:00 17:59 24:00 17:21 19:02 17:30 18:25 19:58 20:00 8:31 6:58 12:05
Kevin Lankinen Thatcher Demko Power Play Kings Head-to- Skater Alex Turcotte Quinton Byfield Kevin Fiala Warren Foegele Adrian Kempe Trevor Moore Vladislav Gavrikov Alex Laferriere Mikey Anderson Brandt Clarke Phillip Danault Joel Edmundson Anze Kopitar Samuel Helenius Andre Lee Jacob Moverare Akil Thomas Kyle Burroughs		1 1 1 1 1 1 2 2 2 2 2 2 2 2 2 2 2 2 2 2	1 1 1 1 2 1 1 1 1 0 0 0 0 0 0 0 0 0 0 0	1 0 0 1 1 1 1 1 2 0 0 1 1 1 1 1 1 1 1 1	P 3 2 2 2 2 1 1 1 1 1 0 0 0 0 0	0 0 0 Penalty +/- 3 0 0 0 1 2 0 0 0 0 1 1 1 1 1 1 0 0 - - - - - - - -	2.00 5.01 Kill PIM 0 2 2 0 2 2 0 0 4 0 0 0 0 0 0 0 0 2	PP 0 0 0 1 1 0 0 0 0 0 0 0 0 0 0 0 0 0 0	.929 .762 1 - 7 (85.74 0 0 0 0 0 0 0 0 0 0 0 0 0 0 0 0 0 0 0	28 21 %) GW 1 0 0 0 0 0 0 0 0 0 0 0 0 0 0 0 0 0 0	26 16 0 0 0 0 0 0 0 0 0 0 0 0 0 0 0 0 0 0	2 5 5 4 4 5 4 8 3 2 2 0 2 6 1 1 0 0 0 0 0 0	\$% 50.0 25.0 20.0 25.0 12.5 0.0 0.0 0.0 0.0 0.0 0.0 0.0 0.0 0.0 0	60:00 59:55 TOI/G 16:20 19:14 19:03 16:37 20:00 17:59 24:00 17:21 19:02 17:30 18:25 19:58 20:00 8:31 6:58 12:05 10:03 8:16
Kevin Lankinen Thatcher Demko Power Play Kings Head-to- Skater Alex Turcotte Quinton Byfield Kevin Fiala Warren Foegele Adrian Kempe Trevor Moore Vladislav Gavrikov Alex Laferriere Mikey Anderson Brandt Clarke Phillip Danault Joel Edmundson Anze Kopitar Samuel Helenius Andre Lee Jacob Moverare Akil Thomas Kyle Burroughs Tanner Jeannot		1 1 1 1 1 1 2 2 2 2 2 2 2 2 2 2 2 2 2 2	1 1 1 2 2 1 1 1 1 0 0 0 0 0 0 0 0 0 0 0	1 0 1 1 1 1 1 2 0 0 1 1 1 1 1 1 1 1 0 0 0 0	P 3 2 2 2 2 1 1 1 1 1 0 0 0 0 0 0	0 0 0 Penalty +/- 3 0 0 1 2 0 0 1 1 1 1 0 -1 0 -2 0 1	2.00 5.01 Kill PIM 0 2 2 0 2 0 0 4 0 0 0 0 0 0 0 2 2 2 2 2 2	PP 0 0 0 0 0 0 0 0 0 0 0 0 0 0 0 0 0 0	.929 .762 1 - 7 (85.74 SH 0 0 0 0 0 0 0 0 0 0 0 0 0 0 0 0 0 0 0	28 21 %) GW 1 0 0 0 0 0 0 0 0 0 0 0 0 0 0 0 0 0 0	26 16 0 0 0 0 0 0 0 0 0 0 0 0 0 0 0 0 0 0	2 5 8 4 4 5 4 8 3 2 2 0 0 2 6 1 1 0 0 0 0 0 0 0 0 0 0 0 0 0 0 0 0 0	\$% 50.0 25.0 20.0 25.0 20.0 0.0 0.0 0.0 0.0 0.0 0.0 0.0 0.0	60:00 59:55 TOI/G 16:20 19:14 19:03 16:37 20:00 17:59 24:00 17:21 19:02 17:30 18:25 19:58 20:00 8:31 6:58 12:05 10:03 8:16 5:47
Kevin Lankinen Thatcher Demko Power Play Kings Head-to- Skater Alex Turcotte Quinton Byfield Kevin Fiala Warren Foegele Adrian Kempe Trevor Moore Vladislav Gavrikov Alex Laferriere Mikey Anderson Brandt Clarke Phillip Danault Joel Edmundson Anze Kopitar Samuel Helenius Andre Lee Jacob Moverare Akil Thomas Kyle Burroughs Tanner Jeannot Trevor Lewis		1 1 1 1 1 1 2 2 2 2 2 2 2 2 2 2 2 2 2 2	1 1 1 2 2 1 1 1 1 0 0 0 0 0 0 0 0 0 0 0	1 0 1 1 1 1 1 2 0 0 1 1 1 1 1 1 1 1 1 0 0 0 0	P 3 2 2 2 2 1 1 1 1 1 0 0 0 0 0 0 0	0 0 0 Penalty +/- 3 0 0 1 2 0 0 1 1 1 1 1 0 -1 0 -2 0 1 0	2.00 5.01 Kill PIM 0 2 2 0 2 0 4 0 0 0 0 0 0 0 0 0 0 0 0 0	PP 0 0 0 1 1 0 0 0 0 0 0 0 0 0 0 0 0 0 0	.929 .762 1 - 7 (85.74 0 0 0 0 0 0 0 0 0 0 0 0 0 0 0 0 0 0 0	28 21 %) GW 1 0 0 0 0 0 0 0 0 0 0 0 0 0 0 0 0 0 0	0 OT O O O O O O O O O O O O O O O O O O	2 5 5 4 4 4 5 4 8 3 2 2 0 0 2 6 1 1 0 0 0 0 0 0 0 0 0 0 0 0 0 0 0 0 0	\$% 50.0 25.0 20.0 25.0 12.5 0.0 0.0 0.0 0.0 0.0 0.0 0.0 0.0 0.0 0	60:00 59:55 TOI/G 16:20 19:14 19:03 16:37 20:00 17:59 24:00 17:21 19:02 17:30 18:25 19:58 20:00 8:31 6:58 12:05 10:03 8:16 5:47 10:27
Kevin Lankinen Thatcher Demko Power Play Kings Head-to- Skater Alex Turcotte Quinton Byfield Kevin Fiala Warren Foegele Adrian Kempe Trevor Moore Vladislav Gavrikov Alex Laferriere Mikey Anderson Brandt Clarke Phillip Danault Joel Edmundson Anze Kopitar Samuel Helenius Andre Lee Jacob Moverare Akil Thomas Kyle Burroughs Tanner Jeannot		1 1 1 1 1 1 2 2 2 2 2 2 2 2 2 2 2 2 2 2	1 1 1 2 2 1 1 1 1 0 0 0 0 0 0 0 0 0 0 0	1 0 1 1 1 1 1 2 0 0 1 1 1 1 1 1 1 1 0 0 0 0	P 3 2 2 2 2 1 1 1 1 1 0 0 0 0 0 0	0 0 0 Penalty +/- 3 0 0 1 2 0 0 1 1 1 1 0 -1 0 -2 0 1	2.00 5.01 Kill PIM 0 2 2 0 2 0 0 4 0 0 0 0 0 0 0 2 2 2 2 2 2	PP 0 0 0 1 1 0 0 0 0 0 0 0 0 0 0 0 0 0 0	.929 .762 1 - 7 (85.74 8H 0 0 0 0 0 0 0 0 0 0 0 0 0 0 0 0 0 0	28 21 %) GW 1 0 0 0 0 0 0 0 0 0 0 0 0 0 0 0 0 0 0	26 16 0 0 0 0 0 0 0 0 0 0 0 0 0 0 0 0 0 0	2 5 8 4 4 5 4 8 3 2 2 0 0 2 6 1 1 0 0 0 0 0 0 0 0 0 0 0 0 0 0 0 0 0	\$% 50.0 25.0 20.0 25.0 20.0 0.0 0.0 0.0 0.0 0.0 0.0 0.0 0.0	60:00 59:55 TOI/G 16:20 19:14 19:03 16:37 20:00 17:59 24:00 17:21 19:02 17:30 18:25 19:58 20:00 8:31 6:58 12:05 10:03 8:16 5:47

0

Penalty Kill

2.03

.930

1 - 8 (87.5%)

43

40

0

118:01





Vancouver Canucks @ Los Angeles Kings Career vs. Opponent

Skater	GP	G	Α	Р	+/-	PIM	PP	SH	GW	OT	S	S%	TOI/G
Mikey Anderson	10	0	2	2	4	4	0	0	0	0	13	0.0	21:02
Kyle Burroughs	6	0	0	0	-7	4	0	0	0	0	5	0.0	16:22
Quinton Byfield	10	1	4	5	0	10	0	0	0	0	13	7.7	17:19
Brandt Clarke	4	1	1	2	2	4	0	0	0	0	4	25.0	12:18
Phillip Danault	30	2	13	15	13	16	0	0	0	0	48	4.2	16:50
Drew Doughty	58	8	20	28	-15	60	4	0	1	0	114	7.0	26:11
Joel Edmundson	28	4	4	8	15	15	0	0	0	0	40	10.0	18:47
Kevin Fiala	19	11	6	17	2	2	3	0	3	0	44	25.0	16:40
Warren Foegele	16	3	5	8	-1	4	1	0	0	0	41	7.3	14:08
Vladislav Gavrikov	15	3	6	9	8	8	0	0	1	1	21	14.3	21:26
Tanner Jeannot	9	1	0	1	-3	49	0	0	0	0	15	6.7	12:12
Adrian Kempe	24	6	10	16	1	17	2	1	0	0	64	9.4	16:41
Anze Kopitar	69	17	44	61	12	8	4	0	5	2	153	11.1	21:00
Alex Laferriere	5	1	1	2	-1	2	0	0	0	0	7	14.3	14:44
Trevor Lewis	58	2	8	10	2	17	1	0	0	0	87	2.3	12:41
Trevor Moore	14	4	4	8	5	6	0	0	0	0	30	13.3	15:33
Jacob Moverare	4	0	0	0	0	0	0	0	0	0	1	0.0	11:01
Jordan Spence	8	0	2	2	8	0	0	0	0	0	12	0.0	16:12
Akil Thomas	2	0	0	0	-2	0	0	0	0	0	1	0.0	10:43
Alex Turcotte	4	2	1	3	3	0	0	0	1	0	8	25.0	13:35
Goaltender	GP	GS	W	L	ОТ	GA	Α	SV%	SA	SV	GA	SO	TOI
Darcy Kuemper	24	23	14	7	2	2.2	6	.923	676	624	53	1	1404:31
David Rittich	11	10	5	3	2	2.6	6	.899	247	222	25	1	563:53

014	0.0		_			DII 4		011	0147	OT		00/	TO!/O
Skater	GP	G	Α	Р	+/-	PIM	PP	SH	GW	ОТ	S	S%	TOI/G
Nils Aman	6	0	0	0	-3	0	0	0	0	0	3	0.0	12:21
Arshdeep Bains	1	0	0	0	0	2	0	0	0	0	0	-	13:40
Teddy Blueger	10	2	1	3	-5	2	0	1	0	0	11	18.2	14:26
Brock Boeser	22	17	6	23	-2	12	8	0	4	1	71	23.9	17:45
Filip Chytil	8	1	6	7	6	2	0	0	0	0	18	5.6	13:43
Jake DeBrusk	11	5	3	8	4	6	0	0	1	0	29	17.2	15:43
Derek Forbort	7	0	2	2	2	6	0	0	0	0	4	0.0	19:30
Conor Garland	25	4	10	14	1	4	1	0	1	0	48	8.3	16:38
Nils Hoglander	9	0	1	1	0	2	0	0	0	0	15	0.0	14:09
Filip Hronek	12	1	7	8	-6	20	0	0	0	0	22	4.5	22:59
Quinn Hughes	17	3	14	17	1	4	1	0	1	0	32	9.4	24:22
Dakota Joshua	10	1	0	1	-2	14	0	0	0	0	10	10.0	11:21
Noah Juulsen	4	0	0	0	-2	2	0	0	0	0	6	0.0	17:44
Vittorio Mancini	1	0	1	1	-3	0	0	0	0	0	0	-	14:56
Tyler Myers	29	2	1	3	-11	34	0	0	1	0	37	5.4	20:44
Drew O'Connor	5	0	0	0	-2	0	0	0	0	0	8	0.0	13:00
Elias Pettersson	-	-	-	-	-	-	-	-	-	-	-	-	-
Elias Pettersson	20	9	12	21	5	0	3	0	3	0	49	18.4	19:14
Marcus Pettersson	13	0	3	3	-1	9	0	0	0	0	11	0.0	17:47
Kiefer Sherwood	11	1	1	2	-3	6	0	0	1	0	9	11.1	11:30
Carson Soucy	23	0	4	4	5	24	0	0	0	0	20	0.0	15:24
Pius Suter	10	0	2	2	-3	0	0	0	0	0	12	0.0	15:27
Goaltender	GP	GS	W	L	ОТ	GA	Α	SV%	SA	SV	GA	so	TOI
Kevin Lankinen	3	2	2	0	0	1.3	5	.946	56	53	3	0	132:51
Arturs Silovs	-	-	-	-	-	-		-	-	-	-	-	-



Alex Turcotte



Vancouver Canucks @ Los Angeles Kings Career vs. Opposing Goaltenders

Kings Career vs. Opposi	ng Goaltenders Sta	ats					
		vs. Kevin La	ankinen (#32)			Shootout	
Skater	GP	G	S	S%	G	S	S%
Mikey Anderson	2	1	1	100.0	-	-	-
Kyle Burroughs	2	0	1	0.0	-	-	-
Quinton Byfield	3	1	5	20.0	-	-	-
Brandt Clarke	1	0	1	0.0	-	-	-
Phillip Danault	3	0	7	0.0	-	-	-
Drew Doughty	1	0	0	-	-	-	-
Joel Edmundson	1	0	1	0.0	-	-	-
Kevin Fiala	4	1	8	12.5	-	-	-
Warren Foegele	10	4	22	18.2	-	-	-
Vladislav Gavrikov	11	1	16	6.3	-	-	-
Tanner Jeannot	4	1	2	50.0	-	-	-
Adrian Kempe	3	0	8	0.0	0	1	0.0
Anze Kopitar	3	0	3	0.0	-	-	-
Alex Laferriere	1	0	2	0.0	-	-	-
Trevor Lewis	3	0	0	-	-	-	-
Trevor Moore	3	0	4	0.0	-	-	-
Jacob Moverare	1	0	0	-	-	-	-
Jordan Spence	2	0	2	0.0	-	-	-
Akil Thomas	1	0	0	-	-	-	-
Alex Turcotte	-	-	-	-	-	-	-
		vs. Arturs	Silovs (#31)			Shootout	
Skater	GP	G	`s´	S%	G	S	S%
Mikey Anderson	-	-	-	-	-	-	-
Kyle Burroughs	-	-	-	-	-	-	-
Quinton Byfield	-	-	-	-	-	-	-
Brandt Clarke	-	-	-	-	-	-	-
Phillip Danault	-	-	-	-	-	-	_
Drew Doughty	-	-	-	-	-	-	-
Joel Edmundson	-	-	-	-	-	-	-
Kevin Fiala	-	-	-	-	-	-	-
Warren Foegele	-	-	-	-	-	-	-
Vladislav Gavrikov	_	-	-	-	-	-	_
Tanner Jeannot	-	-	-	-	-	-	-
Adrian Kempe	-	-	-	-	-	-	-
Anze Kopitar	-	-	-	-	-	-	-
Alex Laferriere	-	-	-	-	_	-	_
Trevor Lewis	-	-	-	-	-	-	-
Trevor Moore	-	-	-	-	_	-	_
Jacob Moverare	-	-	-	-	_	-	_
Jordan Spence	-	-	-	-	_	-	_
Akil Thomas	-	-	_	-	_	-	_

		vs. Darcy K	uemper (#35)			Shootout	
Skater	GP	G	S	S%	G	S	S%
Nils Aman	3	0	2	0.0	-	-	-
Arshdeep Bains	-	-	-	-	-	-	-
Teddy Blueger	6	0	6	0.0	-	-	-
Brock Boeser	14	3	35	8.6	-	-	-
Filip Chytil	8	2	19	10.5	-	-	_
lake DeBrusk	8	4	21	19.0	-	-	-
Derek Forbort	13	0	9	0.0	-	-	_
Conor Garland	8	3	18	16.7	_	-	_
Nils Hoglander	7	3	14	21.4	-	-	_
Filip Hronek	7	1	10	10.0		_	_
Quinn Hughes	9	2	23	8.7			_
Dakota Joshua	4	0	4	0.0	_	_	
loah Juulsen	2	0	1	0.0			
/ittorio Mancini	1	0	0	-			
Fyler Myers	<u></u>	0	11	0.0			
Drew O'Connor	4	0	3	0.0		<u> </u>	
Elias Pettersson	11	1	20			<u> </u>	
	-		- 20	5.0		<u> </u>	
Elias Pettersson		-			-	-	-
Marcus Pettersson	5	0	14	0.0	-	-	-
Kiefer Sherwood	2	0	3 -	0.0	-	-	-
Carson Soucy	8	0	7	0.0	-	-	-
Pius Suter	6	2	7	28.6	-		-
n			Rittich (#31)		_	Shootout	
Skater	GP	G	S	S%	G	S	S%
lils Aman	-	-	-	-	-	-	-
Arshdeep Bains	-	-	-	-	-	-	-
Teddy Blueger	3	0	2	0.0	-	-	-
Brock Boeser	11	3	32	9.4	0	1	0.0
Filip Chytil	2	0	8	0.0	-	-	-
Jake DeBrusk	4	0	6	0.0	-	-	-
Derek Forbort	8	1	13	7.7	-	-	-
Conor Garland	3	0	10	0.0	-	-	-
Nils Hoglander	4	1	4	25.0	-	-	-
Filip Hronek	2	0	4	0.0	-	-	-
Quinn Hughes	8	1	16	6.3	-	-	-
Dakota Joshua	3	0	4	0.0	-	-	-
loah Juulsen	1	0	0	-	-	-	-
/ittorio Mancini	-	-	-	-	-	-	-
yler Myers	10	2	16	12.5	-	-	-
Prew O'Connor	2		3	33.3	-	-	-
Elias Pettersson	8	2	14	14.3	1	1	100.0
	-	-	-	-	-	-	-
Elias Pettersson		0	4	0.0	-	_	-
Elias Pettersson Marcus Pettersson	4	0	<u>4</u> 1	0.0			-
Elias Pettersson Marcus Pettersson Kiefer Sherwood Carson Soucy		0 0 0	1 4	0.0 0.0 0.0	- - -		<u> </u>

									- Oven	time, ** = S	1100tout, + -	Sellout
#	Date	Team	W-L-OT	Record	GF-GA	Scorers	W Goal	PP	PK	SF-SA	W-L Gltdr.	Attend.
1	10/10/2024	@ Buffalo Sabres	W	1-0-0	3-1	11,11p,11	11	1-5	5-5	23-33	35 / 1	19070+
2	10/12/2024	@ Boston Bruins	0*	1-0-1	1-2	12	88	0-5	5-5	34-26	1 / 35	17850+
3	10/14/2024	@ Ottawa Senators	O*	1-0-2	7-8	22p,61,9p,14,22p,14,10	9	3-5	2-6	26-41	40 / 35	16788
4	10/16/2024	@ Toronto Maple Leafs	L	1-1-2	2-6	15,22	74	0-4	2-4	34-26	41 / 31	18852+
5	10/17/2024	@ Montréal Canadiens	W	2-1-2	4-1	44,14,5,9s	14	0-2	5-5	32-27	31 / 35	21105+
6	10/20/2024	@ Anaheim Ducks	W	3-1-2	4-1	9,14,22,44	14	0-2	3-3	36-14	31 / 1	16098
7	10/22/2024	@ Vegas Golden Knights	L	3-2-2	1-6	37	61	0-4	0-2	35-30	35 / 31	17767+
8	10/24/2024	San Jose Sharks	W	4-2-2	3-2	21,37,37	37	0-2	4-6	30-26	31 / 29	18146+
9	10/26/2024	Utah Hockey Club	W	5-2-2	3-2	92p,6,6	6	1-3	3-3	23-26	35 / 39	15116
10	10/29/2024	@ San Jose Sharks	L	5-3-2	2-4	26,14	73	0-6	4-4	28-21	41 / 31	10818
11	10/30/2024	Vegas Golden Knights	W	6-3-2	6-3	37,9,14,11,22p,6	11	1-1	2-3	27-26	35 / 35	15007
12	11/02/2024	Chicago Blackhawks	0**	6-3-3	3-4	14p,14,24	8	1-3	2-2	40-21	34 / 35	17314
13	11/04/2024	@ Nashville Predators	W	7-3-3	3-0	11,22,9	11	0-4	3-3	27-16	35 / 74	17168+
14	11/05/2024	@ Minnesota Wild	W	8-3-3	5-1	37,22p,61,55,61	22	1-1	4-4	28-24	31 / 32	17617
15	11/07/2024	Vancouver Canucks	L	8-4-3	2-4	55,84	43	0-4	2-3	28-23	32 / 35	17855
16	11/09/2024	Columbus Blue Jackets	W	9-4-3	5-2	84,37,12s,14,92p	12	1-4	2-3	23-26	31 / 90	18145+
17	11/11/2024	@ Calgary Flames	L	9-5-3	1-3	12	10	0-1	2-2	29-28	32 / 35	16920
18	11/13/2024	@ Colorado Avalanche	L	9-6-3	2-4	9,9	96	0-1	3-3	15-26	40 / 31	18059+
19	11/16/2024	Detroit Red Wings	W	10-6-3	4-1	44,10,9,9	10	0-1	0-0	41-18	31 / 39	18145+
20	11/20/2024	Buffalo Sabres	L	10-7-3	0-1		17	0-5	2-3	23-19	1/31	16778
21	11/23/2024	Seattle Kraken	W	11-7-3	2-1	9,55p	55	1-1	3-3	21-20	31 / 35	18145+
22	11/25/2024	@ San Jose Sharks	L	11-8-3	2-7	92,11	71	0-2	4-6	24-21	30 / 31	10713
23	11/27/2024	Winnipeg Jets	W	12-8-3	4-1	11p,24,22,9	24	1-2	2-3	33-14	31 / 37	17395
24	11/29/2024	@ Anaheim Ducks	W	13-8-3	2-1	15,14	14	0-2	3-3	18-31	1 / 36	17174+
25	11/30/2024	Ottawa Senators	W	14-8-3	5-2	14,22,11,9p,12	11	1-3	1-1	27-22	31 / 31	16808
26	12/04/2024	Dallas Stars	W	15-8-3	3-2	10,6,37	37	0-2	1-2	17-28	31 / 29	15010
27	12/07/2024	Minnesota Wild	W	16-8-3	4-1	9,14p,12,12	14	1-2	2-2	34-23	35 / 29	18145+
28	12/10/2024	@ New York Islanders	W	17-8-3	3-1	9,22,44	22	0-1	3-3	30-20	35 / 30	15402
29	12/12/2024	@ New Jersey Devils	L	17-9-3	1-3	21	86	0-1	1-1	14-26	25 / 31	15051
30	12/14/2024	@ New York Rangers	W	18-9-3	5-1	15,37,55,9,24	37	0-3	3-3	32-32	35 / 31	18006+
31	12/17/2024	@ Pittsburgh Penguins	O* W	18-9-4	2-3	9,15	67	0-3 0-1	3-3	31-31	39 / 35	15011
32	12/19/2024	@ Philadelphia Flyers	VV 	19-9-4	7-3	22,10,11,37,11,55,22	37		2-2	27-26	35 / 35	18551
33 34	12/21/2024 12/22/2024	@ Nashville Predators	L	19-9-5 19-10-5	2-3 1-3	55,14 22p	37 13	0-1 1-1	2-2 0-1	24-26	29 / 35 48 / 31	17159+ 18573+
35		@ Washington Capitals	W*	20-10-5	4-3	55,37,10,55	55	0-1		26-21	35 / 74	18145
36	12/28/2024 12/29/2024	Edmonton Oilers Philadelphia Flyers	W	21-10-5	5-4	22,9,37,11,11p	11	1-1	1-2 1-1	29-27 20-21	31 / 35	18145+
37	01/01/2025	New Jersey Devils	W	22-10-5	3-0	47,55,9	47	0-3	6-6	24-33	35 / 34	18145+
38	01/04/2025	Tampa Bay Lightning	W	23-10-5	2-1	44,9	9	0-3	2-2	21-34	35 / 88	18145+
39	01/10/2025	@ Winnipeg Jets	W*	24-10-5	2-1	15,9	9	0-1	1-2	23-19	35 / 66	14218
40	01/10/2025	@ Calgary Flames	L	24-10-5	1-2	43	10	0-3	3-4	32-18	32 / 31	18446
41	01/13/2025	@ Edmonton Oilers	L	24-11-5	0-1	43	97	0-3	2-2	30-30	74 / 35	18347+
42	01/16/2025	@ Vancouver Canucks	W	25-12-5	5-1	15,15,9,22p,37	15	1-3	5-5	21-21	35 / 35	18913+
43	01/18/2025	@ Seattle Kraken	L	25-12-5	2-4	9p,21	9	1-2	3-3	30-22	35 / 35	17151+
44	01/20/2025	Pittsburgh Penguins	L	25-14-5	1-5	9p	87	1-3	0-1	26-32	39 / 31	18145+
45	01/22/2025	Florida Panthers	W	26-14-5	2-1	79,9	9	0-2	1-2	28-28	35 / 30	15090
46	01/25/2025	@ Columbus Blue Jackets	O*	26-14-6	2-3	24,55	86	0-1	1-1	33-24	90 / 35	18919+
47	01/27/2025	@ Detroit Red Wings	L	26-15-6	2-5	22,55	85	0-1	2-3	25-28	39 / 35	17450
48	01/29/2025	@ Florida Panthers	L	26-16-6	0-3	22,00	9	0-2	3-4	29-39	72 / 35	19515+
49	01/30/2025	@ Tampa Bay Lightning	L	26-17-6	0-3		38	0-1	2-2	28-33	88 / 31	19092+
50	02/01/2025	@ Carolina Hurricanes	W	27-17-6	4-2	24,12,22,22	22	0-1	3-3	26-28	35 / 31	18977+
51	02/05/2025	Montréal Canadiens	W	28-17-6	6-3	84,37,92,22,22,12	22	0-2	3-3	37-21	35 / 75	15584
52	02/07/2025	Dallas Stars	W**	29-17-6	5-4	37,22,14,11	9	0-1	1-1	37-30	31 / 29	18145+
53	02/08/2025	Anaheim Ducks	0**	29-17-7	1-2	9	11	0-3	2-2	45-26	1 / 31	18145+
54	02/22/2025	Utah Hockey Club	W	30-17-7	5-3	8,22p,14,61,44	61	1-2	0-2	26-28	35 / 39	18145+
55	02/24/2025	Vegas Golden Knights	W	31-17-7	5-2	12p,12,37,6,22	37	1-3	2-2	19-23	35 / 35	18145+
56	02/26/2025	Vancouver Canucks				p. 7 - 7 - 7						
57	02/28/2025	@ Dallas Stars										
58	03/01/2025	@ St. Louis Blues										
59	03/03/2025	@ Chicago Blackhawks										
60	03/05/2025	St. Louis Blues										
61	03/08/2025	St. Louis Blues										
62	03/09/2025	@ Vegas Golden Knights										
63	03/11/2025	New York Islanders										
64	03/13/2025	Washington Capitals										
65	03/15/2025	Nashville Predators										
66	03/17/2025	@ Minnesota Wild										
67	03/20/2025	@ Chicago Blackhawks										
68	03/22/2025	Carolina Hurricanes										
69	03/23/2025	Boston Bruins										
70	03/25/2025	New York Rangers										
71	03/27/2025	@ Colorado Avalanche										
72	03/29/2025	Toronto Maple Leafs										
73	03/30/2025	San Jose Sharks										
74	04/01/2025	Winnipeg Jets										
75	04/03/2025	@ Utah Hockey Club										
76	04/05/2025	Edmonton Oilers										
77	04/07/2025	Seattle Kraken										
78	04/10/2025	Anaheim Ducks										
79	04/12/2025	Colorado Avalanche										
80	04/14/2025	@ Edmonton Oilers										
31	04/15/2025	@ Seattle Kraken										
		Calgary Flames										



Skaters: Goals-Assists (Game-Winning), Shots / (+/-), TOI

Date	Орр.	EDMUNDSON #6	BURROUGHS #7	DOUGHTY #8	KEMPE # 9	JEANNOT # 10	KOPITAR #11	MOORE # 12
Oct 10	@ BUF	0-1,1/2 20:36	0-0,0/0 09:25	DNP	0-1,0/2 18:49	0-0,0/0 11:23	3-0(W),4/2 19:00	0-0,2/-1 18:01
Oct 12	@ BOS	0-0,1/0 19:58	0-0,1/0 16:26	DNP	0-0,3/-2 20:02	0-0,0/0 11:41	0-0,0/-1 21:02	1-0,7/0 19:07
ct 14	@ OTT	0-0,2/-1 22:52	0-1,0/2 15:02	DNP	1-1,3/3 20:18	1-0,1/1 10:59	0-3,0/2 20:45	0-0,2/0 17:56
ct 16	@ TOR	DNP	0-0,0/0 18:18	DNP	0-0,4/-1 17:11	0-0,0/0 14:29	0-0,3/-1 17:12	0-0,1/-1 15:32
ct 17	@ MTL	DNP	DNP	DNP	1-1,4/2 17:52	0-0,0/0 08:20	0-1,1/2 18:58	0-0,4/0 16:44
ct 20	@ ANA	0-0,2/2 20:13	DNP	DNP	1-0,1/0 16:31	0-0,4/0 11:22	0-1,0/0 17:42	0-0,3/2 16:35
ct 22	@ VGK	0-1,3/-2 16:22	DNP	DNP	0-0,2/0 17:34	0-0,3/-1 12:29	0-0,0/0 18:55	0-0,2/-2 17:03
ct 24	Vs SJS	0-0,1/0 24:04	0-0,1/0 13:13	DNP	0-0,2/0 18:23	0-0,2/0 09:03	0-0,1/0 19:12	0-1,1/1 15:43
ct 26	Vs UTA	2-0(W),3/0 21:19	DNP	DNP	0-2,2/1 17:51	0-0,1/0 12:04	0-1,0/1 18:06	0-0,1/-1 17:38
ct 29	@ SJS	0-0,0/-1 19:14	DNP	DNP	0-0,2/-3 18:45	0-0,1/-2 10:42	0-0,1/-3 18:48	0-1,4/0 17:43
ct 30	Vs VGK	1-0,1/2 20:23	DNP	DNP	1-1,3/2 16:21	0-0,1/0 11:17	1-2(W),1/2 16:38	0-0,0/0 17:02
ov 2	Vs CHI	0-0,1/-2 24:10	DNP	DNP	0-0,6/-2 20:27	0-0,1/0 10:23	0-1,0/-2 20:37	0-1,1/1 16:32
ov 4	@ NSH	0-0,0/2 20:05	0-0,0/0 10:56	DNP	1-1,3/2 17:09	0-0,0/0 10:20	1-0(W),1/2 17:13	0-1,4/1 15:37
ov 5	@ MIN	0-0,0/0 21:14	0-0,0/0 11:30	DNP	0-0,1/0 17:46	0-1,0/1 11:23	0-1,0/-1 17:49	0-2,0/2 14:04
ov 7	Vs VAN	0-0,1/-2 20:20	0-0,1/0 09:28	DNP	0-0,6/0 22:52	0-0,0/0 01:12	0-0,1/-1 22:14	0-1,3/0 18:11
ov 9	Vs CBJ	0-1.0/1 21:42	DNP	DNP	0-2,1/1 17:44	DNP	0-2.2/1 19:14	1-0(W),5/1 17:24
ov 11	@ CGY	0-0,1/0 20:53	DNP	DNP	0-0,3/-1 20:10	DNP	0-1,2/0 18:40	1-0,2/-1 17:31
ov 13	@ COL	0-0,1/1 22:05	DNP	DNP	2-0,4/0 19:11	DNP	0-2,1/0 19:29	0-2,0/0 18:52
ov 16	Vs DET	0-0,3/1 20:28	DNP	DNP	2-0,3/2 15:35	1-0(W),1/0 12:35	0-1,2/2 16:42	0-1,4/0 17:47
ov 20	Vs BUF	0-0,1/0 17:17	DNP	DNP	0-0,3/0 23:09	0-0,0/0 10:54	0-0,5/0 22:26	0-0,4/0 15:48
ov 23	Vs SEA	0-0,0/0 22:17	DNP	DNP	1-0,4/1 19:24	0-0,0/0 10:48	0-2,1/1 20:17	0-0,0/-1 15:55
ov 25	@ SJS	0-0,3/0 17:54	DNP	DNP	0-2,4/2 17:03	0-0,1/0 12:36	1-1,1/2 18:38	0-0,0/-1 13:33
ov 27	Vs WPG	0-1,0/1 21:23	DNP	DNP	1-1,5/1 19:28	0-0,2/0 14:38	1-1,2/1 18:26	0-0,2/0 15:25
ov 29	@ ANA	0-0,0/1 18:44	DNP	DNP	0-0,1/0 22:04	0-0,0/0 11:01	0-0,1/0 20:41	DNP
ov 30			DNP	DNP				
	Vs OTT Vs DAL	0-0,0/2 19:28 1-0,2/0 17:36		DNP	1-0,3/0 20:34 0-0,1/1 19:16	0-0,0/-1 13:28 1-1,1/1 12:29	1-1(W),2/1 20:30 0-1,0/1 20:43	1-1,3/0 16:41 0-0,2/1 20:11
ec 4			0-1,0/1 04:50					
ec 7	Vs MIN	0-0,7/1 23:26	0-0,0/-1 07:19	DNP	1-1,3/3 19:38	0-0,3/-1 11:42	0-1,1/2 19:29	2-0,2/3 18:41
ec 10	@ NYI	0-1,1/2 21:42	0-0,0/1 05:30	DNP	1-1,1/2 19:17	0-0,3/0 13:47	0-1,0/2 19:11	0-1,1/2 16:43
ec 12	@ NJD	0-0,0/0 21:29	0-0,0/0 04:26	DNP	0-0,0/-1 20:50	0-0,0/0 13:58	0-0,3/-2 20:32	0-0,0/-1 17:58
ec 14	@ NYR	0-0,1/4 19:36	0-0,0/1 07:37	DNP	1-1,6/1 17:42	0-1,1/2 13:56	0-2,1/1 18:06	DNP
ec 17	@ PIT	0-0,0/0 20:15	0-0,0/0 07:35	DNP	1-0,2/1 21:36	0-0,1/-1 16:28	0-1,1/1 20:45	DNP
ec 19	@ PHI	0-0,2/-1 19:56	0-0,0/1 09:57	DNP	0-0,4/2 18:25	1-0,1/2 15:22	2-0,2/2 18:20	DNP
ec 21	@ NSH	0-1,5/1 20:47	0-0,0/-1 04:57	DNP	0-0,2/0 19:22	0-0,0/1 14:01	0-0,1/0 18:54	DNP
ec 22	@ WSH	0-0,2/-1 21:56	0-0,0/0 05:57	DNP	0-1,1/-2 20:07	0-0,0/0 12:08	0-0,1/-2 18:42	DNP
ec 28	Vs EDM	0-0,0/0 22:29	0-0,0/-1 03:04	DNP	0-1,4/0 21:32	1-0,2/2 15:43	0-0,2/0 20:30	DNP
ec 29	Vs PHI	0-0,1/-2 21:26	0-0,0/0 03:41	DNP	1-1,3/1 23:36	0-0,0/0 09:22	2-0(W),2/1 21:17	DNP
an 1	Vs NJD	0-0,0/1 24:44	0-0,0/0 03:54	DNP	1-0,2/1 21:28	0-0,0/1 12:59	0-0,2/1 20:20	DNP
an 4	Vs TBL	0-0,1/0 14:46	DNP	DNP	1-0(W),1/0 20:52	0-0,0/0 08:30	0-0,1/0 18:12	0-0,1/0 15:35
an 10	@ WPG	DNP	0-0,0/0 03:05	DNP	1-1(W),2/2 21:16	0-0,0/0 10:00	0-1,1/2 22:02	0-0,0/0 16:17
an 11	@ CGY	DNP	0-0,0/0 04:29	DNP	0-0,5/-1 21:56	0-0,1/0 07:43	0-0,2/-1 19:26	0-0,1/0 14:35
an 13	@ EDM	0-0,0/0 19:57	0-0,0/0 02:49	DNP	0-0,6/0 20:34	0-0,0/0 11:12	0-0,2/0 20:37	0-0,2/-1 14:40
an 16	@ VAN	0-1,0/3 19:36	0-0,0/0 07:03	DNP	1-1,2/2 17:07	0-0,2/1 10:21	0-1,0/2 17:46	0-1,0/0 17:47
an 18	@ SEA	0-0,0/0 18:23	0-0,1/0 09:18	DNP	1-0,2/-2 21:20	0-0,1/-2 11:40	0-1,2/-2 21:36	0-1,1/1 16:42
an 20	Vs PIT	0-0,2/-2 19:32	0-0,1/0 09:41	DNP	1-0,6/-1 17:33	0-0,0/-2 16:11	0-1,1/-1 17:47	0-0,1/-2 16:17
an 22	Vs FLA	0-0,2/1 21:05	DNP	DNP	1-0(W),5/1 19:29	0-1,3/1 09:42	0-0,3/1 18:05	0-0,1/0 20:20
ın 25	@ CBJ	0-0,0/-1 21:02	DNP	DNP	0-0,5/1 20:28	0-0,0/0 10:23	0-0,3/1 21:19	0-0,2/0 17:09
n 27	@ DET	0-0,1/2 21:54	DNP	DNP	0-0,4/-2 20:38	0-0,0/-1 10:07	0-0,2/-2 20:58	0-0,2/-1 15:22
n 29	@ FLA	0-0,0/0 19:51	DNP	0-0,3/-2 23:51	0-0,4/-1 18:52	0-0,2/0 09:05	0-0,0/-1 16:44	0-0,2/-1 17:24
ın 30	@ TBL	0-0,2/-1 24:16	DNP	0-0,1/-2 27:43	0-0,4/-3 18:19	0-0,0/0 11:37	0-0,1/-3 17:36	0-0,3/0 17:08
b 1	@ CAR	0-0,0/2 25:49	DNP	0-1,2/0 24:16	0-0,4/0 18:42	0-0,1/-1 09:24	0-0,1/0 18:23	1-0,2/1 15:46
b 5	Vs MTL	0-0,4/2 23:09	DNP	0-0,3/1 25:16	0-0,0/-1 16:26	0-0,0/0 11:18	0-1,1/-1 16:53	1-0,5/1 16:15
eb 7	Vs DAL	0-0,1/-1 22:09	DNP	0-0,3/1 29:10	0-1,7/0 19:59	0-0,0/-1 07:39	1-0,1/0 18:15	0-1,3/1 18:16
eb 8	Vs ANA	0-0,1/-1 22:09	0-0.0/0 02:25	0-0,0/1 31:09	1-0,4/0 22:35	0-0.0/0 08:27	0-0,2/-1 22:41	0-0.2/1 19:48
	Vs UTA	0-2,2/2 21:46	DNP	1-2,1/3 21:40	0-0,2/0 17:39	0-0,1/1 10:21	0-1,0/0 17:20	0-0,2/1 19:50
eb 22								



Skaters: Goals-Assists (Game-Winning), Shots / (+/-), TOI

Date	Орр.	LAFERRIERE # 14	TURCOTTE # 15	SPENCE # 21	FIALA # 22	DANAULT # 24	THOMAS # 26	FOEGELE #37
Oct 10	@ BUF	0-1,0/1 16:43	0-0,0/-1 08:00	0-1,0/-1 21:37	0-1,1/0 17:56	0-0,2/-1 19:21	DNP	0-0,2/0 15:26
Oct 12	@ BOS	0-0,5/0 16:56	0-0,0/1 09:03	0-0,0/0 16:28	0-0,3/0 17:13	0-1,2/1 18:11	DNP	0-0,5/0 14:39
Oct 14	@ OTT	2-0,5/2 17:05	0-1,0/0 06:40	0-0,0/-1 13:31	2-0,5/-2 18:38	0-0,2/1 18:45	DNP	0-0,2/0 14:33
Oct 16	@ TOR	0-0,2/-1 14:52	1-0,3/1 14:14	DNP	1-0,4/-1 17:47	0-0,2/-1 16:21	DNP	0-0,1/-1 13:16
Oct 17	@ MTL	1-0(W),1/1 13:54	0-1,1/1 12:25	0-1,1/2 23:03	0-0,6/0 14:30	0-0,1/0 17:54	DNP	0-0,2/1 13:37
Oct 20	@ ANA	1-0(W),3/2 13:42	0-1,1/2 13:39	0-0,2/-1 18:23	1-0,5/1 17:01	0-1,1/1 16:20	DNP	0-0,2/1 16:06
Oct 22	@ VGK	0-0,3/0 17:39	0-0,2/0 15:23	0-1,1/0 19:10	0-0,0/-2 18:24	0-0,0/-1 16:36	DNP	1-0,5/0 14:40
Oct 24	Vs SJS	0-2,2/2 14:50	0-0,2/2 13:24	1-0,2/2 17:22	0-0,2/1 15:04	0-1,1/1 16:19	DNP	2-0(W),4/2 15:16
Oct 26	Vs UTA	0-0,0/0 14:21	0-0,3/0 12:25	0-0,5/0 18:01	0-1,1/-1 10:12	0-0,2/-1 18:41	DNP	0-0,1/0 14:39
Oct 29	@ SJS	1-0,2/1 15:23	0-0,1/0 13:55	0-0,0/-1 17:55	DNP	0-0,2/0 18:01	1-0,2/1 13:06	0-1,2/1 15:06
Oct 30	Vs VGK	1-0,3/1 13:55	0-0,0/1 13:21	0-0,2/0 20:16	1-1,2/0 15:07	0-0,2/0 16:49	0-0,5/0 10:14	1-0,2/2 15:08
Nov 2	Vs CHI	2-0,3/0 18:23	0-1,1/0 13:14	0-0,3/-1 16:50	0-2,4/1 20:49	1-1,5/2 20:33	0-0,1/0 10:36	0-0,1/-1 14:16
Nov 4	@ NSH	0-0,2/0 17:35	0-0,0/1 08:27	0-0,0/0 18:05	1-0,3/1 16:13	0-1,2/1 16:13	0-0,2/0 11:57	0-0,5/0 15:45
Nov 5	@ MIN	0-2,2/0 13:36	DNP	0-0.1/1 17:19	1-0(W),6/-1 18:08	0-1,0/1 15:16	0-0,2/1 12:21	1-0,2/1 14:41
Nov 7	Vs VAN	0-1,2/0 17:21	DNP	0-0,2/1 21:37	0-0,2/-1 21:30	0-1,3/0 17:37	0-0,0/-2 10:03	0-1,1/1 15:48
Nov 9	Vs CBJ	1-0,3/1 16:17	DNP	0-0,0/0 16:34	0-0,1/-1 15:36	0-1,0/0 17:57	0-1,0/1 10:11	1-1,1/1 14:42
Nov 11	@ CGY	0-0,2/0 15:37	DNP	0-0,0/0 19:29	0-0,3/-1 16:27	0-0,0/-1 14:26	0-0,2/0 10:58	0-0,1/-1 15:05
Nov 13	@ COL	0-0,2/0 15:37	DNP	0-0,0/0 19.29	0-0,3/-1 10:27	0-0,0/-1 14:20	0-0,2/0 10:38	0-0,1/-1 15:37
Nov 16	Vs DET	0-0,1/-3 13.46	0-0,0/0 09:24	0-0,1/-3 17:39	0-0,1/-1 18:00	0-1,3/1 16:33	0-0,0/0 11.09 DNP	0-0,1/-1 15:37
Nov 20	Vs DET	0-0,5/0 17:01	0-0,0/0 09.24		0-0,2/1 17:15	0-1,3/1 16.33	DNP	
			, .	0-0,2/0 14:23		,		0-0,1/0 15:26
Nov 23	Vs SEA	0-0,1/-1 12:48	0-1,2/1 11:59	0-0,0/-1 16:45	0-1,1/0 13:42	0-0,1/-1 15:41	DNP	0-0,6/0 15:16
Nov 25	@ SJS	0-0,0/-1 12:53	0-0,0/0 13:03	0-0,1/0 15:32	0-0,0/-3 16:43	0-0,2/-3 17:05	0-0,0/-1 10:32	0-1,4/0 13:18
Nov 27	Vs WPG	0-2,3/2 14:56	0-1,1/1 10:08	0-0,1/1 17:21	1-0,4/1 15:46	1-0(W),3/2 17:07	DNP	0-0,2/0 18:05
Nov 29	@ ANA	1-1(W),3/1 16:55	1-0,2/1 11:41	0-0,0/0 14:39	0-0,1/0 18:30	0-1,2/0 17:59	DNP	0-0,1/0 14:45
Nov 30	Vs OTT	1-0,2/3 18:18	0-0,0/0 11:43	0-1,0/1 18:28	1-1,3/2 20:38	0-1,2/2 17:15	DNP	0-0,3/0 17:05
Dec 4	Vs DAL	0-0,0/0 18:04	0-0,0/-1 10:53	0-0,0/2 17:20	0-0,3/0 18:34	0-0,0/0 18:05	DNP	1-1(W),4/2 17:03
Dec 7	Vs MIN	1-0(W),2/0 17:12	0-0,0/0 11:32	0-1,1/1 15:20	0-1,4/-1 18:39	0-0,2/1 16:40	DNP	0-0,5/0 18:04
Dec 10	@ NYI	0-0,2/-1 15:00	0-1,3/-1 09:44	0-0,2/0 15:34	1-0(W),4/1 19:39	0-0,3/0 19:34	DNP	0-0,1/1 16:51
Dec 12	@ NJD	0-1,1/-1 17:42	0-0,2/0 10:06	1-0,1/0 15:07	0-0,2/-1 23:00	0-1,1/0 19:06	DNP	0-0,1/0 14:52
Dec 14	@ NYR	0-0,0/0 15:43	1-1,2/1 17:07	0-0,1/1 17:46	0-0,0/1 19:53	1-0,3/1 18:27	0-1,0/1 11:55	1-1(W),5/2 17:27
Dec 17	@ PIT	0-0,4/-1 17:42	1-0,1/1 16:14	0-1,0/0 15:13	0-0,6/-2 21:12	0-0,2/-1 19:28	0-0,0/0 05:34	0-0,3/0 19:35
Dec 19	@ PHI	0-2,2/2 17:46	0-1,1/0 16:03	0-2,1/2 15:28	2-0,3/1 17:56	0-1,0/-1 18:07	0-0,1/0 10:19	1-1(W),3/2 17:43
Dec 21	@ NSH	1-0,5/0 18:27	0-0,0/0 17:21	0-0,0/-1 15:25	0-0,2/-1 19:18	0-1,0/0 18:36	0-0,1/-1 07:19	0-1,1/0 18:13
Dec 22	@ WSH	0-0,4/-1 19:20	0-0,2/-1 14:05	0-0,1/0 15:47	1-0,4/-1 18:08	DNP	0-0,2/0 14:03	0-0,0/0 17:56
Dec 28	Vs EDM	0-0,5/0 21:17	0-0,1/0 15:58	0-2,0/2 16:20	0-0,1/0 21:53	0-1,1/1 18:15	0-0,0/-1 06:06	1-2,1/2 16:37
Dec 29	Vs PHI	0-1,1/0 16:38	0-1,0/1 12:02	0-0,0/0 15:58	1-0,5/-2 20:30	0-1,1/-1 18:12	DNP	1-0,3/1 14:09
Jan 1	Vs NJD	0-0,3/1 18:02	0-0,1/0 13:46	0-1,1/1 14:56	0-0,2/0 18:52	0-1,2/1 18:39	DNP	0-1,1/1 16:51
Jan 4	Vs TBL	0-0.2/1 17:10	0-1.1/0 13:38	0-0.2/1 20:25	0-0.0/1 18:44	0-1.0/1 18:07	DNP	0-0,0/0 17:28
Jan 10	@ WPG	0-0,1/0 17:53	1-0,3/1 15:13	0-0,1/1 19:33	0-0,4/0 18:46	0-0,4/0 18:10	DNP	0-0,0/0 15:14
Jan 11	@ CGY	0-0.3/0 18:08	0-0.4/0 13:32	0-0.2/0 21:07	0-0,4/0 21:31	0-0.2/0 18:14	DNP	0-0,1/1 14:02
Jan 13	@ EDM	0-0,1/0 09:52	0-0,1/0 13:09	0-0,1/-1 16:12	0-0,4/0 21:24	0-0,0/0 17:19	DNP	0-0,5/0 18:34
Jan 16	@ VAN	DNP	2-1(W),4/3 16:20	0-0,2/0 15:32	1-1,3/1 16:36	0-0,3/1 19:12	DNP	1-0,3/0 17:26
Jan 18	@ SEA	DNP	0-0,2/-1 13:47	1-0,2/0 22:49	0-1,10/0 22:18	0-1,1/0 19:58	DNP	0-0,3/-2 15:51
Jan 20	Vs PIT	DNP	0-0,0/0 16:27	0-1.0/0 17:32	0-0,5/-1 20:21	0-0,0/-1 18:48	DNP	0-0,3/-2 13:51
Jan 22	Vs FLA	DNP	0-0,0/0 11:17	0-1,2/1 21:37	0-1,2/1 19:34	0-0,2/0 16:39	0-0,0/0 09:31	0-0,1/0 18:12
Jan 25	@ CBJ	0-1.2/0 17:11	0-0,3/0 11:52	0-1,2/1 21:57	0-2.2/-1 20:56	1-0,1/-1 16:35	DNP	0-0,3/0 16:45
Jan 25 Jan 27	@ CBJ @ DET	0-1,2/0 17:11	0-0,3/0 11:52	0-0,1/1 23.52	1-0,3/0 18:36	0-0,0/0 16:47	DNP	0-0,3/0 16.45
Jan 29	@ FLA	0-1,1/1 16.09	0-0,1/0 13.25	0-1,2/1 24.25	0-0.2/-1 16:10	0-0,0/0 16.47	0-0.0/0 08:00	0-0,1/0 14.30
				0-0,1/0 19:46	0-0,2/-1 16:10	,	0-0,0/0 08:00	
Jan 30	@ TBL	0-0,2/-1 16:26	0-0,1/-1 09:44			0-0,0/0 18:04		0-0,6/0 19:01
Feb 1	@ CAR	0-0,5/2 18:25	0-0,0/0 09:13	0-0,2/1 17:20	2-0(W),3/2 15:49	1-1,1/1 17:20	0-0,1/-1 08:15	0-0,3/1 15:28
Feb 5	Vs MTL	0-1,5/3 15:49	0-1,2/0 10:41	0-0,1/0 18:00	2-0(W),4/1 19:06	0-0,0/1 17:08	0-0,0/-1 08:47	1-1,4/2 15:05
Feb 7	Vs DAL	1-0,4/0 19:48	0-0,1/-1 09:49	0-0,1/1 18:14	1-1,4/1 23:04	0-2,4/1 20:36	0-0,0/0 06:36	1-0,3/0 16:26
Feb 8	Vs ANA	0-0,6/0 23:17	0-0,2/0 07:33	0-0,0/0 12:17	0-0,6/0 26:14	0-1,3/1 19:46	DNP	0-1,4/1 14:35
Feb 22	Vs UTA	1-0,3/1 18:23	0-0,0/0 10:12	0-1,1/1 12:19	1-1,3/1 20:14	0-2,2/1 20:58	DNP	0-0,1/1 17:21
Feb 24	Vs VGK	0-0,1/-1 19:57	0-0,0/-1 07:54	0-1,0/0 09:32	1-0,2/1 21:52	0-0,1/2 18:17	DNP	1-1(W),2/2 15:21



Skaters: Goals-Assists (Game-Winning), Shots / (+/-), TOI

Date	Орр.	MOVERARE # 43	ANDERSON # 44	LEE # 47	BYFIELD # 55	LEWIS # 61	HELENIUS # 79	JONES #82
Oct 10	@ BUF	DNP	0-0,3/0 20:14	0-0,2/0 06:26	0-1,4/0 19:14	0-0,0/0 07:53	DNP	DNP
Oct 12	@ BOS	DNP	0-0,0/-1 22:09	0-0,0/0 08:03	0-1,3/0 17:38	0-0,1/0 10:26	DNP	DNP
Oct 14	@ OTT	DNP	0-1,1/1 19:48	0-0,0/-2 07:58	0-0,0/-3 17:35	1-0,1/-1 08:07	DNP	DNP
Oct 16	@ TOR	DNP	0-0,1/-1 18:43	0-1,3/1 11:03	0-0,3/-1 15:04	0-1,1/0 12:56	DNP	0-0,1/-1 19:55
Oct 17	@ MTL	DNP	1-0,1/1 25:57	0-0,0/0 08:28	0-1,3/1 19:00	0-0,0/0 10:06	DNP	0-0,3/0 12:28
Oct 20	@ ANA	DNP	1-1,2/1 23:51	0-0,1/0 09:13	0-0,1/0 17:47	0-0,1/0 11:52	DNP	DNP
Oct 22	@ VGK	DNP	0-0,3/0 21:49	0-0,4/-1 12:13	0-0,2/-1 15:00	0-0,1/-1 11:20	DNP	DNP
Oct 24	Vs SJS	DNP	0-0,2/2 21:44	0-0,0/0 08:20	0-0,4/0 17:02	0-0,1/0 08:54	DNP	DNP
Oct 26	Vs UTA	DNP	0-0,0/-1 22:58	0-0,0/0 10:28	0-1,0/1 19:26	0-0,1/0 11:25	DNP	0-0,1/0 14:17
Oct 29	@ SJS	DNP	0-0,1/-1 20:27	0-0,2/-2 10:33	0-0,0/1 20:14	0-0,1/-1 09:57	DNP	0-0,1/0 11:27
Oct 30	Vs VGK	DNP	0-2,1/2 21:17	DNP	0-1,0/1 15:03	0-0,1/0 12:01	DNP	DNP
Nov 2	Vs CHI	DNP	0-0,2/1 23:23	DNP	0-0,3/-1 15:45	0-0,1/-1 12:40	DNP	DNP
Nov 4	@ NSH	DNP	0-0,0/1 24:05	DNP	0-0,2/0 19:05	0-1,1/1 11:27	DNP	DNP
Nov 5	@ MIN	DNP	0-0,1/2 27:01	0-1,0/1 07:59	1-1,5/2 15:39	2-0,6/2 12:30	DNP	DNP
Nov 7	Vs VAN	DNP	0-0,0/1 14:20	0-0,0/-1 06:58	1-0,3/0 19:03	0-0,0/0 09:51	DNP	DNP
Nov 9	Vs CBJ	DNP	0-0,0/2 22:20	0-0,0/0 10:35	0-0,1/1 15:24	0-0,1/1 14:31	0-1,3/1 10:13	DNP
Nov 11	@ CGY	DNP	0-0,3/-1 21:11	0-0,1/0 12:31	0-1,1/-1 16:55	0-0,3/0 13:42	0-0,1/0 10:49	DNP
Nov 13	@ COL	DNP	0-0,0/0 24:08	0-0,2/-1 10:43	0-0,1/-1 13:46	0-0,0/0 09:42	0-0,0/0 08:09	0-0,0/-1 05:56
Nov 16	Vs DET	0-0,1/1 14:50	1-0,4/1 22:14	DNP	0-0,1/0 17:13	0-2,0/2 12:37	0-1,0/0 12:15	DNP
Nov 20	Vs BUF	0-0,1/0 11:03	0-0,0/0 17:43	DNP	0-0,1/0 21:02	0-0,0/0 09:17	0-0,0/0 04:55	DNP
Nov 23	Vs SEA	0-0,0/0 11:02	0-0,1/0 25:55	DNP	1-0(W),1/0 14:56	0-0,0/0 12:05	0-0,0/0 09:33	DNP
Nov 25	@ SJS	0-0,1/-2 11:32	0-0,1/-2 26:45	DNP	0-0,1/-2 14:53	0-0,1/0 12:00	DNP	DNP
Nov 27	Vs WPG	0-0,0/0 14:04	0-0,2/1 24:03	DNP	0-0,1/0 16:58	0-0,1/1 11:51	0-0,0/0 03:53	DNP
Nov 29	@ ANA	0-0,0/-1 10:22	0-0,1/0 26:17	0-0,0/0 09:30	0-0,1/1 17:16	0-0,2/0 12:38	0-0,1/0 07:54	DNP
Nov 30	Vs OTT	0-0,1/1 14:12	0-0,1/-1 20:59	DNP	0-1,1/-1 18:13	0-0,0/0 01:14	0-0,1/0 07:08	DNP
Dec 4	Vs DAL	0-0,0/2 12:57	0-0,0/0 24:07	DNP	0-0,1/2 17:47	DNP	0-0,0/-1 06:59	DNP
Dec 7	Vs MIN	0-0,1/-1 12:10	0-1,0/2 24:22	DNP	0-0,0/0 17:08	DNP	0-0,1/-1 09:00	DNP
Dec 10	@ NYI	0-0,0/0 10:00	1-0,3/0 26:56	DNP	0-0,4/-1 18:22	DNP	0-0,1/1 07:32	DNP
Dec 12	@ NJD	0-0,0/0 13:54	0-0,1/-1 21:45	DNP	0-0,1/-1 17:06	DNP	0-0,0/0 09:34	DNP
Dec 14	@ NYR	0-0,0/-1 12:35	0-1,1/0 19:48	DNP	1-1,3/2 19:20	DNP	0-0,0/0 09:42	DNP
Dec 17	@ PIT	0-0,5/-1 10:24	0-0,0/1 23:19	DNP	0-0,2/-1 18:57	DNP	0-0,0/0 05:20	DNP
Dec 19	@ PHI	0-1,0/3 13:35	0-0,0/1 20:38	DNP	1-0,4/2 17:30	DNP	0-0,1/0 10:09	DNP
Dec 21	@ NSH	0-0,0/-1 09:51	0-0,2/1 26:53	DNP	1-0,2/1 20:02	DNP	0-0,0/-1 08:26	DNP
Dec 22	@ WSH	0-0,2/0 08:36	0-0,1/0 24:58	0-0,1/0 09:13	0-0,0/-1 22:37	DNP	0-0,1/0 14:38	DNP
Dec 28	Vs EDM	0-0,0/2 12:07	0-0,2/-1 27:18	DNP	2-1(W),5/3 20:43	DNP	0-0,2/-1 08:03	DNP
Dec 29	Vs PHI	0-1,1/2 13:41	0-0,0/0 27:20	0-0,0/-1 07:32	0-1,2/2 20:37	DNP	0-0,1/-1 09:56	DNP
Jan 1	Vs NJD	0-1,2/0 07:52	0-2,1/1 25:52	1-0(W),2/1 06:29	1-0,2/2 20:44	DNP	0-0,0/0 05:25	DNP
Jan 4	Vs TBL	0-0,1/1 13:06	1-0,5/0 25:51	DNP	0-0,1/0 18:44	0-0,2/0 10:47	DNP	DNP
Jan 10	@ WPG	0-1,0/1 19:11	0-0,1/0 24:12	DNP	0-0,4/0 20:24	0-0,0/0 10:28	DNP	DNP
Jan 11	@ CGY	1-0,1/0 12:41	0-0,2/0 24:20	DNP	0-0,2/1 20:15	0-0,0/0 08:14	DNP	DNP
Jan 13	@ EDM	0-0,1/0 10:05	0-0,1/0 26:19	DNP	0-0,2/-1 21:25	0-0,1/0 11:26	DNP	DNP
Jan 16	@ VAN	0-0,0/0 12:05	0-1,0/0 23:44	DNP	0-1,1/0 19:25	0-0,0/0 11:03	0-0,0/0 08:31	DNP
Jan 18	@ SEA	0-0,0/0 07:32	0-0,1/-2 21:52	DNP	0-0,1/-3 20:50	0-0,0/0 06:15	0-0,0/0 07:15	DNP
Jan 20	Vs PIT	0-0,2/0 14:27	0-0,0/-2 18:07	DNP	0-0,2/-2 19:46	0-0,2/-1 10:34	0-0,2/0 12:28	DNP
Jan 22	Vs FLA	0-0,0/1 10:29	0-0,1/0 25:02	DNP	0-0,1/0 20:43	0-0,0/1 09:51	1-0,1/1 06:50	DNP
Jan 25	@ CBJ	0-0,0/-1 10:00	0-0,1/-1 25:19	DNP	1-0,4/0 20:47	0-0.0/0 09:47	0-0,0/0 09:09	DNP
Jan 27	@ DET	0-0,0/-1 10:15	0-0,2/-2 21:29	DNP	1-0,2/-2 17:24	0-0,0/-1 08:40	0-0,0/0 08:58	DNP
Jan 29	@ FLA	0-0,0/0 10:02	0-0,2/0 22:01	DNP	0-0,4/0 18:29	0-0,1/0 08:41	DNP	DNP
Jan 30	@ TBL	0-0,2/0 12:37	0-0,0/0 07:57	DNP	0-0,0/-2 18:17	0-0,0/0 09:55	DNP	DNP
Feb 1	@ CAR	0-0,0/0 09:40	DNP	DNP	0-2,0/2 17:42	0-0,0/-1 11:03	DNP	DNP
Feb 5	Vs MTL	0-0,0/-1 11:13	DNP	DNP	0-3,3/3 19:15	0-0,0/-1 11:22	DNP	DNP
Feb 7	Vs DAL	0-0,0/0 11:04	DNP	DNP	0-1,2/0 20:01	0-0,0/-1 06:51	DNP	DNP
Feb 8	Vs ANA	0-0,1/0 10:22	DNP	DNP	0-0,4/0 23:52	0-0,4/-1 07:35	DNP	DNP
Feb 22	Vs UTA	0-0.1/1 12:59	1-0.2/0 21:19	DNP	0-0,0/2 19:16	1-0(W),2/1 09:57	DNP	DNP
Feb 24	Vs VGK	0-0,1/-1 12:42	0-0,0/0 19:20	DNP	0-4,3/2 20:28	0-0,0/-1 10:16	DNP	DNP
		J ∪, 12.¬2	0 0,0.0 10.20	D	0 .,0.2 20.20	0 0,00 1 10.10	2	2



Skaters: Goals-Assists (Game-Winning), Shots / (+/-), TOI

Date	Орр.	GAVRIKOV # 84	CLARKE # 92	PORTILLO #1	RITTICH #31	KUEMPER #35
Oct 10	@ BUF	0-0,1/2 22:57	0-0,1/0 17:23	DNP	DND	1/33 W 59:36
Oct 12	@ BOS	0-0,3/0 23:17	0-0,0/0 17:02	DNP	DND	2/26 O 63:07
Oct 14	@ OTT	0-0,1/0 25:48	0-3,1/0 17:35	DNP	DND	8/41 O 60:55
Oct 16	@ TOR	0-0,3/-2 22:26	0-1,1/1 19:43	DNP	4/14 L 32:22	DNP
Oct 17	@ MTL	0-2,2/1 28:00	0-0,1/0 14:46	DNP	1/27 W 60:00	DNP
Oct 20	@ ANA	0-1,1/3 23:22	0-0,6/0 16:39	DNP	1/14 W 60:00	DNP
Oct 22	@ VGK	0-0,2/0 21:18	0-0,1/-3 22:00	DNP	6/30 L 59:47	DNP
Oct 24	Vs SJS	0-0,0/1 25:21	0-1,2/1 15:13	DNP	2/26 W 60:00	DND
Oct 26	Vs UTA	0-0,1/0 21:45	1-1,1/1 18:24	DNP	DND	2/26 W 60:00
Oct 29	@ SJS	0-0,1/-2 19:46	0-1,5/1 22:50	DNP	3/20 L 58:08	DND
Oct 30	Vs VGK	0-0,0/2 24:38	0-3,2/1 18:19	DNP	DND	3/26 W 60:00
Nov 2	Vs CHI	0-0,1/1 24:29	0-0,6/-1 21:53	DNP	DND	3/21 O 63:30
Nov 4	@ NSH	0-1,1/1 23:10	0-1,1/2 18:38	DNP	DND	0/16 W 60:00
Nov 5	@ MIN	0-1,1/3 25:15	0-0,1/0 16:29	DNP	1/24 W 60:00	DND
Nov 7	Vs VAN	1-0,2/0 22:33	0-0,1/-2 20:01	DNP	DND	3/22 L 58:01
Nov 9	Vs CBJ	1-0,1/2 22:50	1-0,4/1 22:52	DNP	2/26 W 59:40	DND
Nov 11	@ CGY	0-0,0/-1 20:18	0-0,4/-1 24:18	DNP	DND	2/27 L 57:59
Nov 13	@ COL	0-0,1/0 25:52	0-0,1/0 20:12	DNP	1/5 L 14:41	2/20 44:32
Nov 16	Vs DET	0-1,2/1 22:19	0-0,5/0 18:09	DND	1/18 W 60:00	DNP
Nov 20	Vs BUF	0-0,0/0 19:40	0-0,0/0 21:42	DND	1/19 L 57:23	DNP
Nov 23	Vs SEA	0-0,0/0 25:19	0-0,3/1 18:18	DNP	1/20 W 60:00	DNP
Nov 25	@ SJS	0-0,1/-3 27:19	1-0,3/1 15:31	DND	7/21 L 60:00	DNP
Nov 27	Vs WPG	0-1,1/2 24:32	0-1,3/1 15:47	DND	1/14 W 60:00	DNP
Nov 29	@ ANA	0-0,0/1 27:16	0-1,2/1 15:48	1/29 W 58:37	0/2 01:23	DNP
Nov 30	Vs OTT	0-2,2/0 23:14	0-0,3/1 18:52	DND	2/22 W 60:00	DNP
Dec 4	Vs DAL	0-0,1/0 24:00	0-0,2/-1 15:12	DNP	2/28 W 60:00	DND
Dec 7	Vs MIN	0-0,1/2 22:42	0-0,1/0 12:56	DNP	DND	1/23 W 60:00
Dec 10	@ NYI	0-0,1/1 25:44	0-0,0/0 13:09	DNP	DND	1/20 W 59:45
Dec 12	@ NJD	0-0,0/-1 20:51	0-0,1/-1 18:32	DNP	3/26 L 57:12	DND
Dec 14	@ NYR	0-0,5/1 24:23	0-1,3/2 12:57	DNP	DND	1/32 W 60:00
Dec 17	@ PIT	0-2,2/1 24:37	0-0,2/-1 15:14	DNP	DND	3/31 O 61:28
Dec 19	@ PHI	0-2,1/1 22:42	0-1,1/1 16:04	DNP	DND	3/26 W 60:00
Dec 21	@ NSH	0-1,3/0 27:05	0-0,0/0 14:27	DNP	DND	3/26 O 60:48
Dec 22	@ WSH	0-0,1/0 23:02	0-1,3/-2 18:26	DNP	2/20 L 58:40	DND
Dec 28	Vs EDM	0-0,2/-1 23:49	0-1,1/1 16:15	DNP	DND	3/27 W 63:05
Dec 29	Vs PHI	0-0,0/-1 23:35	0-1,0/1 14:28	DNP	4/21 W 60:00	DND
Jan 1	Vs NJD	0-0,0/1 24:00	0-0,3/2 14:33	DNP	DND	0/33 W 59:57
Jan 4	Vs TBL	0-0,0/0 25:24	0-0,3/0 13:48	DNP	DND	1/34 W 60:00
Jan 10	@ WPG	0-0,1/0 25:54	0-1,1/1 17:52	DNP	DND	1/19 W 61:14
Jan 11	@ CGY	0-0,1/0 23:42	0-0,1/0 18:38	DNP	2/18 L 59:31	DND
Jan 13	@ EDM	0-0,2/-1 26:04	0-0,1/0 14:31	DNP	DND	1/30 L 57:51
Jan 16	@ VAN	0-0,0/0 25:27	0-1,1/3 14:59	DNP	DND	1/21 W 60:00
Jan 18	@ SEA	0-0,1/-2 24:47	0-0,2/-1 13:54	DNP	DND	3/21 L 57:53
Jan 20	Vs PIT	0-0,1/-2 21:55	0-0,0/-2 14:05	DNP	5/32 L 60:00	DND
Jan 22	Vs FLA	0-0,3/0 24:51	0-1,1/1 13:06	DNP	DND	1/28 W 60:00
Jan 25	@ CBJ	0-0,3/0 24:50	0-0,3/0 13:55	DNP	DND	3/24 O 61:41
Jan 27	@ DET	0-0,3/-1 22:50	0-0,1/-2 14:37	DNP	DND	4/27 L 57:26
Jan 29	@ FLA	0-0,1/-1 19:39	DNP	DNP	DND	2/38 L 58:19
Jan 30	@ TBL	0-0,5/-1 27:21	DNP	DNP	2/32 L 58:20	DND
Feb 1	@ CAR	0-1,0/1 27:50	0-0,1/0 13:35	DNP	DND	2/28 W 60:00
Feb 5	Vs MTL	1-1,2/2 24:08	1-0,3/0 14:29	DNP	DND	3/21 W 59:40
Feb 7	Vs DAL	0-0,4/0 29:00	0-0,0/-1 13:46	DNP	4/30 W 65:00	DND
Feb 8	Vs ANA	0-0,1/-1 26:35	0-0,4/0 13:03	DNP	1/26 O 65:00	DNP
Feb 22	Vs UTA	0-0,3/-1 22:27	0-0,0/0 05:15	DNP	DND	3/28 W 59:58
Feb 24	Vs VGK	0-0,0/0 18:07	0-0,0/1 08:13	DNP	DND	2/23 W 60:00

Los Angeles Kings: Head Coach and Player Bios

Head Coach: Head Coach Jim Hiller

Hiller (Port Alberni, British Columbia) was elevated to Interim Head Coach on Feb. 2, 2024 after serving as an assistant coach over the past two seasons. He joined the Kings on July 19, 2022 after spending the previous eight seasons in the same capacity with the New York Islanders (2019-22), Toronto Maple Leafs (2015-19) and Detroit Red Wings (2014-15).

Under Hiller's tutelage last season, the Kings scored 68 power-play goals, the fourth-most in the league, while the team's power-play percentage finished the year at 25.3%, tied for the second-best in team history behind the 1979-80 team (26.8%).

Prior to his NHL coaching debut, Hiller spent 12 seasons in the Western Hockey League (WHL) and British Columbia Hockey League (BCHL).

Hiller served as an assistant coach for Team Canada at the 2010 Hlinka Gretzky Cup, helping guide his home country to its third consecutive championship. Hiller was originally selected by the Kings in the 10th round (207th-overall) of the 1989 NHL Entry Draft.

#31: David Ritti	ch (G)		6' 4",	205 I	bs. / <i>A</i>	lug 1	9, 199	2 (32 yea	irs and 19	1 days
Acquired: Signed as a Last Win: FEB 7, 2025	n UFA on July 1, 2023		Regular Season	GP 25	W 12	L 11	OT 1	GAA 2.59	SV% .892	SO
Last SO: MAR 20, 202	24 vs MINNESÓTA (28)	R	egular Season Career	221	104	68	25	2.76	.905	7
Career Shootouts: 40/	58 (.690), 10-8		eason Career vs. Opp	11	5	3	2	2.66	.899	1
2024-25 Highs:	Shots 32 2 times	Saves 30 Jan 30, 2025 @ TBL								
	Winning Streak 2 Games 3 Times	Point Streak 2 Games 3 Times	Losing Streak 3 Games Jan 11-30, 2025	Shutout Streak		ak	Shutout Sequence 111:14 Oct 17-20, 2024			
Regular Season Career Highs:	Shots 48 Feb 22, 2022 @ FLA	Saves 44 2 Times								
	Winning Streak 6 Games Oct 30 - Nov 21, 2018	Point Streak 12 Games Dec 20, 2018 - Feb 3, 2019 (9-0-3)	Losing Streak 3 Games 2 Times		Shutou	ut Stre	ak		137:56 eb 20-24, 20	

2024-25 Reg. Season:

- Turned aside 13 of 14 shots on Nov. 27 vs. WPG to record 100th career NHL win. By doing so, Rittich became just the eighth Czech-born netminder in NHL history to reach the 100-win mark.
- Appeared in 200th career NHL game on Oct. 22 at VGK.
- Re-signed one-year contract with an AAV of \$1.00M on May 15.

- Recorded first win as member of LAK on Dec. 19 at SJS to become third Czech-born goalie to win a game in franchise history.
- Stopped all 26 shots faced on Feb. 10 vs. EDM to record 5th career shutout and first w/ LAK.
- Turned aside all 31 shots on Mar. 20 vs. MIN to record 3rd shutout of the season, setting a new single-season career high for shutouts in a season (2, 2019-20).

#35: Darcy Kuen	nper (G)		6' 5'	", 215	lbs./	May	5, 199	0 (34 yea	ars and 29	7 days)
	round, 11th pick (161st over Nashington in exchange f 4 vs VEGAS s NEW JERSEY (13)	or Pierre-Luc Re	Regular Season egular Season Career eason Career vs. Opp	GP 31 420 24	W 18 196 14	L 6 141 7	OT 6 52 2	GAA 2.21 2.58 2.26	SV% .918 .914 .923	SO 2 33 1
2024-25 Highs:	Shots 41 Oct 14, 2024 @ OTT Winning Streak 4 Games 2 Times	Saves 36 Jan 29, 2025 @ FLA Point Streak 10 Games Dec 7, 2024 - Jan 10, 2025	Losing Streak 2 Games 2 Times		Shuto	ut Stre	ak		h utout Seque 109:13 Jan 4-10, 202	
Regular Season Career Highs:	Shots 50 Apr 9, 2022 @ EDM	(8-0-2) Saves 49 Apr 9, 2022 @ EDM								
	Winning Streak 7 Games 2 Times	Point Streak 10 Games Dec 7, 2024 - Jan 10, 2025 (8-0-2)	Losing Streak 4 Games 4 Times			ut Stre sames imes	ak		hutout Seque 193:58 n 24 - Feb 7, :	

- Sits four wins shy of 200 in his career.
- Secured 4-1 W as part of 400th career NHL game on Dec. 7 vs. MIN.
- Recorded first shutout of season on Nov. 4 at NSH (3-0 W).
- Made season debut on Oct. 10 at BUF, turning aside 32 of 33 shots.
- Acquired by LAK from WSH on June 19 in exchange for Pierre-Luc Dubois.

2023-24 Reg. Season:

- Played 33 games for WSH, finishing with a 13-14-3 record, a 3.31 GAA, .890 SV% and one SO.
- Made 10,000th career save on Feb. 11 vs. VAN.
- Made a season-high 41 saves on Mar. 22 at CAR.

#6: Joel Edmun	dson (D)			6' 5'	', 22 1	lbs. / Jun 28	3, 1993	(31 years	and 243	days)
Drafted: 2011 STL, 2nd Acquired: Signed as ar Last Goal: FEB 24, 202 Last Assist: FEB 22, 20 Career Shootouts: 0/0	25 vs VEGAŚ 025 vs UTAH (1)	,	Regular	Regular Season Season Career Career vs. Opp	GP 51 581 28	G 5 34 4	A 9 90 4	P 14 124 8	+/- 20 41 15	PIM 16 477 15
2024-25 Highs:	Goals 2 Oct 26, 2024 vs UTA	Assists 2 Feb 22, 2025 vs UTA	Points 2 2 Times	+/- +4 Dec 14, 2024 @ NYR		PIM 4 Oct 30, 2024 vs VGK	D	Shots 7 ec 7, 2024 vs MIN	2 Feb	FOI 5:49 1, 2025 CAR
	Goal Streak	Assist Streal		Point Streak 2 Games (1-2—3) 2 22-24, 2025						
Regular Season Career Highs:	Goals 2 Oct 26, 2024 vs UTA	Assists 3 Dec 17, 2016 vs CHI	Points 3 2 Times	+/- +5 Feb 12, 2019 vs NJD		PIM 17 Dec 3, 2022 @ EDM	D	Shots 7 ec 7, 2024 vs MIN	2 Mar 2	FOI 7:28 24, 2018 CBJ
	Goal Streak	Assist Streat 3 Games 2 Times		Point Streak 6 Games (2-6—8) v 11-23, 2019						

2024-25 Reg. Season:

- Has three points (1-2=3) in last two games and carried a plus-20 rating, the highest among team defenseman and second-highest overall on team.
- Scored first career multi-goal game (2-0=2) on Oct. 26 vs. UTA, including the third game-winning goal (GWG) of his career.
- Signed four-year contract with LAK with an AAV of \$3.85M on July 1, 2024.

- Split season w/ WSH and TOR, recording six points (1-5=6) in 53 combined regular-season games.
- Played in seven Stanley Cup Playoff contests w/ TOR.

#7: Kyle Burroug	ıhs (D)			6'	0", 19	3 lbs. / Jul 1	2, 1995	(29 year	s and 229	days)
Acquired: Via trade from	ound, 15th pick (196th oven San Jose on June 27, 20			Regular Season	GP 27	G 0	A 2	P 2	+/- 3	PIM 31
Last Goal: APR 11, 2024 Last Assist: DEC 4, 2024 Career Shootouts: 0/0 (0	4 vs DALLAS (18)		•	lar Season Career on Career vs. Opp	195 6	5 0	16 0	21 0	-45 -7	208 4
2024-25 Highs:	Goals -	Assists 1 2 Times	Points 1 2 Times	+/- +2 Oct 14, 2024 @ OTT	1	PIM 7 Nov 4, 2024 @ NSH		Shots 1 5 Times	1 Oct 1	TOI 8:18 16, 2024 TOR
	Goal Streak	Assist Stre	ak	Point Streak						
Regular Season Career Highs:	Goals 1 5 Times	Assists 2 2 Times	Points 2 2 Times	+/- +4 Mar 23, 202: vs SJS	3	PIM 7 5 Times		Shots 4 6 Times	2 Mar	TOI 5:06 9, 2024 OTT
	Goal Streak	Assist Stree 2 Games (2 Assists Dec 7-10, 20	s)	Point Streak 2 Games (0-2—2) Dec 7-10, 2023						

- Acquired by LAK on June 27 in exchange for Carl Grundstrom.

2023-24 Reg. Season:

- Established new single-season career-high in games played (73GP) w/ SJS.
- Skated in 100th career game on Oct. 21 at NSH.
- Set new career-highs in assists (6) and points (2-6=8).
- Led SJS with 233 hits, 4th-most among NHL defensemen.

#8: Drew Dough	nty (D)			(6' 1", 2	10 lbs. / Dec	8, 198	39 (35 year	s and 80) days)
DOW-tee, DROO Drafted: 2008 LAK, 1st Last Goal: FEB 22, 202 Last Assist: FEB 22, 20 Career Shootouts: 2/10	025 vs UTAH (1)	rall)		egular Season Season Career Career vs. Opp	GP 8 1185 58	G 1 157 8	A 3 516 20	P 4 673 28	+/- 4 64 -15	PIM 8 777 60
2024-25 Highs:	Goals 1 Feb 22, 2025 vs UTA Goal Streak	Assists 2 Feb 22, 2025 vs UTA Assist S	Points 3 Feb 22, 2025 vs UTA treak Po	+/- +3 Feb 22, 202 vs UTA int Streak	25	PIM 4 Feb 1, 2025 @ CAR		Shots 3 3 Times	3 Feb	TOI 1:09 8, 2025 ANA
Regular Season Career Highs:	Goals 2 3 Times Goal Streak 3 Games 3 Times	Assists 4 Jan 4, 2010 @ SJS Assist S 7 Garr (7 Assi Jan 21 - Fet	nes 7	+/- +4 7 Times int Streak Games (1-7—8) - Feb 4, 2017		PIM 14 Mar 5, 2011 vs VAN		Shots 9 eb 11, 2010 vs EDM	3 Nov	TOI 5:31 7, 2017 ANA

2024-25 Reg. Season:

- Leads team in TOI/GP with 25:55 min.
- Scored first goal of season as part of 16th career three-point game (1-2=3) on Feb. 22 vs. UTA.
- Notched first point of season (0-1=1) on Feb. 1 at CAR.
- Made season debut on Jan. 29 at FLA, skating in 23:51 of TOI.

- Led all LAK blueliners in scoring for 4th consecutive season with 5th career 50-point season (15-35=50).
- Finished 2nd in league in TOI (25:48 min.)
- Skated in 1,100th career game on Oct. 21 v. BOS to become 4th player and 1st defenseman to play in as many contests with LAK.
- Skated in 1,112th career game on Nov. 20 at ARI, surpassing Dave Taylor for third-most in LAK history.
- Recorded 500th career assist on Feb. 29 at VAN to become 1st LAK blueliner to 500 helpers.

#9: Adrian Kem	pe (R)			6' 2'	', 200	lbs. / Sep 1	13, 1996	(28 years	and 166	days)
KEHM-peh, AY-dree-u Drafted: 2014 LAK, 1st Last Goal: FEB 8, 2025 Last Assist: FEB 24, 20	round, 29th pick (29th over 5 vs ANAHEIM (2)	erall)	Regular	Regular Season Season Career	GP 55 604	G 25 184	A 23 192	P 48 376	+/- 16 19	PIM 24 359
Career Shootouts: 16/3 2024-25 Highs:	Goals 2 2 Times	Assists 2 4 Times	Regular Season Points 2 17 Times	+/- +3 2 Times	24	PIM 2 12 Times		16 Shots 7 eb 7, 2025 vs DAL	2 Dec 2	17 TOI 3:36 29, 2024 5 PHI
	Goal Streak 4 Games 2 Times	Assist St 3 Gam (3 Assi: Dec 22-29	nes sts)	oint Streak 6 Games (4-4—8) 1, 2024 - Jan 10, 2025						
Regular Season Career Highs:	Goals 4 Feb 11, 2023 vs PIT	Assists 3 Mar 19, 2024 vs CHI	Points 4 3 Times	+/- +4 Oct 18, 2017 vs MTL		PIM 12 2 Times		Shots 9 2 Times	2 Mar 3	TOI 5:03 30, 2022 EDM
	Goal Streak 4 Games 5 Times	Assist S i 4 Gam (7 Assi: Mar 19-25	ies sts)	oint Streak 9 Games (6-7—13) - Nov 11, 2023						

- Team leader in goals (25) and points with 48 (25-23=48).
- Skated in 600th career NHL game on Feb. 5 vs. MTL.
- Named to Team Sweden's 4 Nations roster on Dec. 4.
- Leads team with 17 multi-point games.

2023-24 Reg. Season:

- Finished campaign with team-leading 75 points (28-47=75), earning team MVP honors.
- Paced all LAK skaters in assists (47), points (75), multi-point games (21), SHG (3) and shots (246).
- Skated in his 500th career game on Dec. 19 at SJ.
- Scored 300th career goal on Feb. 18 at PIT, becoming 2nd Swedish-born skater in LAK history to reach such mark.
- Was 12th player in NHL history to have 150 goal, 150 assist breakdown at the time of their 300th career point.

#10: Tanner Jea	nnot (L)			6' 2	", 220	lbs. / May 29	9, 199	7 (27 years	and 27	3 days)
(118th overall) in 2024 I NHL Draft on June 29, 2	24 vs EDMONTON (20) 25 vs FLORIDA (10)			Regular Season Season Career Career vs. Opp	GP 52 279 9	G 5 47 1	A 4 42 0	P 9 89 1	+/- 1 -8 -3	PIM 74 388 49
2024-25 Highs:	Goals 1 5 Times Goal Streak	Assists 1 4 Times Assist S	Points 2 Dec 4, 2024 vs DAL	+/- +2 3 Times		PIM 15 Nov 7, 2024 vs VAN	C	Shots 4 Oct 20, 2024 @ ANA	Dec	TOI 6:28 17, 2024) PIT
Regular Season Career Highs:	Goals 2 3 Times	Assists 2 2 Times	Points 3 Mar 27, 2022 vs PHI	+/- +3 Dec 16, 202 vs COL	1	PIM 15 Nov 7, 2024 vs VAN		Shots 5 2 Times	Dec	TOI 4:10 16, 2021 6 COL
	Goal Streak 3 Games (3 Goals) Mar 15-19, 2022	Assist S 2 Gan 5 Tim	nes	Point Streak 3 Games 3 Times						

2024-25 Reg. Season:

- Registered first multi-point game (1-1=2) as an LA King on Dec. 4 vs. DAL.
- Acquired by LAK on June 29 in exchange for a 4th round (118th overall) pick in 2024 NHL Draft and a second-round pick in 2025 NHL Draft.

- Played 55 games for TBL, recording 14 points (7-7=14) and 75 penalty minutes (PIM).
- Led TBL with 211 hits, tied for 25th-most in the NHL.
- Played four Stanley Cup Playoff games for TBL, registering one helper.

#11: Anze Kopit	tar (C)			6' 3	", 225	lbs. / Aug 2	4, 1987	(37 years	and 186	days)
Drafted: 2005 LAK, 1st Last Goal: FEB 7, 2025 Last Assist: FEB 22, 20 Career Shootouts: 43/1)25 vs UTAH (1)	,		Regular Season ular Season Career son Career vs. Opp	GP 55 1428 69	G 13 432 17	A 33 825 44	P 46 1257 61	+/- 10 104 12	PIM 2 346 8
2024-25 Highs:	Goals 3 Oct 10, 2024 @ BUF	Assists 3 Oct 14, 2024 @ OTT	Points 3 3 Times	+/- +2 12 Times		PIM 2 Jan 1, 2025 vs NJD		Shots 5 ov 20, 2024 vs BUF	22 Feb	T OI 2:41 3, 2025 ANA
	Goal Streak 2 Games (2 Goals) Nov 25-27, 2024	Assist Streat 4 Games 2 Times	k	Point Streak 4 Games 3 Times						
Regular Season Career Highs:	Goals 4 2 Times	Assists 4 3 Times	Points 5 2 Times	+/- +5 2 Times		PIM 10 2 Times		Shots 9 2 Times	21 Dec 2	7:41 6, 2015 ARI
	Goal Streak 4 Games 4 Times	Assist Strea 7 Games (8 Assists) Oct 28 - Nov 12,		Point Streak 10 Games (3-9—12) t 26 - Nov 16, 2017						

- Notched 800th career assist on Oct. 30 vs. VGK as part of his 304th career multi-point (1-2=3) game of his career.
- By doing so, he is the 35th skater in league history to reach such milestone and just the fifth player born and trained outside North America to accomplish such feat.
- Registered 7th career hat trick on Oct. 10 at BUF, the 6th-most in LAK history.
- Per NHL PR, with his trio of goals, Kopitar became the fifth player in league history to score a hat trick in two season-opening games (also 3-2=5 on Oct. 14, 2021).

2023-24 Reg. Season:

- Skated in 1,297th game on Oct. 21 vs. BOS, surpassing Dustin Brown (1,296) for most games played in LAK history.
- Scored his 400th career goal on nov. 8 at VGK, becoming 4th player in LAK history to reach such mark w/ the club.
- 2nd player in LAK history to reach 1,200-point mark on Mar. 23 vs. MIN.

#12: Trevor Moo	re (L)			5' 11	", 195	lbs. / Mar 3	31, 1995	(29 years	and 332	2 days)
	with 2020 third-round pick				GP	G	Α	Р	+/-	PIM
	n exchange for Jack Camp	bell and Kyle		egular Season	46	10	15	25	5	8
Clifford) Feb. 5, 2020 Last Goal: FEB 24, 2029	5 vs VFGAS		•	Season Career	391	86	114	200	26	96
Last Assist: FEB 7, 2029 Career Shootouts: 7/14	5 vs DALLAS (3)		Regular Season C	Career vs. Opp	14	4	4	8	5	6
2024-25 Highs:	Goals	Assists	Points	+/-		PIM		Shots		TOI
	2 2 Times	2 2 Times	2 5 Times	+3 Dec 7, 2024 vs MIN	4	2 4 Times		/ ct 12, 2024 @ BOS	Jan 2	:0:20 22, 2025 s FLA
	Goal Streak 2 Games 2 Times	Assist St 4 Gam (5 Assis Nov 2-7,	es 8 sts) (2	int Streak Games 2-8—10) 2-16, 2024						
Regular Season Career Highs:	Goals	Assists	Points	+/- +4		PIM 4		Shots 8		TOI 2:30
Sarcor riights.	2 Times	Jan 1, 2022 vs PHI	Jan 1, 2022 vs PHI	Jan 1, 2022 vs PHI	2	3 Times		4 Times	Jan 2	22, 2024 S SJS
	Goal Streak 3 Games (4 Goals) Oct 14-19, 2023	Assist St 4 Gam (5 Assis Nov 2-7,	es 8 sts) (2	int Streak Games 2-8—10) 2-16, 2024						

2024-25 Reg. Season:

- Has four points (3-1=4) in last five games, including second multi-goal game of season (2-0=2) on Feb. 24 vs. VGK to make his 200th career NHL point (86-114=200).
- Sits 9 games shy of 400 in his career.

- Led team with career-high 31 goals.
- Netted two assists in 300th career game on Jan. 9 at TBL to become 3rd undrafted CA-born skater in league history to skate in 300 career games.
- Skated in 300th career NHL game on Jan. 9 at TBL, becoming third payer in franchise history to record multi-assist effort (0-2=2) in 300th career game.
- Along with Anze Kopitar, became the second pari of teammates in NHL history to each have an 11-game season-opening road point streak.
- Notched second career hat trick on Apr. 3 vs. SEA.

#14: Alex Lafer	riere (R)			6'	1", 205	lbs. / Oct 2	28, 2001	(23 years	and 12	1 days)
Last Goal: FEB 22, 20		II)		Regular Season	GP 51	G 15	A 16	P 31	+/- 15	PIM 14
Last Assist: FEB 5, 20 Career Shootouts: 0/2	025 vs MONTRÉAL (4) 2 (0%), 0 GDG	Re		ular Season Career son Career vs. Opp	132 5	27 1	27 1	54 2	1 -1	60 2
2024-25 Highs:	Goals 2 2 Times	Assists 2 4 Times	Points 2 7 Times	+/- +3 2 Times		PIM 2 7 Times		Shots 6 eb 8, 2025 vs ANA	2 Feb	TOI 3:17 8, 2025 ANA
	Goal Streak 3 Games (4 Goals) Oct 29 - Nov 2, 2024	Assist Streak 2 Games 3 Times		Point Streak 3 Games 3 Times						
Regular Season Career Highs:	Goals 2 2 Times	Assists 2 5 Times	Points 2 9 Times	+/- +3 2 Times		PIM 7 2 Times		Shots 6 2 Times	2 Feb	TOI 3:17 8, 2025 ANA
	Goal Streak 3 Games (4 Goals) Oct 29 - Nov 2, 2024	Assist Streak 3 Games (3 Assists) Jan 24-28, 2024	4	Point Streak 3 Games 4 Times						

- Fourth on team in goals at 14, 12 of which scored at even-strength.
- Notched sixth multi-point games through first 25 games of season; one of seven skaters in LAK history 23 years of age or younger with as many through first 25 games to start a season.
- One of 17 skaters in Kings history to record at least seven even-strength goals through his first 14 games to start a season.

2023-24 Reg. Season:

- Scored first career goal on Oct. 21 vs. BOS, becoming 11th different skater inKings history to score first career goal against BOS.
- Scored second career goal on 22nd birthday on Oct. 28 vs. VGK, becoming just the third rookie in LAK history to score on their birthday, joining Gary Shuchuk and Bob Berry.
- Tallied 7th goal of the season on Feb. 17 at BOS for goals in back-to-back games vs. the Bruins to become the second skater in LAK history to record a two-game goal streak against the Bruins within his rookie season behind Daryl Sydor in 1992-93.

#15: Alex Turco	otte (C)					5' 11", 18	85 lbs.	/ Feb 26, 2	001 (24	years)
	t round, 5th pick (5th overall)				GP	G	Α	Р	+/-	PIM
Last Goal: JAN 16, 202 Last Assist: FEB 5, 202	25 @ VANCOUVER (13)			egular Season	50	7	13	20	10	14
Career Shootouts: 0/0			Regular S	Season Career	82	8	16	24	13	27
Carcer Criootodis. 0/0	(070), 0 000		Regular Season (Career vs. Opp	4	2	1	3	3	0
2024-25 Highs:	Goals	Assists	Points	+/-		PIM		Shots		ГОІ
-	2	1	3	+3		6		4		7:21
	Jan 16, 2025	13 Times	Jan 16, 2025	Jan 16, 2025		Jan 1, 2025		2 Times		21, 2024
	@ VAN		@ VAN	@ VAN		vs NJD			@	NSH
	Goal Streak	Assist S	treak Po	int Streak						
	2 Games	2 Gar	nes 4	Games						
	(2 Goals)	(2 Ass		(1-3—4)						
	Dec 14-17, 2024	Oct 17-20	0, 2024 Oct	14-20, 2024						
Regular Season Career Highs:	Goals	Assists	Points	+/- +3		PIM 6		Shots 5		TOI 7:21
carcor riigilo.	Jan 16. 2025	16 Times	Jan 16, 2025	2 Times		Jan 1. 2025	Ja	an 10, 2022		21, 2024
	@ VAN		@ VAN			vs NJD		vs NYR		NSH
	Goal Streak	Assist S		int Streak						
	2 Games	2 Gar		Games						
	(2 Goals)	(2 Ass		(1-3—4)						
	Dec 14-17, 2024	Oct 17-20	J, 2024 Oct	14-20, 2024						

2024-25 Reg. Season:

- Recorded first multi-point game (1-1=2) of season on Dec. 14 at NYR.
- Scored first goal of season on Oct. 16 at TOR.

- Split season between Kings and Ontario (AHL), setting career marks in both NHL games played (20) and AHL games played (35).
- Scored first career NHL goal and assist (1-1=2) on Jan. 31 at NSH. He was the third Kings skater in 2023-24 season to score their first career NHL goal, joining Laferriere (Oct. 21 vs. BOS) and Englund (Oct. 31 at TOR).
- Made season debut with Kings on Jan. 28 at STL.

#21: Jordan Spe	ence (D)			5'	11", 1	80 lbs. / Feb	24, 20	01 (24 yea	rs and 2	2 days)
Last Goal: JAN 18, 202		all)		Regular Season	GP 54	G 3	A 16	P 19	+/- 15	PIM 14
Last Assist: FEB 24, 20 Career Shootouts: 0/0 (F	•	lar Season Career on Career vs. Opp	155 8	7 0	45 2	52 2	21 8	28 0
2024-25 Highs:	Goals 1 3 Times	Assists 2 2 Times	Points 2 2 Times	+/- +2 6 Times		PIM 2 7 Times		Shots 5 ct 26, 2024 vs UTA	2 Jan 2	TOI 4:25 27, 2025 DET
	Goal Streak	Assist Streak 2 Games 3 Times		Point Streak 3 Games (1-2—3) an 18-22, 2025						
Regular Season Career Highs:	Goals 1 7 Times	Assists 2 4 Times	Points 2 5 Times	+/- +3 Apr 6, 2024 vs VAN		PIM 4 Apr 4, 2024 @ SJS		Shots 5 ct 26, 2024 vs UTA	2 Mar 1	TOI 5:46 15, 2022 COL
	Goal Streak	Assist Streak 2 Games 9 Times	-	Point Streak 3 Games (1-2—3) an 18-22, 2025						

- Second among team defensemen in plus/minus (+15).
- Re-signed a two-year contract with an AAV of \$1.50M on Aug. 1.

2023-24 Reg. Season:

- Set single-season career-highs in games played (70), assists (21), points (23) and plus/minus (+5).
- Skated in his 100th career game on Apr. 15 vs. MIN to become the 6th defenseman selected in the 2019 NHL draft to reach such mark.
- Scored first career power-play goal on Mar. 20 vs. MIN.

#22: Kevin Fiala	(L)			6' ()", 20	5 lbs. / Jul 2:	2, 1996	(28 years	and 219	days)
Acquired: Via trade from	25 vs UTAH (1)	for Brock Faber		egular Season Season Career Career vs. Opp	GP 54 624 19	G 23 199 11	A 15 267 6	P 38 466 17	+/- -6 14 2	PIM 32 363 2
2024-25 Highs:	Goals 2 4 Times	Assists 2 2 Times	Points 2 11 Times	+/- +2 2 Times		PIM 6 Nov 25, 2024 @ SJS		Shots 10 n 18, 2025 @ SEA	2 Feb	FOI 6:14 8, 2025 ANA
	Goal Streak 3 Games (5 Goals) Feb 1-7, 2025	Assist Str 2 Game 3 Time	es 4 s (int Streak Games 3-3—6) - Nov 5, 2024						
Regular Season Career Highs:	Goals 3 2 Times	Assists 5 Apr 22, 2022 vs SEA	Points 5 Apr 22, 2022 vs SEA	+/- +4 Nov 29, 2022 vs SEA	2	PIM 15 Jan 28, 2021 vs LAK		Shots 10 n 18, 2025 @ SEA	2 Feb	FOI 6:14 8, 2025 ANA
	Goal Streak 5 Games 2 Times	Assist Str 8 Game (11 Assis Oct 14-31,	es 12 sts) (9	int Streak 2 Games 3-7—16) 2021 - Feb 2, 2022						

2024-25 Reg. Season:

- Second on team in goals with 23.
- Has multi-point efforts in three of his last five games.
- Played in his 600th career NHL game on Dec. 17 at PIT, becoming the fifth Swiss-born player in league history to skate in at least 600 games.

- Nominated for 2024 King Clancy Award following his third career 70-point (29-44=73) season.
- Established career-long 8-game assist streak (1-11=12) from oct. 14-21, 2023 to become first Kings skater since Greg Conroy in 2005-06 to record assist streak of at least 8 games.
- Skated in his 500th career NHL game on nov. 8 at VGK.
- Tallied 400th career NHL point on Feb. 22 vs. NSH to become 4th Swiss-born player in league history to reach such mark.

#24: Phillip Dana	ult (C)				6' 1", 2	00 lbs. / Fel	24, 19	993 (32 yea	ars and 2	2 days)
Drafted: 2011 CHI, 1st ro Acquired: Signed as a UI Last Goal: FEB 1, 2025 (Last Assist: FEB 22, 202 Career Shootouts: 0/2 (0	@ CAŔOLÍNA (5) 5 vs UTAH (1)		•	Regular Season ular Season Career son Career vs. Opp	GP 54 685 30	G 5 122 2	A 25 259 13	P 30 381 15	+/- 10 72 13	PIM 12 309 16
2024-25 Highs:	Goals 1 5 Times Goal Streak	Assists 2 2 Times Assist Streak 5 Games (5 Assists) Nov 2-9. 2024		+/- +2 4 Times Point Streak 5 Games (1-5—6) Nov 2-9, 2024		PIM 2 6 Times	N	Shots 5 ov 2, 2024 vs CHI	2 Feb 2	TOI 0:58 22, 2025 : UTA
Regular Season Career Highs:	Goals 3 2 Times Goal Streak 5 Games (5 Goals)	Assist Streak Assist Streak 5 Games 3 Times	Points 4 2 Times	+/- +4 2 Times Point Streak 7 Games 2 Times		PIM 11 Jan 9, 2023 vs EDM		Shots 7 4 Times	2 Dec	TOI 4:38 5, 2019 COL

- Has five points (0-5=5) in his last four games.
- Established six-game point streak (0-6=6) from Dec. 19, '24 Jan. 4 '25, marking one of four different point streaks of at least six games in his career.
- Tallied first goal of the season on Nov. 2 vs. CHI.

2023-24 Reg. Season

- Skated in his 200th career game as a member of Kings on Jan. 13 at DET.
- Scored 10th goal of campaign in his 600th career NHL game on Jan. 28 at STL to become the 11th different LAK skater to score a goal in their 600th career game.
- Notched 12th, 13th and 14th goals of season first three on home ice to combine for second career hat trick on Mar. 3 vs. NJD, his first hat trick as an LA King.
- Named Daryl Evans Youth Hockey Service Award winner.

#26: Akil Thoma	as (C)				6' 0", 1	195 lbs. / Jan	2, 200	00 (25 year	s and 5	5 days)
Drafted: 2018 LAK, 2nd	d round, 20th pick (51st ove	rall)			GP	G	Α	Р	+/-	PIM
Last Goal: OCT 29, 20		,		Regular Season	22	1	2	3	-3	7
Last Assist: DEC 14, 2 Career Shootouts: 0/0	024 @ NY RANGERS (11)		Reg	ular Season Career	29	4	3	7	-3	9
Career Shootouts. 0/0	(070), 0 GDG	Re	egular Sea	son Career vs. Opp	2	0	0	0	-2	0
2024-25 Highs:	Goals 1 Oct 29, 2024 @ SJS	Assists 1 2 Times	Points 1 3 Times	+/- +1 4 Times		PIM 5 Feb 1, 2025 @ CAR	0	Shots 5 ct 30, 2024 vs VGK	Dec	TOI 4:03 22, 2024 WSH
	Goal Streak	Assist Streak		Point Streak						
Regular Season Career Highs:	Goals 1 4 Times	Assists 1 3 Times	Points 1 7 Times	+/- +1 7 Times		PIM 5 Feb 1, 2025 @ CAR	0	Shots 5 ct 30, 2024 vs VGK	1 Dec	TOI 4:03 22, 2024 WSH
	Goal Streak 2 Games (2 Goals) Apr 9-11, 2024	Assist Streak		Point Streak 3 Games (2-1—3) Apr 9-13, 2024						

2024-25 Reg. Season

- Notched first goal of campaign in season debut with Kings on Oct. 29 at SJS.

- Split time with Kings and Ontario (AHL).
- Set AHL career-highs in games played (64), goals (22), assists (24) and points (46).
- Made NHL debut on Apr. 1 at WPG.
- Scored first career NHL goal, and GWG, on Apr. 4 at SJS.
- Notched his third goal in fifth career game on Apr. 11 vs. CGY to become the fifth different skater in Kings history to score at least three goals within the first five games of his career, and the first to do so since Brian Boyle (3-1=4 in 5GP) from Feb. 2-10, 2008.

#37: Warren Fo	egele (L)			6	5' 2", 20	04 lbs. / Apr	1, 1996	6 (28 years	s and 33	1 days)
Drafted: 2014 CAR, 3rd	d round, 7th pick (67th ove	erall)			GP	G	Α	Р	+/-	PIM
Acquired: Signed as ar	UFA on July 1, 2024			Regular Season	55	15	15	30	22	12
Last Goal: FEB 24, 202 Last Assist: FEB 24, 202			Regula	r Season Career	486	95	98	193	22	185
Career Shootouts: 0/0			Regular Season	n Career vs. Opp	16	3	5	8	-1	4
2024-25 Highs:	Goals	Assists	Points	+/-		PIM		Shots		TOI
	2 Oct 24, 2024 vs SJS	2 Dec 28, 2024 vs EDM	3 Dec 28, 2024 vs EDM	+2 8 Times		2 6 Times		6 2 Times	Dec	9:35 17, 2024 D PIT
	Goal Streak 2 Games 3 Times	Assist St 2 Gam 2 Time	es	Point Streak 3 Games 3 Times						
Regular Season Career Highs:	Goals 2	Assists	Points 5	+/- +4		PIM 12		Shots 9		TOI 20:56
	14 Times	Dec 31, 2023 @ ANA	Dec 31, 2023 @ ANA	2 Times		Jan 18, 2024 vs SEA		2 Times	Oct 2	26, 2018 SSJS
	Goal Streak 2 Games 13 Times	Assist St 2 Gam 13 Tim	es	Point Streak 3 Games 9 Times						

- Scored 0:11 seconds in on Feb. 7 vs. DAL to tie Dave Taylor for third-fastest goal from the start of a game in LA Kings history.
- Tied for second on team with four game-winning goals (GWG).
- Scored first goal an an LA King on Oct. 22 at VGK.
- Signed a 3-year contract with an AAV of \$3.50M with LAK on July 1.

2023-24 Reg. Season:

- Skated in all 82 games for EDM, matching a career-high in games played (2021-22).
- Set career marks in goals (20), assists (21) and points (20-21=41).
- Recorded a single-game high five points (2-3=5) on Dec. 31 at ANA.
- Played his 400th career NHL game on Feb. 17 at DAL.
- Was 1 of 5 EDM skaters to score 20 or more goals.
- Notched 3 goals and 8 points (3-5=8) in 22 Stanley Cup Playoff games, including 5 points (2-3=5) in 2024 Stanley Cup Finals.

#43: Jacob Mov	verare (D)			6' 3	", 210	lbs. / Aug 3	31, 1998	(26 years	and 179	days)
Last Goal: JAN 11, 202	025 @ WINNIPEĠ (16)	erall)		Regular Season ular Season Career son Career vs. Opp	GP 37 82 4	G 1 2 0	A 4 6 0	P 5 8 0	+/- 4 6 0	PIM 8 16 0
2024-25 Highs:	Goals 1 Jan 11, 2025 @ CGY	Assists 1 4 Times	Points 1 5 Times	+/- +3 Dec 19, 202- @ PHI	4	PIM 2 4 Times	De	Shots 5 c 17, 2024 @ PIT	1 Jan 1	TOI 9:11 0, 2025 WPG
	Goal Streak -	Assist St 2 Gam (2 Assis Dec 29, 2024 2025	es sts) I - Jan 1,	Point Streak 2 Games 2 Times						
Regular Season Career Highs:	Goals 1 2 Times	Assists 1 6 Times	Points 1 8 Times	+/- +3 Dec 19, 202 @ PHI	4	PIM 2 8 Times		Shots 5 3 Times	2 Mar 2	TOI 1:11 24, 2022 CHI
	Goal Streak	Assist St 2 Gam (2 Assis Dec 29, 2024 2025	es sts) 4 - Jan 1,	Point Streak 2 Games 2 Times						

2024-25 Reg. Season:

- Scored first career NHL goal on Mar. 7 vs. OTT.
- Skated in his 20th game of the season on Mar. 30 at CGY, setting a new single-season career high in games played in a season.

#44: Mikey Ande	erson (D)			6' 0"	, 195	lbs. / May 25	, 199	9 (25 years	and 277	7 days)
Drafted: 2017 LAK, 4th r Last Goal: FEB 22, 2025 Last Assist: JAN 16, 202 Career Shootouts: 0/0 (0	25 @ VANCOUVER (9)	,	•	Regular Season ular Season Career son Career vs. Opp	GP 51 319 10	G 6 17 0	A 9 56 2	P 15 73 2	+/- 5 57 4	PIM 18 114 4
2024-25 Highs:	Goals 1 6 Times Goal Streak 2 Games (2 Goals)	Assists 2 2 Times Assist Streak	Points 2 3 Times	+/- +2 5 Times Point Streak 2 Games 3 Times		PIM 4 Dec 14, 2024 @ NYR		Shots 5 Jan 4, 2025 vs TBL	2 Dec 2	TOI 7:20 29, 2024 s PHI
Regular Season Career Highs:	Oct 17-20, 2024 Goals 1 17 Times Goal Streak 2 Games (2 Goals)	Assists 2 4 Times Assist Streak 3 Games 2 Times	Points 2 8 Times	+/- +4 Nov 8, 2021 @ TOR Point Streak 3 Games 4 Times		PIM 12 Feb 11, 2023 vs PIT	N	Shots 6 10v 11, 2021 @ OTT	2 Apr	TOI 8:54 7, 2021 5 ARI

- Third highest TOI-per-GP on team with 22:44 min.
- Played in 300th career NHL game on Dec. 19 at PHI.

2023-24 Reg. Season:

- Skated in 200th career game on Oct. 24 vs. ARI.
- Recorded 16th assist of the season on Apr. 6 vs. VAN to establish a new single-season career high (15A, 2022-23).
- Set career-highs in plus/minus (+22) while tying career-best in blocked shots (129).

#55: Quinton By	yfield (R)			6' 5	", 225	lbs. / Aug 19	9, 2002	(22 years	and 191	days)
Drafted: 2020 LAK, 1st Last Goal: JAN 27, 202 Last Assist: FEB 24, 202 Career Shootouts: 1/4	025 vs VEGAS	rall)	•	Regular Season r Season Career n Career vs. Opp	GP 55 234 10	G 11 39 1	A 22 82 4	P 33 121 5	+/- 7 33 0	PIM 30 124 10
2024-25 Highs:	Goals 2 Dec 28, 2024 vs EDM	Assists 4 Feb 24, 2025 vs VGK	Points 4 Feb 24, 2025 vs VGK	+/- +3 2 Times		PIM 4 2 Times		Shots 5 2 Times	2 Feb	FOI 3:52 8, 2025 ANA
	Goal Streak 2 Games 3 Times	Assist St 3 Gam (6 Assis Feb 1-7,	ies sts)	Point Streak 3 Games 2 Times						
Regular Season Career Highs:	Goals 2 7 Times	Assists 4 Feb 24, 2025 vs VGK	Points 4 Feb 24, 2025 vs VGK	+/- +3 5 Times		PIM 10 Mar 20, 2024 vs MIN	Ap	Shots 8 or 18, 2024 vs CHI	2 Feb	FOI 3:52 8, 2025 ANA
	Goal Streak 2 Games 4 Times	Assist Si 6 Gam (9 Assi: Oct 31 - Nov	ies sts)	Point Streak 6 Games (0-9—9) 1 - Nov 11, 2023						

2024-25 Reg. Season:

- Recorded his first career four-point game (0-4=4) on Feb. 24 vs. VGK.
- Eclipsed 30-point mark for second consecutive season.
- Has fourth-highest +/- (+33) among 2020 NHL Draftees.
- Signed a 5-year contract extension with an AAV of \$6.25M on July 15.

- Established career-highs in games played (80), goals (20), assists (35) and points (55) to become third LAK in last 20 years to record 20 goals in a season at age 2 or younger.
- Recorded an assist on Nov. 11 vs. PHI to mark a career-best 6-game assist streak (0-9=9), becoming the fourth skater age 21 or younger in LAK history to have an assist streak of at least 6 games.
- Tallied a helper on Mar. 20 vs. MIN for his 50th point of the season to become the first Kings skater under 22 years old to record 50 points in a season since Drew Doughty (16-43=59) in 2009-10.

#61: Trevor Lew	vis (C)				6' 1", 2	05 lbs. / Jar	8, 198	37 (38 year	s and 49	days)
LOO-ihs, TREH-vuhr Drafted: 2006 LAK, 1st Acquired: Signed as an Last Goal: FEB 22, 202 Last Assist: NOV 16, 20 Career Shootouts: 2/7 (25 vs UTAH (1) 024 vs DETROIT (24)	erall)		Regular Season ular Season Career con Career vs. Opp	GP 43 1017 58	G 4 102 2	A 4 131 8	P 8 233 10	+/- -2 -39 2	PIM 16 239 17
2024-25 Highs:	Goals 2 Nov 5, 2024 @ MIN	Assists 2 Nov 16, 2024 vs DET	Points 2 2 Times	+/- +2 2 Times		PIM 4 2 Times	N	Shots 6 lov 5, 2024 @ MIN	1 Nov	TOI 4:31 9, 2024 CBJ
	Goal Streak	Assist St	reak	Point Streak 2 Games 2 Times						
Regular Season Career Highs:	Goals 2 3 Times	Assists 2 14 Times	Points 3 2 Times	+/- +3 4 Times		PIM 7 Feb 11, 2013 @ STL		Shots 7 2 Times	2 Dec	TOI 0:15 4, 2010 DET
	Goal Streak 2 Games 11 Times	Assist St 3 Gam (3 Assis Feb 12-16,	es sts)	Point Streak 4 Games 2 Times						

- Played in 1,000th career NHL game on Jan. 4 vs. TBL.
- Scored 100th and 101st career NHL goals on Nov. 5 at MIN to become 21st skater, and fourth U.S.-born skater, selected in 2006 NHL Draft to reach such mark.
- Is the second Utah-bonr skater to reach the 100-goal mark, joining SLC native Steve Konowalchuk (171-225=396).
- Re-signed with Kings to a 1-year contract with an AAV of \$800K on July 1.

2023-24 Reg. Season:

- Scored his second goal of the season in his 900th career game on Oct. 28 vs. VGK, becoming the sixth LAK skater in history to score in their 900th career game, and first to do so since Jeff Carter's hat trick on March 29, 2018 vs. ARI.
- Skated in his 700th game as a member of the Kings on Dec. 13 vs. WPG. He is the 10th player in LAK history to appear in 700 games w/ the club and second U.S.-bron skater to do so.
- Recorded 100th assist as an LA Kings on Apr. 9 at ANA.

#84: Vladislav Ga	vrikov (D)			6'	3", 22	0 lbs. / Nov 2	21, 199	95 (29 yea	rs and 9	7 days)
Drafted: 2015 CBJ, 6th ro Acquired: Via trade from 0 Jonathan Quick, a condition and a third round pick in the Last Goal: FEB 5, 2025 volume Last Assist: FEB 5, 2025 Career Shootouts: 0/0 (0%)	Columbus (w/ Korpisalo) onal first round pick in the he 2024 NHL Draft on M s MONTRÉAL (4) vs MONTRÉAL (4)	in exchange for e 2023 NHL Draft	Regula	Regular Season r Season Career n Career vs. Opp	GP 55 408 15	G 3 27 3	A 16 97 6	P 19 124 9	+/- 9 7 8	PIM 12 178 8
2024-25 Highs:	Goals 1 3 Times Goal Streak 2 Games (2 Goals)	Assists 2 4 Times Assist Stre 3 Games (5 Assists	3	+/- +3 2 Times Point Streak 4 Games (2-2-4)		PIM 2 6 Times		Shots 5 2 Times	2 Feb	TOI 9:00 7, 2025 5 DAL
Regular Season Career Highs:	Nov 7-9, 2024 Goals 2 2 Times	Dec 17-21, 2 Assists 2 14 Times		ov 4-9, 2024 +/- +4 2 Times		PIM 10 Mar 20, 2024 vs MIN		Shots 5 6 Times	2 Feb	TOI 9:00 7, 2025 5 DAL
	Goal Streak 2 Games 2 Times	Assist Stre 3 Games 3 Times	3	Point Streak 4 Games (2-2—4) ov 4-9, 2024						

2024-25 Reg. Season:

- Second on team in TOI w/ 24:00 min. and third among Kings blueliners in +/- (+9).
- Played in 400th career NHL game on Jan. 27 at DET.

- Scored his third goal of the season in his 300th career NHL game on Dec. 9 at NYI, becoming 18th different LAK skater to score in their 300th career game.
- Notched fifth goal and 14th helper of the season on Mar. 19 vs. CHI to mark his 100th and 101st career NHL points. By doing so, he became the 10th blueliner from the 2015 NHL Draft to reach the 100-point mark.
- Scored overtime winner for sixth goal and 20th point of the season on Mar. 23 vs. TBL, marking second time in his career he has hit the 20-point mark in a single campaign.

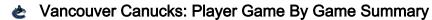
#92: Brandt Clar	ke (D)			6	' 2", 2	200 lbs. / Feb	9, 200	03 (22 yea	rs and 1	7 days)
Drafted: 2021 LAK, 1st	round, 8th pick (8th overall)				GP	G	Α	Р	+/-	PIM
Last Goal: FEB 5, 2025	vs MONTRÉAL (4)			Regular Season	53	4	21	25	8	36
Last Assist: JAN 22, 202			Regu	lar Season Career	78	6	27	33	1	52
Career Shootouts: 0/0 (0%), 0 GDG	Re	gular Seas	on Career vs. Opp	4	1	1	2	2	4
2024-25 Highs:	Goals 1	Assists 3	Points 3	+/- +3		PIM 4		Shots 6		TOI 4:18
	4 Times	2 Times	2 Times	Jan 16, 2025 @ VAN	5	Oct 12, 2024 @ BOS		2 Times		11, 2024 CGY
	Goal Streak -	Assist Streak 4 Games (6 Assists) Oct 24-30, 2024	. (Point Streak 4 Games (1-6—7) Oct 24-30, 2024						
Regular Season Career Highs:	Goals 1	Assists	Points 3	+/- +3		PIM 4		Shots 6	2	TOI 4:18
	6 Times	2 Times	2 Times	Jan 16, 2025 @ VAN	5	3 Times		2 Times		11, 2024 CGY
	Goal Streak	Assist Streak 4 Games (6 Assists) Oct 24-30, 2024	, (Point Streak 4 Games (1-6—7) Oct 24-30, 2024						

- Fifth on team in assists (21) and paces all team blueliners in points with 25 (4-21=25).

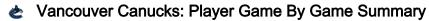
- Scored overtime GWG on Feb. 17 at BOS for his first career NHL goal, becoming first player in LAK history to score his first career NHL goal in overtime.
- Clarke (21 years, 8 days) is fourth-youngest player and second-youngest defenseman in LAK history with an OT goal behind Drew Doughty (20 years, 104 days), Olli Jokinen (20 years, 115 days) and Anze Kopitar (20 years, 78 days).
- Notched first point (0-1=1) of season on Jan. 24 vs. BUF.
- Made season debut with LAK on Jan. 7 at WSH.

Vancouver Canucks: Game By Game Summary

									* = Over	time, ** = S	Shootout, +=	Sellout
#	Date	Team	W-L-OT	Record	GF-GA	Scorers	W Goal	PP	PK	SF-SA	W-L Gltdr.	Attend.
1	10/09/2024	Calgary Flames	O*	0-0-1	5-6	91p,6p,8,6,9	47	2-4	2-3	24-26	80 / 31	18850
2	10/11/2024	Philadelphia Flyers	O**	0-0-2	2-3	21,53	48	0-5	3-4	26-31	33 / 32	18875+
3	10/15/2024	@ Tampa Bay Lightning	L	0-1-2	1-4	8p	21	1-3	5-5	27-27	88 / 31	19092+
<u>4</u> 5	10/17/2024	@ Florida Panthers @ Philadelphia Flyers	W*	1-1-2 2-1-2	3-2 3-0	53,43,9 21,6,44	9 21	0-2 0-2	0-1 3-3	33-28 32-26	32 / 72 32 / 33	17865 19083
6	10/19/2024	@ Chicago Blackhawks	W	3-1-2	6-3	20,9p,20,8,6p,24	8	2-3	4-5	30-34	32 / 34	17118
7	10/26/2024	Pittsburgh Penguins	W	4-1-2	4-3	40,44,9,13	13	0-3	2-2	34-24	32 / 39	18748
8	10/28/2024	Carolina Hurricanes	O*	4-1-3	3-4	6,43,24	20	0-3	3-3	27-32	52 / 32	18682
9	10/30/2024	New Jersey Devils	L	4-2-3	0-6		13	0-4	1-2	20-22	25 / 31	18717
10	11/02/2024 11/05/2024	@ San Jose Sharks @ Anaheim Ducks	W	5-2-3 6-2-3	3-2 5-1	24,74,24 6p,44,40,74,20	24 44	0-2 1-5	2-2 3-4	28-23 37-22	32 / 29 32 / 1	17435+ 13538
12	11/07/2024	@ Los Angeles Kings	W	7-2-3	4-2	8p,74,43,9	43	1-3	4-4	23-28	32 / 35	17855
13	11/09/2024	Edmonton Oilers	L	7-3-3	3-7	40,17,24p	28	1-2	2-3	20-31	74 / 32	18714
14	11/12/2024	Calgary Flames	W	8-3-3	3-1	40p,24,26	24	1-3	2-2	32-29	32 / 80	18781
15	11/14/2024	New York Islanders	L	8-4-3	2-5	23,57	18	0-1	4-5	26-32	40 / 32	18728
16	11/16/2024	Chicago Blackhawks	W	9-4-3	4-1	40p,26,9,53	26	1-3	1-1	33-29	31 / 40	18620
17	11/17/2024 11/19/2024	Nashville Predators New York Rangers	L L	9-5-3 9-6-3	3-5 3-4	54,40p,44 43,44,8	91 20	1-2 0-3	0-2 2-2	27-22 24-33	74 / 32 31 / 31	18587 18688
19	11/23/2024	@ Ottawa Senators	W	10-6-3	4-3	74p,53,74,44	44	1-6	1-3	21-29	32 / 35	18995+
20	11/26/2024	@ Boston Bruins	W	11-6-3	2-0	74p,8	74	1-2	3-3	15-33	32 / 1	17850+
21	11/27/2024	@ Pittsburgh Penguins	L	11-7-3	4-5	54,24,43,40	17	0-1	3-4	29-23	35 / 31	16016
22	11/29/2024	@ Buffalo Sabres	W*	12-7-3	4-3	74,8p,24,8	8	1-4	5-5	22-34	32 / 1	18059
23	12/01/2024	@ Detroit Red Wings	W*	13-7-3	5-4	74p,74p,24,26,74	74	2-4	3-4	32-31	32 / 35	19515
24	12/03/2024 12/06/2024	@ Minnesota Wild Columbus Blue Jackets	O* W	13-7-4 14-7-4	2-3 5-2	43p,74 6,44,24,74p,24	97 24	1-3 1-2	1-1 3-3	32-29 17-32	32 / 32 32 / 90	18076+ 18529
26	12/08/2024	Tampa Bay Lightning	L	14-7-4	2-4	43,44	59	0-3	2-4	25-33	88 / 32	18290
27	12/10/2024	St. Louis Blues	O*	14-8-5	3-4	81,40p,74	81	1-3	1-2	25-25	30 / 35	18754
28	12/12/2024	Florida Panthers	W	15-8-5	4-0	7,20,6,74p	7	1-1	2-2	19-27	32 / 72	18614
29	12/14/2024	Boston Bruins	L	15-9-5	1-5	63	39	0-2	3-4	20-28	1 / 35	18787
30	12/16/2024	Colorado Avalanche	0*	16-9-5	3-1	44,44s,44	44	0-2	4-4	25-31	35 / 39	18856
31	12/18/2024 12/19/2024	@ Utah Hockey Club @ Vegas Golden Knights	L	16-9-6 16-10-6	2-3 1-3	20p,81 53	98 71	1-3 0-2	2-3 1-1	26-31 20-21	70 / 35 33 / 32	11131+ 17779+
33	12/21/2024	Ottawa Senators	O*	16-10-7	4-5	6,43,74,6	85	0-2	4-4	25-22	1/32	18940+
34	12/23/2024	San Jose Sharks	W	17-10-7	4-3	6,44,40,40p	40	1-5	2-3	24-29	35 / 30	18791
35	12/28/2024	Seattle Kraken	0*	17-10-8	4-5	6p,8,6,74	29	1-2	3-3	22-29	31 / 35	18905+
36	12/31/2024	@ Calgary Flames	L	17-11-8	1-3	6p	91	1-2	2-2	24-29	32 / 32	19289+
37	01/02/2025 01/03/2025	@ Seattle Kraken Nashville Predators	W** L	18-11-8 18-12-8	4-3 0-3	63,8,57	9 91	0-2 0-3	1-2 2-2	22-27 27-19	32 / 31 74 / 32	17151+ 18894+
39	01/06/2025	@ Montréal Canadiens	O*	18-12-9	4-5	9,9,23,74p	14	1-3	2-2	20-24	35 / 32	21105+
40	01/08/2025	@ Washington Capitals	O*	18-12-10	1-2	8p	80	1-4	2-2	31-18	48 / 32	17941
41	01/10/2025	@ Carolina Hurricanes	L	18-13-10	0-2	·	11	0-3	3-3	14-20	34 / 35	18700+
42	01/11/2025	@ Toronto Maple Leafs	W	19-13-10	3-0	6,43,44	6	0-0	3-3	18-20	32 / 35	19104+
43	01/14/2025	@ Winnipeg Jets	L	19-14-10	1-6	21	81	0-2	2-3	24-33	37 / 32	14050
44	01/16/2025 01/18/2025	Los Angeles Kings Edmonton Oilers	L W	19-15-10 20-15-10	1-5 3-2	43 43p,20,43p	15 43	0-5 2-4	2-3 1-2	21-21 27-15	35 / 35 35 / 74	18913+ 18965+
46	01/21/2025	Buffalo Sabres	L	20-13-10	2-3	34,40	77	0-1	2-2	34-26	1/35	19064+
47	01/23/2025	@ Edmonton Oilers	L	20-17-10	2-6	6,17	19	0-0	2-4	26-34	30 / 35	18347+
48	01/25/2025	Washington Capitals	W	21-17-10	2-1	43,43	43	0-2	2-2	25-33	32 / 79	18876+
49	01/27/2025	@ St. Louis Blues	W	22-17-10	5-2	8,8p,9p,24s,57	9	2-2	4-5	30-26	32 / 50	17445
50	01/29/2025	@ Nashville Predators	W	23-17-10	3-1	21,94,24p	94	1-3	3-3	22-32	35 / 74	17159+
51 52	01/31/2025 02/02/2025	@ Dallas Stars Detroit Red Wings	L O*	23-18-10 23-18-11	3-5 2-3	8,74p,7 24,72	93	1-5 0-0	1-2 1-1	29-16 27-18	29 / 35 34 / 32	18532+ 18872+
53	02/04/2025	Colorado Avalanche	W	24-18-11	3-0	74,6p,18	74	1-6	2-2	31-25	35 / 39	18924+
54	02/06/2025	@ San Jose Sharks	W*	25-18-11	2-1	81p,18	18	1-4	2-2	24-34	35 / 41	11509
55	02/08/2025	Toronto Maple Leafs	W	26-18-11	2-1	17,6p	6	1-2	2-2	25-28	32 / 60	19022+
56	02/22/2025	@ Vegas Golden Knights	L	26-19-11	1-3	74	20	0-2	3-3	34-35	33 / 32	18309+
57 58	02/23/2025 02/26/2025	@ Utah Hockey Club @ Los Angeles Kings	L	26-20-11	1-2	74p	11	1-4	3-4	16-32	70 / 31	11131+
59	02/27/2025	@ Anaheim Ducks										
60	03/01/2025	@ Seattle Kraken										
61	03/05/2025	Anaheim Ducks										
62	03/07/2025	Minnesota Wild										
63	03/09/2025	Dallas Stars										
64	03/11/2025 03/12/2025	Montréal Canadiens @ Calgary Flames										
66	03/12/2025	Chicago Blackhawks										
67	03/16/2025	Utah Hockey Club										
68	03/18/2025	Winnipeg Jets										
69	03/20/2025	@ St. Louis Blues										
70	03/22/2025	@ New York Rangers										
71 72	03/24/2025 03/26/2025	@ New Jersey Devils @ New York Islanders										
73	03/28/2025	@ Columbus Blue Jackets										
74	03/30/2025	@ Winnipeg Jets										
75	04/02/2025	Seattle Kraken										
76	04/05/2025	Anaheim Ducks										
77	04/06/2025	Vegas Golden Knights										
78 79	04/08/2025 04/10/2025	@ Dallas Stars @ Colorado Avalanche										
80	04/10/2025	Minnesota Wild										
81	04/14/2025	San Jose Sharks										
82	04/16/2025	Vegas Golden Knights										




Oct 9 Oct 11			#7	#8	# 13	# 17	# 18	HOGLANDER # 21
Oct 11	Vs CGY	2-0,3/0 18:21	0-0,1/-1 18:58	1-0,2/0 17:05	DNP	0-1,2/1 22:23		0-1,2/0 15:04
	Vs PHI	0-0,2/0 22:49	0-0,0/0 21:28	0-1,2/1 20:13	DNP	0-0,3/0 25:53		1-0,2/0 13:14
Oct 15	@ TBL	0-1,1/-2 17:46	0-0,0/-1 15:49	1-0,4/-1 18:07	0-0,1/-1 12:59	0-0,1/-1 24:24		0-0,2/0 14:00
Oct 17	@ FLA	0-1,5/1 20:23	0-0,1/0 19:53	0-0,1/0 20:25	0-0,0/0 14:30	0-0,2/0 26:17		0-0,1/0 18:11
Oct 19	@ PHI	1-0,2/1 15:09	0-0,2/1 20:14	0-1,2/1 18:26	DNP	0-0,0/2 21:38		1-0(W),1/1 15:20
Oct 22	@ CHI	1-0,1/-1 14:24	0-0,1/-2 20:21	1-1(W),2/1 16:07	0-0,0/0 10:25	0-1,1/2 21:09		0-0,3/0 12:55
Oct 26	Vs PIT	0-1,4/0 19:03	0-0,1/-1 18:04	0-1,3/-1 18:57	1-0(W),3/1 09:25	0-0,0/0 24:00		0-0,2/-1 15:50
Oct 28	Vs CAR	1-1,3/1 19:34	0-0,0/-1 19:34	0-0,3/-1 16:37	0-0,1/-1 11:09	0-0,1/1 21:51		0-1,0/0 12:14
Oct 30	Vs NJD	0-0,0/-1 18:41	0-0,1/-2 17:24	0-0,2/-1 15:05	0-0,0/-2 11:39	0-0,1/0 22:23		0-0,1/-2 12:59
Nov 2	@ SJS	0-0,2/0 18:30	0-1,2/1 18:52	0-2,1/2 20:06	0-0,0/0 11:35	0-1,1/2 24:49		0-1,0/1 10:14
Nov 5	@ ANA	1-1,2/1 17:37	0-0,3/1 17:06	0-1,3/1 19:57	DNP	0-0,2/1 20:52		0-0,1/0 13:04
Nov 7	@ LAK	0-0,1/0 03:14	0-0,1/0 18:20	1-0,2/1 22:43	DNP	0-1,0/2 21:49		0-0,2/0 11:32
Nov 9	Vs EDM	DNP	0-0,2/0 19:12	0-0,0/-1 18:48	DNP	1-0,1/-1 20:28		0-0,1/0 12:56
Nov 12	Vs CGY	DNP	0-0,0/0 18:00	0-0,1/0 20:09	0-0,1/0 10:19	0-0,0/0 21:55		0-0,1/-1 09:23
Nov 14	Vs NYI	DNP	0-0,1/0 17:59	0-0,1/0 20:38	DNP	0-1,2/-1 27:00		0-0,1/-1 11:27
Nov 16	Vs CHI	DNP	0-0,1/0 18:19	0-1,1/1 19:13	DNP	0-0,2/1 22:54		0-0,1/0 11:35
Nov 17	Vs NSH	DNP	0-0,2/-1 17:30	0-1,5/-1 19:55	DNP	0-0,0/-1 25:13		0-0,0/0 10:48
Nov 19	Vs NYR	DNP	0-1,2/-1 14:49	1-0,3/1 20:58	0-0,0/-1 10:05	0-1,0/1 24:47		0-0,1/-1 10:06
Nov 23	@ OTT	DNP	0-0,2/2 20:07	0-1,2/0 20:58	0-0,0/0 11:02	0-1,2/3 27:38		0-0,0/0 08:38
Nov 26	@ BOS	0-0,0/0 17:11	0-0,1/1 19:25	1-1,3/1 19:22	0-0,1/0 07:10	0-0,1/0 22:25		0-0,1/0 07:40
Nov 27	@ PIT	0-0,2/-1 16:59	0-0,1/-1 17:34	0-1,2/0 19:41	DNP	0-1,2/2 25:50		0-0,0/1 09:14
Nov 29	@ BUF	0-2,2/2 21:02	0-0,0/0 20:08	2-1(W),6/-1 23:37	DNP	DNP		0-0,0/0 06:28
Dec 1	@ DET	0-1,3/0 20:39	0-0,2/1 21:44	0-0,1/0 19:43	DNP	DNP		0-0,1/-2 10:33
Dec 3	@ MIN	0-0,4/-2 19:10	0-1,3/1 20:11	0-1,4/0 24:02	DNP	DNP		0-0,2/0 13:34
Dec 6	Vs CBJ	1-1,2/0 16:51	0-0,1/0 22:21	0-1,0/1 17:06	DNP	DNP		0-0,0/0 10:10
Dec 8	Vs TBL	0-0,1/-2 17:47	0-0,1/0 22:31	0-0,2/0 20:26	DNP	DNP		0-0,1/0 10:42
Dec 10	Vs STL	0-2,2/-1 20:21	0-0,1/-1 20:23	0-2,1/1 21:26	DNP	DNP		0-0,0/-1 10:56
Dec 12	Vs FLA	1-0,1/1 14:39	1-0(W),1/1 21:24	0-0,2/0 16:49	DNP	DNP		0-0,0/1 13:19
Dec 14	Vs BOS	0-0,2/0 17:48	0-0,1/-1 20:38	0-0,4/0 19:57	DNP	DNP		0-0,1/0 11:40
Dec 16	Vs COL	0-0,0/0 19:11	0-0,2/0 24:16	0-0,0/1 20:46	DNP	DNP		0-0,0/0 07:48
Dec 18	@ UTA	0-0,1/0 18:13	0-0,1/-1 22:16	0-0,4/-1 21:24	DNP	DNP		0-0,0/0 10:16
Dec 19	@ VGK	0-0,1/-1 16:51	0-0,0/-1 17:19	0-0,4/-2 20:37	DNP	DNP		DNP
Dec 21	Vs OTT	2-0,3/-1 14:51	0-0,2/-1 19:24	0-1,1/0 17:53	DNP	DNP		DNP
Dec 23	Vs SJS	1-0,1/0 20:18	0-0,0/0 21:06	0-1,4/0 22:42	DNP	DNP		0-1,2/2 11:44
Dec 28	Vs SEA	2-0,2/-1 17:15	0-2,1/-1 22:24	1-0,2/0 17:29	DNP	DNP		0-0,1/0 09:52
Dec 31	@ CGY	1-0,5/-1 18:17	0-0,1/-2 21:33	0-0,2/-2 20:07	DNP	DNP		0-0,1/0 09:49
Jan 2	@ SEA	0-0,1/1 15:43	0-0,0/1 21:15	1-0,4/-1 20:35	DNP	DNP		0-1,2/1 12:24
Jan 3	Vs NSH	0-0,0/-2 19:45	0-0,1/-1 17:33	0-0,1/-2 17:31	DNP	DNP		0-0,0/0 12:12
Jan 6	@ MTL	0-1,1/2 19:05	0-0,0/0 14:21	0-0,2/-2 17:41	DNP	DNP		0-1,0/1 12:01
Jan 8	@ WSH	0-0,3/-1 19:48	0-0,0/0 19:17	1-0,3/0 20:42	DNP	DNP		0-0,2/0 09:43
Jan 10	@ CAR	0-0,2/-1 18:05	0-0,0/-1 17:47	0-0,0/0 18:19	DNP	DNP		DNP
Jan 11	@ TOR	1-0(W),1/2 14:46	0-0,0/0 18:54	0-0,4/1 16:05	DNP	DNP		0-0,2/0 12:06
Jan 14	@ WPG	0-0,2/-1 16:40	0-0,0/-1 17:01	0-0,0/-1 15:58	DNP	0-0,0/-1 20:50		1-0,1/0 09:58
Jan 16	Vs LAK	0-0,0/-3 13:38	0-0,3/0 15:40	0-1,0/1 18:56	DNP	0-1,1/-1 22:13		0-0,3/0 14:40
Jan 18	Vs EDM	0-1,1/0 16:23	0-0,1/1 16:17	0-0,3/0 22:27	DNP	0-0,2/-1 22:27		0-0,3/0 09:13
Jan 21	Vs BUF	0-1,8/-1 17:28	0-1,2/1 17:39	0-0,1/0 19:18	DNP	0-0,4/-1 23:31		0-0,0/1 09:37
Jan 23	@ EDM	1-1,3/2 16:52	0-0,1/-2 21:51	0-0,0/-2 15:31	DNP	1-0,2/-1 24:52		DNP
lan 25	Vs WSH	0-1,1/0 19:21	0-0,2/0 19:55	0-0,2/0 18:01	DNP	0-2,1/0 23:39		0-1,2/1 11:06
an 27	@ STL	0-1,1/-1 16:22	0-0,2/-1 16:22	2-0,6/1 20:15	DNP	0-0,0/1 21:35		0-0,0/0 10:35
lan 29	@ NSH	0-0,3/-1 18:26	0-0,1/-1 12:58	0-0,1/0 15:31	DNP	0-0,1/1 22:34		1-0,2/2 10:35
lan 31	@ DAL	0-0,4/-3 21:25	1-0,4/-1 15:43	1-0,3/0 20:14	DNP	0-1,1/-2 25:22		0-1,2/0 12:26
Feb 2	Vs DET	0-0,3/0 18:14	DNP	0-0,4/-1 20:41	DNP	0-0,2/0 26:44	0-0,0/0 14:04	0-0,3/0 09:12
Feb 4	Vs COL	1-0,4/0 20:38	0-0,0/0 13:45	0-0,0/1 13:45	DNP	0-2,3/1 24:24	1-0,3/1 14:02	0-0,1/0 09:25
Feb 6	@ SJS	0-0,2/-1 20:59	0-0,0/0 14:16	0-0,0/0 11:22	DNP	0-0,2/-1 24:33	1-0(W),6/1 14:07	0-0,0/0 10:53
eb 8	Vs TOR	1-0(W),1/0 14:26	0-0,0/0 15:04	0-0,4/0 14:04	DNP	1-1,2/1 23:20	0-0,1/-1 13:34	0-0,0/0 11:53
Feb 22	@ VGK	0-0,2/-1 19:33	0-1,1/0 14:28	0-0,3/-1 17:48	DNP	0-0,5/-2 27:33	0-0,1/-1 16:09	0-0,1/-1 12:49
Feb 23	@ UTA	0-0,1/-1 17:42	DNP	0-0,1/0 16:25	0-0,0/0 07:12	0-0,2/0 24:22	0-0,0/-1 13:15	0-0,0/0 11:57



Date	Орр.	SUTER # 24	PETTERSSON # 25	FORBORT # 27	PETTERSSON # 29	PETTERSSON # 40	HUGHES # 43	SHERWOOD # 44
Oct 9	Vs CGY	DNP	DNP	0-0,1/-2 16:53		0-1,1/0 23:34	0-2,0/2 23:48	0-0,2/-1 13:44
ct 11	Vs PHI	0-1,0/1 13:58	DNP	0-1,1/2 17:49		0-0,1/0 19:24	0-0,1/0 31:29	0-0,3/1 12:54
ct 15	@ TBL	0-0,1/-2 12:07	DNP	0-0,1/-1 15:58		0-0,3/-1 18:09	0-0,3/-2 26:29	0-0,0/-2 09:50
Oct 17	@ FLA	0-0,1/0 10:57	DNP	DNP		0-0,1/0 20:15	1-1,9/1 26:58	0-1,1/1 12:55
Oct 19	@ PHI	0-0,2/0 13:02	DNP	DNP		0-1,2/1 18:41	0-0,4/1 21:36	1-0,5/1 11:52
oct 22	@ CHI	1-0,1/0 14:51	DNP	DNP		0-1,1/1 18:25	0-2,5/3 19:49	0-2,3/2 15:12
Oct 26	Vs PIT	0-0,1/1 12:46	DNP	DNP		1-0,2/-1 19:11	0-0,3/1 25:59	1-0,2/1 12:48
Oct 28	Vs CAR	1-0,4/0 11:28	DNP	DNP		0-0,1/-1 16:38	1-1,6/-1 25:39	0-0,1/0 13:14
Oct 30	Vs NJD	0-0,2/-2 15:36	DNP	DNP		0-0,2/-2 19:37	0-0,3/-1 26:23	0-0,2/-1 13:00
lov 2	@ SJS	2-0(W),3/2 12:39	DNP	0-0,0/-1 15:18		0-0,1/1 19:39	0-1,6/0 25:57	0-0,1/-1 12:53
lov 5	@ ANA	0-0,2/1 16:05	DNP	DNP		1-0,6/1 18:09	0-3,3/2 20:54	1-1(W),1/2 12:12
lov 7	@ LAK	0-0,1/1 19:46	DNP	DNP		0-0,1/0 20:17	1-1(W),2/2 23:22	0-0,3/-1 13:52
lov 9	Vs EDM	1-0,4/-2 18:29	DNP	DNP		1-1,2/-1 19:10	0-1,4/-2 24:52	0-0,0/0 15:44
lov 12	Vs CGY	1-0(W),4/1 16:19	DNP	DNP		1-1,3/1 19:05	0-1,2/-1 23:50	0-0,4/1 17:10
lov 14	Vs NYI	0-0,0/-1 16:31	DNP	DNP		0-0,6/0 18:45	0-0,4/-2 27:10	0-0,0/-1 12:42
Nov 16	Vs CHI	0-1,1/0 14:57	DNP	DNP		1-0,3/2 20:39	0-1,2/2 25:37	0-1,2/1 15:35
lov 17	Vs NSH	0-0,2/0 13:19	DNP	DNP		1-0,2/0 21:35	0-1,2/-1 27:25	1-0,1/0 17:29
lov 19	Vs NYR	0-1,2/0 18:20	DNP	DNP		0-2,1/1 20:41	1-0,5/0 28:17	1-0,7/1 16:48
lov 23	@ OTT	0-0,1/0 18:01	DNP	DNP		0-2,1/1 19:10	0-0,2/0 05:12	1-1(W),1/1 20:17
lov 26	@ BOS	0-1,1/1 16:37	DNP	DNP		0-0,0/0 18:01	0-1,2/0 24:10	0-0,2/0 16:29
lov 27	@ PIT	1-0,3/0 17:09	DNP	DNP		1-1,2/0 17:17	1-2,3/2 27:35	0-0,1/1 16:40
lov 29	@ BUF	1-1,4/0 19:16	DNP	DNP		0-1,1/-1 22:36	0-2,2/2 28:31	0-0,1/-1 13:34
Dec 1	@ DET	1-0,4/1 19:29	DNP	DNP		0-3,1/1 21:57	0-3,4/0 31:04	0-0,1/0 18:09
Dec 3	@ MIN	0-0,1/-1 18:37	DNP	DNP		0-2,3/-1 20:20	1-0,2/-3 27:00	0-0,1/0 14:00
Dec 6	Vs CBJ	2-0(W),3/2 17:14	DNP	DNP		0-1,1/0 18:39	0-2,1/3 26:25	1-0,1/1 14:14
ec 8	Vs TBL	0-1,1/0 19:39	DNP	DNP		0-0,0/-2 19:15	1-0,4/1 20:18	1-0,4/1 14:54
Dec 10	Vs STL	0-0,0/2 18:01	DNP	DNP		1-1,5/0 23:15	0-0,4/0 29:50	0-0,1/-1 13:56
Dec 12	Vs FLA	0-0,2/0 15:15	DNP	0-0,0/1 19:39		0-0,0/0 14:27	0-2,2/1 22:27	0-0,1/0 14:34
Dec 14	Vs BOS	0-0,1/0 16:51	DNP	DNP		0-0,2/-2 15:10	0-0,3/0 27:38	0-0,2/-1 13:47
Dec 16	Vs COL	0-1,1/1 14:26	DNP	DNP		0-0,4/-1 16:30	0-1,2/1 25:14	3-0(W),7/3 12:45
Dec 18	@ UTA	0-0,1/0 14:31	DNP	DNP		0-0,2/0 20:44	0-2,6/1 26:19	0-0,0/0 16:08
Dec 19	@ VGK	0-0,2/-1 14:22	DNP	0-0,1/-1 16:38		0-0,0/-1 17:20	0-0,2/0 26:11	0-1,2/1 16:06
Dec 21	Vs OTT	0-1,2/2 17:03	DNP	0-0,2/1 17:18		0-0,2/-1 19:00	1-2,5/1 26:20	0-0,3/-1 14:04
Dec 23	Vs SJS	0-0,0/-1 16:50	DNP	0-0,0/1 16:41		2-0(W),4/2 14:56	0-2,1/1 24:45	1-0,2/1 12:58
Dec 28	Vs SEA	0-0,0/0 16:19	DNP	0-1,0/-1 20:07		DNP	DNP	0-0,0/-1 14:04
Dec 31	@ CGY	0-0,0/-2 19:27	DNP	0-0,0/0 18:01		DNP	DNP	0-0,1/-2 14:16
an 2	@ SEA	0-0,0/0 19:25	DNP	0-1,0/-1 21:59		DNP	DNP	0-0,3/0 17:47
lan 3	Vs NSH	0-0,1/-2 17:06	DNP	0-0,2/0 20:38		DNP	DNP	0-0,5/-2 15:27
lan 6	@ MTL	0-0,1/-1 18:08	DNP	0-0,0/-1 18:51		DNP	0-2,1/0 26:15	0-0,3/-2 13:27
lan 8	@ WSH	0-0,3/0 19:44	DNP	0-0,0/-1 16:06		DNP	0-1,2/-1 27:13	0-1,2/0 17:23
an 10	@ CAR	0-0,0/0 14:32	DNP	0-0,2/0 13:40		0-0,0/-1 20:27	0-0,1/-1 28:57	0-0,0/0 15:53
lan 11	@ TOR	0-0,0/0 14:32	DNP	0-0,0/0 18:44		0-1,0/1 16:08	1-1,0/3 23:41	1-0,3/1 17:38
an 14	@ WPG	0-0,7/2 16:09	DNP	0-0,3/-2 18:38		0-1,0/1 10:06	0-0,2/-1 23:51	0-0,0/-2 17:00
an 14 an 16	Vs LAK	0-0,3/-1 16.23	DNP	0-0,3/-2 16:38		0-0,1/-1 17:57	1-0,3/-1 29:26	0-0,0/-2 17:00
an 16 lan 18	Vs LAK Vs EDM	0-0,2/1 15:42	DNP	0-0,0/-2 16:09		0-0,3/-1 20:39		
an 18 an 21	Vs EDM Vs BUF		DNP	0-0,0/0 17:08			2-0(W),5/0 24:57	0-0,0/-1 13:19 0-0.2/-1 15:27
an 21 an 23	@ EDM	0-0,1/0 17:47	DNP	,		1-0,3/-1 17:54	0-1,2/-2 26:10	,
an 23 an 25	WS WSH	0-1,3/1 18:35 0-0,0/1 18:02	0-0,0/1 10:37	0-0,2/0 19:58 0-0,2/0 19:51		0-0,0/-1 17:12 0-0,2/2 15:33	0-1,3/0 25:12	0-0,0/-1 06:10 DNP
							2-0(W),2/1 26:38	
an 27	@ STL	1-1,1/3 19:30	0-0,0/-1 11:53	0-0,0/1 21:04		0-1,7/0 14:24	0-2,3/1 24:25	DNP
an 29	@ NSH	1-0,1/-1 18:30	DNP	0-1,0/0 19:49		0-1,1/2 18:42	0-2,2/2 24:36	DNP
an 31	@ DAL	0-0,0/-2 16:50	DNP	0-0,2/0 15:36	0.0.4/4.05:57	0-1,3/-2 22:29	0-1,1/0 23:26	DNP
eb 2	Vs DET	1-0,3/0 14:56	0-1,2/0 16:12	0-0,0/0 19:35	0-0,1/-1 25:57	0-0,1/0 18:59	DNP	0-1,2/0 15:28
eb 4	Vs COL	0-0,1/0 16:11	0-0,1/0 13:57	0-0,0/0 15:42	0-0,2/1 23:03	0-0,1/1 17:43	DNP	0-0,4/0 13:22
eb 6	@ SJS	0-1,1/-1 16:48	0-0,3/0 13:02	0-0,0/-1 17:40	0-0,0/0 20:35	0-0,0/0 19:33	DNP	0-0,0/0 14:36
eb 8	Vs TOR	0-0,1/-1 16:25	0-0,0/0 11:19	0-1,2/1 18:57	0-0,1/-1 23:46	0-1,1/1 18:31	DNP	0-0,2/1 18:31
eb 22	@ VGK	0-0,4/-1 15:19	0-0,1/1 13:36	0-0,0/-1 17:33	0-0,1/0 21:17	0-0,1/-1 15:59	DNP	0-1,1/-1 14:22
eb 23	@ UTA	0-1,1/0 17:41	0-0,0/0 14:48	0-0,0/0 16:21	0-0,2/-1 20:38	0-1,0/0 18:11	DNP	0-0,1/0 15:08



Date	Орр.	JUULSEN # 47	BLUEGER # 53	MYERS # 57	CHYTIL #72	DEBRUSK # 74	JOSHUA #81	AMAN #88
Oct 9	Vs CGY	DNP	0-0,1/-1 13:23	0-0,2/-1 19:38		0-1,2/0 18:44	DNP	0-0,0/-1 12:13
Oct 11	Vs PHI	0-0,3/0 19:39	1-0,3/1 13:33	0-0,0/0 00:36		0-0,4/0 16:31	DNP	DNP
Oct 15	@ TBL	0-0,3/-1 12:27	0-0,0/-2 11:25	0-0,2/-2 20:00		0-1,0/-1 16:26	DNP	DNP
Oct 17	@ FLA	DNP	1-0,1/1 12:38	0-0,1/1 21:02		0-1,3/1 16:31	DNP	0-1,1/0 09:26
Oct 19	@ PHI	DNP	0-1,0/1 15:51	0-1,3/1 22:30		0-1,0/1 16:55	DNP	0-0,1/0 09:31
Oct 22	@ CHI	DNP	0-1,4/2 16:36	0-0,0/-1 22:34		0-0,0/-1 13:09	DNP	0-1,0/0 10:41
Oct 26	Vs PIT	DNP	0-1,0/0 12:26	0-1,0/-1 18:39		0-0,2/0 16:30	DNP	DNP
Oct 28	Vs CAR	DNP	0-0,0/0 15:42	0-0,0/1 20:37		0-0,2/0 17:16	DNP	DNP
Oct 30	Vs NJD	0-0,1/-1 13:46	0-0,1/-1 13:31	0-0,1/-3 16:43		0-0,0/0 14:29	DNP	DNP
Nov 2	@ SJS	DNP	0-0,0/-1 14:31	0-0,3/0 20:46		1-0,2/0 14:35	DNP	DNP
Nov 5	@ ANA	DNP	0-1,1/2 14:16	0-0,1/0 20:48		1-0,2/1 15:07	DNP	DNP
Nov 7	@ LAK	DNP	0-0,1/-1 14:05	0-0,0/0 22:37		1-0,5/1 14:47	DNP	DNP
Nov 9	Vs EDM	0-0,0/-3 07:19	0-1,1/1 16:40	0-0,0/1 17:31		0-1,0/-2 17:04	DNP	0-0,0/-2 11:39
Nov 12	Vs CGY	DNP	0-0,1/0 15:33	0-0,0/0 20:51		0-1,3/1 16:34	DNP	DNP
Nov 14	Vs NYI	DNP	0-1,3/0 13:47	1-0,2/0 19:18		0-0,0/-1 13:50	0-0,0/-1 12:05	DNP
Nov 16	Vs CHI	0-0,2/0 13:37	1-0,2/1 14:03	0-0,3/1 19:40		0-1,1/1 14:46	0-0,0/0 11:29	DNP
Nov 17	Vs NSH	0-0,0/1 13:17	0-0,1/-1 16:18	0-1,1/-1 19:16		0-0,3/0 17:18	0-0,0/-2 13:30	DNP
Nov 19	Vs NYR	0-0,0/-1 14:24	0-0,0/-1 14:56	0-0,0/-1 18:04		0-0,2/1 18:49	0-1,0/0 13:24	DNP
Nov 23	@ OTT	0-0,0/-1 18:50	1-0,1/0 16:49	0-1,0/0 21:48		2-1,5/2 18:30	0-0,2/0 13:22	DNP
Nov 26	@ BOS	0-0,0/1 19:37	0-0,0/0 17:28	0-0,0/0 18:49		1-0(W),3/0 16:44	0-0,0/1 13:24	DNP
Nov 27	@ PIT	0-0,1/-1 13:44	0-0,4/-1 12:59	0-0,0/-1 17:30		0-0,3/1 16:28	0-0,0/-1 14:10	DNP
Nov 29	@ BUF	0-0,1/-1 15:12	0-0,1/0 14:26	0-0,1/2 22:45		1-0,1/0 20:33	0-0,0/-2 11:07	DNP
Dec 1	@ DET	0-0,0/0 17:03	0-0,1/0 14:11	0-0,3/-1 22:48		3-1(W),4/2 21:46	0-1,0/1 13:52	DNP
Dec 3	@ MIN	0-0.1/1 18:15	0-0,1/0 15:07	0-0.1/-2 21:55		1-0,6/-1 19:38	0-0.0/0 15:22	DNP
Dec 6	Vs CBJ	0-0,0/0 15:43	0-1,0/1 16:50	0-0,1/1 21:20		1-0,3/0 17:56	0-0,1/1 13:19	DNP
Dec 8	Vs TBL	0-0.1/-1 18:28	0-0,0/1 15:33	0-1.1/2 23:12		0-0.5/-2 19:03	0-0.0/1 13:02	DNP
Dec 10	Vs STL	0-0.0/0 16:17	0-0.2/-1 12:36	0-1.1/0 22:31		1-0.4/-1 20:05	1-0.1/1 14:41	DNP
Dec 12	Vs FLA	0-0,1/1 19:46	0-2,1/2 16:10	0-0,1/1 22:44		1-0,2/0 13:16	0-0,0/0 10:58	DNP
Dec 14	Vs BOS	0-0,1/1 17:32	0-0,1/-2 12:35	0-0,0/-1 22:06		0-0,1/-2 13:43	0-0,0/0 10:23	DNP
Dec 16	Vs COL	0-0,1/1 18:45	0-0,1/-1 15:16	0-0,1/2 21:27		0-0,1/0 15:28	0-0,0/0 08:52	DNP
Dec 18	@ UTA	0-0,0/0 18:52	0-1,1/0 13:26	0-0,0/0 21:59		0-0,1/0 18:08	1-0,1/0 10:18	DNP
Dec 19	@ VGK	0-0,0/-1 16:38	1-0,4/0 14:15	0-0,1/1 22:24		0-0,1/-2 15:15	0-0,0/-1 12:04	DNP
Dec 21	Vs OTT	0-0,0/-2 15:31	0-0,1/-1 15:56	0-1,1/1 21:12		1-0,1/1 17:30	0-0,0/0 09:22	DNP
Dec 23	Vs SJS	0-0,0/-1 17:45	0-1,1/0 16:19	0-0,1/0 16:11		0-1,2/1 11:26	0-0,0/-1 12:11	DNP
Dec 28	Vs SEA	0-0,0/0 18:52	0-1,2/0 15:08	0-0,0/-2 22:14		1-1,4/0 16:44	0-0,3/-1 12:41	DNP
Dec 31	@ CGY	0-0,0/-1 19:24	0-0,1/-1 15:36	0-0,0/0 23:33		0-0,3/-1 16:57	0-0,0/-1 11:59	DNP
Jan 2	@ SEA	0-0,1/1 18:12	0-0,1/0 16:38	1-0,5/0 25:47		0-1,1/1 15:54	0-0,2/-1 14:23	DNP
Jan 3	Vs NSH	0-0,1/0 16:23	0-0,2/-1 14:01	0-0,2/-1 22:44		0-0,1/-1 16:23	0-0,0/0 10:23	DNP
Jan 6	@ MTL	0-0,2/-1 18:07	0-0,0/-1 14:46	0-1,0/2 20:55		1-0,2/-1 16:00	DNP	DNP
Jan 8	@ WSH	0-0,2/0 17:00	0-0,1/-1 17:43	0-0,2/-2 24:48		0-0,1/-1 17:50	DNP	DNP
Jan 10	@ CAR	0-0,0/-1 15:43	0-0,0/0 13:12	0-0,0/0 21:47		0-0,1/-1 17:00	DNP	DNP
Jan 11	@ TOR	0-0,1/0 17:52	0-0,0/0 13:17	0-2,0/2 23:52		0-0,1/2 16:28	DNP	DNP
Jan 14	@ WPG	0-0,2/-1 16:02	0-0,1/-1 14:37	0-0,3/-2 20:01		0-0,1/-1 15:16	DNP	DNP
Jan 16	Vs LAK	DNP	0-0,0/-1 15:05	0-0,3/-2 20:01		0-0,1/-1 17:44	DNP	DNP
Jan 18	Vs EDM	DNP	0-0,0/-1 12:39	0-0,1/-2 14.37		0-0,1/-1 17:44	DNP	DNP
Jan 21	Vs BUF	DNP	0-0,0/-1 12:39	DNP		0-0,2/0 15:11	DNP	DNP
Jan 23	@ EDM	DNP	0-0,1/-2 15:05	DNP		0-0,2/-2 14:58	DNP	DNP
Jan 25	Vs WSH	DNP	0-0,3/0 12:57	DNP		0-0,2/-2 14:30	DNP	DNP
Jan 27	@ STL	DNP	0-0,0/2 13:57	1-1.5/3 22:58		0-0,1/0 14:10	DNP	DNP
Jan 29	@ NSH	0-0,1/-1 13:52	0-0,1/0 13:27	0-1,1/1 24:36		0-0,1/0 15:23	0-0,0/0 11:48	DNP
Jan 31	@ DAL	0-0,0/0 14:19	0-0,0/1 11:59	0-1,1/1 24:30		1-0,4/-4 21:10	0-0,0/0 11.48	DNP
Feb 2	Vs DET	0-0,0/0 14.19	0-0,0/0 09:44	0-0,1/0 19:49	1-0,3/-1 20:03	0-0,0/0 18:36	0-0,1/-1 14.36	DNP
Feb 4	Vs COL	0-0,0/0 11.57 DNP	0-0,0/0 09:44	0-0,0/0 24.14	0-1,3/1 20:45	1-1(W),5/1 19:30	0-0,0/0 17:31	DNP
Feb 6	@ SJS	DNP	0-0,4/0 13:12	0-1,0/2 20:47	0-1,3/1 20.45	0-0,0/0 18:34	1-0,2/0 14:56	0-0,0/0 10:30
Feb 8	Us TOR	DNP	0-0,4/0 13:12	0-1,3/0 22:19	0-0,1/-1 19:44	0-0,0/0 18:34	0-0.1/0 15:50	0-0,0/0 10.30
Feb 22	@ VGK	DNP	0-0,2/-1 14.20	0-0,2/-1 24:44	0-1,3/0 14:06	1-0.2/0 15:29	0-0,1/0 15.50	0-0,1/0 09.56
Feb 23	@ UTA	DNP	0-0,1/0 11:49	0-0,1/-1 19:53	0-0,8/0 19:11	1-0,4/0 15:53	0-0,2/-1 13:53	DNP
1.6n 52	W UTA	טואר	0-0,1/0 12:32	0-0,0/-1 22:30	0-0,3/-1 10:10	1-0,4/0 10.03	0-0,0/0 15:22	DINE



Date	Орр.	MANCINI # 90	SILOVS #31	LANKINEN # 32	DEMKO # 35
Oct 9	Vs CGY		6/26 O 60:37	DND	DNP
Oct 11	Vs PHI		DND	2/31 O 65:00	DNP
Oct 15	@ TBL		3/26 L 59:21	DND	DNP
Oct 17	@ FLA		DND	2/28 W 62:09	DNP
Oct 19	@ PHI		DND	0/26 W 59:53	DNP
Oct 22	@ CHI		DND	3/34 W 60:00	DNP
Oct 26	Vs PIT		DND	3/24 W 60:00	DNP
Oct 28	Vs CAR		DND	4/32 O 60:19	DNP
Oct 30	Vs NJD		6/22 L 59:58	DND	DNP
Nov 2	@ SJS		DND	2/23 W 59:59	DNP
Nov 5	@ ANA		DND	1/22 W 60:00	DNP
Nov 7	@ LAK		DND 0/4 00:55	2/28 W 60:00 7/27 L 51:05	DNP DNP
Nov 9 Nov 12	Vs EDM Vs CGY		0/4 08:55 DND	1/27 L 51:05	DNP
Nov 14	Vs CG1		DND	4/31 L 57:12	DNP
Nov 16	Vs CHI		1/29 W 60:00	DND	DNP
Nov 17	Vs NSH		DND	4/21 L 58:51	DNP
Nov 19	Vs NYR		4/33 L 58:21	DND	DNP
Nov 23	@ OTT		DND	3/29 W 58:20	DNP
Nov 26	@ BOS		DND	0/33 W 60:00	DNP
Nov 27	@ PIT		5/23 L 57:48	DND	DNP
Nov 29	@ BUF		DND	3/34 W 63:06	DNP
Dec 1	@ DET		DND	4/31 W 64:00	DNP
Dec 3	@ MIN		DND	3/29 O 63:54	DNP
Dec 6	Vs CBJ		DNP	2/32 W 60:00	DND
Dec 8	Vs TBL		DNP	3/32 L 58:12	DND
Dec 10	Vs STL		DNP	DND	4/25 O 60:47
Dec 12	Vs FLA		DNP	0/27 W 60:00	DND
Dec 14	Vs BOS		DND	DNP	5/28 L 59:57
Dec 16	Vs COL		DND	DNP	1/31 W 60:00
Dec 18 Dec 19	@ UTA @ VGK		DNP DNP	DND 2/20 L 59:41	3/31 O 64:48 DND
Dec 19	Vs OTT		DNP	5/22 O 60:15	DND
Dec 23	Vs SJS		DNP	DND	3/29 W 60:00
Dec 28	Vs SEA		DNP	DND	5/29 O 62:15
Dec 31	@ CGY		DNP	2/28 L 58:01	DND
Jan 2	@ SEA		DNP	2/15 W 37:11	1/12 27:49
Jan 3	Vs NSH		DND	1/17 L 58:05	DNP
Jan 6	@ MTL		DND	5/24 O 60:41	DNP
Jan 8	@ WSH		DNP	2/18 O 63:53	DND
Jan 10	@ CAR		DNP	DND	2/20 L 58:01
Jan 11	@ TOR		DNP	0/20 W 59:31	DND
Jan 14	@ WPG		DNP	6/33 L 60:00	DND
Jan 16	Vs LAK		DNP	DND	5/21 L 59:55
Jan 18	Vs EDM		DNP	DND	2/15 W 60:00
Jan 21	Vs BUF		DND	DNP	3/26 L 58:15
Jan 23	@ EDM		DNP	DND	6/34 L 60:00
Jan 25	Vs WSH		DNP	1/33 W 60:00	DND
Jan 27	@ STL		DNP DNP	2/26 W 60:00	DND 1/32 W 59:51
Jan 29	@ NSH			DND DND	
Jan 31 Feb 2	@ DAL Vs DET	DNP	DNP DNP	3/18 O 64:18	3/14 L 58:54 DND
Feb 4	Vs COL	DNP	DNP	DND	0/25 W 60:00
Feb 6	@ SJS	DNP	DNP	DND	1/34 W 60:33
Feb 8	Vs TOR	DNP	DNP	1/22 W 50:00	0/6 10:00
Feb 22	@ VGK	DNP	DND	2/34 L 57:09	DNP
Feb 23	@ UTA	0-0,0/0 13:56	2/32 L 58:37	DND	DNP
		•			



Vancouver Canucks: Head Coach and Player Bios

Head Coach: Rick Tocchet

Named the 21st Head Coach in team history on Jan. 22/23. In his second season with the Vancouver Canucks, Tocchet posted a record of 50-23-9, and was named the winner of the Jack Adams Award as NHL Coach of the Year.

During the 2023.24 season, Tocchet was named a coach for the 2024 NHL All-Star game in Toronto. By the end of the season, he had led the Canucks to their first division title since 2012.13, and their first playoff appearance since 2019.20. The Canucks defeated the Nashville Predators in the first round

Tocchet began his coaching career in 2002 as an assistant coach with the Colorado Avalanche for two seasons. He then spent the 2005.06 season as an assistant coach with the Coyotes, before moving on to the Tampa Bay Lightning as both an assistant and head coach for two seasons. He then spent three season as an assistant coach with the Pittsburgh Penguins, winning two Stanley Cups, and was named the Head Coach of the Arizona Coyotes from 2017.18 to 2020.21.

#31: Arturs Silo	vs (G)		6' 4",	203	lbs. / I	Mar 2	2, 200	1 (23 yea	ars and 34	1 days
Drafted: 2019 VAN, 6th Acquired: Selected in the 2019 NHL Entry Draft. Last Win: NOV 16, 202 Last SO: MAY 3, 2024 Career Shootouts: 3/3	@ NASHVILLE (7)	VAN at the	Regular Season Regular Season Career Ir Season Career vs. Opp	GP 8 17	W 1 7	L 5 7	OT 1 2	GAA 3.82 3.15 -	SV% .862 .882	SO 0 0
2024-25 Highs:	Shots 33 Nov 19, 2024 vs NYR	Saves 30 Feb 23, 2025 @ UTA								
	Winning Streak	Point Streak	Losing Streak 3 Games Nov 19, 2024 - Feb 23, 2025		Shuto	ut Stre	ak		nutout Seque 60:11 , 2024 - Feb	
Regular Season Career Highs:	Shots 37 Feb 18, 2023 vs PHI	Saves 35 Feb 18, 2023 vs PHI								
	Winning Streak 3 Games Mar 31 - Apr 8, 2024	Point Streak 4 Games Mar 31 - Apr 10, 2024 (3-0-1)	Losing Streak 3 Games Nov 19, 2024 - Feb 23, 2025		Shuto	ut Stre	ak		nutout Seque 65:58 r 31 - Apr 3, 2	

CANUCKS TOTALS (REGULAR SEASON): 17 GPI, 7-7-2

2024.25 HIGHLIGHTS

- Appeared in his first game of the season, Oct. 9/24 vs CGY
- Won his first game of the season, Nov. 16/24 vs CHI

CAREER HIGHS (GAME)

Most Shots Faced: 37 - Feb. 18/23 vs PHI Most Saves: 35 - Feb. 18/23 vs PHI

CAREER TOTALS Shootout Record: 1-0 Penalty Shot Record: 0/0

Shutouts: 0

	· ,									• ,	
Acquired: Signed as a fr Last Win: FEB 8, 2025 v Last SO: JAN 11, 2025 Career Shootouts: 26/30	@ TORONTO (6)		Regular Season Regular Season Career	GP 35 147	W 19 64	L 9 52	OT 7 19	GAA 2.52 2.93	SV% .907 .905	SO 4 7	
Career Shootouts. 20/30	0 (.807), 3-3	Regular	Season Career vs. Opp	3	2	0	0	1.35	.946	0	
2024-25 Highs:	Shots 34 3 times	Saves 33 Nov 26, 2024 @ BOS									
	Winning Streak 4 Games 2 Times	Point Streak 9 Games Oct 11 - Nov 7, 2024 (7-0-2)	Losing Streak 2 Games Nov 14-17, 2024	Shutout Streak -				Shutout Sequence 101:31 Dec 8-19, 2024			
Regular Season Career Highs:	Shots 49 Dec 2, 2022 @ NYI	Saves 48 Dec 2, 2022 @ NYI									
	Winning Streak 4 Games 3 Times	Point Streak 9 Games Oct 11 - Nov 7, 2024 (7-0-2)	Losing Streak 3 Games 2 Times		Shutou	ut Stre	ak		nutout Seque 121:35 Mar 9-30, 202		

6' 2", 190 lbs. / Apr 28, 1995 (29 years and 304 days)

CANUCKS TOTALS (REGULAR SEASON): 35 GPI, 19-9-7

2024.25 HIGHLIGHTS

#32: Kevin Lankinen (G)

- Made his Canucks debut, Oct. 11/24 vs PHI
- Registered his first win as a Canuck, Oct. 17/24 at FLA
- Recorded his first shutout as a Canuck, Oct. 19/24 at PHI
- Recorded the fifth shutout of his career, Nov. 26/24 at BOS
- Set a new NHL record for most road wins to start a season (10-0-0), Dec. 1/24 at DET
- Recorded his third shutout of the season, Dec. 12/24 vs FLA
- Recorded his fourth shutout of the season, Jan 11/25 at TOR
- Set a new career-high in wins, Jan. 27/25 at STL

CAREER HIGHS (GAME)

Most Shots Faced: 49 - Dec. 12/22 Most Saves: 48 - Dec. 12/22

CAREER TOTALS Shootout Record: 5-3

Penalty Shot Record: 2/3, Latest Jan. 6/24, no goal (Marchment)

Shutouts: 7, Latest Jan. 11/25 at TOR

#35: Thatcher D	emko (G) (*Injured)		6'	4 ", 19	2 lbs.	/ De	c 8, 19	95 (29 ye	ears and 8	0 days
	vs COLORADO (2)	,	Regular Season Regular Season Career ar Season Career vs. Opp	GP 17 236 8	W 6 122 5	L 6 87 3	OT 3 20 0	GAA 2.87 2.80 2.33	SV% .891 .911 .920	SO 1 9 1
2024-25 Highs:	Shots 34 2 times	Saves 33 Feb 6, 2025 @ SJS								
	Winning Streak 2 Games Feb 4-6, 2025	Point Streak 3 Games Dec 16-23, 2024 (2-0-1)	Losing Streak 2 Games 2 Times		Shutou	ıt Stre	ak		nutout Seque 134:28 31 - Feb 6, 2	
Regular Season Career Highs:	Shots 53 Feb 12, 2022 vs TOR	Saves 51 Feb 12, 2022 vs TOR								
	Winning Streak 9 Games Jan 6 - Feb 6, 2024	Point Streak 9 Games Jan 6 - Feb 6, 2024 (9-0-0)	Losing Streak 6 Games Mar 22 - May 4, 2021		Shutou	ıt Stre	ak		nutout Seque 134:28 31 - Feb 6, 2	

CANUCKS TOTALS (REGULAR SEASON): 236 GPI, 122-87-20

2024.25 HIGHLIGHTS

- Made his first start of the season, Dec. 10/24 vs STL

- Recorded his first win of the season, Dec. 16/24 vs COL

- Recorded his first shutout of the season, Feb. 4/25 vs COL

CAREER HIGHS (GAME)

Most Shots Faced: 53 - Feb. 12/22 vs TOR Most Saves: 51 - Feb. 12/22 vs TOR

CAREER TOTALS Shootout Record: 10-5

Penalty Shot Record: 5/6 - Latest Oct. 31/23 vs NSH, no goal (Foudy)

Shutouts: 9, Latest Feb. 4/25 vs COL

#6: Brock Boese	er (R)				6' 1", 2	208 lbs. / F	eb 25, 1	997 (28 ye	ars and	1 day)
)25 @ ST. LOUIS (8)	y VAN at the	Regular	Regular Season r Season Career r Career vs. Opp	GP 50 529 22	G 18 197 17	A 17 222 6	P 35 419 23	+/- -17 -25 -2	PIM 16 142 12
2024-25 Highs:	Goals 2 3 Times	Assists 2 2 Times	Points 2 9 Times	+/- +2 4 Times		PIM Shots 4 8 2 Times Jan 21, 2025 vs BUF		8 n 21, 2025	TOI 22:49 Oct 11, 2024 vs PHI	
	Goal Streak 4 Games (6 Goals) Dec 21-31, 2024	Assist Streak 5 Games (5 Assists) Jan 18-27, 202	-	Point Streak 6 Games (3-4—7) t 15-28, 2024						
Regular Season Career Highs:	Goals Assists 4 3 Oct 11, 2023 5 Times vs EDM		Points 4 7 Times	+/- +5 Dec 9, 2018 @ STL	3	PIM 4 6 Times		Shots 10 by 16, 2021 vs CGY	2 Nov 1	FOI 4:21 15, 2023 3 NYI
	Goal Streak 4 Games 3 Times	Assist Streak 5 Games 3 Times	; F	Point Streak 9 Games 3 Times						

CANUCKS TOTALS (REGULAR SEASON): 529 GP, 197-222-419 142 PIM

2024.25 HIGHLIGHTS

- Recorded two goals, Oct. 9/24 vs EDM
- Recorded two points, Oct. 28/24 vs CAR
- Recorded two points, Nov. 5/24 at ANA
- Recorded two assists, Nov. 29/24 at BUF
- Recorded his 400th career point, Dec. 6/24 vs CBJ
- Played in his 500th career game, Dec. 12/24 vs FLA
- Scored two goals, Dec. 28/24 vs SEA
- Scored his fifth career opening minute goal, Jan. 11/25 at TOR

CAREER HIGHS (GAME)

G: 4 - Oct. 11/23 vs EDM

A: 3 - 5x, Latest Mar. 14/23 vs DAL

PTS: 4 - 7x, Latest Jan. 26/24 vs CBJ (3-1-4)

CAREER TOTALS

Hat Tricks: 6 - Latest Jan. 26/24 vs CBJ GWG: 27 - Latest Fb. 8/25 at TOR PPG: 71 - Latest Feb. 8/25 vs TOR SHG: 1 - Feb. 15/21 vs CGY

OT PTS: 3-13-16 **S-O:** 5/24, 1 GDG

Penalty Shot Record: 0/0

#7: Carson Soud	cy (D)			6'	5", 20	8 lbs. / Jul 2	7, 1994	(30 years	and 214	l days)
	25 @ VEGAS` ´			Regular Season ar Season Career on Career vs. Opp	GP 55 345 23	G 2 25 0	A 7 58 4	P 9 83 4	+/- -15 56 5	PIM 42 240 24
2024-25 Highs:	Goals 1 2 Times Goal Streak	Assists 2 Dec 28, 2024 vs SEA Assist S	Points 2 Dec 28, 2024 vs SEA	+/- +2 Nov 23, 202 @ OTT	4	PIM 10 Jan 16, 2025 vs LAK	Ja	Shots 4 an 31, 2025 @ DAL	Dec	TOI 4:16 16, 2024 COL
Regular Season Career Highs:	Goals 2 2 Times	Assists 2 6 Times	Points 2 10 Times	- +/- +5 Nov 29, 202 @ BUF	:1	PIM 10 3 Times	Ma	Shots 8 ar 22, 2022 @ ARI	Dec	TOI 4:16 16, 2024 COL
	Goal Streak 2 Games (2 Goals) Dec 3-5, 2019	Assist S 2 Gam 7 Tim	nes	Point Streak 2 Games 15 Times						

CANUCKS TOTALS (REGULAR SEASON): 95 GP, 4-11-15, 54 PIM

2024.25 HIGHLIGHTS

- Made his season debut, Oct. 9/24 vs CGY
- Recorded his first point of the season, Nov. 2/24 at SJS
- Scored his first goal of the season, Dec. 12/24 vs FLA
- Recorded two assists, Dec. 28/24 vs SEA

CAREER HIGHS (GAME)

G: 2 - 2x, Latest Mar. 22/22 at ARI **A:** 2 - 6x, Latest Dec. 28/24 vs SEA **PTS:** 2 - 10x, Latest Dec. 28/24 vs SEA

CAREER TOTALS

Hat Tricks: 0

GWG: 4 - Latest Dec. 12/24 vs FLA

PPG: 1 - Oct. 21/23 at FLA

SHG: 2 - Latest, Nov. 29/21 at BUF

OT PTS: 0 **S-O:** 0-0, 0 GDG

#8: Conor Garla	ind (R)			5' 10"	', 165	ilbs. / Mar 1	1, 1996	(28 years	and 352	days
Acquired: Acquired from exchange for Loui Eriks first round pick, 2022 se pick on July 23, 2021. Last Goal: JAN 31, 202	25 vs LOS ANGELES (13)	arsśon in Beagle, a 2021 3 seventh round		Regular Season Season Career Career vs. Opp	GP 57 461 25	G 14 117 4	A 20 158 10	P 34 275 14	+/- -5 26 1	PIM 29 189 4
2024-25 Highs:	Goals 2 2 Times	Assists 2 2 Times	Points 3 Nov 29, 2024 @ BUF	+/- +2 Nov 2, 2024 @ SJS		PIM 7 Oct 30, 2024 vs NJD		Shots 6 2 Times	24 Dec	OI 1:02 3, 2024 MIN
	Goal Streak	Assist Sf 4 Gam (4 Assis Nov 23-29	es sts)	pint Streak 7 Games (4-6—10) 16-29, 2024						
Regular Season Career Highs:	Goals 3 Apr 13, 2023 @ ARI	Assists 3 Apr 26, 2022 vs SEA	Points 4 Feb 22, 2020 vs TBL	+/- +3 6 Times		PIM 17 Nov 26, 2022 @ VGK		Shots 8 ar 17, 2022 vs DET	24 Dec 3	OI 1:02 3, 2024 MIN
	Goal Streak 4 Games (6 Goals) Jan 4-12, 2019	Assist SI 4 Gam (4 Assis Nov 23-29	es sts)	oint Streak 7 Games (4-6—10) 16-29, 2024						

CANUCKS TOTALS (REGULAR SEASON): 297 GP, 70-109-179, 131 PIM

2024.25 HIGHLIGHTS

- Scored his first goal of the season, Oct. 9/24 vs CGY
- Recorded an assist, Oct. 11/24 vs PHI
- Scored a power play goal, Oct. 15/24 at TBL
- Registered two points, Oct. 22/24 at CHI
- Recorded two assists, Nov. 2/24 at SJS
- Recorded two points (1-1-2), Nov. 26/24 at BOS
- Recorded three points (2-1-3) and set a career-long seven-game point streak, Nov. 29/24 at BUF

CAREER HIGHS (GAME)

G: 3 - Apr. 13/23 at ARI **A:** 3 - Apr. 26/22 vs SEA

PTS: 4 - Feb. 22/20 vs TBL: 2-2-4

CAREER TOTALS

Hat Tricks: 1 - Apr. 13/23 at ARI GWG: 18 - Latest Nov. 29/24 at BUF PPG: 18 - Latest Jan. 8/25 at WSH

SHG: 0 **OT PTS**: 2-1-3 **S-O**: 8/20, 2 GDG

#13: Arshdeep I	Bains (L)				6' 0", 18	84 lbs. / Jai	n 9, 200	1 (24 year	s and 48	3 days
Acquired: Signed as a	free agent, Mar. 11, 2022.				GP	G	Α	Р	+/-	PIM
Last Goal: OCT 26, 20	24 vs PITTSBURGH (8)		Re	egular Season	12	1	0	1	-4	0
Last Assist: -	(00() 0.000		Regular S	Season Career	20	1	0	1	-9	6
Career Shootouts: 0/0	(0%), 0 GDG		Regular Season C	areer vs. Opp	1	0	0	0	0	2
2024-25 Highs:	Goals	Assists	Points	+/-		PIM		Shots		TOI
	1 Oct 26, 2024 vs PIT	-	1 Oct 26, 2024 vs PIT	+1 Oct 26, 202 vs PIT	24	-	Oc	3 et 26, 2024 vs PIT	Oct 1	4:30 7, 2024 FLA
	Goal Streak	Assist S	Streak Po	int Streak						
Regular Season	Goals	Assists	Points	+/-		PIM		Shots		TOI
Career Highs:	0ct 26, 2024 vs PIT	-	0ct 26, 2024 vs PIT	+1 Oct 26, 202 vs PIT	24	2 3 Times	Oc	ot 26, 2024 vs PIT	Oct 1	4:30 7, 2024 FLA
	Goal Streak	Assist \$	Streak Po	int Streak						

CANUCK TOTALS (REGULAR SEASON): 20 GP, 1-0-1, 6 PIM

2024.25 HIGHLIGHTS

- Earned his first recall of the season, Oct. 10/24
- Made his season debut, Oct. 15/24 at TBL
- Scored his first career NHL goal, Oct. 26/24 vs PIT

CAREER HIGHS (GAME)

G: 1 - Oct. 26/24 vs PIT

A: 0

PTS: 1 - Oct. 26/24 vs PIT

CAREER TOTALS

Hat Tricks: 0

GWG: 1 - Oct. 26/24 vs PIT

PPG: 0 **SHG**: 0

OT PTS: 0-0-0 **S-O:** 0/0, 0 GDG

#17: Filip Hrone	k (D)			6' (0", 19	0 lbs. / Nov	2, 1997	(27 years	and 116	days)
Acquired: Acquired from	5 vs TORONTO (2) 25 vs TORONTO (2)	ound pick in		Regular Season Season Career Career vs. Opp	GP 36 426 12	G 3 38 1	A 15 185 7	P 18 223 8	+/- 8 -47 -6	PIM 20 220 20
2024-25 Highs:	Goals 1 3 Times	Assists 2 2 Times	Points 2 3 Times	+/- +3 Nov 23, 202 ² @ OTT	1	PIM 4 Nov 7, 2024 @ LAK		Shots 5 b 22, 2025 @ VGK	2 Nov 2	TOI 7:38 23, 2024 OTT
	Goal Streak -	Assist St 2 Gam (2 Assis Nov 19-23	es ets)	oint Streak 2 Games 3 Times						
Regular Season Career Highs:	Goals 2 Nov 19, 2022 @ CBJ	Assists 3 Feb 26, 2022 vs TOR	Points 4 Feb 26, 2022 vs TOR	+/- +4 3 Times		PIM 17 Jan 18, 2020 vs FLA		Shots 7 2 Times	2 Nov	TOI 9:03 18, 2023 SEA
	Goal Streak 4 Games (5 Goals) Nov 17-25, 2022	Assist St 10 Gam (13 Assi Oct 24 - Nov	nes sts) (oint Streak 11 Games 1-13—14) 1- Nov 15, 2023						

CANUCKS TOTALS (REGULAR SEASON): 121 GP, 8-59-67, 58 PIM

2024.25 HIGHLIGHTS

- Recorded one assist, Oct. 9/24 vs CGY

- Recorded one assist, Nov. 19 vs NYR

CAREER HIGHS (GAME)

G: 2: Nov. 19/22 at CBJ **A:** 3: Feb. 26/22 vs TOR

PTS: 4: Feb. 26/22 vs TOR: 1-3-4

CAREER TOTALS

Hat Tricks: 0

GWG: 1: Latest Nov. 19/22 at CBJ **PPG:** 10: Latest Nov. 25/23 at SJS

SHG: 0

OT PTS: 0-3-3 **S-O:** 0/2, 0 GDG

Penalty Shot Record: 0/1, Apr. 10/24 vs ARI, no goal (Ingram)

#18: Drew O'Co	onnor (L)			6	' 4 " , 20	9 lbs. / Jun 9	9, 1998	3 (26 years	and 262	2 days)
for Danton Heinen, Vin	025 vs SEATTLÈ (13)	onditional first-round 5.	•	Regular Season ilar Season Career on Career vs. Opp	GP 59 216 5	G 8 32 0	A 10 36 0	P 18 68 0	+/- -15 -7 -2	PIM 22 60 0
2024-25 Highs:	Goals 2 Dec 31, 2024 @ DET	Assists 1 10 Times	Points 2 3 Times	+/- +2 Jan 9, 202 vs EDM	5	PIM 2 11 Times	F	Shots 6 eb 6, 2025 @ SJS	1 Nov	FOI 9:35 5, 2024 NYI
	Goal Streak 2 Games 2 Times	Assist Strea 2 Games 2 Times	k	Point Streak 2 Games 4 Times						
Regular Season Career Highs:	Goals 2 2 Times	Assists 2 Mar 14, 2024 vs SJS	Points 2 10 Times	+/- +3 2 Times		PIM 4 Mar 17, 2024 vs DET		Shots 6 3 Times	2 Mar 3	FOI 1:21 80, 2024 CBJ
	Goal Streak 3 Games 3 Times	Assist Strea 2 Games 6 Times	k	Point Streak 3 Games 4 Times						

CANUCKS TOTALS (REGULAR SEASON): 6 GP, 2-0-2, 6 PIM

2024.25 HIGHLIGHTS

- Scored his first goal of the season, Oct. 10/24 at DET
- Recorded two points (1-1-2), Oct. 16/24 vs BUF
- Scored two goals, Dec. 31/24 at DET
- Recorded two points (1-1-2), Jan. 9/25 vs EDM
- Acquired with Marcus Pettersson from Pittsburgh in exchange for Danton Heinen, Vincent Desharnais, and a conditional first-round pick in the 2025 NHL Entry Draft, Jan. 31/25
- Made his Canucks debut, Feb. 2/25 v DET
- Scored his first goal as a Canuck, Feb. 4/25 vs COL
- Scored on a penalty shot, Feb. 6/25 at SJS

CAREER HIGHS (GAME)

G: 2 - 2x, Latest Dec. 31/24 at DET

A: 2 - Mar. 14/24 vs SJS

PTS: 2 - 10x, Latest Jan. 9/25 vs EDM (1-1-2)

CAREER TOTALS

Hat Tricks: 0

GWG: 4 - Latest Feb. 6/25 at SJS **PPG:** 1 - Dec. 31/24 at DET **SHG:** 2 - Latest Oct. 16/24 vs BUF

OT PTS: 0-0-0 **S-O:** 0/0, 0 GDG

Penalty Shot Record: 1/2, Latest Feb. 6/25 at SJS, goal (Vanecek)

#21: Nils Hoglan	der (L)			5'	9", 18	5 lbs. / Dec 2	20, 200	00 (24 yea	rs and 68	3 days)
	25 @ DALLAS (6)			egular Season Season Career Career vs. Opp	GP 53 274 9	G 4 54 0	A 8 48 1	P 12 102 1	+/- 2 11 0	PIM 28 125 2
2024-25 Highs:	Goals 1 4 Times	Assists 1 8 Times	Points 1 12 Times	+/- +2 2 Times		PIM 6 Nov 23, 2024 @ OTT		Shots 3 4 Times	1 Oct 1	TOI 8:11 17, 2024 9 FLA
	Goal Streak	Assist St	2	int Streak Games ! Times						
Regular Season Career Highs:	Goals 2 6 Times	Assists 2 3 Times	Points 3 Nov 13, 2021 @ VGK	+/- +3 3 Times		PIM 15 Nov 20, 2023 vs SJS		Shots 6 4 Times	2 Jan 1	TOI 1:45 4, 2021 EDM
	Goal Streak 3 Games 3 Times	Assist S i 3 Gam 2 Time	nes 5	Int Streak Games 4-1—5) 16-24, 2023						

CANUCKS TOTALS (REGULAR SEASON): 274 GP, 54-48-102, 125 PIM

2024.25 HIGHLIGHTS

- Posted an assist, Oct. 9/24 vs CGY
- Scored his first goal of the season, Oct. 11/24 vs PHI
- Scored the game-winning goal, Oct. 19/24 at PHI
- Recorded his 100th career point, Jan. 25/25 vs WSH

CAREER HIGHS (GAME)

G: 2 - 6x, Latest Mar. 23/24 vs CGY **A:** 2 - 3x, Latest Dec. 14/22 at CGY **PTS:** 3 - Nov. 13/21 at VGK: 2-1-3

CAREER TOTALS

Hat Tricks: 0

GWG: 7 - Latest Oct. 19/24 at PHI

PPG: 2 - Jan. 1/22 at SEA

SHG: 0 **OT PTS:** 0-0-0 **S-O:** 0/1, 0 GDG

#24: Pius Sute	r (C)			5' 11'	", 179	lbs. / May 24	l, 199	6 (28 years	and 278	days)
Last Goal: FEB 2, 202	a free agent on Aug. 11, 2023 25 vs DETROIT (5)	3		Regular Season	GP 56	G 14	A 12	P 26	+/- 2	PIM 10
Last Assist: FEB 23, 2			Regula	ar Season Career	339	71	71	142	0	68
Career Shootouts: 2/4	1 (50%), 2 GDG		•	n Career vs. Opp	10	0	2	2	-3	0
2024-25 Highs:	Goals 2 2 Times	Assists 1 12 Times	Points 2 4 Times	+/- +3 Jan 27, 2029 @ STL	5	PIM 2 5 Times		Shots 4 6 Times	1 Nov	TOI 9:46 7, 2024 LAK
	Goal Streak 3 Games (3 Goals) Nov 27 - Dec 1, 2024	Assist St		Point Streak 4 Games (3-2—5) 26 - Dec 1, 2024						
Regular Season Career Highs:	Goals 3 2 Times	Assists 3 Feb 19, 2024 @ MIN	Points 3 4 Times	+/- +4 Jan 2, 2024 vs OTT	ļ	PIM 6 Jan 26, 2022 vs CHI		Shots 7 2 Times	2 Jan 2	TOI 2:03 21, 2022 DAL
	Goal Streak 3 Games 4 Times	Assist St 4 Gam (4 Assis Nov 30 - Dec	es sts)	Point Streak 6 Games (1-5—6) 24 - Dec 7, 2021						

CANUCKS TOTALS (REGULAR SEASON): 123 GP, 28-27-55, 26 PIM

2024.25 HIGHLIGHTS

- Registered an assist in his season debut, Oct. 11/24 vs PHI
- Scored two goals, Nov. 2/24 at SJS
- Scored two goals, including the game-winner, Dec. 6/24 vs CBJ

CAREER HIGHS (GAME)

G: 3 - 2x, Latest Jan. 24/24 vs STL

A: 3 - Feb. 19/24 at MIN

PTS: 3 - 4x, Latest Feb. 19/24 at MIN

CAREER TOTALS

Hat Tricks: 2 - Latest Jan. 24/24 vs STL GWG: 13 - Latest Dec. 6/24 vs CBJ PPG: 5 - Latest Jan. 29/25 at NSH SHG: 4 - Latest Jan. 27/25 at STL

OT PTS: 1-2-3 **S-O:** 2-4, 2 GDG

#25: Elias Petters	son (D)			6'	2", 18	5 lbs. / Feb	16, 200	4 (21 year	s and 10	0 days
Drafted: 2022 VAN, 3rd r	ound. 15th pick (80th ov	rerall)			GP	G	Α	Р	+/-	PIM
Last Goal: -	, , ,	,		Regular Season	8	0	1	1	1	2
Last Assist: FEB 2, 2025			Regul	ar Season Career	8	0	1	1	1	2
Career Shootouts: 0/0 (0	%), 0 GDG		•	on Career vs. Opp	-	-	-	-	-	-
2024-25 Highs:	Goals	Assists	Points	+/-		PIM		Shots	,	TOI
J	-	1	1	+1		2		3	1	6:12
		Feb 2, 2025 vs DET	Feb 2, 2025 vs DET	2 Times		Feb 4, 2025 vs COL	Fe	eb 6, 2025 @ SJS		2, 2025 DET
	Goal Streak	Assist S	treak	Point Streak						
Regular Season Career Highs:	Goals	Assists	Points	+/- +1		PIM 2		Shots		TOI 6:12
outour rigito.		Feb 2, 2025 vs DET	Feb 2, 2025 vs DET	2 Times		Feb 4, 2025 vs COL	Fe	eb 6, 2025 @ SJS	Feb	2, 2025 DET
	Goal Streak	Assist S	treak	Point Streak						

CANUCK TOTALS (REGULAR SEASON): 8 GP, 0-1-1, 2 PIM

2024.25 HIGHLIGHTS

- Earned his first career recall, Nov. 17/24
- Made his NHL debut, Jan. 25/25 vs WSH
- Recorded his first career point, Feb. 2/25 vs DET

CAREER HIGHS (GAME)

G: 0 **A**: 0 **PTS**: 0

CAREER TOTALS

Hat Tricks: 0 GWG: 0 PPG: 0 SHG: 0

OT PTS: 0-0-0 **S-O:** 0/0, 0 GDG

#27: Derek Forb	ort (D)			6'	4", 21	6 lbs. / Mar 4	1, 199	2 (32 years	and 35	9 days)
Acquired: Signed as a f	round, 15th pick (15th over free agent on July 1, 2024	rall)		Regular Season	GP 31	G 0	A 5	P 5	+/- -7	PIM 30
Last Goal: FEB 16, 202 Last Assist: FEB 8, 202 Career Shootouts: 0/0 (25 vs TORONTO (2)		•	ılar Season Career son Career vs. Opp	527 7	17 0	83 2	100 2	23 2	329 6
2024-25 Highs:	Goals -	Assists 1 5 Times	Points 1 5 Times	+/- +2 Oct 11, 202 vs PHI	4	PIM 5 2 Times	J	Shots 3 an 14, 2025 @ WPG	2 Jan	TOI 21:59 2, 2025 SEA
	Goal Streak	Assist Stre	ak	Point Streak						
Regular Season Career Highs:	Goals 2 Nov 20, 2021 @ PHI	Assists 3 2 Times	Points 3 2 Times	+/- +5 Oct 17, 202 vs FLA	2	PIM 15 Nov 1, 2016 vs ANA		Shots 5 2 Times	2 Mar	TOI 27:43 2, 2019 s CHI
	Goal Streak	Assist Stre 2 Games 6 Times	3	Point Streak 3 Games 2 Times						

CANUCKS TOTALS (REGULAR SEASON): 31 GP, 0-5-5, 30 PIM

2024.25 HIGHLIGHTS

- Made his Canucks debut, Oct. 9/24 vs CGY
- Registered his first point as a Canuck, Oct. 11/24 vs PHI
- Played in his 500th career NHL game, Nov. 2/24 at SJS
- Recorded his 100th career point, Feb. 8/25 vs TOR

CAREER HIGHS (GAME)

G: 2 - Nov. 20/21 at PHI

A: 3 - 2x, Latest Feb. 9/18 at FLA **PTS:** 4 - 2x, Latest Feb. 9/18 at FLA

CAREER TOTALS

Hat Tricks: 0

GWG: 4 - Latest Jan. 18/23 at NYI

PPG: 0

SHG: 2 - Latest Feb. 1/23 at TOR

OT PTS: 0-0-0 **S-O:** 0/0, 0 GDG

#29: Marcus Pet	tersson (D)			6'	5", 174	4 lbs. / May	8, 1996	(28 years	and 294	4 days)
Drafted: 2014 ANA, 2nd Acquired: Acquired from Danton Heinen, Vincent pick in the 2025 NHL En Last Goal: JAN 29, 2025 Last Assist: JAN 20, 202 Career Shootouts: 0/0 (0	PIT with Drew O'Conno Desharnais, and a cond try Draft on Jan. 31, 202 @ UTAH (6) 25 @ LOS ANGELES (10	r in exchange for tional first-round 5.		gular Season eason Career areer vs. Opp	GP 53 497 13	G 3 17 0	A 15 134 3	P 18 151 3	+/- -4 75 -1	PIM 31 300 9
2024-25 Highs:	Goals 1 3 Times	Assists 2 Jan 9, 2025 vs EDM	Points 2 2 Times	+/- +3 2 Times		PIM 5 Oct 25, 2024 @ EDM		Shots 4 2 Times	2 Feb	TOI 5:57 2, 2025 DET
	Goal Streak -	Assist St 2 Gam 2 Time	es 3 es (1	nt Streak Games -2—3) 3-7, 2024						
Regular Season Career Highs:	Goals 1 17 Times	Assists 4 Dec 27, 2023 @ NYI	Points 4 Dec 27, 2023 @ NYI	+/- +5 3 Times		PIM 10 2 Times		Shots 5 5 Times	2 Nov 3	TOI 6:32 30, 2023 TBL
	Goal Streak	Assist St 5 Gam (6 Assis Jan 2-11,	es 5 sts) (0	nt Streak Games 1-6—6) 2-11, 2019						

CANUCKS TOTALS (REGULAR SEASON): 6 GP, 0-0-0, 6 PIM

2024.25 HIGHLIGHTS

- Scored his first goal of the season, Oct. 10/24 at DET
- Recorded two assists, Jan. 9/25 vs EDM
- Acquired with Drew O'Connor from Pittsburgh in exchange for Danton Heinen, Vincent Desharnais, and a conditional first-round pick in the 2025 NHL Entry Draft, Jan. 31/25
- Made his Canucks debut, Feb. 2/25 vs DET

CAREER HIGHS (GAME)

G: 1 - 17x, Latest Jan 29/25 at UTA

A: 4 - Dec. 27/23 vs EDM

PTS: 4 - Dec. 27/23 vs EDM (0-4-4)

CAREER TOTALS

Hat Tricks: 0

GWG: 2 - Latest Oct. 10/24 at DET

PPG: 1 - Feb. 17/19 vs NYR

SHG: 0

OT PTS: 1-2-3 **S-O:** 0/0, 0 GDG

#40: Elias Pette	rsson (C)			6' 2	" , 176	lbs. / Nov '	12, 1998	(26 years	and 106	days)
			Regula	Regular Season r Season Career n Career vs. Opp	GP 51 458 20	G 11 181 9	A 24 266 12	P 35 447 21	+/- -4 52 5	PIM 12 86 0
Career Shootouts: 12/3		Assists 3 Dec 1, 2024 @ DET	Points 3 Dec 1, 2024 @ DET	+/- +2 4 Times		PIM 2 6 Times		Shots 7 n 27, 2025 @ STL	2 Oct	TOI 3:34 9, 2024 CGY
	Goal Streak 2 Games 2 Times	Assist Str 5 Game (8 Assis Nov 27 - Dec	es ts)	Point Streak 5 Games (1-8—9) 27 - Dec 6, 2024						
Regular Season Career Highs:	Goals 3 2 Times	Assists 4 2 Times	Points 5 5 Times	+/- +5 Dec 9, 2018 @ STL	3	PIM 4 3 Times		Shots 10 b 23, 2023 @ STL	Oct 2	TOI 7:03 28, 2023 NYR
	Goal Streak 4 Games (7 Goals) Jan 6-11, 2024	Assist Str 6 Game (9 Assis Dec 4-15, 2	es ts)	Point Streak 14 Games (8-12—20) ar 4-31, 2023						

CANUCKS TOTALS (REGULAR SEASON): 458 GP, 181-266-447, 86 PIM

2024.25 HIGHLIGHTS

- Recorded an assist, Oct. 9/24 vs CGY
- Scored his first of the season, Oct. 26/24 vs PIT
- Recorded two points, Nov. 9/24 vs EDM
- Recorded two assists, Nov. 19 vs NYR
- Had a goal and an assist, Nov. 27/24 at PIT
- Recorded three assists, Dec. 1/24 at DET

CAREER HIGHS (GAME)

G: 3 - 2x, Latest Oct. 31/23 vs NSH

A: 4 - 2x, Latest Nov. 3/22 vs ANA

PTS: 5 - 5x, Latest Feb. 18/23 vs PHI: 2-3-5

CAREER TOTALS

Hat Tricks: 2 - Oct. 31/23 vs NSH GWG: 33 - Latest Dec. 23/24 vs SJS PPG: 56 - Latest Dec. 23/24 vs SJS SHG: 7 - Latest Apr. 8/23 vs CGY

OT PTS: 7-6-13 **S-O:** 12/36, 6 GDG

Penalty Shot Record: 1/3, Latest Dec. 6/21 vs LAK, no goal (Petersen)

#43: Quinn Hug	hes (D)			5' 10)", 180) lbs. / Oct 1	4, 1999	(25 years	and 13	5 days
Acquired: Selected in the NHL Entry Draft. Last Goal: JAN 25, 202 Last Assist: JAN 31, 20				Regular Season Season Career Career vs. Opp	GP 47 412 17	G 14 57 3	A 45 335 14	P 59 392 17	+/- 15 44 1	PIM 27 173 4
Career Shootouts: 0/3 ((0%), 0 GDG Goals 2 2 Times	Assists 3 2 Times	Points 3 4 Times	+/- +3 3 Times		PIM 15 Nov 23, 2024 @ OTT	Oc	Shots 9 ct 17, 2024 @ FLA	3 Oct 1	TOI 1:29 11, 2024 3 PHI
	Goal Streak 2 Games (3 Goals) Jan 16-18, 2025	Assist St 5 Gam (7 Assis Nov 2-12,	es 8 sts) (oint Streak 3 Games 5-7—12) 16-31, 2025		-				
Regular Season Career Highs:	Goals 2 6 Times	Assists 4 2 Times	Points 5 Nov 2, 2023 @ SJS	+/- +4 2 Times		PIM 15 Nov 23, 2024 @ OTT	Od	Shots 9 ct 17, 2024 @ FLA	Oct 1	TOI 1:29 11, 2024 s PHI
	Goal Streak 2 Games 7 Times	Assist St 7 Gam (9 Assis Nov 1-13,	es 1 sts) (4	oint Streak 1 Games I-13—17) · 6-25, 2023						

CANUCKS TOTALS (REGULAR SEASON): 412 GP, 57-335-392, 173 PIM

2024.25 HIGHLIGHTS

- Recorded two assists, Oct. 9/24 vs CGY
- Recorded two points (1-1-2), Oct. 17/24 at FLA
- Recorded two assists, Oct. 22/24 at CHI
- Recorded three assists, including the 300th of his career, Nov. 5/24 at ANA
- Passed Alex Edler for most assists by a Canucks defenceman, Dec. 1/24 at DET
- Passed Kevin McCarthy for the ninth most goals in franchise history by a defenceman, Jan. 11/25 at TOR
- Scored two goals, Jan. 18/25 vs EDM
- Scored two goals, Jan. 25/25 vs WSH

CAREER HIGHS (GAME)

G: 2 - 6x, Latest Jan. 25/25 vs WSH **A:** 4 - 2x, Latest Nov. 2/23 at SJS

PTS: 5 - Nov. 2/23 at SJS

CAREER TOTALS

Hat Tricks: 0

GWG: 8 - Latest Jan. 25/25 vs WSH **PPG:** 13 - Latest Jan. 18/25 vs EDM

SHG: 0

OT PTS: 3-17-20 **S-O:** 0/3, 0 GDG

Penalty Shot Record: 0/1, Feb. 11/23 at DET, no goal (Husso)

#44: Kiefer She	erwood (L)			6' 0)", 194	lbs. / Mar 3	1, 199	5 (29 year	s and 332	2 days)
Acquired: Signed as a Last Goal: JAN 11, 20: Last Assist: FEB 22, 2: Career Shootouts: 0/0	025 @ VEGAS (1) ´		•	Regular Season ar Season Career n Career vs. Opp	GP 53 240 11	G 13 37 1	A 10 44 1	P 23 81 2	+/- -1 25 -3	PIM 22 107 6
2024-25 Highs:	Goals 3 Dec 16, 2024 vs COL	Assists 2 Oct 22, 2024 @ CHI	Points 3 Dec 16, 2024 vs COL	+/- +3	4	PIM 2 11 Times		Shots 7 2 Times	2 Nov 2	TOI 0:17 23, 2024 OTT
	Goal Streak 3 Games (3 Goals) Nov 17-23, 2024	Assist Stre	ak	Point Streak 4 Games 2 Times						
Regular Season Career Highs:	Goals 3 Dec 16, 2024 vs COL	Assists 3 Mar 19, 2024 vs SJS	Points 3 3 Times	+/- +4 Mar 21, 202 @ BUF	3	PIM 9 Nov 1, 2022 @ EDM		Shots 7 2 Times	2 Nov 2	TOI 0:17 23, 2024 OTT
	Goal Streak 3 Games (3 Goals) Nov 17-23, 2024	Assist Streating 2 Games 4 Times	· · · · · · · · · · · · · · · · · · ·	Point Streak 4 Games 2 Times						

CANUCKS TOTALS (REGULAR SEASON): 53 GP, 13-10-23, 22 PIM

2024.25 HIGHLIGHTS

- Made his Canucks debut, Oct. 9/24 vs CGY
- Recorded his first point as a Canuck, Oct. 17/24 at FLA
- Scored his first goal as a Canuck, Oct. 19/24 at PHI
- Recorded two assists, Oct. 22/24 at CHI
- Set a new career-long point streak (4 games), Oct. 26/24 vs PIT
- Recorded two points (1-1-2), Nov. 23/24 at OTT
- Recorded his first career hat-trick, Dec. 16/24 vs COL

CAREER HIGHS (GAME)

G: 3 - Dec. 16/24 vs COL **A:** 3 - Mar. 19/24 vs SJS

PTS: 3 - 3x, Latest Dec. 16/24 vs COL (3-0-3)

CAREER TOTALS

Hat Tricks: 1 - Dec. 16.24 vs COL GWG: 7 - Latest Dec. 16/24 vs COL

PPG: 1 - Apr. 14/23 vs COL **SHG:** 1 - Dec. 16/24 vs COL

OT PTS: 0-0-0 **S-O:** 0/0, 0 GDG

Penalty Shot Record: 0/1, Nov. 22/23 vs CGY, no goal (Markstrom)

#47: Noah Juulse	en (D)			6	' 2", 20	01 lbs. / Apr 2	2, 1997	(27 years	s and 330	days)
	1 vs WINNIPEG (50) 4 @ VEGAS (41)		•	Regular Season ular Season Career son Career vs. Opp	GP 35 157 4	G 0 3 0	A 0 14 0	P 0 17 0	+/- -12 -13 -2	PIM 21 59 2
2024-25 Highs:	Goals -	Assists -	Points -	+/- +1 7 Times		PIM 5 Dec 6, 2024 vs CBJ		Shots 3 2 Times	1 Dec	TOI 9:46 12, 2024 FLA
	Goal Streak	Assist St	reak	Point Streak						
Regular Season Career Highs:	Goals 1 3 Times	Assists 2 Feb 8, 2022 vs ARI	Points 2 2 Times	+/- +3 Oct 15, 201 vs DET	8	PIM 5 Dec 6, 2024 vs CBJ		Shots 4 2 Times	2 Mar 2	TOI 2:42 26, 2018 DET
	Goal Streak	Assist St 2 Gam (2 Assis Nov 13-15	es sts)	Point Streak 2 Games 2 Times						

CANUCKS TOTALS (REGULAR SEASON): 109 GP, 1-8-9, 49 PIM

2024.25 HIGHLIGHTS

- Made his season debut, Oct. 11/24 vs PHI

CAREER HIGHS (GAME)

G: 1 - 3x, Latest Feb. 17/24 vs WPG

A: 2 - Feb. 8/22 vs ARI

PTS: 2 - 2x, Latest Feb. 8/22 vs ARI: 0-2-2

CAREER TOTALS

Hat Tricks: 0 GWG: 0 PPG: 0 SHG: 0

OT PTS: 0-0-0 **S-O:** 0/0, 0 GDG

#53: Teddy Blue	eger (C)			6' 0	", 185	lbs. / Aug 1	5, 1994	(30 years	s and 195	days)
	024 vs SEATTLE (22)	,		egular Season Season Career Career vs. Opp	GP 57 393 10	G 5 46 2	A 12 97 1	P 17 143 3	+/- -8 18 -5	PIM 23 150 2
2024-25 Highs:	Goals 1 5 Times	Assists 2 Dec 12, 2024 vs FLA	Points 2 Dec 12, 2024 vs FLA	+/- +2 4 Times	+2 5 4		Shots 4 4 Times	17:43		
	Goal Streak	Assist Strea 3 Games (3 Assists Oct 19-26, 20) (int Streak Games 1-3—4) 17-26, 2024						
Regular Season Career Highs:	Goals 2 2 Times	Assists 3 Nov 25, 2022 @ PHI	Points 3 3 Times	+/- +4 Nov 18, 202 @ MTL	1	PIM 17 Oct 10, 2019 vs ANA		Shots 7 2 Times	20 Oct 1	FOI 0:23 9, 2021 DAL
	Goal Streak 3 Games (3 Goals) Apr 18-22, 2021	Assist Strea 4 Games (4 Assists Jan 4-9, 202) (int Streak Games 3-6—9) 14-28, 2023						

CANUCK TOTALS (REGULAR SEASON): 125 GP, 11-34-45, 54 PIM

2024.25 HIGHLIGHTS

- Made his season debut, Oct. 9/24 vs CGY
- Scored his first goal of the season, Oct. 11/24 vs PHI

CAREER HIGHS (GAME)

G: 2 - 2x, Latest Nov. 18/21 at MTL

A: 3 - Nov. 25/22 at PHI

PTS: 3 - 3x, Latest Nov. 25/22 at PHI

CAREER TOTALS

Hat Tricks: 0

GWG: 5 - Latest Feb. 26/23 vs TBL

PPG: 0

SHG: 7 - Latest Apr. 7/24 at LAK

OT PTS: 0-3-3 **S-O:** 1-1, 1 GDG

#57: Tyler Myers	s (D)				6' 8", 2	29 lbs. / Feb	1, 199	90 (35 yea	rs and 2	ō days)
	round, 12th pick (12th ov				GP	G	Α	Р	+/-	PIM
Acquired: Signed as a fi	ree agent on July 1, 2019		F	Regular Season	54	3	15	18	-2	64
Last Goal: JĂN 27, 2029 Last Assist: FEB 6, 202			Regular	Season Career	1049	96	293	389	7	851
Career Shootouts: 1/4 (Regular Season	Career vs. Opp	29	2	1	3	-11	34
2024-25 Highs:	Goals	Assists	Points	pints +/- PIM		PIM	Shots		s TOI	
-	1	2	2 +3			17		5	25:47	
	3 Times	Jan 11, 2025 @ TOR	2 Times	Jan 27, 202 @ STL	25	Jan 18, 2025 vs EDM		2 Times		2, 2025 SEA
	Goal Streak	Assist S 2 Gam 3 Tim	nes	oint Streak 2 Games 3 Times						
Regular Season Career Highs:	Goals	Assists	Points	+/- +5		PIM 19		Shots		TOI 1:34
	5 Times	5 Times	Mar 10, 2010 vs DAL	Dec 9, 201 vs SJS	0	Nov 5, 2022 vs NSH		3 Times	Nov 2	29, 2014 MTL
	Goal Streak 2 Games 6 Times	Assist S 4 Gam (4 Assi Apr 8-16,	nes sts)	oint Streak 5 Games (1-5—6) 16-24, 2010						

CANUCKS TOTALS (REGULAR SEASON): 414 GP, 22-102-124, 373 PIM

2024.25 HIGHLIGHTS

- Made his season debut, Oct. 9/24 vs CGY
- Played in his 1000th career game, Oct. 19/24 at PHI
- Recorded two assists, Jan. 11/25 at TOR
- Recorded his 100th assist as a Canuck, Jan. 29/25 at NSH

CAREER HIGHS (GAME)

G: 2 - 5x, Latest Dec. 29/19 at CGY

A: 3 - 5x, Latest Feb. 18/18 vs FLA

PTS: 4 - Mar. 10/10 vs DAL: 1-3-4

CAREER TOTALS

Hat Tricks: 0

GWG: 19 - Latest May 18/21 vs CGY **PPG:** 19 - Latest Dec. 29/19 at CGY **SHG:** 6 - Latest Apr. 16/24 vs CGY

OT PTS: 4-4-8 **S-O:** 1/4, 1 GDG

#72: Filip Chytil (0	C)			6'	2", 210	0 lbs. / Sep	5, 1999	(25 years	and 174	l days)
Drafted: 2017 NYR, 1st rn Acquired: Acquired from first-round pick in the 202 Miller, Erik Brännström, a 31, 2025. Last Goal: FEB 2, 2025 v Last Assist: FEB 8, 2025 Career Shootouts: 0/7 (0'	NYR with Victor Mancini 25 NHL Entry Draft in ext and the rights to Jackson vs DETROIT (5) vs TORONTO (2)	and a conditional change for J.T.		egular Season Season Career Career vs. Opp	GP 47 384 8	G 12 76 1	A 11 91 6	P 23 167 7	+/- 2 -9 6	PIM 18 98 2
2024-25 Highs:	Goals 2 2 Times	Assists 1 11 Times	Points 3 Oct 22, 2024 @ MTL	+/- +3 2 Times		PIM 2 9 Times	Shots 7 Dec 30, 2024 @ FLA		7 20:45 ec 30, 2024 Feb 4, 20	
	Goal Streak 2 Games (3 Goals) Jan 4-5, 2025	Assist Str	4 (int Streak Games 4-1—5) , 2024 - Jan 5, 2025						
Regular Season Career Highs:	Goals 2 6 Times	Assists 3 Oct 21, 2023 @ SEA	Points 3 2 Times	+/- +3 4 Times		PIM 4 Dec 2, 2022 vs OTT	De	Shots 7 ec 30, 2024 @ FLA	2 Oct 1	TOI 1:02 6, 2021 MTL
	Goal Streak 5 Games 2 Times	Assist Str 3 Game 3 Time	es 6 s (int Streak Games 7-2—9) - Feb 10, 2023						

CANUCKS TOTALS (REGULAR SEASON): 6 GP, 1-2-3, 4 PIM

2024.25 HIGHLIGHTS

- Scored his first goal of the season, Oct. 9/24 at PIT
- Recorded three points (2-1-3), Oct. 22/24 at MTL
- Scored two goals, Jan. 5/25 at CHI
- Acquired with Victor Mancini and a conditional first-round pick in the 2025 NHL Entry Draft in exchange for J.T. Miller, Erik Brännström, and the rights to Jackson Dorrington, Jan. 31/25
- Made his Canucks debut, Feb. 2/25 vs DET
- Scored his first goal as a Canuck, Feb. 2/25 vs DET

CAREER HIGHS (GAME)

G: 2 - 6x, Latest Jan. 5/25 at CHI

A: 3 - Oct. 21/23 at SEA

PTS: 3 - 2x, Latest Oct. 22/24 at MTL (2-1-3)

CAREER TOTALS

Hat Tricks: 0

GWG: 10 - Latest Jan. 5/25 at CHI PPG: 8 - Latest Oct. 22/24 at MTL

SHG: 0 **OT PTS:** 1-1-2 **S-O:** 0/7, 0 GDG

#74: Jake DeB	rusk (L)			6' '	1", 198	lbs. / Oct 1	7, 1996	(28 years	and 13	2 days
Acquired: Signed as a Last Goal: FEB 23, 20)25 vs COLORADO (4)			legular Season Season Career Career vs. Opp	GP 57 522 11	G 21 159 5	A 14 142 3	P 35 301 8	+/- -6 45 4	PIM 12 113 6
2024-25 Highs:	Goals 3 Dec 1, 2024 @ DET	Assists 1 14 Times	4 +2 4 Dec 1, 2024 3 Times Oct 15,		PIM 4 Oct 15, 2024 @ TBL	Shots 6 4 Dec 3, 2024 @ MIN		TOI 21:46 Dec 1, 2024 @ DET		
	Goal Streak 4 Games (6 Goals) Nov 29 - Dec 6, 2024	Assist St 3 Gam (3 Assis Oct 15-19,	es 5	oint Streak 5 Games (3-2—5) 2-12, 2024						
Regular Season Career Highs:	Goals 3 2 Times	Assists 3 2 Times	Points 4 3 Times	+/- +4 2 Times		PIM 17 Dec 9, 2017 vs NYI		Shots 9 ct 20, 2022 vs ANA	2 Dec	TOI 1:46 1, 2024 DET
	Goal Streak 5 Games 2 Times	Assist St 3 Gam 2 Time	es 6	oint Streak 5 Games (4-4—8) 7, 2023 - Jan 6, 2024						

CANUCKS TOTALS (REGULAR SEASON): 57 GP, 21-14-35, 10 PIM

2024.25 HIGHLIGHTS

- Recorded an assist in his Canucks debut, Oct. 9/24 vs CGY
- Scored his first goal as a Canuck, Nov. 2/24 at SJS
- Recorded three points (2-1-3), Nov. 23/24 at OTT
- Scored in his return to Boston, Nov. 26/24 at BOS
- Recorded a hat trick and tied his career-high for points in a game (3-1-4), Dec. 1/24 at DET
- Recorded his 300th career point, Feb. 22/25 at VGK

CAREER HIGHS (GAME)

G: 3 - 2x, Latest Dec. 1/24 at DET **A:** 3 - 2x, Latest Mar. 19/23 at BUF **PTS:** 4 - 3x, Latest Dec. 1/24 at DET

CAREER TOTALS

Hat Tricks: 2 - Latest Dec. 1/24 at DET GWG: 34 - Latest Dec. 1/24 at DET PPG: 39 - Latest Feb. 23/25 at UTA SHG: 2- Latest Jan. 22/24 vs WPG

OT PTS: 4-6-10 **S-O:** 11/31, 2 GDG **Penalty Shot Record:** 0/0

#81: Dakota Jos	hua (C)			6' 3	", 206	lbs. / May 1	5, 1996	6 (28 years	and 287	7 days)
	round, 8th pick (128th ove				GP	G	Α	Р	+/-	PIM
Acquired: Signed as a fi	ree agent on July 13, 2022) 		Regular Season	32	3	2	5	-8	22
Last Assist: DEC 1, 2025			Regula	r Season Career	216	36	33	69	-2	165
Last Assist: DEC 1, 2024 @ DETROIT (23) Career Shootouts: 0/0 (0%), 0 GDG		Regular Season Career vs. Op		vs. Opp 10	1	0	1	-2	14	
2024-25 Highs:	Goals	Assists	Points	+/-		PIM		Shots		TOI
	1	1	1	+1		5	3		17:31	
	3 Times	2 Times	5 Times	5 Times		2 Times	De	ec 28, 2024 vs SEA		2, 2025 DET
	Goal Streak	Assist S	Streak F	Point Streak						
Regular Season	Goals	Assists	Points	+/- +3		PIM 12		Shots		TOI 9:39
Career Highs:	3 Times	3 Times	Feb 13, 2024 @ CHI	Dec 9, 2021 vs DET	I	Apr 6, 2024 @ LAK	A	or 23, 2022 @ ARI	Apr	3, 2024) ARI
	Goal Streak 2 Games			Point Streak 3 Games						
	3 Times	2 Tin	nes	4 Times						

CANUCK TOTALS (REGULAR SEASON): 174 GP, 32-28-60, 142 PIM

2024.25 HIGHLIGHTS

- Made his season debut, Nov. 14/24 vs NYI

- Recorded his first point of the season, Nov. 19 vs NYR

CAREER HIGHS (GAME)

G: 2 –3x, Latest Mar. 31/24 vs ANA **A:** 2 –3x, Latest Feb. 13/24 at CHI **PTS:** 3 –Feb. 13/24 at CHI (1-2-3

CAREER TOTALS

Hat Tricks: 0

GWG: 9 –Latest Mar. 31/24 vs ANA **PPG:** 2 –Latest Mar. 31/24 vs ANA

SHG: 1 -Mar. 25/22 at DAL

OT PTS: 0-0-0 **S-O**: 0/0, 0 GDG

#88: Nils Aman (C)				6' 2", 1	79 lbs. / Fel	b 7, 200	00 (25 year	s and 19	days)
Drafted: 2020 COL, 6th r Acquired: Signed as a fre				Pogular Coccan	GP 8	G 0	A 2	P	+/- -3	PIM 0
Last Goal: MAR 21, 2024	4 vs MONŤRÉAL (14)	67,2022.	Regular Season Regular Season Career		119	7	18	25	-3 -18	26
Last Assist: OCT 22, 202 Career Shootouts: 0/0 (0			•	on Career vs. Opp	6	0	0	0	-3	0
2024-25 Highs:	Goals	Assists	Points	+/-		PIM		Shots		TOI
	-	1 2 Times	1 2 Times	0 6 Times	3	-		1 4 Times	12:13 Oct 9, 2024 vs CGY	
	Goal Streak	Assist Stre	ak	Point Streak						
Regular Season Career Highs:	Goals	Assists	Points	+/- +3		PIM 2		Shots		TOI 0:02
ourour rigito.	7 Times	Nov 24, 2023 @ SEA	3 Times	Nov 24, 20 @ SEA		13 Times	N	ov 3, 2022 vs ANA	Feb 2	27, 2023 DAL
	Goal Streak	Assist Stre 2 Games 2 Times	3	Point Streak 2 Games 3 Times						

CANUCKS TOTALS (REGULAR SEASON): 119 GP, 7-18-25, 26 PIM

2024.25 HIGHLIGHTS

- Made his season debut, Oct. 9/24 vs CGY
- Recorded his first point of the season, Oct. 17/24 at FLA

CAREER HIGHS (GAME)

G: 1 - 7x, Latest Mar. 21/24 vs MTL

A: 2 - Nov. 24/23 at SEA

PTS: 2 - 3x, Latest Nov. 24/23 at SEA: 0-2-2

CAREER TOTALS

Hat Tricks: 0

GWG: 1 - Mar. 11/23 vs OTT

PPG: 0 **SHG**: 0

OT PTS: 0-0-0 **S-O:** 0/0, 0 GDG

#90: Vittorio Mar	ncini (D)			6' 3'	, 229	lbs. / May 26	6, 2002 ((22 years	and 276	days)
Acquired: Acquired from round pick in the 2025 N Erik Brännström, and th 2025. Last Goal: OCT 17, 202	24 vs LOS ANGELES (1)	a conditional first- e for J.T. Miller,		egular Season Season Career Career vs. Opp	GP 16 16 1	G 1 1 0	A 4 4 1	P 5 5 1	+/- -3 -3 -3	PIM 2 2 0
2024-25 Highs:	Goals 1 Oct 17, 2024 @ DET	Assists 1 4 Times	Points 1 5 Times	+/- +1 5 Times		PIM 2 Oct 29, 2024 @ WSH	Oct	Shots 4 14, 2024 s DET	17 Oct 1	T OI 7:37 7, 2024 DET
	Goal Streak -	Assist Stre 2 Game (2 Assist Oct 19-22, 2	s 3 s)	oint Streak 3 Games (1-2—3) 17-22, 2024						
Regular Season Career Highs:	Goals 1 Oct 17, 2024 @ DET	Assists 1 4 Times	Points 1 5 Times	+/- +1 5 Times		PIM 2 Oct 29, 2024 @ WSH	Oct	Shots 4 14, 2024 s DET	17 Oct 1	TOI 7:37 7, 2024 DET
	Goal Streak	Assist Stre 2 Game (2 Assist Oct 19-22, 2	s 3 s)	int Streak 3 Games (1-2—3) 17-22, 2024						

CANUCKS TOTALS (REGULAR SEASON): 1 GP, 0-0-0, 0 PIM

2024.25 HIGHLIGHTS

- Appeared in his first career game, Oct. 9/24 at PIT
- Scored his first career goal, Oct. 17/24 at DET
- Recorded a three-game point streak, Oct. 17-22/24
- Acquired with Filip Chytil and a conditional first-round pick in the 2025 NHL Entry Draft in exchange for J.T. Miller, Erik Brännström, and the rights to Jackson Dorrington, Jan. 31/25
- Made his Canucks debut, Feb. 23/25 at UTA

CAREER HIGHS (GAME)

G: 1 -Oct. 17/24 at DET

A: 1 –4x, Latest Dec. 14/24 vs LAK **PTS:** 1 –5x, Latest Dec. 14/24 vs LAK

CAREER TOTALS

Hat Tricks: 0 GWG: 0 PPG: 0 SHG: 0

OT PTS: 0/0, 0 GDG **S-O:** 0/0, 0 GDG



FOR MORE INFO, VISIT LAKINGS.COM/MEDIA OR FOLLOW US ON TWITTER: @LAKINGSPR.

Feb. 26 vs. Vancouver Canucks – 7:00 PM PT // <u>Venue:</u> Crypto.com Arena // <u>TV:</u> TNT, truTV, MAX // <u>Radio:</u> LA Kings App, ESPN LA App

- -The LA Kings host the Vancouver Canucks at Crypto.com Arena for the third, and final, meeting this season between the two clubs (4-2 L on Nov. 7; 5-1 W on Jan. 16)
- -Following tonight's game, the team will embark on a three-game road trip against Dallas (Feb. 28), St. Louis (March 1) and Chicago (March 3).



Our hearts are with our entire Los Angeles community. We appreciate the hard-working First Responders who are diligently working to contain the fire and protect our community. If you are looking for ways to help, please consider donating below as all proceeds will go directly to The Red Cross, The LA Fire Foundation, Cal Fire Foundation, and Eaton Canyon Fire Relief and Recovery Fund. Please visit LAKings.com/FireRelief for more details.

WARM-UPS

- 1) Adrian Kempe has six points (3-3=6) in his last four matchups against the Vancouver Canucks, dating back to March 25, 2024.
- 2) The Kings have accumulated a record of 26-0-2 when scoring three or more goals in a game this season, equating to a .929 win-percentage. This ranks as the best win-percentage among all NHL clubs in these situations.
- 3) With a pair of goals on Monday night, forward **Trevor Moore** became the sixth California-born skater to reach the 200-point mark (86-114=200) in League history.
- 4) Of the team's 27 remaining games in the 2024-25 regular-season, 17 will be played at Crypto.com Arena. The Kings are 19-3-2 on home ice this year with a League-best .833% home-points percentage (PTS%).
- 5) As part of Monday night's 5-2 victory over Vegas, the Kings staged a four-goal third period comeback to mark their seventh third period comeback win this season. Only Philadelphia (8), Utah (7), Anaheim (7) and Vegas (7) have more such instances.

vs. VANCOUVER ALL-TIME:

All-Time Record: 118-111-32-9

Home: 70-45-16-5 Away: 48-66-16-4 OT: 13-12 (20 ties) Shootout: 6-5 2023-24: 3-0-1 2024-25: 1-1-0

FRANCHISE LEADERS vs. VANCOUVER:

Marcel Dionne – 68 GP, 97 PTS (46-51=97) Dave Taylor – 96 GP, 87 PTS (37-50=87) Luc Robitaille – 81 GP, 84 PTS (39-45=84) Bernie Nicholls – 59 GP, 78 PTS (25-53=78) Wayne Gretzky – 47 GP, 75 PTS (20-55=75) *-denotes active roster player



LAST MEETING vs. VANCOUVER: Jan. 16, 2025 - LAK 5 at VAN 1

Venue: Rogers Arena

LAK Goals: Turcotte (6, 7), Kempe (21), Fiala (15), Foegele (12)

VAN Goals: Hughes (10)

Goalies: LAK: Kuemper (W; 20 saves, 21 shots) VAN: Demko (L, 16 saves, 21 shots)

PP: 1-3 **PK:** 5-5

THE NEXT THREE:

Fri., Feb. 28 | at Dallas | 5:00 p.m. PT (7:00 p.m. CT) | FanDuel Sports Network West | LA Kings App, ESPN LA App

The Kings aim for their third consecutive win over Dallas (3-2 W on Dec. 4; 5-4 SOW on Feb. 7).

Sat., Mar. 1 | at St. Louis | 5:00 p.m. PT (7:00 p.m. CT) | KCAL-TV (Ch. 9) | LA Kings App, ESPN LA App

Drew Doughty has points in each of his last six contests vs. St. Louis (1-6=7), dating back to Oct. 31, 2022.

Mon., Mar. 3 | at Chicago | 5:30 p.m. PT (7:30 p.m. CT) | FanDuel Sports Network West | LA Kings App, ESPN LA App

The Kings have an 11-game point streak (8-0-3) against the Blackhawks, dating back to Nov. 2, 2019.

INJURY & MGL REPORT

Player, Status (Consecutive Games Missed, Total Games Missed, Dates)

D Drew Doughty, 47 games, Oct. 10 - Jan. 27

F Arthur Kaliyev, 36 games, Oct. 10 - Dec. 28

G Darcy Kuemper, 11 games, Oct. 16 - Oct. 22; Nov. 16 - Nov. 30

F Trevor Lewis, 11 games, Dec. 4 - Jan. 1

D Caleb Jones, 9 games, Nov. 16 - Dec. 7

F Trevor Moore, 8 games, Dec. 14 - Jan. 1

F Alex Turcotte, 5 games, Nov. 5 - Nov. 13

D Mikey Anderson, 4 games, Feb. 1 – Feb. 8

F Alex Laferriere, 4 games, Jan. 16 – Jan. 22

F Tanner Jeannot, 3 games, Nov. 9 - Nov. 13

F Phillip Danault, 1 game, Dec. 22

2024-25 Total Regular-Season Man-Games Lost: 138

RECENT TRANSACTIONS (as of 2/25/25)

Jan. 29 – Drew Doughty (D) activated from injured reserve (IR); Samuel Helenius (F) loaned to Ontario (AHL).

Feb. 8 – Pheonix Copley (G) recalled from Ontario (AHL) on emergency basis; Mikey Anderson (D) placed on injured reserve (IR).

Feb. 9 – **Pheonix Copley** (G) loaned to Ontario (AHL).

Feb. 10 – Andreas Englund (D) claimed off waivers by Nashville (NHL).

Feb. 22 – Mikey Anderson (D) activated from injured reserve (IR).

LOS ANGELES KINGS TEAM NOTES:

HOME SWEET HOME

The Kings returned to DTLA following the League's 4 Nations Face-Off Break with a 5-3 victory over Utah last Saturday night and 5-2 win against Vegas Monday night for their 18th and 19th home wins of the season. With the back-to-back victories at Crypto.com Arena, the club improved their home record to 19-3-2 with an NHL-best .833 points percentage (PTS %):

Best Home PTS % This Season

Team	PTS % (record)
LA Kings	.833% (19-3-2)
Winnipeg Jets	.790% (23-5-3)
Carolina Hurricanes	.768% (21-6-1)
Washington Capitals	.750% (18-4-6)
Vegas Golden Knights	.741% (20-6-3)

As part of Monday night's victory, the Kings staged a four-goal third period comeback over the Golden Knights to mark their seventh third-period comeback win this season. Only Philadelphia (8), Utah (7), Anaheim (7) and Vegas (7) have more such instances.



Earlier this month, the team secured points in all three home-ice appearances with wins against the Stars and Canadiens to enter the break with a 2024-25 home record of 17-3-2. The team earned their 16th home victory on Feb. 5 vs. Montreal to establish their highest win total through their first 20 home games in a season:

Most Wins Through First 20 Home Games of a Season, Kings History

<u>Season</u>	Wins	Record
2024-25	16	16-3-1
2013-14	15	15-4-1
1988-89	14	14-5-1
1972-73	14	14-3-3
2005-06	14	14-6-0
2014-15	14	14-4-2

Since Head Coach **Jim Hiller** was elevated to interim head coach last season on Feb. 2, 2024, the Kings have accumulated a 33-6-3 record at home with 33 wins, 69 points and an NHL-best .821 PTS %:

Best Home PTS % since Feb. 2, 2024

Team	PTS % (record)
LA Kings	.821% (33-6-3)
Winnipeg Jets	.766% (34-9-4)
Carolina Hurricanes	.744% (33-11-1)
Dallas Stars	.733% (30-10-3)
Washington Capitals	.700% (27-9-9)

Under Hiller's tutelage, the Kings rank in the top five in the League across multiple home-ice categories:

Kings At Home vs. League (since Feb. 2, 2024)

Category	Rank
Wins (32)	T-2nd
Points (69)	2nd
PTS% (.821%)	1st
Regulation Wins (27)	T-3rd
GF/GP (3.52)	8th
GA/GP (2.10)	1st
Power Play (26.9%)	5th

With their dramatic shootout win over the Dallas Stars on Friday, Feb. 7, the Kings improved their cumulative record to 50-29-7 under Hiller. By doing so, the Port Alberni, British Columbia native became the fastest head coach in franchise history to reach the 50-win mark, doing so in 86 games:

Fewest Games Coached to 50 Wins, Kings History

Head Coach	GC	Wins (Record)
Jim Hiller	86	50 (50-29-7)
Darryl Sutter	93	50 (50-27-16)
John Stevens	97	50 (50-38-9)
Robbie Ftorek	97	50 (50-40-7)

SCHOOL30Y C

On Monday vs. Vegas, forward **Quinton Byfield** registered four assists—including a backhand pass to **Warren Foegele** to set up the game-winner—marking his first career four-point game (0-4=4) and bringing his season point total to 33 (11-22=33).

Byfield is joined by **Adrian Kempe** (Oct. 18, 2017) and **Tyler Toffoli** (Feb. 12, 2015) as the third Kings skater over the past 10 years to record a four-point game at age 22 or younger. Furthermore, he is just the fifth different Kings skater in franchise history to tally a four-assists game before turning 23 years old:

Youngest Players to Record Four-Assist Game, Kings History

<u>Player</u>	Age	Date	Points
Drew Doughty	22y, 27d	Jan. 4, 2010 at SJS	4 (0-4=4)
Anze Kopitar	20y, 104d	Dec. 6, 2007 vs. BUF	4 (0-4=4)
Luc Robitaille	22y, 42d	Mar. 30, 1988 vs. CGY	6 (2-4=6)
Butch Goring	22y, 106d	Feb. 5, 1972 vs. PIT	6 (2-4=6)
Quinton Byfield	22y, 189d	Feb. 24, 2025 vs. VGK	4 (0-4=4)
Patrick O'Sullivan	23v. 20d	Feb. 21, 2008 vs. STL	5 (1-4=5)



In his last five outings, Byfield has compiled eight points (0-8=8) with a cumulative plus-7 rating, dating back to Feb. 5 vs. Montreal. Overall, Byfield's 10 assists in the month of February paces all League skaters and helped clinch his second consecutive 30-point season, making him the seventh Kings skater to reach this mark on the campaign. The center has points (1-1=2) in each of his two previous meetings with the Vancouver Canucks.

BRAVO GOING DARC

Goaltender **Darcy Kuemper** turned aside 21 of Vegas' 23 shots Monday night at Crypto.com Arena to earn his 18th win of the year and improve his record to 18-6-6. As part of his 196th career NHL win, Kuemper extended his home win streak to eight games (8-0-0) to tie **Kelly Hrudey** (8 GP in 1991-92 & 1990-91) for the longest home win streak by a goaltender in Kings history.

Since the 2022-23 campaign, Kuemper is the eighth different netminder to establish a home win streak of at least eight games in length:

Longest Home Win Streaks, Since 2022-23

Goaltender	Win Streak	Start Date	End Date
Andrei Vasilevskiy (VAN)	12 GP	Dec. 10, 2022	Feb. 21, 2023
Laurent Brossoit (WPG)	10 GP	Nov. 9, 2023	Apr. 18, 2024
Thatcher Demko (VAN)	10 GP	Dec. 9, 2023	Feb. 15, 2024
Antti Raanta (CAR)	10 GP	Nov. 26, 2022	Apr. 11, 2023
Ilya Samsonov (TOR)	9 GP	Oct. 13, 2022	Dec. 22, 2022
Darcy Kuemper (LAK)	8 GP	Dec. 7, 2024	Pres.
Frederik Andersen (CAR)	8 GP	Oct. 11, 2023	Mar. 28, 2024
Linus Ullmark (BOS)	8 GP	Jan. 14, 2023	Mar. 25, 2023
Linus Ullmark (BOS)	8 GP	Oct. 17, 2022	Nov. 17, 2022

The native of Saskatoon, Saskatchewan has maintained an overall save percentage (SV%) of .918% and a 2.22 goals-against average (GAA) this season. Kuemper also owns a save percentage of .854% on shots in the high-danger location which ranks first among all goaltenders this season, according to NHL EDGE.

Along with partner **David Rittich** and call-up contributions from **Pheonix Copley** and **Erik Portillo**, Kuemper and the Kings have posted 28 games allowing two goals or fewer, tied for the third most such games in the League through this point of the season:

Most Games with 2 Goals Against or Fewer

Team	Games
Winnipeg Jets	31
New Jersey Devils	31
Dallas Stars	30
LA Kings	29
Washington Capitals	29
Vegas Golden Knights	29

Kuemper and the Kings enter tonight's divisional contest having limited their opponents to a combined 139 goals against (GA) through the first 55 contests of the campaign, trailing only the Winnipeg Jets (138 GA) for the fewest total goals allowed to date. Amounting to 2.53 goals-against per game (GA/GP), this marks one of the five-lowest totals among all NHL clubs and includes a League-low 33 goals against in the first period.

The team's success keeping pucks *out* of the net corresponds to keeping shots *away* from the net; the Kings have maintained a shots-against per game (SA/GP) average of 25.5, trailing only the Hurricanes (25.2 SA/GP) for the League-lead in the category:

Lowest GA/GP This Season

Team	GA/GP
Winnipeg Jets	2.38
New Jersey Devils	2.46
Washington Capitals	2.51
Dallas Stars	2.51
LA Kings	2.53

Lowest SA/GP

Team	SA/GP
Carolina Hurricanes	25.2
LA Kings	25.5
New Jersey Devils	26.3
Vegas Golden Knights	26.4
Colorado Avalanche	26.4

SWISS-SATIONAL

Forward **Kevin Fiala** skates into tonight's clash with the Canucks with nine points (7-2=9) through the Kings' first six games in the month of February, dating back to Feb. 1 against the Hurricanes. In Saturday night's return to regular season action against Utah, Fiala posted his 120th career multi-point night (1-1=2) to help his side to a 5-3 victory. Since being acquired via trade with Minnesota on June 29, 2022, Fiala has scored two points or more in 53 games for the Kings, the second most such performances on the team in that span



behind fellow 2014 NHL Draftee **Adrian Kempe** (54). Of those 53 outings where the Swiss winger has registered a pair of points or more, 26 have featured at least two assists – the most such games among all Kings skaters since his first season with the team in 2022-23.

The native of St. Gallen, Switzerland, tallied a goal and an assist in the Kings' victory over the Stars on Friday, Feb. 7 for his third multipoint effort in a row. That performance marked the fifth time in Fiala's career that he has recorded at least two points in three or more consecutive games (Last: 3-5=8 in 3GP from Feb. 27 – March 3, 2024).

Fiala started the Kings' stretch of six consecutive home games by netting his 19th and 20th goals of the season on Feb. 5 against Montreal. The winger's pair of tallies against the Canadiens clinched his sixth *consecutive* 20-goal season and seventh such campaign *overall*, tying **Nino Niederreiter** (7) for the most among Swiss-born skaters in NHL history. As part of his team-leading fourth multi-goal game on the campaign, both of Fiala's scores vs. Montreal came in the final frame for his 11th career multi-goal *period*, surpassing **Timo Meier** for the most by a Swiss-born player in League history. The first of the pair stood as the fourth game-winning goal (GWG) of Fiala's campaign, tying **Alex Laferriere** for the third most game-deciders on the team behind only **Anze Kopitar** and **Warren Foegele** (5 GWG).

The 28-year-old secured the eighth 30-point of the season of his career by netting his 17th and 18th goals of the season in the Kings' most recent road game on Feb. 1 at Carolina. Fiala thus joined his countrymen **Roman Josi** (12x), Nino Niederreiter (10x), and Timo Meier (8x) as the only Swiss-born skaters to reach the 30-point plateau eight times or more. After potting his 23rd of the year on Monday night against Vegas, Fiala chases down his third career 25-goal season tonight against Vancouver. In 19 games played against the club, Fiala has recorded 17 points (11-6=17) with six separate multi-point nights featuring three game-winning goals.

STEADY EDDY

Defenseman **Joel Edmundson** returns to Crypto.com Arena for the teams' three-game homestand finale with three points in his last two games, including his fifth tally of the season Monday night vs. Vegas. On Saturday, Feb. 22, Edmundson recorded his second multi-point effort of the year (0-2=2), and second consecutive against Utah (2-0=2 on Oct. 26).

The defenseman's pair of multi-point showings against the Hockey Club clinch his first season with two or more multi-point games since the 2019-20 campaign as a member of the Carolina Hurricanes. Monday's game also marked Edmundson's third contest with a +/-rating of plus-2 or higher in his last five games. The Brandon, Manitoba, native skates into tonight's divisional tilt with a plus-20 rating, the second highest on the team and highest among all Kings blueliners:

Highest +/- Among Kings Skaters

Players	+/-
Warren Foegele	+22
Joel Edmundson	+20
Adrian Kempe	+16
Jordan Spence	+15
Alex Laferriere	+15

In his last outing against the Canucks on Jan. 16, Edmundson notched one helper while carrying a plus-3 rating.

WE ARE TRYING TO REACH YOU ABOUT YOUR EXTENDED WARREN-TY

Forward **Warren Foegele** skates into tonight's matchup vs. Vancouver with six points (3-3=6) in his last five games, including his eighth multi-point effort (1-1=2) of the season Monday night against Vegas. Foegele scored his 15th goal of the season while picking up his 15th helper to reach the 30-point plateau (15-15=30) for the third time in his career. Foegele's third period tally against the Golden Knights stood as his fifth game-winning goal of the season, setting a new career high. In addition to his 30 points, the native of Markham, Ontario, leads all team skaters in plus/minus with a plus-22 rating, which also tied forth eighth best in the League.

In the Kings' victory over Dallas on Feb. 7, the forward opened the scoring just 11 seconds into the opening frame, tying **Dave Taylor** (0:11 on Jan. 19, 1985, vs. NYI) for the third fastest goal from the start of a game in Kings history:

Fastest Goals From Start of Game, Kings History

Player	Season	Date	Time	Score
Dave Williams	1986-87	Feb. 14, 1987	0:07	HFD 2 @ LAK 5
Carl Grundstrom	2022-23	Nov. 12, 2022	0:09	DET 3 @ LAK 4
Warren Foegele	2024-25	Feb. 7, 2025	0:11	DAL 4 @ LAK 5
Dave Taylor	1984-85	Jan. 19, 1985	0:11	NYI 5 @ LAK 6 (OT)
Wayne Gretzky	1990-91	Jan. 26, 1991	0:12	VAN 4 @ LAK 5
Viktor Arvidsson	2021-22	Jan. 1, 2022	0:12	PHI 3 @ LAK 6

Two days prior, the 28-year-old picked up both his 13th assist and scored his 13th goal of the season in the Kings' victory over the Canadiens on Feb. 5. Foegele put one past Montreal goaltender **Jakub Dobes** for his first career penalty shot goal on his first career attempt. The forward's goal marked the first Kings penalty shot goal scored against the Montreal Canadiens in franchise history.



NEVER IN DOUGHT

In his first game back in a Kings uniform since helping Team Canada capture the inaugural 4 Nations Face-Off Championship, defenseman **Drew Doughty** notched his first goal of the season last Saturday night vs. Utah as part of his 16th three-point performance (1-2=3) of his career. Only **Steve Duchesne** (19) and **Rob Blake** (17) have more three-point games among defensemen in Kings history than Doughty's 16:

Most 3+ Point Games Among Defensemen, Kings History

Player	<u>GP</u>
Steve Duchesne	19
Rob Blake	17
Drew Doughty	16
Larry Murphy	12
Mark Hardy	12
L'ubomir Visnovsky	10

With his game-opening goal Saturday evening, Doughty has now moved within four tallies of tying Blake for the most by a Kings blueliner in franchise history:

Most Goals By A Defenseman, Kings History

Player	Goals
Rob Blake	161
Drew Doughty	157
Steve Duchesne	99
Marty McSorley	71
L'ubomir Visnovsky	70
Alec Martinez	62

In 1,185 career NHL games, Doughty has accumulated 157 goals and 673 points (157-516=673) with a plus-62 rating. Only **Brent Burns** (12-33=45) and **Ryan Suter** (8-21=29) have recorded more points vs. Vancouver among all active defensemen than Doughty's 28 (8-20=28).

In his eight games played since his return from injury, Doughty has averaged 24 minutes of time-on-ice (TOI) or higher in five of those contests and has led the team in TOI in five of his eight games played thus far. On Feb. 8 vs. Anaheim, Doughty logged a season-high 31:09 minutes of TOI to mark his 42nd career game of 31 minutes or more of TOI in a single game and the 15th-highest total in a single game this season by any skater.

Since his return on Jan. 29, Doughty's 26:12 min of average time-on-ice-per game played (TOI/GP) is the fifth highest in the league:

Highest TOI/GP since Jan. 29, 2025

Player	GP	TOI/GP
Zach Werenski (CBJ)	6	26:59
Moritz Seider (DET)	7	26:34
Alexander Romanov (NYI)	7	26:26
Cale Makar (COL)	7	26:22
Drew Doughty (LAK)	8	25:55
Erik Karlsson (PIT)	7	25:36

KING OF KINGS

Captain **Anze Kopitar** leads the Kings into their final contest against the Pacific Division rival Canucks of the 2024-25 campaign with five points (1-4=5) in his last four games against the British Columbia franchise, dating back to March 25, 2024. Entering tonight, only Edmonton's **Connor McDavid** (24-44=68) has recorded more points against Vancouver among active skaters than Kopitar's 61 (17-44=61):

Most Points vs. Vancouver Among Active Skaters

Player	GP	PTS
Connor McDavid	42	68 (24-44=68)
Anze Kopitar	69	61 (17-44=61)
Leon Draisaitl	48	59 (26-33=59)
Corey Perry	70	51 (23-28=51)
Four Players		45

Kopitar recorded his 825th career assist in Saturday's win over Utah, tying **Evgeni Malkin** and Hockey Hall of Famer **Alex Delvecchio** for 29th most in NHL history. The helper was Kopitar's 33rd of the campaign, building on his 19th season with 30 assists or more. The



two-time Frank J. Selke Trophy winner is the 11th skater in NHL history to reach the 30-assist plateau on as many occasions and is the second skater to clinch the feat this season, joining Sidney Crosby:

Most 30-Assist Seasons, NHL History

Player	Seasons	From	To
Jaromir Jagr	22	1990-91	2016-17
Ron Francis	22	1981-82	2002-03
Mark Messier	21	1980-81	2000-01
Ray Bourque	21	1979-80	2000-01
Gordie Howe	21	1949-50	1969-70
Mark Recchi	20	1989-90	2010-11
Wayne Gretzky	20	1979-80	1998-99
Anze Kopitar*	19	2006-07	2024-25
Sidney Crosby*	19	2005-06	2024-25
Larry Murphy	19	1980-81	1999-00
Stan Mikita	19	1960-61	1978-79
*-denotes active roster player			

By scoring his 432nd career goal in the Kings' win over the Stars on Feb. 7, Kopitar surpassed Dave Taylor (431) for sole possession of the third most goals scored in franchise history. The captain closed out the 2024 calendar year with his 123rd career power play goal on Dec. 29, 2024, and will also pass Taylor for the third most power play goals in franchise history with his next man-up marker:

LA Kings All-Time Goals List		
<u>Player</u>	<u>Goals</u>	
Luc Robitaille	557	
Marcel Dionne	550	
Anze Kopitar	432	
Dave Taylor	431	
Bernie Nicholls	327	

LA Kings All-Time Power-Play Goals List			
Category	Power-Play Goals		
Luc Robitaille	210		
Marcel Dionne	172		
Anze Kopitar	123		
Dave Taylor	123		
Dustin Brown	106		

Since making his NHL debut in 2006-07, Kopitar has amassed 1,257 points (432-825=1,257) in 1,428 regular-season games. Among Kings all-time leaders, Kopitar ranks in the top four in multiple categories:

Kopitar's All-Time Rankings

Ropital o All Timo Ramango	
Category	Franchise Ranking
Seasons Played (19)	1st
Games Played (1,428)	1st
Goals (432)	3rd
Assists (825)	1st
Points (1,257)	2nd
Plus/Minus (+104)	3rd
Even-Strength Goals (295)	4th
Even-Strength Points (792)	2nd
Power-Play Goals (123)	T-3rd
Power-Play Points (437)	2nd
Shorthanded Points (28)	4th
Overtime Goals (9)	T-2nd
Game-Winning Goals (76)	1st

Earlier this season, Kopitar played in his 1,400th career NHL contest on Dec. 7, 2024, vs. Minnesota. By doing so, Kopitar became the 43rd skater in League history to reach such mark and the fourth active player to do so, joining Ryan Suter (1,502), Brent Burns (1,472) and Alex Ovechkin (1,467). Kopitar is now just three games away from tying Scott Mellanby and current team president Luc **Robitaille** for the 34th most games played in League history:

Most Games Played in NHL History

WOOL OL	annoo i layoa iii it	
Rank	Player	GP
#34	Scott Mellanby	1,431
#35	Luc Robitaille	1,431
#36	Anze Kopitar*	1,428
#37	Pat Verbeek	1,424
#38	Luke Richardson	1,417
#39	Al MacInnis	1,416
#40	Harry Howell	1,411
*-denotes	active roster player	



SKATE FOR LA STRONG

On Sunday, Feb, 23, the LA Kings, in partnership with the NHL, hosted the **Skate For LA Strong, "A Celebration to Support the Fire Recovery Efforts in Los Angeles."** The exhibition event, which was played in front of a crowd of 12,167, featured four teams playing in a single elimination format. Each team's roster included a mix of celebrities, NHL Alumni and hockey dignitaries as well as local first responders from LAFD, LAcoFD and LAPD. Team Red, coached by American actor and comedian **Vince Vaughn** and Canadian actress **Cobie Smulders**, defeated Team Black, coached by **Will Ferrell** and **Snoop Dogg**, in the second of the three 20:00 games yesterday by a score of 5 – 0.

Following their victory over Team Black, Team Red faced off against Team Blue, a group led by celebrity coaches **Danny Devito** and **Al Michaels**, in the final contest and recorded their second consecutive shutout, winning by a final score of 4 – 0. Vaughn and Smulder's Team Red, which featured 15 skaters and one goaltender, won the event by a combined score of 9 – 0. Offensively, former professional ice hockey player and actor **Terry Ryan** scored three goals while former LA Kings assistant captain **Jeremy Roenick** tallied a pair of goals and an assist on the day. Former LA Kings forward **Derek Armstrong** and former NHL forward **Dany Heatley** each registered a goal and two assists. Goaltender **Billy Blase** stopped all 29 shots faced across two matchups to secure back-to-back shutouts for his side.

Other participants in the event included Hockey Hall of Famers Mark Messier, Rob Blake, and Cammi Granato, as well as other NHL alumni such as P.K. Subban, Dion Phaneuf, Jeff Carter, Matt Greene, and Jarret Stoll. The event was supported by generous contributions from Mercury Insurance, Delta Air Lines, Iron Bow Technologies, Blue Shield of California, DICK's Sporting Goods, ABM, Fanatics, Yaamava' Resort & Casino, Anheuser-Busch, Coca-Cola, Alterra Mountain Company Community Foundation, Big Bear Mountain Resort, Venbrook, Lucas Oil, Vivid Seats, First Round's On Me, Toshiba and SoCalGas.

4 KINGS AT 4 NATIONS

Four members of the Kings organization returned to Southern California this past weekend after representing their home countries at the 4 Nations Face-Off in Montreal and Boston. Team Canada opened the tournament against forward **Adrian Kempe** and Team Sweden on Wednesday, Feb. 12 at Bell Centre in Montreal. The 28-year-old winger sped down-ice and went one-on-three to net the second of Sweden's three goals to force the contest into extra time before ultimately falling 4-3 to the Canadians.

The final addition to Team Canada's roster, defenseman **Drew Doughty** averaged 19:57 of time-on-ice (TOI) across four appearances in the tournament and finished with one assist and a plus-1 rating. Doughty joined head equipment manager **Darren Granger** in capturing the tournament's inaugural championship by defeating the United States 3-2 in an overtime classic on Thursday evening at TD Garden in Boston. The 35-year-old blueliner became one of 18 skaters to win multiple NHL International Tournaments, having also won the 2016 World Cup of Hockey. Doughty adds Thursday's gold medal to a collection of international hardware that also includes a World Junior Championship in 2007 and a pair of Olympic golds in 2010 (Vancouver) and 2014 (Sochi).

Among the coaching staff for the runners-up was Kings goaltending coach **Mike Buckley**, who helped guide Team USA to a display of dominance in the crease throughout the tournament. Across the team's three round robin games, the tandem of American netminders conceded only four total goals against, while each of the other three nations allowed nine goals against or more in that same span.

THE DRAFT IS HEADING WEST

On Feb. 22, the National Hockey League announced the **2025 Upper Deck NHL Draft™** will take place at L.A. Live's Peacock Theater, June 27-28, 2025. This will be the second time that the city of Los Angeles and the Kings organization have hosted the event, joining the 2010 NHL Draft that was hosted at what is now Crypto.com Arena.

The 2025 Upper Deck NHL Draft™ at the Peacock Theater will be held over two days: Friday, June 27 (Round 1, live on ESPN, ESPN+, Sportsnet, TVA Sports) and Saturday, June 28 (Rounds 2-7, live on NHL Network, ESPN+, Sportsnet and SN1). Top prospects will be in attendance at the Peacock Theater and joined by fans and media. NHL club executives, scouts and coaches will participate in the event virtually.

"We have a proud tradition of holding world-class events in our city, and we are both honored and excited to once again be hosting the NHL Draft in Los Angeles," said Kings' President **Luc Robitaille**. "We would like to thank the NHL for working with us to present this event in its latest format and showcase the future stars of our sport to our great fans and the entire hockey community."

HOW THE KINGS WERE BUILT

Of the 22 players on the Kings' active roster, 18 of them were acquired, signed or drafted by Vice President and General Manager **Rob Blake**:

Drafted:

<u>Player</u>	Year	Round	Overall
Mikey Anderson	2017	Fourth	103rd
Quinton Byfield	2020	First	2nd



Brandt Clarke	2021	First	8th
Alex Laferriere	2020	Third	83rd
Jordan Spence	2019	Fourth	95th
Akil Thomas	2018	Second	51st
Alex Turcotte	2019	First	5th

Signed:

Player	Year	FA Status
Phillip Danault	2021	Unrestricted free agent
Joel Edmundson	2024	Unrestricted free agent
Warren Foegele	2024	Unrestricted free agent
Trevor Lewis	2024	Restricted free agent
David Rittich	2024	Restricted free agent

Acquired:

Player	Year	From
Kyle Burroughs	2024	San Jose
Kevin Fiala	2022	Minnesota
Vladislav Gavrikov	2023	Columbus
Tanner Jeannot	2024	Tampa Bay
Darcy Kuemper	2014	Washington
Trevor Moore	2020	Toronto

THIS DATE IN KINGS HISTORY

Feb. 26, 1975 – The 1974-75 LA Kings became the first team in franchise history to win 34 games in a season as they defeated the Red Wings in Detroit, 2-1.

Feb. 26, 1979 - Rookie goaltender Mario Lessard recorded his third career shutout as the Kings beat Vancouver, 2-0 at the Forum.

Feb. 26, 1981 – **Dave Taylor** became the first Kings right wing to score 92 points in a season. Taylor's goal came in a 4-3 come-frombehind win against the Vancouver Canucks.

Feb. 26, 1984 – **Marcel Dionne** scored twice to become the fourth player in NHL history to score 30 or more goals in 10 straight seasons; he reached the milestone in a 5-2 loss against the visiting Calgary Flames.

Feb. 26, 2011 – **Anze Kopitar** became the first Kings player to score 20+ goals in each of his first five NHL seasons since **Luc Robitaille** in 1990-91 and added an assist to lead the Kings to a 4-3 win over the visiting Colorado Avalanche.

KINGS SCORING LEADERS

	<u>Goals</u>	<u>Assists</u>	<u>Points</u>
1.	Adrian Kempe – 25	1. Anze Kopitar – 33	1. Adrian Kempe – 48 (25-23=48)
2.	Kevin Fiala – 23	2. Phillip Danault - 25	2. Anze Kopitar - 46 (13-33=46)
3.	Alex Laferriere – 15	3. Adrian Kempe – 23	3. Kevin Fiala – 38 (23-15=38)
	Warren Foegele – 15	4. Quinton Byfield – 22	4. Quinton Byfield - 33 (11-22=33)
5.	Anze Kopitar – 13	5. Brandt Clarke – 21	5. Alex Laferriere - 31 (15-16=31)

KINGS 2024-25 MULTI-GOAL GAME LEADERS

Player	Total	2G	3G	4G
Kevin Fiala	4	4	-	-
Anze Kopitar	3	2	1	-
Alex Laferriere	2	2	-	-
Adrian Kempe	2	2	-	-
Trevor Moore	2	2	-	-
Warren Foegele	1	1	-	-
Quinton Byfield	1	1	-	-
Joel Edmundson	1	1	-	-
Trevor Lewis	1	1	-	-
Alex Turcotte	1	1	-	-



KINGS 2024-25 MULTI-POINT GAME LEADERS

Player	Total	2PTS	3PTS	4PTS
Adrian Kempe	17	17	-	-
Anze Kopitar	12	9	3	-
Kevin Fiala	11	11	-	-
Warren Foegele	8	7	1	-
Alex Laferriere	7	7	-	-
Quinton Byfield	6	3	2	1
Vladislav Gavrikov	5	5	-	-
Trevor Moore	5	5	-	-
Phillip Danault	4	4	-	-
Brandt Clarke	3	1	2	-
Mikey Anderson	2	2	-	-
Trevor Lewis	2	2	-	-
Jordan Spence	2	2	-	-
Alex Turcotte	2	1	1	-
Joel Edmundson	2	2	-	-
Tanner Jeannot	1	1	-	-
Mikey Anderson	1	1	-	-
Drew Doughty	1	-	1	-

KINGS COACH'S CHALLENGE

2024-25: 1-for-3, 33.3%

Last Challenge: Jan. 1, 2025 vs. NJD - Call overturned

All-Time (since 2015-16): 36-for-69, 52.1% (Interference: 22-for-45, 48.8%; Offsides: 14-for-23, 60.8%; Stoppage: 0-for-1, 0%)

2024-25 REGULAR-SEASON SPECIAL TEAMS BREAKDOWN

Power Play // Penalty Kill

Overall: 20-128, 15.6% **//** 129-157, 82.2% **5-on-4:** 19-127, 15.0% **//** 129-153, 84.3%

5-on-3: 1-4, 25.0% **//** 1-5, 20.0% **4-on-3:** 0-0, 00.0% **//** 3-3, 100.0%

MILESTONES ALERT

F Trevor Moore 9 games from 400

D Vladislav Gavrikov 3 assists from 100

F Kevin Fiala 1 goal from 200

F Warren Foegele 2 assists from 100, 5 goals from 100, 7 points from 200, 14 games from 500

G Darcy Kuemper 4 wins from 200

F Tanner Jeannot 11 points from 100

F Adrian Kempe 8 assists from 200

2024-25 MILESTONES ACHIEVED

F Trevor Moore notched his 100th career assist on Oct. 24 vs. SJS.

F Anze Kopitar recorded his 800th career assist on Oct. 30 vs. VGK.

F Trevor Lewis scored his 100th career NHL goal on Nov. 5 at MIN.

F Alex Laferriere played in his 100th career NHL game on Nov. 16 vs. DET.

F Quinton Byfield played in his 200th career NHL game on Nov. 23 vs. SEA.

G David Rittich recorded his 100th career NHL win on Nov. 27 vs. WPG.

F Anze Kopitar skated in his 1,400th career NHL game on Dec. 7 vs. MIN.

G Darcy Kuemper played in his 400th career NHL game on Dec. 7 vs. MIN.

F Quinton Byfield recorded his 100th (and 101st) career NHL points on Dec. 14 at NYR.

F Kevin Fiala played in his 600th career NHL game on Dec. 17 at PIT.

D **Mikey Anderson** played in his 300th career game on Dec. 19 at PHI.

F **Trevor Lewis** skated in his 1,000th career NHL game on Jan. 4 vs. TBL.

D Vladislav Gavrikov skated in his 400th career NHL game on Jan. 27 at DET.

F Adrian Kempe played in his 600th NHL game on Feb. 5 vs. MTL.

F Trevor Moore recorded his 200th career point on Feb. 24 vs. VGK.



CANUCKS AT KINGS

TV: Sportsnet, TNT, MAX, truTV

Radio: Sportsnet 650

MATCH-UP INFO

- Tonight marks the final of three meetings between the Canucks and Kings this season: Nov. 7 (road, 4-2 W), Jan. 16 (home, 5-1 L), and Feb. 26 (road).
- Vancouver is 120-107-35-11 all-time against Los Angeles, including a 50-65-16-5 record on the road.
- The Canucks are 4-6-0 in their last 10 games against the Kings (2-3-0 in their last 5).
- Brock Boeser leads all active Canucks skaters in scoring against Los Angeles with 23 points (17-6-23) in 22 games.
- In 20 career games against the Kings, Elias Pettersson has 21 points (9-12-21).
- Quinn Hughes has 17 points (3-14-17) in 17 career games against Los Angeles.
- In eight career games against the Kings, Filip Chytil has seven points (1-6-7).
- Kevin Lankinen has a 2-0-0 record with a 1.35 goals-against average and a .946 save percentage in two career starts against Los Angeles.
- Arturs Šilovs has yet to appear in a game against the Kings in his career.

QUICK NUMBERS

- Quinn Hughes has 12 points (5-7-12) in his last eight games. Hughes leads all defencemen in assists (45) and points per game (1.26) and is third in points (59).
- Brock Boeser's 17 career goals against Los Angeles is tied for his most versus a single franchise (also EDM).
- Filip Hronek has three points (0-3-3) in his last three games against the Kings.
- Conor Garland has two points (1-1-2) in two games against Los Angeles this season.

LAST MEETING - JAN. 16/25: VAN 1 vs LAK 5

Alex Turcotte opened the scoring for Los Angeles in the first minute of the opening period...Turcotte and Adrian Kempe added goals later in the period...Quinn Hughes got Vancouver on the board at 14:52 of the second...Conor Garland and Filip Hronek had the assists...Kevin Fiala got one back for the Kings later in the period...Warren Foegele added another for Los Angeles in the third...Carson Soucy, Nils Höglander, Elias Pettersson, and Hughes each had three shots on goal...Phillip Di Giuseppe had four hits...Tyler Myers blocked five shots...Thatcher Demko made 16 saves.

2024.25 TEAM RANKS

	VAN	LAK
Goals For/Game	2.74 (26th)	2.91 (16th)
Goals Against/Game	2.98 (t-16th)	2.53 (4th)
Power Play %	22.6 (14th)	15.6 (29th)
Penalty Kill %	81.1 (9th)	82.2 (5th)
Penalty Min./Game	9:42 (29th)	8:01 (16th)

^{*}Rankings are accurate as of 12:00am PT on February 26, 2025

LAST GAME PLAYED - FEB 23/25; VAN 1 at UTA 2

Jake DeBrusk opened the scoring on the power play 1:43 into the second period...Elias Pettersson and Pius Suter had the assists...Logan Cooley evened the game just before the four-minute mark of the middle frame...Dylan Guenther gave Utah the lead with just under six minutes remaining in regulation...DeBrusk had four shots...Dakota Joshua had six hits...Tyler Myes blocked two shots...Artūrs Šilovs made 30 saves.

LAST 5 — vs LOS ANGELES

Jan. 16/25: VAN 1 vs LAK 5
Nov. 7/24: VAN 4 at LAK 2
Apr. 6/24: VAN 3 at LAK 6
Mar. 25/24: VAN 2 vs LAK 3
Mar. 5/24: VAN 2 at LAK 1 (OT)

"KIE-FER SHER-WOOD"

- Recording nine hits on Feb. 22/25 at VGK, **Kiefer Sherwood** became the fastest player in NHL history to record 300 hits in a season, doing so in only 52 games, surpassing the previous record set by Mark Borowiecki in 2016.17 (59 GP).
- With his first of eight hits on Feb. 2/25 vs DET, Kiefer Sherwood broke Luke Schenn's franchise record for hits (274).
- Recording five hits on Jan. 11/25 at TOR, **Kiefer Sherwood** has 249 on the season, passing Maxim Lapierre (244 in 2011.12) for the most hits in a single season by a Canucks forward.
- In recording his first career hat-trick on Dec. 16/24 vs COL, **Kiefer Sherwood** also became the 13th player in franchise history to record a natural hat-trick and first since Brock Boeser on Dec. 12/23 vs TBL.

TOC OF THE HILL

Winning gold as an Assistant Coach with Team Canada at the 2025 4 Nations Face-Off, Rick Tocchet won his third
international best-on-best championship, following his wins at the 1987 and 1991 Canada Cup.

BOES-T IN CLASS

- Putting home his 197th career goal on Feb. 8/25 vs TOR, **Brock Boeser** tied Thomas Gradin for the ninth-most goals in franchise history.
- Scoring the game-winning goal on Feb. 8/25 vs TOR, Brock Boeser tied J.T. Miller for the 10th-most game-winning goals
 in franchise history (27).
- Putting home his 17th goal of the season on Feb. 6/25 vs COL, **Brock Boeser** also recorded the 70th power play goal of his career, passing Pavel Bure for seventh in franchise history.
- Scoring the Canucks' first goal on Jan. 23/25 at EDM, Brock Boeser notched the 17th goal of his career against the
 Oilers, tied with the Los Angeles Kings for the most goals against a single franchise in his career.
- Getting on the board just 31 seconds into the first period on Jan. 11/25 at TOR, **Brock Boeser** tallied his fifth career opening-minute goal, tying Trevor Linden, Henrik Sedin, and Tony Tanti for the third most in franchise history.
- Scoring his 15th goal of the season on Jan. 11/25 at TOR, **Brock Boeser** broke a tie with Alex Burrows for the 10th most goals in franchise history (194).

MOUNTAIN DREW

- Recording the game-winning goal via penalty shot in overtime on Feb. 6/25 at SJS, Drew O'Connor became the second
 player in franchise history to score an overtime goal on a penalty shot, joining Ben Hutton, who did so on Nov. 17/16 vs
 ARI.
- Scoring the empty net goal on Feb. 4/25 vs COL, Drew O'Connor became the 495th player to scoring in a Vancouver Canucks uniform.
- Listed at 6'4", **Drew O'Connor** is now the tallest forward on the Canucks, after being acquired along with Marcus Pettersson from Pittsburgh on January 31. Here's the 411 on the Chatham, NJ native:
 - O'Connor will wear number 18 with Vancouver. He is the 33rd player in franchise history to wear the number, and first since Sam Lafferty in 2024.
 - o He went undrafted and was signed to an entry-level contract by the Pittsburgh Penguins on March 20, 2020.
 - The New Jersey native has suited up for 210 games in his NHL career, all with the Penguins, collecting 66 points (30-36-66).
 - o He has also appeared in two Stanley Cup playoff games in his career, both during the 2021.22 season.
 - O'Connor appeared in his 200th NHL game earlier this season, on Jan. 9/25 vs Edmonton, when he scored and added an assist.
 - o He represented the United States at the 2023 World Championships, recording eight points (3-5-8) in 10 games.

DEMKO'S DENIALS

• Stopping all 25 shots he faced on Feb. 4/25 vs COL, **Thatcher Demko** recorded the ninth shutout of his career, tying Cory Schneider for sixth on the Canucks' all-time list.

HELLO CHYTIL!

- Scoring a goal in his Canucks debut on Feb. 2/25 vs DET, Filip Chytil became the 494th different player to score in a
 Canucks uniform, and 62nd player to score in his debut.
- **Filip Chytil** was acquired alongside defenceman Victor Mancini in a trade with the New York Rangers on January 31. Here is what you need to know about the Canucks' newest centreman:
 - o **Chytil** will wear number 72 in Vancouver. He becomes the fourth player in franchise history to wear the number, following Peter Schaefer (2000-2001), Travis Boyd (2021), and Anthony Beauvillier (2023-2024).
 - He was selected by the Rangers in the first round, 21st overall, in the 2017 NHL Entry Draft, 14 picks after Elias Pettersson.
 - The 6'2", 210lbs forward has appeared in 378 career game, all with the Rangers, scoring 164 points (75-89-164), ranking t-104th on the team's all-time list at the time of the trade.
 - He has also appeared in 36 career Stanley Cup playoff games, posting 13 points (8-5-13) and helping New York to the 2022 Eastern Conference Final.
 - The Kromeriz, CZE native has represented Czechia on several occasions, including the 2015 World Under-17 Challenge, the 2016 Ivan Hlinka Memorial Tournament (where he won gold), the 2017 U18 World Championships, the 2018 World Junior Hockey Championships, and the 2018, 2019, 2021, and 2023 World Championships.

THREE PETEY

- Acquired from the Pittsburgh Penguins via trade on January 31, Marcus Pettersson becomes the fifth player on the
 Canucks to be born in Sweden (joining Elias Pettersson, D Elias Pettersson, Linus Karlsson, and Nils Höglander). Here
 are five things to know about the newest Canucks defenceman:
 - Pettersson will wear number 29 with the Canucks. He becomes the 22nd player to wear the number in franchise history, and first since Casey DeSmith in 2024.
 - He was drafted by the Anaheim Ducks in the second round, 38th overall, in the 2014 NHL Entry Draft, two picks after Thatcher Demko.
 - The 6'5", 174lbs defenceman has dressed for 491 games in his NHL career, split between the Ducks and Penguins, registering 151 points (17-134-151).
 - o He has also appeared in 25 career Stanley Cup playoff games, collecting four points (0-4-4).
 - A native of Skellefteå, SWE, he has represented his country multiple times at the international level, including the World Championship (2019), World Junior Championship (2016), World Under-18 Junior Championship (2014) and the World Under-17 Hockey Challenge (2013) where he won a gold medal.

ITALIAN STALLION

- Recalled from Abbotsford on February 2 after being acquired on January 31 from the New York Rangers alongside Filip Chytil and a conditional first-round pick, here are four things to know about **Victor Mancini**:
 - o **Mancini** will wear number 90 with Vancouver. He is the first player in franchise history to wear the number.
 - o He was selected by the New York Rangers in the fifth round, 159th overall, in the 2022 NHL Entry Draft.
 - The Hancock, MI native has suited up for 15 games in his NHL career, all with the Rangers, collecting five points (1-4-5).
 - Mancini appeared in his first NHL game on Oct. 9/24 at Pittsburgh, and recorded his first career goal and point on Oct. 17/24 at Detroit.

QUINN-TASTIC

- With an assist on Jan. 31/25 at DAL, **Quinn Hughes** extended his point streak to eight games, tying Dennis Kearns and Doug Lidster for the seventh-longest point streak by a defenceman in franchise history.
- Recording his 20th multi-point game of the season on Jan. 29/25 at NSH, **Quinn Hughes** became the first defenceman with as many multi-point outings in his team's first 50 games since Paul Coffey and Larry Robinson in 1985.86.
 - o This was also the third-straight multi-point game for **Hughes**, tied for the longest such streak in his career.
- Posting two assists on Jan. 29/25 at NSH, Quinn Hughes now has 78 career multi-assist games, tying him with Ray Bourque for the fourth-most by a defenceman under the age of 26.
 - Hughes also passed Thomas Gradin for fourth place on the Canucks' all-time multi-assist game list.
- With two assists on Jan. 27/25 at STL, **Quinn Hughes** recorded his 77th career multi-assist game, tying Thomas Gradin for the fourth most such games in franchise history, trailing Henrik Sedin (181), Daniel Sedin (107), and Stan Smyl (79).
- Recording two points on Jan. 27/25 at STL, Quinn Hughes recorded the 100th multi-point game of his career, becoming
 the 13th player and first defenceman in franchise history to reach the century mark.
 - Hughes also required the seventh-fewest games by a defenceman in NHL history to record 100 multi-point games (410 GP), trailing Bobby Orr (307), Cale Makar (336), Paul Coffey (341), Brian Leetch (379), Ray Bourque (338), and Denis Potvin (390).
- With his opening goal on Jan. 25/25 vs WSH, Quinn Hughes registered his fifth opening goal this season, surpassing

- Jake Middleton for the most amongst defenceman this season.
- Scoring the game-winning goal on Jan. 25/25 vs WSH, Quinn Hughes tied eight other defenceman for the league lead.
- With two goals on Jan. 25/25 vs WSH, **Quinn Hughes** tied Ed Jovanovski for the sixth-most goals by a Canucks defenceman.
- Recording his 40th assist of the season on Jan. 23/25 at EDM, **Quinn Hughes** passed Dennis Kearns for the most consecutive 40-assist campaigns by a defenceman in franchise history.
- Reaching the 50-point mark in less than 50 games for the third consecutive season on Jan. 18/25 vs EDM, **Quinn Hughes** became the first American defenceman in NHL history to accomplish the feat.
- Registering two goals on Jan. 18/25 vs EDM, **Quinn Hughes** notched the fifth multi-goal game of his career, passing Alex Edler, Jyrki Lumme, and Rick Lanz for the second most such games by a defenceman in franchise history.
- Scoring the team's second goal of the game on Jan. 11/25 at TOR, **Quinn Hughes** passed Kevin McCarthy for the ninth most goals by a defenceman in Canucks history (52).
- Playing in his 200th career road game on Jan. 10/25 at CAR, **Quinn Hughes** has 188 points (22-166-188) in those 200 games, the fourth-most by a defenceman in NHL history, behind Bobby Orr, Paul Coffey, and Ray Bourque.
- Credited with an assist on Conor Garland's second period goal on Jan. 8/25 at WSH, **Quinn Hughes** passed Alex Edler for the most road points by a defenceman in franchise history (22-166-188 in 199 GP).
- With two assists on Jan. 6/25 vat MTL, **Quinn Hughes** now has 326 career assists in his first 400 regular season games. The only defencemen with more assists in their first 400 career regular season games are Bobby Orr and Paul Coffey.

LINUS KING

• Scoring his first career goal on Jan. 29/25 at NSH, **Linus Karlsson** also recorded his first career point on the play and became the 493rd different player to score in a Canucks uniform.

KEVIN BLANKINEN

- By defeating the Blues on Jan. 27/25, **Kevin Lankinen** now has 13 wins on the road this season, tying Ryan Miller for the second-most wins by a goaltender in their first 20 road games in franchise history.
 - o Lankinen also passed Connor Hellebuyck for the most road wins by a goaltender this season (now second).
- Recording his 18th victory of the season on Jan. 27/25 at STL, Kevin Lankinen set a new career-high for wins in a season (passing his 17 in 2020.21).
- Shutting out the Maple Leafs on Jan. 11/25, **Kevin Lankinen** recorded the seventh shutout of his career, tying Ville Husso, Ukko-Pekka Luukonen, and Jussi Markkanen for the 10th most shutouts by a Finnish goaltender in NHL history.
- Entering in relief on Jan. 2/25 vs SEA, **Kevin Lankinen** secured his 11th road win of the season, becoming the first goaltender in franchise history with as many wins in his first 14 road appearances of a season.

EP²

• Rookie defenceman **Elias Pettersson** made his NHL debut on Jan. 25/25, vs WSH, marking the second time in NHL history that two players with the same name played in the same game for the same team (also Greg Adams and Greg Adams, nine games (two regular season, seven playoff) in 1988.89, also for Vancouver).

UPCOMING MILESTONES

PLAYER	MILESTONE	ENTERING 2024.25	NEEDS
Marcus Pettersson	500 Games	444	3
Brock Boeser	200 Goals	179	3
Teddy Blueger	100 Assists	85	3
Tyler Myers	100 Goals	93	4
Tyler Myers	300 Assists	278	7
Teddy Blueger	400 Games	336	7
Quinn Hughes	400 Points	333	8
Filip Chytil	100 Assists	80	9

2024.25 CANUCKS MILESTONES

- Jake DeBrusk recorded his 300th career point, Feb. 22
- Derek Forbort recorded his 100th career point, Feb. 8
- D Elias Pettersson recorded his first career point, Feb. 2
- Linus Karlsson recorded his first career goal, Jan. 29
- Phillip Di Giuseppe played in his 300th career game, Jan. 27
- D Elias Pettersson played in his first career game, Jan. 25
- Nils Höglander recorded his 100th career point, Jan. 25
- Quinn Hughes played in his 400th career game, Jan. 6
- Jake DeBrusk played in his 500th career game, Dec. 28
- Dakota Joshua played in his 200th career game, Dec. 16
- Max Sasson recorded his first career goal, Dec. 14
- Brock Boeser played in his 500th career game, Dec. 12
- Brock Boeser recorded his 400th career point, Dec. 6
- Max Sasson recorded his first career point, Nov. 23
- Max Sasson played in his first career game, Nov. 23
- Pius Suter played in his 300th career game, Nov. 19
- Jonathan Lekkerimäki recorded his first career goal, Nov. 14
- Jonathan Lekkerimäki played in his first career game, Nov. 12
- Kiefer Sherwood played in his 200th career game, Nov. 9
- Danton Heinen played in his 500th career game, Nov. 9
- Quinn Hughes recorded his 300th career assist, Nov. 5
- Carson Soucy played in his 300th career game, Nov. 2
- Filip Hronek played in his 400th career game, Nov. 2
- Derek Forbort played in his 500th career game, Nov. 2
- Tyler Myers played in his 1000th career game, Oct. 19
- J.T. Miller played in his 800th career game, Oct. 9

RECENT TRANSACTIONS

- Victor Mancini recalled from Abbotsford, Feb. 23
- Thatcher Demko placed on Injured Reserve retroactive to Feb. 8, Feb. 23
- Kevin Lankinen agrees to terms on a five-year contract extension, Feb. 21
- Nils Åman recalled from Abbotsford, Feb. 18
- Arshdeep Bains recalled from Abbotsford, Feb. 18
- D Elias Pettersson recalled from Abbotsford, Feb. 18
- Artūrs Šilovs recalled from Abbotsford under emergency conditions, Feb. 18
- Ty Young reassigned to Abbotsford from Kalamazoo, Feb. 16
- Christian Felton reassigned to Kalamazoo from Abbotsford, Feb. 10
- Linus Karlsson reassigned to Abbotsford, Feb. 8
- Nils Åman reassigned to Abbotsford, Feb. 8
- D Elias Pettersson reassigned to Abbotsford, Feb. 8
- Linus Karlsson recalled from Abbotsford, Feb. 8
- Victor Mancini reassigned to Abbotsford, Feb. 8
- Future considerations acquired from the Nashville Predators in exchange for Mark Friedman, Feb. 7
- Marcus Pettersson agrees to terms on a six-year contract extension, Feb. 5
- Nils Åman recalled from Abbotsford, Feb. 5
- Linus Karlsson reassigned to Abbotsford, Feb. 5
- Linus Karlsson recalled from Abbotsford, Feb. 4
- D Elias Pettersson recalled from Abbotsford, Feb. 4
- Victor Mancini recalled from Abbotsford, Feb. 4
- Linus Karlsson reassigned to Abbotsford, Feb. 3
- D Elias Pettersson reassigned to Abbotsford, Feb. 3
- Victor Mancini assigned to Abbotsford, Feb. 3
- Kiefer Sherwood activated from Injured Reserve, Feb. 2
- Phillip Di Giuseppe reassigned to Abbotsford, Feb. 2
- Victor Mancini recalled from Abbotsford, Feb. 2
- Phillip Di Giuseppe placed on waivers, Feb. 1
- Aatu Räty reassigned to Abbotsford, Feb. 1

2024.25 CANUCKS INDIVIDUAL HIGHS

	Player	Number	Date/Opponent
Goals	DeBrusk, Sherwood	3	Latest Dec. 16 vs COL (Sherwood)
Assists	Hughes (2x), Pettersson	3	Latest Dec. 1 at DET (Hughes, Pettersson)
Points	DeBrusk, Miller	4	Jan. 6 at MTL (Miller)
Saves	Demko	33	Feb. 6 at SJS
Shots	Hughes	9	Oct. 17 at FLA
Blocked Shots	Soucy (2x), Juulsen (2x), Desharnais, Pettersson, Hughes	5	Latest Jan. 11 at TOR (Pettersson, Hughes)
Hits	Sherwood	12	Oct. 22 at CHI
Face-Off Wins	Miller (2x)	18	Latest Jan. 18 vs EDM
Penalty Minutes	Heinen	17	Dec. 23 vs SJS

THE LAST TIME...

- The Canucks won when leading after 1P: Feb. 8/25 vs TOR
- The Canucks lost when leading after 1P: Dec. 19/24 at VGK
- The Canucks lost in OT/SO when leading after 1P: Dec. 28/24 vs SEA
- The Canucks won when leading after 2P: Feb. 4/25 vs COL
- The Canucks lost when leading after 2P: Jan. 21/25 vs BUF
- The Canucks lost in OT/SO when leading after 2P: Jan. 6/25 at MTL
- The Canucks won when trailing after 1P: Dec. 6/24 vs CBJ
- The Canucks lost when trailing after 1P: Jan. 31/25 at DAL
- The Canucks lost in OT/SO when trailing after 1P: Jan. 8/25 at WSH
- The Canucks won when trailing after 2P: Feb. 24/24 vs BOS
- The Canucks lost when trailing after 2P: Jan. 31/25 at DAL
- The Canucks lost in OT/SO when trailing after 2P: Feb. 2/25 vs DET
- The Canucks won when tied after 1P: Feb. 6/25 at SJS
- The Canucks lost when tied after 1P: Feb. 23/25 at UTA
- The Canucks lost in OT/SO when tied after 1P: Feb. 2/25 vs DET
- The Canucks won when tied after 2P: Feb. 8/25 vs TOR
- The Canucks lost when tied after 2P: Feb. 23/25 at UTA
- The Canucks lost in OT/SO when tied after 2P: Jan. 8/25 at WSH

2024.25 SEASON HIGHS AND LOWS

- Most Goals Scored, Game: 6, Oct. 22/24 at CHI
- Most Goals Scored, Period: 4, 3x, Latest Oct. 26/24 vs PIT, 2nd period
- Most Goals Allowed, Game: 7, Nov. 9/24 vs EDM
- Most Goals Allowed, Period: 4, 2x, Latest Nov. 27/24 at PIT, 1st period
- Fewest Goals Scored, Game: 0, 3x Latest Jan. 10/25 at CAR
- Fewest Goals Allowed, Game: 0, 5x, Latest Feb. 4/25 vs COL
- Most PPG Scored, Game: 2, 5x, Latest Jan. 27/25 at STL
- Most PPG Allowed, Game: 2, 5x, Latest Jan. 23/25 at EDM
- Most SHG Scored, Game: 1, 2x, Latest Jan. 27/25 at STL
- Most SHG Allowed, Game: 1, 5x, Latest Jan. 31/25 at DAL
- Most Shots, Game: 37, Nov. 5/24 at ANA
- Most Shots, Period: 21, Jan. 8/25 at WSH, 2nd period

- Most Shots, OT: 3, 3x, Latest Dec. 18/24 at UTA
- Fewest Shots, Game: 15, Nov. 26/24 at BOS
- Fewest Shots, Period: 2, 2x, Latest Dec. 19/24 at VGK, 2nd period
- Fewest Shots, OT: 0, 4x, Latest Jan. 6/25 at MTL
- Most Shots Allowed, Game: 35, Feb. 22/25 at VGK
- Most Shots Allowed, Period: 20, Jan. 14/25 at WPG, 2nd period
- Most Shots Allowed, OT: 5, Jan. 8/25 at WSH
- Fewest Shots Allowed, Game: 16, Jan. 31/25 at DAL
- Fewest Shots Allowed, Period: 2, 3x, Latest Feb. 2/25 vs DET, 3rd period
- Fewest Shots Allowed, OT: 0, Oct. 17/24 at FLA
- Most Hits, Game: 51, Jan. 3/25 vs NSH
- Fewest Hits, Game: 13, Oct. 9/24 vs CGY
- Most Blocked Shots, Game: 26, Nov. 26/24 at BOS
- Fewest Blocked Shots, Game: 7, Nov. 5/24 at ANA
- Largest Margin of Victory: 4 goals, 2x, Latest Dec. 12/24 vs FLA
- Largest Margin of Defeat: 6 goals, Oct. 30/24 vs NJD
- Longest Win Streak: 4 games, Oct. 17-26/24
- Longest Point Streak: 5 games, Oct. 17-28/24 (4-0-1)
- Longest Winless Streak: 4 games, Jan. 3-10/25 (0-2-2)
- Longest Pointless Streak: 2 games, 4x, Latest Feb. 22-23/25

VANCOUVER 2024.25 RECORD WHEN...

- Score 4+ Goals: 13-1-4
- Score 3 Goals or Less: 13-19-7
- Allow 4+ Goals: 1-13-6
- Allow 3 Goals or Less: 25-7-5
- Scoring First: 15-6-7
- Allowing First Goal: 11-14-4
- On 0 Days Rest: 1-5-0
- On 1 Day Rest: 17-10-8
- On 2 Days Rest: 6-3-1
- On 3+ Days Rest: 2-2-2
- Score a PPG: 17-6-7
- Give up a PPG: 8-12-5
- 25 or More Shots on Goal: 15-10-8
- Less than 25 shots: 11-10-3

THREE STARS - FEBRUARY

- Demko 5 pts
- D E. Pettersson 5 pts
- DeBrusk 5 pts
- Chytil 5 pts
- O'Connor 5 pts
- Hronek 5 pts
- Pettersson 5 pts

JANUARY WINNER — Hughes (20 pts)

DECEMBER WINNER — Hughes (20 pts)

NOVEMBER WINNER — DeBrusk (20 pts)

OCTOBER WINNER — Lankinen (25 pts)

*5 points are awarded for each Three Stars Selection