COLUMBUS BLUE JACKETS 2019-20 MEDIA GUIDE





Table of Contents	
Staff Directory	
John P. McConnell, Majority Owner / Governor	
Mike Priest, President / Alternate Governor	3
Executive Staff Profiles	4-7

Jarmo Kekalainen, General Manager/Alt. Gov	ernor9
Hockey Operations Management	10-12
Scouting Staff Profiles	12-16
John Tortorella, Head Coach	17
Coaching Staff Profiles	18-21
Medical Staff Profiles	22-23
Athletic Training & Equipment Staff Profiles	23-24

CLUB INFORMATION

Blue Jackets in the Classroom / CBJ Foundation	26-27
Fan Development	28
Blue Jackets in the Community	29
OhioHealth Ice Haus / Chiller Ice Rinks	
Nationwide Arena	31
Arena Map & Directions	32
Blue Jackets Television & Radio	33-34

PLAYERS

How the Blue Jackets Were Built	37
2019-20 Organizational Roster	38-39
Josh Anderson	40-41
Cam Atkinson	
Oliver Bjorkstrand	44-45
Brandon Dubinsky	46-47
Pierre-Luc Dubois	48-49
Nick Foligno	50-51
Markus Hannikainen	52-53
Scott Harrington	54-55
Boone Jenner	56-57
Seth Jones	
Joonas Korpisalo	60-61
Dean Kukan	62-63
Ryan Murray	64-65
Riley Nash	66-67
Markus Nutivaara	68-69
Gustav Nyquist	70-71
David Savard	72-73
Alexander Wennberg	74-75
Zach Werenski	
Emil Bemstrom / Paul Bittner	78-79
Gabriel Carlsson / Adam Clendening	
Ryan Collins / Zac Dalpe	82-83
Marko Dano / Trey Fix-Wolansky	84-85
Maxime Fortier / Liam Foudy	
Vladislav Gavrikov / Nathan Gerbe	88-89
Matiss Kivlenieks / Jakob Lilja	
Ryan MacInnis / Elvis Merzlikins	92-93
Sonny Milano / Andrew Peeke	94-95
Michael Prapavessis / Eric Robinson	96-97
Justin Scott / Kole Sherwood	98-99
Dillon Simpson / Doyle Somerby	100-101
Kevin Stenlund / Alexandre Texier	
Calvin Thurkauf / Veini Vehvilainen	104-105

Tyler Angle / Tim Berni	
Eric Hjorth / Kale Howarth	
Marcus Karlberg / Kirill Marchenko	
Carson Meyer / Lukas Sedlak	
Robbie Stucker / Daniil Tarasov	110
Peter Thome / Dmitri Voronkov	111
Daniel Zaar	112
AHL Affiliate Through The Years	112
Cleveland Monsters (AHL Affiliate)	113-114

2018-19 SEASON IN REVIEW

Final NHL Standings & Leaders	116-120
NHL Team Rankings	121
Blue Jackets Season Notes	
CBJ Final Statistics	128
CBJ Even/PP/SH/Home/Road Statistics	129
CBJ Time On Ice & Face-Off Percentage	130
CBJ Game-by-Game Results	
CBJ Statistical Breakdown	133-134
CBJ Highs & Lows	135-136
CBJ Injury Report/Transactions	137-138
, , ,	

VS. THE NHI

All-Time Record vs. Other Clubs140
Last 10 Games vs. Other Clubs140-141
Anaheim Ducks 142-143
Arizona Coyotes 144-145
Boston Bruins
Buffalo Sabres 148-149
Calgary Flames 150-151
Carolina Hurricanes152-153
Chicago Blackhawks154-155
Colorado Avalanche156-157
Dallas Stars
Detroit Red Wings160-161
Edmonton Oilers162-163
Florida Panthers 164-165
Los Angeles Kings 166-167
Minnesota Wild 168-169
Montreal Canadiens 170-171
Nashville Predators 172-173
New Jersey Devils174-175
New York Islanders 176-177
New York Rangers 178-179
Ottawa Senators 180-181
Philadelphia Flyers 182-183
Pittsburgh Penguins184-185
San Jose Sharks 186-187
St. Louis Blues
Tampa Bay Lightning190-191
Toronto Maple Leafs192-193
Vancouver Canucks 194-195
Vegas Golden Knights 196-197
Washington Capitals 198-199
Winnipeg Jets200-201
256222 2004

RECORD BOOK

All-Time Statistics	203-219
Record by Season	220-223
Individual Leaders by Season	224-227
Top Single Seasons	227-230
Career Leaders	230-232
Team Records	233-243
Player Records	244-247
2017-18 Statistics, Notes, Results	248-249
2016-17 Statistics, Notes, Results	250-251
2015-16 Statistics, Notes, Results	252-253
2014-15 Statistics, Notes, Results	254-255
2013-14 Statistics, Notes, Results	256-257
2012-13 Statistics, Notes, Results	258-259

2011-12 Statistics, Notes, Results	.260-261
2010-11 Statistics, Notes, Results	.262-263
2009-10 Statistics, Notes, Results	.264-265
2008-09 Statistics, Notes, Results	.266-267
2007-08 Statistics, Notes, Results	.268-269
2006-07 Statistics, Notes, Results	.270-271
2005-06 Statistics, Notes, Results	.272-273
2003-04 Statistics, Notes, Results	.274-275
2002-03 Statistics, Notes, Results	.276-277
2001-02 Statistics, Notes, Results	.278-279
2000-01 Statistics, Notes, Results	.280-281
	2011-12 Statistics, Notes, Results

STANLEY CUP PLAYOFFS

2019 Playoff Statistics	283
2018 Playoff Statistics	
2017 Playoff Statistics	
2014 Playoffs Statistics	
2009 Playoffs Statistics	
All-Time Playoffs Statistics & Leaders	
Playoffs Team Records	290-293
Player Records, Personnel & Franchise Firsts	293-295

HISTORY

John H. McConnell	297
About the Blue Jackets	298
Franchise Timeline	299-306
All-Time Transactions	307-313
All-Time Player Register	314-331
All-Time Numerical Roster	332-334
NHL Draft History	335-337
Personnel & Franchise Firsts	338-340
Blue Jackets Honor Roll & Team Awards	341-344

MEDIA INFORMATION

CBJ Communications Staff & Media Information 346
NHL Directory / Roster of Officials / Critical Dates347-348
2019-20 Schedule 349

CREDITS

Blue Jackets Communications Department

VP of Communications & Team S	ervicesTodd Sharrock
Director of Communications	Karen Davis
Manager of Communications	Glenn Odebralski
Editorial Assistance	Corrine Esposito

Blue Jackets Creative Services Department

Manager of Advertising & Creati	ive ServicesJack Lyttle
Senior Graphic Designer	Jason Duignan
Graphic Designer	Andrew Dennis

Photography

Jamie Sabau/Getty Images; Greg Bartram, Cleveland Monsters, Scott Rovak/Getty Images

The information contained in this publication was compiled by the Columbus Blue Jackets Hockey Club and is intended for the personal or editorial use of the media and fans. Any commercial use of this information is prohibited without the written consent of the Columbus Blue Jackets Hockey Club.

All NHL and team logos depicted within this publication are the property of NHL Enterprises, Inc. and the respective teams and may not be reproduced from commercial purposes without that prior written consent of NHL Enterprises, Inc.

FRONT OFFIC

STAFF DIRECTORY

COLUMBUS BLUE JACKETS

200 W. Nationwide Blvd., Columbus 0H 43215 Phone: (614) 246-4624

OWNERSHIP/SENIOR MANAGEMENT

Majority Owner/Governor:	John P. McConnell
President/Alternate Governor:	Mike Priest

EXECUTIVE STAFF - BUSINESS OPERATIONS

Senior Vice President/General Counsel:Greg Kirstein
Senior Vice President/Chief Revenue Officer:Cameron Scholvin
Senior Vice President/Chief Financial Officer:T.J. LaMendola
Senior Vice President/Chief Marketing Officer:Kathryn Dobbs
Vice President, Marketing:Ryan Chenault
Vice President, Partner Activation & Premium Service: Becky Coffey
Vice President, Digital Marketing & Media: Marc Gregory
Vice President, Operations & Development:J.D. Kershaw
Vice President, Ticket Sales & Service:Marty Mulford
Vice President, Communications & Team Services:Todd Sharrock
Vice President, Corporate Partnerships:Ryan Shirk

HOCKEY OPERATIONS

COACHING STAFF

Head Coach:	John Tortorella
Assistant Coaches:	Brad Larsen, Kenny McCudden, Brad Shaw
Goaltending Coach:	Manny Legace
Strength & Conditioning Co	oach:Kevin Collins
Video Assistant Coach:	Dan Singleton
Development Coaches:	Gregory Campbell, Jarkko Ruutu (Europe)
Assistant Development Coa	ach & Team Ambassador: Jared Boll
Goaltending Development C	Coaches:Jim Corsi, Niklas Backstrom (Europe)
Skating Consultant:	Lee Harris

CORPORATE DEVELOPMENT & PREMIUM SEATING

nor
ich
jer,
an
ver
an
tes
art,
ng
on
on
no
i

COMMUNICATIONS & TEAM SERVICES

Director of Communications:	Karen Davis
Manager of Communications:	Glenn Odebralski
Manager of Team Services:	Julie Gamble
Communications Assistant:	Jeff Carpenter

COMMUNITY & FAN DEVELOPMENT

Interim Executive Director, CBJ Foundation:	Katie Matnev
Director of Fan Development & Community Pr	
Manager of Education & Community Partnership	s:Michelle Brueggeman
Grassroots Hockey Manager:	Jason Zumpano
Mascot Services Coordinator:	Andrew Appelhans
Coordinator of Community Relations, CBJ Foun	dation:Meredith Bush
Fan Development Coordinator:	Joe Renza

GAME OPERATIONS & EVENT PRESENTATION

Executive Producer &	
Senior Director of Event Presentation:	Derek Dawley
Manager of Event Presentation:	Jason Abbadie
Senior Editor/Producer:	David Traube
Production Manager:	Andy Hookman
Broadcast Engineer:	Rick Shepherd
Producer/Videographer:	Donny DiCaprio

MARKETING

Director of Marketing:	Jim Riley
Marketing Manager:	-
Manager of Advertising & Creative S	ervices:Jack Lyttle
Senior Graphic Designer:	•
Graphic Designers:	3

DIGITAL MARKETING & MEDIA

Director of Digital Media:	TJ Ansley
Director of Business Strategy:	Jeff Eldersveld
CRM Manager:	Amy French
Digital Marketing Manager:	Carson Reider
BlueJackets.com Reporter:	Jeff Svoboda
Analysts, Business/Consumer:	Charlie Jacobs/Francesco Marini
Digital & Social Media Coordinator:	Anthony Allocco
Marketing Automation Coordinator:	Kelly Aughinbaugh

HUMAN RESOURCES & LEGAL

	a == 0/1=
Senior Director, Human Resources:	Becky Magaw
Director, Legal Affairs:	Pete Lovins
Human Resources Generalist:	Brittany Cline
Payroll & Benefits Coordinator:	Shaun Skaggs
Human Resources Coordinator:	Brooklyn Stinson-Hill
Office Manager & Administrative Assistant:	Heidi Gibbs

FINANCE & INFORMATION TECHNOLOGY

Director of Finance/Controller:	Joe Rudolf
Director of Information Technology:	Jim Connolly
Accounting Manager:	Zachary Kramer
Staff Accountant:	Nora Ludwig
Accounts Payable Coordinator:	Heather Benintendi
Systems Analyst:	Matthew DeStephen
Technical Support Specialist:	Brad Zarnoch

TICKET SALES & OPERATIONS

TICKET SALES & OF ENATIONS				
Senior Director of Ticket Operations:	Mark Metz			
Director of New Business Development:				
Director of Group Sales:				
Director of Service and Retention:				
Senior Ticket Operations Manager:				
Manager of Season Ticket Services:				
Manager of New Business Development:				
Ticket Operations Coordinator:	Wyatt Bamfield			
Ticket Sales & Service Coordinator:				
Group Sales Coordinator:				
Ticket Sales Account Executives:John Bur	rns, Chelsea Kempton,			
Noah Lachance, Herkko Po				
Senior Ticket Account Specialist/Club Seating:Cody				
Season Ticket Account Specialists:	Brittany Andrews,			
Jared Crockett, Brett Dymek, Evan I				
Group Event Specialists:Mike Ba				
Mark H	Kijowski, Patrick Reilly,			
Sarah So				
Ticket Operations Specialist:				
Partial Plan Account Specialists:Tay				
Ticket Sales Consultants:Casey Calhou				
Erika Gaertner, Madd	ie Goelz, Kevin Hayes,			
Andrew Krull, Jacob La				
Logar	n Myers, Adam Titanic			

BROADCASTING

Director of Broadcasting:	Russ Mollohan
Television Play-By-Play Announcer:	Jeff Rimer
Television Color Analyst & Team Ambassador:	Jody Shelley
Television Hosts:Jean-Luc Grand-Pierre, I	Brian Giesenschlag
Televsion Reporter:	Dave Maetzold
Radio Play-By-Play Announcer:	Bob McElligott

ARENA MANAGEMENT

General Manage	r:	Mike Gatto
Associate Genera	al Manager:	Derek Smith
Associate Genera	l Manager, Ticketing &	Administration:Cait Schumann
Assistant Genera	al Manager, Operation	ns:Mark Greiner
Director, Arena (Operations:	Nicholas Waclawski
Director, Event P	roduction:	Matt Berens
Director, Event S	ervices:	Michael Hunter
Administrative D)irector:	Jessica Fortin
Security Operation	ons Manager:	Scott McPherson
Operations Mana	ager:	Todd Martin
Box Office Mana	ger:	Dennis Novak
Event Services M	lanager:	Elizabeth Fisher
		Meagan Yanczura
Ice Technician:		Ian Huffman
Housekeeping Su	pervisors:J.R. James	(Lead Supervisor), Roger Penick, Jr.
		Chad Kemp
General Operation	ons Supervisor:	David Garrity
Maintenance:		Paul Van Culin, Jacob Winner
		ef), Mike Perakis, Doug Van Culin
Painters:		Keven Jones, Anthony Kincaid
Electrical/AV Ass	istant:	Jay Robison
Housekeeping A	ssistant:	Christopher Brown
		Moneett Davis, Christy Swaim
Security:	Sal De'	Ilano, Kyle Hikins, Robert Kinard,
Shelle	ey Richison, Justin Rol	berts, Michael Rush, Matt Walker
Administrative A	ssistant:	Amanda Johnson
Receptionist:		Tara Brown





JOHN P. McCONNELL

Majority Owner, Governor

John P. McConnell is chairman and chief executive officer of Worthington Industries. He is majority owner of the Columbus Blue Jackets National Hockey League franchise and chairman emeritus of the Columbus Blue Jackets

Foundation. The foundation uses the unique resources of its professional athletes, coaches and staff to improve the quality of life throughout central Ohio.

McConnell currently serves as chairman of the board of directors for OhioHealth and has previously served on the boards of the Greater Columbus Chamber of Commerce, Nationwide Children's Hospital, the YMCA and the Columbus Zoological Association.

Worthington Industries is a leading global diversified metals manufacturing company with 2019 fiscal year sales of \$3.8 billion. Headquartered in Columbus, Ohio, Worthington is North America's premier value-added steel processor providing customers with products and services for a variety of markets including automotive, construction and agriculture; a global leader in manufacturing pressure cylinders for industrial gas and cryogenic applications, CNG and LNG storage, oil and gas equipment, and consumer products for camping, grilling, hand torch solutions and helium balloon kits. Worthington employs approximately 11,000 people and operates 75 facilities in 10 countries.

Founded in 1955, the company operates under a longstanding corporate philosophy rooted in the golden rule. Earning money for its shareholders is the first corporate goal. This philosophy serves as the basis for an unwavering commitment to the customer, supplier, and shareholder, and as the company's foundation for one of the strongest employeeemployer partnerships in American industry.

SENIOR MANAGEMENT



MIKE PRIESTPresident, Alternate Governor

Michael Priest was named president of the Columbus Blue Jackets on April 19, 2007. As the club's top executive, he oversees all aspects of the franchise operations and serves as an alternate governor for the club on all National

Hockey League-related matters. He has also served as the president of JMAC, Inc., the parent company of the Blue Jackets, since 2001.

Priest joined JMAC, Inc in 1996. JMAC, Inc. is the private family holding company of John P. McConnell and the McConnell family, majority owner of the Blue Jackets. JMAC, Inc. also directs numerous investments and charitable activities for the McConnell family.

Priest began his career in 1986 with the public accounting firm of Meaden & Moore, CPAs. During his tenure with Meaden & Moore, he earned his Certified Public Accountant certificate and achieved partner level.

A native of south central Ohio, Priest graduated cum laude from The Ohio State University with a bachelor's degree in business administration in 1986. He currently serves on the Finance Committee of Experience Columbus as well as the Executive Committee for the Greater Columbus Sports Commission. Priest is one of four managing board members for Columbus Arena Management, LLC (CAM). CAM is the management company for Nationwide Arena.



GREG KIRSTEIN

Senior Vice President and General Counsel

Greg Kirstein has been the senior vice president and general counsel of the Columbus Blue Jackets since 1998, when the then-NHL expansion franchise opened its doors for business. In that role, Kirstein serves on the club's executive staff and oversees the team's legal and

human resources departments. Kirstein joined the organization after practicing for 16 years as a litigator and sports lawyer. His law firm experience includes Vorys, Sater, Seymour and Pease; Squire, Sanders and Dempsey (now Squire, Patton & Boggs) and Ray, Alton and Kirstein, while also representing Minor League Baseball's Columbus Clippers and the East Coast Hockey League's Columbus Chill.

A Pittsburgh native, Kirstein received his B.A. in Journalism from The Ohio State University and spent three years as a sports writer with The Pittsburgh Press and Miami Herald. Kirstein graduated from the Duquesne University School of Law, then later took a one-year hiatus from practicing law to serve as the assistant athletic director at Temple University.

Kirstein was also one of the original founders and board members of Chiller LLC, the parent company of the Blue Jackets' suburban ice rinks, and served as its president for two years. He is heavily involved in the community, serving for the past 13 years as a commissioner of the Capital Hockey Conference and serving statewide on the Hockey Advisory Committee for the Ohio High School Athletic Association.

Kirstein also taught sports law at Ohio State's Moritz College of Law for six years and serves as the secretary of the Columbus Blue Jackets Foundation. In 2018, he was inducted into the Bethel Park (PA) High School Great Alumni Hall of Fame. In 2017, Kirstein received the Distinguished Alumni Award from Ohio State's Stadium Scholarship Alumni Society. In 2016, he received the Duquesne University Law School's Distinguished Alumnus Award. He was also named Columbus Business First's Top Corporate Counsel in 2012.

Additionally, he serves as the Athletic Department representative to the Duquesne Alumni Board of Governors.

He and his wife, Joyce, reside in Dublin and are the parents of adult children, Katie and Matt.



CAMERON SCHOLVIN

Senior Vice President and Chief Operating Officer

Cameron Scholvin is the senior vice president and chief operating officer for the Columbus Blue Jackets. He rejoined the organization in August 2016 after previously serving as the club's senior vice president of corporate development from 2008-12.

In between, Scholvin spent four years as the regional vice president, Midwest region for IMG College from 2012-16. In that role, he oversaw relationships with 14 universities, including BCS schools Ohio State, Michigan, Nebraska, Notre Dame, Kansas and Cincinnati, as well as the Mid-American Conference. He managed IMG College's sponsorship development and partnership marketing efforts to help build the university partner brands while driving significant revenue

to the schools.

In his previous stint with the Blue Jackets, he was responsible for the coordination of all sales and service initiatives in the areas of corporate partnerships and premium seating. Scholvin joined the club after spending 11 years with the Orlando Magic, where he served as vice president of corporate partnerships for both the NBA franchise and its official training facility, the RDV Sportsplex. He began his tenure with the Magic as a member of the corporate sales team before being elevated to director of the department.

The Muncy, Pennsylvania native is a graduate of Princeton University. Currently residing in Columbus, he and his wife, Rebekah, are the parents of sons, Tate, Charles, Maverick, and daughter, Elizabeth.



T.J. LAMENDOLASenior Vice President and Chief Financial Officer

T.J. LaMendola joined the Columbus Blue Jackets in 1999 as director of finance and was named chief financial officer for the organization in July 2001. His responsibilities include the oversight of budgeting, forecasting, financial reporting, internal controls, risk management and

information technology for the Blue Jackets. In addition to his duties with the club, he also serves as the treasurer for the Columbus Blue Jackets Foundation and is a member of the National Hockey League Pension Society Board of Directors.

LaMendola came to the Blue Jackets from Karrington Health Inc., where he served as the controller for the \$50 million public company and was responsible for day-to-day finances from 1997-99. He began his career in public accounting with Deloitte & Touche LLP and spent nearly five years specializing in both manufacturing and service organizations.

A native of Dayton, Ohio, LaMendola attended Miami University in Oxford and earned a bachelor's degree in accounting in 1992. He became a Certified Public Accountant a year later. He and his wife, Sue, are the parents of three sons, Nicholas, Christopher and Andrew. The family resides in Dublin.

EXECUTIVE STAFF



KATHRYN DOBBS

Senior Vice President and Chief Marketing Officer

Kathryn Dobbs is the senior vice president and chief marketing officer for the Columbus Blue Jackets. In this role, Dobbs leads the efforts in growing the Blue Jackets brand, broadening the fan base, and integrating the club's collective marketing initiatives. Dobbs was promoted

to this position in December 2018 after having served as the club's vice president of community development and executive director of the Columbus Blue Jackets Foundation for three years.

In 2017, Dobbs was named 40 Under 40 by *Columbus Business First* and the Blue Jackets Foundation was the recipient of the Outstanding Foundation Award by the Association of Fundraising Professionals Central Ohio chapter.

Prior to joining the Blue Jackets, Dobbs served as vice president of philanthropy for YMCA of Central Ohio. Previously, the University of North Georgia graduate spent more than a dozen years as a senior-level executive with the YMCA organization in multiple locations around the United States. During her tenure, she worked with non-profit boards to train and engage volunteers in cause-driven programs and executed nationally and internationally recognized marketing and fundraising campaigns.

Dobbs' experience also includes developing and managing innovative fundraising and promotional programs, multi-channel communication campaigns, and high-profile events. She is a native of Thunder Bay, Ontario and currently lives in suburban Columbus with her daughter, Myah.



RYAN CHENAULT Vice President of Marketing

Ryan Chenault was named vice president of marketing for the Columbus Blue Jackets in June 2019. In this role, he is responsible for creating and implementing a comprehensive marketing strategy for the hockey club with emphasis on brand development, e-marketing, advertising,

promotion, media planning/buying, creative services, market research and integration with social media.

Prior to joining the Jackets, Chenault served as team president of the Ohio Machine of Major League Lacrosse for nearly three years, a tenure that was highlighted by an MLL championship in 2017. With the Machine, he was responsible for all business and lacrosse operations. He also established and chaired the Ohio Machine Lacrosse Foundation, the nonprofit extension of the organization.

Chenault's previous experience also includes 10 years at Northwestern University, where he led day-to-day management of the athletic department's marketing efforts for all 19 varsity programs. Chenault also served on the athletic department's senior administrative team and was a sports administrator for the women's lacrosse program.

Prior to his time at Northwestern, Chenault also spent time with the Chicago Wolves of the American Hockey League and the athletic department at Xavier University. He holds a pair of undergraduate degrees from The Ohio State University and a master's degree from Xavier University. He currently resides in New Albany with his wife,



BECKY COFFEY

Vice President of Partner Activation and Premium Service

Becky Coffey was named vice president, partner activation and premium service for the Columbus Blue Jackets in July 2018. She was promoted to the position after having served as the club's director of corporate development services since December 2015.

In her current role, Coffey develops business strategy around partner activation and premium service while overseeing the execution of all elements within more than 100 partnership agreements. Her responsibilities also include managing the customer service provided to more than 100 premium seating owners of suites,

loge boxes and terrace tables at Nationwide Arena.

Prior to joining the Blue Jackets, Coffey had been the director of partnership activation for the Chicago Bears, where she supported all team sponsorship activation for corporate partners and managed key league sponsor relationships. Coffey's experience with the NFL club over a 15-year tenure also included various positions in client services, sales and marketing and customer service. Her professional career began with Palace Sports and Entertainment/Detroit Pistons and included experience with the Indiana Pacers.

Coffey is a native of Rensselaer, Indiana and a Butler University graduate. She and her husband, Mike, are the parents of daughters, Kaitlyn and Lylah. The family resides in Dublin.



MARC GREGORY
Vice President of Digital Marketing and Media

Marc Gregory was named the vice president of digital marketing and media for the Columbus Blue Jackets in July 2011. He is responsible for the club's overall digital strategy including website, social media, mobile initiatives, customer relationship management, research and

analytics. In addition, he oversees the club's broadcast department and partnerships with television rights holder FOX Sports Ohio, flagship station Sports Radio 97.1 The Fan and CBJ Radio Network affiliates.

Gregory joined the organization as director of advertising and promotions in 1999, was promoted to executive director of marketing in 2004 and was named vice president of marketing in May 2006.

Gregory came to Columbus after spending five years with the LPGA's Giant Eagle Classic, serving as the senior tournament coordinator directing the sales, marketing, public relations and operations efforts surrounding the event.

A native of Youngstown, Ohio, Gregory is a 1994 graduate of the University of Michigan. He and his wife, Melissa; daughters, Emerson and Kellyn; and son, Vincent reside in Powell.



J.D. KERSHAW *Vice President of Operations and Development*

J.D. Kershaw was named the vice president of operations and development in December 2018 and focuses on all team and league operational matters and special projects. He joined the Blue Jackets in 2000 as director of fan development and was promoted to director of marketing

and fan development in 2006. In 2011, Kershaw was named the vice president of marketing for the Blue Jackets where he oversaw the

club's event and partnership marketing efforts.

Prior to his arrival in Columbus, he spent two years working for the National Hockey League's European office from 1998-2000 and served as a marketing manager for the San Jose Sharks from 1994-97.

A native of Niagara Falls, Ontario, Kershaw received a bachelor's degree in public policy from Hamilton College, where he was also a member of the school's hockey team. He and his wife, Kimberly, are the parents of a son, Trebor, and daughters, Jadia and Clara Mac. The family resides in Lewis Center.



MARTY MULFORD

Vice President of Ticket Sales and Service

Marty Mulford was named vice president of ticket sales and service for the Columbus Blue Jackets in February 2019. In this role, he oversees strategy, recruiting, sales training and development for all ticket sales and service. Prior to joining the Blue Jackets, he spent 11 years

with the Nashville Predators and Bridgestone Arena, where he most recently served as senior director of service and retention. In addition to overseeing the service teams for sponsorship, premium and ticket sales departments, Mulford's tenure with the Predators also included nine seasons managing the season ticket and group sales teams as well as the guest experience team.

His background in ticket sales also includes six seasons as group sales manager with the Florida Marlins and experiences as a ticket sales representative with the Florida Panthers, Pensacola Ice Pilots (ECHL) and af2's Pensacola Barracudas. His first job in professional sports was director of media relations for the Carolina Mudcats, a Double-A baseball team in the Southern League.

A native of Albany, Georgia, Mulford is a graduate of Florida Atlantic University. He and his wife, Andrea, are parents to daughter, Marcela, and son, and Noah.

EXECUTIVE STAFF



TODD SHARROCK

Vice President of Communications and Team Services

Todd Sharrock serves as the vice president of communications and team services for the Columbus Blue Jackets. He is responsible for the club's media relations and publicity initiatives, editorial content and the production of team publications, as well as team services efforts that

include the coordination of team travel, player relocation and serving as a liaison between the club's business and hockey operations departments.

Sharrock joined the Blue Jackets in February 2000 and has been actively involved in the club's community relations programs, as well as the development and implementation of its website operations and social media initiatives.

He came to Columbus after spending five seasons with the International Hockey League's Houston Aeros from 1994-99 and serving as a media relations consultant for Houston NFL Holdings LLC during its successful bid to acquire an expansion franchise (Texans). He served as the assistant director of public relations for the NHL's Dallas Stars in 1993-94 and director of public relations with the Dallas Freeze of the Central Hockey League in 1992-93.

A native of Galion, Ohio, Sharrock attended The Ohio State University, where he earned a bachelor's degree in journalism and a master's degree in sport management. He currently serves on the Board of Commissioners for the Greater Columbus Sports Commission. He and his wife, Krystal, are the parents of a son, Landry, and daughter, Maggie. The family resides in New Albany.



RYAN SHIRK *Vice President of Corporate Partnerships*

Ryan Shirk was named vice president of corporate partnerships for the Columbus Blue Jackets in December 2016. Shirk, who had a previous five-year stint with the club, returned to Coumbus after spending two seasons as director of corporate partnerships with the Cleveland Browns.

With the Browns, he helped lead the NFL club to record numbers related to new sponsorship sales.

During his initial tenure with the Jackets from 2010-15, Shirk

served as an account executive before being promoted to director of corporate development. He originally came to Columbus after working in both the NBA and Major League Baseball with the New Orleans Hornets and Tampa Bay Rays, respectively, as a top performing account executive in ticketing, premium seating and sponsorship sales.

A native of Toledo, Ohio, Shirk earned a bachelor's degree in business management from Grove City College of Grove City, Pennsylvania. He and his wife, Tiffaney, are the parents of two daughters, Vivian and Audrey, and son, Bennett.





JARMO KEKALAINEN

General Manager and Alternate Governor

Jarmo Kekalainen was named the third general manager in Columbus Blue Jackets history on February 13, 2013. Since his arrival, the Blue Jackets have enjoyed the best on-ice stretch in club history, posting their three winningest seasons over the past three campaigns: 2016-17 (50-24-8,

108 pts), 2018-19 (47-31-4, 98 pts.) and 2017-18 (45-30-7, 97 pts.).

Columbus has also registered 42-plus wins in five of the past six campaigns and earned four Stanley Cup Playoff berths during his tenure. The Blue Jackets are one of seven teams to qualify for the playoffs in each of the past three seasons and registered three consecutive winning seasons for the first time from 2012-15.

The first European-born general manager in NHL history, he served as assistant general manager for Finland's World Cup of Hockey 2016 team and at the 2014 Olympic Games in Sochi, Russia, where the squad won the bronze medal. He arrived in Columbus after a stint as the president and general manager of Jokerit in the Finnish Elite League from 2010-13.

Kekalainen spent eight seasons with the St. Louis Blues from 2002-10. He joined the club as director of amateur scouting and was named assistant general manager and director of amateur scouting in 2005. In that role, he was involved in all facets of hockey operations, including professional scouting efforts and overseeing the club's amateur scouting and draft preparations. During his eight years in St. Louis, the Blues drafted players such as David Backes, Roman Polak, David Perron, T.J. Oshie, Patrik Berglund and Alex Pietrangelo.


Kekalainen was a member of the Ottawa Senators organization from 1995-2002, serving as director of player personnel for three years and also overseeing the amateur draft and the club's scouting efforts in Europe. While working with the Senators, he also served as general manager of IFK Helsinki in the Finnish Elite League from 1995 to 1999 and led the club to the league championship in 1998.


As a player, he appeared in 55 career NHL games with the Senators and Boston Bruins during a six-year career. A left wing, he scored five goals and added eight assists for 13 points with 28 penalty minutes, including a career-high 1-5-6 and 14 penalty minutes in 28 games with the Senators during the 1993-94 season. He also played in the American Hockey League and his native Finland before wrapping up his playing career with Vasteras IK in the Swedish Elite League in 1994-95.

Before signing with the Bruins, Kekalainen played two seasons at Clarkson University from 1987-89. He was named to the Eastern Collegiate Athletic Conference First All-Star Team after tallying 19-25-44 and 47 penalty minutes in 31 games during the 1988-89 season. He also represented Finland at the 1986 World Junior Championships and the 1991 Canada Cup Tournament.

Kekalainen was born on July 3, 1966 in Tampere, Finland. He has a bachelor's degree in management from Clarkson University and a master's in business marketing from the University of Tampere.

He and his wife, Tiina, are the parents of daughters, Emilia and Sofia.







BILL ZITOSenior VP of Hockey Operations, Associate General Manager and Alternate Governor

Bill Zito joined the club in August 2013 as assistant general manager and was promoted to associate general manager in September 2018. He was named the team's senior vice president of hockey operations, associate general manager and alternate governor on June 13, 2019.

Since joining the Blue Jackets, he has been an integral part of the club's management team in the areas of contract negotiations, scouting and player evaluation, salary cap management and budgeting. He also served as general manager of the Cleveland Monsters, Columbus' American Hockey League affiliate, from 2015-19. The Monsters became the first Blue Jackets affiliate in franchise history to win a Calder Cup championship in 2016.

Zito served as the general manager of the United States Men's National Team that captured bronze at the 2018 IIHF World Championships in Denmark and was a member of the management team for the Team USA squad that won a bronze medal at the 2015 IIHF World Championships.

Zito joined the Blue Jackets after using scouting as a platform to

build Acme World Sports into one of the top hockey agencies in the business. In 2013, Forbes ranked Acme as the eighth-most valuable hockey agency in the world with almost \$200 million in contracts under management. In 2007, *The Hockey News* lauded Zito in their "genius" issue for his scouting prowess, noting his ability to uncover late-round or undrafted, lesser-known players as well as the top picks.

As the agency's founder and president, he represented players such as Vezina Trophy and Conn Smythe Trophy winner Tim Thomas, Vezina Trophy winner Tuukka Rask, Vezina Trophy finalist Antti Niemi and All-Stars Kimmo Timonen and Brian Rafalski.

He is a graduate of Yale University, where he played varsity hockey from 1984-87. After a one-year stint playing hockey in Europe, Zito attended law school at the University of Wisconsin and during that time served as an assistant coach for the Badgers hockey team. Upon earning his law degree, he practiced appellate litigation and sports law in Chicago before founding Acme in 1995.

Zito was born on September 16, 1964 in Pittsburgh, Pennsylvania. He and his wife, Julie, are the parents of twin daughters, Gigi and Frankie, and son, Billy.



BASIL MCRAEAssistant General Manager

Basil McRae was named assistant general manager for the Columbus Blue Jackets on June 13, 2019 after serving the previous three seasons as director of player personnel. He also was a scout for the club in 2013-14.

McRae, who has been a part owner

of the Ontario Hockey League's London Knights since 2000, also spent two years as alternate governor and general manager of the OHL club from 2014-16. London captured OHL and Memorial Cup championships in 2016. Prior to his original stint in Columbus, McRae

served as a scout for the St. Louis Blues for five seasons.

In addition to two decades of scouting experience, McRae played 16 seasons in the NHL between 1981-96, registering 53 goals and 83 assists for 136 points with 2,453 penalty minutes in 576 games with the Quebec Nordiques, Toronto Maple Leafs, Detroit Red Wings, Minnesota North Stars, Tampa Bay Lightning, St. Louis Blues and Chicago Blackhawks.

The Beaverton, Ontario native was a fifth round pick of Quebec in the 1980 NHL Draft. He and his wife, Jill, are the parents of son, Philip, and daughters, Alexandra and Abigail.



JOSH FLYNNAssistant General Manager

Josh Flynn was named assistant general manager for the Blue Jackets on June 13, 2019 after previously serving as the director of hockey administration. He is responsible for assisting in all facets of the hockey operations department, including salary cap management, contract

negotiations and research, salary arbitration, statistical research and strategic planning, and he is the club's liaison to the National Hockey League regarding matters pertaining to the NHL-NHLPA collective bargaining agreement.

Flynn joined the Blue Jackets hockey operations department in June 2008 after spending the previous two seasons with KO Sports Agency in Denver, Colorado, where he worked on contract negotiations for several NHL players represented by the agency.

Flynn was born on December 8, 1982 in Toronto, Ontario. He received a bachelor's degree in political science from the University of Toronto in 2004 and earned his Juris Doctorate from the Sturm College of Law at the University of Denver in 2007.

He and his wife, Jen, reside in Upper Arlington with her daughter, Parker.



CHRIS CLARK

Director of Player Personnel and General Manager of the Cleveland Monsters

Chris Clark was promoted to director of player personnel for the Blue Jackets on June 13, 2019 after spending the previous seven seasons with the club as a development coach and most recently its director of player development.

While continuing to be involved with the development of players throughout the organization, he will have an active role in evaluating personnel at the NHL level and will serve as the general manager of the Cleveland Monsters, the club's American Hockey League affiliate.

A native of South Windsor, Connecticut, Clark registered 103-111-214 and 700 penalty minutes in 607 career NHL games with the Blue Jackets, Washington Capitals and Calgary Flames, including 8-12-20 and 59 penalty minutes in 89 games with Columbus from 2009-11. He spent four-plus seasons with the Capitals, tallying 60-63-123 and 278 penalty minutes in 240 games with the club and served as captain from 2006-09.

Calgary's third pick, 77th overall, in the 1994 NHL Draft, Clark earned All-ECAC honors during four seasons at Clarkson University from 1994-98. He then spent six seasons in the Flames organization from 1998-04, and helped the club reach the 2004 Stanley Cup Final.



NELSON AYOTTEDirector of High Performance

Nelson Ayotte joined the Columbus Blue Jackets in July 2016 as high performance consultant and now serves as the club's director of high performance.

Ayotte joined the Blue Jackets after spending the previous 11 seasons with the St. Louis Blues as their strength and conditioning

coach. He is recognized as one of the top sports performance training coaches in the world and has a level five rating with the National Canadian Coaching Program, which is its highest rating.

Ayotte was chosen as Canadian coach of the year in 1998 and Quebec coach of the year in 1998, 1999 and 2000. He also won the Canadian

Military Land Forces Coach of the Year in 2002. Ayotte has coached with Canadian National teams, US Olympic track and field, and worked with several professional athletes in the NHL, NFL, MLB, NBA and PGA. He has lectured on training methodology across North and South America and also in Europe.

Ayotte is an innovator of sports training and holistic physical fitness with several supplement products and training systems to his credit. He graduated from the International Coaching School of the University of Victoria B.C and is a Master-course conductor of the National Coaching Institute of Montreal, Quebec. He and his wife, Esther, have two sons, Jeremy and Nicolas.



RICK NASHSpecial Assistant to the General Manager

Rick Nash was named special assistant to the general manager of the Blue Jackets on June 13, 2019 and will assist the hockey operations department in a variety of areas, including player evaluations, player recruitment and prospect development. The former Blue Jackets captain announced his

retirement as a player following a 15-year career in January 2019.

Nash spent his first nine NHL seasons with the Blue Jackets after the club selected him with the first overall pick at the 2002 NHL Draft and served as the club's captain from 2008-12. He is the franchise's all-time leader in games played, goals, assists and points as he registered 289-258-547 and 568 penalty minutes in 674 games from 2002-12. In 1,060 career NHL games, the Brampton, Ontario native tallied 437-368-805 and

750 penalty minutes with Columbus, NY Rangers and Boston.

Nash was a finalist for the Calder Memorial Trophy as the NHL's top rookie and an All-Rookie Team selection in 2002-03. He won the Maurice "Rocket" Richard Trophy as the NHL's top goal scorer in 2003-04 when he notched 41-16-57 in 80 games and received the NHL Foundation Player Award in 2008-09 for his contributions off the ice and in the community. He appeared in five All-Star Games as a Blue Jacket (2004, 2007, 2008, 2009, 2011) and one as a Ranger (2015), and represented Canada at three Olympic Games (2006, 2010-gold and 2014-gold), four IIHF World Championships (2005-silver, 2007-gold, 2008-silver, 2011) and one IIHF World Junior Championship (2002-silver).

He and his wife, Jessica, are the parents of sons, McLaren and Finn; and daughter, Ellie. The family resides in Upper Arlington.

HOCKEY OPERATIONS/SCOUTING



ZAC URBACK

Hockey Analyst

Zac Urback joined the Columbus Blue Jackets' hockey operations department in July 2019. He currently serves as a hockey analyst and is responsible for research and analytics. He assists with player evaluation at both the professional and amateur level, tactical preparation, and other innovative strategies.

Urback served as an analytics consultant for the Blue Jackets and spent four seasons working for the Ontario Hockey League's Mississauga Steelheads, most recently as the director of player evaluation and assistant to the GM.

Urback was called to the Ontario Bar in 2019 after completing his articles at one of Toronto's leading business law firms. Urback graduated from the combined Ivey School of Business HBA and Western Law J.D. program in 2018.



TOM BARK *Manager of Scouting Operations and Player Evaluation*

Tom Bark joined the Columbus Blue Jackets' hockey operations department in 2015. He currently serves as the manager of scouting operations and player evaluation and is responsible for assisting the senior hockey operations staff with player evaluation, hockey operations

research and development, data analytics and strategic planning.

Bark also served as analytics consultant for the South Korean Ice Hockey Team for the 2018 Winter Olympics and the 2018 IIHF World Championships. He previously spent three years with Acme World Sports as an associate specializing in regulatory compliance, player evaluation and global market dynamics.

Bark was born in Seoul, South Korea and raised in Toronto. He graduated from Lake Forest College in 2013, and earned Juris Doctorate from the Moritz College of Law at The Ohio State University in 2017.



VILLE SIREN *Director of Amateur Scouting*

Ville Siren was named director of amateur scouting of the Columbus Blue Jackets on July 6, 2016 after serving as the club's head amateur scout since joining the organization on July 8, 2013.

Siren spent nine seasons as a member of the St. Louis Blues scouting staff from

2003-13. During that time, he was instrumental in the club's selection of current NHL players such as Vladimir Tarasenko (1st Rd., 2010), Lars Eller (1st Rd., 2007), Patrik Berglund (1st Rd., 2006), Nikita Nikitin (5th Rd., 2004) and Roman Polak (6th Rd., 2004).

Prior to joining the Blues, he spent the 2002-03 season working with Tampere of the Finnish Elite League and scouted for the Washington

Capitals from 1999-2002. A defenseman, Siren was selected by the Hartford Whalers in the second round, 23rd overall, at the 1983 NHL Draft and made his NHL debut with the Pittsburgh Penguins during the 1985-86 season. He went on to register 14 goals and 68 assists for 82 points with 276 penalty minutes in 290 career NHL games with the Penguins and Minnesota North Stars from 1985-90.

He also played nine seasons in Finland, Sweden and Switzerland before retiring in 1999, and represented Finland in numerous international competitions including the 1984 and 1992 Olympic Games, 1987 and 1991 Canada Cup tournaments, 1983 and 1984 World Junior Championships and 1985, 1991 and 1993 World Championships.

Siren was born on Feb. 11, 1964 in Tampere, Finland. He is the father of a son, Viktor.



JOSEF BOUMEDIENNE

Director of European Scouting

Josef Boumedienne was promoted to director of European scouting on July 6, 2016 after originally joining the Blue Jackets as its European scout on July 8, 2013.

Boumedienne retired from hockey in 2013 following a 17-year playing career in North America and Europe that concluded with

HC Slovan Bratislava in the Kontinental Hockey League. After being selected by New Jersey in the fourth round, 91st overall, at the 1996 NHL

Draft, he played in the NHL and American Hockey League from 2000-04 and 2007-09, collecting 4-12-16 and 36 penalty minutes in 47 career NHL games with New Jersey, Tampa Bay and Washington and 33-143-176 and 443 penalty minutes in 295 career AHL games. He also played in Sweden, Finland, Switzerland and Russia during his career and represented Sweden at the 1997 and 1998 World Junior Championships.

Boumedienne was born on Jan. 12, 1978 in Stockholm, Sweden. He and his wife, Petra, are the parents of three sons, Sami, Sascha and Wilson.



MIKE ANTONOVICH

Amateur Scout

Mike Antonovich joined the Columbus Blue Jackets as an amateur scout in 2014. Prior to joining Columbus, he served as an amateur scout with the St. Louis Blues from 1997-2014 and served as an assistant coach in the International Hockey League, coaching the Minnesota Moose in 1995-96

and Phoenix Roadrunners in 1996-97.

He played 14 seasons as a professional and recorded 10 goals and 15

assists for 25 points with 37 penalty minutes in 87 career NHL games with the Minnesota North Stars, Hartford Whalers and New Jersey Devils from 1975 to 1984.

Selected by the Minnesota North Stars with their eighth selection, 113th overall, at the 1971 NHL Draft, he spent most of his career in the WHA, tallying 182-188-370 and 195 penalty minutes in 486 career games with the Minnesota Fighting Saints, Edmonton Oilers and New England Whalers from 1972-79 after playing at the University of Minnesota for three seasons. He is a native of Calumet, Minnesota.



GREG DRESCHEL

Amateur Scout

Greg Drechsel joined the Columbus Blue Jackets as an amateur scout in August 2011 after spending the previous eight years at Clarkson University, most recently serving as associate head coach. During that time, he helped the Golden Knights win one ECAC regular season title, a league tournament

championship and a pair of berths in the NCAA tournament.

Prior to his arrival at Clarkson, he was a member of the Los Angeles Kings scouting staff from 1996-03, including serving as the assistant

director of amateur scouting from 2000-03. He began his coaching career as an assistant at Clarkson from 1989-93 before stints at Miami (Ohio) University in 1993-94 and the University of Denver from 1994-96.

Drechsel is a 1988 graduate of Colgate University, where he earned a bachelor's degree in psychology and registered 52-78-130 and 216 penalty minutes in 128 career games. He and his wife, Sandy, are the parents of daughters, Madeline and Hannah. The family resides in Potsdam, New York.



TROY DUMVILLE

Amateur Scout

Troy Dumville joined the Columbus Blue Jackets as an amateur scout in July 2019 after spending the previous six years with the National Hockey League's Central Scouting Services.

Prior to his arrival at Central Scouting, he

served as a coach for 20 years at various junior and university teams. He also worked in the pharmaceutical industry during that time.

Dumville is a 1992 graduate of Mount Allison University, where he earned a commerce degree. His family includes girlfriend, Andrée, and daughter, Erin.



DANNY FLYNN

Amateur Scout

Danny Flynn joined the Columbus Blue Jackets as an amateur scout in August 2018. Prior to joining Columbus, he served on the coaching staff of the Western Hockey League's Portland Winterhawks in 2017-18.

Flynn has seved as an amateur scout with the Los Angeles Kings from 2000-05 and

assistant coach with the New York Islanders in 2006-07 and Buffalo Sabres in 2014-15.

The Dartmouth, Nova Scotia native enjoyed a 30-year coaching career in junior and college hockey. Flynn served as the head coach of the Saint John Sea Dogs (QMJHL) from 2015-17, guiding the club to the QMJHL championship while capturing his second career Ron Lapointe Trophy as

coach of the year in 2016-17. He also spent eight seasons serving as Coach/GM with the Moncton Wildcats (QMJHL) from 2005-06 and 2007-15, helping to lead the team to two Presidents Cups. He was named QMJHL Coach of the Year in 2008-09.

Flynn also served as head coach of St. Francis Xavier University from 1996-2005, helping to lead the X-Men to three National finals, capturing the school's only CIS National Championship in 2004.

Flynn spent eight years in the Ontario Hockey League, helping the Soo Greyhounds to three appearances at the Memorial Cup, winning the title in 1993. He also coached Team Canada on six occasions, capturing Gold at the U18, World Junior Championships, Spengler Cup and World University Cup.



BLAKE GEOFFRION

Pro Scout

Blake Geoffrion joined the Columbus Blue Jackets as a professional scout prior to the 2013-14 campaign and served as the assistant general manager of the Cleveland Monsters from 2016-19.

The native of Brentwood, Tennessee registered eight goals and five assists for 13

points with 34 penalty minutes in 55 career NHL games with the Nashville Predators and Montreal Canadiens from 2010-12. He also appeared in 84 AHL games with Milwaukee and Hamilton, notching

21-43-64 and 59 penalty minutes.

Nashville's first pick, 56th overall, at the 2006 NHL Draft, Geoffrion collected 55-59-114 and 147 career NCAA games in four seasons at the University of Wisconsin from 2006-10. Geoffrion won the Hobey Baker Award as the top collegiate player in the nation in 2009-10 after recording 28-22-50 in 40 games for the Badgers in 2009-10. He also helped Team USA capture bronze at the 2007 IIHF World Junior Championships and gold at the 2006 IIHF World U18 Championships. He and his wife, Katelyn, and daughter, Blake, reside in Chicago.



BOB HALKIDIS

Pro Scout

Bob Halkidis joined the Columbus Blue Jackets as a professional scout in July 2013. He played 16 seasons as a professional between 1985-2001 and registered eight goals and 32 assists for 40 points with 825 penalty minutes in 256 career NHL games with Buffalo, Los Angeles, Toronto, Detroit,

Tampa Bay and the New York Islanders from 1985 to 1996.

A defenseman and forward, Halkidis was selected by the Buffalo Sabres in the fourth round, 81st overall, at the 1984 NHL Draft and made his NHL debut with the Sabres during the 1985 Stanley Cup Playoffs. He was part of three championship teams in three different leagues during his career, winning the 1987 Calder Cup (AHL) with Rochester, 1996 Turner Cup (IHL) with Utah and a title in Finland in 1998 with HIFK Helsinki. A native of Toronto, Ontario, Halkidis resides in Charlotte, North Carolina with his wife, Stacy, sons, Beau and Brennan, and daughter, Haley.

SCOUTING STAFF



CRAIG HARTSBURG

Amateur Scout and Defensive Development Coach

Craig Hartsburg rejoined the Blue Jackets as an amateur scout and defensive development coach on July 12, 2019 after previously serving as the club's associate coach from 2012-16 and scout during the 2016-17 campaign.

Hartsburg's career spans nearly four decades as a player and coach. He served stints as the head coach of the Chicago Blackhawks from 1995-98, Anaheim Ducks from 1998-2001 and Ottawa Senators in 2008-09. He led his clubs to the Stanley Cup Playoffs in three of his five full seasons as a head coach and also served as an assistant coach with the Minnesota North Stars (1989-90), Philadelphia Flyers (1990-94, 2002-04) and Calgary Flames (2011-12).

Prior to joining the Flames, Hartsburg spent two seasons as the head coach of the WHL's Everett Silvertips. He served as coach of the OHL's Sault Ste. Marie Greyhounds from 2001-02 (OHL Coach of the Year) and 2004-08. In 1994-95, he earned the Canadian Hockey League Coach of the Year Honors after guiding the OHL's Guelph Storm to a 47-14-5 mark.

Hartsburg also was part of Team Canada coaching staffs that won three-straight gold medals at the World Junior Championships. As head coach, he led Team Canada to consecutive gold medals at the 2007 and 2008 tournaments. As an assistant coach, he helped the squad win gold at the 2006 tournament.

A defenseman, Hartsburg was the first pick, sixth overall, of the Minnesota North Stars at the 1979 NHL Draft. He went on to play 10 seasons with the club, registering 98-315-413 with 818 penalty minutes in 570 games from 1979-89. He helped the North Stars advance to the 1981 Stanley Cup Final and appeared in the 1980, 1982 and 1983 All-Star Games. His best season was 1981-82 when he set career highs for goals, assists and points, 17-60-77, in 76 games.

Hartsburg played junior hockey with the Sault Ste. Marie Greyhounds from 1975-78 and made his professional debut with the World Hockey Association's Birmingham Bulls in 1978-89. He also represented Canada at the 1978 World Junior Championships and the 1981 and 1987 Canada Cup Tournaments, and was named the top defenseman at the 1987 World Championships.



DAVE PETERSAmateur Scout

Dave Peters joined the Blue Jackets as an amateur scout in 2017. Prior to joining Columbus, he served as head coach of the South Kent Selects Hockey Academy 18U team in 2016-17 and 16U team from 2014-16.

Peters previously spent 23 seasons serving as a coach at three NCAA programs from

1990-2014. In his latest stop, he enjoyed 15 seasons at Dartmouth College, serving as an assistant coach from 1999-2009 and associate head coach from 2009-14. He was selected as the recipient of the 2008 Terry Flanagan Award, an accolade that honors an assistant coach for his body of work.

Before Dartmouth, he served as an assistant coach at Providence College from 1993-98 and Kent State from 1990-93. He also served as head coach and general manager of the Danville Wings in the North American Hockey League during the 1998-99 campaign. The club went on to win the 2000 NAHL Championship and finish third in the nation.

During his coaching tenure, Peters tutored many players that went on to play in the NHL, including forwards Lee Stempniak, Tanner Glass, Fernando Pisani, and T.J. Galiardi. He played collegiately at Boston College and graduated with a bachelor's degree in marketing. Peters lives in Madison, Connecticut with his wife, Katherine, and their son, Jake.



RICH SUTTER

Pro Scout

Longtime NHL player Rich Sutter joined the Columbus Blue Jackets as a pro scout in 2016 after serving as an assistant coach at the University of Lethbridge during the 2015-16 campaign. He previously served as a pro scout with the Minnesota Wild from 1999-2005 and Phoenix Coyotes from 2005-08 and

was assistant general manager of the Western Hockey League's Lethbridge Hurricanes from 2008-10.

Sutter was the Pittsburgh Penguins' first pick, 10th overall, at the 1982 NHL Draft and made his NHL debut during the 1982-83 campaign. He went on to record 149 goals and 166 assists for 315 points with 1,411

penalty minutes in 874 career NHL games with the Penguins, Philadelphia Flyers, Vancouver Canucks, St. Louis Blues, Chicago Blackhawks, Toronto Maple Leafs and Tampa Bay Lightning during a 13-year career from 1982-95.

Prior to making his NHL debut, the Viking, Alberta native spent three seasons with the Western Hockey League's Lethbridge Broncos, registering 98-79-177 in 193 career games from 1980-83. Along with his twin brother, Ron, he led the Hurricanes to a Memorial Cup in 1983 after posting 37-30-67 in 64 regular season games and adding 14-9-23 in 17 playoff contests. He is one of six brothers who reached the NHL in the late-1970s and early-1980s and combined to tally 2,936 points in 4,994 games.



MILAN TICHY Pro Scout

Milan Tichy has been a member of the Blue Jackets scouting staff since 1999, serving as a part-time European scout from 1999-2008 before being promoted to full-time amateur scout in 2008. He scouts players in the Czech Republic, Slovakia, Finland, Russia, Sweden and Germany. Prior to joining the

Blue Jackets, he served as a part-time amateur European scout for the Nashville Predators.

Tichy was the Chicago Blackhawks' eighth pick, 153rd overall, at the 1989 Entry Draft. He made his NHL debut in 1992-93 with the Blackhawks. and registered five assists and 40 penalty minutes in 23 career games with the Blackhawks and New York Islanders spanning 1992-1996 before

a back injury in 1996 forced him to retire from hockey.

Prior to making his NHL debut, Tichy spent four seasons in the International Hockey League from 1991-96, totaling 32-103-135 and 206 penalty minutes in 190 career games with the Indianapolis Ice and Denver Grizzlies. He spent the 1993-94 season with the Moncton Hawks of the American Hockey League, collecting 1-20-21 and 103 penalty minutes in 48 games.

Tichy spent the 1987-1991 seasons playing in the Czech Elite League for Plzen and Trencin. He also represented the National Team in 1990-91 and in 1989 helped Team Czechoslovakia win the bronze medal at the World Junior Championships, while being named to the tournament's All-Star Team. He and his wife, Michaela, are the parents of sons, Jeremy and Nicholas.



FEDOR TYUTIN Pro Scout

Former Blue Jackets defenseman Fedor Tyutin rejoined the organization as a scout prior to the 2018-19 season. The former blueliner ranks second on the franchise's all-time games played list and is Columbus' all-time leader in assists and points by a defenseman with 39-146-185 and 351

penalty minutes in 553 career games over eight seasons from 2008-16.

Selected by the New York Rangers in the second round, 40th overall, at the 2001 NHL Draft Tyutin collected 55-209-264 and 548 penalty minutes in 872 career games with New York, Columbus and the Colorado

Avalanche from 2003-17. His best season was 2008-09 when he notched a career-high 9-25-34 and 81 penalty minutes in 82 games and helped the Blue Jackets reach the Stanley Cup Playoffs for the first time in franchise history.

A native of Izhevsk, Russia, Tyutin represented his country at various international tournaments, including the 2006, 2010 and 2014 Olympic Games. He also participated in three IIHF World Championships (2008, 2011 and 2013) and two IIHF World Junior Championships (2002 and 2003).

He and his wife, Sarah, are the parents of daughters, Leeza, Nina and Danika.

SCOUTING STAFF AMATEUR:

Oscar Akerlund Simon Barrette Stephane Leblanc Mikko Mäkelä Lukas Sutter Boris Yemelyanov PRO:

Doug MacDonald

SKATING CONSULTANT:

Lee Harris

PRO VIDEO COORDINATOR:

Jim Viers



JOHN TORTORELLA

Head Coach

John Tortorella was named head coach of the Columbus Blue Jackets on October 21, 2015. He is the winningest coach in franchise history with a 176-118-27 record (.590) in 321 games and has led the Blue Jackets to threestraight berths in the Stanley Cup Playoffs for the first time in the club's 18 seasons.

Tortorella won his second Jack Adams Award as the NHL's Coach of the Year after he led Columbus to the best season in franchise history with a 50-24-8 record and 108 points in 2016-17. The club finished with the fourth-best record in the NHL and reached the Stanley Cup Playoffs for the third time in franchise history.

The Boston native has compiled a 622-493-142 record (.551 points percentage) in 1,257 games during his NHL coaching career with the Tampa Bay Lightning, New York Rangers, Vancouver Canucks and Blue Jackets. His teams have qualified for the Stanley Cup Playoffs 11 times and he led the Lightning to the 2004 Stanley Cup championship and the Rangers to the 2012 Eastern Conference Final.

He ranks first all-time among U.S.-born coaches in NHL wins and on January 10, 2019, he became the 19th coach in NHL history (sixth active) to post 600 career victories when Columbus earned a 4-3 overtime win vs. Nashville.

Tortorella became a full-time head coach in the NHL with Tampa Bay during the 2000-01 season and compiled a 239-222-74 record in 535 games during six-plus seasons with the club. He led the Lightning to Southeast Division titles in 2002-03 and 2003-04. In the latter campaign, he won the Jack Adams Award as the club went 46-22-14 (106 points) and won the Stanley Cup.

He joined the Rangers in February 2009 and posted a 171-118-30 record in 319 games, including a four-game stint as interim coach during

the 1999-00 season. He led New York to the playoffs on four occasions and ranks fifth on the club's all-time wins list and is sixth in games coached. In 2011-12, he guided the Rangers to the third-best regular season in franchise history with a 51-24-7 mark (109 points) and a spot in the Eastern Conference Final. He joined the Canucks prior to the 2013-14 campaign and guided the club to a 36-35-11 mark.

Internationally, Tortorella served as head coach for Team USA at the World Cup of Hockey 2016 and was an assistant coach with Team USA at the 2010 Olympic Games, helping the club capture a silver medal. He also served as head coach at the 2008 World Championships and was an assistant coach for Team USA at the 2005 World Championships.

He began his coaching career in 1986-87 with the Virginia Lancers of the Atlantic Coast Hockey League, leading the club to a championship and winning Coach of the Year honors in back-to-back seasons in 1986-87 and 1987-88. He returned to coaching with the American Hockey League's Rochester Americans from 1995-97 and won the 1996 Calder Cup championship in his first season. He went on to serve as an assistant coach with the Buffalo Sabres, Phoenix Coyotes and Rangers.

As a player, Tortorella was a member of the Salem State College team before transferring to the University of Maine, where he spent three seasons. During the 1981-82 season, Tortorella played for Kristianstads IK in Sweden before returning to play in the ACHL with the Hampton Roads Gulls, Erie Golden Blades and Virginia Lancers.

Tortorella was born on June 24, 1958. He and his wife, Christine, are the parents of daughter, Brittany, and son, Dominick. Actively involved in the community, Tortorella and his family support numerous causes through The John and Christine Tortorella Family Foundation. Animal rescue and fundraising for local shelters is a passion for the Tortorella family.

CAREER RECORD

REGULAR SEASON

PLAYOFFS

YEAR	TEAM	LEAGUE	GP	W	L	ОТ	PTS.	PCT.	RESULTS
1986-87	Virginia	ACHL	58	36	19	3	75	.647	Won ACHL Championship
1987-88	Virginia	AAHL	43	37	5	1	75	.872	Lost in League Final
1995-96	Rochester	AHL	80	37	34	9	83	.519	Won Calder Cup
1996-97	Rochester	AHL	80	40	30	10	90	.563	Lost in Second Round
1999-00	NY Rangers	NHL	4	0	3	1	1	.125	Did not qualify
2000-01	Tampa Bay	NHL	43	12	27	4_	28	.326	Did not qualify
2001-02	Tampa Bay	NHL	82	27	40	15	69	.421	Did not qualify
2002-03	Tampa Bay	NHL	82	36	25	21	93	.567	Lost in East Conf. Semifinals
2003-04	Tampa Bay	NHL	82	46	22	14	106	.646	Won Stanley Cup
2005-06	Tampa Bay	NHL	82	43	33	6	92	.561	Lost in East Conf. Quarterfinals
2006-07	Tampa Bay	NHL	82	44	33	5	93	.567	Lost in East Conf. Quarterfinals
2007-08	Tampa Bay	NHL	82	31	42	9	71	.433	Did not qualify
2008-09	NY Rangers	NHL	21	12	7	2	26	.619	Lost in East Conf. Quarterfinals
2009-10	NY Rangers	NHL	82	38	33	11	87	.530	Did not qualify
2010-11	NY Rangers	NHL	82	44	33	5	93	.567	Lost in East Conf. Quarterfinals
2011-12	NY Rangers	NHL	82	51	24	7	109	.665	Lost in East Conf. Finals
2012-13	NY Rangers	NHL	48	26	18	4	56	.583	Lost in East Conf. Semifinals
2013-14	Vancouver	NHL	82	36	35	11	83	.506	Did not qualify
2015-16	Columbus	NHL	75	34	33	8	76	.507	Did not qualify
2016-17	Columbus	NHL	82	50	24	8	108	.659	Lost in East Conf. Quarterfinals
2017-18	Columbus	NHL	82	45	30	7	97	.591	Lost in East Conf. Quarterfinals
2018-19	Columbus	NHL	82	47	31	4	98	.598	Lost in East Conf. Semifinals
CBJ Totals			321	176	118	27	379	.590	
NHL Totals			1,257	622	493	142	1386	.551	
AHL Totals			160	77	64	19	173	.541	



BRAD LARSEN

Assistant Coach

Brad Larsen joined the Columbus Blue Jackets as an assistant coach on June 16, 2014 after spending two seasons as head coach of the Springfield Falcons, the club's American Hockey League affiliate at the time.

Originally hired by the Falcons as an assistant coach prior to the 2010-11 season,

Larsen was promoted to head coach on May 21, 2012 and guided the club to a 92-45-15 record and a pair of Northeast Division titles in his two campaigns behind the bench. In his first year, he led Springfield to a 45-22-9 record (99 pts.), which represented a 21-point improvement over

the previous season. The Falcons posted the first 100-point campaign in franchise history in 2013-14, finishing with the AHL's third-best record at 47-23-6 (100 pts.).

Larsen enjoyed a 13-year playing career that saw him register 19 goals and 29 assists for 48 points and 134 penalty minutes in 294 NHL games with the Colorado Avalanche and Atlanta Thrashers. He also appeared in 384 career AHL contests before retiring at the end of the 2009-10 season.

Larsen was born on June 28, 1977 in Nakusp, British Columbia. He and his wife, Hannah, are the parents of a son, Ty, and daughter, Faith. The family resides in New Albany.



BRAD SHAW Assistant Coach

Brad Shaw was named assistant coach of the Columbus Blue Jackets on June 17, 2016, joining the club after spending the previous 10 years with the St. Louis Blues. He served as an assistant coach from 2006-12 and associate coach from 2012-16. During his tenure in St. Louis, he helped the club to six appearances

in the Stanley Cup Playoffs in his final eight seasons, including each of the final five, and a berth in the Western Conference Final in 2015-16.

Shaw joined the Blues after serving as an assistant coach and interim head coach with the New York Islanders in 2005-06. He spent the previous three seasons as head coach of the Cincinnati Mighty Ducks, Anaheim's American Hockey League affiliate, leading the club to a pair of appearances in the Calder Cup Playoffs and a 44-31-4-1 record in 2004-05. He also served as an assistant coach with the Tampa Bay Lightning

(1999-00), head coach of the International Hockey League's Detroit Vipers (2000-01) and assistant coach with the AHL's Springfield Falcons (2001-02).

A defenseman, Shaw played 15 seasons in the NHL, IHL and AHL from 1984-99. Selected by the Detroit Red Wings in the fifth round, 86th overall, at the 1982 NHL Draft, he made his NHL debut in 1985-86 with the Hartford Whalers and went on to appear in 377 career games, registering 22 goals and 137 assists for 159 points and 208 penalty minutes with the Whalers, Ottawa Senators, Washington Capitals and Blues. He was named to the NHL All-Rookie Team with Hartford in 1989-90. During that time, he also spent two seasons as a player-assistant coach with the Detroit Vipers from 1995-97 and helped the club win the IHL's Turner Cup championship in 1996-97.

Shaw was born on April 28, 1964 in Cambridge, Ontario. He and his wife, Mary, are the parents of three children, Taylore, Brady, and Caroline.



KENNY McCUDDEN Assistant Coach

Kenny McCudden joined the Columbus Blue Jackets coaching staff in June 2015 after spending 16 seasons as the skating and skills coach of the American Hockey League's Chicago Wolves.

McCudden originally joined the Wolves in 1994, spent three seasons with the club from

1994-97 and then returned prior to the 2002-03 season. He was a part of teams that qualified for the former International Hockey League Turner Cup Playoffs three times and the American Hockey League Calder Cup Playoffs on eight occasions. He helped the Wolves advance to the 2005 Calder Cup Final and capture the Calder Cup championship in 2008.

McCudden has worked with numerous NHL players and instructed at prospect camps for the Colorado Avalanche, St. Louis Blues and Atlanta

Thrashers, as well as the Ontario Hockey League's Sudbury Wolves and the Ontario Hockey Association. He was the skating and skills coach for the United States Women's National Team from 2011-14. His stint with Team USA included serving as a scout for the silver medal-winning squad at the 2014 Winter Olympics in Sochi, Russia.

The Chicago native was born on August 6, 1961. He has worked with thousands of youth and amateur players in the Chicago-area as operator and owner of Ice Company Hockey Schools since 1990. He began his career with the Chicago Blackhawks in 1979 as a 17-year-old stick boy and was the team's assistant equipment manager when he left the organization in 1985.

McCudden and his wife, Cathy, reside in Columbus.



MANNY LEGACE

Goaltending Coach

Manny Legace joined the Blue Jackets on July 5, 2018 after spending five seasons as the goaltending coach for the club's American Hockey League affiliates, the Cleveland Monsters and Springfield Falcons.

Legace, who was the Hartford Whalers' eighth round pick, 188th overall, at the

1993 NHL Draft, enjoyed an 18-year playing career that included 11 NHL seasons in which he compiled a 187-99-41 record with a 2.41 goals-against average (GAA), .912 save percentage (SV%) and 24 shutouts (SO) in 365 games with the Los Angeles Kings, Detroit Red Wings, St. Louis Blues and Carolina Hurricanes. He was a member of Detroit's 2002 Stanley Cup championship squad and represented St. Louis at the 2008 NHL All-Star Game.

The Toronto, Ontario native helped Canada win a silver medal at the 1994 Winter Olympic Games a year after being named the top goaltender and winning a gold medal at the 1993 IIHF World Junior Championships. He was an AHL All-Star and earned the Baz Bastien Award as the AHL's Top Goaltender in 1995-96 and was an Ontario Hockey League All-Star and the league's Goaltender of the Year with the Niagara Falls Thunder in 1992-93.

In addition to working with goaltenders in the Blue Jackets organization for several years, Legace has extensive teaching and coaching experience. He opened his first hockey school in 1996, served as goaltending coach for USHL's Muskegon Lumberjacks and has operated Legace Hockey Academy in southeast Michigan since 2012.



KEVIN COLLINS

Strength and Conditioning Coach

Kevin Collins was named strength and conditioning coach for the Columbus Blue Jackets on June 29, 2010.

Collins joined the Blue Jackets after spending the previous five seasons with the Buffalo Sabres organization as strength and conditioning/video coach. He spent

two seasons with the Portland Pirates (2008-10) and the previous three with the Rochester Americans (2005-08), the Sabres' American Hockey

League affiliates. He started his career as an intern for Sabres Strength and Conditioning Coach Doug McKenney in 2004-05.

A Detroit, Michigan native, Collins played four years of collegiate hockey at SUNY Brockport, where he graduated with degrees in Exercise Physiology and Business Management. He is certified through National Strength and Conditioning Association (NSCA) as a certified strength and conditioning specialist.

Collins was born April 11, 1982. He and his wife, Amanda, are the parents of daughters, Audrey and Karli, and reside in Blacklick.



DAN SINGLETON

Video Assistant Coach

Dan Singleton joined the Blue Jackets in September 2000 as video coordinator. He was named video assistant coach in June 2011. He came to Columbus after spending the previous six years as the video coordinator for the Michigan State University hockey team. He also served as a video coach for Team USA's Men's Ice Hockey Team that earned a bronze medal at the 2015 IIHF World

Championships in Prague, Czech Republic.

Born in Boulder, Colorado, he grew up in Ottawa, Ontario and attended McGill University in Montreal, earning a bachelor's degree in physical education in 1994. He then went to Michigan State, where he earned a master's degree in sports psychology in 1998.



GREGORY CAMPBELL

Development Coach

Former Blue Jackets forward Gregory Campbell joined the organization's hockey operations department in 2017 as a development coach. In his role, Campbell works with young players throughout the organization, assisting with the development of prospects playing in the professional

minor leagues, including spending time throughout the season with the Cleveland Monsters, as well as various major junior leagues and college hockey.

Campbell recorded 71-116-187 and 696 penalty minutes in 803 career NHL games with the Blue Jackets, Boston Bruins and Florida Panthers

from 2003-16. The native of London, Ontario appeared in all 82 games with Columbus in 2015-16, registering 3-8-11 and 78 penalty minutes. He played five seasons with the Bruins from 2010-15, tallying 39-52-91 and 306 penalty minutes in 358 games with the club and helped Boston win the Stanley Cup in 2011 with 1-3-4 in 25 playoff games.

Florida's third round pick, 67th overall, at the 2002 NHL Draft, Campbell made his NHL debut with the Panthers in 2003-04 and notched 29-56-85 and 312 penalty minutes in 363 games over seven seasons. The forward notched 42-81-123 and 261 penalty minutes in 185 career Ontario Hockey League games with the Plymouth Whalers and Kitchener Rangers from 2000-03, helping the Rangers capture the CHL Memorial Cup in 2003.



JARKKO RUUTU

European Development Coach

Jarkko Ruutu joined the Columbus Blue Jackets in 2015 as the club's first European development coach. In his role, Ruutu primarily works with young players throughout the organization, assisting in the development of prospects playing in professional leagues and various major

junior leagues across Europe.

Ruutu tallied 58-84-142 and 1,078 penalty minutes in 652 career NHL games with the Vancouver Canucks, Pittsburgh Penguins, Ottawa Senators and Anaheim Ducks over a 10-year career. A native of Vantaa, Finland, he registered career highs in goals, assists (tied), points, games

played (tied) and penalty minutes with 12-14-26 and 144 penalty minutes in 82 games with Ottawa in 2009-10.

Vancouver's third pick, 68th overall, at the 1998 NHL Draft, Ruutu also posted 77-91-168 and 1,072 penalty minutes in 318 career games in Finland's Liiga with HIFK and Jokerit before finishing his playing career with EHC Biel-Bienne in the Swiss league in 2014-15. He represented Finland at the 2002, 2006 and 2010 Olympic Games as well as the 1998, 2001, 2005, 2006, 2007 and 2009 IIHF World Championships and 2004 World Cup of Hockey.

He and his wife, Sofia, are the parents of a daughter, Greta. The family resides in Helsinki, Finland.



JARED BOLL Assistant Development Coach


Veteran Blue Jackets forward Jared Boll rejoined the organization as an assistant development coach prior to the 2018-19 season.

Boll, who spent two seasons with the Anaheim Ducks from 2016-18, retired following the 2017-18 campaign having

registered 28 goals and 38 assists for 66 points with 1,298 penalty minutes in 579 games during his 11-year NHL career. The 33-year-old spent nine seasons in Columbus, tallying 27-35-62 and 1,195 penalty minutes in 518 games from 2007-16. He is the club's all-time leader in penalty minutes and ranks fourth in games played.

Born in Charlotte, North Carolina and raised in Crystal Lake, Illinois, Boll was selected by the Blue Jackets in the fourth round, 101st overall, at the 2005 NHL Draft. After spending two seasons with the Ontario Hockey League's Plymouth Whalers from 2005-07, he made his NHL debut the following season and notched 5-5-10 and a career-high 226 penalty minutes in 75 games with the Jackets. He set a career high in points with 4-10-14 in 75 games in 2008-09 and scored a career-best seven goals and added five assists for 12 points in 73 contests in 2010-11.

Boll and his wife, Lauren are the parents of a daughter, Annie. The family resides in Dublin.



JIM CORSI
Goaltending Development Coach

Jim Corsi was named the club's goaltending development coach on Aug. 21, 2018 and works with the club's goaltending prospects throughout the system. He brings over 40 years of experience to the organization as a player, coach, manager and analyst. Prior to spending the 2017-18 season as a coach at his

alma mater, Concordia University, the Montreal, Quebec native served as goaltending coach for the St. Louis Blues from 2014-17.

He spent 16 seasons as the goaltending coach with the Buffalo Sabres, working with the organization's goaltenders and prospects throughout the system. During his tenure, Corsi helped develop Vezina Trophy

winners Ryan Miller (2009-10) and 2014 Hockey Hall of Fame goaltender Dominik Hasek (1998-99, 2000-01). He also has served as a coach for the Italian Men's and Canadian Women's National teams, along with professional European (Schwenningen HC, German League,) junior (OHL's St. Michael's Majors) and collegiate programs (Ottawa University, McGill University, Concordia University).

Corsi's playing career included stints with the NHL's Edmonton Oilers and the World Hockey Association's Quebec Nordiques. He also played internationally in Europe, Russia and China from 1980-92. He represented Italy numerous times in international competition, including the 1984 Winter Olympics and eight World Ice Hockey Championships (1981-83, 1985-87, 1989-90).



NIKLAS BACKSTROM

European Goaltending Coach

Former NHL netminder Niklas Backstrom joined the organization as European goaltending coach in July 2019.

Backstrom posted a 196-144-50 record with a 2.49 goals-against average (GAA), .914 save percentage (SV%) and 28 shutouts in 413 games over 10 seasons in the NHL with

the Minnesota Wild and Calgary Flames from 2006-16. He captured the William Jennings Trophy in his first year in 2006-07 after leading the league in GAA (1.97) and SV% (.929). He played in the 2009 NHL All-Star Game and led the league in wins in 2012-13 with 24.

Backstrom retired following the 2018-19 campaign after a 21-year

playing career across several leagues, including the NHL, SHL and Liiga. He captured Urpo Ylonen Award while with Karpat in 2003-04 and 2004-05 as the Liiga's best goaltender and was named the Finnish Player of the Year in 2004-05.

Born in Helsinki, Finland, Backstrom finished his playing career with HIFK and Tappara in the Liiga. He represented Finland in various international tournaments, including the 2010 Winter Olympics, 2005 and 2008 IIHF World Championships and 1998 IIHF World Junior Championships.

He and his wife, Heidi, are the parents of two children, Benjamin and Isabella. The family resides in Stockholm, Sweden.



DANIEL TJARNQVIST

European Prospects Strength and Conditioning Coach

Daniel Tjarnqvist joined the organization as European prospects strength and conditioning coach prior to the 2018-19 campaign.

Tjarnqvist retired in 2014-15 after a 20-year playing career across several leagues, including the NHL, SHL, KHL and DEL. The

defenseman was selected in the fourth round, 88th overall, by the Florida Panthers at the 1995 NHL Draft and tallied 18 goals and 72 assists for 90 points and 128 penatly minutes in 352 career NHL games with the Atlanta Thrashers, Minnesota Wild, Edmonton Oilers and Colorado Avalanche from 2001-09.

Born in Umea, Sweden, Tjarnqvist finished his playing career with Kolner Haie in the German League from 2012-15 and also played in the KHL with Lokomotive in 2007-08 and 2009-11. He represented Sweden in various international tournaments, including the 2006 Winter Olympics, 2004 World Cup and 2000-04 IIHF World Championships.

He and his wife, Louise, are the parents of two sons, Jacob and Axel. The family resides in Stockholm, Sweden.



JOSEPH RUANE, D.O.

Medical Director

Dr. Joseph Ruane is the medical director for the Columbus Blue Jackets and has been a member of the club's medical team since the inaugural 2000-01 season. He is the founder and medical director of the McConnell Spine, Sport and Joint Center and is a Clinical Assistant Professor of Sports Medicine at The Ohio State University College of Osteopathic

Medicine. He is also the co-founder of the OhioHealth Sports Medicine Institute. With his passion for athletics, Dr. Ruane's special interests include regenerative tissue therapies, soft-tissue pain syndromes, challenges of the aging population

and patient education. He has earned several awards for excellence in teaching and clinical service, and is published in peer-reviewed journals and texts. He also travels nationally, educating his peers in musculoskeletal medicine.

Dr. Ruane graduated from the Philadelphia College of Osteopathic Medicine and served his residency at Doctors Hospital in Columbus, where he was chief resident in Family Medicine. He completed a Fellowship in Sports Medicine with Horizon Orthopedic, the team physicians for MLB's Cleveland Indians.

To learn more about Dr. Ruane and his practice, visit www. spinesportandjointcenter.com.



GREG BELLISARI, M.D.

Team Physician

Dr. Greg Bellisari is a Board Certified orthopedic surgeon with fellowship training in Sports Medicine. A Florida native, he completed undergraduate training and medical school at The Ohio State University.

Dr. Bellisari went on to complete a fellowship training program in Sports Medicine at

OrthoCarolina while caring for amateur, collegiate and professional athletes. He is

a former professional athlete who played in the NFL after playing college football at Ohio State.

As a medical professional, Dr. Bellisari has been involved in multiple youth and high school sports programs. He is a member of the OhioHealth Sports Medicine Institute and enjoys taking care of central Ohio athletes at all levels. He was nationally nominated as a "Best Doctor" in orthopedic sports medicine in 2017-18 and earned "teacher of the year" for his involvement in the orthopedic residency program.



JASON DAPORE, D.O.

Team Physician

Dr. Jason Dapore is a fellowship-trained sports medicine physician with special interests in musculoskeletal ultrasound, platelet rich plasma injection therapy, osteopathic manipulative therapies and sports performance. With his passion for sports and an active lifestyle, Dr. Dapore has dedicated his career to restoring patients—at all levels of activity—back to their fullest.

Dr. Dapore received his medical degree from the Ohio University College of Osteopathic Medicine. He served as Chief Resident for Doctors Hospital Family

Medicine program and completed his Primary Care Sports Medicine Fellowship at The Ohio State University.

Dr. Dapore was named to *Columbus Business First* Forty Under 40 Class of 2013. His practice is dedicated to comprehensive non-operative musculoskeletal care from acute injuries to chronic musculoskeletal pain. Dr. Dapore is a proud member of the OhioHealth Sports Medicine Institute.

To learn more about Dr. Dapore and his practice, visit www. spinesportandjointcenter.com or follow him on Twitter @jdapore.



MARK TRIFFON, M.D.

Team Physician

Dr. Mark Triffon specializes in fractures, pediatrics, sports medicine and shoulder, elbow and knee disorders. Along with providing care to the Columbus Blue Jackets, Dr. Triffon serves as head team physician for Rahal Letterman Racing and assists with care of the Columbus Crew SC and numerous local high schools.

Dr. Triffon earned his Doctorate Degree in Medicine from The Ohio State University, College of Medicine and Public Health.

He completed a residency in orthopedic surgery at the University of Southern California, Los Angeles, and a Fellowship in Sports Medicine at the Minneapolis Sports Medicine Center, Minneapolis, Minnesota.

Prior to his tenure as an assistant professor of orthopedic surgery at The Ohio State University, he was a clinical instructor of orthopedics and rehabilitation at Vanderbilt University. Dr. Triffon is a proud member of the OhioHealth Sports Medicine Institute.

To learn more about Dr. Triffon and his practice, visit www.ortho-ohio.com.

MEDICAL/ATHLETIC TRAINING STAFF





GREGORY A. REKOS, D.D.S., M.S.

Team Physician

Dr. Gregory Rekos graduated with honors from West Virginia University School of Dentistry. He completed his specialty training in Oral and Maxillofacial Surgery at The Ohio State University, where he also earned his master's degree. He is board certified by the American Board of Oral and Maxillofacial Surgeons.

Dr. Rekos practices the full scope of oral surgery

with a special interest in managing facial trauma, orthognathic surgery, as well as the removal of wisdom teeth and placement of dental implants.

As a former athlete, Dr. Rekos appreciates the injury potential in any sporting activity and has treated athletes of all ages and skill levels. His private practice is located in Dublin, Ohio. He maintains hospital privileges at both Dublin Methodist Hospital and Grant Medical Center.

To learn more about Dr. Rekos and his practice, visit www.omfso.com.



RICHARD SCHEETZ, D.D.S., M.S.

Team Physician

Dr Richard Scheetz, a native of Boardman, Ohio, is a board certified Oral and Maxillofacial Surgeon and has been a team physician during 16 of the club's 18 seasons. He has been voted the best Oral and Maxillofacial Surgeon by his peers in central Ohio in the most recent poll for dentists. He has given lectures to physicians and dentists locally, regionally, nationally and internationally on topics

relative to Oral and Maxillofacial (jaw and face) surgery.

Dr. Scheetz was a varsity wrestler at The University of Notre Dame and received his dental and Oral and Maxillofacial surgery training at The Ohio State University,

MEDICAL SUPPORT STAFF DENTISTRY:

Andy Gilbert, D.D.S, M.S. Dante Colosimo, D.D.S Douglas Goff, D.D.S

NEUROPSYCHOLOGIST:

Robert Bornstein, PhD

where he also earned a Master's Degree in Anatomy. Part of his training included serving as an honorary registrar in London, England at Westminster Hospital. He was a member of the Maxillofacial Trauma Team at Grant Medical Center for 15 years and has also treated athletes from professional basketball, football, lacrosse, and soccer. His practice primarily focuses on oral and facial reconstruction (orthognathic surgery), dental implants and wisdom teeth removal and he maintains hospital privileges at OhioHealth hospitals Grant Medical Center and **Dublin Methodist Hospital.**

To learn more about Dr Scheetz and his practice, visit www.omfso.com.

OPHTHALMOLOGY:

Ken Cahill, M.D. Greg Denaeyer, O.D. Alice Epitropoulos, M.D. Karl Pappa, M.D. John Stechschulte, M.D.

TEAM PHYSICAL THERAPIST:

Ryan Goodman, MPT, OhioHealth



MIKE VOGT Head Athletic Trainer

Mike Vogt joined the Columbus Blue Jackets as the head athletic trainer during the summer of 2008 after spending seven seasons with the Minnesota Wild as the club's assistant athletic trainer. He served as an athletic trainer for Team USA's Men's Ice Hockey Team that earned a bronze medal at the 2015 IIHF World Championships in Prague, Czech Republic.

During the lockout season of 2004-05, Vogt served as the head athletic trainer for the University of Minnesota's men's hockey team. Prior to joining the Wild, he served as the head athletic trainer/strength and conditioning coach for the WNBA's Minnesota Lynx and the head athletic trainer/strength and conditioning coach for the two-time ABL Champion Columbus Quest. Vogt brings 25 years of amateur and professional sports medicine experience to the Blue Jackets.

A native of Canton, Ohio, Vogt earned his bachelor of science degree from The Ohio State University in 1994. He is also certified as a Certified Strength and Conditioning Specialist, earning that certificate in 1999. He is a member of the National Athletic Trainers' Association, Ohio's Athletic Trainers' Association, Professional Hockey Athletic Trainers society, and the National Strength and Conditioning Association.

He and his wife, Monica, reside in Upper Arlington with their son, Cole, and daughter, Olivia.



CHRIS STRICKLAND

Assistant Athletic Trainer

Chris Strickland joined the Columbus Blue Jackets as assistant athletic trainer in 2008 after spending the previous four years with the Colorado Rockies Baseball Club, where he was named the 2007 Colorado Rockies Player Developmental Man of the Year. His experience also includes five years in the NBA with the Minnesota Timberwolves, Cleveland Cavaliers and Dallas Mavericks, as well as serving as

the head athletic trainer with the Saint Paul Saints Baseball Club for six years. Strickland has also worked with the Women's USA Hockey team in 2011 in Finland.

The native of Longview, Texas is a graduate of the University of North Texas, where

he received a degree in Kinesiology and Biology with an emphasis in Sports Medicine. He earned a master's of science degree in rehabilitative science from The California University of Pennsylvania in 2009. Strickland is also certified as a Corrective Exercises Specialist, and a Licensed Massage Therapist concentrating on Manual Therapy and

A nationally certified athletic trainer, Strickland is a member of the Professional Hockey Athletic Training Society (PHATS), GLATA, NATA and the Southwest Athletic Trainers' Association, and was active in the Professional Baseball Athletic Trainers' Society from 2004-08.

He and his wife, Zenia, are the parents of daughters, Azul, Genesis and Cielo, and son, Presley.

ATHLETIC TRAINING/EQUIPMENT STAFF



NATES GOTO Assistant Athletic Trainer

Naoto "Nates" Goto joined the Columbus Blue Jackets as assistant athletic trainer in June 2012. Prior to joining the club, he spent seven seasons with the New York Islanders, including six as the assistant athletic trainer and one as the team's massage therapist.

He arrived in New York after serving as the head athletic trainer for the Niagara University men's ice hockey team from 1996-2005. During that time, he also worked with the Florida Panthers as an athletic trainer and was the head athletic trainer for the 2003 Men's NCAA Frozen Four Tournament held at HSBC Arena in Buffalo, New York. His experience also includes stints at Siena College, Rensselaer Polytechnic Institute, the Arena Football League's Albany Firebirds, as well as at the 1992 USA Cup Hockey Tournament and the summer Empire State Games from 1991-96.

A member of the National Athletic Trainers' Association, Goto received a bachelor's degree in physical education from Nippon Sports Science University in Tokyo, Japan and a master's degree in physical education while completing the N.A.T.A. Approved Graduate Athletic Training Curriculum at Western Michigan University.

He is a NATA certified Athletic Trainer and Licensed Athletic Trainer in Ohio. Also he is Licensed Massage Therapist in New York and Ohio.



TIM LEROY **Equipment Manager**

Tim LeRoy joined the Columbus Blue Jackets as equipment manager prior to the inaugural 2000-01 season and has over 30 years of experience in professional hockey. He came to Columbus after spending six years with the Florida Panthers, most recently as the club's

associate equipment manager.

The Kalamazoo, Michigan native began his career with the International Hockey League's Kalamazoo Wings as an assistant equipment manager from 1987-90. He then spent three years with the Kansas City Blades, San Jose's IHL affiliate, from 1990-93. Tim and his wife, Angie, are the parents of a son, Kolter, and reside in Westerville.



JAMIE HEALY Assistant Equipment Manager

Jamie Healy has served as the assistant equipment manager for the Columbus Blue Jackets since prior to the inaugural 2000-01 season. He also served as an equipment manager for Team USA's Men's Ice Hockey Team that earned a bronze medal at the 2015 IIHF World Championships in Prague, Czech Republic.

Prior to coming to Columbus, Healy spent the 1999-00 season as equipment manager for the East Coast Hockey League champion Peoria Rivermen. The Kalamazoo, Michigan native has also served as the equipment manager for the Alexandria Warthogs (WPHL, 1998-99) and Kalamazoo Wings (IHL, 1993-95).

His family includes wife, Darlene, and sons, Garrett, and Brendan. The family resides in Columbus.



JASON STYPINSKI Assistant Equipment Manager

Jason Stypinski joined the Blue Jackets as an equipment assistant prior to the 2005-06 season. Prior to joining the club, he served as a facilities director for the Chiller Ice Rinks and also worked Blue Jackets games as a locker

room attendant for visiting teams playing at Nationwide Arena.

Stypinski spent several years as an equipment manager in the ECHL, serving in that capacity for the Peoria Rivermen (2000-01), Jackson Bandits (1999-00), Columbus Chill (1996-99) and Jacksonville Lizard Kings (1995-96).

CLUB INFORMATION









BOOK JACKETS READING INCENTIVE PROGRAM Presented by College Advantage

The Book Jackets reading program is a literacy incentive initiative established by the team in 2000 using the excitement of Columbus Blue Jackets hockey to encourage students in grades K-8 to spend more time reading. The program is easy for teachers to implement and helps students to become all-star readers by tracking minutes read and providing great Blue Jackets incentives to reach reading goals.

POWER PLAY CHALLENGE Powered by PNC

The Blue Jackets Power Play Challenge is a FREE hockey-themed wellness curriculum designed to assist physical education teachers in the fight against childhood obesity. The program, offered at no cost to elemtenary schools, is centered around five CBJ-themed activities that students can complete during PE class focused on staying active and making healthy choices. Each school receives complimentary street hockey equipment, staff training and curriculum, student incentives, and a field trip to an OhioHealth Chiller location for ice skating along with a stick and ball for each student to keep to further encourage play at home.

STUDENT ACHIEVERS Powered by AEP

The Columbus Blue Jackets are proud to offer Student Achievers as a program that recognizes high performing and improved students for their academic accomplishments in grades K-12. Through Student Achievers, students that receive straight A's, or improve a full letter grade in one subject, over the course of a grading period are eligible to receive FREE Blue Jackets tickets.

FUTURE GOALS - HOCKEY SCHOLAR™ Powered by EVERFI

The NHL and the NHL Players Association have launched a North American education initiative, Future Goals - Hockey Scholar[™]. The online course is a unique tool that leverages the exciting game of hockey to teach science, technology, engineering and math (STEM) concepts to students in grades 4-8. This course, aligned to state science and math standards, also introduces students to STEM careers in hockey.

PARTNERS IN EDUCATION

Avondale Elementary, on the near west side of Columbus, is the Blue Jackets' official "Adopt-A-School" partner. This partnership includes beautification projects at the school by team staff and volunteers, Career Day presenters, guest speakers, and engaged Blue Jackets staffers that participate as pen pals with students. The students also visit Nationwide Arena for an annual party during which they meet their pen pals.

For more information about the Blue Jackets Community Education initiatives, visit BlueJackets.com/Education.







CBJ FOUNDATION

The Columbus Blue Jackets Foundation is dedicated to the health and wellness of children in central Ohio. The Foundation dedicates time, resources, and financial support to organizations making a difference in the areas of pediatric cancer, reading, fitness through play, and the growth and development of amateur hockey.

During the 2018-19 season, the Foundation announced a total of \$1.1 million awarded to local charitable and youth hockey organizations for the current grant cycle, the fourth year in a row the total has met or surpassed \$1,000,000. Since its inception in 2000, the Foundation has awarded over \$10.4 million to various nonprofit organizations throughout central Ohio.









FIGHT AGAINST PEDIATRIC CANCER

Through a variety of fundraisers, the team and Foundation have raised over \$2.75 million to help fund programs at local organizations supporting pediatric cancer patients and their families. The Foundation also works to ease the stress on pediatric cancer families by hosting them at games, providing opportunities to interact with players, and funding summer camps.

FITNESS THROUGH PLAY

The team and Foundation are committed to encouraging the use of proper safety equipment and teaching kids to take care of their bodies, primarily through the distribution of sport helmets. Each year, the Foundation and Nationwide Children's Hospital team up to distribute Blue Jackets-branded bike helmets to area youth visiting the hospital as a result of head traumas or as a preventive measure. The Foundation also supports playground building in an effort to provide children with safe places to exercise and interact.

GROWTH & DEVELOPMENT OF AMATEUR HOCKEY

With the help of Blue Jackets players, the Foundation has helped support youth hockey teams through sponsorships and clinics. Since 1995, the number of registered youth hockey players in the Columbus area has increased from 150 to over 3,600. In addition, through partnerships with Columbus Ice Hockey Club and YMCA, kids have the opportunity to learn street hockey through the Foundation's Skills & Drills program.

READING

In addition to keeping kids healthy through fitness, the Foundation is committed to their health and wellness through reading. In a partnership with Community Shelter Board and other local organizations, the Foundation provides books and educational resources to children in need. The Foundation also provides support for the Columbus Metropolitan Library's Yellow Apron Program to provide reading buddies for children visiting the library.

For more information about the Blue Jackets Foundation, visit BlueJackets.com/foundation.



FOUNDATION

The Columbus Blue Jackets and the Columbus Blue Jackets Foundation are committed to the development of youth and amateur hockey. From street hockey initiatives to learn-to-play programs, our goal is to remove barriers of entry and introduce more families into the hockey community.

Through a variety of programming and events, the Columbus Blue Jackets Fan Development Department aims to introduce and enourage participation in the sport of hockey to as many people as possible, educate these new fans about the game and assist in the development of the hockey community at all levels. For more information, visit Bluejackets.com/youthhockey.







GET OUT AND LEARN! Powered by Performance Columbus

The Blue Jackets invite first-time participants, boys and girls ages 5 to 8, to try hockey for free through the Get Out And Learn! (GOAL!) program. These FREE hour-long clinics are held year-round at local rinks introducing the sport to 500+ kids each year. Participants receive their own CBJ-branded stick, jersey and knit gloves to keep.

BLUE JACKETS LEARN TO PLAY

Part of a National Hockey League-wide initiative in partnership with the National Hockey League Players' Association, the Blue Jackets Learn to Play program will provide first-time participants, between 5-8 years of age, free head-to-toe equipment, age appropriate instruction through USA Hockey and certified coaching, led by former Blue Jackets player Andrew Cassels, in a fun and safe atmosphere. This program is designed to reduce cost barriers associated with an introductory program, and serve as a next step for kids that can already skate on their own, but have not yet participated in any organized hockey programs.

STREET HOCKEY

Through partnerships with the YMCA of Central Ohio and city parks and recreation departments, the Blue Jackets have bolstered their street hockey offerings to include one-time community clinics, staff training, curriculum and equipment donation. These free, grassroots initiatives - CBJ Hockey To Go/ Summer Takeover-Presented by Huntington, Street Jackets and Skills & Drills - provide kids the opportunity to learn the basic skills of hockey while developing important life skills. All a kid needs to participate is a pair of sneakers.



HIGH SCHOOL HOCKEY

The Blue Jackets support the growth and awareness of high school hockey across Ohio. To support central Ohio high school hockey the Blue Jackets Cup is the regular season ending tournament for 40+ high school hockey teams playing in the Capital Hockey Conference and the Ohio Scholastic Hockey League. The Blue Jackets and Nationwide Arena, in partnership with the Ohio High School Athletic Association, host the OHSAA Championships every March along with the Senior All-Star Game. In addition, all OHSAA team jerseys are on permanent display at Nationwide Arena.



OHIO AAA BLUE JACKETS

The Ohio AAA Blue Jackets program was formed to create, develop, and maintain an elite hockey program in Ohio focused on player development that provides the training and environment for players to fully develop and enhance their skills. This program also aims to provide the elite player with the support necessary to succeed as a student-athlete, and also assist and promote player advancement to the junior and collegiate level. There are currently eight boys teams from squirt major to midget major level.



BLUE JACKETS MOBILE TOUR Presented by OhioHealth

The Blue Jackets Mobile Tour, presented by OhioHealth, features a 50' promotional truck that has been co-branded and customized to convert into a fully furnished lounge area where fans can gather at events across Ohio. The truck is equipped with a 22' retractable awning that comes off the side of the vehicle and covers the space that is appointed with custom flooring, couches, high-top tables and chairs, three 60" televisions and replica CBJ locker stalls. Additional attractions include a skee-puck game and video gaming consoles.

THE COMMUNITY

Throughout the year, Blue Jackets players, team personalities, staff and season ticket holders give their time, attention and care to give back to the community. For more information about the Blue Jackets in the community, visit bluejackets.com/community.













ANNUAL HOSPITAL VISIT

The Blue Jackets' visit to Nationwide Children's Hospital has become a longstanding tradition for the organization. On this day, all CBJ players visit children receiving various treatments. During this visit, the players provide each child with a Boich Courage Kit filled with CBJ toys.

HOCKEY FIGHTS CANCER

In conjunction with the National Hockey League's Hockey Fights Cancer initiatives, the Blue Jackets hold a variety of special activities throughout the selected month including hospital visits, hosting numerous cancer patients to home games and making donations to the cause. On one special game, the Blue Jackets also wear specially designed lavender jerseys during pregame warm-ups at Hockey Fights Cancer Night, presented by OhioHealth, to honor those who have battled and are currently battling cancer.

PLAYER DAY OF SERVICE Presented by Kroger

Each season, the Blue Jackets players spend a day off the ice helping serve the community at various non-profits like Mid-Ohio Foodbank, the Furniture Bank of Central Ohio and LifeCare Alliance.

TOY DRIVE

Through a joint partnership, the Blue Jackets support The Big 10TV Toy Drive to collect toys at an in-game toy drive for the Salvation Army's Christmas Cheer program, which makes holiday gifts possible for families in need.

BLOOD DRIVE

Each year the Columbus Blue Jackets team up with the American Red Cross during the month of September to help save lives through the "Hockey: It's In Your Blood!" blood drive campaign. This campaign includes a special drive at Nationwide Arena and several others throughout central Ohio.

RECYCLE THE GAME

In an effort to eliminate barriers to playing hockey, the Blue Jackets collect used equipment at the OhioHealth Chiller Ice Rinks to be sold at an annual Equipment Sale. In addition to being able to purchase equipment at affordable prices, proceeds from the sale are reinvested in the local youth hockey community.

MILITARY APPRECIATION

The Blue Jackets salute those who served or are currently serving in the nation's armed forces during the club's annual Military Appreciation Night, presented by Elk & Elk. As a way to show support and gratitude for all active and retired service members, the Blue Jackets wear specially designed camouflage-style jerseys during pregame warm-ups and provide over 1,000 tickets for service members to enjoy the game. In addition to this special evening, a member of our military is recognized at every home game.

OHIOHEALTH ICE HAUS



One outstanding feature that sets Nationwide Arena apart as a premier sports and entertainment facility is the OhioHealth Ice Haus, the club's official practice rink attached to the main arena. The Blue Jackets hold the distinction of being the first team in the National Hockey League to have its practice rink located at the same location where it plays its games. This unique configuration has since been used as a model for new NHL buildings.

The OhioHealth Ice Haus is a 63,000-square foot facility located on the west side of Nationwide Arena. It contains four separate team locker rooms and one officials' room. As the practice home of the Blue Jackets and the official home rink of the Ohio Junior Blue Jackets Tier 1 AAA hockey program and several Central Ohio high school teams, the OhioHealth Ice Haus features fixed seating for 750 people and an overall capacity of 1,500.

In addition, the facility is also used for youth hockey, figure skating, public skating and private rentals. During Blue Jackets games, fans may check out the action within the OhioHealth Ice Haus from the open viewing areas located on the main concourse and inside the arena's pub.



In addition to the OhioHealth Ice Haus in downtown Columbus, other facilities within the family of OhioHealth Chiller Ice Rinks include three suburban locations that each feature dual rinks – OhioHealth Chiller Dublin, OhioHealth Chiller Easton, and OhioHealth Chiller North. Outside of central Ohio, the Chiller Ice Rinks group operates NTPRD (National Trail Parks and Recreation District) Chiller in Springfield, Ohio, as well.

With demand for ice at unprecedented levels in Central Ohio, a third sheet of ice was recently opened at Chiller North. This expansion adds one regulation National Hockey League rink, four public locker rooms with shower facilities, as well as two larger private locker rooms that can serve as home base for area high school or travel hockey teams. The additional sheet of ice will provide approximately 80 weekly hours for high demand programming at the facility.

For additional information on any of the rinks, visit www. thechiller.com.





200 W. Nationwide Blvd. Columbus, OH 43215 (614) 246-3380

OhioHealth Chiller North

8144 Highfield Dr. Lewis Center, OH 43035 (614) 549-0009

OhioHealth Chiller Dublin

7001 Dublin Park Dr. Dublin, OH 43016 (614) 764-1000

OhioHealth Chiller Ice Works

401 E. Wilson Bridge Rd. Worthington, OH 43085 (614) 433-9600



OhioHealth Chiller Easton

3600 Chiller Lane Columbus, OH 43219 (614) 475-7575

NTPRD Chiller

301 West Main St. Springfield, OH 45504 (937) 323-RINK (7465)

NATIONWIDE ARENA



In addition to being known as home of the Columbus Blue Jackets, Nationwide Arena is also the destination of choice by many of the nation's top-grossing touring acts. From U2 to The Rolling Stones, Eric Clapton to Foo Fighters and Taylor Swift to Billy Joel and Elton John, Nationwide Arena has hosted the world's best entertainers since opening its doors in September 2000.

Last season's concert schedule included a wide range of worldrenowned acts like rock legends Phil Collins, Bob Seger and KISS; pop icons Cher and Justin Timberlake; and two electric sold-out shows from hometown favorites Twenty One Pilots.

In addition to these incredible concerts and the fast-paced action of the NHL, Nationwide Arena also hosts a wide variety of special events that include but are not limited to WWE, Cirque de Soleil, and Disney on Ice.

In March 2019, the arena welcomed the First and Second Rounds of the NCAA Division I Men's Basketball Tournament. The Arena Football League also returned in 2019, with the Columbus Destroyers re-establishing their place in the AFL.

High school hockey action is also another annual staple at Nationwide Arena as the Ohio High School Athletic Association (OHSAA) state ice hockey championships will be played in March for the 18th consecutive year.

As a multipurpose sports and entertainment venue, Nationwide Arena holds the distinction as the first NHL building to have the team's practice facility attached to the arena where the team plays its games. In addition to serving as the Blue Jackets official practice facility, the OhioHealth Ice Haus also offers hockey, public skating and is available for private rental. The OhioHealth Ice Haus serves as home of the AAA Ohio Blue Jackets hockey program and several central Ohio high school teams.

Nationwide Arena is the centerpiece of the Arena District, a 75-acre dynamic, mixed-use development located in the heart of downtown Columbus. This entertainment district features a variety of restaurants, premier office space, exciting entertainment venues, residential space and acres of parks and green space.

Together, the Arena District and Nationwide Arena provide a very inviting business and entertainment destination attracting residents, tenants and visitors from across the country. With its reputation as a "must play" venue for top touring acts, quality family entertainment and specialty sporting events, Nationwide Arena attracts an average of more than one million guests annually.

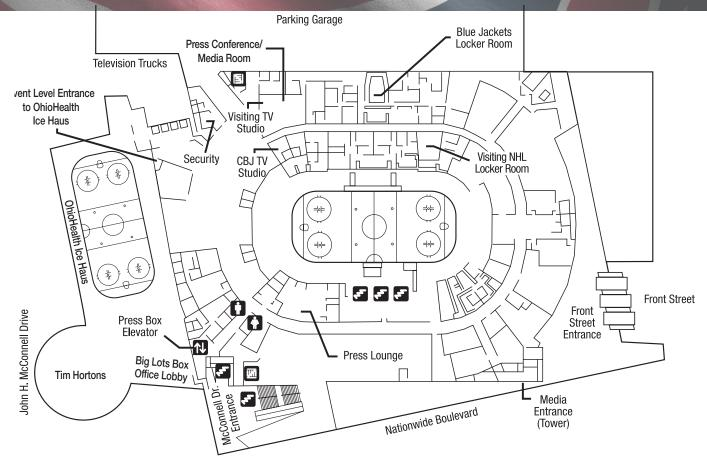
For more information on upcoming events, concerts, conventions and more hosted by Nationwide Arena, visit NationwideArena.com, "like" us at Facebook.com/NationwideArenaColumbus, or follow along on Twitter (@NationwideArena) and Instagram (@NationwideArena).







ARENA MAP & DIRECTIONS



DIRECTIONS TO NATIONWIDE ARENA AND OHIOHEALTH ICE HAUS

Nationwide Arena is located at 200 West Nationwide Blvd. on the north side of downtown Columbus.

FROM NORTH (ON I-71)

South on I-71 to I-670 West. Exit at Neil Avenue. Turn left at intersection onto Neil Avenue. Proceed to the signed event parking entrances. -or- South on I-71 to I-670 West. Exit onto N. Third St. Turn right onto Chestnut Street. Proceed to the signed event parking entrances on Chestnut Street.

FROM NORTH (ON OH-315)

South on OH-315 to I-670 East. Exit at Neil Avenue. Turn right at intersection onto Neil Avenue. Turn left onto Nationwide Blvd. Proceed to the signed event parking entrances.

FROM SOUTH (ON I-71)

North on I-71. Exit at Front St. (#100A). Turn left at intersection onto Front Street. Proceed North on Front Street to signed event parking entrances near Front Street and Nationwide Blvd.

FROM EAST (ON I-70)

West on I-70. Get off at Downtown exit. Continue onto Mound Street to Front Street. Turn right onto Front Street. Proceed North on Front Street to signed event parking entrances near Front Street and Nationwide Blvd.

FROM EAST (ON I-670)

West on I-670. Exit at Neil Avenue. Turn left at intersection onto Neil Avenue. Proceed to the signed event parking entrances.

FROM WEST (ON I-70)

East on I-70 to I-670 East. Exit at Neil Avenue. Turn right at intersection onto Neil Avenue. Turn left onto Nationwide Blvd. Proceed to the signed event parking entrances. -or- East on I-70 to OH-315 North to I-670 East. Exit at Neil Avenue. Turn right at intersection onto Neil Avenue. Turn left onto Nationwide Blvd. Proceed to the signed event parking entrances.

FROM WEST (ON I-670)

East on I-670. Exit onto Neil Avenue. Turn right at intersection onto Neil Avenue. Turn left onto Nationwide Blvd. Proceed to the signed event parking entrances.

TELEVISION & RADIO


BLUE JACKETS ON FOX SPORTS OHIO

FOX Sports Ohio has been the television home of Blue Jackets hockey since the inaugural 2000-01 season and its Emmy-winning coverage will feature 80 regular season games during the 2019-20 season. The FOX Sports Ohio/Blue Jackets broadcast team features play-by-play announcer Jeff Rimer, color analyst Jody Shelley, contributor and host Jean-Luc Grand-Pierre, host Brian Giesenschlag and rink side reporter Dave Maetzold.

FOX Sports Ohio brings the excitement of the NHL to over 5.2 million homes across Ohio, as well as parts of Kentucky and West Virginia. The network will air 39 home games and 41 away contests during the 2019-20

campaign with NBC Sports Network set to televise the November 27th encounter against the Philadelphia Flyers and February 10 contest against the Tampa Bay Lightning live to a national audience from Nationwide Arena

Throughout the season, live game night coverage on FOX Sports Ohio begins with *Blue Jackets Live*, a 30-minute pre-game show featuring highlights, player interviews and analysis. Coverage continues after the game with the post-game edition of *Blue Jackets Live*, presented by IGS Energy. The pre- and post-game shows will be hosted by Brian Giesenschlag and former CBJ defenseman Jean-Luc Grand-Pierre.



JEFF RIMER Television Play-by-Play

Jeff Rimer is the play-by-play announcer for Columbus Blue Jackets hockey on FOX Sports Ohio and has enjoyed a broadcasting career that spans over four decades. He has spent the past 29 years calling play-by-play action on television for the Blue Jackets, Florida Panthers and Washington Capitals

and called his 2,000th NHL game on Mar. 11, 2017 at Buffalo.

The Toronto, Ontario native began his career with CFAC-Radio in Calgary and then spent over four years working for the Canadian Broadcast Company, including serving as the network's gymnastics commentator during the 1976 Summer Olympic Games in Montreal. He also served as the sports director at CFCF-Radio in Montreal for eight years during which time he hosted Montreal Canadiens pre- and post-game shows.

Rimer moved to the Baltimore-area in 1984 as game host for the

Capitals on Home Team Sports (HTS) and WDCA-TV and took over play-by-play duties in 1990. He also served as the sports director at WBAL-Radio in Baltimore, hosting pre- and post-game shows for Orioles baseball, co-hosted syndicated college basketball shows with Billy Packer and Maryland Head Coach Gary Williams and was a sideline reporter for Maryland Terrapins football. He was awarded a regional Emmy Award for his play-by-play work and won a United Press International National Broadcasting Award for his work at WBAL.

In 1993-94, Rimer was the play-by-play voice of the Capitals and the expansion Florida Panthers before taking over full-time in Florida the following season. He would spend 11 seasons with the Panthers before joining the Blue Jackets and FOX Sports Ohio prior to the 2005-06 campaign.

Rimer and his wife, Ferrel, are the parents of son, Josh, and daughter, Kylie. The couple has three grandchildren.



JODY SHELLEY Television Analyst

Former Columbus Blue Jackets forward Jody Shelley rejoined the organization in August 2013 when he was named a broadcast associate and team ambassador. He began serving as the club's television color analyst on FOX Sports Ohio in 2014-15. In addition to his broadcast duties, the Columbus fan

favorite is also actively engaged in various business and community initiatives for the organization, including leading the organization's alumni group.

In addition to his duties on FOX Sports Ohio, Shelley is featured on Jackets TV on BlueJackets.com and co-hosts "The Inside Edge" with club radio play-by-play announcer Bob McElligott, a weekly radio show on the Blue Jackets Radio Network and flagship station Sports Radio 97.1 The Fan.

Shelley, who retired in 2013 after a career that spanned 16 years and over 600 NHL games, was signed by the Blue Jackets as a free agent on Jan. 31, 2001 and made his NHL debut with the club against the Pittsburgh Penguins on Feb. 17, 2001. He went on to appear in 380 games with the club, registering 11 goals and 18 assists for 29 points with 1,025 penalty minutes. He led the Blue Jackets in penalty minutes four times (2001-06) and owns the club record for penalty minutes in a season

with 249 PIM in 2002-03. Through the 2018-19 campaign, Shelley sits second on the club's all-time list in penalty minutes. He was also an active participant in the club's community initiatives through the Columbus Blue Jackets Foundation and received the team's Community Service Award for the 2006-07 season.

After leaving Columbus in January 2008, Shelley spent parts of three seasons with the San Jose Sharks. He then joined the New York Rangers during the 2009-10 season before spending his final three campaigns with the Philadelphia Flyers. He wrapped up his NHL career with 18-36-54 and 1,538 penalty minutes in 627 games. He also appeared in nine Stanley Cup Playoff games with San Jose and Philadelphia.

Prior to turning professional, he spent three seasons with the Halifax Mooseheads of the Quebec Major Junior Hockey League. He tallied 48-50-98 and 933 penalty minutes in 181 games from 1994-97 and had his number 25 retired by the club. He began the 1997-98 season at Dalhousie University before making his pro debut with the American Hockey League's Saint John Flames that same year.

Shelley was born on February 7, 1976 in Thompson, Manitoba and raised in Yarmouth, Nova Scotia. He and his wife, Mandy, are the parents of a son, Owen, and daughter, Evelyn. The family resides in Powell.

TELEVISION & RADIO



JEAN-LUC GRAND-PIERRE

Pre- and Post-Game TV Analyst

Original Blue Jacket Jean-Luc Grand-Pierre rejoined the organization as a studio analyst for the club's broadcast team on FOX Sports Ohio on September 3, 2019. He joins Brian Giesenschlag on Blue Jackets Live pre- and post-game shows and intermissions during games televised by the network.

Grand-Pierre, who has been a contributor on Blue Jackets radio broadcasts during the past three Stanley Cup Playoffs, was a member of the Blue Jackets' inaugural team in 2000-01. He appeared in 202 games with the club, registering four goals and 10 assists for 14 points with 239 penalty minutes between 2000-04. He tallied 7-13-20 and 311 penalty

minutes in 269 career NHL games with Columbus, Buffalo, Atlanta and Washington and went on to play professionally in Sweden, Finland and Germany before retiring in 2013.

A native of Montreal, Quebec, Grand-Pierre was a seventh-round pick of the St. Louis Blues in the 1995 NHL Draft. He played for Beauport and Val-d'Or in the Quebec Major Junior Hockey League before making his professional debut with the American Hockey League's Rochester Americans in 1997-98 and appearing in his first NHL game with the Sabres the following season. He was acquired by Columbus in a trade with Buffalo on June 23, 2000.

He and his wife, Jennifer, are the parents of a daughter, Darby, and son, Dennyn. The family resides in New Albany.

EL DORADO GAMING SCIOTO DOWNS BLUE JACKETS RADIO NETWORK

Fans can catch all the action of Blue Jackets hockey on the El Dorado Gaming Scioto Downs Blue Jackets Radio Network, which boasts 44 stations across Ohio and West Virginia. The network, with Bob McElligott calling the play-by-play action, will carry all games on flagship stations Sports Radio 97.1 The Fan (WBNS-FM) or CD 102.5FM (WWCD-FM). Fans can also access the radio broadcast via the team website (BlueJackets. com) and the mobile app.

Fans can also tune in via the Blue Jackets Radio Network affiliates – WATH- AM 970/FM 97.1 Athens/Nelsonville; WBLL- AM 1390/FM 106.9 Bellefontaine/Urbana; WING- AM 1410 Dayon; WJAW- FM 100.9 McConnelsville; WMOA- AM 1490 Marietta; WMRN- AM 1490 Marion; WLOH- AM 1320/FM 99.3 Lancaster/Logan; WEOL- AM 930 Elyria; WFIN-

AM 1330/FM 95.5 Findlay/Bowling Green; WBEX- AM 1490/FM 92.7 Chillicothe/Frankfort; WCHO- AM 1250 Washington Court House; WILE-AM 1270/FM 107.9 Cambridge/Zanesville; WNXT- AM 1260 Portsmouth/ Wheelersburg; WMPO- AM 1390/FM 103.7 Middleport/Pomeroy; WMOH-AM 1450 Hamilton; WARF- AM 1350 Akron; WINT- AM 1330/FM 92.1 Willoughby/Ashtabula; WCIT- AM 940 Lima; WTCR- AM 1420 Huntington, WV; WIRO- AM 1230 Ironton; WWOW- AM 1360 Conneaut; WMOV-AM 1360/FM 93.5 Ravenswood/Ripley, WV; WDLR- AM 1550/FM 92.9 Delaware/Marysville; WKKI- FM 94.3 Celina; WFOB- AM 1430, WBVI- FM 96.7 Fostoria; WSRW- AM 1590/FM 101.5 Hillsboro/Wilmington; WSAI- AM 1360 Cincinnati, WNCO-AM 1340 Ashland/Mansfield and WBNS- FM 95.3 Kenton.



BOB McELLIGOTT
Radio Play-by-Play

Bob McElligott joined the Columbus Blue Jackets broadcast team as radio broadcaster in August of 2009 and assumed play-by-play duties prior to the 2013-14 season. In addition to describing the action of all 82 regular season games, as well as playoff contests, Bob hosts #CBJin30, a podcast that airs through-

out the season. The podcast can be found at bluejackets.com, the CBJ mobile app, iTunes, Google Play and Soundcloud. McElligott also teams up with TV color analyst Jody Shelley to bring you The Inside Edge at 7:00 p.m. Wednesday nights on 97.1 The Fan, flagship station of the Blue Jackets Radio Network. He also hosts features on Jackets TV, available at bluejackets.com and the CBJ mobile app.

Before moving to Columbus, McElligott spent ten seasons serving as the broadcaster for the Syracuse Crunch, the Blue Jackets' American Hockey League affiliate at the time. In addition to calling the action on radio and television for the Crunch, he produced a regular Crunch feature for the Blue Jackets Radio Network and called play-by-play action during

several Blue Jackets games as a fill in.

Beyond his work with the AHL club, the Somerset, Pennsylvania native has been the radio and television voice of the Syracuse Chiefs of the International Baseball League. McElligott has called football, basketball, hockey and lacrosse at both the collegiate and high school levels for Spectrum and ESPN3.com. He has also hosted talk shows and provided morning and afternoon sports updates at WSYR in Syracuse.

McElligott began his career in professional sports as the mascot for the Johnstown (PA) Chiefs of the ECHL. He later served as the radio voice of the team. McElligott has also called Single-A baseball in Kinston (NC), Wilmington (DE), Prince William (VA) and Salem (VA), all members of the Carolina League.

Outside of the Blue Jackets, McElligott helps as a consultant to students in the video production program at Bishop Hartley High School. He also works with students on internet broadcasts of Hartley football and baseball games.

He and his wife, Kathy, are the parents of sons, Matthew and Braden.

I CANNON

Nationwide is proud to make some noise for the Columbus Blue Jackets.





CHAMPIONSHIP PARTNER

PLAYERS



ORGANIZATIONAL BREAKDOWN

	DRAFT (RD/PICK)		FREE AGENT (SIGNED)	TRAD	DE/WAIVERS (TEAM/DATE)
2008	Cam Atkinson (6th/157th)	2008		2008	
2009	David Savard (4th/94th)	2009		2009	
2010		2010		2010	
2011	Boone Jenner (2nd/37th) Lukas Sedlak (6th/158th)	2011		2011	
2012	Ryan Murray (1st/2nd) Joonas Korpisalo (3rd/62nd) Josh Anderson (4th/95th) Daniel Zaar (6th/152nd)	2012		2012	Nick Foligno (OTT/July 1) Brandon Dubinsky (NYR/July 23)
2013	Alexander Wennberg (1st/14th) Oliver Bjorkstrand (3rd/89th)	2013		2013	
2014	Sonny Milano (1st/16th) Ryan Collins (2nd/47th) Elvis Merzlikins (3rd/76th)	2014		2014	
2015	Zach Werenski (1st/8th) Gabriel Carlsson (1st/29th) Paul Bittner (2nd/38th) Kevin Stenlund (2nd/58th) Vladislav Gavrikov (6th/159th) Markus Nutivaara (7th/189th)	2015	Markus Hannikainen (Apr. 20) * Dean Kukan (June 1) * Kole Sherwood (July 7) *	2015	
2016	Pierre-Luc Dubois (1st/3rd) Andrew Peeke (2nd/34th) Peter Thome (6th/155th) Calvin Thurkauf (7th/185th)	2016	Justin Scott (Apr. 15) *	2016	Seth Jones (NSH/Jan. 6) Scott Harrington (TOR/June 25)
2017	Alexandre Texier (2nd/45th) Daniil Tarasov (3rd/86th) Emil Bemstrom (4th/117th) Kale Howarth (5th/148th) Carson Meyer (6th/179th) Robbie Stucker (7th/210th)	2017	Matiss Kivlenieks (May 25) * Doyle Somerby (Aug. 22) * Maxime Fortier (Nov. 5) *	2017	Zac Dalpe (MIN/Feb. 27) ^
2018	Liam Foudy (1st/18th) Kirill Marchenko (2nd/49th) Marcus Karlberg (3rd/80th) Tim Berni (6th/159th) Veini Vehvilainen (6th/173rd) Trey Fix-Wolansky (7th/204th)	2018	Nathan Gerbe (Jan. 24) Eric Robinson (Mar. 26) * Riley Nash (July 1) Dillon Simpson (July 1) Adam Clendening (July 1) Michael Prapavessis (Sept. 27) *	2018	Ryan MacInnis (July 18)
2019	Eric Hjorth (4th/104th) Dmitri Voronkov (4th/114th) Tyler Angle (7th/212th)	2019	Jakob Lilja (June 15) * Gustav Nyquist (July 1) Marko Dano (Aug. 8)	2019	

SUMMARY OF ACQUISITIONS

Players selected in NHL Draft: 38
Players acquired via trades: 5
Players signed as free agents: 15
Players acquired by waivers: 1

^{*} Signed Entry Level Contract

[^] Waivers

ORGANIZATIONAL ROSTER

CRGANIZATIONAL ROSTER

Forv	wards	Ht.	Wt.	DOB	Birthplace	Shoots	'18-19 Club	League	GP	G	Α	Pts.	+/-	PIM
77	Anderson, Josh	6-3	222	5-7-94	Burlington, Ontario	R	COLUMBUS	NHL	82	27	20	47	25	60
39	Angle, Tyler	5-10	172	9-30-00	Niagara Falls, Ontario	Ĺ	Windsor	OHL	58	20	24	44	-11	34
13	Atkinson, Cam	5-8	175	6-5-89	Riverside, Connecticut	R	COLUMBUS	NHL	80	41	28	69	3	20
52	Bemstrom, Emil	6-0	190	6-1-99	Nykoping, Sweden	R	Djurgardens IF	SHL	47	23	12	35	10	8
57	Bittner, Paul	6-4	206	11-4-96	Crookston, Minnesota	Ĺ	Cleveland	AHL	50	9	22	31	9	21
28	Bjorkstrand, Oliver	6-0	177	4-10-95	Herning, Denmark	R	COLUMBUS	NHL	77	23	13	36	8	8
29	Dalpe, Zac	6-2	197	11-1-89	Paris, Ontario	R	COLUMBUS	NHL	1	0	1	1	0	0
۷,	Datpe, Zac	0 2	177	11 1 07	Turis, Ortario		Cleveland	AHL	55	33	22	55	17	43
56	Dano, Marko	5-11	201	11-30-94	Eisenstadt, Austria	L	Colorado	NHL	8	0	0	0	-1	7
30	Dallo, Marko	J-11	201	11-30-74	Lisenstaut, Austria	_	Manitoba	AHL	51	12	18	30	-6	, 75
17	Dubinsky, Brandon	6-2	208	4-29-86	Anchorage, Alaska	L	COLUMBUS	NHL	61	6	8	14	-16	36
18	Dubois, Pierre-Luc	6-3	218	6-24-98	Ste-Agathe-des-Monts, Quebec	Ĺ	COLUMBUS	NHL	82	27	34	61	16	64
64	Fix-Wolansky, Trey	5-7	178	5-24-76	Edmonton, Alberta	R		WHL	65	37	65	102	36	52
71	Foligno, Nick	6-0	208	10-31-87	Buffalo, New York	L	Edmonton COLUMBUS	NHL	73	17	18	35	12	44
	3 ,		179		*	R			73 20	17	4	აა 5		
36	Fortier, Maxime	5-10	1/9	12-15-97	Montreal, Quebec	ĸ	Cleveland	AHL		1 12		25	-2 3	2
10	Front Disco	, ,	100	0 / 00	Tamanda Quitania		Jacksonville	ECHL	24		13			4
19	Foudy, Liam	6-2	182	2-4-00	Toronto, Ontario	L	London	OHL	62	36	32	68	39	32
24	Gerbe, Nathan	5-4	169	7-24-87	Oxford, Michigan	L	Cleveland	AHL	41	10	22	32	-1	40
37	Hannikainen, Markus	6-1	200	3-26-93	Helsinki, Finland	L	COLUMBUS	NHL	44	4	3	7	-5	2
47	Howarth, Kale	6-4	205	6-10-97	Red Deer, Alberta	L	Connecticut	H-East	32	5	6	11	-10	31
38	Jenner, Boone	6-2	208	6-15-93	Dorchester, Ontario	L	COLUMBUS	NHL	77	16	22	38	6	42
62	Karlberg, Marcus	5-7	165	1-23-00	Leksand, Sweden	R		lsvenskan	44	4	7	11	2	10
							Leksands IF J20 S		13	4	8	12	0	22
15	Lilja, Jakob	6-1	196	7-23-93	Malmo, Sweden	R	Djurgardens IF	SHL	52	12	25	37	3	18
49	MacInnis, Ryan	6-4	200	2-14-96	St. Louis, Missouri	L	Cleveland	AHL	71	4	20	24	2	39
	Marchenko, Kirill	6-3	187	6-21-00	Barnaul, Russia	R	St. Petersburg	KHL	1	0	0	0	0	0
							Neva	VHL	23	2	1	3	-3	4
							1946 St. Petersburg		15	6	13	19	13	4
							Varyagi im.	MHL	5	2	2	4	1	4
86	Meyer, Carson	5-11	185	8-18-97	Powell, Ohio	R	Ohio St.	Big Ten	36	9	13	22	4	26
22	Milano, Sonny	6-0	194	5-12-96	Massapequa, New York	L	COLUMBUS	NHL	8	1	0	1	0	0
							Cleveland	AHL	27	11	13	24	-14	22
20	Nash, Riley	6-2	185	5-9-89	Consort, Alberta	R	COLUMBUS	NHL	78	3	9	12	-8	19
14	Nyquist, Gus	5-11	179	9-1-89	Halmstad, Sweden	L	DETROIT	NHL	62	16	33	49	0	8
							SAN JOSE	NHL	19	6	5	11	1	4
50	Robinson, Eric	6-2	197	6-14-95	Bellmawr, New Jersey	L	COLUMBUS	NHL	13	0	0	0	-4	0
							Cleveland	AHL	45	12	12	24	3	15
67	Scott, Justin	6-1	195	8-13-95	Burlington, Ontario	L	Cleveland	AHL	67	13	11	24	4	61
45	Sedlak, Lukas	6-0	205	2-25-93	Ceske Budejovice, Czech Republic	L	COLUMBUS	NHL	47	4	2	6	-5	10
88	Sherwood, Kole	6-1	212	1-22-97	New Albany, Ohio	R	COLUMBUS	NHL	2	0	0	0	0	0
					•		Cleveland	AHL	56	16	9	25	1	71
							Jacksonville	ECHL	3	1	0	1	2	4
11	Stenlund, Kevin	6-4	209	9-20-96	Huddinge, Sweden	R	COLUMBUS	NHL	4	0	0	0	0	4
					g.,		Cleveland	AHL	59	15	10	25	-17	12
42	Texier, Alexandre	6-1	192	9-13-99	Grenoble, France	L	KalPa	Liiga	55	14	27	41	-11	36
7-	rexier, Alexandre	٠.	.,_	, 10 ,,	or enoble, i runee	_	COLUMBUS	NHL	2	1	0	1	3	0
							Cleveland	AHL	7	5	2	7	6	4
48	Thurkauf, Calvin	6-2	204	6-27-97	Zug, Switzerland	L	Cleveland	AHL	26	2	0	2	-4	24
40	Voronkov, Dmitri	6-3	183	9-10-00	Angarsk, Russia	Ĺ	Ak Bars Kazan	KHL	3	0	0	0	0	0
	TOTOTIKOV, DITIILIT	0-3	100	7-10-00	Aligai ak, Kuaald	_	Bars Kazan	VHL	50	7	7	14	-3	49
							Irbis Kzan	MHL	3	1	1	2	-3 0	33
10	Wennberg, Alexander	6-2	197	9-22-94	Stockholm, Sweden	L	COLUMBUS	NHL	ა 75	2	23	25	-1	33 12
	•	6-∠ 5-11	177	9-22-94 4-24-94	•	R			75 50	13	23	25 35	- I 7	16
63	Zaar, Daniel	5-11	1//	4-24-74	Helsingborg, Sweden	r(Rogle BK	SHL	50	13	22	33	,	10

PRONUNCIATION GUIDE

Josh Anderson
Cam Atkinson
Emil Bemstrom
Oliver Bjorkstrand
Marko Dano
Brandon Dubinsky
Pierre- Luc Dubois
Trey Fix-Wolansky
Nick Foligno
Maxime Fortier
Liam Foudy
Nathan Gerbe
Markus Hannikainen

AN-duhr-suhn
AT-kihn-suhn
eh-MIHL BEHM-struhm
bih-YOHRK-strand
DA-noh
doo-BIHN-skee
PEE-aihr-LEWK doo-BWAH
FIX-wuhl-AN-skee
foh-LEE-noh
max-EEHM FOHR-tyay
FOO-dee
GUHR-bee
hah-nih-KIGH-nehn

Kale Howarth Boone Jenner Jakob Lilja Kirill Marchenko Sonny Milano Gustav Nyquist Lukas Sedlak Kole Sherwood Kevin Stenlund Calvin Thurkauf Dmitri Voronkov Alexander Wennberg Daniel Zaar

HOW-wuhrth
JEH-nehr
JAY-kuhb LIHL-yuh
MAHR-chehn-koh
mih-LA-noh
NIGH-qwihst
SED-lak
SHUHR-wud
STEHN-luhnd
TUHR-KAWF
voh-rawn-KAHV
WEHN-buhrg
ZAHR

ORGANIZATIONAL ROST

ORGANIZATIONAL ROSTER

Def	ense	Ht.	Wt.	DOB	Birthplace	Shoots	'18-19 Club	League	GP	G	Α	Pts.	+/-	PIM
75	Berni, Tim	5-11	174	2-11-00	Mannedorf, Switzerland	L	ZSC Lions	Swiss-A	41	1	7	8	-11	8
							GC Kusnacht	Swiss-B	3	1	0	1	-1	0
53	Carlsson, Gabriel	6-5	192	1-2-97	Orebro, Sweden	L	COLUMBUS	NHL	1	0	0	0	-1	2
							Cleveland	AHL	67	2	10	12	1	14
6	Clendening, Adam	6-0	189	10-26-92	Niagara Falls, New York	R	COLUMBUS	NHL	4	0	0	0	1	0
	3,				,		Cleveland	AHL	45	4	33	37	18	98
59	Collins, Ryan	6-5	213	5-6-96	Bloomington, Minnesota	R	Cleveland	AHL	60	3	6	9	-3	32
44	Gavrikov, Vladislav	6-3	213	11-21-95	Yaroslavl. Russia	L	St. Petersburg	KHL	60	5	10	15	48	10
4	Harrington, Scott	6-2	204	3-10-93	Kingston, Ontario	L	COLUMBUS	NHL	73	2	15	17	6	23
45	Hjorth, Eric	6-3	193	1-8-01	Gothenburg, Sweden	R	Linkoping J20	SuperElit	1	0	0	0	-2	2
	•				3,		Linkoping J18 J	18 Allsvenskan	3	3	3	6	5	0
3	Jones, Seth	6-4	209	10-3-94	Arlington, Texas	R	COLUMBUS	NHL	75	9	37	46	1	28
46	Kukan, Dean	6-2	192	7-8-93	Volketswil, Switzerland	L	COLUMBUS	NHL	25	0	5	5	6	6
							Cleveland	AHL	5	1	1	2	0	0
27	Murray, Ryan	6-1	206	9-27-93	Regina, Saskatchewan	L	COLUMBUS	NHL	56	1	28	29	20	10
65	Nutivaara, Markus	6-1	187	6-6-94	Oulu, Finland	L	COLUMBUS	NHL	80	5	16	21	3	6
85	Prapavessis, Michael	6-1	183	1-7-96	Oakville, Ontario	L	Cleveland	AHL	26	1	5	6	-3	6
2	Peeke, Andrew	6-3	194	3-17-98	Parkland, Florida	R	Notre Dame	Big Ten	40	3	21	24	-2	24
58	Savard, David	6-2	229	10-22-90	St. Hyacinthe, Quebec	R	COLUMBUS	ŇHL	82	8	16	24	19	36
79	Simpson, Dillon	6-2	191	2-10-93	Edmonton, Alberta	L	Cleveland	AHL	75	3	14	17	-3	16
33	Somerby, Doyle	6-6	222	7-4-94	Marblehead, Massachusetts	L	Cleveland	AHL	66	8	12	20	15	37
78	Stucker, Robbie	6-4	180	9-30-98	St. Paul, Minnesota	R	Minnesota	Big Ten	21	0	3	3	2	6
8	Werenski, Zach	6-2	212	7-19-97	Grosse Pointe, Michigan	L	COLUMBUS	NHL	82	11	33	44	-12	18
Goo	ltenders	Ht.	Wt.	DOB	Birthplace	Catches	'18-19 Club	League	GP	MIN	VA/ 1	OT/T	GAA	SV%
80	Kivlenieks, Matiss	6-2	178	8-26-96	Riga, Latvia	L	Cleveland	AHL	14	711		. -01/1 -4-1	3.71	.873
80	KIVIEIIIEKS, Maliss	0-2	170	0-20-70	Riga, Latvia	L	Kalamazoo	ECHL	8	420		-3-0	2.71	.923
70	Korpisalo, Joonas	6-3	191	4-28-94	Pori, Finland		COLUMBUS	NHL	o 27	1,361		-7-3	2.71	.923 .897
70 90	Merzlikins. Elvis	6-3	181	4-20-74 4-13-96	Riga, Latvia	-		Swiss-A	43	2.559		-7-3 -18-9	2.44	.921
30		6-3 6-4	181	3-27-99	3 ,	-	Lugano Salavat Yulaev	KHL	43 2	2,337 84		· 10-7 ·1-1	2.44	.917
30	Tarasov, Daniil	0-4	101	3-27-77	Novokuznetsk, Russia	L	Toros Neftekam			• •	-	-6-2		.928
41	Thome, Peter	6-4	202	5-24-97	Minneapolis, Minnesota		North Dakota	NCHC	25 14	1,404 726		-6-∠ -7-0	1.71 2.73	.928 .880
31	Vehvilainen, Veini	6-4 6-0	181	2-13-97	Jyväskylä, Finland	L	Kärpät	Liiga	38	2,290		-7-u -8-5	1.58	.933
31	venvitanien, venil	0-0	101	2-13-7/	Jyvaskyla, Fililaliu	L	rvai har	Liiya	30	2,270	25	-0-0	1.50	.733

PRONUNCIATION GUIDE

Tim Berni Adam Clendening Vladislav Gavrikov Eric Hjorth Matiss Kivlenieks Joonas Korpisalo Dean Kukan Elvis Merzlikins Ryan Murray

TIHM buhrn-EE klehn-DEHN-ihng vla-dih-SLAV GAV-rih-kawv Johrth ma-TEES kiv-LEN-icks YOH-nuhs kohr-pih-SAL-oh KOO-kahn EHL-vihs muhrz-lih-kihns MUHR-ree Markus Nutivaara Michael Prapavessis David Savard Doyle Somerby Daniil Tarasov Peter Thome Veini Vehvilainen Zach Werenski noo-tih-VAH-ruh prap-uh-VEHS-sihs suh-VAHRD DOIL SUH-muhr-bee DAN-ihl TAIR-ah-sawv TOH-mee VEE-eh-nee veh-vih-LIE-nihn wuh-REHN-skee



JOSH ANDERSON

Position: **RIGHT WING** Shot: **RIGHT** Birthplace: **OAKVILLE, ONTARIO**

Ht.: 6'3" Wt.: 222 Born: MAY 7, 1994

Resides: TORONTO, ONTARIO

SINGLE SEASON HIGHS

GP:	82, 2018-19
G:	27, 2018-19
A:	20, 2018-19
PTS:	47, 2018-19
+/-:	25, 2018-19
PIM:	89, 2016-17
PPG:	3, 2018-19
SHG:	2, 2018-19
GWG:	5 (2x), 2018-19
S:	230, 2018-19
S%:	14.3, 2016-17
TOI:	18:02, 2017-18
Hits:	214, 2018-19
BkS:	40 (2x), 2018-19
Multi-G GP:	2 (2x), 2018-19
Multi-A GP:	1 (3x), 2018-19
Multi-Pt GP:	7, 2018-19

GAME HIGHS

G:	2 (5x), Mar. 24, 2019 at VAN
A:	3, Mar. 12, 2019 vs. BOS
PTS:	4, Mar. 12, 2019 vs. BOS
PIM:	7 (5x), Dec. 31, 2018 vs. OTT
+/-:	4 (3x), Mar. 31, 2019 at BUF
S:	8, Feb. 14, 2018 at TOR
TOI:	22:48, Jan. 8, 2018 at TOR
Hits:	8 (2x), Nov. 1, 2018 at SJS
BkS:	4 (2x), Jan. 7, 2018 vs. FLA
G Streak:	3, Feb. 5-9, 2019 (3-1-4)
A Streak:	2 (4x), Jan. 13-15, 2019 (0-2-2)
Pt Streak:	5, Nov. 22- Dec. 1, 2017 (3-4-7)
GP Streak:	84, Apr. 5, 2018-current

PENALTY SHOTS - 1

Date	Opp.	Goalie (Result)
Nov. 11, 2017	at DET	Howard (No Goal)

CAREER HIGHLIGHTS

Multi-G GP:	5x, Mar. 24, 2019 at VAN (2-1-3)
Multi-A GP:	3x, Mar. 12, 2019 vs. BOS (1-3-4)
Multi-Pt GP	15x, Mar. 24, 2019 at VAN (2-1-3)
3-PT GP:	4x, Mar. 24, 2019 at VAN (2-1-3)
4+ PT GP:	1x, Mar. 12, 2019 vs. BOS (1-3-4)
OTG	2x, Nov. 22, 2017 vs. CGY (2:02)

MILESTONES

1st GP:	Jan. 16, 2015 vs. NYR
1st G:	Jan. 9, 2016 vs. CAR
1st A:	Jan. 29, 2015 at FLA
100th GP:	Oct. 17, 2017 at WPG
200th GP:	Jan. 5, 2019 at FLA
100th Pt:	Mar. 9, 2019 vs. PIT (assist)

HAT TRICKS - 0

Date	Орр.	Goalie
------	------	--------

	G	S	S%	GDG
2018-19	0	0	0.0	0
CAREER	1	1	100.0	1



VS. THE NHL										
TEAM	GP	G	Α	PTS	PIM					
ANAHEIM	5	1	2	3	9					
ARIZONA	6	2	1	3	6					
BOSTON	9	2	7	9	13					
BUFFALO	8	2	3	5	6					
CALGARY	6	2	1	3	4					
CAROLINA	14	4	1	5	4					
CHICAGO	5	2	0	2	0					
COLORADO	6	2	0	2	0					
COLUMBUS	0	0	0	0	0					
DALAS	6	1	0	1	9					
DETROIT	7	3	1	4	4					
EDMONTON	5	0	1	1	0					
FLORIDA	9	5	2	7	6					
LOS ANGELES	5	1	2	3	11					
MINNESOTA	7	1	0	1	7					
MONTREAL	8	4	3	7	4					
NASHVILLE	7	1	2	3	6					
NEW JERSEY	10	1	1	2	2					
NY ISLANDERS	12	6	1	7	6					
NY RANGERS	13	2	3	5	12					
OTTAWA	9	3	2	5	11					
PHILADELPHIA	11	1	1	2	15					
PITTSBURGH	12	0	4	4	4					
SAN JOSE	6	2	2	4	0					
ST. LOUIS	5	2	1	3	10					
TAMPA BAY	9	4	2	6	13					
TORONTO	11	4	0	4	8					
VANCOUVER	5	2	1	3	2					
VEGAS	3	2	1	3	2					
WASHINGTON	15	0	1	1	17					
WINNPIEG	7	2	1_	3	4					
TOTAL:	241	64	47	111	195					

CAREE	R RECO		REGULAR SEASON											PLAYOFFS					
Year	Team	League	GP	TOI	G	Α	PTS	+/-	PIM	PP	SH	GW	S	S %	GP	G	Α	PTS	PIM
2010-11	Burlington	SCTA	58	n/a	41	35	76	n/a											
	Burlington	OJHL	4	n/a	0	2	2	n/a	0	0	0	0	n/a	n/a	1	0	0	0	0
2011-12	London	OHL	64	n/a	12	10	22	17	34	0	0	2	n/a	n/a	19	2	3	5	4
2012-13	London	OHL	68	n/a	23	26	49	10	77	5	2	4	n/a	n/a	19	1	2	3	23
2013-14	London	OHL	59	n/a	27	25	52	31	81	11	3	1	n/a	n/a	9	5	4	9	14
2014-15	Columbus	NHL	6	13:27	0	1	1	-1	2	0	0	0	10	0.0					
	Springfield	AHL	52	n/a	7	10	17	1	76	1	1	1	79	8.9					
2015-16	Columbus	NHL	12	10:42	1	3	4	0	2	0	0	0	11	9.1					
	Lake Erie	AHL	58	n/a	18	21	39	14	108	2	2	3	140	15.0	15	7	5	12	24
2016-17	Columbus	NHL	78	12:01	17	12	29	12	89	0	0	3	119	14.3	5	1	1	2	2
2017-18	Columbus	NHL	63	18:02	19	11	30	-1	42	1	0	5	188	10.1	6	1	2	3	21
	Cleveland	AHL	1	n/a	0	0	0	-2	0	0	0	0	7	0.0					
2018-19	Columbus	NHL	82	17:01	27	20	47	25	60	3	2	5	230	11.7	10	1	2	3	22
CBJ/NHL To	tals		241	15:16	64	47	111	35	195	4	2	13	558	11.5	21	3	5	8	23
AHL Totals			111	•••	25	31	56	15	184	3	3	4	226	11.1	15	7	5	12	45
OHL Totals			191	•••	62	61	123	58	192	16	5	7	•••	•••	47	8	9	17	41

77 ANDERSON

2018-19 SEASON

- Set career highs in goals, assists, points and hits (214) with 27-20-47 while playing in all 82 contests
- Led the team with a +25 plus/minus rating, ranking sixth-T among NHL forwards in 2018-19 and second all-time among CBJ players
- Led the team in hits with 214, collecting hits in 76 of 80 games
- Registered 4-6-10 in eight contests from Mar. 9-24
- Set single-game career highs in assists and points (1-3-4) on Mar. 12 vs. Boston
- Recorded 7-5-12 and three game-winning goals in 13 games from Jan. 29-Feb. 23

CAREER HIGHLIGHTS

- Set then-career highs in goals, points and shots (188) with 19-11-30 in 2017-18, finishing tied for the lead on the club in game-winning goals (five) and fifth in goals
- Tallied 3-4-7 during a career-best five-game point streak from Nov. 22-Dec. 1, 2017
- Finished second on the Jackets in shooting percentage (14.3) and third in even strength goals (17) in 2016-17
- Posted his first career multi-goal/multi-point game with 2-1-3 on Nov. 4, 2016 vs. Montreal
- Collected 1-3-4 in 12 games with Columbus in 2015-16, including first career NHL goal on Jan. 9, 2016 vs. Carolina (Cam Ward)
- Finished second on Lake Erie (AHL) in goals, third in penalty minutes and plus/minus rating and fourth in points with 18-21-39, 108 penalty minutes and +14 in 58 games in 2015-16
- Notched 7-5-12 in 15 games to help Lake Erie capture the 2016 Calder Cup
 Switzed up for Calverbus and Springfold (ALV) in first professional season.
- Suited up for Columbus and Springfield (AHL) in first professional season in 2014-15
- Made NHL debut on Jan. 16, 2015 vs. NY Rangers and posted first NHL point (assist) on Jan. 29, 2015 at Florida
- Tallied his first professional goal and added an assist for first multi-point game on Dec. 13, 2014 with Springfield at Norfolk (Ilya Bryzgalov)
- Made AHL debut with Springfield on Oct. 17, 2014 at Syracuse

AMATEUR CAREER

- Ranked fifth on London (OHL) in goals (27) and recorded career-high totals in goals and points (52) in 2013-14
- Recognized as the league's "hardest worker" by the OHL Western Conference Coaches Poll
- Won second-straight OHL title with Knights in 2012-13, finishing sixth on London in scoring and first-T in games played with 23-26-49 in 68 games
- Played his rookie season in the OHL with London in 2011-12, tallying five points in 19 playoff games to help the Knights capture the J. Ross Robertson Cup as OHL champions
- Finished second in the SCTA scoring race with 41-35-76 in 58 games played

INTERNATIONAL CAREER

• Represented Canada at the 2014 IIHF World Junior Championships

PERSONAL

- Nickname is "Andy"
- Started skating at 18 months old
- Would like Chris Hemsworth to play him in a movie about his life
- Favorite musical artist is Morgan Wallen and favorite actress is Jennifer Aniston
- One thing most people don't know about him is he won a Canadian national championship in baseball



- Signed a three-year contract with the Blue Jackets on Oct. 3, 2017
- Signed a three-year, entry level contract with the Jackets on Nov. 5, 2013
- Columbus' fourth round pick, 95th overall, at the 2012 NHL Draft





Position: **RIGHT WING** Shot: **RIGHT** Birthplace: RIVERSIDE, CONNECTICUT Resides: UPPER ARLINGTON, OHIO

Ht.: **5'8"** Wt.: **175** Born: JUNE 5, 1989

SINGLE SEASON HIGHS

GP:	82, 2016-17
G:	41, 2018-19
A:	28, 2018-19
PTS:	69, 2018-19
+/-:	19, 2017-18
PIM:	22 (3x), 2016-17
PPG:	10, 2016-17
SHG:	4, 2018-19
GWG:	9, 2016-17
S:	295, 2018-19
S%:	14.6, 2016-17
TOI:	19:23, 2018-19
Hits:	55 (2x), 2014-15
BkS:	40, 2015-16
Multi-G GP:	8, 2018-19
Multi-A GP:	3 (2x), 2017-18
Multi-Pt GP:	19, 2018-19

GAME HIGHS

G:	3 (6x), Dec. 4, 2018 vs. CGY
A:	4, Nov. 12, 2016 vs. STL
PTS:	4 (3x), Nov. 17, 2018 at CAR
PIM:	6, Dec. 16, 2013 vs. WPG
+/-:	5, Dec. 31, 2018 vs. OTT
S:	9 (2x), Nov. 8, 2014 vs. TBL
TOI:	24:35, Dec. 15, 2018 vs. ANA
Hits:	5, Dec. 13, 2014 vs. PIT
BkS:	4 (2x), Dec. 8, 2015 vs. LAK
G Streak:	7, Nov. 10-24, 2018 (9-4-13)
A Streak:	4, Nov. 15-19, 2018 (6-4-10)
Pt Streak:	12, Nov. 10-Dec. 6, 2018 (13-7-20)
GP Streak:	157, Oct. 22, 2015-Apr. 9, 2017

PENALTY SHOTS - 3

Date	Opp.	Goalie (Result)
Oct. 22, 2016	at DAL	Lehtonen (No Goal)
Dec. 20, 2018	vs. NJD	Blackwood (Goal)
Mar. 30, 2019	at NSH	Saros (No Goal)

CAREER HIGHLIGHTS

Multi-G GP:	29x, Mar. 30, 2019 at NSH (2-0-2)
Multi-A GP:	13x, Dec. 31, 2018 vs. OTT (1-2-3)
Multi-Pt GP:	70x, Mar. 30, 2019 at NSH (2-0-2)
3-Pt GP	12x, Dec. 31, 2018 vs. OTT (1-2-3)
4+ Pt GP:	3x, Nov. 17, 2018 at CAR (3-1-4)
OTG:	5x, Mar. 19, 2018 at BOS (2:55)

MILESTONES

1st GP:	Oct. 7, 2011 vs. NSH
1st G:	Oct. 10, 2011 vs. VAN
1st A:	Feb. 26, 2012 at PIT
100th GP:	Dec. 27, 2013 at NJD
200th GP:	Mar. 3, 2015 vs. WSH
300th GP:	Apr. 9, 2016 vs. CHI
400th GP:	Nov. 22, 2017 vs. CGY
500th GP:	Feb. 12, 2019 vs. WSH
100th G:	Dec. 20, 2016 vs. LAK
100th A:	Jan. 17, 2017 vs. CAR
100th Pt:	Mar. 13, 2015 vs. EDM (goal)
200th Pt:	Dec. 23, 2016 vs. MTL (assist)
300th Pt:	Dec. 1, 2018 at NYI (assist)

HAT TRICKS - 6

Date	Орр.	Goalie
Apr. 5, 2012	at COL	Varlamov (2, EN)
Mar. 27, 2015	at CHI	Crawford (2, EN)
Jan. 25, 2016	vs. MTL	Condon (3)
Mar. 15, 2018	at PHI	Mrazek (2, EN)
Nov. 17, 2018	at CAR	Darling (3)
Dec. 4, 2018	vs. CGY	Rittich (1), Smith (2)

	G	S	S %	GDG
2018-19	2	3	66.7	1
CAREER	15	39	38.5	8



VS. THE NHL					
TEAM	GP	G	Α	PTS	PIM
ANAHEIM	14	0	4	4	2
ARIZONA	15	2	6	8	2
BOSTON	17	2	3	5	4
BUFFALO	17	7	7	14	0
CALGARY	15	3	7	10	4
CAROLINA	25	6	10	16	8
CHICAGO	16	5	5	10	4
COLORADO	16	7	3	10	0
COLUMBUS	0	0	0	0	0
DALAS	12	4	4	8	2
DETROIT	24	13	8	21	16
EDMONTON	16	7	3	10	8
FLORIDA	17	8	7	15	12
LOS ANGELES	13	5	2	7	0
MINNESOTA	14	6	2	8	4
MONTREAL	18	6	5	11	2
NASHVILLE	16	3	4	7	4
NEW JERSEY	25	10	7	17	2
NY ISLANDERS	25	14	12	26	10
NY RANGERS	24	10	5	15	0
OTTAWA	17	10	7	17	6
PHILADELPHIA	26	13	3	16	10
PITTSBURGH	25	9	3	12	8
SAN JOSE	14	3	5	8	0
ST. LOUIS	18	5	11	16	6
TAMPA BAY	16	1	2	3	4
TORONTO	17	5	6	11	4
VANCOUVER	16	5	5	10	2
VEGAS	3	2	1	3	0
WASHINGTON	25	10	7	17	6
WINNPIEG	11	5	2	7	6
TOTAL:	527	186	156	342	136

CAREE	R RECORI	D					REGI	JLA	R SE	ASO	N					PL.	AY(OFF	S
Year	Team	League	GP	TOI	G	Α	PTS	+/-	PIM	PP	SH	GW	S	S %	GP	G	Α	PTS	PIM
2008-09	Boston College	H-EAST	36	n/a	7	12	19	-5	28	3	1	2	85	8.2					
2009-10	Boston College	H-EAST	42	n/a	30	23	53	26	30	11	2	2	170	17.6					
2010-11	Boston College	H-EAST	39	n/a	31	21	52	21	28	8	4	5	177	17.5					
	Springfield	AHL	5	n/a	3	2	5	2	0	1	0	1	14	21.4					
2011-12	Columbus	NHL	27	15:23	7	7	14	1	14	1	0	0	66	10.6					
	Springfield	AHL	51	n/a	29	15	44	5	31	13	2	4	172	16.9					
2012-13	Columbus	NHL	35	15:35	9	9	18	9	4	1	0	1	91	9.9	6	1	2	3	0
	Springfield	NHL	33	n/a	17	21	38	7	14	6	1	5	115	14.8					
2013-14	Columbus	NHL	79	15:47	21	19	40	-4	18	4	1	5	216	9.7					
2014-15	Columbus	NHL	78	16:59	22	18	40	-2	22	7	1	7	212	10.4					
2015-16	Columbus	NHL	81	17:48	27	26	53	-8	22	4	2	3	226	11.9					
2016-17	Columbus	NHL	82	18:05	35	27	62	13	22	10	3	9	240	14.6	5	2	1	3	0
2017-18	Columbus	NHL	65	18:54	24	22	46	19	14	3	1	5	231	10.4	6	2	2	4	2
2018-19	Columbus	NHL	80	19:23	41	28	69	3	20	8	4	8	295	13.9	10	2	6	8	4
CBJ/NHL To	tals		527	17:32	186	156	342	31	136	38	12	38	1,577	11.8	27	7	11	18	6
AHL Totals			89	•••	49	38	87	14	45	20	3	10	301	16.3	•••	•••	•••	•••	•••
NCAA Total	s		117	•••	68	56	124	42	86	22	7	9	432	15.7	•••	•••	•••	•••	•••

13 ATKINSON

2018-19 SEASON

- Set career highs in goals, assists and points and ice time with 41-28-69 and 19:23 TOI/game in 80 outings
- Led the team and finished sixth-T in the NHL in goals, tying Rick Nash's single season record (2003-04)
- Registered a shot on goal in all but one game (Mar. 2 vs. Edmonton)
- Became the sixth player in CBJ history to skate in 500 career games with the franchise on Feb. 12 vs. Washington
- Played in his second All-Star Game on Jan. 26 in San Jose
- Became second player in CBJ history to record 20 goals in six-straight seasons (Rick Nash) with first career penalty shot goal on Dec. 20 vs. New Jersey (Mackenzie Blackwood)
- Registered a career-best 12-game point streak, the second-longest in franchise history (13, Ryan Johansen), from Nov. 10-Dec. 6 (13-7-20)
- Tied the franchise mark with goals in an NHL season-best seven-straight games (9 G) from Nov. 10-24 (Geoff Sanderson, 8 goals from Nov. 5-17, 2002)

CAREER HIGHLIGHTS

- Finished second on CBJ in goals (24, tied) in 2017-18
- Had 9-9-18 in 16 March games, finishing with second-most points (tied) in a single month in club history (Panarin, 25 in March 2018)
- Led Columbus in points for the second consecutive season in 2016-17, setting then-career highs in goals (35), assists (27) and points (62) and finished eighth-T in the NHL in goals
- Tallied 121st career goal on Apr. 9, 2017 at Toronto to move into second place all-time on the Jackets' goals list
- Set then-career highs in goals (27), assists (26), points (53), shorthanded goals (2), shots (226), TOI/game (17:47) and games played (81) in 2015-16
- Tallied 22-18-40 in 78 games with Columbus in 2014-15
- Recorded 21 goals and 40 points in 79 games and ranked second on the club in shots (216), third in goals and first-T in game-winning goals (5) in 2013-14
- Became the third rookie in franchise history to record a hat trick with three goals on Apr. 5, 2012 at Colorado (Semyon Varlamov-2, empty net-1)
- Scored the game-deciding shootout goal on Mar. 18, 2012 at Calgary on the first shootout attempt of his NHL career
- Finished the 2011-12 season ranked fourth in the AHL in power play goals (13) and 11th in goals (29) and led Springfield (AHL) in goals, power play goals and shorthanded goals (2, tied), while ranking third in points (44)

AMATEUR CAREER

- Played three seasons at Boston College from 2008-11, finishing with 68-56-124 in 117 games
- Led Hockey East in goals and points and was second in the nation in goals in 2010-11 with 31-21-52 in 39 games
- Was a finalist for the Hobey Baker Award, named Hockey East First-Team All-Star and Hockey East Tournament MVP in 2010-11
- Led the nation in goals (30), ranked third-T in points (53) and was sixth-T in power play goals (11), while helping Boston College win the NCAA Championship (scored two goals in the championship game) in 2009-10
- Was named the NCAA Northeast Regional Most Outstanding Player and selected for the NCAA All-Tournament Team in 2009-10
- His first collegiate goal was the game-winning goal on Oct. 10, 2008 vs.
 Wisconsin during his freshman season

INTERNATIONAL CAREER

- Represented the United States at the 2012 and 2018 IIHF World Championships
- Finished third among all skaters in the 2018 tournament in goals and sixth-T in points with 7-4-11 in 10 contests and was named one of the USA's top three players after helping the country capture bronze



PERSONAL

- Nickname is "Atki"
- His hockey idol growing up was Martin St. Louis
- His first concert was Eminem and his favorite musical artist is Drake
- The talent he'd most like to have is to be a scratch golfer
- Started The Force Network Fund in 2015 to raise funds for military and first responder charitable organizations

- Signed a six-year contract extension with the Jackets on Nov. 17, 2017
- Signed a three-year contract extension with Columbus on Mar. 2, 2015
- Signed a two-year contract extension with the Jackets on Apr. 26, 2013
- Signed a two-year, entry level contract with Columbus on Mar. 27, 2011
- The Blue Jackets' sixth round pick, 157th overall, at the 2008 NHL Draft



Position: **RIGHT WING** Shot: **RIGHT** Birthplace: **HERNING, DENMARK**

Ht.: 6'0" Wt.: 177 Born: APRIL 10, 1995

Resides: **HERNING**, **DENMARK**

SINGLE SEASON HIGHS

GP:	82, 2017-18
G:	23, 2018-19
A:	29, 2017-18
PTS:	40, 2017-18
+/-:	8, 2018-19
PIM:	9, 2017-18
PPG:	3 (2x), 2018-19
SHG:	C
GWG:	2 (2x), 2017-18
S:	163, 2017-18
S%:	16.0, 2015-16
TOI:	15:59, 2015-16
Hits:	64, 2017-18
BkS:	43, 2017-18
Multi-G GP:	2, 2017-18
Multi-A GP:	3, 2017-18
Multi-Pt GP:	8, 2017-18

GAME HIGHS

G:	2 (4x), Mar. 28, 2019 vs. MTL
A:	3, Dec. 14, 2017 vs. NYI
PTS:	3 (2x), Apr. 6, 2019 at OTT
PIM:	5, Oct. 30, 2017 vs. BOS
+/-:	3 (4x), Apr. 6, 2019 at OTT
S:	8, Feb. 16, 2018 vs. PHI
TOI:	20:32, Mar. 2, 2018 at ANA
Hits:	3 (4x), Nov. 17, 2018 at CAR
BkS:	3 (6x), Mar. 21, 2019 at EDM
G Streak:	6, Mar. 24-Apr. 2, 2019 (7-0-7)
A Streak:	3 (3x), Feb. 10-14, 2018 (2-3-5)
Pt Streak:	6, Mar. 24-Apr. 2, 2019 (7-0-7)
GP Streak:	100, Apr. 4, 2017-Nov. 4, 2018

PENALTY SHOTS - 0

Date Opp. Goalie (Result)

CAREER HIGHLIGHTS

Multi-G GP:	4x, Mar. 28, 2019 vs. MTL (2-0-2)
Multi-A GP:	6x, Apr. 6, 2019 at OTT (1-2-3)
Multi-Pt GP:	16x, Apr. 6, 2019 at OTT (1-2-3)
3-Pt GP:	2x, Apr. 6, 2019 at OTT (1-2-3)
4+ Pt GP:	0
OTG:	0
OTG:	0

MILESTONES

1st GP:	Mar. 17, 2016 vs. DET
1st G:	Mar. 19, 2016 vs. NJD
1st A:	Mar. 24, 2016 vs. CAR
100th GP:	Feb. 24, 2018 vs. CHI

HAT TRICKS - 0

Date Opp	. Goalie
----------	----------

SHOOTOUTS

	G	S	S %	GDG
2018-19	0	1	0.0	0
CAREER	1	7	14.3	0



@OBjorkstrand



TEAM GP G A PTS PIM										
ANAHEIM	4	0	2	2	0					
ARIZONA	4	0	0	0	0					
BOSTON	7	1	0	1	5					
BUFFALO	9	3	2	5	0					
CALGARY	4	1	2	3	0					
CAROLINA	10	2	3	5	0					
CHICAGO	5	0	1	1	0					
COLORADO	4	1	0	1	0					
COLUMBUS	0	0	0	0	0					
DALLAS	3	2	0	2	0					
DETROIT	7	0	3	3	2					
EDMONTON	4	1	1	2	0					
FLORIDA	7	2	0	2	0					
LOS ANGELES	4	1	1	2	2					
MINNESOTA	5	0	1	1	0					
MONTREAL	7	3	0	3	2					
NASHVILLE	6	2	0	2	0					
NEW JERSEY	13	6	4	10	0					
NY ISLANDERS	12	3	7	10	2					
NY RANGERS	10	2	6	8	2					
OTTAWA	7	2	4	6	0					
PHILADELPHIA	11	2	4	6	0					
PITTSBURGH	9	2	1	3	0					
SAN JOSE	5	0	2	2	4					
ST LOUIS	4	1	2	3	0					
TAMPA BAY	6	1	1	2	0					
TORONTO	8	2	2	4	0					
VANCOUVER	4	2	0	2	4					
VEGAS	4	0	1	1	0					
WASHINGTON	9	1	1	2	0					
WINNIPEG TOTAL:	<u>5</u> 197	<u>1</u> 44	2 53	<u>3</u> 97	0 23					

CARE	ER RECOI	RD				1	REGI	ULA	R SE	ASO	N					PL	AY	OFF	S
Year	Team	League	GP	TOI	G	Α	PTS	+/-	PIM	PP	SH	GW	S	S %	GP	G	Α	PTS	PIM
2011-12	Herning	Denmark	36	n/a	13	13	26	n/a	10	n/a	n/a	4	n/a	n/a	10	1	2	3	4
2012-13	Portland	WHL	65	n/a	31	32	63	38	10	9	0	7	n/a	n/a	21	8	11	19	4
2013-14	Portland	WHL	69	n/a	50	59	109	44	36	17	4	10	n/a	n/a	21	16	17	33	8
2014-15	Portland	WHL	59	n/a	63	55	118	60	35	10	8	10	n/a	n/a	17	13	12	25	10
2015-16	Columbus	NHL	12	15:59	4	4	8	6	0	0	0	1	25	16.0					
	Lake Erie	AHL	51	n/a	17	12	29	0	10	5	0	3	144	11.8	17	10	6	16	2
2016-17	Columbus	NHL	26	14:05	6	7	13	4	6	0	0	2	55	10.9	5	0	1	1	0
	Cleveland	AHL	37	n/a	14	12	26	-1	6				105	13.3					
2017-18	Columbus	NHL	82	14:18	11	29	40	4	9	3	0	2	163	6.7	6	1	2	3	0
2018-19	Columbus	NHL	77	12:20	23	13	36	8	8	3	0	1	161	14.3	10	2	3	5	0
CBJ/NHL T	otals		197	13:36	44	53	97	22	23	6	0	6	404	10.9	21	3	6	9	0
AHL Totals	s		88	•••	31	24	55	-1	16	9	0	5	249	13.3	17	10	6	16	2
WHL Total	ls		193	•••	144	146	290	142	81	36	12	27	•••	•••	59	37	40	77	22
Denmark '	Totals		36	•••	13	13	26	•••	10	•••	n/a	4	•••	•••	10	1	2	3	4

28 BJORKSTRAND

2018-19 SEASON

- Set career highs in goals (23) and plus/minus rating (8)
- Tallied 17-6-23 and was +13 in final 36 games of season
- Posted a career-high six-game goal streak from Mar. 24-Apr. 2 (7-0-7), which tied for the third-longest in franchise history and second-longest in the NHL during the season
- Recorded 20th goal of campaign for first time in career on Mar. 30 at Nashville
- Notched 7-5-12 and was +10 in 19 games from Jan. 13-Feb. 28

CAREER HIGHLIGHTS

- Set career highs in assists and points, finishing fourth on the club in assists and sixth in points with 11-29-40 in 82 games in 2017-18
- Recorded 6-7-13 in 26 games with Columbus in 2016-17, including 4-6-10 with three multi-point outings in 15 games from Feb. 26-Apr. 6
- Notched 14-12-26 in 37 games for Cleveland in 2016-17 and participated in the AHL All-Star Classic on Jan. 30, 2017 in Allentown, PA
- Ranked second among Blue Jackets rookies in goals and third in assists, points and shots (25) with 4-4-8 in 12 games in 2015-16
- Tallied the first two goals of his NHL career, including the game-winner, on Mar. 19, 2016 vs. New Jersey (Yann Danis)
- Finished third on Lake Erie (AHL) in goals, posting 17-12-29 with 10 penalty minutes and an "even" plus/minus rating in 51 games in 2015-16
- Captured the Jack A. Butterfield Trophy (Playoff MVP) after leading Lake Erie to the 2016 Calder Cup championship and leading the postseason in goals and finishing third-T in points with 10-6-16 in 17 contests
- Tied AHL record with six game-winners in the postseason, including in each
 of the final three games of the finals against Hershey (OT winner in Game 4 in
 Series Clincher)
- Notched his first career pro goal on Dec. 12, 2015 vs. Chicago (AHL) and posted an assist in his AHL debut on Oct. 9, 2015 at Rochester

AMATEUR CAREER

- Named WHL Player of the Year after leading the conference in goals, points and plus/minus with 63-55-118, +60 in 59 games with Portland in 2014-15
- Led the WHL in playoff goals (13, tied) and finished fifth in points (25) in 2015
- Finished second-T in the WHL in goals after recording 50-59-109 in 69 games with Portland in 2013-14
- Led the league in playoff goals and points (tied) with 16-17-33 in 21 games in 2014
- Guided Portland to club's fourth consecutive WHL finals game appearance
- Led all WHL rookies in goals (31) and points (63) in his first season with Portland in 2012-13
- Co-winner of Winterhawks' Rookie of the Year Award with defenseman Seth Jones in 2012-13
- Led all WHL rookies in playoff scoring with 8-11-19 in 21 contests to help Portland win the 2013 Ed Chynoweth Cup as league champs
- Selected by Portland in the opening round, 26th overall, of the 2012 CHL Import Draft

INTERNATIONAL CAREER

- Played in seven games for Denmark and tallied 1-2-3 at the 2018 IIHF World Championships
- Skated in three games for Team Denmark at the 2015 IIHF World Championships and served as alternate captain at the IIHF World Junior Championships, finishing with 4-1-5 in five games
- Served as an alternate captain for Denmark at the 2014 IIHF World Junior Championships, earning 4-2-6 in five games
- Represented Denmark at the IIHF World Junior Championships, recording 2-0-2 in six games in 2012
- Served as an alternate captain on Denmark at the IIHF World U-18 Championships, finishing second on the club with 4-3-7 in six appearances



PERSONAL

- Nickname is "Bjorky"
- Favorite thing to binge watch is "The Office"
- One thing he can't stop eating is Toffifee, a German candy
- Favorite athlete is Cristiano Ronaldo
- Most memorable hockey moment was playing in his first NHL game

- Signed a three-year contract extension with the Jackets on July 15, 2018
- Signed a three-year, entry level contract with Columbus on Dec. 26, 2013
- Columbus' third round pick, 89th overall, at the 2013 NHL Draft





Position: **CENTER** Shot: **LEFT** Birthplace: **ANCHORAGE, ALASKA**

Ht.: 6'2" Wt.: 208 Born: APRIL 29, 1986

Resides: **DUBLIN, OHIO**

SINGLE SEASON HIGHS

GP:	82 (2x), 2008-09
G:	24, 2010-11
A:	34, 2013-14
PTS:	54, 2010-11
+/-:	16 (2x), 2016-17
PIM:	112, 2008-09
PPG:	6, 2009-10
SHG:	2 (3x), 2013-14
GWG:	7, 2008-09
S:	202, 2010-11
S%:	13.0, 2014-15
TOI:	20:14, 2010-11
Hits:	251, 2008-09
BkS:	60, 2016-17
Multi-G GP:	3 (2x), 2010-11
Multi-A GP:	5 (3x), 2014-15
Multi-Pt GP:	13, 2010-11

GAME HIGHS

2 (10x), Jan. 17, 2017 vs. CAR G: A: 3 (5x), Jan. 25, 2016 vs. MTL PTS: 4, Dec. 10, 2013 vs. NJD PIM: 21, Dec. 22, 2018 at PHI +/-: 4, Dec. 12, 2010 vs. WSH 10, Feb. 19, 2016 vs. BUF S: TOI: 26:48, Mar. 25, 2010 at NJD Hits: 10 (3x), Jan. 2, 2012 at PHI BkS: 4 (3x), Mar. 27, 2018 at EDM G Streak: 4, Feb. 13-19, 2015 (4-2-6) A Streak: 4 (2x), Dec. 31-Nov. 6, 2015 (1-4-5) Pt Streak: 8, Mar. 28-Apr. 11, 2015 (4-7-11) **GP Streak:** 182, Oct. 4, 2007-Nov. 7, 2009

PENALTY SHOTS - 2

Date	Орр.	Goalie (Result)
Mar. 31, 2015	vs. NJD	Schneider (Goal)
Mar. 19, 2017	at NJD	Schneider (Goal)

CAREER HIGHLIGHTS

 Multi-G GP:
 10x, Jan. 17, 2017 vs. CAR (2-0-2)

 Multi-A GP:
 40x, Feb. 11, 2017 vs. DET (0-2-2)

 Multi-Pt GP:
 88x, Mar. 28, 2019 vs. MTL (1-1-2)

 3-Pt GP:
 13x, Feb. 7, 2017 at DET (1-2-3)

 1x, Dec. 10, 2013 vs. NJD (1-3-4)
 1x, Feb. 17, 2017 vs. PIT (1:04)

MILESTONES

1st GP:	Mar. 8, 2007 at NYI
1st G:	Nov. 8, 2007 vs. PIT
1st A:	Oct. 25, 2007 vs. NJD
100th GP:	Oct. 27, 2008 at NYI
200th GP:	Jan. 6, 2010 vs. DAL
300th GP:	Mar. 3, 2011 vs. MIN
400th GP:	Jan. 29, 2013 at MIN
500th GP:	Dec. 11, 2014 at WSH
600th GP:	Feb. 25, 2016 vs. NJD
700th GP:	Apr. 9, 2017 at TOR
800th GP:	Feb. 19, 2019 at MTL
100th G:	Jan. 4, 2015 at COL
100th A:	Feb. 1, 2011 vs. PIT
200th A:	Mar. 10, 2015 at CAR
100th Pt:	Jan. 4, 2010 vs. BOS (assist)
200th Pt:	Jan. 6, 2012 at PIT (assist)
300th Pt:	Feb. 14, 2015 at NYI (goal)
400th Pt:	Mar. 5, 2017 at NJD (assist)

HAT TRICKS - 0

Date	Орр.	Goalie

	G	S	S %	GDG
2018-19	0	0	0.0	0
CAREER	4	16	25.0	3



VS.	THI	EΝ	HL	VS. THE NHL							
TEAM GP G A PTS PIM											
ANAHEIM	17	3	5	8	43						
ARIZONA	18	2	4	6	20						
BOSTON	34	4	11	15	16						
BUFFALO	33	9	15	24	26						
CALGARY	15	2	2	4	8						
CAROLINA	42	12	10	22	19						
CHICAGO	16	4	5	9	26						
COLORADO	17	4	3	7	30						
COLUMBUS	3	1	1	2	0						
DALLAS	17	0	10	10	29						
DETROIT	20	5	13	18	4						
EDMONTON	15	0	2	2	28						
FLORIDA	30	4	9	13	30						
LOS ANGELES	20	1	7	8	50						
MINNESOTA	20	3	9	12	25						
MONTREAL	37	9	13	22	23						
NASHVILLE	16	2	5	7	6						
NEW JERSEY	54	16	20	36	69						
NY ISLANDERS	56	14	30	44	49						
NY RANGERS	22	3	6	9	10						
OTTAWA	32	7	5	12	44						
PHILADELPHIA	53	11	15	26	105						
PITTSBURGH	53	13	21	34	68						
SAN JOSE	15	1	8	9	10						
ST LOUIS	18	1	11	12	18						
TAMPA BAY	32	6	3	9	39						
TORONTO	32	7	16	23	26						
VANCOUVER	14	0	4	4	17						
VEGAS	2	0	0	0	0						
WASHINGTON	40	7	15	22	43						
WINNIPEG	30	2	7	9	24						
TOTAL:	823	153	285	438	905						

Year Team League GP TOI G A PTS +/- PIM PP SH GW S 5% GP G A 2002-03 Portland WHL 71 n/a 8 18 26 -6 35 2 1 1 n/a 7 2 2 2003-04 Portland WHL 68 n/a 23 36 59 1 160 8 0 5 n/a n/a 7 4 5 2005-06 Portland WHL 51 n/a 21 46 67 12 98 9 1 3 n/a n/a 12 5 10 4 Hartford AHL <th>)FFS</th>)FFS
2003-04 Portland WHL 71 n/a 30 48 78 -4 137 12 1 5 n/a n/a 5 0 2 2004-05 Portland WHL 68 n/a 23 36 59 1 160 8 0 5 n/a n/a 7 4 5 2005-06 Portland WHL 51 n/a 21 46 67 12 98 9 1 3 n/a n/a 12 5 10 2006-07 NY Rangers NHL 6 8:10 0 0 0 2 0 0 0 9 0.0	PTS PIM
2004-05 Portland WHL 68 n/a 23 36 59 1 160 8 0 5 n/a n/a 7 4 5 5 10 10 10 10 10 10	4 10
2005-06 Portland Hartford WHL Hartford 51 n/a 21 46 67 12 98 9 1 3 n/a n/a 12 5 10 2006-07 NY Rangers NHL 6 8:10 0 0 0 2 0 0 0 9 0.0 <	2 6
Hartford AHL	9 8
2006-07 NY Rangers HAL 6 8:10 0 0 0 2 0 0 9 0.0 <td>15 2</td>	15 2
Hartford AHL 71 n/a 21 22 43 8 115 3 1 3 162 13.0 7 1 3 2007-08 NY Rangers NHL 82 14:30 14 26 40 8 79 1 0 0 157 8.9 10 4 4 2008-09 NY Rangers NHL 82 16:38 13 28 41 -6 112 3 1 7 188 6.9 7 1 3 2009-10 NY Rangers NHL 69 19:33 20 24 44 9 54 6 2 5 165 12.1 2010-11 NY Rangers NHL 77 20:14 24 30 54 -3 100 4 2 2 202 11.9 5 2 1 2011-12 NY Rangers NHL 77 16:16 10 24 34 16 110 0 1 1 140 7.1 9 0 2 2 2012-13 Alaska ECHL 17 n/a 9 7 16 3 22 3 1 1 7 212.5 Columbus NHL 29 18:24 2 18 20 2 76 1 0 0 50 4.0 2013-14 Columbus NHL 76 18:47 16 34 50 5 98 4 2 2 189 8.5 6 1 5 2014-15 Columbus NHL 47 18:04 13 23 36 11 43 0 1 1 100 13.0 2015-16 Columbus NHL 75 18:46 17 31 48 -16 71 5 0 3 158 10.8 2016-17 Columbus NHL 80 17:54 12 29 41 16 91 1 1 5 115 10.4 5 1 1 2017-18 Columbus NHL 80 17:54 12 29 41 16 91 1 1 5 115 10.4 5 1 1 2017-18 Columbus NHL 62 15:21 6 10 16 -2 33 0 1 0 89 6.7 6 0 0	10 14
2007-08 NY Rangers NHL 82 14:30 14 26 40 8 79 1 0 0 157 8.9 10 4 4 2008-09 NY Rangers NHL 82 16:38 13 28 41 -6 112 3 1 7 188 6.9 7 1 3 2009-10 NY Rangers NHL 69 19:33 20 24 44 9 54 6 2 5 165 12.1 2010-11 NY Rangers NHL 77 20:14 24 30 54 -3 100 4 2 2 202 11.9 5 2 1 2011-12 NY Rangers NHL 77 16:16 10 24 34 16 110 0 1 1 40 7.1 9 0 2 2 1 1 72	
2008-09 NY Rangers NHL 82 16:38 13 28 41 -6 112 3 1 7 188 6.9 7 1 3 2009-10 NY Rangers NHL 69 19:33 20 24 44 9 54 6 2 5 165 12.1 2010-11 NY Rangers NHL 77 20:14 24 30 54 -3 100 4 2 2 202 11.9 5 2 1 2011-12 NY Rangers NHL 77 16:16 10 24 34 16 110 0 1 1 140 7.1 9 0 2 2012-13 Alaska ECHL 17 n/a 9 7 16 3 22 3 1 1 72 12.5 <td< td=""><td>4 12</td></td<>	4 12
2009-10 NY Rangers NHL 69 19:33 20 24 44 9 54 6 2 5 165 12.1 <td>8 12</td>	8 12
2010-11 NY Rangers NHL 77 20:14 24 30 54 -3 100 4 2 2 202 11.9 5 2 1 2011-12 NY Rangers NHL 77 16:16 10 24 34 16 110 0 1 1 140 7.1 9 0 2 2012-13 Alaska ECHL 17 n/a 9 7 16 3 22 3 1 1 72 12.5	4 18
2011-12 NY Rangers NHL 77 16:16 10 24 34 16 110 0 1 1 140 7.1 9 0 2 2012-13 Alaska ECHL 17 n/a 9 7 16 3 22 3 1 1 72 12.5 Columbus NHL 29 18:24 2 18 20 2 76 1 0 0 50 4.0 2013-14 Columbus NHL 76 18:47 16 34 50 5 98 4 2 2 189 8.5 6 1 5 2014-15 Columbus NHL 47 18:04 13 23 36 11 43 0 1 1 100 13.0 2015-16 Columbus NHL 75 18:46 17 31 48 -16 71 5 0 3 158 10.8 2016-17 Columbus NHL 80 17:54 12 29 41 16 91 1 1 5 115 10.4 5 1 1 2017-18 Columbus NHL 62 15:21 6 10 16 -2 33 0 1 0 89 6.7 6 0 0	
2012-13 Alaska ECHL 17 n/a 9 7 16 3 22 3 1 1 72 12.5	3 2
Columbus NHL 29 18:24 2 18 20 2 76 1 0 0 50 4.0	2 14
2013-14 Columbus NHL 76 18:47 16 34 50 5 98 4 2 2 189 8.5 6 1 5 2014-15 Columbus NHL 47 18:04 13 23 36 11 43 0 1 1 100 13.0 2015-16 Columbus NHL 75 18:46 17 31 48 -16 71 5 0 3 158 10.8 2016-17 Columbus NHL 80 17:54 12 29 41 16 91 1 1 5 15 10.4 5 1 1 2017-18 Columbus NHL 62 15:21 6 10 16 -2 33 0 1 0 89 6.7 6 0 0	
2014-15 Columbus NHL 47 18:04 13 23 36 11 43 0 1 1 100 13.0 2015-16 Columbus NHL 75 18:46 17 31 48 -16 71 5 0 3 158 10.8 2016-17 Columbus NHL 80 17:54 12 29 41 16 91 1 1 5 115 10.4 5 1 1 2017-18 Columbus NHL 62 15:21 6 10 16 -2 33 0 1 0 89 6.7 6 0 0	
2015-16 Columbus NHL 75 18:46 17 31 48 -16 71 5 0 3 158 10.8 2016-17 Columbus NHL 80 17:54 12 29 41 16 91 1 1 5 115 10.4 5 1 1 2017-18 Columbus NHL 62 15:21 6 10 16 -2 33 0 1 0 89 6.7 6 0 0	6 6
2016-17 Columbus NHL 80 17:54 12 29 41 16 91 1 1 5 115 10.4 5 1 1 2017-18 Columbus NHL 62 15:21 6 10 16 -2 33 0 1 0 89 6.7 6 0 0	
2017-18 Columbus NHL 62 15:21 6 10 16 -2 33 0 1 0 89 6.7 6 0 0	
	2 6
2018-19 Columbus NHL 61 12:21 6 8 14 -16 36 0 0 0 63 9.5 10 1 0	0 6
	1 6
CBJ Totals 430 17:06 72 153 225 0 448 11 5 11 764 9.4 27 3 6	9 24
NHL Totals 823 17:09 153 285 438 24 905 25 11 26 1,625 9.4 58 10 16	26 70
AHL Totals 71 21 22 43 8 115 3 1 3 162 13.0 18 6 8	14 26
ECHL Totals 17 9 7 16 3 22 3 1 1 72 12.5	

17 DUBINSKY

2018-19 SEASON

- Led CBJ and ranked sixth-T in the NHL in faceoff percentage (57.1 pct.)
- Recorded hits in all but five games
- Played in 400th career Blue Jackets game on Jan. 5 at Florida
- Collected assists in two-straight games from Nov. 4-6
- Posted 1-3-4 in his first five games of the campaign
- Missed 10-straight games due to a strained oblique from Oct. 9-Nov. 1

CAREER HIGHLIGHTS

- Recorded 6-10-16 in 62 games with the Jackets in 2017-18
- Registered his seventh career 40-point campaign and third in the past four seasons in 2016-17 with 12-29-41 in 80 contests
- Led the Jackets in hits for the second-straight season (248, 7th in NHL) as well as penalty minutes (91) in 2016-17
- Finished second on Columbus in assists and fifth in points with third career 30-assist and sixth career 40-point campaign with 17-31-48 in 75 games in 2015-16
- Finished fifth-T on the Jackets in goals (13) and sixth in hits (153) in 47 games in 2014-15
- Set a career high with an eight-game point streak to end the season from Mar. 28-Apr. 11, 2015 (4-7-11)
- Finished second on the Jackets in assists (34) and hits (234), while leading the team in penalty minutes (98) and faceoff pct. (52.9) in 2013-14
- Set a new career high in assists and reached 50 points for the second time in his NHL career (54 with NY Rangers in 2010-11) in 2013-14
- Led CBJ in points-per-game (0.69) and finished tied for the team lead in assists (18) in 2012-13
- Collected his first point as a Jacket on Jan. 26, 2013 vs. Chicago and notched his first goal on Feb. 11, 2013 vs. San Jose
- Made his CBJ debut on Jan. 19, 2013 at Nashville
- Ranked second on the NY Rangers in penalty minutes (110), fourth in plus/ minus (+16) and hits (207) and fifth-T in takeaways (37) in 2011-12
- Led the Rangers in goals, assists, points and multi-point games (13) with 24-30-54 in 77 games in 2010-11
- Led NY Rangers in game-winning goals (5) and shorthanded goals (2, 13th in NHL), was second in goals (20) and third in points (44) in 2009-10
- Ranked seventh in the NHL in hits (251) and led the team in faceoff pct. (53.6) in 2008-09
- Selected to play in the NHL YoungStars Game at the 2009 All-Star Weekend
- Ranked seventh among NHL rookies in points with 14-26-40 in 82 games for the Rangers in 2007-08

AMATEUR CAREER

- Played four seasons with Portland (WHL) from 2002-06, posting 82-148-230 and 430 penalty minutes in 234 games
- Led the Winterhawks in assists, points and plus/minus rating and was named WHL Second Team All-Star in 2005-06 with 21-46-67, +12 in 51 games
- Was second on Portland in assists and third in points with 23-36-59 and 140 penalty minutes in 68 games in 2004-05

INTERNATIONAL CAREER

- Had 0-1-1, four penalty minutes and was +1 in two games for Team USA at the World Cup of Hockey 2016
- Represented the United States at the 2010 IIHF World Championships, leading the team in scoring with 3-7-10

PERSONAL

- Nickname is "Dubi"
- Most memorable hockey moment was scoring his first NHL goal on Nov. 8, 2007 vs. Pittsburgh (Marc-Andre Fleury)
- His first job was taping drywall



- One thing most people don't know about him is that he reads a lot of non-fiction books
- Favorite band is Coldplay and favorite TV show is "Shark Tank"

- Signed a six-year contract extension with the Blue Jackets on July 11, 2014
- Acquired by Columbus with Artem Anisimov, Tim Erixon and a first round pick in the 2013 NHL Draft from the NY Rangers in exchange for Rick Nash, Steven Delisle and a conditional third round pick in the 2013 NHL Draft on July 23, 2012
- Signed a four-year contract with the Rangers on July 21, 2011
- Signed a two-year contract extension with the Rangers on Sept. 19, 2009
- Signed a three-year, entry level contract with the Rangers on Apr. 20, 2006
- NY Rangers' fourth round pick, 60th overall, at the 2004 NHL Draft



PIERRE-LUC DUBOIS



Position: CENTER Shot: LEFT Ht.: 6'3" Wt.: 218 Born: JUNE 24, 1998 Birthplace: ST-AGATHE-DES-MONTS, QUEBEC Resides: MONTREAL, QUEBEC

SINGLE SEASON HIGHS

GP:	82 (2x), 2018-19
G:	27, 2018-19
A:	34, 2018-19
PTS:	61, 2018-19
+/-:	16, 2018-19
PIM:	64, 2018-19
PPG:	6, 2017-18
SHG:	0
GWG:	5, 2018-19
S:	174, 2018-19
S%:	15.5, 2018-19
TOI:	17:43, 2018-19
Hits:	127, 2017-18
BkS:	52, 2018-19
Multi-G GP:	5, 2018-19
Multi-A GP:	7, 2017-18
Multi-PT GP:	17, 2018-19

GAME HIGHS

3, Mar. 29, 2018 at CGY
3, Dec. 22, 2018 at PHI
4, Dec. 31, 2018 vs. OTT
10, Apr. 7, 2018 at NSH
4 (2x), Feb. 6, 2019 at CHI
6, Nov. 10, 2018 vs. NYR
24:59, Jan. 7, 2018 vs. FLA
9, Nov. 27, 2017 at MTL
4 (2x), Oct. 5, 2018 vs. CAR
3 (3x), Nov. 10-15, 20 (3-2-5)
4, Jan. 10-15, 2019 (1-4-5)
5 (2x), Nov. 10-19, 2018 (4-5-9)
164, Oct. 6, 2017-current

PENALTY SHOTS - 0

Date Opp. Goalie (Result)

CAREER HIGHLIGHTS

Multi-G GP:	6x, Apr. 6, 2019 at OTT (2-0-2)
Multi-A GP:	13x, Mar. 31, 2019 at BUF (1-2-3)
Multi-Pt GP:	29x, Apr. 6, 2019 at OTT (2-0-2)
3-Pt GP:	6x, Mar. 31, 2019 at BUF (1-2-3)
4+ Pt GP:	1x, Dec. 31, 2018 vs. OTT (2-2-4)
OTG:	2x, Dec. 27, 2018 vs. NYR (0:31)

MILESTONES

1st GP:	Oct. 6, 2017 vs. NYI
1st G:	Oct. 6, 2017 vs. NYI
1st A:	Nov. 2, 2017 at FLA
100th GP:	Nov. 12, 2018 at DAL
100th Pt:	Feb. 22, 2019 at OTT (assist)

HAT TRICKS - 1

Date	Орр.	Goalie
Mar. 29, 2018	at CGY	Gillies (3)

SHOOTOUTS

	G	S	S %	GDG
2018-19	1	1	100.0	0
CAREER	2	4	50.0	1



@18Dubois



duber18

VS. THE NHL					
TEAM	GP	G	Α	PTS	PIM
ANAHEIM	4	2	2	4	8
ARIZONA	4	1	1	2	0
BOSTON	6	0	0	0	13
BUFFALO	6	4	5	9	0
CALGARY	4	3	0	3	2
CAROLINA	8	0	3	3	6
CHICAGO	4	2	2	4	2
COLORADO	4	3	2	5	8
COLUMBUS	0	0	0	0	0
DALLAS	4	1	0	- 1	2
DETROIT	6	4	2	6	4
EDMONTON	4	0	2	2	0
FLORIDA	6	2	7	9	6
LOS ANGELES	4	0	1	1	0
MINNESOTA	4	0	3	3	0
MONTREAL	6	1	0	1	2
NASHVILLE	4	1	1	2	10
NEW JERSEY	8	3	3	6	2
NY ISLANDERS	8	4	2	6	6
NY RANGERS	8	2	2	4	2
OTTAWA	6	4	4	8	2
PHILADELPHIA	8	0	4	4	6
PITTSBURGH	8	1	5	6	2
SAN JOSE	4	1	1	2	0
ST LOUIS	4	1	0	1	4
TAMPA BAY	6	0	1	1	8
TORONTO	6	3	1	4	2
VANCOUVER	4	2	2	4	0
VEGAS	4	1	3	4	4
WASHINGTON	8	1	3	4	4
WINNIPEG	4	0	0	0	<u>8</u>
TOTAL:	164	47	62	109	113

CARE	ER RECOR	D					REGI	JLA	R SE	ASO	N					PL	AY	OFF	S
Year	Team	League	GP	TOI	G	Α	PTS	+/-	PIM	PP	SH	GW	S	S %	GP	G	Α	PTS	PIM
2014-15	Cape Breton	QMJHL	54	n/a	10	35	45	4	58	3	1	1	106	9.4	7	2	3	5	6
2015-16	Cape Breton	QMJHL	62	n/a	42	57	99	40	112	10	3	6	236	17.8	12	7	5	12	14
2016-17	Cape Breton	QMJHL	20	n/a	6	12	18	4	33	3	0	1	68	8.8					
	Blainville-Boisbria	nd QMJHL	28	n/a	15	22	37	13	45	5	0	4	98	15.3	19	9	13	22	26
2017-18	Columbus	NHL	82	16:38	20	28	48	8	49	6	0	4	165	12.1	6	2	2	4	6
2018-19	Columbus	NHL	82	17:43	27	34	61	16	64	2	0	5	174	15.5	10	2	3	5	14
CBJ/NHL T	otals		164	17:11	47	62	109	24	113	8	0	9	339	13.9	16	4	5	9	20
QMJHL To	tals		164		73	126	199	61	248	21	4	12	508	14.4	38	18	21	39	46

18 DUBOIS

2018-19 SEASON

- Set career highs in goals, assists and points with 27-34-61 in 82 outings
- Ranked fourth on the team in goals (tied) and points
- Collected his 100th career NHL point with an assist on Feb. 22 at Ottawa, becoming the fastest Blue Jacket to reach 100 career points to begin his NHL career (143 games) (Nikolai Zherdev, 156 games)
- Notched a single-game career high in points (2-2-4) on Dec. 31 vs. Ottawa
- Collected his first career three-assist game on Dec. 22 at Philadelphia
- Recorded 11-10-21 and eight multi-point efforts in 17 games from Oct. 27-Dec. 1
- Tied his career high with points in five-straight contests from Nov. 10-19 (4-5-9)

CAREER HIGHLIGHTS

- Finished seventh-T among NHL rookies in goals and eighth in assists and points with 20-28-48 in 82 games in 2017-18
- Set CBJ single season rookie records in goals, points and games played and was one of two Jackets to skate in all 82 contests (Bjorkstrand) in 2017-18
- Collected two assists to break the Jackets' single season rookie points mark (48) on Apr. 5, 2018 vs. Pittsburgh (47, Werenski in 2016-17)
- Tied CBJ's single month rookie mark in points with 5-9-14 in 16 March games (Zherdev; 14, Mar. 2004)
- Posted his first career hat trick, becoming CBJ's single-season rookie leader in goals (19) on Mar. 29, 2018 at Calgary
- Recorded 4-8-12 in 15 December games, the third-most points by a rookie in a single month in club history
- Became the fourth teenager to score a goal in his NHL debut in CBJ history (13th to debut) on Oct. 6, 2017 vs. the NY Islanders

AMATEUR CAREER

- Tallied 21-34-55 in 48 games split between Cape Breton and Blainville-Boisbriand of the Quebec Major Junior Hockey League in 2016-17
- Collected 6-12-18 in 20 games, while serving as alternate captain of Cape Breton
- Notched 15-22-37 in 28 games with Blainville-Boisbriand following a trade and added 9-13-22 in 19 postseason games to help club reach 2017 QMJHL final
- Finished second in 2017 QMJHL playoff power play goals (6), fifth in points and seventh-T in goals and assists
- Finished third in the QMJHL in points, fifth in goals and sixth in assists and plus/minus rating with 42-57-99, 112 penalty minutes and was +40 in 62 games with Cape Breton in 2015-16
- Led Cape Breton in assists, points and plus/minus and added 7-5-12 and 14 penalty minutes in 12 playoff games
- Named to 2015-16 QMJHL Second All-Star Team and was awarded the Paul Dumont Trophy for Personality of the Year and the Mike Bossy Trophy as the Best Professional Prospect in the QMJHL

INTERNATIONAL CAREER

- Tallied 3-4-7 and was +10 in eight games with Canada at the 2019 IIHF World Championships
- Posted 3-4-7 in nine games for Canada at the 2018 IIHF World Championships
- Helped Canada capture a silver medal at the 2017 IIHF World Junior Championships with 0-5-5 in seven games
- Helped Canada capture a gold medal at the 2015 Ivan Hlinka Memorial Tournament, posting 2-3-5 in five games
- Registered 0-1-1 in six contests to help Canada capture bronze at 2014 IIHF U18 World Championships.



PERSONAL

- Nickname is ""PL"
- Most memorable hockey moment was scoring in his first NHL game on Oct. 6, 2018 vs. the NY Islanders
- Would attend the Champions League final (soccer) if he could attend any sporting event in the world
- Favorite athlete is Anthony Joshua and favorite actor is Andy Samberg
- The celebrity or historical figures he'd most like to have dinner with include David Spade, Conor McGregor and Jean Beliveau

- Signed a three-year, entry level contract with the Jackets on July 1, 2016
- Columbus' first round pick, third overall, at the 2016 NHL Draft





Position: **LEFT WING** Shot: **LEFT** Birthplace: **BUFFALO**, **NEW YORK**

Ht.: 6'0" Wt.: 208 Born: OCT. 31, 1987

Resides: SUDBURY, ONTARIO

SINGLE SEASON HIGHS

GP:	82 (2x), 2011-12
G:	31, 2014-15
A:	42, 2014-15
PTS:	73, 2014-15
+/-:	16, 2014-15
PIM:	124, 2011-12
PPG:	11 (2x), 2016-17
SHG:	0
GWG:	5 (2x), 2016-17
S:	185, 2016-17
S%:	17.0, 2014-15
TOI:	18:50, 2014-15
Hits:	210, 2013-14
BkS:	60, 2017-18
Multi-G GP:	6, 2014-15
Multi-A GP:	6, 2016-17
Multi-Pt GP:	17, 2014-15

GAME HIGHS

G:	3 (2x), Feb. 25, 2016 vs. NJD
A:	3 (4x), Oct. 28, 2016 at ANA
PTS:	4, Feb. 25, 2016 vs. NJD
PIM:	17 (2x), Jan. 30, 2014 vs. WSH
+/-:	3 (11x), Apr. 6, 2019 at OTT
S:	8, Jan. 8, 2011 vs. TBL
TOI:	25:30, Oct. 30, 2017 vs. BOS
Hits:	8 (3x), Jan. 10, 2019 vs. NSH
BkS:	4 (3x), Mar. 15, 2018 at PHI
G Streak:	3, Dec. 5-8, 2011 (3-0-3)
A Streak:	6, Oct. 9-23, 2014 (3-6-9)
Pt Streak:	8, Dec. 27, 2014-Jan. 14, 2015 (2-9-11)
GP Streak:	210, Mar. 16, 2010-Mar. 26, 2013

PENALTY SHOTS - 1

Date	Opp.	Goalie (Result)
Dec. 26, 2010	vs. PIT	Fleury (No Goal)

CAREER HIGHLIGHTS

Multi-G GP	18x, Jan. 13, 2019 vs. NYR (2-0-2)
Multi-A GP:	30x, Mar. 20, 2018 at NYR (0-2-2)
Multi-Pt GP:	72x, Mar. 31, 2019 at BUF
3-Pt GP:	15x, Oct. 9, 2018 vs. COL (2-1-3)
4+ Pt GP:	1x, Feb. 25, 2016 vs. NJD (3-1-4)
OTG:	3x, Jan. 8, 2017 vs. PHI (2:33)

MILESTONES

1st GP:	Oct. 3, 2007 at TOR
1st G:	Oct. 18, 2007 vs. MTL
1st A:	Nov. 29, 2007 vs. NSH
100th GP:	Feb. 17, 2009 at COL
200th GP:	Nov. 4, 2010 vs. NYI
300th GP:	Dec. 13, 2011 at BUF
400th GP:	Oct. 12, 2013 vs. BOS
500th GP:	Dec. 31, 2014 vs. MIN
600th GP:	Feb. 29, 2016 at NYR
700th GP:	Oct. 13, 2017 vs. NYR
800th GP:	Dec. 17, 2018 vs. VGK
100th G:	Dec. 18, 2014 vs. WSH
100th A:	Apr. 17, 2013 at ANA
200th A:	Dec. 3, 2016 at ARI
100th Pt:	Mar. 31, 2011 at FLA (goal)
200th Pt:	Mar. 1, 2014 vs. FLA (goal)
300th Pt:	Dec. 29, 2015 vs. DAL (2nd assist)
400th Pt:	Mar. 20, 2018 at NYR (2nd assist)

HAT TRICKS - 2

Date	Орр.	Goalie
Apr. 4, 2015	vs. PIT	Fleury (2, EN)
Feb. 25, 2016	vs. NJD	Schneider (2), Kinkaid

	G	S	S %	GDG
2018-19	0	0	0.0	0
CAREER	0	11	0.0	0



VS. THE NHL							
TEAM	GP	G	Α	PTS	PIM		
ANAHEIM	18	4	9	13	8		
ARIZONA	19	2	7	9	10		
BOSTON	46	8	12	20	32		
BUFFALO	40	11	7	18	25		
CALGARY	17	7	5	12	10		
CAROLINA	38	3	11	14	25		
CHICAGO	19	2	6	8	15		
COLORADO	18	6	9	15	19		
COLUMBUS	4	2	0	2	2		
DALLAS	19	2	14	16	20		
DETROIT	23	3	5	8	19		
EDMONTON	19	4	5	9	19		
FLORIDA	34	8	11	19	23		
LOS ANGELES	19	2	8	10	18		
MINNESOTA	18	4	6	10	6		
MONTREAL	44	10	10	20	56		
NASHVILLE	21	4	6	10	20		
NEW JERSEY	41	11	8	19	32		
NY ISLANDERS	39	12	9	21	17		
NY RANGERS	44	12	14	26	28		
OTTAWA	15	4	5	9	6		
PHILADELPHIA	37	15	8	23	34		
PITTSBURGH	40	7	19	26	39		
SAN JOSE	20	3	6	9	12		
ST LOUIS	20	3	5	8	26		
TAMPA BAY	32	8	4	12	20		
TORONTO	44	10	10	20	38		
VANCOUVER	19	1	5	6	30		
VEGAS	4	1	2	3	0		
WASHINGTON	38	8	14	22	41		
WINNIPEG	32	9	9	18	25		
TOTAL:	841	186	249	435	675		

2004-05 Sudbury OHI 2005-06 Sudbury OHI 2006-07 Sudbury OHI 2007-08 Ottawa NHI Binghamton AHI 2008-09 Ottawa NHI 2009-10 Ottawa NHI 2010-11 Ottawa NHI 2011-12 Ottawa NHI 2012-13 Columbus NHI 2013-14 Columbus NHI 2014-15 Columbus NHI 2015-16 Columbus NHI 2016-17 Columbus NHI	0HL 65 0HL 66 IHL 45 IHL 28 IHL 81 IHL 61 IHL 82	TOI n/a n/a n/a 9:10 n/a 13:41 14:19 15:35	G 10 24 31 6 6 17 9	A 28 46 57 3 13 15	PTS 38 70 88 9 19 32	+/- 5 19 13 0 4 -10	PIM 111 146 135 20 16 59	PP 3 8 8 0 1	5H 0 5 3 0	GW 4 2 3 0	s n/a n/a n/a 44 46	S % n/a n/a n/a 13.6	GP 12 10 21 4	G 5 1 12 1	A 5 3 17 0	PTS 10 4 29	PIM 16 28 36
2005-06 Sudbury OHI 2006-07 Sudbury OHI 2007-08 Ottawa NHI Binghamton AHI 2008-09 Ottawa NHI 2009-10 Ottawa NHI 2010-11 Ottawa NHI 2011-12 Ottawa NHI 2012-13 Columbus NHI 2013-14 Columbus NHI 2014-15 Columbus NHI 2015-16 Columbus NHI 2016-17 Columbus NHI	0HL 65 0HL 66 IHL 45 IHL 28 IHL 81 IHL 61 IHL 82	n/a n/a 9:10 n/a 13:41 14:19	24 31 6 6 17 9	46 57 3 13	70 88 9 19 32	19 13 0 4 -10	146 135 20 16	_	5 3 0	2	n/a n/a 44	n/a n/a	10 21	1	3 17	4	28 36
2006-07 Sudbury OHI 2007-08 Ottawa NHI Binghamton AHI 2008-09 Ottawa NHI 2009-10 Ottawa NHI 2010-11 Ottawa NHI 2011-12 Ottawa NHI 2012-13 Columbus NHI 2013-14 Columbus NHI 2014-15 Columbus NHI 2015-16 Columbus NHI 2016-17 Columbus NHI	0HL 66 IHL 45 IHL 28 IHL 81 IHL 61 IHL 82	n/a 9:10 n/a 13:41 14:19	31 6 6 17 9	57 3 13 15	88 9 19 32	13 0 4 -10	135 20 16	8 8 0 1	3		n/a 44	n/a	21	1 12 1	17		36
2007-08 Ottawa NHI Binghamton AHI 2008-09 Ottawa NHI 2009-10 Ottawa NHI 2010-11 Ottawa NHI 2011-12 Ottawa NHI 2012-13 Columbus NHI 2013-14 Columbus NHI 2014-15 Columbus NHI 2015-16 Columbus NHI 2016-17 Columbus NHI	IHL 45 IHL 28 IHL 81 IHL 61 IHL 82	9:10 n/a 13:41 14:19	6 6 17 9	3 13 15	9 19 32	0 4 -10	20 16	8 0 1			44			12 1		29 1	
Binghamton AHL	HL 28 IHL 81 IHL 61 IHL 82	n/a 13:41 14:19	6 17 9	13 15	19 32	4 -10	16	0 1		0 1		13.6	4	1	0	1	2
2008-09 Ottawa NHI 2009-10 Ottawa NHI 2010-11 Ottawa NHI 2011-12 Ottawa NHI 2012-13 Columbus NHI 2013-14 Columbus NHI 2014-15 Columbus NHI 2015-16 Columbus NHI 2016-17 Columbus NHI	IHL 81 IHL 61 IHL 82	13:41 14:19	17 9	15	32	-10		1	0	1	16				-		2
2009-10 Ottawa NHI 2010-11 Ottawa NHI 2011-12 Ottawa NHI 2012-13 Columbus NHI 2013-14 Columbus NHI 2014-15 Columbus NHI 2015-16 Columbus NHI 2016-17 Columbus NHI	IHL 61 IHL 82	14:19	9				59	_			40	13.0		•••	•••		
2010-11 Ottawa NHI 2011-12 Ottawa NHI 2012-13 Columbus NHI 2013-14 Columbus NHI 2014-15 Columbus NHI 2015-16 Columbus NHI 2016-17 Columbus NHI	IHL 82		-	17	20			7	0	2	145	11.7		•••	•••		
2011-12 Ottawa NHI 2012-13 Columbus NHI 2013-14 Columbus NHI 2014-15 Columbus NHI 2015-16 Columbus NHI 2016-17 Columbus NHI		15:35	1/		26	6	53	2	0	2	83	10.8	6	0	1	1	2
2012-13 Columbus NHI 2013-14 Columbus NHI 2014-15 Columbus NHI 2015-16 Columbus NHI 2016-17 Columbus NHI	111 02		14	20	34	-19	43	5	0	3	149	9.4		•••	•••		
2013-14 Columbus NHI 2014-15 Columbus NHI 2015-16 Columbus NHI 2016-17 Columbus NHI	IHL 82	14:39	15	32	47	2	124	1	0	3	153	9.8	7	1	3	4	8
2014-15 Columbus NHI 2015-16 Columbus NHI 2016-17 Columbus NHI	IHL 45	16:31	6	13	19	6	28	1	0	2	69	8.7					
2015-16 Columbus NHI 2016-17 Columbus NHI	IHL 70	16:04	18	21	39	5	96	3	0	5	111	16.2	4	2	0	2	4
2016-17 Columbus NHI	IHL 79	18:50	31	42	73	16	50	11	0	3	182	17.0		•••	•••		
	IHL 72	16:54	12	25	37	-14	53	0	0	2	149	8.1					
2017 10 Calumahua NUU	IHL 79	18:26	26	25	51	-4	55	11	0	5	185	14.1	4	0	2	2	6
2017-18 Columbus NHI	IHL 72	18:21	15	18	33	1	50	2	0	1	137	10.9	6	2	1	3	4
2018-19 Columbus NHI	IHL 73	17:42	17	18	35	12	44	2	0	2	141	12.0	10	1	2	3	4
CBJ Totals	490	17:38	125	162	287	22	376	30	0	20	974	12.8	24	5	5	10	18
NHL Totals	841	16:04	186	249	435	1	675	45	0	30 1	,548	12.0	41	7	9	16	30
AHL Totals	28	•••	6	13	19	4	16	1	0	1	46	13.0	•••	•••	•••	•••	•••
OHL Totals	28	j	65	131	196	37	392	19	8	9	•••	•••	43	18	25	43	80

71 FOLIGNO

2018-19 SEASON

- Was a finalist for the Bill Masterton Memorial Trophy and was named the Blue Jackets Community MVP
- Scored 17 goals and has tallied 15 or more in five of the past six seasons
- Finished second on the club in hits (175) and faceoff percentage (56.6)
- Recorded 2-5-7 in nine games from Nov. 6-26, including assists in threestraight from Nov. 23-26 (0-3-3)
- Had points in three-straight games from Nov. 6-10 (2-1-3)

CAREER HIGHLIGHTS

- Collected 15-18-33 in 72 appearances in 2017-18
- Became the ninth player to play in 400 career CBJ games on Feb. 10, 2018 vs. New Jersey
- Tallied his 100th career Jackets goal on Dec. 14, 2017 vs. the NY Islanders
- Became the first player in NHL history to win the King Clancy Memorial Trophy and Mark Messier Leadership Award in the same campaign in 2016-17
- Led the Blue Jackets in power play goals (11), finished second in goals (26) and led team forwards in time on ice (18:25) in 2016-17
- Recorded 25 goals in a season for the second time in his NHL career with a goal on Mar. 31, 2017 at Chicago
- Named the franchise's sixth captain and first since 2011-12, finishing fifth on the team in assists (25) in 2015-16
- Recorded his 100th assist as a Blue Jacket on Feb. 27, 2016 vs. Florida
- Led the Blue Jackets in goals, points, plus/minus, power play goals (11) and multi-point games (17) and finished second in assists, while posting career highs with 31-42-73 and +16 in 79 games in 2014-15
- Became the fourth player in franchise history to record 30 goals and third to post 70 points in a single season in 2014-15
- Posted his first career hat trick (3-0-3) on Apr. 4, 2015 vs. Pittsburgh (2-Marc-Andre Fleury, 1-empty net)
- Tallied 1-1-2 and served as a team captain in his first career NHL All-Star Game held on Jan. 25, 2015 at Nationwide Arena
- Tallied a career-best eight-game point streak from Dec. 27, 2014-Jan. 14, 2015 (2-7-9)
- Posted his 100th career point as a Blue Jacket with an assist in his 500th NHL game on Dec. 31, 2015 vs. Minnesota
- Scored the game-winning goal 2:49 into OT in Game 4 of the Eastern Conference Quarterfinals vs. Pittsburgh on Apr. 23, 2014 to give Columbus the first home playoff win in club history
- Dished out a career-high 210 hits, finishing fourth on Columbus and 28th-T in the NHL in 2013-14
- Scored the first goal of Columbus' season in his Blue Jackets debut on Jan.
 19, 2013 at Nashville (Pekka Rinne)
- Was one of three Senators to play in all 82 games in 2011-12 and one of two to play all 82 games in 2010-11
- Split the 2007-08 season between Ottawa and Binghamton (AHL)

AMATEUR CAREER

- Played in three seasons with Sudbury (OHL) from 2004-07 after spending just over a season with the United States National Team Development Program
- Ranked second on Sudbury in points (88) and playoff points (29), leading the club to the OHL Final in 2006-07
- Was selected to play in the CHL Top Prospects Game in 2005-06

INTERNATIONAL CAREER


- Tallied 3-2-5 in 10 games for Team USA at the 2016 IIHF World Championships
- Also represented the USA at the 2009 and 2010 IIHF World Championships



PERSONAL

- Nickname is "Fliggy"
- Most memorable moment was the atmosphere at Nationwide Arena after beating Tampa Bay in the first round of the 2019 Stanley Cup Playoffs
- Favorite movie of all-time is Braveheart
- Favorite thing to do on his off day is to play with his kids
- One thing that most people don't know about him is that he has never had a pet

- Signed a six-year contract extension wih the Blue Jackets on Dec. 31, 2014
- Signed a three-year contract with the Blue Jackets on July 6, 2012
- Rights acquired by Columbus from Ottawa in exchange for Marc Methot on July 1, 2012
- Signed a two-year contract extension with Ottawa on July 21, 2010
- Signed a three-year, entry level contract with the Senators on Mar. 21, 2007
- Ottawa's first round pick, 28th overall, at the 2006 NHL Draft



5/

Position: **LEFT WING** Shot: **LEFT** Birthplace: **HELSINKI, FINLAND**

Ht.: 6'1" Wt.: 200 Born: MAR. 26, 1993

Resides: **HELSINKI**, **FINLAND**

SINGLE SEASON HIGHS

GP:	44, 2018-19
G:	4, 2018-19
A:	3 (2x), 2018-19
PTS:	7, 2018-19
+/-:	0, 2016-17
PIM:	6 (2x), 2017-18
PPG:	0
SHG:	0
GWG:	1, 2018-19
S:	52, 2018-19
S%:	12.5, 2016-17
TOI:	9:29, 2018-19
Hits:	63, 2018-19
BkS:	15, 2017-18
Multi-G GP:	0
Multi-A GP:	1, 2018-19
Multi-Pt GP:	1 (2x), 2018-19

GAME HIGHS

G:	1 (8x), Dec. 1, 2018 at NYI
A:	2, Oct. 30, 2018 vs. DET
PTS:	2 (2x), Oct. 30, 2018 vs. DET
PIM:	4 (2x), Dec. 8, 2017 at NJD
+/-:	2 (2x), Nov. 29, 2018 vs. MIN
S:	4 (3x), Dec. 13, 2018 vs. LAK
TOI:	12:57, Mar. 29, 2018 at CGY
Hits:	5, Feb. 9, 2019 at VGK
BkS:	3, Dec. 29, 2017 at OTT
G Streak:	2, (2x) Nov 29-Dec. 1, 2018 (2-0-2)
A Streak:	1 (6x), Nov. 26, 2018 (0-1-1)
Pt Streak:	3, Nov. 26-Dec. 1, 2018 (2-1-3)
GP Streak:	34, Oct. 25, 2018-Jan. 8, 2019

PENALTY SHOTS - 0

Date Opp. Goalie (Result)

CAREER HIGHLIGHTS

Multi-G GP:	0
Multi-A GP:	1, Oct. 30, 2018 vs. DET
Multi-Pt GP:	2x, Oct. 30, 2018 vs. DET (0-2-2)
3-Pt GP:	0
4+ Pt GP:	0
OTG:	0

MILESTONES

1st GP:	Nov. 28, 2015 at STL
1st G:	Jan. 21, 2017 vs. CAR
1st A:	Feb. 25, 2017 vs. NYI

HAT TRICKS - 0

Date Opp.	Goalie
-----------	--------

	G	S	S %	GDG
2018-19	0	0	0.0	0
CAREER	0	1	0.0	0

VS. THE NHL							
TEAM	GP	G	Α	PTS	PIM		
ANAHEIM	2	0	0	0	0		
ARIZONA	2	0	0	0	0		
BOSTON	2	0	0	0	0		
BUFFALO	4	0	0	0	0		
CALGARY	4	1	0	1	0		
CAROLINA	5	1	1	2	2		
CHICAGO	1	0	0	0	0		
COLORADO	4	0	0	0	0		
COLUMBUS	0	0	0	0	0		
DALLAS	3	0	0	0	0		
DETROIT	3	0	3	3	0		
EDMONTON	1	0	0	0	0		
FLORIDA	5	2	0	2	2		
LOS ANGELES	2	0	0	0	0		
MINNESOTA	1	1	0	1	0		
MONTREAL	2	0	0	0	4		
NASHVILLE	1	0	1	1	0		
NEW JERSEY	7	0	0	0	4		
NY ISLANDERS	4	1	1	2	0		
NY RANGERS	5	0	0	0	0		
OTTAWA	2	0	0	0	2		
PHILADELPHIA	3	0	0	0	0		
PITTSBURGH	3	0	0	0	0		
SAN JOSE	1	0	0	0	0		
ST LOUIS	3	0	0	0	0		
TAMPA BAY	5	1	1	2	0		
TORONTO	5	1	0	1	0		
VANCOUVER	4	0	0	0	0		
VEGAS	2	0	0	0	0		
WASHINGTON	4	0	0	0	0		
WINNIPEG	1_	0	0	0	0		
TOTAL:	91	8	7	15	14		

CARE	ER RECO I	RD					REGI	JLA	R SE	ASO	N					PL	AYO	DFF	S
Year	Team	League	GP	TOI	G	Α	PTS	+/-	PIM	PP	SH	GW	S	S %	GP	G	Α	PTS	PIM
2011-12	Jokerit	Liiga	15	n/a	0	0	0	1	4	0	0	0	n/a	n/a	12	5	5	10	2
	K-Vantaa	Mestis	10	n/a	2	0	2	1	4	n/a	n/a	n/a	n/a	n/a		•••	•••		
2012-13	Jokerit	Liiga	20	n/a	0	1	1	-3	4	0	0	0	34	0.0	1	0	0	0	0
	K-Vantaa	Mestis	21	n/a	3	6	9	n/a	4	n/a	n/a	n/a	n/a	n/a		•••	•••		
2013-14	Jokerit	Liiga	18	n/a	3	3	6	5	4	0	0	1	34	8.8	2	1	0	1	0
	HPK	Liiga	4	n/a	0	0	0	1	4	0	0	0	n/a	n/a		•••	•••		
	K-Vantaa	Mestis	15	n/a	2	5	7	1	2	0	0	n/a	n/a	n/a					
2014-15	JYP	Liiga	60	n/a	19	27	46	22	51	4	1	6	242	7.9	12	4	5	9	6
2015-16	Columbus	NHL	4	7:09	0	0	0	-2	0	0	0	0	3	0.0					
	Lake Erie	AHL	50	n/a	7	13	20	6	20	2	0	0	139	5.0	16	3	7	10	2
2016-17	Columbus	NHL	10	9:08	1	1	2	0	6	0	0	0	8	12.5					
	Cleveland	AHL	57	n/a	19	18	37	6	22	6	2	2	177	10.7					
2017-18	Columbus	NHL	33	8:22	3	3	6	-1	6	0	0	0	31	9.7					
	Cleveland	AHL	8	n/a	0	3	3	1	0	0	0	0	20	0.0					
2018-19	Columbus	NHL	44	9:29	4	3	7	-5	2	0	0	1	52	7.7	1	0	0	0	0
CBJ/NHL 1	Totals		91	8:56	8	7	15	-8	14	0	0	1	94	8.5	1	0	0	0	0
AHL Total	S		115	•••	26	34	60	13	42	8	2	3	336	7.7	16	3	7	10	2
Liiga Tota	ls		117	•••	22	31	53	26	67	4	1	7	350	6.3	15	5	5	10	6
Mestis To	tals		46	•••	7	11	18	2	10	•••	•••	•••	•••		•••	•••	•••		
Mestis Tot	tals		46	•••	7	11	18	2	10	•••	•••	•••	•••	•••	•••	•••	•••		•••

37 HANNIKAINEN

2018-19 SEASON

- Set career highs in goals, points and games played with 4-3-7 in 44 games
- Made his Stanley Cup Playoffs debut in Game Six of the Eastern Conference Semifinals on May 6 vs. Boston
- Played in a career-high 34-straight games from Oct. 25-Jan. 8
- Had a career-high three-game point streak from Nov. 26-Dec. 1 (2-1-3)
- Tallied his first career game-winning goal on Nov. 15 vs. Florida

CAREER HIGHLIGHTS

- Collected 3-3-6 in 33 games with Columbus and added 0-3-3 in eight contests with Cleveland (AHL) in 2017-18
- Notched his first career multi-point contest (1-1-2) on Nov. 4, 2017 at Tampa Bay
 Started his account professional season in North America with Claudland
- Started his second professional season in North America with Cleveland (AHL) where he led the team in goals (19), shots (177) and finished third in points (37) and plus/minus (6) in 57 games in 2016-17
- Registered his first career NHL goal on Jan. 21, 2017 in a 3-2 win vs. Carolina (Michael Leighton)
- Skated in four games with Columbus in 2015-16, including making his NHL debut on Nov. 28 at St. Louis
- Posted 7-13-20 in 50 games with Lake Erie (AHL) in first North American pro season in 2015-16
- Added 3-7-10 in 16 playoff games to help the Monsters capture the 2016 Calder Cup
- Scored a goal in his AHL debut on Oct. 9, 2015 at Rochester
- Collected 19-27-46, 51 penalty minutes and +22 plus/minus rating in 60 games in 2014-15 with JYP HT Jyvaskyla in his first full season in Liiga
- Finished second on JYP in goals, third in assists and points and was among Liiga's leaders in goals (fourth-T), assists (10th-T), points (eighth), plus/minus (first) and games played (first-T)
- Appeared in 18 games with Jokerit (Liiga) in 2013-14, posting 3-3-6 and also played in four matchups on a loan to HPK Hameenlinna (Liiga)
- Added 2-5-7 in 15 games with K-Vantaa of Mestis, Finland's second tier professional league in 2013-14
- Earned 0-1-1 in 20 games with Jokerit (Liiga) in 2012-13
- Saw first action with Jokerit of the Finnish Liiga in 2011-12

AMATEUR CAREER

- Notched three goals in four games with Jokerit in the Finnish junior league in 2013-14
- Collected 7-12-19 in 36 games with Jokerit in Finland's junior league in 2010-11

INTERNATIONAL CAREER

 Competed for Finland at the 2013 IIHF World Junior Championships, skating in six games

PERSONAL

- Nickname is "Hanni"
- His hockey idol growing up was Tuomo Ruutu
- Would attend the FIFA World Cup if he could attend any sporting event in the world
- His most memorable concert was seeing Metallica in 2009
- One thing that people don't know about him is that he served in the Finnish army

- Signed a one-year contract extension with the Jackets on June 17, 2019
- Signed a two-year contract extension with the Blue Jackets on Mar. 21, 2017
- Signed a two-year, entry level contract with Columbus on Apr. 20, 2015







Shot: **LEFT** Ht.: 6'2" Wt.: **204** Born: MAR. 10, 1993 Birthplace: KINGSTON, ONTARIO

Resides: TORONTO, ONTARIO

SINGLE SEASON HIGHS

Position: **DEFENSE**

GP:	73, 2018-19
G:	2 (2x), 2018-19
A:	15, 2018-19
PTS:	17, 2018-19
+/-:	6, 2018-19
PIM:	23, 2018-19
PPG:	0
SHG:	0
GWG:	1, 2017-18
S:	54, 2018-19
S%:	7.1, 2017-18
TOI:	15:48, 2014-15
Hits:	73, 2018-19
BkS:	81, 2018-19
Multi-G GP:	0
Multi-A GP:	1, 2018-19
Multi-Pt GP:	1 (2x), 2018-19

GAME HIGHS

G:	1 (5x), Feb. 28, 2019 vs. PHI
A:	2, Oct. 25, 2018 at STL
PTS:	2 (2x), Oct. 25, 2018 at STL
PIM:	5, Feb. 19, 2019 at MTL
+/-:	3 (2x), Apr. 6, 2019 at OTT
S:	4 (2x), Mar. 2, 2019 vs. EDM
TOI:	22:37, Dec. 23, 2014 at TBL
Hits:	4 (7x), Apr. 6, 2019 at OTT
BkS:	6, Mar. 31, 2019 at BUF
G Streak:	1 (5x), Feb. 28, 2019 (1-0-1)
A Streak:	2 (2x), Oct. 25-27, 2018 (0-3-3)
Pt Streak:	2 (4x), Feb. 26-28, 2019 (1-1-2)
GP Streak:	32, Jan. 10-Mar. 21, 2019

PENALTY SHOTS - 0

Opp. Goalie (Result)

CAREER HIGHLIGHTS

0
1, Oct. 25, 2018 at STL
2x, Oct. 25, 2018 at STL (0-2-2)
0
0
0

MILESTONES

1st GP:	Dec. 18, 2014 vs. COL
1st G:	Jan. 22, 2017 at OTT
1st A:	Oct. 24, 2015 at MTL
100th GP:	Nov. 29, 2018 vs. MIN

HAT TRICKS - 0

Date Opp	. Goalie
----------	----------

	G	S	S %	GDG
2018-19	0	0	0.0	0
CAREER	0	0	0.0	0



VS.	THE	ΞN	HL		
TEAM	GP	G	Α	PTS	PIM
ANAHEIM	3	0	0	0	2
ARIZONA	3	0	0	0	4
BOSTON	7	0	0	0	0
BUFFALO	6	0	2	2	0
CALGARY	2	0	0	0	0
CAROLINA	7	0	1	1	0
CHICAGO	4	0	0	0	0
COLORADO	4	0	1	1	0
COLUMBUS	1	0	0	0	0
DALLAS	4	0	0	0	0
DETROIT	5	0	0	0	2
EDMONTON	3	0	1	1	2
FLORIDA	5	0	1	1	2
LOS ANGELES	2	0	0	0	0
MINNESOTA	3	0	1	1	4
MONTREAL	6	0	1	1	7
NASHVILLE	5	0	1	1	2
NEW JERSEY	11	2	0	2	0
NY ISLANDERS	7	0	0	0	2
NY RANGERS	7	0	1	1	4
OTTAWA	5	1	1	2	4
PHILADELPHIA	8	1	2	3	0
PITTSBURGH	10	1	1	2	4
SAN JOSE	2	0	0	0	0
ST LOUIS	2	0	2	2	2
TAMPA BAY	4	0	1	1	0
TORONTO	6	0	1	1	2
VANCOUVER	4	0	2	2	0
VEGAS	3	0	1	1	2
WASHINGTON	10	0	0	0	0
WINNIPEG	3	0	0	0	4
TOTAL:	152	5	21	26	49

AREE	R RECOR	D					REGI	JLA	R SE	ASO	N					PL	AYO	OFF	S
ar	Team	League	GP	TOI	G	Α	PTS	+/-	PIM	PP	SH	GW	S	S %	GP	G	Α	PTS	PIM
09-10	London	OHL	55	n/a	1	13	14	25	20	1	0	n/a	n/a	n/a	12	0	2	2	4
10-11	London	OHL	67	n/a	6	16	22	-14	51	0	1	n/a	n/a	n/a	6	0	1	1	0
11-12	London	OHL	44	n/a	3	23	26	26	32	2	0	n/a	n/a	n/a	19	1	6	7	6
12-13	London	OHL	50	n/a	3	16	19	21	26	1	0	n/a	n/a	n/a	17	0	4	4	14
	Wilkes-Barre	AHL													2	1	0	1	0
13-14	Wilkes-Barre	AHL	76	n/a	5	19	24	9	55	3	0	1	102	4.9	16	0	1	1	12
14-15	Pittsburgh	NHL	10	15:48	0	0	0	-10	4	0	0	0	9	0.0					
	Wilkes-Barre	AHL	48	n/a	2	10	12	19	20	1	0	0	54	3.7	8	0	1	1	0
15-16	Toronto	NHL	15	13:06	0	1	1	0	4	0	0	0	9	0.0					
	Toronto	AHL	17	n/a	1	2	3	4	14	0	0	1	20	5.0					
16-17	Columbus	NHL	22	13:00	1	2	3	3	10	0	0	0	16	6.3	3	0	0	0	10
	Cleveland	AHL	2	n/a	0	0	0	1	0	0	0	0	4	0.0					
17-18	Columbus	NHL	32	13:18	2	3	5	0	8	0	0	1	28	7.1					
18-19	Columbus	NHL	73	13:03	2	15	17	6	23	0	0	0	54	3.7	10	0	4	4	2
3J Totals			127	13:06	5	20	25	9	41	0	0	1	98	5.1	13	0	4	4	12
HL Totals			152	13:17	5	21	26	-1	49	0	0	1	116	4.3	13	0	4	4	12
IL Totals			143		8	31	39	33	89	4	0	2	180	4.4	26	1	2	3	12
HL Totals			216	•••	13	68	81	58	129	4	1		•••	•••	54	1	13	14	24
IL Totals			143	•••	8	31	39	33	89	4	_	_	180	4.4	26		0 1 1	1 2	1 2 3

4 HARRINGTON

2018-19 SEASON

- Set career highs in assists, points and games played with 2-15-17 in 73 appearances
- Collected his first career Stanley Cup Playoffs point with an assist in Game Three of the Eastern Conference Quarterfinals on Apr. 14 vs. Tampa Bay
- Played in his 100th career Blue Jackets game on Jan. 7 at Arizona
- Collected 1-2-3 in four games from Nov. 23-29
- Notched assists in two-straight games from Oct. 25-27

CAREER HIGHLIGHTS

- Notched his first career NHL goal and added an assist for his first career multi-point game on Jan. 22, 2017 at Ottawa (Craig Anderson)
- Posted his first point in a Blue Jackets uniform with an assist on Jan. 21, 2017 vs. Carolina
- Made his Jackets debut on Nov. 15, 2016 vs. Washington
- Skated in two games with Cleveland, including his team debut on Oct. 14, 2016 vs. Rockford
- Registered 0-1-1 in 15 games with Toronto in 2015-16, including first career NHL point with an assist on Oct. 24 at Montreal
- Added 1-2-3 in 17 games with the Toronto Marlies (AHL) before suffering an
 upper body injury in early-January and missing the rest of the season
- Made his NHL debut with Pittsburgh, skating in 10 contests in 2014-15
- Added 2-10-12 with 20 penalty minutes and a +19 plus/minus rating in 48 contests with Wilkes-Barre/Scranton (AHL) in 2013-14
- Played in first pro season, collecting 5-19-24 and 55 penalty minutes in 76 games with Wilkes-Barre/Scranton (AHL) and added 0-1-1 in 16 postseason contests in 2013-14

AMATEUR CAREER


- Tallied 3-16-19 in 50 games with London (OHL) in 2012-13 and was named to the OHL First All-Star Team
- Captained the Knights to their second-straight OHL championship with 0-4-4 and 14 penalty minutes in 17 postseason contests in 2013
- Named to the OHL First All-Star Team after tallying career highs in assists and points with 3-23-26 with 32 penalty minutes in 44 games with the Knights in 2011-12
- Serving as an alternate captain, helped the club capture the OHL championship with 1-6-7 in 19 postseason games in 2011-12
- Set OHL career highs in goals, penalty minutes and games played with 6-16-22 and 51 penalty minutes in 67 games with London in 2010-11
- Named to the OHL First All-Rookie Team after collecting 1-13-14 and 20 penalty minutes in 55 games in OHL rookie campaign with the Knights in 2009-10

INTERNATIONAL CAREER

- Was named a top-three player for Canada at the 2013 IIHF World Junior Championships after serving as alternate captain and posting 0-2-2 in six contests
- Earned a bronze medal with Canada at the 2012 IIHF World Junior Championships, registering 1-3-4 in five games
- Helped Canada win gold at the 2010 Ivan Hlinka Memorial Tournament

PERSONAL

- Nickname is "Harry"
- Would be a teacher if he wasn't a hockey player
- Favorite game day song is "Hope the High Road" by Jason Isbell
- The celebrity or historical figure he would most like to have dinner with is John F. Kennedy
- Began playing the guitar in the seventh grade



- Re-signed by the Blue Jackets to a three-year contract on July 5, 2019
- Signed a two-year contract extension with Columbus on Mar. 21, 2017
- Signed by the Blue Jackets to a one-year, two-way NHL/AHL contract on July 25, 2016
- Acquired by Columbus with a conditional fifth round pick from Toronto in exchange for Kerby Rychel on June 25, 2016
- Acquired by Toronto with Nick Spaling, Kasperi Kapanen, and first and third round selections in the 2016 NHL Draft from Pittsburgh in exchange for Phil Kessel, Tim Erixon, Tyler Biggs and a second round pick in the 2016 NHL Draft on July 1, 2015
- Signed a three-year, entry level contract with the Penguins on July 26, 2011
- Pittsburgh's second round pick, 54th overall, at the 2011 NHL Draft





Position: **LEFT WING** Shot: **LEFT** Birthplace: **LONDON, ONTARIO**

Ht.: 6'2" Wt.: 208 Born: JUNE 15, 1993

Resides: DORCHESTER, ONTARIO

SINGLE SEASON HIGHS

GP:	82 (2x), 2016-17
G:	30, 2015-16
A:	22, 2018-19
PTS:	49, 2015-16
+/-:	14, 2016-17
PIM:	77, 2015-16
PPG:	9, 2015-16
SHG:	2, 2016-17
GWG:	5, 2013-14
S:	225, 2015-16
S%:	13.3, 2015-16
TOI:	18:16, 2014-15
Hits:	216, 2016-17
BkS:	83, 2017-18
Multi-G GP:	3 (2x), 2018-19
Multi-A GP:	3 (2x), 2018-19
Multi-Pt GP:	12, 2015-16

GAME HIGHS

G:	3, Mar. 12, 2019 vs. BOS
A:	3, Jan. 25, 2016 vs. MTL
PTS:	3 (5x), Mar. 12, 2019 vs. BOS
PIM:	15 (2x), Dec. 21, 2017 at PIT
+/-:	3 (6x), Mar. 24, 2019 at VAN
S:	8, Feb. 22, 2019 at OTT
TOI:	22:39 (2x), Nov. 10, 2018 vs. NYR
Hits:	11, Nov. 27, 2017 at MTL
BkS:	5, Jan. 10, 2019 vs. NSH
G Streak:	4 (2x), Mar. 12-19, 2018 (4-1-5)
A Streak:	3 (5x), Feb. 5-9, 2019 (1-4-5)
Pt Streak:	6, Mar. 8-19, 2018 (5-3-8)
GP Streak:	175, Mar. 21, 2015-Apr. 9 2017

PENALTY SHOTS - 2

Date	Орр.	Goalie (Result)
Jan. 11, 2014	at WPG	Pavelec (Goal)
Dec. 13, 2014	vs. PIT	Greiss (Goal)

CAREER HIGHLIGHTS

Multi-G GP:	9x, Mar. 12, 2019 vs. BOS (3-0-3)
Multi-A GP:	11x, Feb. 19, 2019 at MTL (0-2-2)
Multi-Pt GP:	41x, Mar. 12, 2019 vs. BOS (3-0-3)
3-Pt GP:	5x, Mar. 12, 2019 vs. BOS (3-0-3)
4+ Pt GP:	0
OTG:	0

MILESTONES

1st G:	Oct. 4, 2013 vs. CGY
1st G:	Oct. 17, 2013 at MTL
1st A:	Nov. 29, 2013 vs. EDM
100th GP:	Apr. 6, 2015 at NYR
200th GP:	Nov. 18, 2016 vs. NYR
300th GP:	Dec. 31, 2017 vs. TBL
400th GP:	Feb. 26, 2019 vs. PIT
100th G:	Mar. 12, 2019 vs. BOS (2nd goal)
100th Pt:	Nov. 12, 2016 vs. STL (2nd assist)

HAT TRICKS - 1

Date	Орр.	Goalie
Mar. 12, 2019	vs. BOS	Rask (2, EN)

	G	S	S %	GDG
2018-19	0	0	0.0	0
CAREER	2	7	28.6	2



VS. THE NHL														
TEAM GP G A PTS PIM														
ANAHEIM	10	1	3	4	2									
ARIZONA	10	4	4	8	16									
BOSTON	15	7	1	8	14									
BUFFALO	14	3	1	4	17									
CALGARY	11	1	0	1	0									
CAROLINA	22	5	6	11	12									
CHICAGO	9	0	1	1	2									
COLORADO	10	5	3	8	12									
COLUMBUS	0	0	0	0	0									
DALLAS	10	2	2	4	11									
DETROIT	17	5	7	12	4									
EDMONTON	10	2	4	6	8									
FLORIDA	17	7	6	13	8									
LOS ANGELES	10	0	3	3	0									
MINNESOTA	9	1	1	2	2									
MONTREAL	14	4	6	10	4									
NASHVILLE	11	5	1	6	8									
NEW JERSEY	22	7	4	11	8									
NY ISLANDERS	20	3	7	10	10									
NY RANGERS	20	2	6	8	6									
OTTAWA	14	4	1	5	12									
PHILADELPHIA	23	7	2	9	13									
PITTSBURGH	21	6	5	11	41									
SAN JOSE	11	5	3	8	2									
ST LOUIS	10	3	3	6	6									
TAMPA BAY	16	3	3	6	8									
TORONTO	16	4	5	9	10									
VANCOUVER	11	1	2	3	2									
VEGAS	4	0	1	1	4									
WASHINGTON	23	1	5	6	25									
WINNIPEG	9	4	1	5	0									
TOTAL:	419	102	97	199	267									

CARE	ER RECOF	RD			CAREER RECORD REGULAR SEASON														PLAYOFFS			
Year	Team	League	GP	TOI	G	Α	PTS	+/-	PIM	PP	SH	GW	S	S %	GP	G	Α	PTS	PIM			
2009-10	Oshawa	OHL	65	n/a	19	30	49	-22	91	8	2	3	n/a	n/a								
2010-11	Oshawa	OHL	63	n/a	25	41	66	10	57	4	2	5	n/a	n/a	10	7	5	12	14			
2011-12	Oshawa	OHL	43	n/a	22	27	49	12	59	7	4	3	n/a	n/a	6	4	7	11	10			
	Springfield	AHL	5	n/a	1	0	1	-1	2	0	0	0	9	11.1								
2012-13	Oshawa	OHL	56	n/a	45	37	82	23	58	12	0	8	n/a	n/a	9	2	6	8	8			
	Springfield	AHL	5	n/a	3	1	4	1	0	1	0	1	14	21.4	8	2	3	5	8			
2013-14	Columbus	NHL	72	14:05	16	13	29	6	45	4	0	5	127	12.6	6	3	2	5	4			
2014-15	Columbus	NHL	31	18:16	9	8	17	-5	12	2	0	2	83	10.8								
2015-16	Columbus	NHL	82	16:25	30	19	49	-15	77	9	1	3	225	13.3								
2016-17	Columbus	NHL	82	16:04	18	16	34	14	52	0	2	4	211	8.5	5	2	1	3	14			
2017-18	Columbus	NHL	75	16:28	13	19	32	1	39	2	0	2	187	7.0	6	1	2	3	4			
2018-19	Columbus	NHL	77	17:04	16	22	38	6	42	1	1	3	170	9.4	10	1	2	3	2			
CBJ/NHL T	otals		419	16:12	102	97	199	7	267	18	4	19	1,003	10.2	27	7	7	14	24			
AHL Totals			10	•••	4	1	5	0	2	1	0	1	23	17.4	8	2	3	5	8			
OHL Totals			227	•••	111	135	246	23	265	31	8	19	•••	•••	25	13	18	31	32			

38 JENNER

2018-19 SEASON

- Set a career high in assists with 22
- Won 54.1 pct. of his faceoffs taken and led club in faceoff wins (626)
- Collected 5-3-8 and was +8 in 10 games from Mar. 9-30
- Notched his first career hat trick and his 100th career NHL goal on his second of the game, on Mar. 12 vs. Boston (Tuukka Rask 2, EN)
- Tied a career high with a three-game assist streak from Feb. 5-9 (1-4-5)

CAREER HIGHLIGHTS

- Led the Jackets in hits (205), finishing 20th in the NHL in 2017-18
- Notched a career-best six-game point streak from Mar. 8-19, 2018 (5-3-8)
- Tied for the team lead in playoff goals and points with 2-1-3 in five contests in the 2017 Stanley Cup Playoffs
- Skated in a career-best 175-straight contests from Mar. 21, 2015 Apr. 9, 2017
- Set a career high, finishing second on the club and 19th-T in the NHL with 216 hits in 2016-17
- Set career highs with 30-19-49, 77 PIM, nine power play goals, 225 shots and 213 hits in 82 games in 2015-16
- Led Columbus in multi-point games (12), finished second in goals, power play goals, hits and game-winning goals (3, tied) and third in shots and points (tied)
- Became the fifth player to record 30 goals in a single season in franchise history on Apr. 2, 2016 at Carolina
- Tallied his first career three-point game (1-2-3) on Nov. 14, 2015 vs. Arizona and first three-assist contest on Jan. 25, 2016 vs. Montreal
- Registered a career-high four-game goal streak from Dec. 1-9, 2014 (4-0-4)
- Led all NHL rookie forwards in hits (212) and game-winning goals (5, tied); finished sixth-T in goals (16) and sixth in shooting pct. (12.6) in 2013-14
- Set Blue Jackets record for most game-winning goals by a rookie (5) in
- Converted his first career penalty shot attempt on Jan. 11, 2014 at Winnipeg, becoming the second rookie in Blue Jackets history to score a penalty shot goal (David Vyborny, 2000-01) and the first to score a GWG in that manner
- Scored his first and second career NHL goals on Oct. 17, 2013 at Montreal (Carey Price), both on the power play, becoming the first NHL player since Dustin Penner (on Nov. 30, 2005) to score his first two career goals with the man advantage in the same game
- Made his NHL debut on Oct. 4, 2013 vs. Calgary
- Led all Springfield (AHL) forwards in scoring during the 2013 Calder Cup Playoffs (2-3-5)
- Made his professional debut with Springfield on Apr. 4, 2012 at Bridgeport

AMATEUR CAREER

- Played in four seasons with Oshawa (OHL), collecting 111-135-246 and 265 penalty minutes in 227 games from 2009-13, and served as team captain from 2011-13
- Finished third in the OHL in goals (45), fourth-T in game-winning goals (8) and 10th in points (82) in final season with Oshawa in 2012-13

INTERNATIONAL CAREER

- Helped Canada capture gold at the 2016 IIHF World Championships with 2-2-4 in 10 games
- Represented Canada at the IIHF World Junior Championships for the second-straight year in 2013
- Recorded 0-2-2 and 29 penalty minutes in five games at the 2012 IIHF World Junior Championships, helping Canada win bronze
- Won a gold medal with Team Canada at the 2011 U18 Junior World Cup
- Won a silver medal with Team Ontario at IIHF World U17 Hockey Challenge in 2010, serving as team captain



PERSONAL

- Nickname is "Bam Bam"
- HIs dad, who taught him about work and character, has had the most influence on his career
- Would be a pro golfer if he wasn't a hockey player
- Would like Mark Wahberg to play him in a movie about his life
- His go-to karaokee jam is anything by Bon Jovi

- Signed a four-year contract extension with the Jackets on July 5, 2018
- Signed a two-year contract extension with Columbus on Feb. 29, 2016
- Signed a three-year entry level contract with the Jackets on Mar. 28, 2012
- Columbus' second round pick, 37th overall, at the 2011 NHL Draft



Position: **DEFENSE** Shot: **RIGHT** Birthplace: **ARLINGTON, TEXAS**

Ht.: 6'4" Wt.: 209 Born: OCT. 3, 1994

Resides: DALLAS, TEXAS

SINGLE SEASON HIGHS

GP:	82, 2014-15
G:	16, 2017-18
A:	41, 2017-18
PTS:	57, 2017-18
+/-:	10, 2017-18
PIM:	30, 2017-18
PPG:	7, 2017-18
SHG:	1, 2014-15
GWG:	4 (2x), 2018-19
S:	249, 2017-18
S%:	7.9, 2016-17
TOI:	25:49, 2018-19
Hits:	106, 2018-19
BkS:	133, 2018-19
Multi-G GP:	1 (3x), 2018-19
Multi-A GP:	7 (2x), 2017-18
Multi-Pt GP:	13, 2017-18

GAME HIGHS

G: 2 (3x), Dec. 6, 2018 at PHI A: 3 (3x), Nov. 10, 2018 vs. NYR PTS: 4, Mar. 31, 2018 at VAN PIM: 6, Dec. 21, 2017 at PIT +/-: 4, Nov. 4, 2017 at TBL S: 8, Dec. 8, 2018 vs. WSH TOI: 30:46, Nov. 30, 2013 vs. PHI Hits: 7, Jan. 16, 2016 vs. COL BkS: 6, Nov. 12, 2013 at NYI G Streak: 3, Mar. 8-12, 2018 (4-3-7) A Streak: 4 (4x), Feb. 5-12, 2019 (0-4-4) Pt Streak: 6, Dec. 18-29, 2017 (3-4-7) **GP Streak:** 178, Apr. 5, 2014-Nov. 5, 2016

PENALTY SHOTS - 0

Date Opp. Goalie (Result)

CAREER HIGHLIGHTS

 Multi-G GP:
 3x, Dec. 6, 2018 at PHI

 Multi-A GP:
 26x, Jan. 31, 2019 at WPG (0-2-2)

 Multi-Pt GP:
 39x, Jan. 31, 2019 at WPG (0-2-2)

 3-Pt GP:
 5x, Nov. 10, 2018 vs. NYR (0-3-3)

 4+ Pt GP:
 1x, Mar. 31, 2018 at VAN (1-3-4)

 OTG:
 8x, Feb. 28, 2019 vs. PHI (4:27)

MILESTONES

1st GP:	Oct. 3, 2013 at STL
1st G:	Oct. 12, 2013 vs. NYI
1st A:	Oct. 8, 2013 vs. MIN
100th GP:	Nov. 29, 2014 vs. CBJ
200th GP:	Jan. 8, 2016 at CAR
300th GP:	Mar. 10, 2017 vs. BUF
400th GP:	Nov. 4, 2018 at ANA
100th A:	Oct. 17, 2017 at WPG
100th Pt:	Jan. 3, 2017 vs. EDM (assist)
200th Pt:	Dec. 13, 2018 vs. LAK (assist)

HAT TRICKS - 0

Date	Орр.	Goalie
	• • •	

	G	S	S %	GDG
2018-19	0	0	0.0	0
CAREER	0	1	0.0	0



VS. THE NHL											
TEAM	GP	G	Α	PTS	PIM						
ANAHEIM	14	1	6	7	0						
ARIZONA	13	0	6	6	4						
BOSTON	15	3	5	8	10						
BUFFALO	16	1	6	7	6						
CALGARY	15	1	6	7	2						
CAROLINA	21	0	6	6	6						
CHICAGO	17	0	5	5	6						
COLORADO	15	1	7	8	6						
COLUMBUS	5	1	0	1	2						
DALLAS	16	1	5	6	4						
DETROIT	17	4	8	12	4						
EDMONTON	15	0	3	3	16						
FLORIDA	14	5	6	11	12						
LOS ANGELES	13	1	6	7	2						
MINNESOTA	19	2	5	7	8						
MONTREAL	16	3	6	9	8						
NASHVILLE	6	0	5	5	0						
NEW JERSEY	20	1	7	8	6						
NY ISLANDERS	20	3	4	7	0						
NY RANGERS	19	3	10	13	2						
OTTAWA	15	1	12	13	2						
PHILADELPHIA	18	5	6	11	10						
PITTSBURGH	18	0	6	6	14						
SAN JOSE	13	1	2	3	4						
ST LOUIS	18	1	0	1	6						
TAMPA BAY	14	2	2	4	2						
TORONTO	15	3	8	11	0						
VANCOUVER	13	4	5	9	2						
VEGAS	4	0	3	3	2						
WASHINGTON	16	3	9	12	2						
WINNIPEG	18	3	9	12	0						
TOTAL:	468	54	174	228	148						

CAREE	R RECOI	RD		REGULAR SEASON												PLAYOFFS			
Year	Team	League	GP	TOI	G	Α	PTS	+/-	PIM	PP	SH	GW	S	S %	GP	G	Α	PTS	PIM
2010-11	USNTDP	USHL	28	n/a	1	13	14	5	20	0	0	0	41	2.4			•••		
2011-12	USNTDP	USHL	20	n/a	4	8	12	5	6	1	0	1	40	10.0					
2012-13	Portland	WHL	61	n/a	14	42	56	46	33	4	0	2	n/a	n/a	21	5	10	15	4
2013-14	Nashville	NHL	77	19:37	6	19	25	-23	24	2	0	2	100	6					
2014-15	Nashville	NHL	82	19:53	8	19	27	3	20	2	1	0	123	6.5	6	0	4	4	6
2015-16	Nashville	NHL	40	19:38	1	10	11	-5	10	0	0	0	74	1.4					
	Columbus	NHL	41	24:27	2	18	20	-9	12	1	0	0	83	2.4					
2016-17	Columbus	NHL	75	23:24	12	30	42	6	24	1	0	3	152	7.9	5	0	2	2	0
2017-18	Columbus	NHL	78	24:36	16	41	57	10	30	7	0	4	249	6.4	6	1	4	5	4
2018-19	Columbus	NHL	75	25:49	9	37	46	1	28	0	0	4	184	4.9	10	3	6	9	0
CBJ Totals			269	24:35	39	126	165	8	94	9	0	11	668	5.8	21	4	12	1	4
NHL Totals			468	22:31	54	174	228	-17	148	13	1	13	965	5.6	27	4	16	20	10
WHL Totals			61	•••	14	42	56	46	33	4	0	2	•••	••••	21	5	10	15	4

3 JONES

2018-19 SEASON

- Ranked fourth in the NHL in TOI/game (25:49) and led Blue Jackets defensemen in assists and points with 9-37-46 in 75 games
- Set a CBJ record with his seventh career OT goal on Feb. 28 vs. Philadelphia
- Selected to play in his third-straight All-Star Game, helping the Metro Division capture the title with 3-2-5
- Collected 5-11-16 in 18 games from Nov. 26-Jan. 5, including two five-game point streaks (3-4-7 from Nov. 26-Dec. 6 and 1-4-5 from Dec. 27-Jan. 5)
- Collected his 100th career CBJ assist on Dec. 4 vs. Calgary
- Skated in his 200th career Blue Jackets game on Nov. 3 at Los Angeles

CAREER HIGHLIGHTS

- Became the first skater in club history to be named to the First or Second NHL All-Star Team where he earned Second Team honors in 2017-18
- Finished fourth in voting for the James Norris Memorial Trophy as the league's best defenseman in 2017-18
- Set career highs, as well as single season club records for most goals (tied with Werenski) and points by a defenseman, and was fourth-T among NHL blueliners in goals and 10th-T in points with 16-41-57 in 78 games
- Set then-career highs in goals (12) as well as in assists (30) and points (42) for the second-straight season in 2016-17
- His 12 goals in 2016-17 had tied the franchise mark for most goals by a defenseman in a single season (Bryan Berard; 2005-06)
- Made his NHL All-Star Game debut at STAPLES Center in Los Angeles in 2017, helping Metropolitan Division win the title with 2-0-2 and +4 in two games
- Posted 3-28-31 in 81 games in 2015-16, finishing second among CBJ defensemen in blocked shots (118) and leading club blueliners in assists and points
- Tallied 2-18-20 and logged 24:27 TOI/game in 41 contests with Columbus and collected 1-10-11 in 40 games with Nashville
- Made his Blue Jackets debut in his 200th career NHL game on Jan. 8, 2016 at Carolina
- Suited up for all six of Nashville's 2015 Western Conference Quarterfinal contests vs. Chicago, tying for the team lead in assists (4)
- Set then-career highs in goals, points, assists (tied) with 8-19-27 in 82 games with Nashville in 2014-15
- Was Nashville's only defenseman to appear in all 82 of the team's games in 2014-15
- Ranked fifth-T among NHL rookie defensemen in goals (6), sixth-T in assists (19) and seventh in points (25) in 2013-14
- Made his NHL debut on his 19th birthday on Oct. 3, 2013 at St. Louis

AMATEUR CAREER

- Recipient of the Jim Piggott Trophy as Western Hockey League Rookie of the Year, Canadian Hockey League's Top Prospect of the Year and was a WHL First-Team All-Star after ranking fourth among WHL blueliners, and first among rookie defensemen, in points with 14-42-56 with Portland in 2012-13
- Ranked second among WHL defensemen in goals (5) and plus/minus rating (+15), and third in points (15) during the 2013 WHL Playoffs, helping the Winterhawks claim the Ed Chynoweth Cup as league champions

INTERNATIONAL CAREER


- Appeared in three games for Team North America at the World Cup of Hockey 2016
- Named one of the United States' three best players for the second consecutive year at the 2015 IIHF World Championships after posting 1-3-4 in 10 games
- Named Best Defenseman, tournament All-Star and one of the United States' three best players at the 2014 IIHF World Championships after recording 2-9-11
- Led Team USA and all tournament defensemen in assists and points while playing as USA's youngest player at 2014 tournament
- Helped the United States claim the gold medal at the 2013 IIHF World Junior Championships, leading all defensemen in assists (6) and ranking second among blueliners in points (7) and plus/minus rating (+8), while skating as youngest member of Team USA



PERSONAL

- Nickname is "Jonesy"
- His favorite hockey player growing up was Hall of Famer Nick Lidstrom
- Favorite thing to watch is "Trailer Park Boys"
- Two things that someone may not know about him is that he likes to cook and he enjoys art
- His father, Popeye Jones, enjoyed an 11-year playing career in the NBA and is currently an assistant coach with the Indiana Pacers

- Signed a six-year contract extension with the Blue Jackets on June 29, 2016
- Acquired by Columbus from Nashville in exchange for Ryan Johansen on Jan. 6, 2016
- Nashville's first round pick, fourth overall, at the 2013 NHL Draft



JOONAS KORPISALO

Position: **GOALTENDER** Glove: **Left** Birthplace: **PORI, FINLAND**

Ht.: 6'3" Wt.: 191 Born: APR. 28, 1994

Resides: **HELSINKI**, **FINLAND**

SINGLE SEASON HIGHS

GP:	31, 2015-16
W:	16, 2015-16
MIN:	1,803, 2015-16
SV:	891, 2015-16
SV%:	.920, 2015-16
GAA:	2.60, 2015-16
SO:	1, 2016-17
A:	0
PIM:	2, 2015-16

GAME HIGHS

 SV:
 44, Feb. 9, 2016 vs. NYI

 S:
 48, Mar. 26, 2016 at NSH

 EV SV:
 44, Feb. 9, 2016 vs. NYI

 PP SV:
 8 (3x), Apr. 9, 2017 at TOR

 A:
 0

 PIM:
 2, Dec. 21, 2015 at PIT

 W Streak:
 4, Oct. 4-Oct. 27, 2018

 Pt Streak:
 7, Oct. 4-Nov. 15, 2018 (5-0-2)

 GP Streak:
 13, Jan. 21-Feb. 22, 2016 (12 GS)

 GS Streak:
 12, Jan. 23-Feb. 22, 2016

PENALTY SHOTS - 0

Date Opp. Shooter (Result)

MILESTONES

1st GP:	Dec. 14, 2015 vs. TBL
1st W:	Dec. 19, 2015 vs. PHI
1st SO:	Feb. 25, 2017 vs. NYI

	SV	S	S %	REC
2018-19	2	5	.400	0-1
CAREER	23	31	.742	6-3



V	S.	THE	Nŀ	łL		
TEAM	GP	W-L-OT	so	GA	GAA	SV%
ANAHEIM	3	2-0-1	0	8	2.59	.905
ARIZONA	0	0-0-0	0	0	0.00	.000
BOSTON	6	2-0-3	0	16	2.86	.906
BUFFALO	4	2-2-0	0	13	3.38	.903
CALGARY	3	1-1-0	0	4	2.42	.915
CAROLINA	5	2-0-2	0	9	1.93	.932
CHICAGO	1	0-1-0	0	5	5.00	.828
COLORADO	2	2-0-0	0	5	2.48	.912
COLUMBUS	0	0-0-0	0	0	0.00	.000
DALLAS	2	1-1-0	0	5	2.86	.921
DETROIT	3	2-0-0	0	8	3.56	.871
EDMONTON	5	1-2-0	0	14	3.82	.873
FLORIDA	4	3-1-0	0	14	3.46	.905
LOS ANGELES	1	0-1-0	0	5	5.00	.853
MINNESOTA	0	0-0-0	0	0	0.00	.000
MONTREAL	3	2-1-0	0	7	2.33	.921
NASHVILLE	4	1-3-0	0	13	3.25	.905
NEW JERSEY	3	2-1-0	0	4	1.35	.949
NY ISLANDERS	5	2-1-1	1	8	1.87	.941
NY RANGERS	5	2-2-1	0	16	3.17	.877
OTTAWA	4	3-1-0	0	12	3.01	.903
PHILADELPHIA	۱ 1	1-0-0	0	2	1.85	.938
PITTSBURGH	3	0-3-0	0	10	3.43	.900
SAN JOSE	0	0-0-0	0	0	0.00	.000
ST LOUIS	3	1-2-0	0	11	3.69	.901
TAMPA BAY	6	1-4-0	0	17	3.53	.876
TORONTO	6	4-2-0	0	16	2.67	.922
VANCOUVER	3	1-1-1	0	9	2.95	.902
VEGAS	1	1-0-0	0	1	1.00	.974
WASHINGTON	2	1-0-0	0	2	1.17	.958
WINNIPEG	2	1-1-0	0	7	3.56	<u>.879</u>
TOTAL:	90	41-31-9	1	241	2.89	.907

CARE	ER RECORE)					REGI	ULA	R SE	ASC	N					PL	AY	OFF	S
Year	Team	League	GP	W	L	ОТ	SO	GA	SA	SV%	GAA	MIN	GP	W-L	SO	GA	SV%	GAA	MIN
2012-13	Jokerit	Liiga	1	0	0	0	0	0	n/a	1.000	.00	15							
	Kiekko-Vantaa	Mestis	18	n/a	n/a	n/a	0	45	n/a	.900	2.71	997							
2013-14	Jokerit	Liiga	1	0	1	0	0	3	n/a	.813	5.32	34		•••			•••		
	Kiekko-Vantaa	Mestis	4	n/a	n/a	n/a	0	11	n/a	.895	3.31	199		•••			•••		
	Ilves Tampere Jr.	Fin-Jr.	2	n/a	n/a	n/a	0	5	n/a	.906	2.50	120		•••			•••		
	Ilves Tampere	Liiga	8	3	1	0	1	8	n/a	.957	1.42	337				•••			
	LeKi Lempaala	Mestis	2	n/a	n/a	n/a	0	7	n/a	.851	6.13	68				•••			
2014-15	Ilves Tampere	Liiga	38	14	13	7	2	83	n/a	.919	2.34	2,132	2			•••	.951	1.24	
	Springfield	AHL	3	0	2	0	0	9	74	.878	3.20	169							
2015-16	Columbus	NHL	31	16	11	4	0	78	969	.920	2.60	1,803				•••			
	Lake Erie	AHL	18	8	8	2	2	42	481	.913	2.36	1,066	9	6-2	0	25	.898	2.96	507
2016-17	Columbus	NHL	14	7	5	1	1	38	401	.905	2.88	791							
	Cleveland	AHL	16	7	6	3	0	42	451	.907	2.69	935							
2017-18	Columbus	NHL	18	8	8	1	0	58	564	.897	3.32	1,049							
	Cleveland	AHL	8	3	4	1	0	18	236	.924	2.26	479							
2018-19	Columbus	NHL	27	10	7	3	0	67	651	.897	2.95	1,361							
CBJ/NHL To			90	41	31	9	1	241	2,585	.907	2.89	-,	•••	•••	•••	•••	•••	•••	•••
AHL Totals			45	18	20	6	2	111	1,242	.911	2.51	2,649	9	6-2	0	25	.898	2.96	507
Liiga Total			48	17	15	7	3	94	•••	•••	•••	2,518	2	•••	•••	•••	.951	1.24	•••
Mestis Tota	als		24	•••	•••	•••	0	63	•••	•••	•••	1,264	•••	•••	•••	•••	•••	•••	•••

70 KORPISALO

2018-19 SEASON

- Turned aside 27-of-29 shots in a 6-2 victory in the season finale on Apr. 6 at Ottawa
- Stopped 32-of-33 shots in a 2-1 overtime win on Jan. 12 at Washington
- Set a new career high with a four-game win streak from Oct. 4-27 and seven-game regulation unbeaten streak from Oct. 4-Nov. 10 (5-0-2)
- Made 18 saves to pick up the win in the season opener on Oct. 4 at Detroit

CAREER HIGHLIGHTS

- Finished 8-8-1 with a 3.32 GAA in 18 games with Columbus in 2017-18
- Also went 3-4-1 with a 2.26 GAA and .924 SV% in eight outings with Cleveland (AHL) in 2017-18
- Went 7-5-1 with a 2.88 GAA and .905 SV% in 14 games with the Blue Jackets in 2016-17
- Turned aside all 24 shots for his first NHL shutout on Feb. 25, 2017 vs. the NY Islanders (7-0 W)
- Also posted a 7-6-3 record with a 2.69 GAA and .907 SV% in 16 games with Cleveland (AHL) in 2016-17
- Posted a 16-11-4 record with a 2.60 GAA and a .920 SV% in 31 contests with Columbus in 2015-16, leading the club in wins, GAA and SV%
- Finished third among NHL rookie goaltenders in wins and SV% and fourth in games played, shots-against (969) and saves (891)
- Went 13-3-3 with a 2.28 GAA and .929 SV% in 19 starts from Jan. 13-Mar. 8, 2016, including 12-straight starts from Jan. 23-Feb. 22, 2016
- Stopped 30 shots in regulation/overtime and 5-of-6 on Dec. 19, 2015 vs. Philadelphia to capture first NHL win (3-2 SOW)
- Made his NHL debut on Dec. 14, 2015 vs. Tampa Bay, turning aside 27 shots (2-1 L)
- Posted an 8-8-2 record with a 2.36 GAA and .913 SV% in 18 regular season contests with Lake Erie (AHL) in 2015-16
- Went 6-2 with a 2.96 GAA in nine playoff contests to help Lake Erie capture the 2016 Calder Cup
- Played in 38 games for Ilves of Finland's Elite League in 2014-15 before transitioning to Springfield (AHL)
- Finished 14-13-7 with a 2.34 GAA and .919 SV% for Ilves 2014-15
- Made 21 saves in AHL debut on Mar. 22, 2014 vs. Syracuse (4-1 L)
- Appeared in games for six different clubs in three different European leagues over the course of the 2013-14 season
- Earned a 1.42 GAA and .957 SV% in eight appearances with Ilves (Liiga) in 2013-14
- Recorded a 2.71 GAA and .900 SV% in 18 appearances with Kiekko in Finland's Mestis league in 2012-13

AMATEUR CAREER

- Spent the 2011-12 season with Jokerit (Finland Jr.), going 28-11 in 39 games
- Won the Jorma Valtonen Award as the top goaltender in Finland's junior league
- Appeared in 20 games in 2010-11 with Jokerit (Finland U-18)

INTERNATIONAL CAREER


- Represented Finland at the 2017 IIHF World Championships (2-3, 3.82 GAA, .858 SV% in six games)
- Represented Finland at the 2012 IIHF World U18 Junior Championships and went 3-3 with a 3.02 GAA, .902 SV% and one shutout in seven games, helping the club reach the bronze medal game



PERSONAL

- Nickname is "Korpi"
- Most memorable hockey moment was earning his first NHL victory on Dec. 19, 2015 vs. Philadelphia
- His hockey idol growing up was Miikka Kiprusoff
- Favorite athlete is F1 driver is Kimi Räikkönen
- Would attend the Champions League Final (soccer) if he could attend any sporting event in the world

- Re-signed to a one-year contract with the Blue Jackets on July 1, 2019
- Signed a two-year contract extension with Columbus on June 9, 2017
- Signed a three-year entry level contract with the Jackets on Mar. 21, 2014
- Columbus' third round pick, 62nd overall, at the 2012 NHL Draft



Position: **DEFENSE** Shot: **LEFT** Ht.: **6'2"** Wt.: **192** Born: **JULY 8, 1993**

Birthplace: VOLKETSWIL, SWITZERLAND Resides: ZURICH, SWITZERLAND

SINGLE SEASON HIGHS

GP:	25, 2018-19
G:	0
A:	5, 2018-19
PTS:	5, 2018-19
+/-:	9, 2015-16
PIM:	6, 2018-19
PPG:	0
SHG:	0
GWG:	0
S:	16, 2018-19
S%:	0.0 (3x), 2018-19
TOI:	17:21, 2015-16
Hits:	16, 2018-19
BkS:	21, 2018-19
Multi-G GP:	0
Multi-A GP:	1, 2018-19
Multi-Pt GP:	1, 2018-19

GAME HIGHS

G:	0
A:	2, Feb. 5, 2019 at COL
PTS:	2, Feb. 5, 2019 at COL
PIM:	2 (4x), Mar. 31, 2019 at BUF
+/-:	4 (2x), Apr. 6, 2016 at TOR
S:	4, Feb. 9, 2018 at WSH
TOI:	21:57, Apr. 4, 2016 vs. NYR
Hits:	3, Jan. 8, 2019 at TBL
BkS:	3 (2x), Feb. 19, 2019 at MTL
G Streak:	0
A Streak:	2 (3x), Mar. 28-30, 2019 (0-2-2)
Pt Streak:	2 (3x), Mar. 28-30, 2019 (0-2-2)
GP Streak:	8 (2x), Mar. 24, 2019-current

PENALTY SHOTS - 0

Date Opp. Goalie (Result)

CAREER HIGHLIGHTS

Multi-G GP:	0
Multi-A GP:	1x, Feb. 5, 2019 at COL (0-2-2)
Multi-Pt GP:	1x, Feb. 5, 2019 at COL (0-2-2)
3-Pt GP:	0
4+ Pt GP:	0
OTG:	0

MILESTONES

1st GP: Mar. 26, 2016 at NSH **1st A:** Jan. 30, 2018 vs. MIN

HAT TRICKS - 0

Date Opp. Goalie

	G	S	S %	GDG
2018-19	0	0	0.0	0
CAREER	0	0	0.0	0



VS.	THE	ΕN	HL		
TEAM	GP	G	Α	PTS	PIM
ANAHEIM	0	0	0	0	0
ARIZONA	2	0	0	0	2
BOSTON	1	0	0	0	0
BUFFALO	2	0	0	0	2
CALGARY	1	0	0	0	0
CAROLINA	2	0	0	0	0
CHICAGO	2	0	0	0	0
COLORADO	1	0	2	2	0
COLUMBUS	0	0	0	0	0
DALLAS	1	0	0	0	0
DETROIT	1	0	0	0	0
EDMONTON	0	0	0	0	0
FLORIDA	1	0	0	0	0
LOS ANGELES	0	0	0	0	0
MINNESOTA	1	0	1	1	0
MONTREAL	2	0	1	1	0
NASHVILLE	3	0	1	1	0
NEW JERSEY	1	0	0	0	0
NY ISLANDERS	4	0	0	0	0
NY RANGERS	2	0	0	0	0
OTTAWA	2	0	0	0	0
PHILADELPHIA	2	0	1	1	2
PITTSBURGH	1	0	0	0	0
SAN JOSE	2	0	2	2	0
ST LOUIS	0	0	0	0	0
TAMPA BAY	1	0	0	0	0
TORONTO	2	0	1	1	0
VANCOUVER	1	0	0	0	0
VEGAS	0	0	0	0	0
WASHINGTON	4	0	0	0	2
WINNIPEG	2	0	0	0	0
TOTAL:	44	0	9	9	8

CARE	ER RECOF	RD					REGI	JLA	R SE	ASO	N					PL	AY	OFF	S
Year	Team	League	GP	TOI	G	Α	PTS	+/-	PIM	PP	SH	GW	S	S %	GP	G	Α	PTS	PIM
2011-12	Luleå HF	SHL	3	n/a	0	0	0	0	0	0	0	0	3	0.0					
	Luleå J20	SuperElit	42	n/a	5	16	21	5	8	n/a	n/a	n/a	n/a	n/a	3	0	2	2	2
2012-13	Luleå HF	SHL	16	n/a	1	3	4	9	0	0	0	0	11	9.1	15	0	1	1	0
2013-14	Luleå HF	SHL	54	n/a	4	8	12	8	12	0	1	1	68	5.9	6	1	1	2	0
2014-15	Luleå HF	SHL	52	n/a	3	10	13	2	14	0	0	2	47	6.4	7	0	2	2	0
2015-16	Columbus	NHL	8	17:21	0	0	0	9	0	0	0	0	3	0.0					
	Lake Erie	AHL	33	n/a	3	10	13	3	8	1	0	0	41	7.3	17	1	4	5	2
2016-17	Cleveland	AHL	72	n/a	4	25	29	-7	43	2	0	0	95	4.2					
2017-18	Columbus	NHL	11	12:22	0	4	4	2	2	0	0	0	12	0.0					
	Cleveland	AHL	32	n/a	1	14	15	-3	20	1	0	0	56	1.8					
2018-19	Columbus	NHL	25	13:28	0	5	5	6	6	0	0	0	16	0.0	10	1	0	1	2
	Cleveland	AHL	5	n/a	1	1	2	0	0	1	0	1	14	7.1					
NHL/CBJ T	otals		44	13:54	0	9	9	17	8	0	0	0	31	0.0	10	1	0	1	2
AHL Totals	S		142	•••	9	50	59	-7	71	5	0	2	206	4.4	17	1	4	5	2
SHL Totals			125	•••	8	21	29	19	26	0	1	3	129	6.2	28	1	4	5	0
SuperElit 1	Totals		53	•••	7	17	24	0	10	•••	•••	•••	•••	•••	3	0	2	2	2

46 KUKAN

2018-19 SEASON

- Set career highs in assists, points and games played with 0-5-5 in 25 games
- Made his Stanley Cup Playoffs debut, skating in all 10 outings
- Notched his first career goal in Game 5 of the Eastern Conference Semifinals on May 4 at Boston
- Registered assists in two-straight games from Mar. 28-30 and was +6 in four contests from Mar. 24-30
- Collected his first career multi-assist/point game with two assists on Feb. 5 at Colorado
- Skated in the Blue Jackets' season opener on Oct. 4 at Detroit
- Added 1-1-2 in five games with Cleveland (AHL)

CAREER HIGHLIGHTS

- Posted 0-4-4 in 20 games with Columbus in 2017-18, including his first NHL point (assist) on Jan. 30 vs. Minnesota
- Added 1-14-15 in 32 contests with Cleveland (AHL) and was selected to play in the AHL All-Star Classic
- Collected 4-25-29 and 43 penalty minutes in 72 games with Cleveland (AHL) in 2016-17, ranking third on the team in assists and leading club defensemen in assists and points
- Made his NHL debut on Mar. 26, 2016 at Nashville and was +9 in eight contests with Columbus in 2015-16
- Tied franchise rookie record at +4 on Apr. 2, 2016 at Carolina and Apr. 6, 2016 at Toronto.
- Added 3-10-13 in 33 games with Lake Erie (AHL) in 2015-16 and notched 1-4-5 in 17 postseason contests to help the Monsters capture the Calder Cup
- Scored a goal in his AHL debut on Oct. 9, 2015 at Rochester
- Recorded 3-10-13 in 52 games in second full season with Luleå HF of the Swedish Hockey League in 2014-15
- Helped Luleå capture the 2015 Champions Hockey League championship, a tournament featuring teams from several first-tier leagues in Europe
- Played in 54 games for Luleå HF (SHL) in 2013-14, registering 4-8-12
- Played for three different teams in Sweden's hockey system, including 16 games with Luleå HF in 2012-13
- Made SHL debut in 2011-12, skating in three games with Luleå HF

AMATEUR CAREER

• Spent most of 2011-12 season with Luleå J20, registering 5-16-21 in 42 games

INTERNATIONAL CAREER

- Helped Switzerland capture silver at the 2018 IIHF World Championships with 1-2-3 in 10 games
- Played for Switzerland in the 2017 IIHF World Championships, recording 0-1-1 in eight games
- Represented Switzerland at the 2015 IIHF World Championships
- Skated in seven games for Switzerland at the 2014 IIHF World Championships
- Suited up for Switzerland at 2013 IIHF World Junior Championships, recording 0-1-1 in six contests
- Tallied 1-1-2 in six games for Switzerland at the 2012 IIHF World Junior Championships



PERSONAL

- Nickname is "Kuks"
- Most memorable hockey moment was scoring his first NHL goal against Boston in the 2019 Stanley Cup Playoffs
- Favorite sport is tennis and favorite athlete is Roger Federer
- His favorite vacation spot is anywhere on a beach
- Would have been a banker if he wasn't a hockey player

- Signed a two-year contract extension with Columbus on Mar. 14, 2018
- Signed a one-year, two-way NHL/AHL contract extension with the Blue Jackets on June 9, 2017
- Signed a two-year, entry level contract with Columbus on June 1, 2015





Position: DEFENSE Shot: LEFT Ht.: 6'1" Wt.: 206 Born: SEPT. 27, 1993

Birthplace: REGINA, SASKATCHEWAN Resides: REGINA, SASKATCHEWAN

SINGLE SEASON HIGHS

GP:	82, 2015-16
G:	4 (2x), 2015-16
A:	28, 2018-19
PTS:	29, 2018-19
+/-:	20, 2018-19
PIM:	40, 2015-16
PPG:	3, 2013-14
SHG:	0
GWG:	0
S:	90, 2015-16
S%:	12.5, 2014-15
TOI:	22:51, 2015-16
Hits:	51, 2015-16
BkS:	171, 2015-16
Multi-G GP:	0
Multi-A GP:	6, 2018-19
Multi-Pt GP:	6, 2018-19

GAME HIGHS

G:	1 (13x), Nov. 6, 2018 vs. DAL
A:	3, Feb. 16, 2019 at CHI
PTS:	3, Feb. 16, 2019 at CHI
PIM:	4 (6x), Nov. 4, 2017 at TBL
+/-:	4, Nov. 20, 2015 vs. NSH
S:	6, Nov. 24, 2018 at PIT
TOI:	31:49, Dec. 19, 2015 vs. PHI
Hits:	4, Mar. 26, 2016 at NSH
BkS:	8, Feb. 5, 2016 at CGY
G Streak:	1 (13x), Nov. 6, 2018 (1-0-1)
A Streak:	4, Jan. 10-17, 2014 (0-4-4)
Pt Streak:	4, Jan. 10-17, 2014 (0-4-4)
GP Streak:	83, Oct. 9, 2015-Oct. 13, 2016

PENALTY SHOTS - 0

Date Opp. Goalie (Result)

CAREER HIGHLIGHTS

Multi-G GP:	0
Multi-A GP	9x, Feb. 16, 2019 at CHI (0-3-3)
Multi-Pt GP:	12x, Feb. 16, 2019 at CHI (0-3-3)
3-Pt GP:	1x, Feb. 16, 2019 at CHI (0-3-3)
4+ Pt GP:	0
OTG:	0

MILESTONES

1st GP:	Oct. 4, 2013 vs. CGY
1st G:	Oct. 25, 2013 vs. TOR
1st A:	Oct. 10, 2013 at BUF
100th GP:	Nov. 22, 2015 vs. SJS
200th GP:	Jan. 21, 2017 vs. CAR
300th GP:	Dec. 23, 2018 at NJD
100th Pt:	Feb. 16, 2019 at CHI (2nd assist)

HAT TRICKS - 0

Date Opp.	Goalie
-----------	--------

	G	S	S %	GDG
2018-19	0	0	0.0	0
CAREER	0	0	0.0	0



NASHVILLE 7 1 1 2 NEW JERSEY 16 0 3 3 NY ISLANDERS 14 2 1 3 NY RANGERS 19 1 8 9 OTTAWA 13 0 3 3 PHILADELPHIA 12 1 5 6 PITTSBURGH 13 1 2 3 SAN JOSE 5 1 2 3 ST LOUIS 11 0 4 4 TAMPA BAY 15 0 4 4 TORONTO 12 3 3 6 VANCOUVER 8 0 1 1 VEGAS 3 0 0 0	ARIZONA 9 0 1 1 BOSTON 11 0 4 4 BUFFALO 12 0 6 6 CALGARY 9 0 4 4 CAROLINA 16 0 4 4 CHICAGO 8 0 4 4 COLORADO 7 1 4 5 COLUMBUS 0 0 0 0 DALLAS 6 1 1 2 DETROIT 13 0 4 4 EDMONTON 9 0 3 3 FLORIDA 12 0 4 4 LOS ANGELES 10 0 2 2 MINNESOTA 8 0 2 2 MINNESOTA 8 0 2 2 MONTREAL 11 0 0 0 NASHVILLE 7 1 1 2 NEW JERSEY 16 0 3 3 NY ISLANDERS 14 2 1 3 NY RANGERS 19 1 8 9 OTTAWA 13 0 3 3 PHILADELPHIA 12 1 5 6 PITTSBURGH 13 1 2 3 SAN JOSE 5 1 2 3 ST LOUIS 11 0 4 4 TAMPA BAY 15 0 4 4 TORONTO 12 3 3 6 VANCOUVER 8 0 1 1 VEGAS 3 0 0	TEAM	GP	G	Α	PTS	PIM
BOSTON 11 0 4 4 BUFFALO 12 0 6 6 CALGARY 9 0 4 4 CAROLINA 16 0 4 4 CHICAGO 8 0 4 4 COLORADO 7 1 4 5 COLUMBUS 0 0 0 0 DALLAS 6 1 1 2 DETROIT 13 0 4 4 EDMONTON 9 0 3 3 FLORIDA 12 0 4 4 LOS ANGELES 10 0 2 2 MINNESOTA 8 0 2 2 MINNESOTA 8 0 2 2 MONTREAL 11 0 0 0 1 NASHVILLE 7 1 1 2 NEW JERSEY 16 0 3 3 NY ISLANDERS 14 2 1 3 NY ISLANDERS 14 2 1 3 NY ISLANDERS 14 2 1 3 NY RANGERS 19 1 8 9 OTTAWA 13 0 3 3 PHILADELPHIA 12 1 5 6 PITTSBURGH 13 1 2 3 SAN JOSE 5 1 2 3 ST LOUIS 11 0 4 4 TAMPA BAY 15 0 4 4 TORONTO 12 3 3 6 VANCOUVER 8 0 1 1 VEGAS 3 0 0 0	BOSTON 11 0 4 4 BUFFALO 12 0 6 6 CALGARY 9 0 4 4 CAROLINA 16 0 4 4 CHICAGO 8 0 4 4 COLORADO 7 1 4 5 COLUMBUS 0 0 0 0 DALLAS 6 1 1 2 DETROIT 13 0 4 4 EDMONTON 9 0 3 3 FLORIDA 12 0 4 4 LOS ANGELES 10 0 2 2 MINNESOTA 8 0 2 2 MINNESOTA 8 0 2 2 MONTREAL 11 0 0 0 NASHVILLE 7 1 1 2 NEW JERSEY 16 0 3 3 NY ISLANDERS 14 2 1 3 NY ISLANDERS 14 2 1 3 NY ISLANDERS 19 1 8 9 OTTAWA 13 0 3 3 PHILADELPHIA 12 1 5 6 PITTSBURGH 13 1 2 3 SAN JOSE 5 1 2 3 ST LOUIS 11 0 4 4 TAMPA BAY 15 0 4 4 TORONTO 12 3 3 6 VANCOUVER 8 0 1 1 VEGAS 3 0 0	ANAHEIM	8	0	1	1	0
BUFFALO 12 0 6 6 CALGARY 9 0 4 4 CAROLINA 16 0 4 4 CHICAGO 8 0 4 4 COLORADO 7 1 4 5 COLUMBUS 0 0 0 0 DALLAS 6 1 1 2 DETROIT 13 0 4 4 EDMONTON 9 0 3 3 FLORIDA 12 0 4 4 LOS ANGELES 10 0 2 2 MINNESOTA 8 0 2 2 MINNESOTA 8 0 2 2 MONTREAL 11 0 0 0 1 NASHVILLE 7 1 1 2 NEW JERSEY 16 0 3 3 NY ISLANDERS 14 2 1 3 NY ISLANDERS 14 2 1 3 NY RANGERS 19 1 8 9 OTTAWA 13 0 3 3 PHILADELPHIA 12 1 5 6 PITTSBURGH 13 1 2 3 SAN JOSE 5 1 2 3 ST LOUIS 11 0 4 4 TAMPA BAY 15 0 4 TORONTO 12 3 3 6 VANCOUVER 8 0 1 1 VEGAS 3 0 0 0	BUFFALO 12 0 6 6 CALGARY 9 0 4 4 CAROLINA 16 0 4 4 CHICAGO 8 0 4 4 COLORADO 7 1 4 5 COLUMBUS 0 0 0 0 DALLAS 6 1 1 2 DETROIT 13 0 4 4 EDMONTON 9 0 3 3 FLORIDA 12 0 4 4 LOS ANGELES 10 0 2 2 MINNESOTA 8 0 2 2 MONTREAL 11 0 0 0 NASHVILLE 7 1 1 2 NEW JERSEY 16 0 3 3 NY ISLANDERS 14 2 1 3 NY ISLANDERS 14 2 1 3 NY ISLANDERS 19 1 8 9 OTTAWA 13 0 3 3 PHILADELPHIA 12 1 5 6 PITTSBURGH 13 1 2 3 SAN JOSE 5 1 2 3 SAN JOSE 5 1 2 3 SAN JOSE 5 1 2 3 ST LOUIS 11 0 4 4 TAMPA BAY 15 0 4 4 TORONTO 12 3 3 6 VANCOUVER 8 0 1 1 VEGAS 3 0 0	ARIZONA	9	0	1	1	6
CALGARY 9 0 4 4 CAROLINA 16 0 4 4 CHICAGO 8 0 4 4 COLORADO 7 1 4 5 COLUMBUS 0 0 0 0 DALLAS 6 1 1 2 DETROIT 13 0 4 4 EDMONTON 9 0 3 3 FLORIDA 12 0 4 4 LOS ANGELES 10 0 2 2 MINNESOTA 8 0 2 2 MINNESOTA 8 0 2 2 MONTREAL 11 0 0 0 1 NASHVILLE 7 1 1 2 NEW JERSEY 16 0 3 3 NY ISLANDERS 14 2 1 3 NY RANGERS 19 1 8 9 OTTAWA 13 0 3 3 PHILADELPHIA 12 1 5 6 PITTSBURGH 13 1 2 3 SAN JOSE 5 1 2 3 ST LOUIS 11 0 4 4 TAMPA BAY 15 0 4 TORONTO 12 3 3 6 VANCOUVER 8 0 1 1 VEGAS 3 0 0 0	CALGARY 9 0 4 4 CAROLINA 16 0 4 4 CHICAGO 8 0 4 4 COLORADO 7 1 4 5 COLUMBUS 0 0 0 0 DALLAS 6 1 1 2 DETROIT 13 0 4 4 EDMONTON 9 0 3 3 FLORIDA 12 0 4 4 LOS ANGELES 10 0 2 2 MINNESOTA 8 0 2 2 MONTREAL 11 0 0 0 NASHVILLE 7 1 1 2 NEW JERSEY 16 0 3 3 NY ISLANDERS 14 2 1 3 NY ISLANDERS 14 2 1 3 NY ISLANDERS 19 1 8 9 OTTAWA 13 0 3 3 PHILADELPHIA 12 1 5 6 PITTSBURGH 13 1 2 3 SAN JOSE 5 1 2 3 ST LOUIS 11 0 4 4 TAMPA BAY 15 0 4 4 TORONTO 12 3 3 6 VANCOUVER 8 0 1 1 VEGAS 3 0 0	BOSTON	11	0	4	4	4
CAROLINA 16 0 4 4 CHICAGO 8 0 4 4 COLORADO 7 1 4 5 COLUMBUS 0 0 0 0 DALLAS 6 1 1 2 DETROIT 13 0 4 4 EDMONTON 9 0 3 3 FLORIDA 12 0 4 4 LOS ANGELES 10 0 2 2 MINNESOTA 8 0 2 2 MONTREAL 11 0 0 0 1 NASHVILLE 7 1 1 2 NEW JERSEY 16 0 3 3 NY ISLANDERS 14 2 1 3 NY RANGERS 19 1 8 9 OTTAWA 13 0 3 3 PHILADELPHIA 12 1 5 6 PITTSBURGH 13 1 2 3 SAN JOSE 5 1 2 3 ST LOUIS 11 0 4 4 TAMPA BAY 15 0 4 4 TORONTO 12 3 3 6 VANCOUVER 8 0 1 1 VEGAS 3 0 0 0	CAROLINA 16 0 4 4 CHICAGO 8 0 4 4 COLORADO 7 1 4 5 COLUMBUS 0 0 0 0 DALLAS 6 1 1 2 DETROIT 13 0 4 4 EDMONTON 9 0 3 3 FLORIDA 12 0 4 4 LOS ANGELES 10 0 2 2 MINNESOTA 8 0 2 2 MONTREAL 11 0 0 0 NASHVILLE 7 1 1 2 NEW JERSEY 16 0 3 3 NY ISLANDERS 14 2 1 3 NY RANGERS 19 1 8 9 OTTAWA 13 0 3 3 PHILADELPHIA 12 1 5 6 PITTSBURGH 13 1 2 3 SAN JOSE 5 1 2 3 ST LOUIS 11 0 4 4 TAMPA BAY 15 0 4 4 TORONTO 12 3 3 6 VANCOUVER 8 0 1 1 VEGAS 3 0 0	BUFFALO	12	0	6	6	2
CHICAGO 8 0 4 4 COLORADO 7 1 4 5 COLUMBUS 0 0 0 0 DALLAS 6 1 1 2 DETROIT 13 0 4 4 EDMONTON 9 0 3 3 FLORIDA 12 0 4 4 LOS ANGELES 10 0 2 2 MINNESOTA 8 0 2 2 MONTREAL 11 0 0 0 1 NASHVILLE 7 1 1 2 NEW JERSEY 16 0 3 3 NY ISLANDERS 14 2 1 3 NY RANGERS 19 1 8 9 OTTAWA 13 0 3 3 PHILADELPHIA 12 1 5 6 PITTSBURGH 13 1 2 3 SAN JOSE 5 1 2 3 ST LOUIS 11 0 4 4 TAMPA BAY 15 0 4 4 TORONTO 12 3 3 6 VANCOUVER 8 0 1 1 VEGAS 3 0 0 0	CHICAGO 8 0 4 4 COLORADO 7 1 4 5 COLUMBUS 0 0 0 0 DALLAS 6 1 1 2 DETROIT 13 0 4 4 EDMONTON 9 0 3 3 FLORIDA 12 0 4 4 LOS ANGELES 10 0 2 2 MINNESOTA 8 0 2 2 MONTREAL 11 0 0 0 NASHVILLE 7 1 1 2 NEW JERSEY 16 0 3 3 NY ISLANDERS 14 2 1 3 NY RANGERS 19 1 8 9 OTTAWA 13 0 3 3 PHILADELPHIA 12 1 5 6 PITTSBURGH 13 1 2 3 SAN JOSE 5 1 2 3 ST LOUIS 11 0 4 4 TAMPA BAY 15 0 4 4 TORONTO 12 3 3 6 VANCOUVER 8 0 1 1 VEGAS 3 0 0	CALGARY	9	0	4	4	2
COLORADO 7 1 4 5 COLUMBUS 0 0 0 0 DALLAS 6 1 1 2 DETROIT 13 0 4 4 EDMONTON 9 0 3 3 FLORIDA 12 0 4 4 LOS ANGELES 10 0 2 2 MINNESOTA 8 0 2 2 MONTREAL 11 0 0 0 1 NASHVILLE 7 1 1 2 NEW JERSEY 16 0 3 3 NY ISLANDERS 14 2 1 3 NY RANGERS 19 1 8 9 OTTAWA 13 0 3 3 PHILADELPHIA 12 1 5 6 PITTSBURGH 13 1 2 3 SAN JOSE 5 1 2 3 ST LOUIS 11 0 4 4 TAMPA BAY 15 0 4 4 TORONTO 12 3 3 6 VANCOUVER 8 0 1 1 VEGAS 3 0 0 0	COLORADO 7 1 4 5 COLUMBUS 0 0 0 0 DALLAS 6 1 1 2 DETROIT 13 0 4 4 EDMONTON 9 0 3 3 FLORIDA 12 0 4 4 LOS ANGELES 10 0 2 2 MINNESOTA 8 0 2 2 MONTREAL 11 0 0 0 NASHVILLE 7 1 1 2 NEW JERSEY 16 0 3 3 NY ISLANDERS 14 2 1 3 NY RANGERS 19 1 8 9 OTTAWA 13 0 3 3 PHILADELPHIA 12 1 5 6 PITTSBURGH 13 1 2 3 SAN JOSE 5 1 2 3 ST LOUIS 11 0 4 4 TAMPA BAY 15 0 4 4 TORONTO 12 3 3 6 VANCOUVER 8 0 1 1 VEGAS 3 0 0	CAROLINA	16	0	4	4	4
COLUMBUS 0 0 0 0 0 DALLAS 6 1 1 2 DETROIT 13 0 4 4 EDMONTON 9 0 3 3 FLORIDA 12 0 4 4 LOS ANGELES 10 0 2 2 MINNESOTA 8 0 2 2 MINNESOTA 8 0 2 2 MONTREAL 11 0 0 0 1 NASHVILLE 7 1 1 2 NEW JERSEY 16 0 3 3 NY ISLANDERS 14 2 1 3 NY RANGERS 19 1 8 9 OTTAWA 13 0 3 3 PHILADELPHIA 12 1 5 6 PITTSBURGH 13 1 2 3 SAN JOSE 5 1 2 3 ST LOUIS 11 0 4 4 TAMPA BAY 15 0 4 4 TORONTO 12 3 3 6 VANCOUVER 8 0 1 1 VEGAS 3 0 0 0	COLUMBUS 0 0 0 0 0 DALLAS 6 1 1 2 DETROIT 13 0 4 4 EDMONTON 9 0 3 3 FLORIDA 12 0 4 4 LOS ANGELES 10 0 2 2 MINNESOTA 8 0 2 2 MONTREAL 11 0 0 0 NASHVILLE 7 1 1 2 NEW JERSEY 16 0 3 3 NY ISLANDERS 14 2 1 3 NY RANGERS 19 1 8 9 OTTAWA 13 0 3 3 PHILADELPHIA 12 1 5 6 PITTSBURGH 13 1 2 3 SAN JOSE 5 1 2 3 ST LOUIS 11 0 4 4 TAMPA BAY 15 0 4 4 TORONTO 12 3 3 6 VANCOUVER 8 0 1 1 VEGAS 3 0 0	CHICAGO	8	0	4	4	2
DALLAS 6 1 1 2 DETROIT 13 0 4 4 EDMONTON 9 0 3 3 FLORIDA 12 0 4 4 LOS ANGELES 10 0 2 2 MINNESOTA 8 0 2 2 MONTREAL 11 0 0 0 1 NASHVILLE 7 1 1 2 NEW JERSEY 16 0 3 3 NY ISLANDERS 14 2 1 3 NY RANGERS 19 1 8 9 OTTAWA 13 0 3 3 PHILADELPHIA 12 1 5 6 PITTSBURGH 13 1 2 3 SAN JOSE 5 1 2 3 ST LOUIS 11 0 4 4 TAMPA BAY 15 0 4 4 TORONTO 12 3 3 6 VANCOUVER 8 0 1 1 VEGAS 3 0 0 0	DALLAS 6 1 1 2 DETROIT 13 0 4 4 EDMONTON 9 0 3 3 FLORIDA 12 0 4 4 LOS ANGELES 10 0 2 2 MINNESOTA 8 0 2 2 MONTREAL 11 0 0 0 NASHVILLE 7 1 1 2 NEW JERSEY 16 0 3 3 NY ISLANDERS 14 2 1 3 NY RANGERS 19 1 8 9 OTTAWA 13 0 3 3 PHILADELPHIA 12 1 5 6 PITTSBURGH 13 1 2 3 SAN JOSE 5 1 2 3 ST LOUIS 11 0 4 4 TAMPA BAY 15 0 4 4 TORONTO 12 3 3 6 VANCOUVER 8 0 1 1 VEGAS 3 0 0 0	COLORADO	7	1	4	5	4
DETROIT 13 0 4 4 EDMONTON 9 0 3 3 FLORIDA 12 0 4 4 LOS ANGELES 10 0 2 2 MINNESOTA 8 0 2 2 MONTREAL 11 0 0 0 1 NASHVILLE 7 1 1 2 NEW JERSEY 16 0 3 3 NY ISLANDERS 14 2 1 3 NY RANGERS 19 1 8 9 OTTAWA 13 0 3 3 PHILADELPHIA 12 1 5 6 PITTSBURGH 13 1 2 3 SAN JOSE 5 1 2 3 ST LOUIS 11 0 4 4 TAMPA BAY 15 0 4 4 TORONTO 12 3 3 6 VANCOUVER 8 0 1 1 VEGAS 3 0 0 0	DETROIT 13 0 4 4 EDMONTON 9 0 3 3 FLORIDA 12 0 4 4 LOS ANGELES 10 0 2 2 MINNESOTA 8 0 2 2 MONTREAL 11 0 0 0 NASHVILLE 7 1 1 2 NEW JERSEY 16 0 3 3 NY ISLANDERS 14 2 1 3 NY RANGERS 19 1 8 9 OTTAWA 13 0 3 3 PHILADELPHIA 12 1 5 6 PITTSBURGH 13 1 2 3 SAN JOSE 5 1 2 3 ST LOUIS 11 0 4 4 TAMPA BAY 15 0 4 4 TORONTO 12 3 3 6 VANCOUVER 8 0 1 1 VEGAS 3 0 0 0	COLUMBUS	0	0	0	0	0
EDMONTON 9 0 3 3 3 FLORIDA 12 0 4 4 LOS ANGELES 10 0 2 2 MINNESOTA 8 0 2 2 MONTREAL 11 0 0 0 1 NASHVILLE 7 1 1 2 NEW JERSEY 16 0 3 3 NY ISLANDERS 14 2 1 3 NY RANGERS 19 1 8 9 OTTAWA 13 0 3 3 PHILADELPHIA 12 1 5 6 PITTSBURGH 13 1 2 3 SAN JOSE 5 1 2 3 ST LOUIS 11 0 4 4 TAMPA BAY 15 0 4 4 TORONTO 12 3 3 6 VANCOUVER 8 0 1 1 VEGAS 3 0 0 0	EDMONTON 9 0 3 3 FLORIDA 12 0 4 4 LOS ANGELES 10 0 2 2 MINNESOTA 8 0 2 2 MONTREAL 11 0 0 0 NASHVILLE 7 1 1 2 NEW JERSEY 16 0 3 3 NY ISLANDERS 14 2 1 3 NY RANGERS 19 1 8 9 OTTAWA 13 0 3 3 PHILADELPHIA 12 1 5 6 PITTSBURGH 13 1 2 3 SAN JOSE 5 1 2 3 ST LOUIS 11 0 4 4 TAMPA BAY 15 0 4 4 TORONTO 12 3 3 6 VANCOUVER 8 0 1 1 VEGAS 3 0 0 0	DALLAS	6	1	1	2	0
FLORIDA 12 0 4 4 LOS ANGELES 10 0 2 2 MINNESOTA 8 0 2 2 MONTREAL 11 0 0 0 1 NASHVILLE 7 1 1 2 NEW JERSEY 16 0 3 3 NY ISLANDERS 14 2 1 3 NY RANGERS 19 1 8 9 OTTAWA 13 0 3 3 PHILADELPHIA 12 1 5 6 PITTSBURGH 13 1 2 3 SAN JOSE 5 1 2 3 ST LOUIS 11 0 4 4 TAMPA BAY 15 0 4 4 TORONTO 12 3 3 6 VANCOUVER 8 0 1 1 VEGAS 3 0 0 0	FLORIDA 12 0 4 4 LOS ANGELES 10 0 2 2 MINNESOTA 8 0 2 2 MONTREAL 11 0 0 0 NASHVILLE 7 1 1 2 NEW JERSEY 16 0 3 3 NY ISLANDERS 14 2 1 3 NY RANGERS 19 1 8 9 OTTAWA 13 0 3 3 PHILADELPHIA 12 1 5 6 PITTSBURGH 13 1 2 3 SAN JOSE 5 1 2 3 ST LOUIS 11 0 4 4 TAMPA BAY 15 0 4 4 TORONTO 12 3 3 6 VANCOUVER 8 0 1 1 VEGAS 3 0 0	DETROIT	13	0	4	4	2
LOS ANGELES 10 0 2 2 MINNESOTA 8 0 2 2 MONTREAL 11 0 0 0 1 NASHVILLE 7 1 1 2 NEW JERSEY 16 0 3 3 NY ISLANDERS 14 2 1 3 NY RANGERS 19 1 8 9 OTTAWA 13 0 3 3 PHILADELPHIA 12 1 5 6 PITTSBURGH 13 1 2 3 SAN JOSE 5 1 2 3 ST LOUIS 11 0 4 4 TAMPA BAY 15 0 4 4 TORONTO 12 3 3 6 VANCOUVER 8 0 1 1 VEGAS 3 0 0 0	LOS ANGELES 10 0 2 2 MINNESOTA 8 0 2 2 MONTREAL 11 0 0 0 NASHVILLE 7 1 1 2 NEW JERSEY 16 0 3 3 NY ISLANDERS 14 2 1 3 NY RANGERS 19 1 8 9 OTTAWA 13 0 3 3 PHILADELPHIA 12 1 5 6 PITTSBURGH 13 1 2 3 SAN JOSE 5 1 2 3 ST LOUIS 11 0 4 4 TAMPA BAY 15 0 4 4 TORONTO 12 3 3 6 VANCOUVER 8 0 1 1 VEGAS 3 0 0 0	EDMONTON	9	0	3	3	4
MINNESOTA 8 0 2 2 MONTREAL 11 0 0 0 1 NASHVILLE 7 1 1 2 NEW JERSEY 16 0 3 3 NY ISLANDERS 14 2 1 3 NY RANGERS 19 1 8 9 OTTAWA 13 0 3 3 PHILADELPHIA 12 1 5 6 PITTSBURGH 13 1 2 3 SAN JOSE 5 1 2 3 ST LOUIS 11 0 4 4 TAMPA BAY 15 0 4 4 TORONTO 12 3 3 6 VANCOUVER 8 0 1 1 VEGAS 3 0 0 0	MINNESOTA 8 0 2 2 MONTREAL 11 0 0 0 NASHVILLE 7 1 1 2 NEW JERSEY 16 0 3 3 NY ISLANDERS 14 2 1 3 NY RANGERS 19 1 8 9 OTTAWA 13 0 3 3 PHILADELPHIA 12 1 5 6 PITTSBURGH 13 1 2 3 SAN JOSE 5 1 2 3 ST LOUIS 11 0 4 4 TAMPA BAY 15 0 4 4 TORONTO 12 3 3 6 VANCOUVER 8 0 1 1 VEGAS 3 0 0	FLORIDA	12	0	4	4	4
MONTREAL 11 0 0 0 1 NASHVILLE 7 1 1 2 NEW JERSEY 16 0 3 3 NY ISLANDERS 14 2 1 3 NY RANGERS 19 1 8 9 OTTAWA 13 0 3 3 PHILADELPHIA 12 1 5 6 PITTSBURGH 13 1 2 3 SAN JOSE 5 1 2 3 ST LOUIS 11 0 4 4 TAMPA BAY 15 0 4 4 TORONTO 12 3 3 6 VANCOUVER 8 0 1 1 VEGAS 3 0 0 0	MONTREAL 11 0 0 0 0 NASHVILLE 7 1 1 2 NEW JERSEY 16 0 3 3 NY ISLANDERS 14 2 1 3 NY RANGERS 19 1 8 9 OTTAWA 13 0 3 3 PHILADELPHIA 12 1 5 6 PITTSBURGH 13 1 2 3 SAN JOSE 5 1 2 3 ST LOUIS 11 0 4 4 TAMPA BAY 15 0 4 4 TORONTO 12 3 3 6 VANCOUVER 8 0 1 1 VEGAS 3 0 0 0	LOS ANGELES	10	0	2	2	4
NASHVILLE 7 1 1 2 NEW JERSEY 16 0 3 3 NY ISLANDERS 14 2 1 3 NY RANGERS 19 1 8 9 OTTAWA 13 0 3 3 PHILADELPHIA 12 1 5 6 PITTSBURGH 13 1 2 3 SAN JOSE 5 1 2 3 ST LOUIS 11 0 4 4 TAMPA BAY 15 0 4 4 TORONTO 12 3 3 6 VANCOUVER 8 0 1 1 VEGAS 3 0 0 0	NASHVILLE 7 1 1 2 NEW JERSEY 16 0 3 3 NY ISLANDERS 14 2 1 3 NY RANGERS 19 1 8 9 OTTAWA 13 0 3 3 PHILADELPHIA 12 1 5 6 PITTSBURGH 13 1 2 3 SAN JOSE 5 1 2 3 ST LOUIS 11 0 4 4 TAMPA BAY 15 0 4 4 TORONTO 12 3 3 6 VANCOUVER 8 0 1 1 VEGAS 3 0 0 0	MINNESOTA	8	0	2	2	4
NEW JERSEY 16 0 3 3 NY ISLANDERS 14 2 1 3 NY RANGERS 19 1 8 9 OTTAWA 13 0 3 3 PHILADELPHIA 12 1 5 6 PITTSBURGH 13 1 2 3 SAN JOSE 5 1 2 3 ST LOUIS 11 0 4 4 TAMPA BAY 15 0 4 4 TORONTO 12 3 3 6 VANCOUVER 8 0 1 1 VEGAS 3 0 0 0	NEW JERSEY 16 0 3 3 NY ISLANDERS 14 2 1 3 NY RANGERS 19 1 8 9 OTTAWA 13 0 3 3 PHILADELPHIA 12 1 5 6 PITTSBURGH 13 1 2 3 SAN JOSE 5 1 2 3 ST LOUIS 11 0 4 4 TAMPA BAY 15 0 4 4 TORONTO 12 3 3 6 VANCOUVER 8 0 1 1 VEGAS 3 0 0 0	MONTREAL	11	0	0	0	10
NY ISLANDERS 14 2 1 3 NY RANGERS 19 1 8 9 OTTAWA 13 0 3 3 PHILADELPHIA 12 1 5 6 PITTSBURGH 13 1 2 3 SAN JOSE 5 1 2 3 ST LOUIS 11 0 4 4 TAMPA BAY 15 0 4 4 TORONTO 12 3 3 6 VANCOUVER 8 0 1 1 VEGAS 3 0 0 0	NY ISLANDERS 14 2 1 3 NY RANGERS 19 1 8 9 OTTAWA 13 0 3 3 PHILADELPHIA 12 1 5 6 PITTSBURGH 13 1 2 3 SAN JOSE 5 1 2 3 ST LOUIS 11 0 4 4 TAMPA BAY 15 0 4 4 TORONTO 12 3 3 6 VANCOUVER 8 0 1 1 VEGAS 3 0 0 0	NASHVILLE	7	1	1	2	2
NY RANGERS 19 1 8 9 OTTAWA 13 0 3 3 PHILADELPHIA 12 1 5 6 PITTSBURGH 13 1 2 3 SAN JOSE 5 1 2 3 ST LOUIS 11 0 4 4 TAMPA BAY 15 0 4 4 TORONTO 12 3 3 6 VANCOUVER 8 0 1 1 VEGAS 3 0 0 0	NY RANGERS 19 1 8 9 OTTAWA 13 0 3 3 PHILADELPHIA 12 1 5 6 PITTSBURGH 13 1 2 3 SAN JOSE 5 1 2 3 ST LOUIS 11 0 4 4 TAMPA BAY 15 0 4 4 TORONTO 12 3 3 6 VANCOUVER 8 0 1 1 VEGAS 3 0 0 0	NEW JERSEY	16	0	3	3	2
OTTAWA 13 0 3 3 PHILADELPHIA 12 1 5 6 PITTSBURGH 13 1 2 3 SAN JOSE 5 1 2 3 ST LOUIS 11 0 4 4 TAMPA BAY 15 0 4 4 TORONTO 12 3 3 6 VANCOUVER 8 0 1 1 VEGAS 3 0 0 0	OTTAWA 13 0 3 3 PHILADELPHIA 12 1 5 6 PITTSBURGH 13 1 2 3 SAN JOSE 5 1 2 3 ST LOUIS 11 0 4 4 TAMPA BAY 15 0 4 4 TORONTO 12 3 3 6 VANCOUVER 8 0 1 1 VEGAS 3 0 0 0	NY ISLANDERS	14	2	1	3	0
PHILADELPHIA 12 1 5 6 PITTSBURGH 13 1 2 3 SAN JOSE 5 1 2 3 ST LOUIS 11 0 4 4 TAMPA BAY 15 0 4 4 TORONTO 12 3 3 6 VANCOUVER 8 0 1 1 VEGAS 3 0 0 0	PHILADELPHIA 12 1 5 6 PITTSBURGH 13 1 2 3 SAN JOSE 5 1 2 3 ST LOUIS 11 0 4 4 TAMPA BAY 15 0 4 4 TORONTO 12 3 3 6 VANCOUVER 8 0 1 1 VEGAS 3 0 0 0	NY RANGERS	19	1	8	9	0
PITTSBURGH 13 1 2 3 SAN JOSE 5 1 2 3 ST LOUIS 11 0 4 4 TAMPA BAY 15 0 4 4 TORONTO 12 3 3 6 VANCOUVER 8 0 1 1 VEGAS 3 0 0 0	PITTSBURGH 13 1 2 3 SAN JOSE 5 1 2 3 ST LOUIS 11 0 4 4 TAMPA BAY 15 0 4 4 TORONTO 12 3 3 6 VANCOUVER 8 0 1 1 VEGAS 3 0 0 0	OTTAWA	13	0			4
SAN JOSE 5 1 2 3 ST LOUIS 11 0 4 4 TAMPA BAY 15 0 4 4 TORONTO 12 3 3 6 VANCOUVER 8 0 1 1 VEGAS 3 0 0 0	SAN JOSE 5 1 2 3 ST LOUIS 11 0 4 4 TAMPA BAY 15 0 4 4 TORONTO 12 3 3 6 VANCOUVER 8 0 1 1 VEGAS 3 0 0 0	PHILADELPHIA	12	1	5	6	4
ST LOUIS 11 0 4 4 TAMPA BAY 15 0 4 4 TORONTO 12 3 3 6 VANCOUVER 8 0 1 1 VEGAS 3 0 0 0	ST LOUIS 11 0 4 4 TAMPA BAY 15 0 4 4 TORONTO 12 3 3 6 VANCOUVER 8 0 1 1 VEGAS 3 0 0 0	PITTSBURGH	13	1	2	3	4
TAMPA BAY 15 0 4 4 TORONTO 12 3 3 6 VANCOUVER 8 0 1 1 VEGAS 3 0 0 0	TAMPA BAY 15 0 4 4 TORONTO 12 3 3 6 VANCOUVER 8 0 1 1 VEGAS 3 0 0 0	SAN JOSE	5	1	2	3	2
TORONTO 12 3 3 6 VANCOUVER 8 0 1 1 VEGAS 3 0 0 0	TORONTO 12 3 3 6 VANCOUVER 8 0 1 1 VEGAS 3 0 0 0	ST LOUIS	11	0	4	4	6
VANCOUVER 8 0 1 1 VEGAS 3 0 0 0	VANCOUVER 8 0 1 1 VEGAS 3 0 0 0	TAMPA BAY	15	0	4	4	4
VEGAS 3 0 0 0	VEGAS 3 0 0 0	TORONTO	12	3	3	6	2
		VANCOUVER	8	0	1	1	6
	WASHINGTON 15 1 3 4	VEGAS	3	0	0	0	0
WASHINGTON 15 1 3 4 1		WASHINGTON	15	1_	3	4	10

CARE	ER RECOI	RD					REGI	JLA	R SE	ASO	N					PL.	AYO	OFF	S
Year	Team	League	GP	TOI	G	Α	PTS	+/-	PIM	PP	SH	GW	S	S %	GP	G	Α	PTS	PIM
2008-09	Everett	WHL													5	0	1	1	2
2009-10	Everett	WHL	52	n/a	5	22	27	33	31	3	0	0	n/a	n/a	7	2	5	7	2
2010-11	Everett	WHL	70	n/a	6	40	46	18	45	3	0	1	n/a	n/a	4	1	2	3	4
2011-12	Everett	WHL	46	n/a	9	22	31	0	31	2	1	0	n/a	n/a	4	3	2	5	0
2012-13	Everett	WHL	23	n/a	2	15	17	0	14	2	0	0	n/a	n/a					
2013-14	Columbus	NHL	66	19:52	4	17	21	4	10	3	0	0	62	6.5	5	0	1	1	0
2014-15	Columbus	NHL	12	18:55	1	2	3	1	8	1	0	0	8	12.5					
2015-16	Columbus	NHL	82	22:51	4	21	25	-10	40	1	0	0	90	4.4					
2016-17	Columbus	NHL	60	18:20	2	9	11	3	24	0	0	0	52	3.8					
2017-18	Columbus	NHL	44	18:26	1	11	12	4	8	0	0	0	34	2.9	6	0	1	1	2
	Cleveland	AHL	1	n/a	1	0	1	0	0	0	0	0	2	50.0					
2018-19	Columbus	NHL	56	21:26	1	28	29	20	10	0	0	0	71	1.4					
CBJ/NHL T	otals		320	20:23	13	88	101	22	100	5	0	0	317	4.1	11	0	2	2	2
AHL Totals	5		1		1	0	1	0	0	0	0	0	2	50.0	•••	•••	•••	•••	
WHL Total	S		191	•••	22	99	121	51	121	10	1	1	•••	•••	20	6	10	16	8

27 MURRAY

2018-19 SEASON

- Set single-season career highs and finished third among CBJ blueliners in assists and points with 1-28-29 in 56 games
- Missed final 24 games of regular season as well as the entire 2019 Stanley Cup Playoffs with an upper body injury
- Set a single-game career high in assists and points with three assists, reaching 100 career NHL points in the process, on Feb. 16 at Chicago
- Collected assists in three-straight games from Dec. 31-Jan. 5 (0-3-3)
- Posted 0-7-7 in 10 appearances from Oct. 9-Nov. 1

CAREER HIGHLIGHTS

- Tallied 1-11-12 in 44 games with Columbus in 2017-18, missing 35 games due to injury
- Notched 2-9-11 in 60 games with the Jackets in 2016-17
- Set then career highs in assists, points, penalty minutes and tied career high in goals with 4-21-25 and 40 penalty minutes in 82 games in 2015-16
- Led Columbus and was 14th in the NHL in blocked shots (171), recording a blocked shot in 48-straight games from Dec. 17, 2015-Apr. 8, 2016, the longest streak since the Coyotes' Zbynek Michalek finished the 2008-09 season with a 77-game blocked shot streak
- Tallied his first career multi-assist game with two assists on Feb. 22, 2016 at Boston
- Missed 68 games with knee and ankle injuries in 2014-15
- Finished second on the Jackets in blocked shots (97) and fourth in TOI/ game (19:52) in rookie pro/NHL season in 2013-14
- Among first-year blueliners, finished fourth in TOI/game, eighth in blocked shots, third-T in PPG (3), fifth-T in PP points (7) and 10th-T in points (21) in 2013-14
- Scored his first career NHL goal on Oct. 25, 2013 vs. Toronto (Jonathan Bernier)

AMATEUR CAREER

- Skated in 191 career WHL games with Everett Silvertips, recording 22-99-121 and a +51 rating from 2009-12
- Appeared in 23 games with the Silvertips in 2012-13 prior to suffering a season-ending shoulder injury on Nov. 16, 2012 at Victoria
- Led all Everett defensemen in goals, assists and points in 2011-12 with 9-22-31 in 46 games
- Set WHL career highs in games (70), assists (40) and points (46, 17th among league D) in 2010-11
- Named Everett's Rookie of the Year with 5-22-27 in 52 games in 2009-10

INTERNATIONAL CAREER

- Appeared in three games for Team North America at the World Cup of Hockey 2016
- Helped Canada win gold at the 2016 IIHF World Championships with 0-5-5 and was +6 in 10 contests
- Tallied 0-3-3 and was +6 in six games at 2012 IIHF World Junior Championships, helping Canada win a bronze medal
- Was the second-youngest player to ever represent Hockey Canada at the IIHF World Championships (Paul Kariya in 1993), skating in six games in 2012
- Named captain of Team Canada at the 2011 IIHF World U18 Junior Championships, ranking second on the team in points (10) in seven games and was selected First Team All-Star
- Had two assists in five games for Team Canada at 2010 Ivan Hlinka Memorial Tournament



PERSONAL

- Nickname is "Mur"
- His hockey idol growing up was Hall of Famer Scott Niedermayer
- Would have been a dentist if he wasn't a hockey player
- Has been playing the piano and the guitar for several years
- One thing on his Bucket List is to learn to sail

- Signed a two-year contract extension with the Blue Jackets on July 1, 2019
- Signed a one-year qualifying offer with Columbus on July 14, 2018
- Signed a two-year contract extension with the Blue Jackets on Feb. 11, 2016
- Signed a three-year, entry level contract with Columbus on July 24, 2012
- Columbus' first round pick, second overall, at the 2012 NHL Draft





Position: CENTER Shot: RIGHT Birthplace: CONSORT, ALBERTA

Ht.: 6'2" Wt.: 185 Born: MAY 9, 1989 Resides: SANTA MONICA, CALIFORNIA

SINGLE SEASON HIGHS

GP:	81, 2016-17
G:	15, 2017-18
A:	26, 2017-18
PTS:	41, 2017-18
+/-:	16, 2017-18
PIM:	29, 2013-14
PPG:	2 (2x), 2017-18
SHG:	1, 2016-17
GWG:	3, 2013-14
S:	125, 2016-17
5%:	13.3, 2017-18
TOI:	16:19, 2014-15
Hits:	88, 2014-15
BkS:	67, 2017-18
Multi-G GP:	2, 2017-18
Multi-A GP:	4, 2017-18
Multi-Pt GP:	8, 2017-18

GAME HIGHS

G:	2 (5x), Feb. 13, 2018 vs. CGY
A:	2 (9x), Mar. 12, 2019 vs. BOS
PTS:	3 (2x), Dec. 27, 2017 vs. OTT
PIM:	15, Dec. 10, 2013 at EDM
+/-:	3 (3x), Dec. 27, 2017 vs. OTT
S:	6 (3x), Dec. 7, 2017 vs. ARI
TOI:	22:24, Oct. 21, 2014 at WPG
Hits:	6 (2x), Jan. 22, 2017 at PIT
BkS:	4, Oct. 11, 2017 at COL
G Streak:	3, Feb. 13-18, 2016 (3-1-4)
A Streak:	3, Nov. 8-13, 2014 (1-3-4)
Pt Streak:	4, Feb. 13-19, 2016 (3-2-5)
GP Streak:	87, Jan. 13, 2014-Feb. 3, 20115

PENALTY SHOTS - 0

Date Opp. Goalie (Result)

CAREER HIGHLIGHTS

5x, Feb. 13, 2018 vs. CGY (2-0-2)
9x, Mar. 12, 2019 vs. BOS (0-2-2)
22x, Mar. 12, 2019 vs. BOS (0-2-2)
2x, Dec. 27, 2017 vs. OTT (2-1-3)
0
0

MILESTONES

1st GP:	Dec. 21, 2011 vs. PHX
1st G:	Mar. 2, 2013 vs. FLA
1st A:	Dec. 23, 2011 vs. OTT
100th GP:	Mar. 25, 2014 vs. NYI
200th GP:	Dec. 19, 2015 at PIT
300th GP:	Feb. 12, 2017 vs. MTL
400th GP:	Oct. 4, 2018 at DET
100th Pt:	Oct. 21, 2017 vs. BUF (assist)

HAT TRICKS - 0

Date	Орр.	Goalie
------	------	--------

	G	S	S %	GDG
2018-19	0	0	0.0	0
CARFFR	6	14	42.9	1



VS.	THI	ΕŊ	HL		
TEAM	GP	G	Α	PTS	PIM
ANAHEIM	10	0	4	4	4
ARIZONA	10	2	4	6	2
BOSTON	13	0	6	6	4
BUFFALO	20	3	6	9	6
CALGARY	11	2	2	4	4
CAROLINA	10	2	4	6	0
CHICAGO	12	2	1	3	0
COLORADO	11	0	4	4	0
COLUMBUS	16	2	6	8	8
DALLAS	12	1	4	5	8
DETROIT	17	0	3	3	4
EDMONTON	12	1	3	4	17
FLORIDA	18	4	3	7	2
LOS ANGELES	10	0	2	2	0
MINNESOTA	12	2	1	3	0
MONTREAL	20	3	2	5	2
NASHVILLE	11	1	2	3	4
NEW JERSEY	23	1	3	4	2
NY ISLANDERS	22	3	4	7	4
NY RANGERS	23	1	2	3	7
OTTAWA	19	5	3	8	4
PHILADELPHIA	20	1	1	2	8
PITTSBURGH	24	4	4	8	2
SAN JOSE	11	2	3	5	8
ST LOUIS	12	2	3	5	2
TAMPA BAY	24	4	6	10	10
TORONTO	20	0	0	0	4
VANCOUVER	11	0	0	0	0
VEGAS	4	1	0	1	0
WASHINGTON	25	4	4	8	4
WINNIPEG	14	3	5	8	0
TOTAL:	477	56	95	151	120

CAREE	R RECOI	RD					REGI	JLA	R SE	ASO	N					PL	AYO	OFF	S
Year	Team	League	GP	TOI	G	Α	PTS	+/-	PIM	PP	SH	GW	S	S %	GP	G	Α	PTS	PIM
2007-08	Cornell	ECAC	36	n/a	12	20	32	5	28	7	0	2	n/a	n/a					
2008-09	Cornell	ECAC	36	n/a	13	22	35	6	34	4	1	2	n/a	n/a					
2009-10	Cornell	ECAC	30	n/a	12	23	35	12	39	3	0	1	n/a	n/a					
2010-11	Charlotte	AHL	79	n/a	14	18	32	5	26	2	0	1	121	11.6	16	1	3	4	16
2011-12	Carolina	NHL	5	10:34	0	1	1	1	2	0	0	0	2	0.0					
	Charlotte	AHL	58	n/a	8	12	20	-15	26	6	0	2	91	8.8					
2012-13	Carolina	NHL	32	12:48	4	5	9	-4	8	0	0	0	36	11.1					
	Charlotte	AHL	51	n/a	13	24	37	14	20	6	0	2	103	12.6	5	1	2	3	0
2013-14	Carolina	NHL	73	12:40	10	14	24	0	29	1	0	3	86	11.6					
2014-15	Carolina	NHL	68	16:19	8	17	25	-10	12	1	0	0	94	8.5					
2015-16	Carolina	NHL	64	12:57	9	13	22	-5	18	2	0	1	76	11.8					
2016-17	Boston	NHL	81	13:48	7	10	17	-1	14	0	1	2	125	5.6	6	0	2	2	2
2017-18	Boston	NHL	76	15:25	15	26	41	16	18	2	0	1	113	13.3	9	0	1	1	4
2018-19	Coumbus	NHL	78	10:50	3	9	12	-8	19	0	0	1	79	3.8	7	1	2	3	4
CBJ Totals			78	10:50	3	9	12	-8	19	0	0	1	79	3.8	7	1	2	3	4
NHL Totals			477	13:33	56	95	151	-11	120	6	1	8	611	9.2	22	1	5	6	10
AHL Totals			188	•••	35	54	89	4	72	14	0	5	315	11.1	21	2	5	7	16
NCAA Tota	ls		102	•••	37	65	102	23	101	14	1	5	•••	•••	•••	•••	•••	•••	•••

20 NASH

2018-19 SEASON

- Tallied 1-2-3 in seven playoff games, notching his first career Stanley Cup Playoffs goal in Game 2 of the Eastern Conference Quarterfinals on Apr. 12 at Tampa Bay
- Tied his single-game career high with two assists on Mar. 12 vs. Boston
- Notched his first goal and multi-point game as a Jacket on Nov. 29 vs. Minnesota (1-1-2)
- Collected his first Blue Jackets' point with an assist on Oct. 11 at Florida
- Skated in his 400th career NHL game in his CBJ debut on Oct. 4 at Detroit

CAREER HIGHLIGHTS

- Set career highs with 15-26-41 while playing in 76 games with Boston in 2017-18
- Tallied 8-11-19 in 22 contests frrom Feb. 7-Mar. 23, 2018
- Played in a career-high 81 games with the Bruins in 2016-17, collecting 7-10-17
- Collected an assist for Boston in his first Stanley Cup Playoffs game on Apr. 12, 2017 vs. Ottawa
- Notched 9-13-22 in 64 appearances with Carolina in 2015-16
- Had a career-best four-game point streak from Feb. 13-19, 2016 (3-2-5 totals), including goals in a career-high three-straight games
- Established career highs in assists and points with 8-17-25 in 68 contests with the Hurricanes in 2014-15
- Played his first full NHL season in 2013-14, notching 10-14-24 in 73 contests with Carolina
- Split the 2012-13 campaign between Carolina and Charlotte (AHL)
- Made his NHL debut on Dec. 21, 2011 vs. Phoenix and recorded his first NHL point with an assist in the next game, Dec. 23 vs. Ottawa
- Ranked second among Charlotte (AHL) rookies in scoring in 2010-11 with 14-28-32 in 79 games

AMATEUR CAREER


- Played three seasons at Cornell University, registering 37-65-102 in 102 career games
- Earned ECAC Hockey First Team honors in 2008-09 and Third Team honors in 2009-10 and was an honorable mention All-Ivy League selection both years
- Led Cornell in scoring in 2008-09 with 35 points in 36 games.
- Named both the ECAC Hockey and Ivy League Rookie of the Year in 2007-08 as he led the team in assists and was second on the team in scoring with 12-20-32 totals

PERSONAL

- Nickname is "Nasher"
- Most memorable hockey moment was playing in the 2019 Stanley Cup Playoffs
- Would be a pilot if he wasn't a hockey player
- The first concert he ever attended was Tim McGraw and Faith Hill
- Favorite movie is Old School

- Signed a three-year contract with the Blue Jackets on July 1, 2018
- Signed a two-year contract with Boston on July 1, 2016
- Signed by Carolina to a one-year contract on July 1, 2015
- Re-signed to a two-year, two-way NHL/AHL contract with the Hurricanes on July 9, 2013
- Signed a three-year, entry level contract with the Hurricanes on July 19, 2010
- Acquired by Carolina from Edmonton for Ottawa's 2nd round pick in 2010 NHL Draft on June 25, 2010
- Edmonton's first round pick, 21st overall, in the 2007 NHL Draft







Position: DEFENSE Shot: LEFT Ht.: 6'1" Wt.: 187 Born: JUNE 6, 1994

Birthplace: OULU, FINLAND Resides: OULU, FINLAND

SINGLE SEASON HIGHS

GP:	80, 2018-19
G:	7, 2017-18
A:	16 (2x), 2018-19
PTS:	23, 2017-18
+/-:	13, 2017-18
PIM:	14, 2017-18
PPG:	1, 2017-18
SHG:	0
GWG:	1 (2x), 2018-19
S:	99, 2018-19
S%:	8.9, 2017-18
TOI:	17:41, 2018-19
Hits:	80, 2018-19
BkS:	61, 2018-19
Multi-G GP:	0
Multi-A GP:	3, 2017-18
Multi-Pt GP:	3, 2017-18

GAME HIGHS

G: 1 (14x), Apr. 6, 2019 at OTT A: 2 (3x), Nov. 20, 2017 at BUF PTS: 2 (3x), Nov. 20, 2017 at BUF PIM: 4, Dec. 27, 2017 at PIT +/-: 3 (5x), Mar. 29, 2018 at CGY 7, Oct. 9, 2018 vs. COL S: TOI: 24:16, Dec. 27, 2017 at PIT Hits: 4 (3x), Apr. 6, 2019 at OTT BkS: 4, Dec. 23, 2016 vs. MTL G Streak: 2, Mar. 27-29, 2018 (2-0-2) 2 (8x), Mar. 28-30, 2019 (0-2-2) A Streak: Pt Streak: 3, Mar. 17-20, 2018 (2-1-3) **GP Streak:** 49, Oct. 4, 2018-Jan. 29, 2019

PENALTY SHOTS - 0

Date Opp. Goalie (Result)

CAREER HIGHLIGHTS

Multi-G GP:	0
Multi-A GP:	3x, Nov. 20, 2017 at BUF (0-2-2)
Multi-Pt GP:	3x, Nov. 20, 2017 at BUF (0-2-2)
3-Pt GP:	0
4+ Pt GP:	0
OTG:	0

MILESTONES

1st GP:	Oct. 13, 2016 vs. BOS
1st G:	Nov. 12, 2016 vs. STL
1st A:	Nov. 4, 2016 vs. MTL
100th GP:	Jan. 2, 2018 at DAL
200th GP:	Mar. 24, 2019 at VAN

HAT TRICKS - 0

Date Opp.	Goalie
-----------	--------

SHOOTOUTS

	G	S	S %	GDG
2018-19	0	0	0.0	0
CAREER	0	0	0	0



@mauripellervo



mauripellervo

TEAM	GP	G	Α	PTS	PIM
ANAHEIM	5	1	0	1	0
ARIZONA	6	0	0	0	0
BOSTON	9	0	5	5	2
BUFFALO	8	0	3	3	0
CALGARY	5	1	1	2	0
CAROLINA	9	0	0	0	0
CHICAGO	4	0	1	1	0
COLORADO	5	0	1	1	0
COLUMBUS	0	0	0	0	0
DALLAS	6	1	0	1	0
DETROIT	7	2	2	4	0
EDMONTON	6	1	2	3	0
FLORIDA	9	0	4	4	0
LOS ANGELES	5	0	0	0	2
MINNESOTA	4	0	1	1	0
MONTREAL	9	0	3	3	2
NASHVILLE	4	0	1	1	2
NEW JERSEY	8	0	1	1	4
NY ISLANDERS	9	1	1	2	2
NY RANGERS	11	2	2	4	2
OTTAWA	6	3	1	4	0
PHILADELPHIA	10	0	1	1	0
PITTSBURGH	9	0	1	1	4
SAN JOSE	5	0	1	1	2
ST LOUIS	6	1	0	1	0
TAMPA BAY	9	0	1	1	0
TORONTO	9	0	2	2	0
VANCOUVER	6	0	0	0	0
VEGAS	3	1	0	1	0
WASHINGTON	10	0	2	2	2
WINNIPEG TOTAL:	5 207	<u>0</u> 14	<u>0</u> 37	<u>0</u> 51	26

CAREE	ER RECO	RD					REGI	JLA	R SE	ASO	N					PL	AY	OFF	S
Year	Team	League	GP	TOI	G	Α	PTS	+/-	PIM	PP	SH	GW	S	S %	GP	G	Α	PTS	PIM
2012-13	Pelicans U20	Jr. A SM-liiga	42	n/a	4	11	15	4	14	n/a	n/a	n/a	n/a	n/a			•••		
2013-14	Kärpät U20	Jr. A SM-liiga	19	n/a	2	9	11	11	10	n/a	n/a	n/a	n/a	n/a	12	1	4	5	2
	Jokipojat	Mestis	11	n/a	0	3	3	5	4	n/a	n/a	n/a	n/a	n/a			•••		
2014-15	Kärpät	Liiga	35	n/a	0	2	2	7	4	n/a	n/a	n/a	n/a	n/a	16	1	5	6	0
	Kärpät U20	Jr. A SM-liiga	7	n/a	2	6	8	5	0	n/a	n/a	n/a	n/a	n/a	5	3	2	5	0
	Hokki	Mestis	2	n/a	0	2	2	3	2	n/a	n/a	n/a	n/a	n/a			•••		
2015-16	Kärpät	Liiga	50	n/a	6	16	22	10	14	n/a	n/a	n/a	n/a	n/a	7	1	4	5	0
2016-17	Columbus	NHL	66	13:13	2	5	7	7	6	0	0	0	66	3.0	2	1	1	2	0
2017-18	Columbus	NHL	61	16:02	7	16	23	13	14	1	0	1	79	8.9	6	0	0	0	0
	Cleveland	AHL	3	n/a	0	0	0	-2	0	0	0	0	4	0.0					
2018-19	Columbus	NHL	80	17:41	5	16	21	3	6	0	0	1	99	5.1	2	0	0	0	0
CBJ/NHL To	otals		207	15:46	14	37	51	23	26	1	0	2	244	5.7	10	1	1	2	0
AHL Totals			3	•••	0	0	0	-2	0	0	0	0	4	0.0	•••	•••	•••	•••	•••
Liiga Totals	5		85	•••	6	18	24	17	18	•••	•••	•••	•••	•••	23	2	9	11	0
Mestis Tota			13	•••	0	5	5	8	6	•••	•••	•••	•••	•••	•••	•••	•••		•••
Jr. A SM-lii	iga Totals		68	•••	8	26	34	20	24	•••	•••	•••	•••	•••	17	4	6	10	2

65 NUTIVAARA

2018-19 SEASON

- Set career highs in games played (80), shots (99) and ice time (17:41) and tied his career high in assists (16)
- Missed the final eight games of the Stanley Cup Playoffs due to injury
- Registered 0-4-4 and was +7 in six contests from Mar. 16-30
- Tallied 0-4-4 in five games from Oct. 9-20

CAREER HIGHLIGHTS

- Finished third among Jackets defensemen and set career highs with 7-16-23 in 61 games in 2017-18
- Collected 1-7-8 in 12 games from Oct. 30-Nov. 24, 2017
- Notched 2-5-7 in 66 games in rookie campaign with CBJ in 2016-17
- Made the Blue Jackets roster out of training camp in 2016-17 after spending the previous two seasons with Karpat (Liiga) in his native Finland
- Tallied a goal and an assist in his Stanley Cup Playoffs debut on Apr. 18, 2017 vs. Pittsburgh
- Was a season-high +3 on three occasions (Nov. 12, 2016 vs. St. Louis, Feb. 25 vs. NY Islanders and Mar. 11 at Buffalo)
- Collected his first NHL point with an assist on Nov. 4, 2016 vs. Montreal and tallied his first NHL goal four games later on Nov. 12 vs. St. Louis (Carter Hutton)
- Recorded two hits in 13:28 of ice time in his NHL debut on Oct. 13, 2016 vs. Boston
- Skated for Kärpät in the Finnish Elite League (Liiga), recording 6-16-22 in 50 games in 2015-16
- Ranked second among club defensemen in goals (tied), assists and points (tied)
- Added 1-4-5 in seven games during the 2016 Liiga playoffs
- Posted 0-2-2 in 35 regular season games with Kärpät (Liiga) in 2014-15
- Helped the club capture the 2015 Liiga championship with 1-5-6 in 16 playoff games

AMATEUR CAREER

- Suited up in 19 games for Kärpät U20 of the Jr. A SM-liiga and 11 games for Jokipojat of Mestis, Finland's second-tier professional league in 2013-14
- Helped Kärpät capture a silver medal in the Jr. A SM-liiga playoffs with 1-4-5 in 12 games

INTERNATIONAL CAREER

Named one of Finland's top three players at the 2018 IIHF World Championships after finishing tied for the tournament lead among defensemen in scoring with 3-6-9 in eight contests

PERSONAL

- Nickname is "Nuti"
- Would be a firefighter if he wasn't a hockey player
- Favorite app is Spotify and favorite thing to binge watch is "Friends"
- The talent he'd most liked to have is to play the drums
- One thing he can't stop eating are fries

- Signed a four-year contract extension with the Jackets on Mar. 29, 2018
- Signed a two-year, entry level contract with the Blue Jackets on May 3, 2016
- Columbus' seventh round pick, 189th overall, at the 2015 NHL Draft







Position: **FORWARD** Shot: **LEFT** Birthplace: **HALMSTAD, SWEDEN**

Ht.: 5'11" Wt.: 179 Born: SEPT. 1, 1989

Resides: **NEW ALBANY, OHIO**

SINGLE SEASON HIGHS

GP:	82 (3x), 2017-18
G:	28, 2013-14
A:	38, 2018-19
PTS:	60, 2018-19
+/-:	16, 2013-14
PIM:	34, 2015-16
PPG:	14, 2014-15
SHG:	0
GWG:	6, 2013-14
S:	213, 2017-18
S%:	18.3, 2013-14
TOI:	17:51, 2017-18
Hits:	65, 2017-18
BkS:	36, 2017-18
Multi-G GP:	5, 2013-14
Multi-A GP:	6, 2018-19
Multi-Pt GP:	13, 2018-19

GAME HIGHS

G:	3, Feb. 2, 2014 at WSH
A:	3 (3x), Mar. 10, 2017 vs. CHI
PTS:	4 (2x), Mar. 7, 2014 vs. NJD
PIM:	6, Apr. 25, 2013 vs. NSH
+/-:	4 (2x), Dec. 5, 2017 vs. WPG
S:	8 (2x), Feb. 24, 2019 vs. SJS
TOI:	23:51, Oct. 24, 2015 at VAN
Hits:	5, Mar. 6, 2018 at BOS
BkS:	3 (5x), Dec. 29, 2018 at DAL
G Streak:	6, Mar. 16-25, 2014 (9-1-10)
A Streak:	4 (2x), Oct. 28-Nov. 3, 2018 (0-5-5)
Pt Streak:	10, Mar. 16-Apr. 2, 2014 (12-2-14)
GP Streak:	264, Dec. 23, 2013-Feb. 12, 2017

PENALTY SHOTS - 1

Date	Opp.	Goalie (Result
Nov. 5, 2014	at NYR	Lundqvist (No Goal

CAREER HIGHLIGHTS

Multi-G GP:	13x, Mar. 12, 2019 at WPG (2-0-2)
Multi-A GP:	20x, Jan. 18, 2019 at CGY (0-2-2)
Multi-Pt GP	62x, Apr. 6, 2019 vs. COL (1-1-2)
3-Pt GP:	8x, Dec. 6, 2018 at TOR (1-2-3)
4+ Pt GP:	2x, Mar. 7, 2014 vs. NJD (1-3-4)
OTG:	5x, Oct. 20, 2018 at FLA (3:44)

MILESTONES

1st GP:	Nov. 1, 2011 vs. MIN
1st G:	Mar. 26, 2012 vs. CBJ
1st A:	Jan. 3, 2012 at DAL
100th GP:	Oct. 15, 2014 vs. BOS
200th GP:	Nov. 21, 2015 at STL
300th GP:	Jan. 5, 2017 at LAK
400th GP:	Feb. 28, 2018 at STL
500th GP:	Apr. 6, 2019 vs. COL
100th G:	Dec. 31, 2017 vs. PIT
100th A:	Jan. 24, 2017 at BOS
100th Pt:	Feb. 5, 2015 at COL (assist)
200th Pt:	Mar. 27, 2017 at CAR (2nd assist)
300th Pt:	Mar. 18, 2019 vs. VGK (assist)

HAT TRICKS - 1

Date	Орр.	Goalie
Feb. 2, 2014	at WSH	Neuvirth (3)

	G	S	S%	GDG
2018-19	1	6	16.7	0
CAREER	14	43	32.6	3



VS. THE NHL										
TEAM	GP	G	Α	PTS	PIM					
ANAHEIM	15	3	4	7	4					
ARIZONA	12	4	3	7	2					
BOSTON	23	7	7	14	6					
BUFFALO	22	3	8	11	4					
CALGARY	12	4	6	10	2					
CAROLINA	18	5	7	12	2					
CHICAGO	17	5	7	12	0					
COLORADO	14	4	5	9	2					
COLUMBUS	19	6	6	12	2					
DALLAS	14	3	6	9	0					
DETROIT	1	0	0	0	0					
EDMONTON	13	3	7	10	0					
FLORIDA	26	9	5	14	4					
LOS ANGELES	16	3	4	7	2					
MINNESOTA	15	6	9	15	6					
MONTRÉAL	24	5	7	12	10					
NASHVILLE	16	4	5	9	12					
NEW JERSEY	18	2	12	14	6					
NY ISLANDERS	15	4	7	11	2					
NY RANGERS	16	0	4	4	4					
OTTAWA	24	6	8	14	14					
PHILADELPHIA	16	2	5	7	4					
PITTSBURGH	15	4	8	12	4					
SAN JOSE	12	4	2	6	2					
ST. LOUIS	14	1	1	2	4					
TAMPA BAY	23	8	7	15	8					
TORONTO	25	10	9	19	12					
VANCOUVER	12	3	4	7	2					
VEGAS	5	3	2	5	0					
WASHINGTON	17	6	6	12	4					
WINNIPEG	11	4	4	8	4					
TOTALS:	500	131	175	306	128					

CAREER RECORD REGULAR SEASON										PLAYOFFS									
Year	Team	League	GP	TOI	G	Α	PTS	+/-	PIM	PP	SH	GW	S	S %	GP	G	Α	PTS	PIM
2008-09	Maine	Hockey East	38	n/a	13	19	32	0	28	5	1	1	117	11.1			•••		
2009-10	Maine	Hockey East	39	n/a	19	42	61	15	20	7	0	4	134	14.2			•••		
2010-11	Maine	Hockey East	36	n/a	18	33	51	0	20	6	2	1	140	12.9			•••		
	Grand Rapids	AHL	8	n/a	1	3	4	1	2	0	0	0	14	7.1			•••		
2011-12	Detroit	NHL	18	10:36	1	6	7	2	2	0	0	0	19	5.3	4	0	0	0	0
	Grand Rapids	AHL	56	n/a	22	36	58	7	18	7	0	1	152	14.5					
2012-13	Detroit	NHL	22	13:02	3	3	6	0	6	0	0	0	46	6.5	14	2	3	5	2
	Grand Rapids	AHL	58	n/a	23	37	60	10	34	9	0	2	169	13.6	10	2	5	7	19
2013-14	Detroit	NHL	57	16:51	28	20	48	16	10	6	0	6	153	18.3	5	0	0	0	0
	Grand Rapids	AHL	15	n/a	7	14	21	6	6	1	0	1	36	19.4					
2014-15	Detroit	NHL	82	16:39	27	27	54	-11	26	14	0	4	195	13.8	7	1	1	2	2
2015-16	Detroit	NHL	82	15:10	17	26	43	-2	34	7	0	3	161	10.5	5	1	0	1	6
2016-17	Detroit	NHL	76	17:26	12	36	48	0	18	2	0	2	165	7.3					
2017-18	Detroit	NHL	82	17:51	21	19	40	-2	20	3	0	2	213	9.8					
2018-19	Detroit	NHL	62	18:07	16	33	49	0	8	1	0	2	163	9.8					
	San Jose	NHL	19	15:34	6	5	11	1	4	1	0	1	41	14.6	20	1	10	11	0
NHL Totals			500	16:31	131	175	306	4	128	34	0	20	1,156	11.3	55	5	14	19	10
AHL Totals			137	•••	53	90	143	24	60	17	0	4	371	14.3	10	2	5	7	19
NCAA Totals	3		113	•••	50	94	144	15	68	18	3	6	391	12.8		•••	•••		

PLAYER5

14 NYQUIST

2018-19 SEASON

- Set career highs in assists, points and multi-point efforts (13) with 22-38-60 in 81 games with Detroit and San Jose
- Added 1-10-11 in 20 Stanley Cup Playoff outings to help the Sharks advance to the Western Conference Finals
- Collected a seven-game point streak with 1-7-8 from Oct. 28-Nov. 10

CAREER HIGHLIGHTS

- Tallied 21-19-40 n 2017-18 and played in all 82 games for the Red Wings for the third time in his career
- Ranked second on the team in goals and shots (213) and fourth in points
- Finished second on Detroit in assists and points with 12-36-48 in 76 outings in 2016-17
- Tallied 5-14-19 with seven multi-point efforts in the final 20 games
- Skated in all 82-games in back-to-back seasons from 2014-16
- Ranked third in the NHL with a career-high 14 power play goals in 2014-15
- Ranked second on the Wings in goals (27) and power play points (24, tied) and third in shots (195) and shooting pct. (13.8) in 2014-15
- Registered a career high in goals in his first full NHL season in 2013-14, finishing with 28-20-48 and was +16 in 65 outings
- Led Detroit in goals, game-winning goals (6) and shooting pct. (18.3) and ranked second in plus/minus and shots (153)
- Led the NHL in goals from Jan. 20 until the end of the season, amassing 23-14-37 in 34 contests
- Split his second pro campaign between Detroit and the AHL's Grand Rapids Griffins in 2012-13
- Collected 3-3-6 in 22 regular season games with Detroit and 3-2-5 in 14 Stanley Cup Playoff contests in 2012-13
- Became the first rookie in franchise history to register two overtime points in one playoff year with 1-1-2 during the 2013 Stanley Cup Playoffs
- Led Grand Rapids in points with 23-37-60 in 58 games and had led the AHL in scoring prior to his recall on Mar. 19, 2013
- Recorded 2-5-7 in 10 AHL playoff games to help the Griffins capture the 2013 Calder Cup Championship
- Represented the Griffins at the 2013 AHL All-Star Classic and was named to the AHL First All-Star Team
- Made his pro debut in 2011-12, registering 1-6-7 in 18 games with Detroit
- Set the Griffins' all-time rookie scoring record with 22-36-58 in 56 outings in 2011-12
- Tied for Grand Rapids' lead in points and ranked second in goals in 2011-12
- Selected for the 2012 AHL All-Star Classic
- Made his professional debut at the end of the 2010-11 campaign, collecting 1-3-4 in eight games for Grand Rapids (AHL)

AMATEUR CAREER

- Led the University of Maine in scoring with 18-33-51 in 36 games, finishing fifth in the NCAA in assists in 2010-11
- Earned his second-straight Hobey Baker Award nomination as the NCAA's top player and was named an NCAA Second-Team All-American and Hockey East First-Team All-Star
- Led the NCAA in scoring as a sophomore at Maine with 19-42-61 in games in 2009-10
- Finished second in the voting for the Hobey Baker Award as the NCAA's best player and was named an NCAA First-Team All-American and Hockey East First-Team All-Star
- Made his collegiate debut in 2008-09, leading Maine in points with 13-19-32 in 38 appearances
- Earned a spot on the Hockey East All-Rookie Team after finishing second among league rookies in scoring

INTERNATIONAL CAREER

- Won a gold medal with Sweden at the 2018 IIHF World Championships, posting 4-1-5 in nine games
- Led the 2016 IIHF World Championships in goals with 7-1-8 in eight games




- Earned bronze with Sweden at the 2014 IIHF World Championships
- Captured silver with the country at the 2014 Winter Olympics after skaing in six contests

PERSONAL

- Nickname is "Gus"
- His hockey idol growing up was Hall of Famer Peter Forsberg
- Would attend The Masters if he could attend any sporting event in the world
- One thing that people may not know about him is that he used to be a good skier
- Favorite movie is *Inception*

CAREER TRANSACTIONS

- Signed a four-year contract as a free agent with Columbus on July 1, 2019
- Acquired by San Jose from Detroit in exchange for a 2019 second-round pick and a conditional 2020 third-round selection on Feb. 25, 2019
- Signed to a four-year contract extension with the Wings on July 10, 2015
- Re-signed with Detroit to a two-year contract on Aug. 20, 2013
- Signed a two-year entry level contract with the Red Wings on Mar. 25, 2011
- Detroit's fourth-round pick, 121st overall, at the 2008 NHL Draft



Position: **DEFENSE** Shot: **RIGHT** Birthplace: **ST. HYACINTHE, QUEBEC**

Ht.: 6'2" Wt.: 229 Born: OCT. 22, 1990

Resides: LAC-BEAUPORT, QUEBEC

SINGLE SEASON HIGHS

GP:	82 (2x), 2018-19
G:	11, 2014-15
A:	25, 2014-15
PTS:	36, 2014-15
+/-:	33, 2016-17
PIM:	71, 2014-15
PPG:	3, 2014-15
SHG:	0
GWG:	3, 2014-15
S:	145, 2017-18
S%:	9.8, 2014-15
TOI:	23:10, 2015-16
Hits:	195, 2014-15
BkS:	143, 2017-18
Multi-G GP:	1, 2015-16
Multi-A GP:	3, 2014-15
Multi-Pt GP:	4, 2014-15

GAME HIGHS

G:	2, Mar. 4, 2016 vs. EDM
A:	2 (9x), Apr. 6, 2019 at OTT
PTS:	3, Feb. 25, 2017 vs. NYI
PIM:	15, Nov. 19, 2015 at OTT
+/-:	5 (2x), Nov. 15, 2018 vs. FLA
S:	7 (4x), Feb. 22, 2019 at OTT
TOI:	30:48, Nov. 20, 2015 vs. NSH
Hits:	10, Jan. 9, 2015 at TOR
BkS:	7, Nov. 9, 2018 at WSH
G Streak:	2 (2x), Mar. 28-30, 2019 (2-0-2)
A Streak:	4, Mar. 28-Apr. 4, 2015 (0-4-4)
Pt Streak:	4, Mar. 28-Apr. 4, 2015 (0-4-4)
GP Streak:	144, Nov. 20, 2017-current

PENALTY SHOTS - 0

Date Opp. Goalie (Result)

CAREER HIGHLIGHTS

Multi-G GP:	1x, Mar. 4, 2016 vs. EDM (2-0-2
Multi-A GP:	9x, Apr. 6, 2019 at OTT (0-2-2)
Multi-Pt GP:	16x, Apr. 6, 2019 at OTT (0-2-2)
3-Pt GP:	1x, Feb .25, 2017 vs. NYI (1-2-3)
4+ Pt GP:	0
OTG:	0
3-Pt GP: 4+ Pt GP:	16x, Apr. 6, 2019 at OTT (0-2-2)

MILESTONES

1st GP:	Oct. 7, 2011 vs. NSH
1st G:	Feb. 7, 2012 vs. MIN
1st A:	Oct. 15, 2011 at DAL
100th GP:	Apr. 4, 2014 vs. CHI
200th GP:	Nov. 3, 2015 at SJS
300th GP:	Feb. 15, 2017 vs. TOR
400th GP:	Mar. 22, 2018 vs. FLA
100th A:	Dec. 13, 2018 vs. LAK
100th Pt:	Feb. 25, 2017 vs. NYI (goal)

HAT TRICKS - 0

Date	Орр.	Goalie

SHOOTOUTS

	G	S	S %	GDG
2018-19	0	0	0.0	0
CAREER	0	0	0	0



@dsavy58



david.savard.58

VS. THE NHL					
TEAM	GP	G	Α	PTS	PIM
ANAHEIM	12	0	3	3	8
ARIZONA	12	1	3	4	2
BOSTON	16	1	1	2	6
BUFFALO	17	3	3	6	12
CALGARY	10	0	3	3	2
CAROLINA	24	1	6	7	14
CHICAGO	15	0	5	5	10
COLORADO	13	1	3	4	4
COLUMBUS	0	0	0	0	0
DALLAS	14	0	4	4	10
DETROIT	20	1	6	7	6
EDMONTON	12	4	1	5	4
FLORIDA	17	1	3	4	2
LOS ANGELES	16	1	7	8	14
MINNESOTA	14	4	3	7	18
MONTREAL	16	2	4	6	10
NASHVILLE	14	1	0	1	8
NEW JERSEY	24	0	7	7	21
NY ISLANDERS	22	2	8	10	20
NY RANGERS	24	4	7	11	14
OTTAWA	16	2	4	6	23
PHILADELPHIA	24	2	6	8	12
PITTSBURGH	22	0	4	4	10
SAN JOSE	16	2	2	4	6
ST LOUIS	14	1	3	4	8
TAMPA BAY	16	2	3	5	10
TORONTO	18	1	2	3	4
VANCOUVER	11	0	3	3	2
VEGAS	4	0	1	1	0
WASHINGTON	24	3	1	4	10
WINNIPEG	12	0	3	3	2
TOTAL:	489	40	109	149	272

CARE	ER RECOR	D					REGI	JLA	R SE	ASO	N					PL	AYO	OFF	S
Year	Team	League	GP	TOI	G	Α	PTS	+/-	PIM	PP	SH	GW	S	S %	GP	G	Α	PTS	PIM
2007-08	Baie-Comeau	QMJHL	35	n/a	1	6	7	-2	22	1	0	0	35	2.9					
	Moncton	QMJHL	32	n/a	0	5	5	-19	18	0	0	0	46	0.0					
2008-09	Moncton	QMJHL	68	n/a	9	35	44	29	33	6	0	2	127	7.1	10	5	5	10	10
2009-10	Moncton	QMJHL	64	n/a	13	64	77	32	36	7	0	4	186	7.0	21	1	14	15	8
2010-11	Springfield	AHL	72	n/a	11	32	43	-6	18	2	0	1	95	11.6					
2011-12	Columbus	NHL	31	16:34	2	8	10	0	16	1	0	0	34	5.9					
	Springfield	AHL	44	n/a	4	18	22	6	72	2	0	1	59	6.8					
2012-13	Columbus	NHL	4	13:12	0	0	0	-3	0	0	0	0	1	0.0					
	Springfield	AHL	60	n/a	5	26	31	12	40	2	1	0	104	4.8	8	2	3	5	8
2013-14	Columbus	NHL	70	17:50	5	10	15	2	28	1	0	1	63	7.9	6	0	4	4	4
2014-15	Columbus	NHL	82	22:57	11	25	36	0	71	3	0	3	112	9.8					
2015-16	Columbus	NHL	65	23:10	4	21	25	-7	45	1	0	0	122	3.3					
2016-17	Columbus	NHL	74	21:50	6	17	23	33	44	0	0	0	135	4.4	5	0	1	1	4
2017-18	Columbus	NHL	81	19:23	4	12	16	2	32	0	0	0	145	2.8	6	0	0	0	0
2018-19	Columbus	NHL	82	19:45	8	16	24	19	36	0	0	1	124	6.5	10	1	2	3	4
CBJ/NHL To	otals		489	20:28	40	109	149	46	272	6	0	5	736	5.4	27	1	7	8	12
AHL Totals			176	•••	20	76	96	12	130	6	1	2	258	7.8	8	2	3	5	8
QMJHL To	tals		199	•••	23	110	133	40	109	14	0	6	394	5.8	31	6	19	25	18

58 SAVARD

2018-19 SEASON

- Led the Blue Jackets in blocked shots (123) and ranked third among CBJ defensemen in goals (8)
- Played in all 82 games for the second time in his career (2014-15)
- Notched his first career Stanley Cup Playoffs goal in Game 1 of the Eastern Conference Quarterfinals on Apr. 10 at Tampa Bay
- Had 4-1-5 and was +7 in eight games from Mar. 15-30
- Tied his career high with a +5 plus/minus rating on Nov. 17 vs. Florida

CAREER HIGHLIGHTS

- Set career high in shots (145) and led CBJ defensemen in games played with 4-12-16 in 81 games in 2017-18
- Led the club in blocked shots (143) and finished fourth in hits (144)
- Set a franchise record and finished third-T in the NHL in plus/minus with a +33 in 2016-17, one behind the league leaders (Minnesota's Ryan Suter and Jason Zucker)
- Finished second on the club in time on ice (21:50) and blocked shots (126) in 2016-17
- Posted his 100th career point (goal), added two assists for his first threepoint game and tied a club record with +5 plus/minus rating on Feb. 25, 2017 vs. NY Islanders
- Posted career highs in TOI/game (23:10) and shots (122) and finished second on the team in TOI/game, third in blocked shots (111) and second-T among club defensemen in goals, assists and points with 4-21-25 in 65 games in 2015-16
- Registered career highs in goals, assists, points and penalty minutes, while leading Columbus defensemen in goals and ranking second in points with 11-25-36 and 71 penalty minutes in 82 games in 2014-15
- Led Columbus in hits (195), finished second in TOI/game (22:56) and third in blocked shots (105) and was one of two players (Ryan Johansen) to play in all 82 games in 2014-15
- Finished fourth on Columbus in blocked shots (81) and second-T in goals (5) by a defenseman in first full NHL season in 2013-14
- Dished out four assists in six games in 2014 NHL Stanley Cup Playoffs which was second-T on the Jackets and first-T among CBJ defensemen
- Scored the first overtime/game-winning goal of his NHL career on Dec. 12, 2013 at NY Rangers
- Led all Springfield (AHL) defensemen in postseason scoring (2-3-5) in the 2013 Calder Cup Playoffs
- Finished second among Falcons defensemen in regular season scoring in 2012-13 with 5-26-31 in 60 games
- Recorded an eight-game point streak with the Falcons from Nov. 11-30, 2013 (2-8-10)
- Scored the first goal of his NHL career and added an assist for his first multi-point game on Feb. 7, 2012 vs. Minnesota (Niklas Backstrom)

AMATEUR CAREER

- Played three seasons in the QMJHL with Baie-Comeau and Moncton from 2007-10
- Won the QMJHL's Emile-Bouchard Trophy for Best Defenseman, Kevin Lowe Trophy for Best Defensive Defenseman and named to the QMJHL First All-Star Team in 2009-10
- Became the first defenseman to lead the QMJHL in assists (64) in 2009-10
- Led league defensemen in assists (64) and points (77) and ranked third-T in game-winning goals (4) in 2009-10
- Helped Moncton win the QMJHL championship and advance to the Memorial Cup in 2009-10
- Led Moncton in plus/minus rating (+29) and was second among Wildcats defensemen in points (44) in 2008-09

INTERNATIONAL CAREER

• Helped Canada capture gold at the 2015 IIHF World Championships



PERSONAL

- Nickname is "Savy"
- If he wasn't a hockey player, he would have been a carpenter
- His dad, who gave him his passion and love of hockey, has had the most influence on his career
- His favorite things to do on a day off are to cook and relax
- If he could trade places with anyone in the world it would be tennis great Roger Federer playing in a Grand Slam final

CAREER TRANSACTIONS

- Signed a five-year contract extension with the Blue Jackets on Sept. 8, 2015
- Signed a two-year contract extension with Columbus on July 5, 2014
- Signed a one-year, two-way (NHL/AHL) contract extension with Columbus on July 15, 2013
- Signed a three-year, entry level contract with the Jackets on June 2, 2010
- Columbus' fourth round pick, 94th overall, at the 2009 NHL Draft



ALEXANDER WENNBERG

Position: **CENTER** Shot: **LEFT** Birthplace: **STOCKHOLM, SWEDEN**

Ht.: 6'2" Wt.: 197 Born: SEPT. 22, 1994

Resides: STOCKHOLM, SWEDEN

SINGLE SEASON HIGHS

GP:	80, 2016-17
G:	13, 2016-17
A:	46, 2016-17
PTS:	59, 2016-17
+/-:	22, 2017-18
PIM:	22, 2014-15
PPG:	3, 2017-18
SHG:	1, 2018-19
GWG:	5, 2016-17
S:	109, 2016-17
S%:	11.9, 2016-17
TOI:	18:23, 2016-17
Hits:	58 (2x), 2016-17
BkS:	56, 2016-17
Multi-G GP:	2, 2016-17
Multi-A GP:	9 (2x), 2016-17
Multi-Pt GP:	14, 2016-17

GAME HIGHS

G:	2 (2x), Feb. 26, 2017 at NYR
A:	4, Nov. 4, 2016 vs. MTL
PTS:	4 (2x), Mar. 12, 2018 vs. MTL
PIM:	5, Dec. 16, 2016 at CGY
+/-:	6, Mar. 27, 2018 at EDM
S:	6, Oct. 14, 2014 vs. DAL
TOI:	23:53, Feb. 28, 2017 at MTL
Hits:	6, Nov. 22, 2014 at PHI
BkS:	4, Oct. 21, 2016 vs. CHI
G Streak:	2, Jan. 31-Feb. 3, 2017 (2-2-4)
A Streak:	4, Mar. 6-12, 2018 (1-6-7)
Pt Streak:	6, Dec. 22, 2016-Jan. 3, 2017 (2-6-8)
GP Streak:	80, Mar. 22, 2016-Mar. 18, 2017

PENALTY SHOTS - 1

DateOpp.Goalie (Result)Feb. 16, 2016vs. BostonRask (Goal)

CAREER HIGHLIGHTS

 Multi-G GP
 2x, Feb. 26, 2017 at NYR (2-0-2)

 Multi-A GP:
 27x, Nov. 15, 2018 vs. FLA (0-2-2)

 Multi-Pt GP:
 36x, Feb. 5, 2019 at COL (1-1-2)

 3-Pt GP:
 5x, Jan. 31, 2017 at NYR (1-2-3)

 4+ Pt GP:
 2x, Mar. 12, 2018 vs. MTL (1-3-4)

 OTG:
 1x, Oct. 14, 2017 at MIN (0:47)

MILESTONES

1st GP	Oct. 9, 2014 at BUF
1st G:	Dec. 22, 2014 vs. NSH
1st A:	Oct. 9, 2014 at BUF
100th GP:	Jan. 12, 2016 at NYI
200th GP:	Mar. 4, 2017 at OTT
300th GP:	Nov. 10, 2018 vs. NYR
100th A:	Oct. 25, 2017 vs. BUF
100th Pt:	Jan. 24, 2017 at NYI (assist)

HAT TRICKS - 0

Date	Орр.	Goalie
------	------	--------

SHOOTOUTS

	G	S	S %	GDG
2018-19	0	0	0.0	0
CAREER	6	20	30.0	3



@AlexWennberg



alexanderwennberg

VS. THE NHL													
TEAM	GP	G	Α	PTS	PIM								
ANAHEIM	8	0	4	4	6								
ARIZONA	9	3	5	8	2								
BOSTON	15	2	8	10	2								
BUFFALO	13	0	5	5	2								
CALGARY	8	0	2	2	5								
CAROLINA	20	2	5	7	8								
CHICAGO	8	1	4	5	4								
COLORADO	9	1	4	5	4								
COLUMBUS	0	0	0	0	0								
DALLAS	9	0	4	4	2								
DETROIT	14	1	3	4	2								
EDMONTON	9	0	9	9	2								
FLORIDA	12	1	6	7	4								
LOS ANGELES	9	0	2	2	0								
MINNESOTA	10	2	4	6	2								
MONTREAL	13	1	11	12	0								
NASHVILLE	7	1	2	3	2								
NEW JERSEY	19	1	5	6	0								
NY ISLANDERS	21	1	8	9	0								
NY RANGERS	18	5	4	9	6								
OTTAWA	9	0	5	5	2								
PHILADELPHIA	18	1	7	8	0								
PITTSBURGH	16	3	4	7	4								
SAN JOSE	7	0	2	2	4								
ST LOUIS	8	1	2	3	0								
TAMPA BAY	13	2	3	5	0								
TORONTO	12	2	7	9	2								
VANCOUVER	10	1	3	4	0								
VEGAS	4	0	2	2	2								
WASHINGTON	20	1	8	9	2								
WINNIPEG	10	2	6	8	0								
TOTAL:	358	35	144	179	69								

CAREE	R RECORI	D				REGULAR SEASON											PLAYOFFS					
Year	Team	League	GP	TOI	G	Α	PTS	+/-	PIM	PP	SH	GW	S	S %	GP	G	Α	PTS	PIM			
2011-12	Djurgarden J20	SWE-Jr.	42	n/a	1	18	19	7	6	n/a	n/a	n/a	n/a	n/a	3	0	1	1	0			
	Djurgarden	Allsvenskan	1	n/a	0	0	0	0	0	0	0	0	0	0.0								
2012-13	Djurgarden	Allsvenskan	46	n/a	14	18	32	10	14	2	0	4	74	18.9	3	0	3	3	0			
	Djurgarden J20	SWE-Jr.	2	n/a	1	1	2	2	0	n/a	n/a	n/a	n/a	n/a	1	0	1	1	0			
2013-14	Frolunda	SHL	50	n/a	16	5	21	-5	8	9	0	3	76	21.1	7	1	0	1	0			
2014-15	Columbus	NHL	68	15:37	4	16	20	-19	22	1	0	0	85	4.7								
	Springfield	AHL	6	n/a	0	3	3	4	12	0	0	0	7	0.0								
2015-16	Columbus	NHL	69	15:52	8	32	40	-1	2	1	0	1	97	8.2								
2016-17	Columbus	NHL	80	18:23	13	46	59	9	21	2	0	5	109	11.9	5	0	1	1	2			
2017-18	Columbus	NHL	66	18:08	8	27	35	22	12	3	0	2	74	10.8	3	1	1	2	0			
2018-19	Columbus	NHL	75	15:05	2	23	25	-1	12	1	1	0	64	3.1	4	0	0	0	0			
CBJ/NHL To	tals		358	16:38	35	144	179	10	69	8	1	8	429	8.2	12	1	2	3	2			
AHL Totals			6	•••	0	3	3	4	12	0	0	0	7	0.0	•••	•••	•••	•••	•••			
SHL Totals			50	•••	16	5	21	-5	8	9	0	3	76	21.1	7	1	0	1	0			
Allsvenska	n Totals		47	•••	14	18	32	10	14	2	0	4	74	18.9	3	0	3	3	0			
SWE-Jr. Tot	als		44	•••	2	19	21	9	6	•••	•••	•••	•••	•••	4	0	2	2	0			

10 WENNBERG

2018-19 SEASON

- Collected 1-3-4 in four contests from Jan. 31-Feb. 7
- Registered his first career shorthanded goal on Nov. 10 vs. NY Rangers
- Notched 1-6-7 in eight games from Nov. 6-23, including points in threestraight games from Nov. 6-10 (1-2-3)

CAREER HIGHLIGHTS

- Finished second on CBJ in plus/minus and fourth in assists with 8-27-35 and was a career-high +22 in 66 games in 2017-18
- Notched 2-9-11 and was +17 in 11 games from Mar. 6-27, 2018, including setting the club record with +6 on Mar. 27, 2018 at Edmonton
- Led Columbus in assists (46) and multi-point games (14, tied) and finished second in points (59), setting career highs in goals (13), assists and points, plus/minus (+21) and games played (80) in 2016-17
- His 46 assists in 2016-17 were the 15th-T most in the NHL and at the time the fourth-most in a single season in Blue Jackets history
- Set a career high with a six-game point streak (2-6-8) from Dec. 22-Jan. 3, including his first career multi-goal game (2-0-2) on Dec. 29, 2016 at Winnipeg
- Had 4-15-19 in the first 19 games of the 2016-17 season
- Collected a career-high four assists on Nov. 4, 2016 vs. Montreal, which was one short of tying the franchise single-game mark
- Set then-career highs with 8-32-40 in 69 games, as well as TOI/game (15:51) and shots (97), to lead the Blue Jackets in assists, rank fourth in multi-point contests (9) and sixth in points in 2015-16
- His two penalty minutes were the fewest in the NHL among players playing at least 45 games in 2015-16
- Registered 7-32-39 over his final 54 games of the 2015-16 campaign (.722 points per game)
- Scored on first career penalty shot attempt on Feb. 16, 2016 vs. Boston (Tuukka Rask)
- Led Blue Jackets rookies in assists and games played and ranked second in goals and points with 4-16-20 in 68 games in 2014-15
- Scored his first NHL goal on Dec. 22, 2014 vs. Nashville (Pekka Rinne)
- Completed rookie campaign in the Swedish Hockey League with Frolunda HC, finishing second on the club with 16 goals in 2013-14
- Was a finalist for the SHL's Rookie of the Year Award in 2013-14
- Made the jump to Sweden's Hockey Allsvenskan, recording 14-18-21 in 46 games in 2012-13

AMATEUR CAREER

- Collected 1-1-2 in two outings with Djurgarden J20 in the SuperElit in 2012-13
- Tallied 1-18-19 in 42 contests for Djurgarden J20 in the SuperElit in 2011-12

INTERNATIONAL CAREER

- Notched 3-7-10 in six games with Sweden at the 2019 IIHF World Championships, ranking second-T on the club in assists and points
- Recorded 1-7-8 in eight contests with Sweden at the 2016 IIHF World Championships
- Won a silver medal with Team Sweden at 2013 IIHF World Junior Championships, tallying 2-1-3 in six appearances
- Won a silver medal with Team Sweden at 2012 IIHF World U18 Championships, recording 3-6-9 in six games




PERSONAL

- Nickname is "Wenny"
- Most memorable hockey moment was playing in his first NHL game at Buffalo on Oct. 9, 2014
- Favorite musical artist is Queen and favorite game day song is "Sicko Mode" by Travis Scott and featuring Drake
- Began playing the guitar eight years ago
- Would like Ryan Gosling to play him in a movie about his life

CAREER TRANSACTIONS

- Signed a six-year contract with the Blue Jackets on Sept. 1, 2017
- Signed a three-year entry level contract with the Jackets on May 16, 2014
- Columbus' first round pick, 14th overall, at the 2013 NHL Draft





ZACH WERENSKI

Position: **DEFENSE** Shot: **LEFT** Ht.: **6'2"** Wt.: **212** Born: **JULY 19, 1997** Birthplace: **GROSSE POINTE, MICHIGAN** Resides: **GROSSE POINTE, MICHIGAN**

SINGLE SEASON HIGHS

GP:	82, 2018-19
G:	16, 2017-18
A:	36, 2016-17
PTS:	47, 2016-17
+/-:	17, 2016-17
PIM:	18, 2018-19
PPG:	4, 2016-17
SHG:	0
GWG:	3, 2017-18
S:	207, 2017-18
S%:	7.7, 2017-18
TOI:	22:54, 2018-19
Hits:	67, 2018-19
BkS:	92, 2017-18
Multi-G GP:	1, 2018-19
Multi-A GP:	9, 2016-17
Multi-Pt GP:	12, 2016-17

GAME HIGHS

G:	2, Dec. 31, 2018 vs. OTT
A:	3 (2x), Mar. 12, 2019 vs. BOS
PTS:	4, Mar. 12, 2019 vs. BOS
PIM:	4, Feb. 23, 2019 vs. SJS
+/-:	4 (2x), Mar. 31, 2019 at BUF
S:	10, Dec. 5, 2017 vs. NJD
TOI:	28:57, Dec. 1, 2018 vs. NYI
Hits:	4 (4x), Mar. 16, 2019 at BOS
BkS:	6, Dec. 2, 2017 at WSH
G Streak:	2 (6x), Mar. 6-8, 2018 (2-1-3)
A Streak:	4, Feb. 22-28, 2019 (0-4-4)
Pt Streak:	6, Dec. 22, 2018-Jan. 4, 2019 (4-3-7)
GP Streak:	82, Oct. 4, 2018-current

PENALTY SHOTS - 0

Date Opp. Goalie (Result)

CAREER HIGHLIGHTS

1x, Dec. 31, 2018 vs. OTT (2-0-2)
15x, Mar. 12, 2019 at BOS (1-3-4)
25x, Mar. 19, 2019 at CGY (1-1-2)
2x, Feb. 13, 2018 at NYI (0-3-3)
1x, Mar. 12, 2019 at BOS (1-3-4)
2x, Nov. 14, 2017 at MTL (1:09)

MILESTONES

1st GP:	Oct. 13, 2016 vs. BOS
1st G:	Oct. 15, 2016 vs. SJS
1st A:	Oct. 13, 2016 vs. BOS
100th GP:	Nov. 22, 2017 vs. CGY
200th GP:	Jan. 13, 2019 vs. NYR
100th Pt:	Dec. 4, 2018 vs. CGY (goal)

HAT TRICKS - 0

Date	Opp.	Goalie

SHOOTOUTS

	G	S	S %	GDG
2018-19	0	0	0.0	0
CAREER	0	1	0.0	0



@ZachWerenski



zachwerenski

TEAM GP G A PTS PIM														
ANAHEIM	<u> </u>	2	2	4	PIIV									
ARIZONA	6	ī	2	3	2									
BOSTON	9	i	5	6	0									
BUFFALO	9	Ö	5	5	2									
CALGARY	6	2	3	5	2									
CAROLINA	12	2	2	4	2									
CHICAGO	6	2	1	3	0									
COLORADO	6	1	3	4	0									
COLUMBUS	0	0	0	0	0									
DALLAS	6	0	4	4	2									
DETROIT	9	0	2	2	2									
EDMONTON	6	0	3	3	0									
FLORIDA	9	2	4	6	2									
LOS ANGELES	6	1	2	3	0									
MINNESOTA	6	1	1	2	0									
MONTREAL	9	1	2	3	2									
NASHVILLE	5	2	5	7	0									
NEW JERSEY	12	1	3	4	4									
NY ISLANDERS	12	2	7	9	0									
NY RANGERS	13	2	7	9	2									
OTTAWA	9	4	3	7	0									
PHILADELPHIA	10	2	4	6	0									
PITTSBURGH	9	1	2	3	0									
SAN JOSE	6	1	1	2	8									
ST LOUIS	6	1	2	3	2									
TAMPA BAY	9	1	2	3	2									
TORONTO	7	0	5	5	0									
VANCOUVER	6	1	1	2	6									
VEGAS	4	1	1	2	2									
WASHINGTON	13	2	3	5	0									
WINNIPEG TOTAL:	<u>5</u> 237	<u>1</u> 38	<u>3</u> 90	4 128	<u>6</u> 48									

CARE	CAREER RECORD REGULAR SEASON														PLAYOFFS				
Year	Team	League	GP	TOI	G	Α	PTS	+/-	PIM	PP	SH	GW	S	S %	GP	G	Α	PTS	PIM
2013-14	USNTDP	USHL	35	n/a	6	13	19	n/a	17	n/a	n/a	n/a	n/a	n/a		•••	•••		
	USNTDP	U-17	16	n/a	2	11	13	n/a	25	n/a	n/a	n/a	n/a	n/a		•••	•••		
2014-15	Michigan	Big Ten	35	n/a	9	16	25	9	8	3	0	1	80	11.3					
2015-16	Michigan	Big Ten	36	n/a	11	25	36	5	20	7	0	0	100	11.0					
2015-16	Lake Erie	AHL	7	n/a	1	0	1	2	0	0	0	1	19	5.3	17	5	9	14	2
2016-17	Columbus	NHL	78	20:55	11	36	47	17	14	4	0	1	188	5.9	3	1	0	1	0
2017-18	Columbus	NHL	77	22:35	16	21	37	8	16	3	0	3	207	7.7	6	1	2	3	2
2018-19	Columbus	NHL	82	22:54	11	33	44	-12	18	2	0	1	168	6.5	10	1	5	6	9
CBJ/NHL To	otals		237	22:08	38	90	128	13	48	9	0	5	563	6.7	19	3	7	10	11
AHL Totals	:		7	•••	1	0	1	2	0	0	0	1	19	5.3	17	5	9	14	2
NCAA Tota			71	•••	20	41	61	14	28	10	0	4	180	11.1	•••	•••	•••	•••	•••
USHL Tota	als		35	•••	6	13	19	•••	17	•••	•••	•••	•••	•••	•••	•••	•••	•••	•••

8 WERENSKI

2018-19 SEASON

- Led Blue Jackets defensemen in goals and ranked second in assists, points and TOI/game (22:54) with 11-33-44 in 82 games
- Set career highs and tied the CBJ single game marks for assists and points by a defenseman in a game with 1-3-4 on Mar. 12 vs. Boston
- Posted a career-high six-game point streak with 4-3-7 from Dec. 22-Jan. 4
- Notched his first career multi-goal game (2-0-2), including the game-winner, on Dec. 31 vs. Ottawa

CAREER HIGHLIGHTS

- Posted 16-21-37 in 77 games in 2017-18, finishing fourth-T among NHL defensemen in goals, which along with Seth Jones set club single season record for goals by a blueliner
- Finshed second on the club in TOI/game (22:35) and fourth in shots (207) and blocked shots (92) in 2017-18
- Recorded an assist in his NHL All-Star Game debut on Jan. 28, 2018 at Amalie Arena in Tampa
- Led Jackets defensemen in assists (36) and points (47) and ranked seventh among NHL rookies and 13th among NHL defensemen in scoring in 2016-17
- Finished third in Calder Trophy voting in 2016-17 and earned All-Rookie Team honors after leading league rookies in plus/minus and power play assists (17) and finishing second-T in power play points (21) and third in assists
- Recorded then the second-most points by a defenseman in a season in franchise history (James Wisniewski, 51; 2013-14)
- Tallied the sixth-most points by a teenage defenseman in his rookie season in NHL history in 2016-17 (47)
- Notched 3-13-16 in 17 games with five multi-point outings from Feb. 15-Mar. 22, 2017
- Set the Blue Jackets rookie record with his 40th point of the season on Mar. 10, 2017 vs. Buffalo (Rick Nash-39, 2002-03)
- Named NHL Rookie of the Month for November 2016 after recording 3-7-10 in 14 games
- Had a four-game point streak to begin his NHL career (Oct. 13-22; 2-3-5)
 in 2016-17
- Collected an assist in NHL debut on Oct. 13, 2016 vs. Boston and became the 12th-youngest player to make NHL debut in Jackets uniform
- Made his pro debut with Lake Erie (AHL), recording 1-0-1 in seven regular season games and added 5-9-14 in 17 postseason contests to help the Monsters capture the 2016 Calder Cup
- Finished second among AHL defensemen in goals (tied) and points and recorded the most assists and points by an 18-year old in a single playoff in AHL history

AMATEUR CAREER

- Registered 11-24-35 in 36 games in his sophomore campaign at Michigan (Big Ten) in 2015-16
- Named AHCA First Team All-American, Big Ten Defensive Player of the Year and a First Team All-Big Ten selection after finishing second in the nation in scoring by a defenseman
- Notched 9-16-25 in 35 games as a freshman at Michigan in 2014-15, leading all Big Ten defensemen with nine goals and finished tops among U-M blueliners and second among Big Ten defensemen in points
- Skating as the youngest player in NCAA hockey, finished second among freshmen Division I blueliners in scoring
- Played with the United States National Development Program in the U17 and U18 teams in 2013-14

INTERNATIONAL CAREER

- Skated in two games for Team USA at the 2019 IIHF World Championships
- Captained the USA to a bronze medal at the 2016 IIHF World Junior Championships
- Named the tournament's Best Defenseman and selected to the All-Star Team after leading blueliners in goals and points (tied) with 2-7-9 in seven games



- Collected 1-1-2 in five games for the United States at the 2015 IIHF World Junior Championships
- Helped the USA capture a gold medal at the 2014 U17 World Hockey Challenge

PERSONAL

- Nickname is "Z"
- Would attend the Super Bowl if he could attend any sporting event in the world
- Favorite movie is Home Alone
- The celebrity or historical figure he'd most like to have dinner with is George Washington
- One thing on his Bucket List is to go skydiving

CAREER TRANSACTIONS

- Signed a three-year contract on Sept. 9, 2019
- Signed a three-year, entry level contract with the Jackets on Mar. 29, 2016
- Columbus' first round pick, eighth overall, at the 2015 NHL Draft





Position: **RIGHT WING** Shot: **RIGHT** Birthplace: **NYKOPING, SWEDEN**

Ht.: **6' 0"** Wt.: **190** Born: **JUNE 1, 1999** Resides: **NYKOPING, SWEDEN**

CAREER HIGHLIGHTS

2018-19: Led the Swedish Hockey League in goals and power play goals with 23-12-35 and 10 PPGs in 47 games with Djurgardens IF... Captured the SHL's Rookie of the Year and Swedish Junior Hockey Player of the Year (Arets Junior) awards after leading all league rookies in goals, points and PPGs... His 23 goals were tied for the third-most by a teenager in a season in league history, trailing only Kent Nilsson (28, 1975-76) and Elias Pettersson (24, 2017-18)... Added 5-5-10 in 19 playoff games to help the club advance to the SHL final... Was named a top three player for Sweden at the 2019 IIHF World Junior Championships after collecting 4-2-6 in five games... 2017-18: Split campaign between Leksands IF men's (Allsvenskan) and junior (SuperElit) teams, recording 20-20-40 in 51 combined games... Finished fourth-T on men's team in points per game (30+ contests)... 2016-17: Made SHL debut with Leksands IF, skating in five contests... Notched 21-12-33 with 35 penalty minutes in 28 games with Leksands IF junior team (SuperElit) and skated in three playoff games... Notched 1-1-2 for Sweden at IIHF U18 World Championships... 2015-16: Played in five games with Leksands IF junior team... Posted 18-22-40 with eight penalty minutes in 35 games for Leksands IF U18 team in the J18 Elit and Allsvenskan leagues... Added 1-3-4 in five playoff contests in the Allsvenskan... 2014-15: Ranked 4th-T in goals and 5th in scoring with 30-22-55 with 8 PIM in 25 games with Järna SK U16 (U16 Div.1).

PERSONAL

Nickname is "Beamer"... Twitter handle is bemstrom_emil and Instagram handle is Emilbemstrom... Began playing hockey at the age of seven and grew up idolizing Hall of Famer Peter Forsberg... Would be a tennis player if he wasn't a hockey player... The first concert he ever attended was Coldplay... Favorite movie of all-time is *Titanic*.

CAREER TRANSACTION

Signed a three-year, entry level contract with the Blue Jackets on May 14, 2019... Columbus' fourth round pick, 117th overall, at the 2017 NHL Draft.



CAREE	CAREER RECORD REGULAR SEASON														PLAYOFFS					
Year	Team	League	GP	TOI	G	Α	PTS	+/-	PIM	PP	SH	GW	S	S %	GP	G	Α	PTS	PIM	
2015-16	Leksands IF J02	SuperElit	5	n/a	0	0	0	1	2	n/a	n/a	n/a	n/a	n/a						
	Leksands IF J18	J18 Elit	20	n/a	10	12	22	0	2	n/a	n/a	n/a	n/a	n/a						
2016-17	Leksands IF	SHL	5	3:45	0	0	0	-1	0	0	0	0	0	0.0						
	Leksands IF J20	SuperElit	28	n/a	21	12	33	3	35	n/a	n/a	n/a	n/a	n/a	3	0	0	0	0	
2017-18	Leksands IF	Allsvenskan	33	n/a	8	7	15	8	33	n/a	n/a	n/a	n/a	n/a						
	Leksands IF J20	SuperElit	18	n/a	12	13	25	0	12	n/a	n/a	n/a	n/a	n/a						
2018-19	Djurgårdens IF	SHL	47	13:46	23	12	35	10	8	10	0	2	92	n/a	19	5	5	10	2	
SHL Totals			52	12:48	23	12	35	9	8	10	0	2	92	25.0	19	5	5	10	2	
SuperElit			51	•••	33	25	58	4	49	•••	•••	•••	•••	•••	3	0	0	0	0	
Sweden U1	3		7	•••	1	1	2	0	2	•••	•••	•••	•••	•••	•••	•••	•••	•••	•••	



Position: **LEFT WING** Shot: **LEFT** Birthplace: **CROOKSTON, MINNESOTA**

Ht.: **6'4"** Wt.: **206** Born: **NOV. 4, 1996** Resides: **FARGO, NORTH DAKOTA**

CAREER HIGHLIGHTS

2018-19: Posted 9-22-31 in 50 games with Cleveland (AHL), setting career highs in assists and points and tying his career high in goals... Ranked fourth-T on the club in assists... Made his Calder Cup Playoffs debut, skating in five contests... 2017-18: Played in 52 games with Cleveland (AHL) and posted 9-9-18 with 17 penalty minutes... Scored his first professional goal on Oct. 31 vs. Rockford... Notched a point in three-straight games from Nov. 12-18 (2-2-4)... Recorded two two-point games... 2016-17: Played in 31 games with Cleveland, collecting 0-3-3 with 10 penalty minutes... Recorded his first professional point with an assist on Dec. 2 vs. Milwaukee... 2015-16: Tallied 10-11-21 in 25 games with Portland before missing rest of WHL campaign with hip injury... Invited to Team USA camp for IIHF World Junior Championships, but did not participate due to injury... Made AHL debut with Lake Erie on Apr. 14 vs. Charlotte and skated in two games with the Monsters... 2014-15: Posted 34-37-71 with 52 penalty minutes and a +39 plus/minus rating in 66 games with Portland (WHL)... Finished third on the club in goals and plus/ minus and fourth in assists and points... Added 4-8-12 in 17 playoff games... Played on same line as CBJ forward Oliver Bjorkstrand... 2013-14: Registered 22-27-49 with 27 penalty minutes and +25 in 63 games for the Winterhawks (WHL)... Also tallied 6-6-12 in 21 postseason contests in helping Portland capture WHL Championship... Posted 2-1-3 in five games with Team USA at the Ivan Hlinka Memorial Tournament... 2012-13: Recorded 12-11-23 with 12 penalty minutes and +8 in 45 games in first season in WHL with Winterhawks.

PERSONAL

Nickname is "Bitts"... Twitter handle is @bittner_7 and instagram handle is Paul_Bittner... A thing that people would be surprised to know about him is that he can play the piano... Would be a football player if he wasn't a hockey player... Favorite movie of all-time is *Remember the Titans...* The person he'd most like to have dinner with is Peyton Manning... One thing on his Bucket List is to travel around Europe.

CAREER TRANSACTIONS

Signed a three-year, entry level contract with the Blue Jackets on Aug. 20, 2015... Columbus' first second round pick, 38th overall, at the 2015 NHL Draft.



CARE	ER RECOI	RD					REGI	JLA	R SE	ASO	N					PL	AYO	OFF	S
Year	Team	League	GP	TOI	G	Α	PTS	+/-	PIM	PP	SH	GW	S	S %	GP	G	Α	PTS	PIM
2011-12	Crookston	USHS	25	n/a	15	6	21	n/a	10	n/a	n/a	n/a	n/a	n/a	1	0	0	0	0
2012-13	Portland	WHL	45	n/a	12	11	23	8	12	2	0	5	n/a	n/a	19	0	0	0	0
2013-14	Portland	WHL	63	n/a	22	27	49	25	27	4	0	3	n/a	n/a	21	6	6	12	11
2014-15	Portland	WHL	66	n/a	34	37	71	39	52	8	1	4	n/a	n/a	17	4	8	12	6
2015-16	Portland	WHL	25	n/a	10	11	21	-4	21	4	0	1	n/a	n/a					
	Lake Erie	AHL	2	n/a	0	0	0	1	0	0	0	0	5	0.0					
2016-17	Cleveland	AHL	31	n/a	0	3	3	-11	10	0	0	0	32	0.0					
2017-18	Cleveland	AHL	52	n/a	9	9	18	-12	17	6	0	4	108	8.3					
2017-18	Cleveland	AHL	50	n/a	9	22	31	9	21	2	0	1	115	7.8	5	0	0	0	0
AHL Totals			135	n/a	18	34	52	-13	48	8	0	5	260	6.9	5	0	0	0	0
WHL Totals	5		199	•••	78	86	164	68	112	18	1	13	•••	•••	57	10	14	24	17
USHS Total	ls		25	•••	15	6	21	•••	10	•••	•••	•••	•••	•••	1	0	0	0	0





Position: **DEFENSE** Shot: **LEFT** Birthplace: **OREBRO, SWEDEN**

Ht.: **6'5**" Wt.: **192** Born: **JAN. 2, 1997** Resides: **OREBRO, SWEDEN**

CAREER HIGHLIGHTS

2018-19: Skated in the Blue Jackets' season opener on Oct. 4 at Detroit before playing the rest of the season with Cleveland (AHL)... Recorded 2-10-12 in 67 games with the Monsters, setting career highs in assists, points and games played... Made his Calder Cup Playoffs debut, tallying 0-3-3 in eight outings... 2017-18: Began the campaign with Columbus and posted 0-2-2 in 14 contests... Recorded 2-3-5 in 33 games with Cleveland (AHL)... 2016-17: Posted 2-2-4 in 40 games with Linkoping of the Swedish Hockey League before making his North American pro debut at the end of the campaign... Played in three games with Cleveland (AHL) before making his NHL debut on Apr. 8 at Philadelphia... Collected his first NHL point (assist) on Apr. 9 at Toronto... Skated in all five of the club's Stanley Cup Playoffs games vs. Pittsburgh... 2015-16: Collected 1-8-9 in 45 contests as the youngest full-time player on Linkoping (SHL)... Added 2-6-8 in 11 contests with Linkoping Jr. (SuperElit)... Notched 0-3-3 in seven games with Sweden at the IIHF World Junior Championships... 2014-15: Made his SHL debut, recording 0-2-2 in seven games with Linkoping and added 0-1-1 in 10 playoff contests... Also posted 0-7-7 with 14 penalty minutes and +21 in 39 games with Linkoping Jr. and 2-3-5 in seven games with Linkoping U18 (Sweden U18)... Skated for Sweden at the Under-18 Five Nations tournament... 2013-14: Posted 4-15-19 with 14 penalty minutes and +35 in 40 games with Linkoping U18 (Sweden U19)... Represented Sweden at the Ivan Hlinka Memorial and World Under-17 Hockey Challenge.

PERSONAL


Nickname is "Gabbe"... Twitter and Instagram handles are @Gabbbecarlssn... Began playing hockey at the age of six and grew up idolizing Hall of Famer Nicklas Lidstrom... Favorite actor is Will Smith and favorite movie of all-time is *Pursuit of Happyness...* His favorite concert was Ed Sheeran... Favorite sport is golf... One thing on his Bucket List is to go skydiving.

CAREER TRANSACTIONS

Signed a three-year, entry level contract with the Blue Jackets on Apr. 19, 2016... Columbus' second first-round pick, 29th overall, at the 2015 NHL Draft.



CAREER	R RECOR	D					REGI	JLA	R SE	ASO	N					PL	AY	OFF	S
Year T	Team	League	GP	TOI	G	Α	PTS	+/-	PIM	PP	SH	GW	S	S %	GP	G	Α	PTS	PIM
2014-15 L	Linkoping	SHL	7	n/a	0	2	2	3	0	0	0	0	8	0.0	10	0	1	1	2
Ŀ	Linkoping JR.	SuperElit	39	n/a	0	7	7	21	14	0	0	0	47	0.0	3	0	2	2	4
2015-16 L	Linkoping	SHL	45	11:59	1	8	9	4	2	0	0	0	39	2.6	6	0	0	0	0
Ŀ	Linkoping JR.	SuperElit	11	n/a	2	6	8	6	8	0	0	0	27	7.4	1	0	0	0	0
2016-17 L	Linkoping	SHL	40	n/a	2	2	4	8	6	0	0	1	36	5.6	6	0	0	0	0
	Cleveland	AHL	3	n/a	0	1	1	2	2	0	0	0	4	0.0					
	Columbus	NHL	2	17:07	0	1	1	-2	0	0	0	0	3	0.0	5	0	0	0	0
2017-18 C	Columbus	NHL	14	11:20	0	2	2	0	4	0	0	0	18	0.0					
	Cleveland	AHL	33	n/a	2	3	5	-3	14	0	0	0	30	6.7					
2018-19 C	Columbus	NHL	1	9:21	0	0	0	-1	2	0	0	0	1	0.0					
C	Cleveland	AHL	67	n/a	2	10	12	1	14	0	0	0	68	2.9	8	0	3	3	2
NHL Totals			17	11:54	0	3	3	-3	6	0	0	0	22	0.0	5	0	0	0	0
AHL Totals			103	•••	4	14	18	0	30	0	0	0	102	3.9	8	0	3	3	2
SHL Totals			92	•••	3	12	15	15	8	0	0	1	75	3.6	22	0	1	1	2
SuperElit			50	•••	2	13	15	27	22	0	0	0	74	2.7	4	0	2	2	2



Birthplace: NIAGARA FALLS, NEW YORK

Shot: RIGHT

Ht.: 6'0" Wt.: 189 Born: OCT. 26, 1992 Resides: NIAGARA FALLS, NEW YORK

CAREER HIGHLIGHTS

2018-19: Played in four regular season games with the Jackets... Made his Stanley Cup Playoffs debut on Apr. 14 vs. Tampa Bay and collected 0-1-1 in seven postseason outings... Led Cleveland (AHL) in assists and ranked third in points with 4-33-37 in 45 games... 2017-18: Played in five NHL games with Arizona and registered 0-2-2... Totaled 5-30-35 in 59 AHL games split between Tucson and Rockford, finishing ninth-Tamong league blueliners in assists... Led all AHL defensemen in playoff assists and points with 1-13-14 in 13 outings... 2016-17: Tallied 2-9-11 with 17 penalty minutes and a +3 plus/minus in 31 games with the NY Rangers... 2015-16: Played in 20 NHL games with Edmonton and nine with Pittsburgh, totaling 1-6-7... Added three assists in six games with the AHL's Wilkes-Barre/Scranton Penguins... 2014-15: Collected 1-1-2 in four appearances with Chicago and 0-2-2 in 17 games with Vancouver... Scored a goal in his NHL debut with Chicago on Nov. 20 at Calgary and collected his first NHL assist a game later on Nov. 22 at Edmonton... Registered 1-12-13 in 38 games with Rockford (AHL) and 1-4-5 in 11 contests for Utica (AHL) for a total of 2-16-18 in 49 AHL games... Played in 23 playoff games with Utica and tallied 3-5-8... 2013-14: Tallied 12-47-59 with 64 penalty minutes 74 games with Rockford (AHL)... Named to the AHL First All-Star Team... Registered 15 multi-point games... 2012-13: Played 73 games in his first AHL season with Rockford and totaled 9-37-46 with 67 penalty minutes and a +17 rating, leading all AHL defensemen in assists... Named to the AHL All-Star Game and Second All-Star Team... 2011-12: Registered 4-29-33 in 38 games at Boston University... Tied for the Hockey East lead among defensemen in points...Named to the Hockey East First All-Star Team and the New England D1 All-Stars... Collected 1-4-5 in six games for the United States at the IIHF World Junior Championships... 2010-11: Tallied 5-21-26 in 39 games in his first year at Boston University... Named to the Hockey East All-Rookie Team.

Position: **DEFENSE**

PERSONAL

Nickname is "Clendo"... Twitter handle is @clenny5 and Instagram handle is adam.clendening...... His dad has had the most influence on his career... Most memorable hockey moment was scoring his first NHL goal... One thing he's embarassed to admit is that he doesn't play any other sports.

CAREER TRANSACTIONS

Signed a two-year contract extension with the Blue Jackets on June 25, 2019... Signed a one-year, two-way NHL/AHL deal with Columbus on July 1, 2018... Acquired by Chicago from Arizona with Anthony Duclair for Richard



Panik and Laurent Dauphin on Jan. 10, 2018... Signed a one-year contract with Arizona on July 1, 2017... Signed a one-year contract with the NY Rangers on July 1, 2016... Claimed off of waivers by Edmonton from Anaheim on Jan. 27, 2016... Acquired by Anaheim from Pittsburgh with David Perron in exchange for Carl Hagelin on Jan. 16, 2016... Acquired by Pittsbugh from Vancouver with Nick Bonino and a 2016 second round pick in exchange for Brandon Sutter and a 2016 third round pick on July 28, 2015... Signed a one-year contract extension with Vancouver on July 8, 2015... Acquired by Vancouver from Chicago in exchange for Gustav Forsling on Jan. 29, 2015... Signed a three-year, entry level contract with Chicago on June 1, 2012... Chicago's second round pick, 36th overall, at the 2011 NHL Draft.

CAREE	R RECOR	D					REGI	JLA	R SE	ASO	N					PL	AY	OFF	S
Year	Team	League	GP	TOI	G	Α	PTS	+/-	PIM	PP	SH	GW	S	S %	GP	G	Α	PTS	ЫΝ
2010-11	Boston Univ.	H-EAST	39	n/a	5	21	26	8	80	1	0	1	72	6.9					
2011-12	Boston Univ.	H-EAST	38	n/a	4	29	33	11	64	2	0	1	116	3.4					
2012-13	Rockford	AHL	73	n/a	9	37	46	17	67	6	0	0	136	6.6					
2013-14	Rockford	AHL	74	n/a	12	47	59	5	64	3	1	2	213	5.6					
2014-15	Rockford	AHL	38	n/a	1	12	13	-4	20	0	0	0	89	1.1					
	Utica	AHL	11	n/a	1	4	5	5	28	0	0	0	22	4.5	23	3	5	8	2
	Chicago	NHL	4	13:10	1	1	2	1	2	1	0	0	2	50.0					
	Vancouver	NHL	17	17:27	0	2	2	1	8	0	0	0	15	0.0					
2015-16	Pittsburgh	NHL	9	13:08	0	1	1	3	10	0	0	0	11	0.0					
	W-B/Scranton	AHL	6	n/a	0	3	3	4	0	0	0	0	10	0.0					
	Edmonton	NHL	20	15:33	1	5	6	3	10	0	0	0	32	3.1					
2016-17	NY Rangers	NHL	31	15:49	2	9	11	3	17	1	0	0	38	5.3					
2017-18	Arizona	NHL	5	15:56	0	2	2	-1	2	0	0	0	4	0.0					
	Tucson	AHL	21	n/a	1	4	5	2	40	0	0	0	38	2.6					
	Rockford	AHL	38	n/a	4	26	30	2	48	2	0	0	90	4.4	13	1	13	14	
2018-19	Columbus	NHL	4	10:39	0	0	0	1	0	0	0	0	3	0.0	7	0	1	1	
	Cleveland	AHL	45	n/a	4	33	37	18	98	1	0	1	114	3.5					
CBJ Totals			4	10:39	0	0	0	1	0	0	0	0	3	0.0	7	0	1	1	
NHL Totals			90	15:27	4	20	24	11	49	2	0	0	105	3.8	7	0	1	1	
AHL Totals			306	•••	32	166	198	49	365	12	1	3	712	4.5	36	4	18	22	3
NCAA Total:	s		77		9	50	59	19	144	3	0	2	188	4.8					

PERSONNE

PLAYER





Position: **DEFENSE** Shot: **RIGHT** Ht.: **6'5"** Wt.: **213** Born: **MAY 6, 1996** Birthplace: **BLOOMINGTON, MINNESOTA** Resides: **BLOOMINGTON, MINNESOTA**

CAREER HIGHLIGHTS

2018-19: Set career highs in goals and games played with 3-6-9 and 32 penalty minutes in 60 appearances with Cleveland (AHL)... Made his AHL postseason debut, skating in eight games... Notched his first career Calder Cup Playoffs goal on May 3 at Toronto... 2017-18: Played in 57 games with Cleveland (AHL), collecting 0-10-10 and 39 penalty minutes... Finished second among Cleveland rookie defensemen in assists and points... Recorded three assists on Mar. 16 at Texas, his first three-point game, with a career-best +4 plus/minus rating... 2016-17: Tallied 3-6-9 and was +12 in 37 games as a junior at the University of Minnesota (Big Ten)... Set career highs in goals, points (tied), plus/minus and games played... Named to the Academic All-Big Ten Team... Made his pro debut with Cleveland (AHL), playing in five games... Made his AHL debut on Apr. 7 at Milwaukee and recorded his first point (assist) two days later on Apr. 9 vs. Grand Rapids... 2015-16: Recorded 0-4-4 in 29 contests during sophomore campaign at Minnesota... Named to the Academic All-Big Ten Team... 2014-15: Registered 1-8-9 in 32 games as a freshman at Minnesota... Named the team's Rookie of the Year... Notched first collegiate goal on Mar. 14 vs. Penn State... Skated in five games at the IIHF World Junior Championships... 2013-14: Competed with the United States National Development Program... Helped Team USA win gold at the IIHF World U18 Championships in Finland, recording 0-2-2 in seven contests... 2012-13: Appeared in 38 games with the United States National Team Development Program... 2011-12: Skated with Benilde-St. Margaret (USHS), which earned the Minnesota Class AA state high school championship in the winter.

PERSONAL

Nickname is "Colly"... Would be an entrepreneur if he wasn't a hockey player... The celebrity or historical figure he would most like to have dinner with is Benjamin Franklin... One thing he can't stop eating is Cheez-Its... Favorite thing to binge watch is "Man in the High Castle"... Favorite movies of all-time are the James Bond movies... One thing on his Bucket List is to travel the world.

CAREER TRANSACTIONS

Signed a three-year, entry level contract with the Blue Jackets on Apr. 5, 2017... Columbus' second round pick, 47th overall, at the 2014 NHL Draft.



CARE	ER RECO	RD				1	REGI	JLA	R SE	ASO	N					PL	AY	OFF	S
Year	Team	League	GP	TOI	G	Α	PTS	+/-	PIM	PP	SH	GW	S	S %	GP	G	Α	PTS	PIM
2012-13	USNTDP	USHL	38	n/a	0	4	4	-15	12	n/a	n/a	n/a	n/a	n/a					
2013-14	USNTDP	USHL	26	n/a	0	2	2	12	10	n/a	n/a	n/a	n/a	n/a					
2014-15	Minnesota	Big Ten	32	n/a	1	8	9	7	14	0	0	0	30	3.3					
2015-16	Minnesota	Big Ten	29	n/a	0	4	4	-4	35	0	0	0	22	0.0					
2016-17	Minnesota	Big Ten	37	n/a	3	6	9	12	28	0	0	0	25	12.0					
	Cleveland	AHL	5	n/a	0	1	1	4	2	0	0	0	9	0.0					
2017-18	Cleveland	AHL	57	n/a	0	10	10	-20	39	0	0	0	62	0.0					
2018-19	Cleveland	AHL	60	n/a	3	6	9	-3	32	0	0	0	80	3.8	8	1	0	1	0
AHL Totals	5		122	•••	3	17	20	-19	73	0	0	0	151	2.0	8	1	0	1	4
NCAA Tota	als		98	•••	4	18	22	15	77	0	0	0	77	5.2	•••	•••	•••	•••	•••
USHL Tota	ls		64	•••	0	6	6	-3	22	•••	•••	•••	•••	•••	•••	•••	•••	•••	•••



Ht.: 6'2" Wt.: 197 Born: NOV. 1, 1989

Position: **CENTER** Shot: **RIGHT** Birthplace: **PARIS, ONTARIO**

CAREER HIGHLIGHTS

2018-19: Notched his first point as a Jacket with an assist in his lone contest of the campaign on Nov. 15 vs. Florida... Set a Cleveland (AHL) franchise record and finished third-T in the AHL in goals with 33, one behind the league leaders... Led the Monsters in goals, points (55) and power play goals (10)... Added 2-1-3 in eight Calder Cup Playoffs outings... 2017-18: Started the campaign with the Blue Jackets and played in 12 games... Recorded 11-15-26 with 35 penalty minutes in 35 games with Cleveland (AHL)... Notched a point in eight-straight games for Cleveland from Dec. 23-Jan. 19 (6-4-10)... 2016-17: Split campaign between Minnesota and Columbus organizations... Posted 8-6-14 in 20 games with Cleveland (AHL) after being claimed off waivers by Columbus... Registered 1-2-3 in nine games with Minnesota and 2-0-2 in 12 games with Iowa (AHL)... 2015-16: Missed most of campaign with a torn labrum in his left hip (Nov. 5 - Feb. 18) and a knee injury (Feb. 24 - Mar. 30)... 2014-15: Tallied 1-2-3 in 21 games with Buffalo... Added 16-12-28 in 44 contests with Rochester (AHL), leading club in goals and ranking third in shots (135)... 2013-14: Spent majority of the season with Vancouver and recorded NHL career-highs with 4-3-7 in 55 games... 2012-13: Posted 1-2-3 in 10 games with Carolina... Led Charlotte (AHL) with a +16 rating while finishing third in goals with 21-21-42 in 54 games... 2011-12: Led Charlotte (AHL) in shorthanded goals (two) and ranked third in goals (18) and shots (183)... 2010-11: Made his NHL debut, recording 3-1-4 in 15 contests with Carolina... Tallied first career NHL goal, the game-winner, on Jan. 1 vs. New Jersey (Johan Hedberg)... Recorded an assist in his NHL debut in the first game of the 2010 NHL Premiere in Helsinki, Finland on Oct. 7 vs. Minnesota... Added AHL career highs in assists and points with 23-34-57 in 61 games with Charlotte... Finished third in scoring among AHL rookies and named to the AHL All-Rookie Team... Ranked second among AHL rookies in postseason scoring and third-T in goals with 6-7-13 in 16 contests as Charlotte advanced to the 2011 Eastern Conference Final... 2009-10: Ranked first in the CCHA in goals and second in points with 21-24-45 in 39 games during his sophomore season at Ohio State... Named to the 2010 All-CCHA First Team and 2010 NCAA West Second All-American Teams... 2008-09: Ranked third among CCHA rookies in goals and fifth-T in points with 13-12-25 in 37 contests at Ohio State... Ranked seventh-T among NCAA rookies in goals... Named to the 2009 CCHA All-Rookie Team and was one of three finalists for the CCHA Rookie of the Year.



Resides: OTTERVILLE, ONTARIO


PERSONAL

Nickname is "Dalps"... Twitter handle is @ZacDalpe22 and Instagram handle is ZDalpe... Plays the guitar and would be a musician if he wasn't a hockey player... His hockey idol growing up was Hall of Famer Joe Sakic... Would attend The Masters if he could attend any sporting event in the world... Favorite sport is UFC.

CAREER TRANSACTIONS

Signed a two-year, two-way NHL/AHL contract extension with the Blue Jackets on Feb. 27, 2019... Claimed off waivers by Columbus and assigned to Cleveland (AHL) on Feb. 27, 2017... Signed by the Wild to a one-year contract on June 30, 2016... Signed with Minnesota to a one-year, two-way NHL/AHL contract on July 1, 2015... Signed with Buffalo to a one-year contract on July 13, 2014... Acquired by Vancouver with Jeremy Welsh from Carolina in exchange for Kellan Tochkin and a 2014 fourth round selection (Josh Wesley) on Sept. 28, 2013... Signed by the Hurricanes to a one-year, two-way NHL/AHL contract on July 19, 2013... Signed a three-year, entry-level contract with Carolina on Mar. 18, 2010... Carolina's second round pick, 45th overall, at the 2008 NHL Draft.

CARE	ER RECOF	RD					REGI	JLA	R SE	ASO	N					PL	AY	OFF	S
Year	Team	League	GP	TOI	G	Α	PTS	+/-	PIM	PP	SH	GW	S	S %	GP	G	Α	PTS	PIM
2008-09	Ohio State	CCHA	37	n/a	13	12	25	7	25	2	0	3	108	12.0					
2009-10	Ohio State	CCHA	39	n/a	21	24	45	12	19	8	0	2	151	13.9					
	Albany	AHL	9	n/a	6	2	8	0	0	0	0	1	24	25.0	8	3	3	6	0
2010-11	Carolina	NHL	15	7:56	3	1	4	0	0	0	0	1	16	18.8					
	Charlotte	AHL	61	n/a	23	34	57	7	21	7	2	2	170	13.5	16	6	7	13	6
2011-12	Carolina	NHL	16	9:35	1	2	3	-3	4	0	0	0	20	5.0					
	Charlotte	AHL	56	n/a	18	14	32	-1	17	6	2	2	183	9.8					
2012-13	Carolina	NHL	10	12:18	1	2	3	-7	0	0	0	0	18	5.6					
	Charlotte	AHL	54	n/a	21	21	42	16	12	6	3	3	176	11.9	5	0	0	0	4
2013-14	Vancouver	NHL	55	7:08	4	3	7	-7	6	1	0	0	52	7.7					
	Utica	AHL	6	n/a	0	3	3	-6	2	0	0	0	14	0.0					
2014-15	Buffalo	NHL	21	9:17	1	2	3	-11	4	0	0	0	29	3.4					
	Rochester	AHL	44	n/a	16	12	28	-7	0	3	1	1	135	11.9					
2015-16	Minnesota	NHL	2	10:15	1	0	1	0	0	0	0	0	3	33.3	3	0	0	0	0
	Iowa	AHL	8	n/a	3	1	4	1	24	0	0	1	26	11.5					
2016-17	Minnesota	NHL	9	8:33	1	2	3	0	9	0	0	0	8	12.5					
	lowa	AHL	12	n/a	2	0	2	0	0	0	0	0	40	5.0					
	Cleveland	AHL	20	n/a	8	6	14	-2	22	3	0	3	50	16.0					
2017-18	Columbus	NHL	12	7:27	0	0	0	-3	13	0	0	0	18	0.0					
	Cleveland	AHL	35	n/a	11	15	26	-7	35	4	1	3	141	7.8					
2018-19	Columbus	NHL	1	9:01	0	1	1	1	0	0	0	0	1	0.0					
	Cleveland	AHL	55	n/a	33	22	55	17	43	10	2	3	203	16.3	8	2	1	3	16
CBJ Totals			13	7:34	0	1	1	-2	13	0	0	0	19	0.0	•••	•••	•••	•••	•••
NHL Totals			141	8:21	12	13	25	-30	36	1	0	1	165	7.3	3	0	0	0	0
AHL Totals			360	•••	141	130	271	18	176	39	11	19	1,162	12.1	37	11	11	22	26
NCAA Tota	ls		76	•••	34	36	70	19	44	10	0	5	259	13.1	•••	•••	•••	•••	•••



Position: **LEFT WING** Shot: **LEFT** Birthplace: **EISENSTADT, AUSTRIA**

Ht.: **5'11"** Wt.: **201** Born: **NOV. 30, 1994** Resides: **TRENCIN, SLOVAKIA**

CAREER HIGHLIGHTS

2018-19: Split campaign between Colorado and Winnipeg organizations... Skated in eight games for the Avalanche... Registered 12-18-30 in 51 outings for the Jets' AHL team, Manitoba Moose... Played for Slovakia at the IIHF World Championships... 2017-18: Collected 2-1-3 in 23 appearances for Winnipeg... 2016-17: Tallied 4-7-11 in 38 games with Winnipeg... Added 0-2-2 in six contests with Manitoba (AHL)... 2015-16: Split season between Chicago and Winnipeg organizations, combining for 5-5-10 in 34 games at NHL level... Added 4-19-23 in 34 AHL games with Rockford... Registered 1-1-2 in six games for Slovakia at IIHF World Championships... 2014-15: Set career highs and led Columbus rookies in goals, points and plus/minus and ranked second in assists with 8-13-21 and a +12 plus/minus rating in 35 outings... Skated in his first NHL game on Oct. 9 at Buffalo and scored a goal (Cam Talbot) and added an assist a game later on Oct. 11 vs. the New York Rangers... Added 11-8-19 in 39 appearances with Springfield (AHL)... Played in five games for Slovakia at the IIHF World Championships... 2013-14: Notched 3-2-5 in 41 games with HC Slovan (KHL)... Made his North American pro debut at the end of the campaign, posting 2-4-6 in 10 games with Springfield (AHL)... Collected 2-1-3 in five outings with Slovakia at the IIHF World Junior Championships... 2012-13: Tallied 3-4-7 in 37 games with HC Slovan (KHL)... Notched 1-1-2 in five contests for Slovakia at the IIHF World Championships and finished fifth-T at the IIHF World Junior Championships in scoring with 4-5-9 in six appearances.

PERSONAL

Nickname is "Snacks"... Instagram handle is DanoMarko... His dad, who he followed in his footsteps as a hockey player, has had the most influence on his career... His most memorable hockey moment was scoring his first NHL goal with Columbus on Oct. 11, 2014 vs. the NY Rangers... Favorite game day song is *Enter Sandman* by Metallica... Favorite athlete is Roger Federer.

CAREER TRANSACTIONS

Signed to a one-year, two-way NHL/AHL contract with the Blue Jackets on Aug. 8, 2019... Claimed off wiavers by Winnipeg from Colorado and assigned to Manitoba (AHL) on Nov. 23, 2018... Claimed off waivers by the Avalanche from the Jets on Oct. 15, 2018... Re-signed to a one-year contract with Winnipeg on July 24, 2018... Signed to a one-year contract extension with the Jets on June 13, 2017... Acquired by Winnipeg from Chicago with 2017 first-round pick and a 2018 conditional third-round pick in exchange for LW Andrew



Ladd, D Jay Harrison and LW Matt Fraser on Feb. 25, 2016... Traded along with C Artem Anisimov, LW Jeremy Morin, LW Corey Tropp and a 2016 fourth round pick to Chicago in exchange for LW Brandon Saad, D Michael Paliotta and C Alex Broadhurst on June 30, 2015... Signed a three-year, entry level contract with the Blue Jackets on Mar. 6, 2014... Columbus' third, first-round pick, 27th overall, at the 2013 NHL Draft.

CAREE	R RECO	RD					REGI	JLA	R SE	ASO	N					PL	AY	OFF	:S
Year	Team	League	GP	TOI	G	Α	PTS	+/-	PIM	PP	SH	GW	S	S %	GP	G	Α	PTS	PIM
2010-11	Trencin	SVK	8	n/a	0	1	1	2	10	n/a	n/a	n/a	n/a	n/a					
2011-12	Trencin	SVK	32	n/a	4	6	10	6	12	n/a	n/a	n/a	n/a	n/a	9	0	3	3	18
2012-13	HC Slovan	KHL	37	9:34	3	4	7	4	26	0	0	0	53	5.7	4	0	0	0	0
2013-14	HC Slovan	KHL	41	9:04	3	2	5	-11	41	0	0	0	42	7.1					
	Springfield	AHL	10	n/a	2	4	6	-2	4	2	0	1	25	8.0	5	0	2	2	0
2014-15	Columbus	NHL	35	13:15	8	13	21	12	14	0	0	1	84	9.5					
	Springfield	AHL	39	n/a	11	8	19	-4	34	1	0	2	93	11.8					
2015-16	Chicago	NHL	13	9:41	1	1	2	0	2	0	0	0	15	6.7					
	Rockford	AHL	34	n/a	4	19	23	17	40	2	0	2	75	5.3					
	Winnipeg	NHL	21	13:50	4	4	8	-7	8	0	0	0	39	10.3					
2016-17	Winnipeg	NHL	38	10:41	4	7	11	0	10	2	0	0	44	9.1					
	Manitoba	AHL	6	n/a	0	2	2	-6	4	0	0	0	12	0.0					
2017-18	Winnipeg	NHL	23	7:11	2	1	3	-2	6	0	0	0	22	9.1					
2018-19	Colorado	NHL	8	6:53	0	0	0	-1	7	0	0	0	3	0.0					
	Manitoba	AHL	51	n/a	12	18	30	-6	75	5	0	2	125	9.6					
CBJ Totals			35	13:15	8	13	21	12	14	0	0	1	84	9.5	•••	•••	•••	•••	•••
NHL Totals			138	10:31	19	26	45	2	47	2	0	3	207	9.2	•••	•••	•••	•••	•••
AHL Totals			140		29	51	80	-1	157	10	0	7	330	8.8	5	0	2	2	0
KHL Totals			78	9:18	6	6	12	-7	67	0	0	0	95	6.3	•••	•••	•••	•••	•••
SVK Totals			40	•••	4	7	11	8	22	•••	•••	•••	•••	•••	9	0	3	3	18



Position: **RIGHT WING** Shot: **RIGHT** Birthplace: **EDMONTON, ALBERTA**

Ht.: **5'7**" Wt.: **178** Born: **MAY 26, 1999** Resides: **EDMONTON, ALBERTA**

CAREER HIGHLIGHTS


2018-19: Ranked second-T in the Western Hockey League in assists and fourth-T in points with 37-65-102 in 65 games for the Edmonton Oil Kings... Named WHL Eastern Conference Player of the Year and to the conference's First All-Star Team... Served as the Oil Kings' captain and captured the club's Top Scorer and MVP awards... Recorded 31 multi-point performances (17 with three or more points)... Made his pro debut at the end of the season, collecting 1-1-2 in three playoff games with the American Hockey League's Cleveland Monsters... 2017-18: Finished 12th in the WHL in assists and 18th in points with 32-57-89 and 81 penalty minutes in 71 games with Edmonton... Led the club in goals, assists and points and ranked third in penalty minutes... 2016-17: Tallied 24-30-54 and 69 penalty minutes in 70 contests with the Oil Kings (WHL)... Ranked second on the team in goals, assists and points... 2015-16: Recorded 16-15-31 and 71 PIM in 51 games with the Spruce Grove Saints of the Alberta Junior Hockey League... Ranked 3rd on the team in the postseason with 5-9-14 in 14 contests... Made the AJHL (North) All-Rookie Team.

PERSONAL

Nickname is "Fixy"... Twitter handle is @wally9191 and Instagram handle is Trey_Wolansky... Started playing hockey at the age of two and grew up idolizing Pittsburgh center Sidney Crosby... Would attend The Masters if he could attend any sporting event in the world... Favorite thing to binge watch is "Friends"... Would have his favorite actor, Bradley Cooper, play him in a movie about his life... One thing he can't stop eating is Sour Patch Kids.

CAREER TRANSACTIONS

Signed a three-year entry-level contract with the Blue Jackets on Mar. 15, 2019... Columbus' seventh round pick, 204th overall, at the 2017 NHL Draft.



CARE	ER RECOR	D				1	REGI	JLA	R SE	ASO	N					PL	AY(OFF	S
Year	Team	League	GP	TOI	G	Α	PTS	+/-	PIM	PP	SH	GW	S	S %	GP	G	Α	PTS	PIM
2015-16	Spruce Grove	AJHL	51	n/a	16	15	31	0	74	3	0	4	n/a	n/a	14	5	9	14	8
2016-17	Edmonton	WHL	70	n/a	24	30	54	-16	69	10	0	2	n/a	n/a					
2017-18	Edmonton	WHL	71	n/a	32	57	89	-15	81	11	1	5	n/a	n/a					
2018-19	Edmonton	WHL	65	n/a	37	65	102	36	52	9	1	6	n/a	n/a	16	6	8	14	14
	Cleveland	AHL													3	1	1	2	0
AHL Totals	;		•••	•••		•••	•••	•••	•••	•••	•••	•••	•••	•••	3	1	1	2	0
WHL Total:	s		206	•••	93	152	245	5	202	39	2	13	•••	•••	16	6	8	14	14
AJHL Total	ls		51	•••	16	15	31	0	74	3	0	4	•••	•••	14	5	9	14	8

Position: **RIGHT WING** Shot: **RIGHT** Birthplace: **MONTREAL, QUEBEC**

Ht.: **5'10"** Wt.: **179** Born: **DEC. 15, 1997** Resides: **LACHIRE, QUEBEC**

CAREER HIGHLIGHTS

2018-19: Split the season between Cleveland (AHL) and Jacksonville (ECHL)... Made his pro debut, collecting 1-4-5 in 20 games with Cleveland... Made his AHL debut on Oct. 11 vs. Wilkes-Barre/Scranton... Notched his first AHL goal on Jan. 11 at Syracuse... Added 12-13-25 in 24 games with Jacksonville (ECHL) and led IceMen skaters in playoff scoring with 4-3-7 in six outings... 2017-18: Recorded 32-43-75 in 61 games with Halifax in the QMJHL... Added 5-3-8 in nine playoff games... Finished second-T in the league in shorthanded goals (five) and 16th-T in points... Finished second on the club in goals, assists and plus/minus (tied) and third in points... 2016-17: Tallied career highs with 32-55-87 in 68 games with Halifax... Led team in assists and points and ranked second in goals... Finished sixth-T in the league in assists and ninth in points... 2015-16: Collected 31-46-77 in 68 contests with Halifax... Led team in goals, assists and points... 2014-15: Played in first full QMJHL season with Halifax, registering 9-21-30 in 63 outings... Added 4-3-7 in 10 playoff contests... 2013-14: Made QMJHL debut, picking up an assist in three regular season games with Halifax and 1-2-3 in five playoff contests.

PERSONAL


Nickname is "Forts"... Twitter handle is @max41forts and Instagram handle is MaximeFortier41... Most memorable hockey moment was signing his first NHL contract... Favorite sport is baseball and favorite person to follow on social media is Yankees' shortstop Didi Gregorius... The celebrity or historical figure he'd most like to have dinner with is Jean Beliveau... Favorite thing to do on an off day is to go for a hike.

CAREER TRANSACTIONS

Signed a three-year, entry level contract with Columbus on Nov. 5, 2017.



CARE	ER RECOR	RD					REGU	JLA	R SE	ASO	N					PL	AY(OFF	S
Year	Team	League	GP	TOI	G	Α	PTS	+/-	PIM	PP	SH	GW	S	S %	GP	G	Α	PTS	PIM
2013-14	Halifax	QMJHL	3	n/a	0	1	1	-3	0	0	0	0	6	0.0	5	1	2	3	2
2014-15	Halifax	QMJHL	63	n/a	9	21	30	-1	28	0	0	1	150	6.0	10	4	3	7	0
2015-16	Halifax	QMJHL	68	n/a	31	46	77	-23	22	9	0	2	236	13.1					
2016-17	Halifax	QMJHL	68	n/a	32	55	87	-1	20	7	6	5	250	12.8	6	4	2	6	2
2017-18	Halifax	QMJHL	61	n/a	32	43	75	23	48	6	5	4	265	12.1	9	5	3	8	0
2018-19	Cleveland	AHL	20	n/a	1	4	5	-2	2	0	0	0	23	4.3					
	Jacksonville	ECHL	24	n/a	12	13	25	3	4	1	0	n/a	78	15.4	6	4	3	7	0
AHL Totals	s		20	n/a	1	4	5	-2	2	0	0	0	23	4.3	•••	•••	•••	•••	•••
ECHL Total	ls		24	n/a	12	13	25	3	4	1	0	n/a	78	15.4	6	4	3	7	0
QMJHL To	tals		263	•••	104	166	270	-5	118	22	11	12	907	11.5	30	14	10	24	4



Position: **CENTER** Shot: **LEFT** Birthplace: **SCARBOROUGH, ONTARIO**

Ht.: 6'2" Wt.: 182 Born: FEB. 4, 2000 Resides: SCARBOROUGH, ONTARIO

CAREER HIGHLIGHTS

2018-19: Notched career highs with 36-32-68 and was +39 in 62 contests with the London Knights of the Ontario Hockey League... Finished second-T in the league in shorthanded goals (6)... Ranked third on the team in goals and points... Had 19 multi-point efforts... Notched a 13-game point streak from Jan. 8-Feb. 2 (13-9-22), including a 10-game goal streak from Jan. 11-30 (12-7-19)... Added 6-6-12 in 11 playoff outings... Made his pro debut at the end of the campaign, posting 2-0-2 in eight playoff games with the American Hockey League's Cleveland Monsters... Made his AHL debut on Apr. 19 at Syracuse and notched two goals, including the series clincher, on Apr. 25 vs. Syracuse... 2017-18: Registered 24-16-40 and 26 penalty minutes in 65 games with London... Ranked third on the team in goals and game-winning goals (4, tied) and was fourth in points... Campaign was highlighted by a 13game span where he tallied 14 goals from Feb. 9-Mar. 7 (14-8-22)... Notched 2-2-4 in five games at IIHF U18 World Championships... 2016-17: Tallied 9-6-15, 19 penalty minutes and was +1 in 58 contests in first OHL campaign with London... Collected 0-3-3 in six contests for Canada White at World U17 Hockey Challenge... Was selected in the first round, 18th overall, in the 2016 OHL Priority Draft.

PERSONAL


Nickname is "Fouds"... Twitter handle is @FoudShow and Instagram handle is Foudy_22... Started playing hockey at the age of four and grew up idolizing Pavel Datsyuk... Favorite athlete is Usain Bolt... Favorite movie of all-time is *Step Brothers* and favorite actor is Will Ferrell... One thing that people may not know about him is that he speaks French... Would be a pro golfer if he wasn't a hockey player.

CAREER TRANSACTIONS

Signed a three-year entry level contract with the Blue Jackets on July 30, 2018.... Columbus' first round pick, 18th overall, at the 2018 NHL Draft.



CARE	ER RECO	RD					REGI	JLA	R SE	ASO	N					PL	AY	OFF	S
Year	Team	League	GP	TOI	G	Α	PTS	+/-	PIM	PP	SH	GW	S	S %	GP	G	Α	PTS	PIM
2016-17	London	OHL	58	n/a	9	6	15	1	19	0	0	4	50	18.0	13	0	0	0	0
2017-18	London	OHL	65	n/a	24	16	40	-2	22	1	5	4	136	17.6	4	1	1	2	0
2018-19	London	OHL	62	n/a	36	32	68	39	32	3	6	5	193	18.7	11	6	6	12	12
	Cleveland	AHL													8	2	0	2	2
AHL Totals	5		•••	•••	•••	•••	•••	•••	•••	•••	•••	•••	•••	•••	8	2	0	2	2
OHL Totals	S		185		69	54	123	38	73	4	11	13	379	18.2	28	7	7	14	12



44

Position: **DEFENSE** Shot: **LEFT** Birthplace: **YAROSLAVL**, **RUSSIA**

Ht.: 6'3" Wt.: 213 Born: NOV. 21, 1995 Resides: SAINT PETERSBURG, RUSSIA

CAREER HIGHLIGHTS

2018-19: Made his NHL debut with the Blue Jackets in the 2019 Stanley Cup Playoffs, skating in two games... Made his league debut in Game Five of the Eastern Conference Semifinals on May 4 at Boston... Began the campaign with SKA St. Petersburg of the Kontinental Hockey League... Led the league in plus/minus and set career highs in assists, points, plus/minus and games played with 5-15-20 and +48 in 60 contests... Skated in 18 postseason games with St. Petersburg... Played in 10 games for Russia at the IIHF World Championships... 2017-18: Finished his first season with SKA St. Petersburg (KHL) with 5-9-14, +21 and 26 PIM in 50 games... Added 1-4-5 in 15 postseason games... Won a gold medal with the Olympic Athletes of Russia in the PyeongChang Winter Olympics... Also competed in the IIHF World Championships... 2016-17: Posted 3-4-7 and a career-high 38 PIM in 54 contests with Lokomotiv Yaroslavl (KHL)... Added 1-4-5 in 15 playoff contests... Won bronze with Russia at the IIHF World Championships, tallying 1-1-2 in nine games... 2015-16: Recorded 3-4-7 in 42 games with Lokomotiv Yaroslavl (KHL)... 2014-15: Made his KHL debut, collecting 0-1-1 in 16 games with Lokomotiv Yaroslavl... Also skated in 11 games with HK Ryazan of the VHL, recording 1-2-3... Served as captain for Loko Yaroslavl (MHL) where he notched 1-6-7 in 16 contests... Captained Russia to a silver medal at the IIHF World Junior Championships... 2013-14: Tallied 3-9-12 and was +33 in 45 contests with Loko Yaroslavl (MHL)... 2012-13: Posted 3-3-6 and 18 penalty minutes in 47 appearances with Loko Yaroslavl (MHL)... Competed with Russia in the IIHF U18 World Junior Championships... 2011-12: Skated in eight outings with Loko Yaroslavl (MHL)... Captained the Lokomotiv Yaroslavl U17 team (Russia U17), notching 6-5-11 in 17 contests... Competed in the World Under-17 Hockey Challenge for Russia U17.

PERSONAL

Nickname is "Gavr"... Instagram handle is gavrikov_vlad... Began playing hockey at the age of six and his most memorable hockey moment was playing in the 2018 Olympic Games with the Olympic Athletes of Russia... Favorite thing to do on his day off is spend time with his family... Favorite athlete is soccer star Lionel Messi... Travels a lot during the summer months.

CAREER TRANSACTIONS

Signed a two-year entry, level contract with the Blue Jackets on Apr. 13, 2019... Columbus' sixth round pick, 159th overall, at the 2015 NHL Draft.



CAREE	R RECOR	D					REGI	JLA	R SE	ASO	N					PL	AY	OFF	S
Year	Team	League	GP	TOI	G	Α	PTS	+/-	PIM	PP	SH	GW	S	S %	GP	G	Α	PTS	PIM
2011-12	Loko Yaroslavl	MHL	8	n/a	1	1	2	0	4	n/a	n/a	n/a	n/a	n/a	2	0	0	0	0
2012-13	Loko Yaroslavl	MHL	47	n/a	3	3	6	-1	18	n/a	n/a	n/a	n/a	n/a					
2013-14	Loko Yaroslavl	MHL	45	n/a	3	9	12	33	28	n/a	n/a	n/a	n/a	n/a	7	0	2	2	4
2014-15	Yaroslavl	KHL	16	6:12	0	1	1	3	4	0	0	0	9	0.0	4	0	0	0	0
	HK Ryazan	VHL	11	n/a	1	2	3	3	4	n/a	n/a	n/a	n/a	n/a					
	Loko Yaroslavl	MHL	16	n/a	1	6	7	7	16	n/a	n/a	n/a	n/a	n/a	5	0	0	0	2
2015-16	Yaroslavl	KHL	42	16:24	3	4	7	17	18	0	0	0	49	6.1	5	1	0	1	2
2016-17	Yaroslavl	KHL	54	18:01	3	4	7	8	38	3	0	0	77	3.9	15	1	4	5	14
2017-18	St. Petersburg	KHL	50	15:38	5	9	14	21	26	0	0	0	58	8.6	15	1	4	5	2
2018-19	St. Petersburg	KHL	60	19:27	5	15	20	48	10	0	0	0	103	4.9	18	1	0	1	0
	Columbus	NHL													2	0	0	0	0
NHL Totals			•••	•••	•••	•••	•••	•••	•••	•••	•••	•••	•••	•••	2	0	0	0	0
KHL Totals			222	16:42	16	33	49	97	96	3	0	0	296	5.4	57	4	8	12	18
VHL Totals			11	•••	1	2	3	3	4	•••	•••	•••	•••	•••	•••	•••	•••	•••	•••
MHL Totals			116	•••	8	19	27	39	66	•••	•••	•••	•••	•••	14	0	2	2	6



Ht.: **5'4**" Wt.: **169** Born: **JULY 24, 1987** Resides: **TRAVERSE CITY, MICHIGAN**

Position: **LEFT WING** Shot: **LEFT** Birthplace: **OXFORD, MICHIGAN**

CAREER HIGHLIGHTS

2018-19: Served as captain for Cleveland (AHL), posting 10-22-32 in 41 games... Ranked fourth-T on the club in assists and fifth in points... 2017-18: Began campaign with Geneve-Servette in Switzerland's top men's league (NLA), recording 2-5-7 and 85 penalty minutes in 19 contests before transitioning to North America... Skated in two games with the Blue Jackets, including making his club debut on Feb. 22 at Philadelphia... Added 4-14-18 in 24 contests with Cleveland (AHL)... 2016-17: Notched 11-17-28 and 22 penalty minutues in 26 games with Geneve-Servette (NLA)... 2015-16: Posted 3-4-7 in 47 outings with Carolina... 2014-15: Tallied 10-18-28 and 34 penalty minutes in 78 games with Carolina... 2013-14: Tied career highs in goals and points and set career high in games played with 16-15-31 and 36 penalty minutes in 81 contests with Carolina... 2012-13: Picked up 5-5-10 in 42 games with Buffalo... 2011-12: Notched a career high in assists with 6-19-25 and 32 penalty minutes in 62 contests with Buffalo... 2010-11: Set career highs in goals and points with 16-15-31 in 64 appearances with Buffalo... 2009-10: Split campaign between Buffalo and Portland (AHL), collecting 2-3-5 in 10 games with the Sabres and adding 11-27-38 in 44 contests with the Pirates... Tallied his first NHL goal/multi-point game with 1-1-2 on Dec. 9 vs. Washington (Jose Theodore)... Played in the AHL All-Star Game... 2008-09: Made his NHL debut, collecting 0-1-1 in 10 contests with Buffalo... Collected his first NHL assist/point on Dec. 13 at New Jersey... Made his league debut on Dec. 6 at Tampa Bay... Added 30-26-56 and 63 penalty minutes in 57 appearances with Portland (AHL)... Captured the Red Garrett Memorial Award as the AHL Rookie of the Year and was named to the All-Rookie Team... 2007-08: Notched 35-33-68 in 43 contests as a junior at Boston College (Hockey East)... Led the NCAA in goals and points and was a finalist for the Hobey Baker Award as the Top Collegiate Player... Was named to the NCAA East First All-American and Hockey East First All-Star teams... Scored the game-deciding goal to lead the Eagles to an NCAA championship... 2006-07: Picked up 25-22-47 and 76 penalty minutes in 41 games in sophomore campaign at Boston College... Was named to the Hockey East Second All-Star Team after helping the Eagles win the league championship... Collected 0-6-6 in seven games to help the USA earn bronze at the 2007 IIHF World Junior Championships... 2005-06: Made collegiate debut, posting 11-7-18 in 39 outings at Boston College (Hockey East)... Skated in seven contests for the United States at the 2006 IIHF World Junior Championships.



PERSONAL

Nickname is "Gerbs"... Twitter handle is @NathanGerbe14 and Instagram handle is NathanGerbe7... His most memorable hockey moment was his first NHL game on Dec. 6, 2008 with Buffalo at Tampa Bay... Would attend the US Open if he could attend any sporting event in the world... Favorite actor is Tom Hardy and favorite thing to binge watch is "Peaky Blinders."

CAREER TRANSACTIONS

Signed a two-year, two-way NHL/AHL contract extension with the Blue Jackets on Mar. 15, 2018... Signed a one-year, two-way NHL/AHL contract as a free agent with Columbus on Jan. 24, 2018... Signed with Geneve-Servette HC of the Switzerland National League A on Oct. 14, 2016... Signed a one-year contract as a free agent with the NY Rangers on Oct. 7, 2016... Signed by the Hurricanes to a two-year contract extension on June 24, 2014... Signed a one-year, two-way NHL/AHL contract with Carolina on July 26, 2013... Contract bought out by Buffalo on July 4, 2013... Re-signed by Buffalo to a three-year contract on June 29, 2011... Signed a three-year, entry level contract with the Sabres on May 6, 2008... Buffalo's fifth round pick, 142nd overall, at the 2005 NHL Draft.

CAREE	R RECORI	 D					REGI	JLA	R SE	ASO	N					PL	AYO	OFF	S
Year	Team	League	GP	TOI	G	Α	PTS	+/-	PIM	PP	SH	GW	S	S %	GP	G	Α	PTS	PIM
2005-06	Boston College	Hockey East	39	n/a	11	7	18	5	75	2	1	2	n/a	n/a					
2006-07	Boston College	Hockey East	41	n//a	25	22	47	16	76	9	4	6	n/a	n/a					
2007-08	Boston College	Hockey East	43	n/a	35	33	68	22	65	9	3	4	n/a	n/a					
2008-09	Buffalo	NHL	10	13:37	0	1	1	3	4	0	0	0	24	0.0					
	Portland	AHL	57	n/a	30	26	56	2	63	13	0	4	236	12.7	5	0	0	0	4
2009-10	Buffalo	NHL	10	14:39	2	3	5	1	4	2	0	1	29	6.9	2	1	1	2	0
	Portland	AHL	44	n/a	11	27	38	-5	46	6	0	1	136	8.1	4	1	1	2	4
2010-11	Buffalo	NHL	64	13:20	16	15	31	11	34	2	0	3	171	9.4	7	2	0	2	18
2011-12	Buffalo	NHL	62	14:12	6	19	25	2	32	0	0	2	137	4.4					
2012-13	Buffalo	NHL	42	12:30	5	5	10	-3	14	0	1	0	64	7.8					
2013-14	Carolina	NHL	81	16:24	16	15	31	-6	36	3	2	1	221	7.2					
2014-15	Carolina	NHL	78	16:27	10	18	28	-14	34	2	0	2	235	4.3					
2015-16	Carolina	NHL	47	13:28	3	4	7	-15	14	0	0	0	73	4.1					
2016-17	Geneve	NLA	26	n/a	11	17	28	9	22	2	0	3	114	9.6	4	0	2	2	2
2017-18	Geneve	NLA	19	n/a	2	5	7	-11	85	1	0	0	66	3.0					
	Columbus	NHL	2	8:36	0	0	0	-1	0	0	0	0	1	0.0					
	Cleveland	AHL	24	n/a	4	14	18	-11	16	0	0	1	74	5.4					
2018-19	Cleveland	AHL	41	n/a	10	22	32	-1	40	4	1	1	121	8.3					
CBJ Totals			2	8:36	0	0	0	-1	0	0	0	0	1	0.0	•••	•••	•••	•••	
NHL Totals			396	14:39	58	80	138	-22	172	9	3	9	955	6.1	9	3	1	4	18
AHL Totals			166	•••	55	89	144	-15	165	23	1	7	567	8.3	9	1	1	2	8
NLA Totals			45	•••	13	22	35	-2	107	3	0	3	180	7.2	4	0	2	2	2
NCAA Total	S		119	•••	64	58	122	43	186	20	8	12	•••	•••	•••	•••	•••	•••	



80

Position: **GOALTENDER** Catches: **LEFT**

Birthplace: RIGA, LATVIA

Ht.: **6'2**" Wt.: **178** Born: **AUG. 26, 1996** Resides: **RIGA, LATVIA**

CAREER HIGHLIGHTS

2018-19: Went 4-4-1 with a 3.71 GAA, .873 SV% and one shutout in 14 games in his second season with Cleveland... Won his first two starts of the campaign, including a 31-save shutout in a 4-0 win on Oct. 20 at Binghamton in his season debut... Also played in eight contests for the Kalamazoo Wings (ECHL), posting a 5-3-0 record, 2.71 GAA and .923 SV%... 2017-18: Went 14-21-4 with a 3.21 GAA, .891 SV% and one shutout in 43 games in his first pro season with Cleveland (AHL)...Finished third among AHL rookies in minutes and eighth-T in wins... Collected his first pro win by stopping 20-of-21 shots in a 2-1 OT victory on Nov. 3 at Tucson... Turned aside 31-of-34 shots in a 4-1 loss in his AHL debut on Oct. 15 at Manitoba.... 2016-17: Went 36-7-6 with a 1.85 GAA, .932 SV% and five shutouts in 49 games to help Sioux City capture the Anderson Cup as the USHL's regular season champions... Was named the USHL's Player of the Year and Goaltender of the Year and to the First All-Star Team after leading the league in wins, GAA, SV%, shutouts (tied) and finishing second in minutes played (2,991)... His GAA was the second-lowest mark for a season in USHL Tier 1 history (Green Bay's Adam Huska - 1.82, 2015-16) and his SV% was the second-highest mark (Lincoln's David Reekie - .935, 2007-08)... Led the club in the playoffs to Game 5 of the Clark Cup Final, going 8-5 with a 2.08 GAA, .925 SV% and two shutouts in 13 games, leading the USHL in minutes (807) and ranking second in shutouts and third in GAA and SV%... 2015-16: Spent the campaign with the Coulee Region Chill of the North American Hockey League, posting a 16-10-1 record with a 2.41 GAA, .925 SV% and two shutouts in 29 games... Finished fifth in the league in SV%... Was named the best goaltender at the 2016 IIHF Division I Group A World Junior Championships after leading Latvia to a gold medal with a tournament-best 1.71 GAA and .941 SV%... 2014-15: Went 21-12-0 with a 2.23 GAA, .930 SV% and four shutouts in 33 games with Forest Lake of the Minnesota Junior Hockey League... Made NAHL debut with Coulee Region... Was named the best goaltender at the 2015 IIHF Division I Group A World Junior Championships after leading Latvia to a bronze medal with a 1.75 GAA and .928 SV%.

PERSONAL

Nickname is "Kivi"... Instagram handle is m_kiv80... Most memorable hockey moment was winning the Anderson Cup and going to the Clark Cup Finals in the USHL... Favorite sport is snowboarding and favorite athlete is Travis Pastrana... One thing he can't stop eating is chocolate... The talent he'd most like to have is be able to play golf... Would like Leonardo DiCaprio to play him in a movie about his life.

CAREER TRANSACTIONS

Signed a three-year, entry-level contract with Columbus on May 25, 2017.



CAREE	R RECOR	D				REG	iUL/	AR S	EAS	ON					PL	.AY	OFF	S	
Year	Team	League	GP	W	L	ОТ	SO	GA	SA	SV%	GAA	MIN	GP	W-L	SO	GA	SV%	GAA	MIN
2013-14	Edina	MnJHL	40	11	27	1	2	n/a	n/a	.908	3.95	2,218	2	0-2	0	n/a	.911	4.50	120
2014-15	Coulee Region	NAHL	1	0	1	0	0	n/a	n/a	.902	4.05	59							
2015-16	Coulee Region	NAHL	29	16	10	1	2	n/a	n/a	.925	2.41	1,618	4	1-3	0	n/a	.893	3.42	210
2016-17	Sioux City	USHL	49	36	7	6	5	92	1,362	.932	1.85	2,991	13	8-5	2	28	.925	2.08	807
2017-18	Cleveland	AHL	43	14	21	4	1	123	1,128	.891	3.21	2,296							
2018-19	Cleveland	AHL	14	4	4	1	1	44	347	.873	3.71	711							
	Kalamazoo	ECHL	8	5	3	0	0	19	246	.923	2.71	420							
AHL Totals			57	18	25	5	2	167	1,475	.887	3.33	3,007	•••	•••	•••	•••			•••
ECHL Total :	5		8	5	3	0	0	19	246	.923	2.71	420	•••	•••	•••	•••			•••
USHL Total	s		49	36	7	6	5	92	1,362	.932	1.85	2,991	13	8-5	2	28	.925	2.08	807
NAHL Total	s		30	16	11	1	2	•••	•••	.924	2.47	1,677	4	1-3	0	•••	.893	3.42	210





Position: **LEFT WING** Shot: **RIGHT** Birthplace: **MALMO, SWEDEN**

Ht.: **6'1**" Wt.: **196** Born: **JULY 23, 1993** Resides: **MALMO, SWEDEN**

CAREER HIGHLIGHTS


2018-19: Tallied 12-25-37 and averaged 18:03 of ice time in 52 games with Djurgardens IF in the Swedish Hockey League... Set career highs in assists and points... Led the club and ranked eighth-T in the league in assists and 10th-T in points... Had nine multi-point efforts... Added 3-5-8 in 19 playoff outings to help the team advance to the SHL final... 2017-18: Registered 12-10-22 in 40 SHL appearances with Linkoping... Led the league in shorthanded goals (3)... Finished third-T on the team in goals... 2016-17: Posted 11-5-16 in 49 outings with Linkoping HC in the SHL... Ranked third on the team in goals... 2015-16: Set career highs in goals and games played with 12-11-23 in 52 SHL contests with Linkoping HC... 2014-15: Tallied 23-12-35 in 51 outings with Rogle BK in the Allsvenskan... Led his club in goals and ranked fourth in points... 2013-14: Totaled 15-7-22 in 47 appearances with Rogle BK (Allsvenskan)... Finished third-T on the team in goals... 2012-13: Played for three different teams, totalling 11-4-15 in 50 games... Made SHL debut, notching a goal in 29 contests with Rogle BK... Added 10-2-12 in 11 appearances wit hthe junior club in the SuperElit... 2011-12: Made men's league debut, posting 2-2-4 in 23 appearances with Rogle BK (Allsvenskan)... Added 8-13-21 in 20 outings with the junior team (SuperElit)... 2010-11: Notched 12-13-25 in 39 games with Rogle BK's junior team (SuperElit).

PERSONAL

Began playing hockey at the age of seven and grew up idolizing Hall of Famer Peter Forsberg... Most memorable hockey moment was playing in the SHL Finals in 2019... Person he'd most like to have dinner with is his favorite athlete, Zlatan Ibrahimovic... Favorite actor is Jason Statham... Would be a soccer player if he wasn't a hockey player.

CAREER TRANSACTIONS

Signed a one-year entry level contract with the Blue Jackets on June 15, 2019.



CAREE	R RECORI)					REGI	JLA	R SE	ASO	N					PL	AYO	OFF	S
Year	Team	League	GP	TOI	G	Α	PTS	+/-	PIM	PP	SH	GW	S	S %	GP	G	Α	PTS	PIM
2010-11	Rogle BK J20	SuperElit	39	n/a	12	13	25	n/a	18	n/a	n/a	n/a	n/a	n/a	3	0	0	0	0
2011-12	Rogle BK	Allsvenskan	23	n/a	2	2	4	0	6	n/a	n/a	n/a	n/a	n/a	10	0	0	0	2
	Rogle BK J20	SuperElit	20	n/a	8	13	21	6	16	n/a	n/a	n/a	n/a	n/a					
2012-13	Rogle BK	SHL	29	6:39	1	0	1	-5	4	0	0	0	14	7.1	5	0	1	1	0
	IF Troja-Ljungby	Allsvenskan	10	n/a	0	2	2	-4	2	n/a	n/a	n/a	n/a	n/a					
	Rogle BK J20	SuperElit	11	n/a	10	2	12	7	6	n/a	n/a	n/a	n/a	n/a	2	0	1	1	2
2013-14	Rogle BK	Allsvenskan	47	n/a	15	7	22	7	10	n/a	n/a	n/a	n/a	n/a	8	0	3	3	12
2014-15	Rogle BK	Allsvenskan	51	n/a	23	12	35	16	28	n/a	n/a	n/a	n/a	n/a	4	1	0	1	25
2015-16	Linkoping HC	SHL	52	15:31	12	11	23	9	8	1	0	2	86	14.0	6	0	0	0	0
2016-17	Linkoping HC	SHL	49	14:50	11	5	16	-5	31	0	2	1	76	14.5	6	0	0	0	0
2017-18	Linkoping HC	SHL	40	16:21	12	10	22	12	10	0	3	2	70	17.1	7	3	2	5	0
2018-19	Djurgardens IF	SHL	52	18:03	12	25	37	3	18	2	0	3	110	10.9	19	3	5	8	6
SHL Totals			222	14:57	48	51	99	14	71	3	5	8	356	13.5	43	6	8	14	6
Allsvenskan	Totals		131	•••	40	23	63	19	46	•••	•••	•••	•••	•••	22	1	3	4	39
SuperElit To	tals		70	•••	30	28	58	13	40	•••	•••	•••	•••	•••	5	0	1	1	2

Position: **CENTER** Shot: **LEFT** Birthplace: **ST. LOUIS, MISSOURI**

Ht.: **6'4"** Wt.: **200** Born: **FEB. 14, 1996** Resides: **ST. LOUIS, MISSOURI**

CAREER HIGHLIGHTS

2018-19: Posted 4-20-24 in 71 games with Cleveland (AHL), setting career highs in games played, assists and points... Notched 1-2-3 in eight Calder Cup Playoffs contests... 2017-18: Registered 6-8-14 and 22 penalty minutes in 59 games with Tucson (AHL)... Added 2-1-3 in nine playoff contests... Recorded points in four-straight games from Mar. 25-Apr. 4 (2-2-4)... 2016-17: Totaled 8-9-17 and 50 penalty minutes in 68 contests with Tucson (AHL)... Scored his first AHL goal on Oct. 28 against Stockton... Recorded his first point as a pro, an assist, on Oct. 21 at Stockton... 2015-16: Played in two games with Springfield at the end of the campaign, making his AHL debut on Apr. 16... Notched 38-43-81 and a +15 plus/minus rating in 59 contests with Kitchener (OHL)... Led the team in goals and points (tied) and ranked second-T in assists... Tallied 27 multi-point games... Had 9-3-12 over six games from Feb. 15-26... Had a 21-game point streak from Nov. 11-Jan. 24 (13-23-36)... 2014-15: Recorded 25-37-62 in 67 games with Kitchener, leading the club in goals (tied), assists and points... Notched 16 multi-point games, including two multi-goal contests... Scored a goal and added three assists on Nov. 11 against Peterborough... 2013-14: Totaled 16-21-37 and 10 multi-point outings in 66 appearances with Kitchener... Finished third-T on the team in points and fifth in assists... Recorded an assist in his OHL debut on Sept. 20 and scored his first OHL goal in his second OHL game on Sept. 27... 2012-13: Registered 8-6-14 in 41 games with the USNTDP (USHL).

PERSONAL

Nickname is "Mac"... Twitter and Instagram handles are @ryanmacinnis7... His dad is Hall of Fame defenseman Al MacInnis... Favorite athlete is Tiger Woods and his favorite sports are golf and football... Would trade places with Baker Mayfield if he could trade places with one person for a day... Would be a firefighter if he wasn't a hockey player... Favorite musical artist is Luke Combs.

CAREER TRANSACTIONS

Accepted Blue Jackets' qualifying offer for a one-year two-way NHL/AHL contract on July 16, 2019... Acquired by Columbus from Arizona in exchange for D Jacob Graves and a conditional sixth round pick in the 2019 NHL Draft on July 18, 2018... Signed a three-year, entry level contract with the Coyotes on Apr. 10, 2015... Phoenix's second round pick, 43rd overall, at the 2014 NHL Draft.



CAREI	ER RECOF	RD					REGU	JLA	R SE	ASO	N					PL.	AY(DFF	S
Year	Team	League	GP	TOI	G	Α	PTS	+/-	PIM	PP	SH	GW	S	S %	GP	G	Α	PTS	PIM
2012-13	USNTDP	USHL	41	n/a	8	6	14	-13	6	n/a	n/a	n/a	n/a	n/a					
2013-14	Kitchener	OHL	66	n/a	16	21	37	-28	18	6	0	1	n/a	n/a					
2014-15	Kitchener	OHL	67	n/a	25	37	62	-8	28	8	3	1	n/a	n/a	6	3	5	8	6
2015-16	Kitchener	OHL	59	n/a	38	43	81	15	49	16	0	9	n/a	n/a	9	5	8	13	8
	Springfield	AHL	2	n/a	0	0	0	-1	0	0	0	0	0	0.0					
2016-17	Tucson	AHL	68	n/a	8	9	17	-21	50	1	0	1	76	10.5					
2017-18	Tucson	AHL	59	n/a	6	8	14	3	22	1	0	1	88	6.8	9	2	1	3	2
2018-19	Cleveland	AHL	71	n/a	4	20	24	2	39	0	0	0	115	3.5	8	1	2	3	2
AHL Totals			200	•••	18	37	55	-17	111	2	0	2	279	6.5	17	3	3	6	4
OHL Totals	3		192	•••	79	101	180	-21	95	30	3	11	•••	•••	15	8	13	21	14
USHL Total	ls		41	•••	8	6	14	-13	6	•••	•••	•••	•••	•••	•••	•••	•••	•••	•••



90

Position: **GOALTENDER** Catches: **LEFT** Birthplace: **RIGA, LATVIA**

Ht.: 6'3" Wt.: 181 Born: APR. 13, 1994 Resides: LUGANO, SWITZERLAND

CAREER HIGHLIGHTS

2018-19: Went 22-18-0 with a 2.44 GAA, .921 SV% and a career-high five shutouts in 43 games with HC Lugano (NLA)... Finished second-T in the league in wins, third-T in shutouts and fourth in SV%... Posted a 2.78 GAA and .914 SV% in five appearances for Latvia at the IIHF World Championships... 2017-18: Went 19-15-1 with a 2.72 GAA, .921 SV% with 4 shutouts in 40 games with HC Lugano... Won the NLA "Jacques Plante Trophy" for Goalie of the Year for the second time in his career after ranking third-T in the league in shutouts, fourth in wins and fifth in SV%... Set playoff career highs in wins and games played, leading the club to the final series with a 11-7 record, 2.17 GAA and .935 SV% in 18 games... Ranked fourth at the IIHF World Championships in SV% with a 4-1-1 record, 1.50 GAA, .940 SV% and two shutouts for Latvia... Named a top three player for his country for the third-straight year... 2016-17: Posted a 19-16-1 record with a 2.89 GAA, .916 SV% and three shutouts with HC Lugano... Went 5-5 with a 2.29 GAA and .933 SV% in 11 postseason games... Ranked fourth in the IIHF World Championships with a .934 SV% and posted a 1.98 GAA in six games for Latvia... Named a top three player for his country... 2015-16: Awarded the NLA "Jacques Plante Trophy" for Goalie of the Year after registering a 23-13-4 record with a 2.76 GAA and .922 SV% in 44 games... Ranked second in the league in SV%, fifth in wins and sixth in GAA... Went 8-6 with a 2.32 GAA and .937 SV% in 15 playoff appearances... Named a top three player for Latvia at the IIHF World Championships after finishing with a 2.91 GAA and .912 SV% in five games... 2014-15: Went 11-7-1 in 21 games with HC Lugano with a 2.61 GAA and .913 SV% with 1 shutout... 2013-14: Made his National League debut, registering a 11-10-0 record with a 2.13 GAA and .925 SV% in 22 games with HC Lugano... Won a IIHF World Junior Championship (D1A) silver medal with Latvia... 2012-13: Played 30 games with Lugano U20 (Elite Jr. A), finishing with a 2.76 GAA... Appeared in three contests with Latvia at the 2012 IIHF World Junior Championships... 2011-12: Played in eight games with Lugano U20... Appeared in four contests with Latvia in the IIHF World Junior Championships.

PERSONAL


Nickname is "Merz" or "Merzly"... Twitter handle is @Merzly30 and Instagram handle is Merzly... Began playing hockey at the age of six and grew up idolizing Hall of Famer Patrick Roy... Favorite movie is *The Rocket* about Hall of Famer Maurice Richard... Favorite things to do on an off day include visiting friends, playing Playstation and reading books... Would like to learn to play the drums.

CAREER TRANSACTIONS

Re-signed to a one-year contract with the Blue Jackets on May 15, 2019... Signed a one-year, entry level contract with the Jackets on Mar. 20, 2019.... Columbus' third round pick, 76th overall, at the 2014 NHL Draft.



CARE	ER RECOR	RD.				REG	iUL <i>A</i>	AR S	EAS	ON					PL	AY	OFF	S	
Year	Team	League	GP	W	L	ОТ	SO	GA	SA	SV%	GAA	MIN	GP	W-L	SO	GA	SV%	GAA	MIN
2011-12	Lugano U20	Swiss-Jr	8	n/a	n/a	n/a	n/a	n/a	n/a	n/a	3.52	n/a	3	n/a	n/a	n/a	n/a	5.07	n/a
2012-13	Lugano U20	Swiss-Jr	30	n/a	n/a	n/a	n/a	n/a	n/a	n/a	2.76	n/a	4	n/a	n/a	n/a	n/a	3.84	n/a
2013-14	HC Lugano	Swiss-A	22	11	10	0	1	45	596	.925	2.13	1,269	1	0-0	0	1	.976	.750	80
	Lugano U20	Swiss-Jr	12	n/a	n/a	n/a	n/a	n/a	n/a	n/a	2.07	n/a	10	n/a	n/a	n/a	n/a	1.68	n/a
2014-15	HC Lugano	Swiss-A	21	11	7	1	1	57	659	.913	2.61	1,309	1	0-1	0	2	.857	3.33	37
2015-16	HC Lugano	Swiss-A	44	23	13	4	1	125	1,609	.922	2.76	2,713	15	8-6	0	36	.937	2.32	930
2016-17	HC Lugano	Swiss-A	40	19	16	1	3	116	1,387	.916	2.89	2,408	11	5-5	0	25	.933	2.29	654
2017-18	HC Lugano	Swiss-A	40	19	15	1	4	110	1,390	.921	2.72	2,431	18	11-7	2	40	.935	2.17	1,104
2018-19	HC Lugano	Swiss-A	43	22	18	0	5	104	1,312	.921	2.44	2,559	4	0-4	0		.872	3.95	273
Swiss-A To	otals		210	105	79	7	15	453	5,641	.920	2.681	12,689	50	24-23	2	104	.932	2.25	1,974
Swiss-Jr To	otals		50	•••	•••	•••	•••	•••	•••	•••	2.78	•••	17	•••	•••	•••	•••	3.53	•••



55

Position: **LEFT WING** Shot: **LEFT** Birthplace: **MASSAPEQUA, NEW YORK**

Ht.: 6'0" Wt.: 194 Born: MAY 12, 1996 Resides: MASSAPEQUA, NEW YORK

CAREER HIGHLIGHTS

2018-19: Started campaign with Columbus, notching 1-0-1 in eight games... Added 11-13-24 in 27 contests with Cleveland (AHL)... Led Monsters in assists and points in the Calder Cup Playoffs with 2-8-10 in eight outings... Missed majority of season due to injuries... 2017-18: Finished second among Jackets rookies in goals, assists, points and games played with 14-9-23 in 55 games... His 20.3 shooting percentage was the highest by a CBJ rookie in a single season and his 14 goals were fourth-most (20-Dubois in 2017-18, 17-Nash in 2002-03 and 16-Jenner in 2013-14)... Tied the club mark with goals in three-straight games to begin a season (4-0-4), including two goals on Oct. 10, 2017 at Carolina... Notched his first career NHL goal in the season opener on Oct. 6 vs. the NY Islanders (Thomas Greiss)... Added 2-3-5 in nine contests with Cleveland (AHL)... Helped the United States earn bronze at the 2018 IIHF World Championships with 1-1-2 in eight contests... 2016-17: Played in four regular season games with Columbus and made his playoff debut on Apr. 16 vs. Pittsburgh... Led Cleveland (AHL) in assists and points and ranked second in goals with 18-29-47 in 64 games... 2015-16: Made his NHL debut on Mar. 31 at NY Islanders and picked up his first NHL assist a game later on Apr. 2 at Carolina... Recorded 14-17-31 in 54 games with Lake Erie (AHL), finishing fifth on the club in goals... Appeared in 17 postseason games with Lake Erie, posting 4-4-8 en route to a 2016 Calder Cup championship... Helped the USA win a bronze medal at the 2016 IIHF World Junior Championships with 1-7-8 in seven contests... 2014-15: Made his OHL debut with Plymouth, serving as alternate captain and leading the club in scoring with 22-46-68 in 50 games... Notched 2-2-4 in five tournament appearances for Team USA at 2015 IIHF World Junior Championships... 2013-14: Playing with the United States National Development Program, finished second in scoring with 14-25-39 in 25 games... Helped Team USA capture a gold medal at 2014 IIHF World U18 Championships in Finland, posting 3-7-10 in seven games... 2012-13: Collected 10-12-22 in 38 appearances in the USHL with the USNTDP.

PERSONAL

Twitter handle is @27SMilano and Instagram handle is Sonny_Milano... His most memorable hockey moment was scoring his first NHL goal on Oct. 6, 2017 vs. the NY Islanders... Would attend the NBA Finals if he could attend any sporting event in the world... Began playing the guitar last year... One thing he can't stop eating is Indian food.

CAREER TRANSACTIONS

Accepted Blue Jackets' qualifying offer for one-year two-way NHL/AHL contract on July 15, 2019... Signed a three-year, entry level contract on Sept. 11, 2014... Columbus' first round pick, 16th overall, at the 2014 NHL Draft.



CARE	ER RECOF	RD				ı	REGI	JLA	R SE	ASO	N					PL.	AY	OFF	S
Year	Team	League	GP	TOI	G	Α	PTS	+/-	PIM	PP	SH	GW	S	S %	GP	G	Α	PTS	PIM
2012-13	USNTDP	USHL	38	n/a	10	12	22	-27	12	3	0	0	67	14.9					
2013-14	USNTDP	USHL	25	n/a	14	25	39	21	21	3	2	8	68	20.1					
2014-15	Plymouth	OHL	50	n/a	22	46	68	-17	24	7	0	1	n/a	n/a					
	Springfield	AHL	10	n/a	0	5	5	-7	0	0	0	0	10	0.0					
2015-16	Columbus	NHL	3	13:22	0	1	1	1	0	0	0	0	2	0.0					
	Lake Erie	AHL	54	n/a	14	17	31	12	22	6	0	3	98	14.3	17	4	4	8	4
2016-17	Columbus	NHL	4	11:41	0	0	0	-3	0	0	0	0	2	0.0	1	0	0	0	0
	Cleveland	AHL	63	n/a	18	29	47	-5	24	5	2	1	143	12.6					
2017-18	Columbus	NHL	55	11:39	14	8	22	-8	10	0	0	3	69	20.3	3	0	0	0	0
	Cleveland	AHL	9	n/a	2	3	5	-4	4	1	0	1	17	11.8					
2018-19	Columbus	NHL	8	8:19	1	0	1	0	0	0	0	0	5	20.0					
	Cleveland	AHL	27	n/a	11	13	24	-14	22	2	0	0	71	15.5	8	2	8	10	10
CBJ/NHL T	otals		70	11:21	15	9	24	-10	10	0	0	3	78	17.9	4	0	0	0	0
AHL Totals	;		163	•••	45	67	112	-18	72	14	2	5	339	13.3	25	6	12	18	14
OHL Totals	5		50	•••	22	46	68	-17	24	7	0	1	•••	•••	•••	•••	•••	•••	•••
USHL Tota	ls		63	•••	24	37	61	-6	33	6	2	2	135	17.8	•••		•••	•••	





ANDREW PEEKE

Position: **DEFENSE** Shot: **RIGHT** Birthplace: **BOCA RATON, FLORIDA**

Ht.: 6'3" Wt.: 194 Born: MAR. 17, 1998 Resides: PARKLAND, FLORIDA

CAREER HIGHLIGHTS

2018-19: Set career highs with 3-21-24 and 24 penalty minutes in 40 games as a junior at Notre Dame (Big Ten)... Served as the team's captain... Finished second on the team in assists and fourth in points and ranked second among team blueliners in assists, points and penalty minutes... Named to the Big Ten All-Tournament Team after leading the Irish to the Big Ten Championship... 2017-18: Helped Notre Dame capture Big Ten regular season and tournament championships with 5-9-14 in 39 games during his sophomore campaign... Also aided team's run to the national championship game, where the Irish fell 2-1 to Minnesota Duluth... Was named to the Academic All-Big Ten Team... Finished second-T among club defensemen in goals and third in assists and points... Posted 1-1-2 in seven games to help the United States earn a bronze medal at the 2018 IIHF World Junior Championships... 2016-17: Notched 4-10-14 in 40 games as a freshman at Notre Dame (Hockey East)... Named to Hockey East's All-Rookie Team... Led NCAA freshmen and finished third overall in blocked shots (95)... 2015-16: Collected 4-26-30 with 30 penalty minutes and was +7 in 56 games with the Green Bay Gamblers of the United States Hockey League... Finished second among club defensemen in goals, assists and points... 2014-15: Tallied 8-12-20 and eight penalty minutes in 28 games with the Selects Hockey Academy U18 (USPHL 18U).

PERSONAL

Nickname is "Peeker"... Twitter and Instagram handles are @Andrew-Peeke20... Started playing hockey at the age of five and grew up idolizing Hall of Famer Pavel Bure... Would be a sports manager if he wasn't a hockey player... Favorite sport is football and favorite athlete is Tom Brady... Would like Mark Wahlberg to play him in a movie about his life... The talent he'd most like to have is the ability to read minds.

CAREER TRANSACTIONS

Signed a three-year entry level contract with the Blue Jackets on Apr. 1, 2019... Columbus' second round pick, 34th overall, at the 2016 NHL Draft.



CARE	14-15 Selects Hockey USPHL 18U 28 n/a 8 12 20 n/a 8 n/a n/a n/a n/a n/a 15-16 Green Bay USHL 56 n/a 4 26 30 7 30 1 0 0 88 4.5 16-17 Notre Dame Hockey East 40 n/a 4 10 14 10 16 0 0 1 56 7.1 17-18 Notre Dame Big Ten 39 n/a 5 9 14 12 22 2 0 1 57 8.8 18-19 Notre Dame Big Ten 40 n/a 3 21 24 -2 24 3 0 0 69 4.3 AA Totals 119 12 40 52 20 62 5 0 2 182 6.6															PL	AY	OFF	S
Year	Team	League	GP	TOI	G	Α	PTS	+/-	PIM	PP	SH	GW	S	S %	GP	G	Α	PTS	PIM
2014-15	Selects Hockey	USPHL 18U	28	n/a	8	12	20	n/a	8	n/a	n/a	n/a	n/a	n/a	4	1	1	2	2
2015-16	Green Bay	USHL	56	n/a	4	26	30	7	30	1	0	0	88	4.5	4	1	1	2	2
2016-17	Notre Dame	Hockey East	40	n/a	4	10	14	10	16	0	0	1	56	7.1					
2017-18	Notre Dame	Big Ten	39	n/a	5	9	14	12	22	2	0	1	57	8.8					
2018-19	Notre Dame	Big Ten	40	n/a	3	21	24	-2	24	3	0	0	69	4.3					
NCAA Tota	als		119	•••	12	40	52	20	62	5	0	2	182	6.6	•••	•••	•••	•••	•••
USHL Tota	ıls		56	•••	4	26	30	7	30	1	0	0	88	4.5	4	1	1	2	2
USPHL 181	U Totals		28	•••	8	12	20	•••	8	•••	•••	•••	•••	•••	4	1	1	2	2

Position: **DEFENSE** Shot: **LEFT** Birthplace: **MISSISSAUGA, ONTARIO**

Ht.: 6'1" Wt.: 183 Born: JAN. 7, 1996 Resides: OAKVILLE, ONTARIO

CAREER HIGHLIGHTS

2018-19: Recorded 1-5-6 in 26 games in his first season with Cleveland (AHL)... Notched his first pro goal on Oct. 8 at Toronto... 2017-18: Posted 0-19-19 in 37 games in senior campaign at Rensselaer Polytech Institute (ECAC)... Serving as one of the team's captains, set career highs in assists and points (tied) and led the club in assists, power play assists (7) and blocked shots (50)... Made his pro debut at the end of the campaign, collecting 0-2-2 in 11 games with the ECHL's Cincinnati Cyclones... Collected his first point as a pro with an assist on Mar. 27 at Wheeling... Made his ECHL debut on Mar. 10 at Fort Worth... 2016-17: Tallied 2-14-16 and a careeer-high 34 penalty minutes in 36 games as a junior at RPI... Finished second on the club in assists... Named to the ECAC Hockey All-Academic team for third-straight season... 2015-16: Notched 4-15-19 and 16 penalty minutes in 40 contests for RPI in sophomore campaign... Was named to the ECAC Hockey All-Academic team... Had three assists on Nov. 27 vs. Western Michigan... 2014-15: Skating in all 41 games as a freshman at RPI, collected 1-7-8 and 12 penalty minutes... Named to the ECAC Hockey All-Academic team.

PERSONAL

Nickname is "Praps"... Twitter handle is @MPraps27... His brother, who he regularly trains with, has had the most influence on his career... Would attend the Super Bowl if he could attend any sporting event in the world... Favorite movie of all-time is *The Departed*... Favorite thing to binge watch is "Game of Thrones"... One person he'd most like to have dinner with is Tiger Woods.

CAREER TRANSACTIONS

Signed to a two-year entry level contract with Columbus on Sept. 27, 2018... Dallas' fourth round pick, 105th overall, in the 2014 NHL Draft.



CARE	ER RECOI	RD				1	REGI	JLA	R SE	ASO	N					PL.	AY	OFF	S
Year	Team	League	GP	TOI	G	Α	PTS	+/-	PIM	PP	SH	GW	S	S %	GP	G	Α	PTS	PIM
2014-15	RPI	ECAC	41	n/a	1	7	8	-2	12	0	0	0	39	2.6					
2015-16	RPI	ECAC	40	n/a	4	15	19	-6	16	0	0	1	35	11.4					
2016-17	RPI	ECAC	36	n/a	2	14	16	-28	34	2	0	0	35	5.7					
2017-18	RPI	ECAC	37	n/a	0	19	19	-10	18	0	0	0	34	0.0					
	Cincinnati	ECHL	11	n/a	0	2	2	2	6	0	0	0	2	0.0					
2018-19	Cleveland	AHL	26	n/a	1	5	6	-3	6	0	0	0	19	5.3					
AHL Totals	s		26	n/a	1	5	6	-3	6	0	0	0	19	5.3	•••	•••	•••	•••	•••
ECHL Tota	ls		11		0	2	2	2	6	0	0	0	2	0.0	•••	•••	•••	•••	•••
NCAA Tota	als		154	•••	7	55	62	-46	80	2	0	1	143	4.9	•••	•••	•••	•••	•••

Position: **LEFT WING** Shot: **LEFT**Birthplace: **BELLMAWR, NEW JERSEY**

Ht.: 6'2" Wt.: 197 Born: JUNE 14, 1995 Resides: BELLMAWR, NEW JERSEY

CAREER HIGHLIGHTS

2018-19: Skated in 13 contests with Columbus... Posted 12-12-24 and was +15 in 45 games in his first AHL season with Cleveland... Led Monsters rookies in assists and ranked second in goals (tied), points and plus/minus... 2017-18: Made his NHL debut at the end of the campaign, appearing in the Jackets' regular season finale on Apr. 7 at Nashville... Tallied 17-14-31 with a +4 plus/ minus and 44 penalty minutes in his senior season at Princeton (ECAC)... Setting collegiate career highs, ranked third-T on the team in goals and sixth in points... Serving as team captain, helped the Tigers capture the ECAC tournament championship... Recorded nine multi-point games, including four-straight outings from Mar. 3-16 (4-4-8)... Totaled 10-8-18 in 15 games from Jan. 13-Mar. 16... Scored two goals and registered an assist on Nov. 11 at Rensselaer... 2016-17: Played in 34 games as a junior at Princeton and registered 13-8-21... Led the team in shots (148) and ranked second-T in goals and sixth in points... Scored two goals, including the game-winner, on Feb. 3 at Yale... 2015-16: Tallied 7-4-11 in 31 games as a sophomore at Princeton... Scored two goals vs. Penn State on Dec. 11... 2014-15: Collected 2-2-4 in 27 contests in his freshman campaign at Princeton... Scored in his collegiate debut on Oct. 31 vs. Yale... 2013-14: Registered 8-16-24 in 50 games with Dubuque (USHL) and appeared in three playoff games... Won the bronze medal with the team at the Junior Club World Cup.

PERSONAL

Nickname is "Robby"... Twitter handle is @e_robinson19 and Instagram handle is erobinson19... His brother, Buddy, is a forward in the Calgary Flames organization... Would work in finance if he wasn't a hockey player... Favorite thing to binge watch is anything on Netflix... One thing that people may not know about him is that he can solve a Rubik's Cube... The first concert he attended was Kenny Chesney.

CAREER TRANSACTIONS

Accepted Blue Jackets' qualifying offer of a one-year two-way contract on June 25, 2019... Signed a two-year, entry level contract with the Blue Jackets on Mar. 26, 2018.



CARE	ER RECOI	RD					REGI	ULA	R SE	ASO	N					PL	AY	OFF	S
Year	Team	League	GP	TOI	G	Α	PTS	+/-	PIM	PP	SH	GW	S	S %	GP	G	Α	PTS	PIM
2013-14	Dubuque	USHL	50	n/a	8	16	24	-1	24	1	0	0	102	7.8	3	0	0	0	0
2014-15	Princeton	ECAC	27	n/a	2	2	4	-17	8	0	0	0	52	3.8					
2015-16	Princeton	ECAC	31	n/a	7	4	11	-13	10	0	0	1	87	8.0					
2016-17	Princeton	ECAC	34	n/a	13	8	21	-3	12	3	0	2	148	8.8					
2017-18	Princeton	ECAC	36	n/a	17	14	31	4	44	1	1	2	130	13.1					
	Columbus	NHL	1	11:21	0	0	0	1	0	0	0	0	2	0.0					
2018-19	Columbus	NHL	13	11:50	0	0	0	-4	0	0	0	0	18	0.0					
	Cleveland	AHL	45	n/a	12	12	24	3	15	2	0	2	90	13.3					
NHL Totals	5		14	11:48	0	0	0	-3	0	0	0	0	20	0.0	•••	•••			•••
AHL Totals	5		45	n/a	12	12	24	3	15	2	0	2	90	13.3	•••	•••			•••
NCAA Tota	als		128	•••	39	28	67	-29	74	4	1	5	417	9.4	•••	•••			•••
USHL Tota	ls		50	,,,	8	16	24	-1	24	1	0	0	102	7.8	3	0	0	0	0

Position: **CENTER** Shot: **LEFT** Birthplace: **BURLINGTON, ONTARIO**

Ht.: 6'1" Wt.: 195 Born: AUG. 13, 1995 Resides: BURLINGTON, ONTARIO

CAREER HIGHLIGHTS


2018-19: Recorded 13-11-24 in 67 games with Cleveland (AHL), setting a career high in points... Ranked second on the club in shots (179)... Made his Calder Cup Playoffs debut, tallying 2-1-3 in eight postseason contests... 2017-18: Collected 6-12-18 in 73 games with Cleveland (AHL)... Finished second on the team with 73 penalty minutes...Recorded 1-7-8 in the final 12 games of the season with two-point outings on Mar. 28 at Stockton (0-2-2) and Apr. 3 at lowa (1-1-2)... 2016-17: Made pro debut, recording 13-10-23 and 55 penalty minutes in 58 contests with Cleveland... Led club rookies in goals and points (tied) and ranked second in assists... Finished fourth on the team in goals... Notched his first AHL goal on Oct. 28 vs. San Antonio... Made his pro debut on Oct. 14 vs. Rockford and tallied his first AHL point with assist a day later vs. Rockford... 2015-16: Notched 28-37-65, 60 penalty minutes and was +32 in 67 games with Barrie (OHL)... Serving as alternate captain, set career highs in assists, points, penalty minutes and plus/minus... Led club in games played and finished fourth in goals and plus/minus (tied) and fifth in assists and points... Ranked second in the OHL in the playoffs in goals and eighth in points with 17-3-20 in 15 contests... 2014-15: Posted career high in games played and goals with 30-23-53 in 68 contests for Barrie... Added 1-6-7 in nine postseason games... 2013-14: Collected 7-13-20 in 61 regular season games and 2-1-3 in 11 postseason contests with Barrie... 2012-13: Made OHL debut, registering 4-5-9 and 24 penalty minutes in 55 games with Barrie.

PERSONAL


Nickname is "Scotter"... Twitter handle is @JustinScott95 and Instagram handle is Justin_Scott17... Would attend Game 7 of the World Series if he could attend any sporting event in the world... Favorite game day songs are anything by Avicii... Would like Liam Neeson to play him in a movie about his life... One thing he can't stop eating is chocolate.

CAREER TRANSACTIONS

Re-signed to a one-year, two-way NHL/AHL contract with Columbus on July 10, 2019... Signed a three-year, entry level contract with the Blue Jackets on Apr. 15, 2016.



CAREE	R RECOI	RD				I	REGU	JLA	R SE	ASO	N					PL	AY	OFF	S
Year	Team	League	GP	TOI	G	Α	PTS	+/-	PIM	PP	SH	GW	S	S %	GP	G	Α	PTS	PIM
2012-13	Barrie	OHL	55	n/a	4	5	9	-1	24	0	0	1	n/a	n/a	7	0	0	0	0
2013-14	Barrie	OHL	61	n/a	7	13	20	8	29	0	0	1	n/a	n/a	11	2	1	3	4
2014-15	Barrie	OHL	68	n/a	30	23	53	26	39	2	2	5	n/a	n/a	9	1	6	7	10
2015-16	Barrie	OHL	67	n/a	28	37	65	32	60	4	4	5	n/a	n/a	15	17	3	20	8
2016-17	Cleveland	AHL	58	n/a	13	10	23	0	55	1	0	1	110	11.8					
2017-18	Cleveland	AHL	73	n/a	6	12	18	-9	73	0	1	1	112	5.4					
2018-19	Cleveland	AHL	67	n/a	13	11	24	4	61	1	1	1	179	7.3	8	2	1	3	0
AHL Totals			198	•••	32	33	65	-5	189	2	2	3	201	8.0	8	2	1	3	0
OHL Totals			251	•••	69	78	147	65	152	6	6	12	•••	•••	42	20	10	30	22



Position: **RIGHT WING** Shot: **RIGHT** Birthplace: **NEW ALBANY, OHIO**

Ht.: **6'1**" Wt.: **212** Born: **JAN. 22, 1997** Resides: **COLUMBUS, OHIO**

CAREER HIGHLIGHTS

2018-19: Became the first Columbus-area native to play for the Blue Jackets and the fifth to play in an NHL game after skating in two contests, including his league debut on Feb. 16 at Chicago... Collected 16-9-25 and 71 penalty minutes in 56 games with Cleveland (AHL)... Ranked third on the team in goals and led club rookies in goals, points and penalty minutes... Tallied an assist and 13 penalty minutes in six playoff outings with the Monsters... 2017-18: Recorded 30-30-60 with 56 penalty minutes in 57 games with Kitchener (OHL)... Led the team in game-winning goals (7) and finished second in goals and third in assists, points and penalty minutes... Posted 16 multi-point games, including three four-point outings...Added 14-12-26 and 30 penalty minutes in 19 postseason contests as Kitchener reached the OHL semifinals... Tied for the league lead in penalty minutes during the postseason and ranked third in goals and sixth in points... 2016-17: Notched 33-52-85 in 60 OHL games with the Flint Firebirds before making his pro debut with Cleveland (AHL) at the end of the campaign... Made AHL debut on Apr. 2 at lowa... Finished ninth-T in OHL in scoring and led the Firebirds in assists, while ranking second in points and third in goals... Posted 27 multi-point contests with Flint, including 5-2-7 on Jan. 10 at Saginaw, which was one goal shy of tying the OHL single-game mark... 2015-16: Made OHL debut, registering 12-22-34 in 63 regular season games with London... Skated in seven postseason games, helping Knights capture OHL championship... Club also captured the CHL Memorial Cup title... Tallied a goal and an assist in his OHL debut on Sept. 25 vs. Hamilton... 2014-15: Skated for Ohio AAA Blue Jackets U18 team (T1EHL U18), recording 22-26-48 and 29 penalty minutes in 31 games... Led T1EHL U18 in goals... Added 1-1-2 in three games with Youngstown (USHL)... 2013-14: Notched 24-18-42 and 17 penalty minutes in 34 games with Ohio AAA Blue Jackets U16 team (T1EHL U16)... 2012-13: Tallied 13-11-24 and 19 penalty minutes in 40 games with Ohio AAA Blue Jackets U16 team (T1EHL

PERSONAL

Nickname is "Sherzy".. Twitter handle is @92ksherwood and Instagram handle is K.Sherwoodx... His older brother, Kiefer, who plays in the Anaheim Ducks organization, has had the most influence on his career... Would be a designer if he wasn't a hockey player... Favorite musical artists include Halsey, Travis Scott and Post Malone... One thing on his Bucket List is to travel the world... Favorite sport is the UFC and favorite athlete is Tom Brady.

CAREER TRANSACTIONS

Signed a three-year, entry level contract with the Blue Jackets on July 7, 2015.



CARE	ER RECOR	D					REGI	JLA	R SE	ASO	N					PL	AY	OFF	S
Year	Team	League	GP	TOI	G	Α	PTS	+/-	PIM	PP	SH	GW	S	S %	GP	G	Α	PTS	PIM
2014-15	Youngstown	USHL	3	n/a	1	1	2	2	0	0	0	0	3	33.3					
2015-16	London	OHL	63	n/a	12	22	34	9	53	2	0	0	143	8.4	7	0	0	0	0
2016-17	Flint	OHL	60	n/a	33	52	85	13	60	5	0	6	292	11.3	5	4	1	5	10
	Cleveland	AHL	2	n/a	0	0	0	0	2	0	0	0	3	0.0					
2017-18	Kitchener	OHL	57	n/a	30	30	60	11	56	6	0	7	216	13.9	19	14	12	26	30
2018-19	Columbus	NHL	2	9:14	0	0	0	0	0	0	0	0	2	0.0					
	Cleveland	AHL	56	n/a	16	9	25	1	71	3	0	1	138	11.6	6	0	1	1	13
	Jacksonville	ECHL	3	n/a	1	0	1	2	4	0	0	n/a	11	9.1					
CBJ/NHL T	otals		2	9:14	0	0	0	0	0	0	0	0	2	0.0	•••	•••	•••	•••	•••
AHL Totals	S		58	•••	16	9	25	1	73	3	0	1	141	11.3	6	0	1	1	13
ECHL Tota	ls		3	•••	1	0	1	2	4	0	0	•••	11	9.1	•••	•••	•••	•••	•••
OHL Total:	s		180	•••	75	104	179	33	169	13	0	13	651	11.5	31	18	13	31	40
USHL Tota	ıls		3	•••	1	1	2	2	0	0	0	0	3	33.3	•••	•••	•••	•••	•••



79

Position: **DEFENSE** Shot: **LEFT** Birthplace: **EDMONTON, ALBERTA**

Ht.: **6'2"** Wt.: **191** Born: **FEB. 10, 1993** Resides: **EDMONTON, ALBERTA**

CAREER HIGHLIGHTS

2018-19: Played a career-high 75 games in his first season with Cleveland (AHL), posting 3-14-17... Ranked fourth on the club in playoff points with 1-3-4 in eight games... 2017-18: Tallied 4-14-18 and 18 penalty minutes in 61 games for Bakersfield (AHL)... Tied for the team lead among blueliners in points and finished second in goals and assists... Recorded three multipoint games, including two goals on Mar. 17 at San Diego... 2016-17: Played in three NHL games with Edmonton, including making his league debut on Dec. 8 at Philadelphia... Added 3-8-11 with 26 penalty minutes and a +8 plus/minus rating in 53 contests with Bakersfield... 2015-16: Totaled 4-16-20, 20 penalty minutes and was +8 in 57 games with Bakersfield... Tied for the club lead in plus/minus... Set AHL career highs and finished third-T among club blueliners in goals and fourth in assists... Recorded four multi-point games... 2014-15: Collected 3-14-17 in 71 games for Oklahoma City... Led all club rookies in games played and was third among team rookies in assists and fourth in points... Notched his first AHL goal on Oct. 25 at Texas... Made his pro debut on Oct. 11 at San Antonio... 2013-14: Recorded 7-16-23 in 42 games with the University of North Dakota (NCHC) in his senior season... Was the 10th youngest captain in program history... Named to the NCHC First All-Star Team after leading team defensemen in goals... Led the NCAA with 109 blocked shots and finished second among college blueliners in power play tallies (6)... 2012-13: Posted 5-19-24 in 42 games in his junior season at North Dakota (WCHA)... Led UND defensemen in scoring and ranked sixth among WCHA blueliners in assists... 2011-12: Tallied 2-16-18 in 42 games for North Dakota as a junior... Was named a WCHA Scholar Athlete... Recorded 0-11-11 in 12 games from Nov. 5-Jan. 7... 2010-11: Collected 2-8-10 in 30 contests as a freshman with North Dakota... Tallied his first collegiate point with a goal on Oct. 29 vs. Denver.

PERSONAL

Nickname is "Simmer"... Twitter and Instagram handles are @simmer18... His dad, Craig, was a 10-year NHL veteran... Most memorable hockey moment was playing in his first NHL game with his hometown Edmonton Oilers on Dec. 8, 2016 at Philadelphia... Would be a professional golfer if he wasn't a hockey player... Favorite movie of all-time is *Inception*... Would have his favorite actor, Leonardo DiCaprio, play him in a movie about his life... Favorite vacation spot is the Bahamas.

CAREER TRANSACTIONS

Signed a two-year, two-way NHL/AHL contract with Columbus on July 1, 2018... Signed a one-year extension with Edmonton on July 16, 2017... Signed a three-year entry level deal with the Oilers on April 22, 2017... Edmonton's fourth round pick, 92nd overall, at the 2011 NHL Draft.



CARE	ER RECOR	D					REGU	JLA	R SE	ASO	N					PL	AY	OFF	S
Year	Team	League	GP	TOI	G	Α	PTS	+/-	PIM	PP	SH	GW	S	S %	GP	G	Α	PTS	PIM
2010-11	North Dakota	WCHA	30	n/a	2	8	10	10	8	1	0	0	n/a	n/a					
2011-12	North Dakota	WCHA	42	n/a	2	16	18	9	8	1	0	1	n/a	n/a					
2012-13	North Dakota	WCHA	42	n/a	5	19	24	4	12	3	0	1	n/a	n/a					
2013-14	North Dakota	NCHC	42	n/a	7	16	23	-1	20	6	0	2	n/a	n/a					
2014-15	Oklahoma City	AHL	71	n/a	3	14	17	4	14	0	0	0	59	5.1	10	0	0	0	0
2015-16	Bakersfield	AHL	57	n/a	4	16	20	8	20	0	0	0	59	6.8					
2016-17	Edmonton	NHL	3	10:53	0	0	0	0	2	0	0	0	2	0.0					
	Bakersfield	AHL	53	n/a	3	8	11	8	26	0	0	1	58	5.2					
2017-18	Bakersfield	AHL	61	n/a	4	14	18	-5	18	0	0	1	85	4.7					
2018-19	Cleveland	AHL	75	n/a	3	14	17	-3	16	0	0	0	99	3.0	8	1	3	4	4
NHL Total :	S		3	10:53	0	0	0	0	2	0	0	0	2	0.0	•••	•••	•••	•••	•••
AHL Totals	s		317	•••	17	66	83	12	94	0	0	2	360	4.7	18	1	3	4	6
WCHA/NC	HC Totals		156	•••	16	59	75	22	48	11	0	4	•••	•••	•••	•••	•••		•••



Position: **DEFENSE** Shot: **LEFT** Ht.: **6'6**" Wt.: **222** Born: **JULY 4, 1994** Birthplace: **MARBLEHEAD, MASSACHUSETTS** Resides: **MARBLEHEAD, MASSACHUSETTS**

CAREER HIGHLIGHTS

2018-19: Set career highs in goals, assists and points in his second season with Cleveland (AHL), tallying 8-12-20 in 66 games... Ranked third on the team in plus/minus and led Monsters defensemen in goals and ranked second in plus/minus... Made his Calder Cup Playoffs debut, skating in seven contests... 2017-18: Recorded 1-7-8 in 38 games with Cleveland (AHL)... Finished third among club rookie defensemen in assists and points... Scored his first professional goal on Apr. 14 at Grand Rapids... Tallied his first AHL point with an assist on Nov. 12 at Iowa... Made his pro debut on Oct. 22 vs. San Jose... 2016-17: Recorded 1-2-3 and was a career-high +11 in 39 games in senior season at Boston University (Hockey East)... Served as team captain... 2015-16: Set collegiate career highs with 5-8-13 in 39 games as a junior at Boston University... Ranked second in the league with 77 blocked shots... 2014-15: Played in 39 games for BU in sophomore campaign, registering 1-6-7... Ranked second on the team in blocked shots (51) and penalty minutes (45)... Scored the game-winning goal in the NCAA national semifinal win on Apr. 9 vs. North Dakota... 2013-14: Collected 1-3-4 in 34 games as a freshman at BU... Led all freshmen skaters with 53 blocked shots... Registered first collegiate point (assist) on Oct. 26 vs. Michigan State... 2012-13: Serving as team captain, tallied 4-8-12 in 30 games at Kimball Union Academy (USHS)... Added 2-0-2 in 10 games with the Muskegon Lumberjacks in the USHL.

PERSONAL

Nickname is "Summy"... Twitter handle is @dsum27 and Instagram handle is d_sum27... Favorite athletes are Mike Trout and Baker Mayfield... Would want Liam Hemsworth play him in a movie about his life... One thing he can't stop eating is yogurt covered almonds... Would be a TV broadcaster if he wasn't a hockey player... Favorite sports are football and baseball.

CAREER TRANSACTIONS

Signed a one-year two-way NHL/AHL contract extension with the Jackets on June 29, 2019... Signed a two-year, entry level contract with the Blue Jackets on Aug. 21, 2017... NY Islanders' fifth round pick, 125th overall, in the 2012 NHL Draft.



CARE	ER RECOR	D					REGI	JLA	R SE	ASO	N					PL	AY	OFF	S
Year	Team	League	GP	TOI	G	Α	PTS	+/-	PIM	PP	SH	GW	S	S %	GP	G	Α	PTS	PIM
2012-13	Muskegon	USHL	10	n/a	2	0	2	0	6	0	0	0	9	22.2					
2013-14	Boston Univ.	H-East	34	n/a	1	3	4	-12	49	0	0	1	33	3.0					
2014-15	Boston Univ.	H-East	39	n/a	1	6	7	8	45	0	0	1	37	2.7					
2015-16	Boston Univ.	H-East	39	n/a	5	8	13	4	28	1	0	3	45	11.1					
2016-17	Boston Univ.	H-East	39	n/a	1	2	3	11	34	0	0	0	30	3.3					
2017-18	Cleveland	AHL	38	n/a	1	7	8	-19	33	0	0	0	31	3.2					
2018-19	Cleveland	AHL	66	n/a	8	12	20	15	37	0	0	1	66	12.1	7	0	0	0	6
AHL Totals	5		104	•••	9	19	28	-4	70	0	0	1	97	9.3	7	0	0	0	6
NCAA Tota	als		151	•••	8	19	27	11	156	1	0	5	145	5.5	•••	•••	•••		•••
USHL Tota	ls		10	•••	2	0	2	0	6	0	0	0	9	22.2	•••	•••	•••	•••	•••

Position: **CENTER** Shot: **RIGHT** Birthplace: **STOCKHOLM, SWEDEN**

Ht.: **6'4"** Wt.: **209** Born: **SEPT. 20, 1996** Resides: **STOCKHOLM, SWEDEN**

CAREER HIGHLIGHTS

2018-19: Skated in four contests for Columbus, including his NHL debut on Jan. 12 vs. Washington... Collected 15-10-25 in 59 games with Cleveland (AHL) in his first full pro season... Ranked fourth on the team in goals... Added 1-0-1 in five postseason games with the club... 2017-18: Registered 7-15-22 in 43 contests with HV71 in the Swedish Hockey League... Set career highs in assists and points, finished second on the club in game-winning goals (4), third in penalty minutes (28), fourth-T in assists and fifth-T in points... Made North American pro debut at end of the campaign, collecting 0-2-2 in seven AHL appearances with Cleveland... Picked up his first AHL assist on Mar. 24... Made his AHL debut on Mar. 20 vs. Chicago... 2016-17: Recorded 13-7-20 in 48 games with HV71 (SHL)... Set career highs in goals, plus/minus (+9) and games played and finished fifth on club in goals... Added 4-6-10 in 16 playoff games to help the team capture SHL championship... 2015-16: Posted 1-1-2 and 20 penalty minutes in 43 games with HV71 (SHL)... Added 5-19-24, 31 penalty minutes and was +11 in 17 games with HV71 Jr (SuperElit)... 2014-15: Registered 14-22-36 and 16 penalty minutes in 36 games for HV71 Jr, serving as team captain... Tied for the club lead in assists and finished second in points and third-T in goals... Also collected 1-0-1 with two penalty minutes in 17 games with HV71 in SHL debut... 2013-14: Tallied 4-5-9 and 16 penalty minutes in 29 games with HV71 Jr.

PERSONAL


Twitter handle is @StenlundKevin and Instagram handle is KevinStenlund... Favorite things to do on a day off include playing soccer or tennis... Would attend the Champions League final in soccer if he could attend any sporting event in the world... His dad, who always pushed him to be better, is the person who's had the most influence on his career.

CAREER TRANSACTIONS

Signed a three-year entry level contract with the Blue Jackets on May 23, 2017... Columbus' second second round selection, 58th overall, at the 2015 NHL Draft.



CARE	EK KECOKI	ט					KEG	JLA	K SE	ASO	N					PL	AYC	ノ トト	5
Year	Team	League	GP	TOI	G	Α	PTS	+/-	PIM	PP	SH	GW	S	S %	GP	G	Α	PTS	PIM
2011-12	Botkyrka U20	J20 Elit	2	n/a	0	0	0	n/a	0	n/a	n/a	n/a	n/a	n/a	5	3	0	3	4
2013-14	HV71 U20	SuperElit	29	n/a	4	5	9	6	16	n/a	n/a	n/a	n/a	n/a	7	1	1	2	0
2014-15	HV71	SHL	17	n/a	1	0	1	-3	2	0	0	0	7	14.3					
	HV71 U20	SuperElit	36	n/a	14	22	36	4	16	n/a	n/a	n/a	n/a	n/a	6	1	3	4	4
2015-16	HV71	SHL	43	n/a	1	1	2	-6	20	0	0	0	26	3.8	6	1	0	1	2
	HC Vita Hasten	Allsvenskan	1	n/a	0	0	0	-1	0	n/a	n/a	n/a	n/a	n/a					
	HV71 Jr	SuperElit	17	n/a	5	19	24	11	31	n/a	n/a	n/a	n/a	n/a					
2016-17	HV71	SHL	48	n/a	13	7	20	9	16	2	0	2	75	17.3	16	4	6	10	6
	Vasterviks IK	Allsvenskan	2	n/a	1	3	4	2	2	n/a	n/a	n/a	n/a	n/a					
	HV71 J20	SuperElit	3	n/a	2	1	3	-4	12	n/a	n/a	n/a	n/a	n/a					
2017-18	HV71	SHL	43	n/a	7	15	22	4	28	1	0	4	78	9.0	2	0	1	1	2
	Cleveland	AHL	7	n/a	0	2	2	-1	4	0	0	0	6	0.0					
2018-19	Columbus	NHL	4	10:58	0	0	0	0	4	0	0	0	3	0.0					
	Cleveland	AHL	59	n/a	15	10	25	-17	12	0	0	4	134	11.2	5	1	0	1	0
CBJ/NHL To	otals		4	10:58	0	0	0	0	4	0	0	0	3	0.0	•••	•••	•••	•••	•••
AHL Totals	;		66	•••	15	12	27	-18	16	0	0	4	140	11.2	5	1	0	1	0
SHL Totals			151	•••	22	23	45	4	66	3	0	6	186	11.8	24	5	7	12	10
Allsvenska	n Totals		3	•••	1	3	4	1	2	•••	•••	•••	•••	•••	•••	•••	•••	•••	•••
SuperElit 1	Totals		85	•••	25	47	72	17	75	•••	•••	•••	•••	•••	13	2	4	6	4



42

Position: CENTER Shot: LEFT Ht.: 6'1" Wt.: 192 Born: SEPT. 13, 1999 Birthplace: ST-MARTIN-D'HÈRES, FRANCE Resides: GRENOBLE, FRANCE

CAREER HIGHLIGHTS

2018-19: Made North American pro debut at end of campaign... Made his NHL debut on Apr. 5 at NY Rangers and scored his first NHL goal a day later at Ottawa... Added 2-1-3 while skating in eight of 10 Stanley Cup Playoff contests... Also made AHL debut, collecting 5-2-7 in seven regular season outings with Cleveland... Started season with KalPa in Finland's top professional league (Liiga), collecting 14-27-41 in 55 appearances... Led KalPa in assists and points and ranked third in goals and PPG (five)... Finished second among the league's teenagers in assists and points... Helped the team win the Spengler Cup tournament... Tallied 1-2-3 in seven games for France at the IIHF World Championships... 2017-18: Had 13-9-22 in 53 outings with KalPa (Liiga) while skating as the club's youngest player at the age of 18... Ranked third on the team in goals... Collected 0-3-3 in seven outings for France at the IIHF World Championships... Helped France win bronze at the IIHF World Junior Championships (D1A) after posting 1-7-8 in five outings... 2016-17: Registered 10-9-19 and 69 penalty minutes in 40 games with Grenoble in France's top professional league... Added 5-5-10 in 12 playoff games... Captured the Jean-Pierre Graff Trophy as French League's Best Young Player... Captained France to gold medal at IIHF D1A U18 World Championships gold medal with 2-3-5 in five games and was named tournament's best forward... Helped the country to a bronze medal at IIHF D1A World Junior Championships with 1-7-8 in five contests... 2015-16: Posted 9-8-17 in 11 games with Grenoble's U22 team (France U22)... Averaged over four points a game with 40-30-70 in 17 games with Grenoble's U18 team (France U18)... 2014-15: Notched 16-18-34 in 17 games with Grenoble U18 (France U18)... Collected 2-0-2 in five games with France at IIHF D1A U18 World Championships, helping France to a bronze medal.

PERSONAL

Nickname is "Tex"... Twitter handle is @atexier99 and Instagram handle is alexandretexier... Started playing hockey at three years old and grew up idolizing Chicago forward Patrick Kane... Would be a tennis player if he wasn't a hockey player... Would like to have dinner with his favorite person to follow on social media, Rafael Nadal... One thing he can't stop eating is pasta.

CAREER TRANSACTIONS

Signed a three-year entry level contract with the Blue Jackets on May 22, 2018... Columbus' second round pick, 45th overall, at the 2017 NHL Draft.



CARE	ER RECOR		REGULAR SEASON										PLAYOFFS						
Year	Team	League	GP	TOI	G	Α	PTS	+/-	PIM	PP	SH	GW	S	S %	GP	G	Α	PTS	PIM
2013-14	Grenoble U18	France U18	8	n/a	7	4	11	n/a	4	n/a	n/a	n/a	n/a	n/a					
2014-15	Grenoble U18	France U18	17	n/a	16	18	34	n/a	32	n/a	n/a	n/a	n/a	n/a	6	6	6	12	6
2015-16	Grenoble U22	France U22	11	n/a	9	8	17	n/a	14	n/a	n/a	n/a	n/a	n/a					
	Grenoble U18	France U18	17	n/a	40	30	70	n/a	26	n/a	n/a	n/a	n/a	n/a	6	9	12	21	10
2016-17	Grenoble	France	40	n/a	10	9	19	-1	69	4	0	2	73	13.7	12	5	5	10	12
2017-18	KalPa	Liiga	53	n/a	13	9	22	5	38	2	0	2	119	10.9	6	1	1	2	25
2018-19	KalPa	Liiga	55	16:59	14	27	41	-11	36	5	0	1	265	5.3					
	Columbus	NHL	2	12:46	1	0	1	3	0	0	0	0	6	16.7	8	2	1	3	2
	Cleveland	AHL	7	n/a	5	2	7	6	4	1	0	2	20	25.0	1	0	0	0	2
CBJ/NHL T	otals		2	12:46	1	0	1	3	0	0	0	0	6	16.7	8	2	1	3	2
AHL Totals	•		7		5	2	7	6	4	1	0	2	20	25.0	1	0	0	0	2
Liiga Total	s		108		27	36	63	-6	74	7	0	3	384	7.0	6	1	1	2	25
France Tot	als		40		10	9	19	-1	69	4	0	2	73	13.7	12	5	5	10	12
France U2	2 Totals		11		9	8	17	•••	14	•••	•••		•••		•••	•••	•••	•••	•••
France U18 Totals			42	•••	63	52	115	•••	62	•••	•••	•••	•••	•••	12	15	18	33	16

Position: CENTER Shot: LEFT Birthplace: ZUG, SWITZERLAND

Ht.: 6'2" Wt.: 204 Born: JUNE 27, 1997 Resides: KELOWNA, BRITISH COLUMBIA

CAREER HIGHLIGHTS

2018-19: Recorded 2-0-2 and 24 penalty minutes in 26 games with Cleveland (AHL)... 2017-18: Totaled 11-13-24 and 40 penalty minutes in 75 games with Cleveland... Led team in games played and finished second among club rookies in goals, assists (tied) and points... Finished the season with 5-5-10 in the final 11 games... Made his AHL debut on Oct. 7 vs. Rockford and scored first goal a game later on Oct. 13 at Manitoba... 2016-17: Recorded 33-37-70 in 60 regular season games with the Kelowna Rockets (WHL)... Led the club in goals and ranked second in points and fourth in assists... Added 8-13-21 in 17 postseason games to lead Rockets to WHL final vs. Seattle... Finished eighth-T in the WHL in postseason goals and assists and ranked 13th-T in points... Notched 2-2-4 in four games while serving as captain for Switzerland at the IIHF World Junior Championships... 2015-16: Tallied 18-27-45 with 54 penalty minutes and was +19 in 61 games with Kelowna... Led club rookies in goals and points and ranked second-T in assists... Added 2-6-8 and 16 penalty minutes in 18 playoff contests... Collected 1-1-2 in six games with Switzerland at the IIHF World Junior Championships... 2014-15: Recorded 11-10-21 and 54 penalty minutes in 38 games with Zug U20 team in the Elite Jr. A league in Switzerland.

PERSONAL

Nickname is "Turks"... Twitter and Instagram handles are @calvinthurkauf... Favorite sport is golf and favorite athlete is Roger Federer... Favorite game day song is "Lose Yourself" by Eminem... Favorite thing to do on an off day is to relax at home with his puppy... One thing he can't stop eating is sushi... Favorite vacation spot is Hawaii.

CAREER TRANSACTIONS

Signed a three-year, entry level contract with the Blue Jackets on Dec. 30, 2016... Columbus' seventh round pick, 185th overall, in the 2016 NHL Draft.



CAREE	R RECOR	I	REGULAR SEASON										PLAYOFFS						
Year	Team	League	GP	TOI	G	Α	PTS	+/-	PIM	PP	SH	GW	S	S %	GP	G	Α	PTS	PIM
2012-13	Zug U20	Elite Jr. A	4	n/a	1	0	1	n/a	2	n/a	n/a	n/a	n/a	n/a	2	0	0	0	0
2013-14	Zug U20	Elite Jr. A	8	n/a	1	1	2	n/a	6	n/a	n/a	n/a	n/a	n/a	2	0	0	0	4
2014-15	Zug U20	Elite Jr. A	38	n/a	11	10	21	n/a	54	n/a	n/a	n/a	n/a	n/a	12	1	1	2	20
	SC Langenthal	NLB													1	0	0	0	4
2015-16	Kelowna	WHL	61	n/a	18	27	45	19	54	8	0	2	n/a	n/a	18	2	6	8	16
2016-17	Kelowna	WHL	60	n/a	33	37	70	34	87	9	0	6	n/a	n/a	17	8	13	21	24
2017-18	Cleveland	AHL	75	n/a	11	13	24	-12	40	0	0	2	101	10.9					
2018-19	Cleveland	AHL	26	n/a	2	0	2	-4	24	0	0	0	28	7.1					
AHL Totals			101	•••	13	13	26	-16	64	0	0	2	129	10.1	•••	•••	•••		
WHL Totals	WHL Totals 121			•••	51	64	115	53	141	17	0	8	•••	•••	35	10	19	29	40
Elite Jr. A To	Elite Jr. A Totals 50			•••	13	11	24	•••	62	•••	•••	•••	•••	•••	16	1	1	2	0



Position: **GOALTENDER** Catches: **LEFT** Birthplace: **JYVASKYLA**, **FINLAND**

Ht.: **6'0**" Wt.: **181** Born: **FEB. 13, 1997** Resides: **JYVASKYLA, FINLAND**

CAREER HIGHLIGHTS

2018-19: Captured back-to-back Urpo Ylonen Award as Liiga's best goaltender and was named to the All-Star Team after going 25-8-5 with a 1.58 GAA, .933 SV% and six shutouts in 38 games with Karpat... Led the league in wins, GAA, SV% and shutouts... Also registered a postseason league-best 1.47 GAA and four shutouts with a 11-6 record and .939 SV% to help the club advance to the championship final... Made his men's debut for Finland at the IIHF World Championships, helping the country capture gold... 2017-18: Won Urpo Ylonen Award as Liiga's Best Goaltender and was named to All-Star Team after posting a 20-5-8 record with a 1.89 GAA and .925 SV% in 35 contests for Karpat... Ranked second in the league in GAA and SV% and third in wins... Helped the club capture the league championship with a 1.57 GAA and .933 SV% in 17 playoff contests... 2016-17: Split campaign with three teams, including the JYP team in Liiga and Mestis... Had a 2.20 GAA and .918 SV% in 18 Liiga games on loan with Sport... Led the IIHF World Junior Championships in GAA (1.51) and SV% (.931) and was named one of Finland's top three players... 2015-16: Spent majority of campaign with JYP in Liiga, finishing 15-7-4 with a 2.04 GAA and .925 SV% in 28 contests... Helped Finland capture a gold medal at the IIHF World Junior Championships with a 3.79 GAA and .838 SV% in four appearances... 2014-15: Posted a 2.57 GAA and .917 SV% in 26 games with JYP (Mestis)... Was named to the IIHF World Junior Championships All-Star Team and was one of Finland's top three players after leading the country to a silver medal with a 1.65 GAA and .949 SV% in seven contests... 2013-14: Owned a 2.89 GAA and .919 SV% in 29 games with JYP's junior team.

PERSONAL

Nickname is "Wayne"... Instagram handle is vvehvilainen... Began playing hockey around six-years-old and grew up idolizing Miikka Kiprusoff and Henrik Lundqvist... Would attend a Formula 1 race if he could attend any sporting event in the world... Favorite athlete is Kimi Raikkonen... One thing that people may not know about him is that he enjoys to cook.

CAREER TRANSACTIONS

Signed a two-year entry-level contract with the Blue Jackets on June 4, 2019... Columbus' sixth round pick, 173rd overall, at the 2018 NHL Draft.



CARE	ER RECOR		REGULAR SEASON										PLAYOFFS							
Year	Team	League	GP	W	L	OT/T	SO	GA	SA	SV%	GAA	MIN	GP	W-L	SO	GA	SV%	GAA	MIN	
2014-15	JYP-Akatemia	Mestis	26	n/a	n/a	n/a	n/a	n/a	n/a	.917	2.57	n/a	4	n/a	n/a	n/a	.922	2.56	n/a	
2015-16	JYP	Liiga	28	15	7	4	3	56	751	.925	2.04	1,649	3	0-2	0	9	.796	3.70	146	
	JYP-Akatemia	Mestis	7	n/a	n/a	n/a	n/a	n/a	n/a	.925	2.92	n/a								
2016-17	JYP	Liiga	9	2	5	2	0	19	216	.912	2.29	499								
	Sport	Liiga	9	2	5	2	0	19	246	.929	2.12	538								
	JYP-Akatemia	Mestis	7	n/a	n/a	n/a	n/a	n/a	n/a	.904	2.45	n/a								
2017-18	Kärpät	Liiga	35	20	5	8	4	64	850	.925	1.89	2,030	17	11-4	3	26	.933	1.57	995	
2018-19	Kärpät	Liiga	38	25	8	5	6	60	892	.933	1.58	2,290	17	11-6	4	25	.939	1.47	1,058	
Liiga Total	Liiga Totals 119		64	30	21	13	218	2,955	.926	1.83	7,006	37	22-12	7	60	.929	1.62	2,198		
Mestis Totals		40	•••	•••	•••	•••	•••	•••	.915	2.60	•••	4	•••	•••	•••	.922	2.56	•••		





Position: CENTER Shot: LEFT Ht.: 5'10" Wt.: 172 Born: SEPT. 30, 2000 Birthplace: NIAGARA FALLS, ONTARIO Resides: THOROLD, ONTARIO

Drafted: 2019 (ROUND 7, 212[™] OVERALL)

CARE	ER RECOR	REGULAR SEASON										PLAYOFFS							
Year	Team	League	GP	TOI	G	Α	PTS	+/-	PIM	PP	SH	GW	S	S %	GP	G	Α	PTS	PIM
2016-17	St. Catharines	GOJHL	11	n/a	5	3	8	n/a	26										
	Windsor	OHL	41	n/a	2	2	4	-5	6	0	0	0	12	16.7					
2017-18	Windsor	OHL	67	n/a	10	7	17	-17	42	0	0	1	113	8.8	6	1	0	1	9
2018-19	Windsor	OHL	58	n/a	20	24	44	-11	34	8	1	0	156	12.8	4	3	0	3	0
OHL Totals			166	•••	32	33	65	-33	82	8	1	1	281	11.4	10	4	0	4	9






Position: **DEFENSE** Shot: **LEFT** Ht.: **5'11"** Wt.: **174** Born: **FEB. 11, 2000** Birthplace: **MANNEDORF, SWITZERLAND** Resides: **MANNEDORF, SWITZERLAND**

Drafted: 2018 (ROUND 6, 159TH OVERALL)

CAREER RECORD **REGULAR SEASON PLAYOFFS** TOI +/-PIM PP PTS PIM GP G **PTS** SH GW S **S**% GP G Α Year Team League 2016-17 GCK Lions U20 Swiss-Jr. 41 n/a 4 12 16 n/a 18 n/a n/a n/a n/a 12 0 3 20 2017-18 ZSC Lions Swiss-A 8 5:13 0 0 0 -2 0 0.0 0 0 6 0 15 0 GC Kusnacht Swiss-B 36 n/a 5 10 15 -11 41 n/a n/a n/a n/a n/a GCK Lions U20 Swiss-Jr. n/a n/a 0 n/a n/a n/a n/a n/a 0 0 2018-19 ZSC Lions Swiss-A 41 10:21 -11 2.7 0 0 37 GC Kusnacht Swiss-B n/a GCK Lions U20 Swiss-Jr. 0 0 0 0 0 0 0 0 0 0 0 0 2 n/a n/a n/a 6 Swiss-A 49 9:37 8 -11 0 0 0 39 15 0 0 0 Swiss-B 10 39 16 -12 41 Swiss-Jr. Totals 14 22 42 13 18





Position: **DEFENSE** Shot: **RIGHT** Ht.: **6'3**" Wt.: **193** Born: **JAN. 8, 2001** Birthplace: **GOTHENBURG, SWEDEN** Resides: **GOTHENBURG, SWEDEN**

Drafted: 2019 (ROUND 4, 104TH OVERALL)

CAREI	ER RECOR	D					REGI	JLA	R SE	ASO	N					PL.	AY	OFF	S
Year	Team	League	GP	TOI	G	Α	PTS	+/-	PIM	PP	SH	GW	S	S %	GP	G	Α	PTS	PIM
2017-18	Linkoping J20	SuperElit	6	n/a	1	0	1	-2	0	n/a	n/a	n/a	n/a	n/a					
	Linkoping J18	J18 Elit	21	n/a	5	8	13	14	16	n/a	n/a	n/a	n/a	n/a					
	Linkoping J18	J18 Allsvenskan	18	n/a	4	11	15	5	6	n/a	n/a	n/a	n/a	n/a	8	2	0	2	0
2018-19	Linkoping J20	SuperElit	1	n/a	0	0	0	-2	2	n/a	n/a	n/a	n/a	n/a					
	Linkoping J18	J18 Allsvenskan	3	n/a	3	3	6	5	0	n/a	n/a	n/a	n/a	n/a	6	2	1	3	4
SuperElit 1	Totals		7	•••	1	0	1	-4	2						•••	•••	•••	•••	•••
J18 Totals			42	•••	12	22	34	24	22	•••	•••	•••	•••	•••	14	4	1	5	4





Position: CENTER Shot: LEFT Ht.: 6'4" Wt.: 205 Born: JUNE 10, 1997

Birthplace: **RED DEER, ALBERTA**Resides: **RED DEER, ALBERTA**

Drafted: 2017 (ROUND 5, 148TH OVERALL)

CARE	ER RECO	RD					REGI	JLA	R SE	ASO	N					PL.	AY(OFF	S
Year	Team	League	GP	TOI	G	Α	PTS	+/-	PIM	PP	SH	GW	S	S %	GP	G	Α	PTS	PIM
2014-15	Red Deer	AMHL	33	n/a	5	6	11	n/a	48	0	0	1	n/a	n/a					
2015-16	Trail	BCHL	53	n/a	12	15	27	n/a	62	5	0	1	n/a	n/a					
2016-17	Trail	BCHL	51	n/a	30	29	59	n/a	46	14	2	2	n/a	n/a	9	1	1	2	10
2017-18	Trail	BCHL	44	n/a	24	38	62	n/a	50	6	0	0	n/a	n/a					
2018-19	UConn	H-East	32	n/a	5	6	11	-10	31	1	0	0	76	6.6					
NCAA Tota	als		32	•••	5	6	11	-10	31	1	0	0	76	6.6	•••	•••	•••	•••	•••
BCHL Tota	ıls		148	•••	66	82	148	•••	158	25	2	3	•••	•••	9	1	1	2	10
AMHL Total	als		33	•••	5	6	11	•••	48	0	0	1	•••	•••	•••	•••	•••	•••	•••
																_			



MARCUS KARLBERG

Position: **RIGHT WING** Shot: **RIGHT** Birthplace: **LEKSAND**, **SWEDEN** Drafted: 2018 (ROUND 3, 80TH OVERALL)

Ht.: 5'8" Born: JAN. 23, 2000 Wt.: **165** Resides: LEKSAND, SWEDEN

CARE	ER RECOR	RD.				1	REGI	JLA	R SE	ASO	N					PL	AY	OFF	S
Year	Team	League	GP	TOI	G	Α	PTS	+/-	PIM	PP	SH	GW	S	S %	GP	G	Α	PTS	PIM
2015-16	Leksands IF J18	SWE J18 Elit	11	n/a	0	4	4	n/a	16	n/a	n/a	n/a	n/a	n/a					
	Leksands IF J18	J18 Allsvenskan	13	n/a	3	4	7	1	8	n/a	n/a	n/a	n/a	n/a					
2016-17	Leksands IF J20	SuperElit	11	n/a	1	5	6	-4	2	n/a	n/a	n/a	n/a	n/a	1	0	0	0	0
	Leksands IF J18	SWE J18 Elit	18	n/a	10	21	31	n/a	53	n/a	n/a	n/a	n/a	n/a					
	Leksands IF J18	J18 Allsvenskan	10	n/a	3	4	7	-2	14	n/a	n/a	n/a	n/a	n/a	5	5	2	7	0
2017-18	Leksands IF	Allsvenskan	2	n/a	1	0	1	1	4	n/a	n/a	n/a	n/a	n/a					
	Leksands IF J20	SuperElit	39	n/a	15	32	47	8	24	n/a	n/a	n/a	n/a	n/a	2	0	0	0	4
	Leksands IF J18	SWE J18 Elit	6	n/a	6	1	7	n/a	2	n/a	n/a	n/a	n/a	n/a					
	Leksands IF J18	J18 Allsvenskan	5	n/a	4	3	7	3	4	n/a	n/a	n/a	n/a	n/a	3	2	2	4	2
2018-19	Leksands IF J20	SuperElit	13	n/a	4	8	12	0	22	n/a	n/a	n/a	n/a	n/a					
	Leksands IF	Allsvenskan	44	n/a	4	7	11	2	10	n/a	n/a	n/a	n/a	n/a					
Allsvensl	kan Totals		46	•••	5	7	12	3	14	•••	•••	•••	•••	•••	•••	•••	•••		•••
SuperElit	t Totals		63	•••	20	45	65	4	48	•••	•••	•••	•••	•••	3	0	0	0	4
	enskan Totals		29	•••	10	11	21	2	26	•••	•••	•••	•••	•••	8	7	4	11	2
SWE J18	Elit Totals		37	•••	11	32	43	2	71	•••	•••	•••	•••	•••	•••	•••	•••	•••	•••
SWE J18	2 Totals		2	•••	0	0	0	•••	0	•••	•••	•••	•••	•••	•••	•••	•••		•••





Position: WING Shot: RIGHT Birthplace: BARNAUL, RUSSIA Drafted: 2018 (ROUND 2, 49TH OVERALL) Ht.: 6'3" Wt.: 187 Born: JULY 21, 2000

Resides: BARNAUL, RUSSIA

CAREI	ER RECORD					REGI	JLA	R SE	ASO	N					PL	AY	OFF	S
Year	Team League	GP	TOI	G	Α	PTS	+/-	PIM	PP	SH	GW	S	S %	GP	G	Α	PTS	PIM
2016-17	Mamonty Yugry MHL	29	n/a	15	11	26	11	2	5	0	2	76	19.7					
	HC Yugra U18 Russia U18	2	n/a	2	3	5	n/a	2	n/a	n/a	n/a	n/a	n/a					
2017-18	HC Yugra KHL	2	13:51	0	0	0	-1	0	0	0	0	3	0.0					
	Mamonty Yugry MHL	31	14:15	8	8	16	10	33	2	0	0	72	11.1	8	4	3	7	6
2018-19	St. Petersburg KHL	1	0:15	0	0	0	0	0	0	0	0	0	0.0					
	Neva St. Petersburg VHL	23	11:09	2	1	3	-3	4	2	0	0	47	4.3	3	0	0	0	0
	1946 St. Petersburg MHL	15	17:10	6	13	19	13	4	1	0	1	53	11.3	9	4	2	6	6
	Varyagi im. Morozova MHL	5	17:18	2	2	4	1	4	0	0	0	15	13.3					
KHL Totals		3	9:19	0	0	0	-1	0	0	0	0	3	0.0	•••	•••	•••	•••	•••
VHL Totals	<u> </u>	11:09	2	1	3	-3	4	2	0	0	47	4.3	3	0	0	0	0	
MHL Totals	HL Totals 80					65	35	43	8	0	3	216	14.4	17	8	5	13	12
Russia U18	ssia U18 Totals 2					5	•••	2	•••	•••	•••	•••	•••	•••	•••	•••	•••	•••





Position: **RIGHT WING** Shot: **RIGHT** Ht.: **5'11**" Wt.: **185** Born: **AUG. 18, 1997** Birthplace: **POWELL, OHIO** Resides: **POWELL, OHIO**

Drafted: **2017 (ROUND 6, 179**TH **OVERALL)**

CARE	ER RECORE						REGI	JLA	R SE	ASO	N					PL.	AY	OFF	S
Year	Team	League	GP	TOI	G	Α	PTS	+/-	PIM	PP	SH	GW	S	S %	GP	G	Α	PTS	PIM
2012-13	Blue Jackets U16	T1EHL U16	40	n/a	10	10	20	n/a	4	3	0	2	n/a	n/a					
2013-14	Blue Jackets U16	T1EHL U16	36	n/a	14	19	33	n/a	18	0	0	4	n/a	n/a					
2014-15	Blue Jackets U18	T1EHL U18	32	n/a	21	30	51	n/a	43	5	1	3	n/a	n/a	4	2	7	9	0
	Tri-City	USHL	2	n/a	0	1	1	0	0	0	0	0	3	0.0					
2015-16	Tri-City	USHL	56	n/a	32	19	51	10	47	8	0	2	171	18.7	11	5	6	11	4
2016-17	Miami (OH)	NCHC	32	n/a	10	16	26	-2	14	1	0	0	61	16.4					
2017-18	Miami (OH)	NCHC	34	n/a	6	4	10	-22	48	2	0	1	52	11.5					
2018-19	Ohio St.	Big Ten	36	n/a	9	13	22	4	26	4	0	1	82	11.0					
NCAA Tota	als	_	102	•••	25	33	58	-20	88	7	0	2	195	12.8	•••	•••	•••	•••	•••
USHL Tota	ls		58	•••	32	20	52	10	47	8	0	2	174	18.4	11	5	6	11	4
T1EHL U18	Totals		32	•••	21	30	51	•••	43	5	1	3	•••	•••	4	2	7	9	0
T1EHL U16	Totals		76	•••	24	29	53	•••	22	3	0	6	•••	•••	•••	•••	•••	•••	•••





Position: CENTER Shot: LEFT Ht.: 6'0" Wt.: 205 Born: FEB. 25, 1993 Birthplace: CESKE BUDEJOVICE, CZECH REP. Drafted: 2011 (ROUND 6, 158TH OVERALL)

CAREI	ER RECOF	RD					REGI	JLA	R SE	ASO	N					PL.	AY	OFF	S
Year	Team	League	GP	TOI	G	Α	PTS	+/-	PIM	PP	SH	GW	S	S %	GP	G	Α	PTS	PIM
2009-10	Ceske	Czech Jr.	11	n/a	4	8	12	n/a	4	n/a	n/a	n/a	n/a	n/a					
2010-11	Ceske	Czech Jr.	47	n/a	14	13	27	n/a	65	n/a	n/a	n/a	n/a	n/a					
2011-12	Chicoutimi	QMJHL	50	n/a	17	28	45	24	57	4	1	2	126	13.5	18	5	3	8	18
2012-13	Chicoutimi	QMJHL	48	n/a	15	19	34	1	64	5	3	1	112	13.4	6	1	4	5	8
2013-14	Springfield	AHL	54	n/a	8	6	14	-1	26	0	0	1	61	13.1	4	0	1	1	0
2014-15	Springfield	AHL	51	n/a	6	10	16	10	30	0	1	1	70	8.6					
2015-16	Lake Erie	AHL	54	n/a	14	4	18	13	27	0	1	3	91	15.3	17	9	7	16	18
2016-17	Columbus	NHL	62	9:43	7	6	13	10	25	0	1	0	57	12.3	2	0	0	0	0
2017-18	Columbus	NHL	53	9:24	4	4	8	-3	21	0	0	0	50	8.0	•••				•••
2018-19	Columbus	NHL	47	9:00	4	2	6	-5	10	0	0	0	43	9.3					
CBJ/NHL To	otals		162	9:24	15	12	27	2	56	0	1	0	150	10.0	2	0	0	0	0
AHL Totals			159	•••	28	20	48	22	83	0	2	5	222	12.6	21	9	8	17	18
QMJHL Tot	als		98	•••	32	47	79	25	121	9	4	3	238	13.5	24	6	7	13	26



ROBBIE STUCKER

Position: **DEFENSE** Shot: **RIGHT** Ht.: **6'3"** Wt.: **185** Born: **SEPT. 30, 1998** Birthplace: **ST. PAUL, MINNESOTA** Resides: **ST. PAUL, MINNESOTA**

Drafted: 2017 (ROUND 7, 210TH OVERALL)

CARE	ER RECORI)					REGI	JLA	R SE	ASO	N					PL	AY	OFF	S
Year	Team	League	GP	TOI	G	Α	PTS	+/-	PIM	PP	SH	GW	S	S %	GP	G	Α	PTS	PIM
2013-14	St. Thomas	USHS	12	n/a	0	1	1	n/a	0	n/a	n/a	n/a	n/a	n/a					
2014-15	St. Thomas	USHS	25	n/a	6	12	18	n/a	10	n/a	n/a	n/a	n/a	n/a	3	0	0	0	0
2015-16	St. Thomas	USHS	25	n/a	3	18	21	n/a	16	n/a	n/a	n/a	n/a	n/a	3	1	3	4	0
	Team Southeast	USHS	21	n/a	0	8	8	n/a	30	n/a	n/a	n/a	n/a	n/a					
2016-17	St. Thomas	USHS	25	n/a	8	32	40	n/a	20	n/a	n/a	n/a	n/a	n/a	3	2	5	7	2
	Team Southeast	USHS	19	n/a	0	13	13	n/a	40	n/a	n/a	n/a	n/a	n/a	3	1	3	4	4
2017-18	Chicago	USHL	34	n/a	4	15	19	-2	26	0	1	0	62	6.5					
	Fargo	USHL	22	n/a	1	12	13	4	8	1	0	1	35	2.9	14	2	8	10	12
2018-19	Minnesota	Big Ten	21	n/a	0	3	3	2	6	0	0	0	8	0.0					
NCAA Tota	als		21	n/a	0	3	3	2	6	0	0	0	8	0.0	•••	•••	•••		•••
USHL Tota	ls		56	•••	5	27	32	2	34	1	1	1	97	5.2	14	2	8	10	12
USHS Tota	ls		127	•••	17	84	101	n/a	116	•••	•••	•••	•••	•••	12	4	11	15	6





Position: **GOALTENDER** Catches: **LEFT** Birthplace: **NOVOKUZNETSK, RUSSIA** Drafted: **2017 (ROUND 3, 86[™] OVERALL)**

Ht.: 6'4" Wt.: 181 Born: MAR. 27, 1999 Resides: NOVOKUZNETSK, RUSSIA

CAREE	R RECOR	D				REG	ULA	R SE	EASC	N					PL	AY	OFF	S	
Year	Team	League	GP	W	L	ОТ	SO	GA	SA	SV%	GAA	MIN	GP	W-L	so	GA	SV%	GAA	MIN
2014-15	Salavat Yulaev	Russia U17	1	n/a	n/a	n/a	n/a	n/a	n/a	.848	n/a	n/a							
2015-16	Tolpar Ufa	MHL	9	3	0	n/a	0	12	147	.918	2.55	282	2	0-2	0	2	.933	1.52	79
	Salavat Yulaev	Russia U17	20	n/a	n/a	n/a	n/a	n/a	n/a	.946	n/a	n/a							
2016-17	Tolpar Ufa	MHL	DNP	- Injure	ed														
2017-18	Tolpar Ufa	MHL	40	24	10	n/a	6	67	937	.928	1.85	2,171	3	0-3	0	7	.901	2.36	178
2018-19	Salavat Yulaev Uf	a KHL	2	0	1	1	0	4	48	.917	2.86	84							
	Toros Neftekams	k VHL	25	17	6	2	2	40	558	.928	1.71	1,404	17	9-8	1	34	.930	1.87	1,090
KHL Totals			2	0	1	1	0	4	48	.917	2.86	84	•••	•••	•••	•••	•••	•••	•••
VHL Totals			25	17	6	2	2	40	558	.928	1.71	1,404	17	9-8	1	34	.930	1.87	1,090
MHL Totals			49	27	10	•••	6	79	1,084	.927	1.93	2,453	5	0-5	0	9	.911	2.10	257
Russia U17 1	ssia U17 Totals				•••	•••	•••	•••	•••	•••	•••	•••	•••	•••		•••	•••	•••	•••



PETER THOME

Position: **GOALTENDER** Catches: **LEFT** Ht.: **6'4"** Wt.: **202** Born: **MAY 24, 1997** Birthplace: **MINNEAPOLIS, MINNESOTA** Prafted: **2016** (**ROUND 6, 155**TH **OVERALL**)

CARE	ER RECOR	D				REGI	JLA	R SE	ASC	N					PL	AY	OFF	S	
Year	Team	League	GP	w	L	OT/T	so	GA	SA	SV%	GAA	MIN	GP	W-L	SO	GA	SV%	GAA	MIN
2013-14	Chicago	T1EHLU16	17	7	10	0	0	67	533	.874	4.10	883							
2014-15	Chicago	T1EHLU18	19	12	5	1	3	35	509	.931	1.90	996	2						2.39
2015-16	Aberdeen	NAHL	47	17	21	9	4	113	1,590	.929	2.43	2,788							
	Omaha	USHL	1	0	1	0	0	1	10	.900	1.89	32							
2016-17	Omaha	USHL	14	7	3	1	0	44	344	.872	3.56	741							
	Chicago	USHL	5	3	1	1	0	11	124	.911	2.37	278							
	Waterloo	USHL	15	11	4	0	1	41	410	.900	2.74	898	2	0-0	0	3	.800	4.89	37
2017-18	North Dakota	NCHC	12	5	4	0/3	1	27	301	.910	2.31	702							
2018-19	North Dakota	NCHC	14	5	7	0	0	33	275	.880	2.73	726							
NCHC Tota	ls		26	10	11	0/3	1	60	576	.896	2.52	1,428	•••	•••	•••	•••	•••	•••	•••
USHL Tota	ls		35	21	9	2	1	97	888	.891	2.99	1,949	2	0-0	0	3	.800	4.89	37
NAHL Tota	ls		47	17	21	9	4	113	1,590	.929	2.43	2,788	•••	•••	•••	•••		•••	•••





Position: LEFT WING Shot: LEFT Ht.: 6'3" Wt.: 183 Born: SEPT. 10, 2000 Birthplace: ANGARSK, RUSSIA Resides: ANGARSK, RUSSIA

Drafted: 2019 (ROUND 4, 114TH OVERALL)

CARE	ER RECORI)					REGI	JLA	R SE	ASO	N					PL	AY	OFF	S
Year	Team	League	GP	TOI	G	Α	PTS	+/-	PIM	PP	SH	GW	S	S %	GP	G	Α	PTS	PIM
2015-16	Yermak Angarsk	Russia U17	36	n/a	33	23	56	n/a	18	n/a	n/a	n/a	n/a	n/a					
2016-17	Yermak Angarsk	Russia U18	37	n/a	35	16	51	n/a	24	n/a	n/a	n/a	n/a	n/a					
2017-18	Yermark Angarsk	VHL	14	3:35	0	0	0	-3	6	0	0	0	5	0.0					
	Yermark Angarsk	Russia U18	19	n/a	27	23	50	n/a	50	n/a	n/a	n/a	n/a	n/a					
2018-19	Ak Bars Kazan	KHL	3	4:02	0	0	0	0	0	0	0	0	2	0.0	1	0	0	0	0
	Bars Kazan	VHL	50	13:54	7	7	14	-3	49	0	0	0	80	8.8					
	Irbis Kazan	MHL	3	18:15	1	1	2	0	33	0	0	0	10	10.0					
KHL Totals			3	4:02	0	0	0	0	0	0	0	0	2	0.0	1	0	0	0	0
VHL Totals			64	11:39	7	7	14	-6	55	0	0	0	85	8.2	•••	•••	•••	•••	•••
MHL Totals	S		3	18:15	1	1	2	0	33	0	0	0	10	10.0	•••	•••	•••	•••	•••
Russia U18	Totals		56	•••	62	39	101	0	74	•••	•••	•••	•••	•••	•••	•••	•••		•••



Position: **RIGHT WING** Shot: **RIGHT**Birthplace: **HELSINGBORG, SWEDEN**Drafted: **2012 (ROUND 6, 152ND OVERALL)**

Ht.: 5'11" Wt.: 177 Born: APR. 24, 1994

Resides: HELSINGBORG, SWEDEN

CAREI	ER RECOR	RD.				1	REGI	JLA	R SE	ASO	N					PL	AY	OFF	S
Year	Team	League	GP	TOI	G	Α	PTS	+/-	PIM	PP	SH	GW	S	S %	GP	G	Α	PTS	PIM
2010-11	Rogle Jr.	Swe-Jr.	26	n/a	3	3	6	n/a	14	n/a	n/a	n/a	n/a	n/a	3	0	0	0	0
	Rogle U-18	Swe-U18	23	n/a	16	18	34	n/a	4	n/a	n/a	n/a	n/a	n/a					
2011-12	Rogle Jr.	Swe-Jr.	44	n/a	14	24	38	6	28	n/a	n/a	n/a	n/a	n/a	7	5	3	8	8
	Rogle U-18	Swe-U18	7	n/a	6	6	12	8	0	n/a	n/a	n/a	n/a	n/a					
2012-13	Rogle	SHL	25	6:08	2	1	3	-4	0	0	0	0	29	6.9	7	1	0	1	2
	Karlskoga	Allsvenskan	21	n/a	2	8	10	3	4	n/a	n/a	n/a	n/a	n/a	6	2	1	3	2
	Rogle Jr.	Swe-Jr.	17	n/a	11	8	19	7	6	n/a	n/a	n/a	n/a	n/a	1	0	0	0	2
2013-14	Rogle	Allsvenskan	68	n/a	22	36	58	n/a	44	n/a	n/a	n/a	n/a	n/a	16	6	16	22	16
2014-15	Lulea	SHL	55	14:52	9	18	27	-4	18	3	0	1	147	6.1	9	2	2	4	6
2015-16	Lake Erie	AHL	71	n/a	21	22	43	-6	22	4	0	2	207	10.1	17	7	5	12	4
2016-17	Cleveland	AHL	55	n/a	8	22	30	-13	24	3	0	2	150	5.3					
2017-18	Malmo	SHL	50	14:54	9	17	26	-4	6	4	0	1	90	10.0	10	0	2	2	2
2018-19	Rögle BK	SHL	50	17:13	13	22	35	7	16	3	0	3	150	8.7	2	1	1	2	12
AHL Totals	9		126	•••	29	44	73	-19	46	7	0	4	357	8.1	17	7	5	12	4
SHL Totals			180	14:19	33	58	91	-5	40	10	0	5	416	7.9	28	4	5	9	22
Allsvenska	n Totals		89	•••	24	44	68	•••	48	•••	•••	•••	•••	•••	22	8	17	25	16
Sweden Jr.			87	•••	28	35	63	•••	48	•••	•••	•••	•••	•••	11	5	3	8	10
Sweden U-			30	•••	22	24	46	•••	4	•••	•••	•••	•••	•••	•••		•••		•••

AHL AFFILIATE BY THE YEARS

COACH

TEAM INFO

YEAR	TEAM
2000-01	Syracuse Crunch
2001-02	Syracuse Crunch
2002-03	Syracuse Crunch
2003-04	Syracuse Crunch
2004-05	Syracuse Crunch
2005-06	Syracuse Crunch
2006-07	Syracuse Crunch
2007-08	Syracuse Crunch
2008-09	Syracuse Crunch
2009-10	Syracuse Crunch
2010-11	Springfield Falcons
2011-12	Springfield Falcons
2012-13	Springfield Falcons
2013-14	Springfield Falcons
2014-15	Springfield Falcons
2015-16	Lake Erie Monsters
2016-17	Cleveland Monsters
2017-18	Cleveland Monsters
2018-19	Cleveland Monsters

Vance Lederman Bruce Landon Bruce Landon Bruce Landon Chris MacFarland Chris MacFarland

Bill Zito

Bill Zito

Bill Zito

Bill Zito

GM

Gary Agnew
Gary Agnew
Ross Yates
Ross Yates
Ross Yates
Ross Yates
Rob Riley
Rob Riley
Brad Larsen
Brad Larsen
Jared Bednar
Jared Bednar
John Madde
John Madde
John Madde

33-30-12-5 39-23-13-5 27-41-8-4 38-25-10-7 36-33-4-7 47-25-5-3 34-34-4-8 46-26-2-6 40-32-5-3 34-39-4-3 35-40-2-3 36-34-3-3 45-22-5-4 47-23-1-5 38-28-8-2

43-22-6-5

39-22-4-4

25-41-7-3

37-29-8-2

REC.

REGULAR SEASON

PTS

83	3rd, Mid-Atlantic
96	1st, Central
66	4th, Central
93	2nd, North
83	5th, North
102	2nd, North
80	5th, North
100	2nd, North
88	5th, North
75	6th, East
75	6th, Atlantic
78	4th, Notheast
99	1st, Northeast
100	1st, Northeast
86	3rd, Northeast
97	2nd, Central
86	5th, Central
60	7th, Cental
84	4th, North

FINISH

PLAYOFFS

PLAYOFFS

Lost in first round Lost in second round Did not qualify Lost in first round Did not qualify Lost in first round Did not qualify Lost in second round Did not qualify Did not qualify Did not qualify Did not qualify Lost in second round Lost in first round Did not qualify Won Calder Cup Did not qualify Did not qualify Lost in second round



CLEVELAND MONSTERS

Rocket Mortgage FieldHouse / 1 Center Ice / Cleveland, Ohio 44115 clevelandmonsters.com / p: 216.420.0000

DIRECTORY



Majority Owner:	Dan Gilbert
COO/SVP of Franchise Operations:	
General Manager:	Chris Clark
Head Coach:	Mike Eaves
Assistant Coach:	Steve McCarthy
Assistant Coach:	Trent Vogelhuber
Goaltending Development Coach:	Jim Corsi
Strength & Conditioning Coach:	Kevin Schmalzried
Video Coach:	John Hamre
Head Athletic Trainer:	Tom Bourdon
Equipment Manager:	Dustin Halstead
Head Team Physician:	Dr. Scott Singer

Head Orthopedic Surgeon:	Dr. Jared Levin
VP of Hockey Affairs, Team Services:	Jock Callander
VP of Broadcasting:	Dave Dombrowski
VP of Digital and Web Services:	Brandon Jirousek
VP of Ticket Sales & Service:	Matt Kalister
Sr. Director of Game Presentation:	Matt Bettinger
Sr. Director of Corporate Partnership Marketing:.	Greg Prymicz
Sr. Director of Corporate Partnership Developme	ent:Neil Foriter
Sr. Manager of Broadcasting/Team Communicati	ons: Tony Brown
Home Arena:Rocket I	Mortgage FieldHouse
Capacity:	20,500

Mike Eaves was named head coach of the Columbus Blue Jackets' American Hockey League affiliate, the Cleveland Monsters, on June 18, 2019.

Eaves, 63, spent 14 seasons as the head coach at the University of Wisconsin from 2002-16, compiling a 267-225-66 record and leading the Badgers to seven appearances in the NCAA tournament, two championship game appearances (2005-06, 2009-10) and the NCAA title in 2005-06. In 2004, he served as head coach of Team USA at the IIHF World Junior Championships and led the team to its first-ever gold medal at the tournament.

Eaves began his coaching career in 1988 as an assistant with the Philadelphia Flyers, spending two seasons with the club before being named head coach of the AHL's Hershey Bears and compiling a 96-109-35 mark between 1990-93. He went on to spend the 1996-97 season as the head coach of HIFK Helsinki (Liiga, Finland's top professional league), served as an assistant coach with the Pittsburgh Penguins from 1997-2000 and the head coach of the United States Junior National Team in 2000-01. He spent the past three seasons coaching at Minnesota's St. Olaf College.

The Denver, Colorado native was a two-time All-American at Wisconsin and represented Team USA at the 1976 and 1978 World Hockey Championships. Selected by St. Louis in the 1976 NHL Draft, he went on to register 83-143-226 and 80 penalty minutes in 324 career games with the Minnesota North Stars and Calgary Flames before retiring in 1986.

2018-19 AHL STANDINGS

EASTERN CONFERENCE

ATLANTIC	GP	w	L	OTL	SOL	GF	GA	PTS
Charlotte *	76	51	17	7	1	255	189	110
Bridgeport	76	43	24	6	3	233	228	95
Hershey	76	43	25	4	4	211	215	94
Providence	76	38	27	8	3	228	212	87
Lehigh Valley	76	39	30	4	3	240	244	85
W-B/Scranton	76	36	30	7	3	232	228	82
Springfield	76	33	29	9	5	250	241	80
Hartford	76	29	36	7	4	209	266	69
NORTH	GP	w	L	OTL	SOL	GF	GA	PTS
Syracuse	76	47	21	4	4	264	187	102
Rochester	76	46	23	5	2	254	218	99
Toronto	76	39	24	9	4	248	243	91
Cleveland	76	37	29	8	2	232	234	84
Belleville	76	37	31	3	5	228	228	82
Utica	76	34	34	6	2	224	257	76
					_			
Laval	76	30	34	6	6	195	231	72

2019-20 SCHEDULE

@ Belleville

@ Laval

10

2019 20 SCIILDOLL									
ост	DAY	OPPONENT	DEC	DAY	OPPONENT	FEB	DAY	OPPONENT	
4	Fri.	@ Laval	14	Sat.	W-B/SCRANTON	16	Sun.	@ Chicago	
5	Sat.	@ Laval	15	Sun.	W-B/SCRANTON	21	Fri.	@ Syracuse	
11	Fri.	SYRACUSE	20	Fri.	@ Milwaukee	22	Sat.	@ Rochester	
12	Sat.	SYRACUSE	21	Sat.	@ Rockford	26	Wed.	@ Toronto	
18	Fri.	@ Rochester	28	Sat.	CHARLOTTE	28	Fri.	BELLEVILLE	
19	Sat.	@ Toronto	30	Mon.	CHARLOTTE	29	Sat.	BELLEVILLE	
20	Sun.	@ Toronto	31	Tue.	@ Toronto				
25	Fri.	ROCKFORD				MAR	DAY	OPPONENT	
26	Sat.	ROCKFORD	JAN	DAY	OPPONENT	5	Thu.	LAVAL	
			3	Fri.	MILWAUKEE	7	Sat.	LAVAL	
NOV	DAY	OPPONENT	4	Sat.	MILWAUKEE	10	Tue.	@ Charlotte	
1	Fri.	CHARLOTTE	10	Fri.	@ Binghamton	11	Wed.	@ Charlotte	
3	Sun.	CHARLOTTE	11	Sat.	@ Hershey	15	Sun.	ROCHESTER	
6	Wed.	@ Grand Rapids	12	Sun.	@ Lehigh Valley	18	Wed.	@ W-B/Scranton	
8	Fri.	LAVAL	15	Wed.	@ Binghamton	20	Fri.	@ W-B/Scranton	
9	Sat.	LAVAL	17	Fri.	@ Rochester	21	Sat.	@ Lehigh Valley	
12	Tue.	GRAND RAPIDS	18	Sat.	@ Utica	24	Tue.	@ Chicago	
15	Fri.	@ Rochester	22	Wed.	ROCHESTER	25	Wed.	@ Milwaukee	
16	Sat.	@ Syracuse	24	Fri.	TORONTO	28	Sat.	LEHIGH VALLEY	
21	Thu.	CHICAGO	25	Sat.	TORONTO	29	Sun.	LEHIGH VALLEY	
23	Sat.	CHICAGO	31	Fri.	UTICA	31	Tue.	HERSHEY	
26	Tue.	@ Charlotte							
27	Wed.	@ Charloote	FEB	DAY	OPPONENT	APR	DAY	OPPONENT	
30	Sat.	ROCHESTER	1	Sat.	UTICA	2	Thu.	HERSHEY	
			5	Wed.	ROCHESTER	3	Fri.	TORONTO	
DEC	DAY	OPPONENT	7	Fri.	BINGHAMTON	5	Sun.	TORONTO	
4	Wed.	@ Laval	9	Sun.	BINGHAMTON	10	Fri.	@ Utica	
6	Fri.	@ Belleville	11	Tue.	GRAND RAPIDS	11	Sat.	@ Hershey	

Fri.

Sat

15

@ Grand Rapids

@ Rockford

WESTERN CONFERENCE

CENTRAL	GP	W	L	OTL	SOL	GF	GA	PTS
Chicago	76	44	22	6	4	250	199	98
Milwaukee	76	36	24	14	2	217	207	88
lowa	76	37	26	8	5	242	230	87
Grand Rapids	76	38	27	7	4	217	222	87
Manitoba	76	39	30	5	2	197	219	85
Texas	76	37	31	4	4	238	231	82
Rockford	76	35	31	4	6	184	214	80
San Antonio	76	31	38	6	1	196	244	69
PACIFIC	GP	W	L	OTL	SOL	GF	GΑ	PTS
PACIFIC Bakersfield	GP 68	W 42	L 21	OTL 3	SOL 2	GF 242	GA 182	PTS 89
			_					
Bakersfield	68	42	21	3	2	242	182	89
Bakersfield San Jose	68 68	42 39	21 22	3	2	242 227	182 197	89 85
Bakersfield San Jose San Diego	68 68 68	42 39 36	21 22 24	3 3 5	2 4 3	242 227 239	182 197 221	89 85 80
Bakersfield San Jose San Diego Colorado	68 68 68	42 39 36 36	21 22 24 27	3 3 5 4	2 4 3 1	242 227 239 191	182 197 221 205	89 85 80 77
Bakersfield San Jose San Diego Colorado Tucson	68 68 68 68	42 39 36 36 34	21 22 24 27 26	3 3 5 4 5	2 4 3 1 3	242 227 239 191 206	182 197 221 205 202	89 85 80 77 76

^{*} Won Calder Cup

2018-19 FINAL STATISTICS - CLEVELAND MONSTERS

No.	Player		Pos	GP	G	Α	Р	+/-	PIM	PP	SH	GW	ОТ	S	S %
28	Zac Dalpe	CLE	C	55	33	22	55	17	43	10	2	3	1	203	16.3%
55	Mark Letestu	CLE	C	64	21	29	50	2	16	5	1	7	3	153	13.7%
2	Adam Clendening +	CLE	D	45	4	33	37	18	98	1	0	1	0	114	3.5%
3	Tommy Cross	CLE	D	73	7	27	34	-13	71	3	0	1	0	154	4.5%
90	Nathan Gerbe	CLE	LW	41	10	22	32	-1	40	4	1	1	0	121	8.3%
57	Paul Bittner	CLE	LW	50	9	22	31	9	21	2	0	1	0	115	7.8%
25	Alex Broadhurst	CLE	C	51	8	22	30	-6	12	3	0	1	0	85	9.4%
88	Kole Sherwood *	CLE	RW	56	16	9	25	1	71	3	0	1	1	138	11.6%
82	Kevin Stenlund	CLE	C	59	15	10	25	-17	12	0	0	4	1	134	11.2%
20	Justin Scott	CLE	C	67	13	11	24	4	61	1	1	1	0	179	7.3%
19	Eric Robinson *+	CLE	LW	45	12	12	24	3	15	2	0	2	0	90	13.3%
22	Sonny Milano	CLE	LW	27	11	13	24	-14	22	2	0	0	0	71	15.5%
72	Ryan MacInnis	CLE	C	71	4	20	24	2	39	0	0	0	0	115	3.5%
11	Vitaly Abramov *+	CLE	RW	52	12	10	22	-2	28	2	0	2	0	119	10.1%
26	Doyle Somerby	CLE	D	66	8	12	20	15	37	0	0	1	0	66	12.1%
21	Sam Vigneault	CLE	C	61	4	16	20	-3	32	1	1	1	0	48	8.3%
18	Dillon Simpson	CLE	D	75	3	14	17	-3	16	0	0	0	0	99	3.0%
10	Dan DeSalvo	CLE	C	50	5	11	16	-15	20	3	0	0	0	104	4.8%
38	Nikita Korostelev *	CLE	RW	31	3	10	13	-6	4	1	0	1	0	47	6.4%
53	Gabriel Carlsson	CLE	D	67	2	10	12	1	14	0	0	0	0	68	2.9%
23	Derek Barach *	CLE	C	15	7	4	11	6	6	1	0	1	0	34	20.6%
6	Ryan Collins	CLE	D	60	3	6	9	-3	32	0	0	0	0	80	3.8%
13	Alexandre Texier *+	CLE	C	7	5	2	7	6	4	1	0	2	0	20	25.0%
24	Michael Prapavessis	CLE	D	26	1	5	6	-3	6	0	0	0	0	19	5.3%
41	Maxime Fortier *+	CLE	RW	20	1	4	5	-2	2	0	0	0	0	23	4.3%
40	Garret Cockerill	CLE	D	16	0	5	5	2	6	0	0	0	0	18	0.0%
16	Miles Koules	CLE	RW	19	4	0	4	-6	6	0	0	0	0	23	17.4%
44	Brett Gallant	CLE	LW	38	2	2	4	-3	65	0	0	0	0	25	8.0%
27	Calvin Thurkauf	CLE	C	26	2	0	2	-4	24	0	0	0	0	28	7.1%
13	Dean Kukan *+	CLE	D	5	1	1	2	0	0	1	0	1	0	14	7.1%
4	Blake Siebenaler +	CLE	D	17	1	1	2	-11	6	0	0	0	0	22	4.5%
5	Justin Wade *+	CLE	D	8	0	1	1	-4	10	0	0	0	0	4	0.0%
35	Jean-Francois Berube	CLE	G	43	0	1	1	0	4	0	0	0	0	0	0.0%
16	Kayle Doetzel (total) +	STK	D	1	0	0	0	0	12	0	0	0	0	0	0.0%
		CLE	D	1	0	0	0	1	2	0	0	0	0	0	0.0%
		TOT	D	2	0	0	0	1	14	0	0	0	0	1	0.0%
45	Greg Wolfe (total) +	BNG	C	2	0	0	0	0	0	0	0	0	0	1	0.0%
		CLE	C	4	0	0	0	2	0	0	0	0	0	6	0.0%
		TOT	C	6	0	0	0	2	0	0	0	0	0	7	0.0%
80	Matiss Kivlenieks	CLE	G	14	0	0	0	0	0	0	0	0	0	0	0.0%
39	Brad Thiessen	CLE	G	26	0	0	0	0	0	0	0	0	0	0	0.0%
	TOTALS			76	232	367	594	-27	865	46	6	32	6	2545	8.9%
NO.	GOALTENDER	GP	MIN	1	w	L	ОТ	so	SA		sv	SV%	GA	GAA	
39	Brad Thiessen	26	1,400	:31	12	8	4	2	632		577	.913	55	2.36	
35	Jean-Francois Berube	43	2,472	:16	21	17	5	0	1,188	3	1,064	.896	124	3.01	
80	Matiss Kivlenieks	14	710:5	54	4	4	1	1	347		303	.873	44	3.71	
	Totals	76	4,632	:27	37	29	10	3	2,176	5	1,944	.893	232	3.00	

+ Inactive * Rookie

2018-19 SEASON IN REVIEW



EASTERN CONFERENCE

GP	W	L	ОТ	ROW	GF	GA	PTS
82	62	16	4	56	325	222	128
82	49	24	9	47	259	215	107
82	46	28	8	46	286	251	100
82	44	30	8	41	249	236	96
82	36	32	14	33	267	280	86
82	33	39	10	28	226	271	76
82	32	40	10	29	227	277	74
82	29	47	6	29	242	302	64
GP	W	L	ОТ	ROW	GF	GA	PTS
82	48	26	8	44	278	249	104
82	48	27	7	43	228	196	103
82	44	26	12	42	273	241	100
82	46	29	7	44	245	223	99
82	47	31	4	45	258	232	98
82	37	37	8	34	244	281	82
82	32	36	14	26	227	272	78
	82 82 82 82 82 82 82 82 82 82 82 82 82 8	82 62 82 49 82 46 82 44 82 36 82 33 82 32 82 29 GP W 82 48 82 48 82 44 82 46 82 47 82 37	82 62 16 82 49 24 82 46 28 82 44 30 82 36 32 82 33 39 82 32 40 82 29 47 GP W L 82 48 26 82 48 27 82 44 26 82 46 29 82 46 29 82 47 31 82 37 37	82 62 16 4 82 49 24 9 82 46 28 8 82 44 30 8 82 36 32 14 82 33 39 10 82 32 40 10 82 29 47 6 GP W L OT 82 48 26 8 82 48 27 7 82 44 26 12 82 46 29 7 82 47 31 4 82 37 37 8	82 62 16 4 56 82 49 24 9 47 82 46 28 8 46 82 44 30 8 41 82 36 32 14 33 82 33 39 10 28 82 32 40 10 29 82 29 47 6 29 GP W L OT ROW 82 48 26 8 44 82 48 27 7 43 82 44 26 12 42 82 46 29 7 44 82 47 31 4 45 82 37 37 8 34	82 62 16 4 56 325 82 49 24 9 47 259 82 46 28 8 46 286 82 44 30 8 41 249 82 36 32 14 33 267 82 33 39 10 28 226 82 32 40 10 29 227 82 29 47 6 29 242 GP W L OT ROW GF 82 48 26 8 44 278 82 48 27 7 43 228 82 44 26 12 42 273 82 46 29 7 44 245 82 47 31 4 45 258 82 37 37 8 34 244	82 62 16 4 56 325 222 82 49 24 9 47 259 215 82 46 28 8 46 286 251 82 44 30 8 41 249 236 82 36 32 14 33 267 280 82 33 39 10 28 226 271 82 32 40 10 29 227 277 82 29 47 6 29 242 302 GP W L OT ROW GF GA 82 48 26 8 44 278 249 82 48 27 7 43 228 196 82 44 26 12 42 273 241 82 46 29 7 44 245 223 82 47 31 4 45 258 232 82 37 37 8 34 244 281

WESTERN CONFERENCE

CENTRAL	GP	w	L	ОТ	ROW	GF	GA	PTS
Nashville	82	47	29	6	43	240	214	100
Winnipeg	82	47	30	5	45	272	244	99
St. Louis	82	45	28	9	42	247	223	99
Dallas	82	43	32	7	42	210	202	93
Colorado	82	38	30	14	36	260	246	90
Chicago	82	36	34	12	33	270	292	84
Minnesota	82	37	36	9	36	211	237	83
PACIFIC	GP	W	L	ОТ	ROW	GF	GA	PTS
PACIFIC Calgary	GP 82	W 50	<u>L</u> 25	OT 7	ROW 50	GF 289	GA 227	PTS 107
			25 27					
Calgary	82	50		7	50	289	227	107
Calgary San Jose	82 82	50 46	27	7 9	50 46	289 289	227 261	107 101
Calgary San Jose Vegas	82 82 82	50 46 43	27 32	7 9 7	50 46 40	289 289 249	227 261 230	107 101 93
Calgary San Jose Vegas Arizona	82 82 82 82	50 46 43 39	27 32 35	7 9 7 8	50 46 40 35	289 289 249 213	227 261 230 223	107 101 93 86
Calgary San Jose Vegas Arizona Vancouver	82 82 82 82 82	50 46 43 39 35	27 32 35 36	7 9 7 8 11	50 46 40 35 29	289 289 249 213 225	227 261 230 223 254	107 101 93 86 81

2019 STANLEY CUP PLAYOFF RESULTS

EASTERN CONFERENCE QUARTERFINALS Columbus defeated Tampa Bay, 4-0

Boston defeated Toronto, 4-3 Carolina defeated Washington, 4-3 NY Islanders defeated Pittsburgh, 4-0

WESTERN CONFERENCE QUARTERFINALS

Dallas defeated Nashville, 4-2 St. Louis defeated Winnipeg, 4-2 Colorado defeated Calgary 4-1 San Jose defeated Vegas, 4-3

New Jersey

EASTERN CONFERENCE SEMIFINALS Boston defeated Columbus, 4-2

Carolina defeated NY Islanders, 4-0

WESTERN CONFERENCE SEMIFINALS

St. Louis defeated Dallas, 4-3 San Jose defeated Colorado, 4-3

EASTERN CONFERENCE FINALS

Boston defeated Carolina, 4-0

WESTERN CONFERENCE FINALS

St. Louis defeated San Jose, 4-2

STANLEY CUP FINAL

St. Louis defeated Boston, 4-3

2018-19 NHL AWARDS

STANLEY CUP

St. Louis Blues

PRESIDENTS' TROPHY

Tampa Bay Lightning

PRINCE OF WALES TROPHY

Boston Bruins

CLARENCE S. CAMPBELL BOWL

St. Louis Blues

CONN SMYTHE TROPHY

Ryan O'Reilly St. Louis Blues

ART ROSS TROPHY

(Scoring leader)

Nikita Kucherov Tampa Bay Lightning

MAURICE RICHARD TROPHY

(Goal-scoring leader)

Alex Ovechkin **Washington Capitals**

WILLIAM M. JENNINGS TROPHY

(Goaltender(s) for team allowing fewest goals)

Thomas Greiss, Robin Lehner New York Islanders

HART MEMORIAL TROPHY

(Most valuable player)

Nikita Kucherov Tampa Bay Lightning

TED LINDSAY AWARD

(Most outstanding player as voted on by fellow NHLPA members)

Nikita Kucherov Tampa Bay Lightning

VEZINA TROPHY

(Outstanding goaltender)

Andrei Vasilevskiy Tampa Bay Lightning

CALDER MEMORIAL TROPHY (Outstanding first year player)

Elias Pettersson Vancouver Canucks

FRANK J. SELKE TROPHY

(Outstanding defensive forward)

St. Louis Blues Ryan O'Reilly

JAMES NORRIS MEMORIAL TROPHY

(Outstanding defenseman)

Mark Giordano Calgary Flames

KING CLANCY MEMORIAL TROPHY

(Humanitarian contribution to hockey) Jason Zucker Minnesota Wild

MESSIER LEADERSHIP AWARD

Wayne Simmonds Nashville Predators

BILL MASTERTON MEMORIAL TROPHY (Persarverance, sportsmanship and dedication to

hockey) Robin Lehner **New York Islanders**

LADY BYNG MEMORIAL TROPHY

(Sportsmanship and gentlemanly conduct)

Aleksander Barkov Florida Panthers

JACK ADAMS AWARD (Outstanding coach)

New York Islanders Barry Trotz

GENERAL MANAGER OF THE YEAR

Don Sweeney **Boston Bruins**

WILIE O'REE COMMUNITY HERO AWARD

Rico Phillips Flint Inner City Youth Program

NHL FIRST ALL-STAR TEAM

Pos.	Name	Team
LW	Alex Ovechkin	Washington Capitals
C	Connor McDavid	Edmonton Oilers
RW	Nikita Kucherov	Tampa Bay Lightning
D	Mark Giordano	Calgary Flames
D	Brent Burns	San Jose Sharks
G	Andrei Vasilevskiy	Tampa Bay Lightning

NHL SECOND ALL-STAR TEAM

Pos.	Name	Team
LW	Brad Marchand	Boston Bruins
C	Sidney Crosby	Pittsburgh Penguins
RW	Patrick Kane	Chicago Blackhawks
D	John Carlson	Washington Capitals
D	Victor Hedman	Tampa Bay Lightning
G	Ben Bishop	Dallas Stars

NHI ALL-POOKIETEAM

MILLALL	MOOKIE IEAM	
Pos.	Name	Team
F	Anthony Cirelli	Tampa Bay Lightning
F	Elias Pettersson	Vancouver Canucks
F	Brady Tkachuk	Ottawa Senators
D	Rasmus Dahlin	Buffalo Sabres
D	Miro Heiskanen	Dallas Stars
G	Jordan Binnington	St. Louis Blues

2018-19 SEASO

INDIVIDUAL LEADERS

2018-19 NHL LEADERS

IND RK	IVIDUAL SCORING LEAD PLAYER	TEAM	GP	TOI/G	G		PTS	+/-	PIM	PP	SHG	GW	S	S %
<u>KK</u> 1	Nikita Kucherov	TBL	82	19:57	41	A 87	128	+/- 24	62	15	0 0	8 8	S 246	16.7
2	Connor McDavid	EDM	62 78	22:50	41	67 75	116	3	20	9	1	9	240	17.1
3	Patrick Kane	CHI	76 81	22:30	44	73 66	110	2	20	9	0	7	341	12.9
3 4	Leon Draisaitl	EDM	82	22:35	50	55	105	2	52	16	3	5	231	21.6
+ 5	Brad Marchand	BOS	62 79	19:37	36	55 64	103	2 15	96	10	3	9	231	15.6
5	Sidney Crosby	PIT	79 79	20:59	35	65	100	18	96 36	10	0	3	220	15.0
7	Nathan MacKinnon	COL	79 82	20:59	33 41	58	99	20	36 34	12	0	5 6	365	11.2
/	Johnny Gaudreau	CGY	82 82	20:04	36	56 63	99	20 18	34 24	6	0	8	303 245	14.7
^	Steven Stamkos	TBL	82 82	20:04 18:18	36 45	53	99 98	18 4	24 37	6 19	2		245 234	14.7
9								-				6		
10	Aleksander Barkov	FLA	82	22:21	35	61	96	-3	8	13	0	5	206	17.0
11	Mitchell Marner	TOR	82	19:49	26	68	94	22	22	3	1	5	233	11.2
12	Brayden Point	TBL	79	18:55	41	51	92	27	28	20	0	7	191	21.5
	Jonathan Huberdeau	FLA	82	18:51	30	62	92	-14	40	11	0	5	226	13.3
14	Blake Wheeler	WPG	82	20:42	20	71	91	0	60	2	2	3	231	8.7
15	Alex Ovechkin	WSH	81	20:55	51	38	89	7	40	18	0	5	338	15.1
16	John Tavares	TOR	82	19:05	47	41	88	19	34	10	0	8	286	16.4
17	Mikko Rantanen	COL	74	20:50	31	56	87	13	54	16	0	4	193	16.1
	Artemi Panarin	CBJ	79	19:51	28	59	87	14	23	6	0	8	191	14.7
19	Claude Giroux	PHI	82	21:27	22	63	85	9	24	2	1	4	229	9.6
20	Mark Scheifele	WPG	82	21:51	38	46	84	8	38	12	0	6	199	19.1
21	Sebastian Aho	CAR	82	20:09	30	53	83	25	26	3	4	7	243	12.3
	Brent Burns	SJS	82	25:05	16	67	83	13	34	7	1	6	300	5.3
23	Sean Monahan	CGY	78	19:03	34	48	82	7	12	12	0	5	211	16.1
	Jack Eichel	BUF	77	20:26	28	54	82	-11	26	8	0	2	303	9.2
	Phil Kessel	PIT	82	17:58	27	55	82	-19	28	12	0	10	215	12.6
	ENSEMEN SCORING LE												_	
RK	PLAYER	TEAM	GP	TOI/G	G	A	PTS	+/-	PIM	PP	SHG	GW	S	S %
1	Brent Burns	SJS	82	25:05	16	67	83	13	34	7	1	6	300	5.3
2	Mark Giordano	CGY	78	24:14	17	57	74	39	69	3	4	2	221	7.7
3	Morgan Rielly	TOR	82	23:07	20	52	72	24	14	3	0	5	223	9.0
4	John Carlson	WSH	80	25:03	13	57	70	21	34	3	0	1	185	7.0
5	Keith Yandle	FLA	82	22:26	9	53	62	-17	50	7	0	2	199	4.5
6	Erik Gustafsson	CHI	79	22:35	17	43	60	-6	34	4	0	3	160	10.6
7	Tyson Barrie	COL	78	21:46	14	45	59	-3	36	2	0	2	218	6.4
8	Kris Letang	PIT	65	25:57	16	40	56	13	48	2	1	3	206	7.8
	Roman Josi	NSH	82	25:09	15	41	56	9	42	2	0	4	274	5.5
10	Thomas Chabot	OTT	70	24:17	14	41	55	-12	32	1	1	2	185	7.6
	10 1 1	TDI	70			42	- 4	2.4		_			400	

* = Rookie

Victor Hedman

Torey Krug

Ryan Suter

Seth Jones

John Klingberg

Drew Doughty

Zach Werenski

Rasmus Dahlin *

Mattias Ekholm

Jared Spurgeon

Rasmus Ristolainen

Oliver Ekman-Larsson

Erik Karlsson

Jeff Petry

Jacob Trouba

Ryan McDonagh

TBL

BOS

WPG

MIN

MTL

TBL

CBJ

DAL

LAK

SJS

ARI

CBJ

BUF

NSH

MIN

BUF

22:46

21:18

22:52

26:41

23:07

22:05

25:49

24:31

26:35

24:29

23:38

22:53

21:09

23:21

24:08

24:38

-2

-8

-5

-34

-16

-12

-13

-1

-41

6.6

4.0

4.9

5.1

7.6

7.0

4.9

6.5

5.2

1.8

8.0

6.5

5.1

5.5

9.2

2.7

GOALS

RK	PLAYER	TEAM	GP	G
1	Alex Ovechkin	WSH	81	51
2	Leon Draisaitl	EDM	82	50
3	John Tavares	TOR	82	47
4	Steven Stamkos	TBL	82	45
5	Patrick Kane	CHI	81	44
6	Nikita Kucherov	TBL	82	41
	Connor McDavid	EDM	78	41
	Nathan MacKinnon	COL	82	41
	Brayden Point	TBL	79	41
	Alex Debrincat	CHI	82	41
	Cam Atkinson	CBJ	80	41
12	Jake Guentzel	PIT	82	40
	Jeff Skinner	BUF	82	40

ASSISTS

RK	PLAYER	TEAM	GP	Α
1	Nikita Kucherov	TBL	82	87
2	Connor McDavid	EDM	78	75
3	Blake Wheeler	WPG	82	71
4	Mitchell Marner	TOR	82	68
5	Brent Burns	SJS	82	67
6	Patrick Kane	CHI	81	66
7	Sidney Crosby	PIT	79	65
8	Brad Marchand	BOS	79	64
9	Johnny Gaudreau	CGY	82	63
	Claude Giroux	PHI	82	63
11	Jonathan Huberdeau	FLA	82	62
12	Aleksander Barkov	FLA	82	61
13	Artemi Panarin	CBJ	79	59
14	Nathan MacKinnon	COL	82	58

+/- RATING

RK	PLAYER	TEAM	GP	+/-
1	Mark Giordano	CGY	78	39
2	Ryan McDonagh	TBL	82	38
3	Brett Pesce	CAR	73	35
4	Mikael Backlund	CGY	77	34
5	Brian Dumoulin	PIT	76	31
6	Ron Hainsey	TOR	81	30
7	Elias Lindholm	CGY	81	30
8	Teuvo Teravainen	CAR	82	30
9	TJ Brodie	CGY	79	29
10	Mattias Ekholm	NSH	80	27
11	Brayden Point	TBL	79	27
12	Nick Bonino	NSH	81	27

POWER PLAY GOALS

RK	PLAYER	TEAM	GP	PPG
1	Brayden Point	TBL	79	20
2	Steven Stamkos	TBL	82	19
3	Alex Ovechkin	WSH	81	18
4	Mike Hoffman	FLA	82	17
	David Pastrnak	BOS	66	17
6	Mikko Rantanen	COL	74	16
	Leon Draisaitl	EDM	82	16
8	Nikita Kucherov	TBL	82	15
	Patrik Laine	WPG	82	15
10	Aleksander Barkov	FLA	82	13
	Alex DeBrincat	CHI	82	13

POWER PLAY ASSISTS

I OWEN I EAT ASSISTS						
RK	PLAYER	TEAM	GP	PPA		
1	Nikita Kucherov	TBL	82	33		
2	Keith Yandle	FLA	82	32		
3	Blake Wheeler	WPG	82	31		
4	John Carlson	WSH	80	30		
5	Torey Krug	BOS	64	28		
6	Nathan MacKinnon	COL	82	25		
7	Phil Kessel	PIT	82	24		
	Brad Marchand	BOS	79	24		
	Connor McDavid	EDM	78	24		
10	Jonathan Huberdeau	FLA	82	23		
	Victor Hedman	TBL	70	23		
	Tyson Barrie	COL	78	23		

POWER PLAY POINTS

RK	PLAYER	TEAM	GP	PPP
1	Nikita Kucherov	TBL	82	48
2	Steven Stamkos	TBL	82	40
3	Keith Yandle	FLA	82	39
4	Nathan MacKinnon	COL	82	37
5	Phil Kessel	PIT	82	36
6	Brayden Point	TBL	79	35
	Mike Hoffman	FLA	82	35
8	Jonathan Huberdeau	FLA	82	34
	Brad Marchand	BOS	79	34
10	David Pastrnak	BOS	66	33
	Mikko Rantanen	COL	74	33
	Connor McDavid	EDM	78	33
	John Carlson	WSH	80	33
	Blake Wheeler	WPG	82	33

SHORTHANDED GOALS

RK	PLAYER	TEAM	GP	SHG
1	Michael Grabner	ARI	41	6
2	Mark Jankowski	CGY	79	5
	Anthony Cirelli *	TBL	82	5
4	Patrice Bergeron	BOS	65	4
	Mark Giordano	CGY	78	4
	Sebastian Aho	CAR	82	4
	Cam Atkinson	CBJ	80	4
	Jared McCann	PIT	78	4

SHORTHANDED ASSISTS

RK	PLAYER	TEAM	GP	SHA
1	Brad Marchand	BOS	79	4
	Brent Burns	SJS	82	4
	Teuvo Teravainen	CAR	82	4
	Derek Ryan	CGY	81	4
	Andy Greene	NJD	82	4
	Brian Dumoulin	PIT	76	4

SHORTHANDED POINTS

RK	PLAYER	TEAM	GP	SHP
1	Michael Grabner	ARI	41	9
2	Mark Jankowski	CGY	79	8
3	Patrice Bergeron	BOS	65	7
	Brad Marchand	BOS	79	7
5	Anthony Cirelli *	TBL	82	6
	Mark Giordano	CGY	78	6
	Brad Richardson	ARI	66	6
8	Sebastian Aho	CAR	82	5
	Blake Coleman	NJD	78	5
	Vladislav Namestnikov	NYR	78	5
	Brent Burns	SJS	82	5
	Teuvo Teravainen	CAR	82	5

GAME-WINNING GOALS

RK	PLAYER	TEAM	GP	G
1	Phil Kessel	PIT	82	10
2	Brad Marchand	BOS	79	9
	Connor McDavid	EDM	78	9
	Gabriel Landeskog	COL	73	9
5	Nikita Kucherov	TBL	82	8
	Tyler Seguin	DAL	82	8
	Johnny Gaudreau	CGY	82	8
	John Tavares	TOR	82	8
	Cam Atkinson	CBJ	80	8
	Artemi Panarin	CBJ	79	8

SHOTS

RK	PLAYER	TEAM	GP	S
1	Nathan MacKinnon	COL	82	365
2	Patrick Kane	CHI	81	341
3	Alex Ovechkin	WSH	81	338
4	Tyler Seguin	DAL	82	334
5	Jack Eichel	BUF	77	303
6	Brendan Gallagher	MTL	82	302
7	Brent Burns	SJS	82	300
8	Cam Atkinson	CBJ	80	295
9	Dylan Larkin	DET	76	287
10	John Tavares	TOR	82	286
11	Jonathan Marchessault	VGK	82	278
12	Vladimir Tarasenko	STL	76	275
13	Roman Josi	NSH	82	274
14	Jeff Skinner	BUF	82	268
	Evander Kane	SJS	75	268

SHOOTING PERCENTAGE

RK	PLAYER	TEAM	GP	G	S	S %
1	Leon Draisaitl	EDM	81	49	228	21.5
	Brayden Point	TBL	79	41	191	21.5
3	David Perron	STL	57	23	112	20.5
4	Joe Pavelski	SJS	74	38	186	20.4
5	Tomas Hertl	SJS	76	35	176	19.9
6	Elias Pettersson *	VAN	71	28	144	19.4
7	Steven Stamkos	TBL	82	45	234	19.2
8	Mark Scheifele	WPG	81	37	196	18.9
9	Alex DeBrincat	CHI	82	41	220	18.6
10	Cody Eakin	VGK	78	22	120	18.3
11	Casey Cizikas	NYI	73	20	111	18.0
	Matt Duchene	CBJ	73	31	172	18.0
13	Alex Chiasson	EDM	73	22	123	17.9
14	Tyler Johnson	TBL	80	29	163	17.8
15	Joe Thornton	SJS	72	16	90	17.8

INDIVIDUAL ROOKIE LEADERS

2018-19 NHL ROOKIE LEADERS

INDIVIDUAL SCORING LEADERS

RK	PLAYER	TEAM	GP	TOI/G	G	Α	PTS	+/-	PIM	PP	SHG	GW	<u> </u>	<u>S%</u>
1	Elias Pettersson	VAN	71	18:13	28	38	66	3	12	10	0	7	144	19.4
2	Brady Tkachuk	OTT	71	16:01	22	23	45	-10	75	4	0	3	214	10.3
3	Rasmus Dahlin	BUF	82	21:09	9	35	44	-13	34	5	0	4	177	5.1
4	Andreas Johnsson	TOR	73	13:40	20	23	43	14	32	3	0	3	130	15.4
5	Colin White	OTT	71	16:11	14	27	41	-24	24	5	0	2	123	11.4
6	Anthony Cirelli	TBL	82	14:50	19	20	39	25	34	0	5	5	123	15.4
7	Andrei Švechnikov	CAR	82	14:38	20	17	37	0	62	0	0	3	189	10.6
8	Dominik Kahun	CHI	82	14:09	13	24	37	10	6	1	0	2	137	9.5
9	Jesperi Kotkaniemi	MTL	79	13:44	11	23	34	1	26	1	0	2	134	8.2
10	Oskar Lindblom	PHI	81	13:44	17	16	33	-9	20	2	0	2	162	10.5
11	Miro Heiskanen	DAL	82	23:06	12	21	33	-14	16	2	0	4	182	6.6
12	Robert Thomas	STL	70	13:04	9	24	33	-2	14	3	0	0	80	11.3
13	Mathieu Joseph	TBL	70	11:21	13	13	26	5	26	0	0	1	95	13.7
14	Casey Mittelstadt	BUF	77	13:27	12	13	25	-19	10	3	0	1	118	10.2
15	Ryan Donato	MIN	56	13:41	10	15	25	-15	6	3	0	1	139	7.2
16	Marcus Pettersson	PIT	84	16:40	2	23	25	17	66	1	0	0	87	2.3
17	Jordan Greenway	MIN	81	13:37	12	12	24	-12	29	0	0	0	109	11.0
18	Filip Chytil	NYR	75	13:47	11	12	23	-22	8	3	0	2	133	8.3
19	Brett Howden	NYR	66	14:56	6	17	23	-16	14	0	0	1	74	8.1
20	Filip Hronek	DET	46	19:57	5	18	23	-10	30	1	0	0	73	6.8

GOALS

RK	PLAYER	TEAM	GP	G
1	Elias Pettersson	VAN	71	28
2	Brady Tkachuk	OTT	71	22
3	Andreas Johnsson	TOR	73	20
	Andrei Svechnikov	CAR	82	20
5	Anthony Cirelli	TBL	82	19
6	Oskar Lindblom	PHI	81	17
7	Colin White	OTT	71	14
8	Dominik Kahun	CHI	82	13
	Mathieu Joseph	TBL	70	13
	Conor Garland	ARI	47	13
11	Five Players			12

ASSISTS

RK	PLAYER	TEAM	GP	Α
1	Elias Pettersson	VAN	71	38
2	Rasmus Dahlin	BUF	82	35
3	Colin White	OTT	71	27
4	Dominik Kahun	CHI	82	24
	Robert Thomas	STL	70	24
6	Brady Tkachuk	OTT	71	23
	Andreas Johnsson	TOR	73	23
	Jesperi Kotkaniemi	MTL	79	23
	Marcus Pettersson	PIT	84	23
10	Miro Heiskanen	DAL	82	21
11	Anthony Cirelli	TBL	82	20
12	Filip Hronek	DET	46	18
13	Three Players	CAR	82	17

+/- RATING

RK	PLAYER	TEAM	GP	+/-
1	Anthony Cirelli	TBL	82	25
	Erik Cernak	TBL	58	25
3	Marcus Pettersson	PIT	84	17
	Rasmus Andersson	CGY	79	17
5	Andreas Johnsson	TOR	73	14
6	Zach Aston-Reese	PIT	43	12
7	Andrew Mangiapane	CGY	44	11
8	Dominik Kahun	CHI	82	10
9	Carl Dahlstrom	CHI	38	9
	Mason Appleton	WPG	36	9
11	Troy Terry	ANA	32	8
12	Devon Toews	NYI	48	7
	Radim Simek	SJS	41	7
	Teddy Blueger	PIT	28	7

POWER PLAY GOALS

RK	PLAYER	TEAM	GP	PPG
1	Elias Pettersson	VAN	71	10
2	Rasmus Dahlin	BUF	82	5
	Colin White	OTT	71	5
4	Brady Tkachuk	OTT	71	4
	Dennis Cholowski	DET	52	4
	Maxime Lajoie	OTT	56	4
	Conor Garland	ARI	47	4
	Michael Rasmussen	DET	62	4

POWER PLAY ASSISTS

RK	PLAYER	TEAM	GP	PPA
1	Rasmus Dahlin	BUF	82	15
2	Elias Pettersson	VAN	71	12
3	Casey Mittelstadt	BUF	77	7
4	Brady Tkachuk	OTT	71	6
	Miro Heiskanen	DAL	82	6
6	Dennis Cholowski	DET	52	5
	Ryan Donato	MIN	56	5
	Andrei Svechnikov	CAR	82	5

POWER PLAY POINTS

RK	PLAYER	TEAM	GP	PPP
1	Elias Pettersson	VAN	71	22
2	Rasmus Dahlin	BUF	82	20
3	Brady Tkachuk	OTT	71	10
	Casey Mittelstadt	BUF	77	10
5	Dennis Cholowski	DET	52	9
6	Colin White	OTT	71	8
	Maxime Lajoie	OTT	56	8
	Ryan Donato	MIN	56	8
	Miro Heiskanen	DAL	82	8
10	Robert Thomas	STL	70	7
	Filip Chytil	NYR	75	7
	Henrik Borgstrom	FLA	50	7

SHORTHANDED GOALS

RK	PLAYER	TEAM	GP	SHG
1	Anthony Cirelli	TBL	82	5
2	Ten Plavers			1

SHORTHANDED ASSISTS

RK	PLAYER	TEAM	GP	SHA
1	Teddy Blueger	PIT	28	2
	Mathieu Joseph	TBL	70	2
3	Six Plavers			1

SHORTHANDED POINTS

RK	PLAYER	TEAM	GP	SHP
1	Anthony Cirelli	TBL	82	6
2	Teddy Blueger	PIT	28	3
3	Mathieu Joseph	TBL	70	2

GAME-WINNING GOALS

RK	PLAYER	TEAM	GP	
1	Elias Pettersson	VAN	71	
2	Anthony Cirelli	TBL	82	
3	Miro Heiskanen	DAL	82	4
	Rasmus Dahlin	BUF	82	4
5	Five Players			

SHOTS

RK	PLAYER	TEAM	GP	S
1	Brady Tkachuk	OTT	71	214
2	Andrei Svechnikov	CAR	82	189
3	Miro Heiskanen	DAL	82	182
4	Rasmus Dahlin	BUF	82	177
5	Oskar Lindblom	PHI	81	162

SHOOTING PERCENTAGE

RK	PLAYER	TEAM	GP	G	S	S%
1	Elias Pettersson	VAN	71	28	144	19.4
2	Anthony Cirelli	TBL	82	19	123	15.4
	Andreas Johnsson			20	130	15.4
4	Mathieu Joseph	TBL	70	13	95	13.7
5	Colin White	OTT	71	14	123	11.4

GOALTENDING LEADERS

GOALS-AGAINST AVERAGE +

RK	PLAYER	TEAM	GP	MIN	GA	GAA	W	L	OT
1	Jordan Binnington *	STL	32	1,876:25	59	1.89	24	5	1
2	Ben Bishop	DAL	46	2,637:18	87	1.98	27	15	2
3	Robin Lehner	NYI	46	2,615:49	93	2.13	25	13	5
4	Thomas Greiss	NYI	43	2,293:42	87	2.28	23	14	2
5	Jack Campbell	LAK	31	1,592:46	61	2.30	10	14	1
6	Darcy Kuemper	ARI	55	3,251:15	126	2.33	27	20	8
7	Jaroslav Halak	BOS	40	2,308:07	90	2.34	22	11	4
8	Petr Mrazek	CAR	40	2,386:51	95	2.39	23	14	3
9	Andrei Vasilevskiy	TBL	53	3,203:45	128	2.40	39	10	4
10	Pekka Rinne	NSH	56	3,219:44	130	2.42	30	19	4
11	Tuukka Rask	BOS	46	2,635:09	109	2.48	27	13	5
12	Carey Price	MTL	66	3,880:15	161	2.49	35	24	6
13	Marc-Andre Fleury	VGK	61	3,635:08	152	2.51	35	21	5
14	Devan Dubnyk	MIN	67	3,855:16	163	2.54	31	28	6
15	Anton Khudobin	DAL	41	2,219:30	95	2.57	16	17	5

WINS

RK	PLAYER	TEAM	GP	MIN	w	L	ОТ
1	Andrei Vasilevskiy	TBL	53	3,203:45	39	10	4
2	Sergei Bobrovsky	CBJ	62	3,556:40	37	24	1
3	Martin Jones	SJS	62	3,597:13	36	19	5
	Frederik Andersen	TOR	60	3,510:15	36	16	7
5	Carey Price	MTL	66	3,880:15	35	24	6
	Marc-Andre Fleury	VGK	61	3,635:08	35	21	5
7	Connor Hellebuyck	WPG	63	3,704:06	34	23	3
8	Braden Holtby	WSH	59	3,406:34	32	19	5
9	Devan Dubnyk	MIN	67	3,855:16	31	28	6
10	Pekka Rinne	NSH	56	3,219:44	30	19	4
11	Matt Murray	PIT	50	2,880:14	29	14	6
12	Jacob Markstrom	VAN	60	3,599:01	28	23	9
13	David Rittich	CGY	45	2,503:20	27	9	5
	Ben Bishop	DAL	46	2,637:18	27	15	2
	Darcy Kuemper	ARI	55	3,251:15	27	20	8
	Tuukka Rask	BOS	46	2,635:09	27	13	5

SAVE PERCENTAGE +

RK	PLAYER	TEAM	GP	MIN	GA	SA	SV%	W	L	OT
1	Ben Bishop	DAL	46	2,637:18	87	1,323	.934	27	15	2
2	Robin Lehner	NYI	46	2,615:49	93	1,323	.930	25	13	5
3	Jack Campbell	LAK	31	1,592:46	61	845	.928	10	14	1
4	Jordan Binnington *	STL	32	1,876:25	59	807	.927	24	5	1
	Thomas Greiss	NYI	43	2,293:42	87	1,185	.927	23	14	2
6	Andrei Vasilevskiy	TBL	53	3,203:45	128	1,713	.925	39	10	4
	Darcy Kuemper	ARI	55	3,251:15	126	1,677	.925	27	20	8
	Laurent Brossoit	WPG	21	1,165:17	49	652	.925	13	6	2
9	Anton Khudobin	DAL	41	2,219:30	95	1,232	.923	16	17	5
10	Jaroslav Halak	BOS	40	2,308:07	90	1,158	.922	22	11	4
11	Pekka Rinne	NSH	56	3,219:44	130	1,581	.918	30	19	4
	Carey Price	MTL	66	3,880:15	161	1,952	.918	35	24	6
13	Frederik Andersen	TOR	60	3,510:15	162	1,958	.917	36	16	7
	Carter Hart	PHI	31	1,716:55	81	976	.917	16	13	1
	Philipp Grubauer	COL	37	2,020:44	89	1,071	.917	18	9	5
	John Gibson	ANA	58	3,233:02	153	1,838	.917	26	22	8

SHUTOUTS

RK	PLAYER	TEAM	GP	MIN	SO	SA	W	L	OT
1	Sergei Bobrovsky	CBJ	62	3,556:40	9	1,756	37	24	1
2	Marc-Andre Fleury	VGK	61	3,635:08	8	1,745	35	21	5
3	Ben Bishop	DAL	46	2,637:18	7	1,323	27	15	2
4	Andrei Vasilevskiy	TBL	53	3,203:45	6	1,713	39	10	4
	Robin Lehner	NYI	46	2,615:49	6	1,323	25	13	5
6	Darcy Kuemper	ARI	55	3,251:15	5	1,677	27	20	8
	Jaroslav Halak	BOS	40	2,308:07	5	1,158	22	11	4
	Thomas Greiss	NYI	43	2,293:42	5	1,185	23	14	2
	Jordan Binnington *	STL	32	1,876:25	5	807	24	5	1
10	Carey Price	MTL	66	3,880:15	4	1,952	35	24	6

*= Rookie + Minimum 25 Games Played

NHL TEAM RANKINGS

GO	ALS F	OR		G	OALS A	AGAIN:	ST	PE	NALTY	MIN	UTES
RK	TEAM	TOTAL	GF/G	RK	TEAM	TOTAL	GA/G	RAN	K TEAM	TOTAL	PIM/GP
1	TBL	319	3.89	1	NYI	191	2.33	1	TOR	503	6.1
2	SJS	289	3.52	2	DAL	200	2.44	2	CBJ	512	6.2
	CGY	289	3.52	3	BOS	212	2.59	3	BUF	570	7.0
4	TOR	286	3.49		NSH	212	2.59	4	ARI	579	7.1
5	WSH	274	3.34	5	STL	220	2.68	5	VBK	583	7.1
6	PIT	271	3.30		ARI	220	2.68	6	CHI	600	7.3
7	WPG	270	3.29	7	TBL	221	2.70	7	CAR	618	7.5
8	CHI	267	3.26		CAR	221	2.70	8	STL	623	7.6
9	FLA	264	3.22	9	CGY	223	2.72	9	DAL	631	7.7
10	COL	258	3.15	10	VGK	228	2.78	10	NYI	644	7.9
11	BOS	257	3.13	11	CBJ	231	2.82	11	DET	649	7.9
12	CBJ	256	3.12	12	MIN	233	2.84	12	MIN	656	8.0
13	VGK	246	3.00	13	MON	236	2.88	13	LAK	663	8.1
	MTL	246	3.00	14	PIT	238	2.90	14	PIT	675	8.2
15	STL	244	2.98	15	WIN	243	2.96	15	MTL	682	8.3
16	CAR	243	2.96	16	COL	244	2.98	16	NSH	686	8.4
17	OTT	242	2.95	17	WAS	248	3.02	17	FLA	688	8.4
18	PHI	241	2.94		VAN	248	3.02	18	OTT	693	8.5
19	NSH	236	2.88		ANA	248	3.02	19	CGY	695	8.5
20	EDM	229	2.79	20	TOR	249	3.04	20	VAN	721	8.8
21	DET	224	2.73	21	SJS	258	3.15	21	WSH	730	8.9
22	NYI	223	2.72	22	LAK	259	3.16	22	PHI	731	8.9
23	BUF	221	2.70	23	NYR	267	3.26	23	ANA	736	9.0
	NYR	221	2.70	24	BUF	268	3.27	24	NJD	745	9.1
25	NJD	219	2.67	25	EDM	271	3.30	25	SJS	749	9.1
	VAN	219	2.67		NJD	271	3.30	26	EDM	754	9.2
27	MIN	210	2.56	27	DET	272	3.32	27	WPG	759	9.3
28	ARI	209	2.55	28	FLA	273	3.33	28	COL	772	9.4
29	DAL	209	2.55	29	PHI	280	3.41	29	TBL	779	9.5
30	LAK	199	2.43	30	CHI	291	3.55	30	BOS	797	9.7
31	ANA	196	2.39	31	OTT	301	3.67	31	NYR	854	10.4

PO	WER I	PLAY	7		PEN	IALT	/ KIL	.L		SH G	iF		SH G	iΑ	
RANK	TEAM	ADV	PPGF	%	RANK	TEAM	ADV	PPGF	%	RANK	TEAM	SHGF	RANK	TEAM	SHGA
1	TBL	262	74	28.2	1	TBL	267	40	85.0	1	CGY	18	1	NYI	1
2	FLA	269	72	26.8		CBJ	200	30	85.0	2	ARI	16	2	DAL	2
3	BOS	251	65	25.9		ARI	226	34	85.0	3	PIT	12		VGK	2
4	WPG	250	62	24.8	4	NJD	255	40	84.3		TBL	12	4	TBL	3
5	PIT	228	56	24.6	5	DAL	238	41	82.8	5	VGK	11	5	NYR	4
6	SJS	241	57	23.6	6	NSH	251	45	82.1	6	NJD	10		MTL	4
7	COL	286	63	22.0	7	MIN	240	44	81.7		EDM	10		MIN	4
8	TOR	211	46	21.8	8	CAR	239	44	81.6		WPG	10	8	WSH	5
9	EDM	222	47	21.2	9	STL	232	43	81.5	9	COL	9		COL	5
10	STL	237	50	21.1	10	FLA	230	43	81.3		SJS	9	10	CBJ	6
11	DAL	214	45	21.0	11	VAN	254	48	81.1	11	CAR	8	11	CHI	7
12	WSH	236	49	20.8	12	BUF	215	41	80.9		NSH	8		DET	7
13	OTT	226	46	20.4		MTL	241	46	80.9		CBJ	8		STL	7
14	MIN	241	49	20.3		VGK	230	44	80.9	14	NYR	7		CGY	7
15	CHI	238	48	20.2	15	SJS	234	45	80.8		BOS	7		EDM	7
16	BUF	236	46	19.5	16	BOS	244	49	79.9		DET	7		WPG	7
17	NYR	227	44	19.4		NYI	219	44	79.9		VAN	7	17	OTT	8
18	CGY	275	53	19.3		TOR	204	41	79.9	18	NYI	6		CAR	8
19	DET	216	39	18.1	19	PIT	222	45	79.7		CHI	6		NSH	8
20	CAR	247	44	17.8		ANA	271	55	79.7	20	MTL	5		VAN	8
21	NJD	254	45	17.7		CGY	246	50	79.7		TOR	5	21	BUF	9
22	VAN	251	43	17.1	22	OTT	216	45	79.2		WSH	5		TOR	9
	PHI	234	40	17.1	23	WPG	249	52	79.1		STL	5		SJS	9
24	ANA	212	36	17.0	24	WSH	261	55	78.9		ANA	5		ARI	9
25	VGK	232	39	16.8	25	COL	272	58	78.7		MIN	5	25	NJD	10
26	ARI	257	42	16.3	26	PHI	237	51	78.5	26	PHI	4		ANA	10
27	LAK	221	35	15.8	27	NYR	266	58	78.2		OTT	4	27	PHI	11
28	CBJ	221	34	15.4	28	DET	245	56	77.1		DAL	4	28	FLA	13
29	NYI	227	33	14.5	29	LAK	230	54	76.5		LAK	4		LAK	13
30	MTL	234	31	13.2	30	EDM	246	62	74.8	30	BUF	3	30	PIT	15
31	NSH	255	33	12.9	31	CHI	231	63	72.7		FLA	3		BOS	15



TEAM NOTES

COLUMBUS BLUE JACKETS COMPLETE 18TH NHL SEASON: The Columbus Blue Jackets completed their 18th season in the National Hockey League with a 47-31-4 record (98 pts.), finishing fifth in the Metropolitan Division, eighth in the Eastern Conference and 13th overall in the NHL... The 2018-19 season was the second-best regular season in club history, trailing only 2016-17 (50-24-8, 108 pts.)... The Blue Jackets have posted 42 or more wins five times in club history with each coming in the past six seasons... Columbus had a pair of five-game winning streaks from Dec. 17-27 (VGK, NJD, at PHI, at NJD, at NYR), which was part of a seven-game regulation unbeaten streak (6-0-1) from Dec. 13-27, and Mar. 24-31 (at VAN, NYI, MTL, at NSH, at BUF)... The club finished the season with a 7-1-0 mark in its final eight games.

BLUE JACKETS MAKE THIRD-STRAIGHT APPEARANCE IN STANLEY CUP PLAYOFFS: For the first time in franchise history, the Blue Jackets qualified for the Stanley Cup Playoffs in three consecutive seasons... Columbus is one of just seven teams to earn a playoff berth in each of the past three seasons (PIT-13, WSH-5, NSH-5, SJS-4, TOR-3, BOS-3)... The Blue Jackets clinched a spot in this year's playoffs with a 3-2 shootout win at the NY Rangers in Game 81 on Apr. 5... It was the fifth time in club history, and fourth in the past six seasons, that the franchise competed for the Stanley Cup.

Most Wins in the NHL since the start of the 2016-17 season

1. Tampa Bay Lightning	158	Nashville Predators	141
2. Washington Capitals	153	7. Winnipeg Jets	139
3. Boston Bruins	143	8. San Jose Sharks	137
4. COLUMBUS BLUE JACKETS	142	9. Toronto Maple Leafs	135
5. Pittsburgh Penguins	141	St. Louis Blues	135

PLAYOFF FIRSTS: The Jackets advanced past the first round of the playoffs for the first time in franchise history after sweeping the Presidents' Trophy winners, Tampa Bay Lightning, 4-0 with a series-clinching 7-3 Game Four win against Tampa Bay... It marked the fourth time in NHL history, and the first time in the first round, that a team swept the best team in a playoff series... The Lightning had won 62 games and collected 128 points during the regular season, tied for the fourth-best record in a single season in NHL history... CBJ advanced to the Eastern Conference Semifinals and grabbed a 2-1 series over the Boston Bruins before ultimately falling in six games... LW Artemi Panarin led the Blue Jackets in playoff scoring with 5-6-11 in 10 games, C Matt Duchene added 5-5-10 in 10 outings and D Seth Jones had 3-6-9 in 10 appearances. G Sergei Bobrovsky finished with a 6-4 record, 2.41 GAA and .925 SV%.

BLUE JACKETS AT HOME: The Blue Jackets went 22-17-2 (46 pts.) at Nationwide Arena, scoring 133 goals (3.24 per game) and allowing 124 goals (3.02) in 41 games... The club went 7-4-0 in its last 11 games on home ice, including a season-high five consecutive wins from Mar. 9-28 (PIT, BOS, CAR, NYI, MTL)... In 18 seasons, Columbus is 359-279-83 in 721 home games.

COLUMBUS ON THE ROAD: Columbus went 25-14-2 (52 pts.) on the road, scoring 123 goals (3.00 per game) and allowing 107 goals (2.61) in 41 games... The 25 road wins and 52 road points were the most in club history (23-15-3, 49 pts. in 2014-15; 22-12-7, 51 pts. in 2016-17)... Columbus owned the second-best road record in the NHL (Tampa Bay – 30-9-2, 60 pts.)... The Jackets won a season-best five consecutive road games from Mar. 24-Apr. 6 (at VAN, at NSH, at BUF, at NYR, at OTT) to finish the campaign and four-straight from Dec. 6-27 (at PHI, at PHI, at NJD, at NYR) and Feb. 5-16 (at COL, at ARI, at VGK, at CHI)... Outside an 0-4-1 stretch from Mar. 7-21 (at PIT, at NYI, at BOS, at CGY, at EDM), the Jackets dropped consecutive road games in regulation just twice on Nov. 19 (at TOR) and Nov. 24 (at PIT), as well as Jan. 19 (at MIN) and Jan. 31 (at WPG)... In 18 NHL seasons, Columbus is 268-371-82 in 721 road games.

GOALS FOR/GOALS AGAINST: Goals For: The Blue Jackets scored 256 goals in 82 games (not including SO goals) to average 3.12 goals per game (12th in NHL)... The club's 256 goals were the most in club history, surpassing the previous record of 247 in 2016-17... The Jackets scored four or more goals 38 times, including 17 games with at least five goals... The club scored a season-high seven goals five times (7-4 win on Oct. 25 at STL; 7-3 win on Nov. 15 vs. FLA; 7-5 win on Nov. 26 at DET; 7-5 win on Jan. 13 vs. NYR; 7-4 win on Mar. 12 vs. BOS)... Goals Against: The Blue Jackets allowed 231 goals in 82 games, averaging 2.82 goals-against per game (11th fewest in NHL)... The club surrendered two goals or fewer in 34 games (30-2-2), allowing two goals 14 times and one goal 11 times with nine shutouts... Over the final 32 games beginning Feb. 1, Columbus allowed 77 goals (2.41 per game), which was tied with Tampa Bay for the fifth-fewest in the NHL during that span (STL-72, DAL-72, NYI-73, CAR-74).

ON THE POWER PLAY: Columbus converted 34-of-221 power play opportunities (15.4 percent), which ranked 28th in the NHL... The club was 17-of-113 at home (15.0 pct./26th-T in NHL) and 17-of-108 on the road (15.7 pct./26th-T in NHL)... Columbus scored a power play goal in 29-of-82 games and was 20-8-1 in those contests... LW Artemi Panarin led the club in PP scoring with 6-12-18, while RW Cam Atkinson topped the club in PP goals with 8-6-14... D Zach Werenski added 2-13-15, while D Seth Jones chipped in 0-10-10.

PENALTY KILLING: The Blue Jackets killed off 170-of-200 opponent power plays (85.0 pct.), which tied Tampa Bay and Arizona for the NHL lead and was the third-best mark in club history (349-of-409/85.3 pct. in 2002-03 and 287-of-337/85.2 pct. in 2003-04)... The 30 power play goals-against were the fewest in the NHL in 2018-19... The club stopped 79-of-93 attempts at home (84.9 pct./5th in NHL) and 91-of-107 attempts on the road (85.0 pct./3rd in NHL)... The club posted a 35-21-3 record when not allowing a PP goal and was 12-10-1 when scored on... Columbus killed off 86-of-94 opponent power plays (91.5 pct.) over its final 44 games (since Dec. 31).

SHORTHANDED SCORING: The Blue Jackets scored eight shorthanded goals, which ranked 11th-T in the NHL... Columbus scored six shorthanded goals at home (7th-T in NHL) and two shorthanded goals on the road (22nd-T in NHL)... RW Cam Atkinson led the club in SH scoring with 4-0-4, followed by RW Josh Anderson (2-1-3), C Alexander Wennberg (1-2-3), D Seth Jones (0-3-3), C Boone Jenner (1-0-1) and C Brandon Dubinsky (0-1-1)... The club allowed six shorthanded goals (10th-T in NHL), including two at home (9th-T in NHL) and four on the road (15th-T in NHL).

Goals Against in Italics

Date	Opponent	Goal Scorer	Assists	Goalie	Per.	Time	Result
Oct. 30	vs. Detroit	Dylan Larkin	Helm	Joonas Korpisalo	9:30	1st	3-5, L
Nov. 1	at San Jose	Josh Anderson	Unassisted	Empty Net	18:59	3rd	4-1, W
Nov. 3	at Los Angeles	Anze Kopitar	Brown, Doughty	Sergei Bobrovsky	7:44	3rd	1-4, L
Nov. 3	at Los Angeles	Dustin Brown (penalty	shot)	Sergei Bobrovsky	8:43	3rd	1-4, L
Nov. 10	vs. NY Rangers	Alexander Wennberg	Jones	Alexandar Georgiev	16:03	2nd	4-5, SOL
Nov. 15	vs. Florida	Cam Atkinson	Wennberg	Roberto Luongo	0:28	2nd	7-3, W
Nov. 23	vs. Toronto	Cam Atkinson	Wennberg	Frederik Andersen	16:14	2nd	4-1, W
Feb. 9	at Vegas	Jon Merrill	Karlsson, Smith	Sergei Bobrovsky	17:49	1st	4-3, W
Feb. 22	at Ottawa	Cam Atkinson	Dubinsky, Jones	Craig Anderson	6:45	3rd	3-0, W
Mar. 9	vs. Pittsburgh	Cam Atkinson	Unassisted	Matt Murray	2:17	2nd	4-1, W
Mar. 12	vs. Boston	Patrice Bergeron	Marchand	Sergei Bobrovsky	4:00	1st	7-4, W
Mar. 12	vs. Boston	Boone Jenner	Anderson	Tuukka Rask	19:54	1st	7-4 W
Mar. 15	vs. Carolina	Josh Anderson	Jones	Empty Net	17:21	3rd	3-0, W
Mar. 30	at Nashville	Viktor Arvidsson	Unassisted	Sergei Bobrovsky	8:50	1st	5-2, W

IN THE PENALTY BOX: The Blue Jackets accumulated 233 penalties and 512 penalty minutes in 82 games, averaging 6.2 PIM per game (2nd-fewest in the NHL behind Toronto, 503 PIM/6.1)... The 512 PIM were the fewest in club history (565 in 2017-18)... Columbus racked up a season-high 25 penalty minutes on Dec. 22 at Philadelphia... Columbus was not penalized in three games (Nov. 19 at TOR, Apr. 5 at NYR, Apr. 6 at OTT)... C Pierre-Luc Dubois led the club with 64 PIM, while RW Josh Anderson was second with 60 PIM.

ATTENDANCE REPORT: Columbus drew 682,984 fans to 41 home games at Nationwide Arena (18,144), averaging 16,658 per game with 15 sellouts... The 15 sellouts rank fifth in club history, were the most since the 2003-04 season (16) and included two crowds in excess of 19,000... The Mar. 9 game vs. Pittsburgh drew a crowd of 19,146, which was the largest of the season and sixth-largest for a regular season game at Nationwide Arena in club history... In 720 regular season games at Nationwide Arena since 2000, the Blue Jackets have averaged 15,958 fans per game (11,489,982 total), which is 88 percent of capacity... There have been 198 sellouts.

CBJ VS. EASTERN/WESTERN CONFERENCE: The Blue Jackets posted a 31-19-2 record in games played against Eastern Conference opponents... The club was 18-9-1 within the Metropolitan Division and went 13-10-1 vs. the Atlantic Division... In 507 games all-time vs. the Eastern Conference, Columbus is 253-199-55... The Blue Jackets also posted a 16-12-2 mark vs. Western Conference teams, including an 9-5-0 record vs. Central Division clubs and a 7-7-2 mark vs. the Pacific Division... In 935 contests all-time vs. the Western Conference, the Blue Jackets are 374-451-110.

BACK-TO-BACKS: The Blue Jackets played 16 back-to-back sets during the 2018-19 season and posted an overall record of 17-12-3 with a 10-6-0 mark in first games and 7-6-3 in second games... The club swept five of their back-to-back sets: Dec. 22 at Philadelphia (4-3) and Dec. 23 at New Jersey (3-0); Jan. 12 at Washington (2-1 OT) and Jan. 13 vs. NY Rangers (7-5); Feb. 22 at Ottawa (3-0) and Feb. 23 vs. San Jose (4-0); Mar. 30 at Nashville (5-2) and Mar. 31 at Buffalo (4-0); Apr. 5 at NY Rangers (3-2 SO) and Apr. 6 at Ottawa (6-2)... The club dropped all four points in three sets: Jan. 18 vs. Montreal (1-4) and Jan. 19 at Minnesota (1-2); Feb. 18 vs. Tampa Bay (1-5) and Feb. 19 at Montreal (2-3); Mar. 2 vs. Edmonton (0-4) and Mar. 3 vs. Winnipeg (2-5).

MISCELLANEOUS NEWS & NOTES: Columbus went 23-11-1 after a loss this season... The Blue Jackets are 193-12-14 in their last 219 games when taking a lead into the third period, including a 32-2-0 mark in 2018-19... The Jackets averaged 31.6 shots on goal per game (16th-T in NHL), which ranked second in club history (33.7 in 2017-18), and allowed 29.5 shots-against (6th-T in NHL)... Columbus won 50.2 percent of its faceoffs taken (16th in NHL) and was the NHL's third-best in the category from Feb. 1 through the end of the season at 52.4 percent... The club racked up 1,741 hits (21.2/22nd in NHL), 1,076 blocked shots (13.1/27th in NHL), 620 takeaways (16th in NHL) and 605 giveaways (4th in NHL)... Columbus scored 187 goals at 5-on-5 (7th in NHL) and allowed 170 goals-against at 5-on-5 (18th in NHL)... The Blue Jackets lineup featured seven players who scored 20 or more goals during the season (Atkinson-41, Duchene-31, Panarin-28, Anderson-27, Dubois-27, Dzingel-26, Bjorkstrand-23), which was tied for the most in the NHL (Toronto and Washington).

OVERTIME REPORT

Columbus went 8-3 in games decided in overtime (10-3-1 including shootouts)... The club was 3-1 at home (3-1-1 including shootouts) and 5-0 on the road (7-2-0 including shootouts)... LW Artemi Panarin led the club in OT scoring with 4-3-7, followed by D Seth Jones (3-3-6), C Pierre-Luc Dubois (1-2-3), RW Cam Atkinson (0-2-2), LW Nick Foligno (0-1-1) and D Markus Nutivaara (0-1-1).

\sim	/FRT	VA/I NI	

Date	Opponent	GWG	Assist(s)	Opp. Goaltender	Time	Score
Oct. 4, 2018	at Detroit	Artemi Panarin	Foligno, Nutivaara	Jimmy Howard	2:11	3-2, W
Oct. 27, 2018	vs. Buffalo	Artemi Panarin	Dubois	Linus Ullmark	0:31	5-4, W
Dec. 6, 2018	at Philadelphia	Seth Jones	Atkinson	Anthony Stolarz	0:10	4-3, W
Dec. 27, 2018	at NY Rangers	Pierre-Luc Dubois	Panarin, Jones	Henrik Lundqvist	0:31	4-3, W
Jan. 5, 2019	at Florida	Seth Jones	Dubois, Panarin	James Reimer	0:18	4-3, W
Jan. 10, 2019	vs. Nashville	Artemi Panarin (PP)	Jones, Atkinson	Pekka Rinne	1:22	4-3, W
Jan. 12, 2019	at Washington	Artemi Panarin (PP)	Jones	Pheonix Copley	3:30	2-1, W
Feb. 28, 2019	vs. Philadelphia	Seth Jones	Panarin	Brian Elliott	4:27	4-3, W
OVERTIME LOSSES – 3						
Date	Opponent	GWG	Assist(s)	CBJ Goaltender	Time	Score
Nov. 4, 2018	at Anaheim	Cam Fowler	Henrique, Silfverberg	Joonas Korpisalo	0:36	2-3. I

Daniel Sprong

Brad Marchand

SHOOTOUT REPORT

Dec. 15, 2018

Mar. 16, 2019

Columbus went 2-1 in shootouts in 2018-19, converting 5-of-9 attempts (55.5 pct./2nd in the NHL) and stopping 7-of-10 (70.0 pct./14th-T in the NHL)... The three shootouts were tied for the third-fewest in the NHL (OTT - 1; TOR - 2)... The Blue Jackets were 0-1 at home, converting 2-of-5 attempts (40.0 pct.) and stopping 2-of-5 attempts (40.0 pct.)... The Jackets were 2-0 on the road, converting 3-of-4 attempts (75.0 pct.) and stopping 5-of-5 opponent attempts (100 pct.).

Henrique

Bergeron

Sergei Bobrovsky

Joonas Korpisalo

1:19

3:30

1-2, L

1-2, L

SHOOTOUT RESULTS: (Bold indicates goal; Underline indicates deciding goal)

vs. Anaheim

at Boston

, 2019	vs. NY Rar at New Je	ngers ersey	13 , 9,	18, 91, 28			3, 22 , 23, 20, 18	13, <u>26</u>		Korpis Bobrov	salo vsky	Opp Goalie Georgiev Schneider Georgiev	Result 4-5, SOL 2-1, SOW 3-2, SOW
PLAYER		RD. 1	RD. 2	RD. 3	RD. 4	RD. 5	RD. 6	RD. 7	RD. 8	RD. 9	TOTAL	S PCT.	GWG
Pierre-Luc	Dubois			1-1							1-1	1.000	0
Cam Atkin	son	2-3									2-3	.667	1
Artemi Pai	narin		2-3								2-3	.667	1
Anthony D	Duclair				0-1						0-1	.000	0
Oliver Bjor	rkstrand					0-1					0-1	.000	0
PLAYER		RD. 1	RD. 2	RD. 3	RD. 4	RD. 5	RD. 6	RD. 7	RD. 8	RD. 9	TOTAL	SV PCT.	REC
Sergei Bor	vorsky	2-2	2-2	1-1							5-5	1.000	2-0
Joonas Ko	rpisalo	0-1	0-1	1-1	1-1	0-1					2-5	.400	0-1
	Pierre-Luc Cam Atkin Artemi Par Anthony D Oliver Bjor PLAYER Sergei Bor	0, 2018 vs. NY Rai , 2019 at New Je , 2019 at NY Rar PLAYER Pierre-Luc Dubois Cam Atkinson Artemi Panarin Anthony Duclair Oliver Bjorkstrand	, 2019 at New Jersey , 2019 at NY Rangers PLAYER RD. 1 Pierre-Luc Dubois Cam Atkinson 2-3 Artemi Panarin Anthony Duclair Oliver Bjorkstrand PLAYER RD. 1 Sergei Borvorsky 2-2	0, 2018 vs. NY Rangers at New Jersey, 2019 at New Jersey, 2019 at NY Rangers PLAYER RD. 1 RD. 2 Pierre-Luc Dubois Cam Atkinson 2-3 Artemi Panarin 2-3 Anthony Duclair Oliver Bjorkstrand PLAYER RD. 1 RD. 2 Sergei Borvorsky 2-2 2-2	0, 2018 vs. NY Rangers 2, 2019 at New Jersey 2, 2019 at NY Rangers 13, 9, 18, 91, 28 13, 9 14, 10 14,	0, 2018 vs. NY Rangers 13, 9, 18, 91, 28 13, 9 13, 9 1-1	0, 2018 vs. NY Rangers 13, 9, 18, 91, 28 9 , 2019 at New Jersey 13, 9 , 2019 at NY Rangers 13, 9 PLAYER RD. 1 RD. 2 RD. 3 RD. 4 RD. 5 Pierre-Luc Dubois 1-1	0, 2018 vs. NY Rangers 13, 9, 18, 91, 28 93, 22, 23, 20, 18 2019 at New Jersey 13, 9 20, 18 2019 at NY Rangers 13, 9 22, 93, 3 PLAYER RD. 1 RD. 2 RD. 3 RD. 4 RD. 5 RD. 6 Pierre-Luc Dubois 1-1 Cam Atkinson 2-3 2-3 Artemi Panarin 2-3 0-1 Anthony Duclair 0-1 0-1 Oliver Bjorkstrand 0-1 0-1 PLAYER RD. 1 RD. 2 RD. 3 RD. 4 RD. 5 RD. 6 Sergei Borvorsky 2-2 2-2 1-1	0, 2018 vs. NY Rangers , 2019 at New Jersey , 2019 at NY Rangers , 2019 at NY Rangers , 2019 at NY Rangers 13, 9 20, 18 22, 93, 77 13, 9 2 22, 93, 77 PLAYER RD. 1 RD. 2 RD. 3 Pierre-Luc Dubois Cam Atkinson 2-3 Artemi Panarin Anthony Duclair Oliver Bjorkstrand 2-3 RD. 4 RD. 5 RD. 6 RD. 7 RD. 6 PLAYER RD. 1 RD. 2 RD. 3 RD. 4 RD. 5 RD. 6 RD. 7	13, 9, 18, 91, 28 20, 2019 at New Jersey 2019 at NY Rangers 20, 18 20, 2019 at NY Rangers 13, 9 13, 9 13, 9 20, 18 22, 93, 77 PLAYER RD. 1 RD. 2 RD. 3 RD. 4 RD. 5 RD. 6 RD. 7 RD. 8 Pierre-Luc Dubois Cam Atkinson 2-3 Artemi Panarin Anthony Duclair Oliver Bjorkstrand PLAYER RD. 1 RD. 2 RD. 3 RD. 4 RD. 5 RD. 6 RD. 7 RD. 8 RD. 8 RD. 1 RD. 2 RD. 3 RD. 4 RD. 5 RD. 6 RD. 7 RD. 8 RD. 1 RD. 2 RD. 3 RD. 4 RD. 5 RD. 6 RD. 7 RD. 8 RD. 8 RD. 1 RD. 2 RD. 3 RD. 4 RD. 5 RD. 6 RD. 7 RD. 8 RD. 8 RD. 8 RD. 93, 22, 23, 13, 26 20, 18 20, 18 21, 93 22, 93, 77	0, 2018 vs. NY Rangers , 2019 at New Jersey , 2019 at NY Rangers , 2019 at NY Rangers , 2019 at NY Rangers 13, 9 13, 9, 18, 91, 28	0, 2018 vs. NY Rangers , 2019 at New Jersey , 2019 at NY Rangers , 2019 at NY Rangers , 2019 at NY Rangers 13, 9 13, 9, 18, 91, 28	O, 2018 vs. NY Rangers , 2019 at New Jersey , 2019 at NY Rangers 13, 9, 18, 91, 28 , 20, 18

CBJ RECORD WHEN...

		2018-19 9	EASON		BL	UE JACKET	CAREER	
Player	Goal	Assist	Point	Multi-Point	Goal	Assist	Point	Multi-Point
Josh Anderson	20-5-0	13-5-0	28-9-0	6-1-0	44-13-2	30-12-1	65-22-3	12-3-0
Cam Atkinson	25-5-1	17-8-0	33-11-1	16-3-0	105-32-14	105-30-6	178-58-18	61-6-3
Oliver Bjorkstrand	13-9-0	11-1-0	22-10-0	3-0-0	26-14-0	33-11-2	53-24-2	13-3-0
Sergei Bobrovsky	0-0-0	0-0-0	0-0-0	0-0-0	0-0-0	6-2-0	6-2-0	0-0-0
Adam Clendening	0-0-0	0-0-0	0-0-0	0-0-0	0-0-0	0-0-0	0-0-0	0-0-0
Zac Dalpe	0-0-0	1-0-0	1-0-0	0-0-0	0-0-0	1-0-0	1-0-0	0-0-0
Brandon Dubinsky	4-2-0	6-1-1	7-3-1	3-0-0	48-15-5	90-26-14	117-41-16	36-0-4
Pierre-Luc Dubois	14-6-2	22-4-1	28-8-2	13-2-2	27-9-4	35-8-5	50-15-7	22-3-4
Matt Duchene	2-1-1	6-0-0	8-1-1	3-0-0	2-1-1	6-0-0	8-1-1	3-0-0
Anthony Duclair +	10-0-0	6-1-0	14-1-0	4-0-0	10-0-0	6-1-0	14-1-0	4-0-0
Ryan Dzingel	4-0-0	4-2-0	7-2-0	2-0-0	4-0-0	4-2-0	7-2-0	2-0-0
Nick Foligno	9-5-1	16-2-0	23-7-1	3-0-0	71-32-4	89-38-12	144-64-14	35-11-4
Markus Hannikainen	3-1-0	1-1-0	4-2-0	0-1-0	6-1-1	2-3-1	8-4-1	0-1-1
Scott Harrington	1-1-0	10-4-0	11-5-0	1-0-0	4-1-0	12-8-0	15-9-0	2-0-0
Boone Jenner	12-0-0	13-3-3	22-3-3	8-1-0	68-21-3	58-18-9	106-35-12	33-7-1
Seth Jones	6-2-0	22-8-2	28-10-2	1-2-2	26-7-3	71-24-7	89-30-9	20-7-4
Joonas Korpisalo	0-0-0	0-0-0	0-0-0	0-0-0	0-0-0	0-0-0	0-0-0	0-0-0
Dean Kukan	0-0-0	4-0-0	4-0-0	1-0-0	0-0-0	4-2-2	4-2-2	1-0-0
Adam McQuaid	1-0-0	1-0-0	2-0-0	0-0-0	1-0-0	1-0-0	2-0-0	0-0-0
Sonny Milano	1-0-0	0-0-0	1-0-0	0-0-0	8-4-1	7-0-2	15-4-3	1-1-0
Ryan Murray	1-0-0	15-6-0	16-6-0	4-2-0	10-3-0	58-19-1	65-22-1	10-2-0
Riley Nash	3-0-0	6-2-0	8-2-0	2-0-0	3-0-0	6-2-0	8-2-0	2-0-0
Markus Nutivaara	3-1-1	11-3-2	14-4-3	0-0-0	10-3-1	23-8-3	33-11-4	3-0-0
Artemi Panarin	20-4-0	28-10-1	37-13-1	20-5-0	34-10-3	54-17-5	70-26-6	34-5-5
David Savard	7-1-0	12-1-1	19-2-1	2-0-0	26-11-2	66-26-8	86-36-10	14-2-0
Lukas Sedlak	3-1-0	2-0-0	5-1-0	0-0-0	13-2-0	9-1-0	21-3-0	3-0-0
Alexandre Texier *	1-0-0	0-0-0	1-0-0	0-0-0	1-0-0	0-0-0	1-0-0	0-0-0
Alexander Wennberg	1-0-1	16-5-0	16-5-1	3-0-0	21-8-4	82-28-2	93-35-6	32-4-0
Zach Werenski	6-4-0	23-6-0	27-9-0	5-1-0	24-10-3	55-17-1	72-23-4	20-5-0

BLUE JACKETS MULTI-POINT GAMES

	GOALS				ASSISTS			POINTS	
	2	3+	TOTAL	2	3+	TOTAL	2	3+	TOTAL
Josh Anderson	2	0	2	0	1	1	5	2	7
Cam Atkinson	6	2	8	2	0	2	15	4	19
Oliver Bjorkstrand	1	0	1	1	0	1	2	1	3
Brandon Dubinsky	0	0	0	0	0	0	3	0	3
Pierre-Luc Dubois	5	0	5	5	1	5	12	5	17
Matt Duchene	0	0	0	2	0	2	3	0	3
Ryan Dzingel	0	0	0	2	0	2	1	1	2
Anthony Duclair +	1	0	1	1	0	1	4	0	4
Nick Foligno	2	0	2	0	0	0	2	1	3
Markus Hannikainen	0	0	0	1	0	1	1	0	1
Scott Harrington	0	0	0	1	0	1	1	0	1
Boone Jenner	2	1	3	3	0	3	8	1	9
Seth Jones	1	0	1	3	1	4	4	1	5
Dean Kukan	0	0	0	1	0	1	1	0	1
Ryan Murray	0	0	0	5	1	6	5	1	6
Riley Nash	0	0	0	1	0	1	2	0	2
Artemi Panarin	4	0	4	11	4	15	16	9	25
David Savard	0	0	0	2	0	2	2	0	2
Alexander Wennberg	0	0	0	2	0	2	3	0	3
Zach Werenski	1	0	1	2	1	3	5	1	6

⁺ Traded or Claimed Player * Rookie

BLUE JACKETS SCORING BY MONTH

PLAYER	ост.	NOV.	DEC.	JAN.	FEB.	MAR.	APR.	TOTAL
Josh Anderson	6-1-7, 11 GP	5-2-7, 14 GP	3-1-4, 14 GP	2-4-6, 11 GP	6-5-11, 13 GP	5-6-11, 16 GP	0-1-1, 3 GP	27-20-47, 82 GP
Cam Atkinson	6-5-11, 11 GP	10-5-15, 13 GP	8-8-16, 14 GP	4-4-8, 10 GP	7-2-9, 13 GP	6-3-9, 16 GP	0-1-1, 3 GP	41-28-69, 80 GP
Oliver Bjorkstrand	1-2-3, 11 GP	1-0-1, 9 GP	3-4-7, 14 GP	3-1-4, 11 GP	5-4-9, 13 GP	8-0-8, 16 GP	2-2-4, 3 GP	23-13-36, 77 GP
Sergei Bobrovsky	0-0-0, 7 GP	0-0-0, 10 GP	0-0-0, 12 GP	0-0-0, 7 GP	0-0-0, 11 GP	0-0-0, 13 GP	0-0-0, 2 GP	0-0-0, 60 GP
Gabriel Carlsson *	0-0-0, 1 GP	0-0-0, 0 GP	0-0-0, 0 GP	0-0-0, 0 GP	0-0-0, 0 GP	0-0-0, 0 GP	0-0-0, 0 GP	0-0-0, 1 GP
Adam Clendening	0-0-0, 4 GP	0-0-0, 0 GP	0-0-0, 0 GP	0-0-0, 0 GP	0-0-0, 0 GP	0-0-0, 0 GP	0-0-0, 0 GP	0-0-0, 4 GP
Zac Dalpe	0-0-0, 0 GP	0-1-1, 1 GP	0-0-0, 0 GP	0-0-0, 0 GP	0-0-0, 0 GP	0-0-0, 0 GP	0-0-0, 0 GP	0-1-1, 1 GP
Brandon Dubinsky	1-1-2, 2 GP	1-4-5, 13 GP	1-1-2, 14 GP	2-0-2, 7 GP	0-1-1, 6 GP	1-1-2, 16 GP	0-0-0, 3 GP	6-8-14, 61 GP
Pierre-Luc Dubois	4-4-8, 11 GP	8-8-16, 14 GP	4-8-12, 14 GP	2-7-9, 11 GP	5-4-9, 13 GP	2-3-5, 16 GP	2-0-2, 3 GP	27-34-61, 82 GP
Matt Duchene					1-2-3, 4 GP	2-6-8, 16 GP	1-0-1, 3 GP	4-8-12, 23 GP
Anthony Duclair +	4-2-6, 11 GP	4-2-6, 13 GP	0-0-0, 9 GP	2-1-3, 10 GP	1-3-4, 10 GP	0-0-0, 0 GP	0-0-0, 0 GP	11-8-19, 53 GP
Ryan Dzingel					0-2-2, 2 GP	3-6-9, 16 GP	1-0-1, 3 GP	4-8-12, 21 GP
Nick Foligno	3-4-7, 11 GP	3-5-8, 13 GP	4-1-5, 13 GP	3-2-5, 8 GP	2-0-2, 13 GP	2-4-6, 12 GP	0-2-2, 3 GP	17-18-35, 73 GP
Markus Hannikainen	0-2-2, 3 GP	3-1-4, 14 GP	1-0-1, 14 GP	0-0-0, 5 GP	0-0-0, 6 GP	0-0-0, 2 GP	0-0-0, 0 GP	4-3-7, 44 GP
Scott Harrington	0-4-4, 8 GP	1-2-3, 13 GP	0-4-4, 14 GP	0-1-1, 9 GP	1-4-5, 13 GP	0-0-0, 13 GP	0-0-0, 3 GP	2-15-17, 73 GP
Boone Jenner	3-0-3, 11 GP	2-8-10, 14 GP	1-3-4, 14 GP	3-1-4, 9 GP	2-7-9, 11 GP	5-3-8, 15 GP	0-0-0, 3 GP	16-22-38, 77 GP
Seth Jones	1-0-1, 4 GP	2-8-10, 14 GP	3-9-12, 14 GP	1-7-8, 11 GP	1-6-7, 13 GP	1-6-7, 16 GP	0-1-1, 3 GP	9-37-46, 75 GP
Joonas Korpisalo	0-0-0, 5 GP	0-0-0, 4 GP	0-0-0, 4 GP	0-0-0, 6 GP	0-0-0, 2 GP	0-0-0, 4 GP	0-0-0, 2 GP	0-0-0, 26 GP
Dean Kukan	0-0-0, 5 GP	0-0-0, 1 GP	0-0-0, 0 GP	0-0-0, 4 GP	0-3-3, 3 GP	0-2-2, 8 GP	0-0-0, 3 GP	0-5-5, 25 GP
Mark Letestu	0-0-0, 0 GP	0-0-0, 0 GP	0-0-0, 0 GP	0-0-0, 1 GP	0-0-0, 1 GP	0-0-0, 0 GP	0-0-0, 0 GP	0-0-0, 2 GP
Adam McQuaid					0-0-0, 2 GP	1-1-2, 12 GP	0-0-0, 0 GP	1-1-2, 14 GP
Sonny Milano	1-0-1, 8 GP	0-0-0, 0 GP	0-0-0, 0 GP	0-0-0, 0 GP	0-0-0, 0 GP	0-0-0, 0 GP	0-0-0, 0 GP	1-0-1, 8 GP
Ryan Murray	0-6-6, 11 GP	1-6-7, 14 GP	0-5-5, 14 GP	0-7-7, 10 GP	0-4-4, 7 GP	0-0-0, 0 GP	0-0-0, 0 GP	1-28-29, 56 GP
Riley Nash	0-2-2, 11 GP	1-1-2, 13 GP	0-0-0, 14 GP	0-2-2, 11 GP	0-2-2, 13 GP	1-2-3, 13 GP	1-0-1, 3 GP	3-9-12, 78 GP
Markus Nutivaara	1-5-6, 11 GP	2-3-5, 14 GP	1-1-2, 14 GP	0-2-2, 9 GP	0-0-0, 13 GP	0-5-5, 15 GP	1-0-1, 3 GP	5-16-21, 80 GP
Artemi Panarin	5-10-15, 11 GP	2-10-12, 13 GP	5-11-16, 13 GP	8-6-14, 11 GP	5-9-14, 12 GP	2-10-12, 16 GP	1-3-4, 3 GP	28-59-87, 79 GP
Eric Robinson *	0-0-0, 0 GP	0-0-0, 0 GP	0-0-0, 0 GP	0-0-0, 3 GP	0-0-0, 7 GP	0-0-0, 3 GP	0-0-0, 0 GP	0-0-0, 13 GP
David Savard	1-2-3, 11 GP	0-4-4, 14 GP	1-1-2, 14 GP	1-1-2, 11 GP	1-2-3, 13 GP	4-2-6, 16 GP	0-4-4, 3 GP	8-16-24, 82 GP
Lukas Sedlak	0-0-0, 9 GP	0-2-2, 10 GP	1-0-1, 7 GP	1-0-1, 9 GP	2-0-2, 8 GP	0-0-0, 4 GP	0-0-0, 0 GP	4-2-6, 47 GP
Kole Sherwood *	0-0-0, 0 GP	0-0-0, 0 GP	0-0-0, 0 GP	0-0-0, 0 GP	0-0-0, 2 GP	0-0-0, 0 GP	0-0-0, 0 GP	0-0-0, 2 GP
Kevin Stenlund *	0-0-0, 0 GP	0-0-0, 0 GP	0-0-0, 0 GP	0-0-0, 4 GP	0-0-0, 0 GP	0-0-0, 0 GP	0-0-0, 0 GP	0-0-0, 4 GP
Alexandre Texier *							1-0-1, 2 GP	1-0-1, 2 GP
Alexander Wennberg	0-5-5, 11 GP	1-7-8, 14 GP	0-4-4, 14 GP	0-2-2, 11 GP	1-2-3, 9 GP	0-2-2, 15 GP	0-0-0, 1 GP	2-23-25, 75 GP
Zach Werenski	2-6-8, 11 GP	2-5-7, 14 GP	5-2-7, 14 GP	0-4-4, 11 GP	0-7-7, 13 GP	2-8-10, 16 GP	0-0-0, 3 GP	11-33-44, 82 GP

BLUE JACKETS "THREE STARS OF THE GAME" AWARD

(1ST STAR-5 PTS.; 2ND STAR-3 PTS.; 3RD STAR-1 PT.)

	PLAYER	1ST STAR	2ND STAR	3RD STAR	# OF STARS	PTS.
	Cam Atkinson	10	8	5	23	79
	Sergei Bobrovsky	7	8	5	20	64
	Artemi Panarin	9	5	3	17	62
	Pierre-Luc Dubois	5	1	5	11	33
	Josh Anderson	4	3	3	10	32
	Seth Jones	3	2	0	6	21
	Nick Foligno	3	1	1	5	19
	Anthony Duclair +	2	2	2	6	18
	Boone Jenner	2	2	1	5	17
	Oliver Bjorkstrand	1	2	2	5	13
	Markus Nutivaara	0	2	2	4	8
	Zach Werenski	0	1	3	4	6
	Riley Nash	1	0	1	2	6
	Brandon Dubinsky	0	1	1	2	4
	David Savard	0	1	1	2	4
	Joonas Korpisalo	0	0	3	3	3
S 0N	Adam McQuaid	0	1	0	1	3
2	Markus Hannnikainen	0	0	2	2	2
EA	Matt Duchene	0	0	2	2	2
5	Ryan Dzingel	0	0	1	1	1
G	Scott Harrington	0	0	1	1	1
I	Lukas Sedlak	0	0	1	1	1
8	Alexander Wennberg	0	0	1	1	1
2	+ Traded or Claimed Player * Rook	cie 2	019-20 CBJ M	EDIA GUID	E / 126 / BLUE	JACKET

SEASON NOTES

PLAYER NOTES

ATKINSON JOINS 40-GOAL CLUB, TIES CBJ RECORD: RW Cam Atkinson became the second Blue Jacket to score 40 goals in a season as he collected 41-28-69, 20 penalty minutes and was +3 in 80 games, ranking sixth-T in the NHL in goals... Tied Rick Nash's club record for goals in a season (41, 2003-04) and joined the former CBJ captain as the franchise's lone 40-goal scorers (Nash also had 40 in in 2008-09)... This season was his sixth-straight with 20 or more goals, which is the second-longest such streak in CBJ history (Nash, eight-straight from 2003-12)... Tied for the club lead with eight gamewinning goals (fifth-T in NHL), which is one shy of his club record of nine in 2016-17... Led the club with four shorthanded goals (fourth-T in NHL) and 295 shots on goal (eighth in NHL) and was second in points... Collected his fifth career hat trick and added an assist on Nov. 17 at Carolina and added his sixth on Dec. 4 vs. Calgary, giving him the most three-goal games in club history (Nash, 5)... Picked up a point in a career-best 12 consecutive games (13-7-20) from Nov. 10-Dec. 6, one short of tying Ryan Johansen's club record (Dec. 18, 2014-Jan. 17, 2015) ... Tied club record for consecutive games with a goal at seven (nine goals) from Nov. 10-24 (Geoff Sanderson from Nov. 5-17, 2002)... Played in his second All-Star Game (2017).

PANARIN BREAKS OWN CLUB RECORDS: For the second consecutive season, LW Artemi Panarin set new franchise records while leading the club in assists (13th in NHL) and points (17th-T in NHL) after he posted 28-59-87, 23 penalty minutes and a +14 plus/minus rating in 79 games... Broke his own club marks of 55 assists and 82 points set in 81 games last season... Tied for the club lead with eight game-winning goals (fifth-T in NHL), which was one shy of the club record of nine set by Cam Atkinson in 2016-17... Led CBJ with 25 multi-point outings, breaking Rick Nash's club single season record (24 in 2008-09)... Had four two-goal games, collected a season-high four assists on Mar. 30 vs. Nashville and had a seven-game point streak (4-7-11) from Dec. 22-Jan. 5.

BOBROVSKY AMONG NHL'S BEST BETWEEN THE PIPES: Two-time Vezina Trophy winner G Sergei Bobrovsky went 37-24-1 with a 2.58 goals-against average, .913 save percentage and nine shutouts in 62 games, leading the NHL in shutouts, ranking second in wins, fourth-T in games played and seventh in minutes (3,557)... His nine shutouts were one shy of the club record held by Steve Mason (10, 2008-09)... Went 18-8-0 with a 2.01 GAA, .930 SV% and seven SO in his final 26 games of the season... Was NHL's Second Star of the Month in March (9-4-0, 1.74 GAA, .940 SV%, 4 SO in 13 games)... Was NHL's First Star of the Week ending Mar. 31 (4-0-0, 1.00 GAA, .960 SV%, two SO) and the Week ending Dec. 24 (4-0-0, 1.00 GAA, .970 SV%)... Made 46 saves in a 3-0 win on Mar. 15 vs. Carolina, which are the most in a shutout in club history.

JONES EARNS ALL-STAR GAME SELECTION FOR THIRD-STRAIGHT SEASON: D Seth Jones was selected to play in his third consecutive All-Star Game (missed 2018 game due to illness) and registered 9-37-46, 28 penalty minutes and a +1 plus/minus rating in 75 games... Led the club and ranked fourth in the NHL in time on ice (25:49) and ranked 15th-T among NHL blueliners in points despite missing the first seven games of the season due to injury... Ranked fourth-T among NHL defensemen with four game-winning goals... Scored his seventh career overtime goal as a Jacket on Feb. 28 vs. Philadelphia, surpassing Rick Nash (six) for the franchise record.

WERENSKI CONTINUES TO SHINE ON BLUELINE: D Zach Werenski tallied 11-33-44 and 18 penalty minutes in 82 games, ranking 21st-T among NHL defensemen in points and 22nd-T in goals... Has scored at least 11 goals in each of his first three seasons and collected his second 40-plus point campaign... Picked up the first two-goal game of his NHL career on Dec. 31 vs. Ottawa... Tied the franchise mark for assists and points in a game by a defenseman with a career-high 1-3-4 on Mar. 12 vs. Boston... Registered a career-best six-game point streak from Dec. 22-Jan. 4 (4-3-7).

DUBOIS IS FASTEST PLAYER IN CBJ HISTORY TO 100 POINTS: C Pierre-Luc Dubois, the third overall pick in the 2016 NHL Draft, followed up his standout rookie season by racking up 27-34-61, a team-leading 64 penalty minutes and a +16 plus/minus rating in 82 games... Is the first player in club history with back-to-back 20-goal seasons in his first two NHL campaigns... Became the fastest Blue Jacket to reach the 100-point mark to start his NHL career, doing so in his 143rd game (42-58-100), besting Nikolai Zherdev (156 games) and Rick Nash (164 games)... Collected 17 multi-point games, including a career-high 2-2-4 on Dec. 31 vs. Ottawa... Recorded his first career three-assist game on Dec. 22 at Philadelphia... Tied his career-best with a five-game point streak (4-5-9) from Nov. 10-19.

ANDERSON POWERS HIS WAY TO CAREER-BEST SEASON: RW Josh Anderson raised his goal and points totals for the third time in his three NHL campaigns with 27-20-47, 60 penalty minutes and a +25 plus/minus rating in 82 games, setting career highs in goals, assists and points... Led the club in plus/minus rating, ranking 13th-T among all NHL players and sixth-T among forwards... Scored five game-winning goals, three power play goals and two shorthanded goals... Set single-game career-highs in assists and points with 1-3-4 on Mar. 12 vs. Boston.

MISCELLANEOUS PLAYER NEWS & NOTES: RW Oliver Bjorkstrand collected 23-13-36 in 77 games, more than doubling his previous career high in goals (11-29-40 in 82 games in 2017-18)... C Matt Duchene, acquired from Ottawa on Feb. 22, tallied 31-39-70 in 73 games to set career highs in goals (30 with Colorado in 2015-16) and points (23-47-70 with Colorado in 2013-14), while winning 55.3 percent of faceoffs taken (676-of-1,222)... LW Ryan Dzingel, acquired from Ottawa on Feb. 23, set career highs in goals, assists and points with 26-30-56 in 78 games (22-22-44 with Senators in 2017-18)... Despite missing the final 24 games of the regular season due to injury, D Ryan Murray set new career highs in assists and points with 1-28-29 in 56 games (4-21-25 in 2015-16) and led all club defensemen at +20... C/LW Boone Jenner tallied 16-22-38 in 76 games and led the club and ranked 25th in the NHL in faceoffs won with 626 (54.1 percent)... LW Nick Foligno collected 17-18-35, won 56.6 percent in the faceoff circle and was a finalist for the Bill Masterton Memorial Trophy given to the player that exemplifies the qualities of perserverance, sportsmanship and dedication to hockey... C Brandon Dubinsky ranked sixth-T in the NHL in faceoff percentage at 57.1 percent (427-of-748).

NO.	PLAYER		POS	GP	G	Α	P	+/-	PIM	PP	SH	GW	S	S %	TOI/G	FO%	
9	Artemi Panarin		LW	79	28	59	87	14	23	6	0	8	191	14.7	19:51	25.0	
95	Matt Duchene	OTT	C	50	27	31	58	2	6	5	0	1	126	21.4	19:15	55.1	
		CBJ		23	4	8	12	-1	2	1	0	0	46	8.7	17:57	55.9	
		TOT		73	31	39	70	-3	8	6	0	1	172	18.0	18:50	55.3	
13	Cam Atkinson		RW	80	41	28	69	3	20	8	4	8	295	13.9	19:23	31.6	
18	Pierre-Luc Dubois		C	82	27	34	61	16	64	2	0	5	174	15.5	17:43	43.5	
19	Ryan Dzingel	OTT	C	57	22	22	44	-13	29	4	0	4	133	16.5	17:45	40.0	
		CBJ		21	4	8	12	4	0	1	0	1	26	15.4	14:16	60.0	
		TOT		78	26	30	56	-9	29	5	0	5	159	16.4	16:49	41.0	
77	Josh Anderson		RW	82	27	20	47	25	60	3	2	5	230	11.7	17:01	31.6	
3	Seth Jones		D	75	9	37	46	1	28	0	0	4	184	4.9	25:49	0.0	
8	Zach Werenski		D	82	11	33	44	-12	18	2	0	1	168	6.5	22:54	0.0	
38	Boone Jenner		C	77	16	22	38	6	42	1	1	3	170	9.4	17:04	54.1	
28	Oliver Bjorkstrand		RW	77	23	13	36	8	8	3	0	1	161	14.3	12:20	38.5	
71	Nick Foligno		LW	73	17	18	35	12	44	2	0	2	141	12.1	17:42	56.6	
27	Ryan Murray		D	56	1	28	29	20	10	0	0	0	71	1.4	21:26	0.0	
10	Alexander Wennbe	rg	C	75	2	23	25	-1	12	1	1	0	64	3.1	15:05	48.4	
58	David Savard		D	82	8	16	24	19	36	0	0	1	124	6.5	19:45	0.0	
65	Markus Nutivaara		D	80	5	16	21	3	6	0	0	1	99	5.1	17:41	0.0	
91	Anthony Duclair +		LW	53	11	8	19	-3	12	4	0	2	92	12.0	12:19	13.3	
4	Scott Harrington		D	73	2	15	17	6	23	0	0	0	54	3.7	13:03	0.0	
17	Brandon Dubinsky		C	61	6	8	14	-16	36	0	0	0	63	9.5	12:21	57.1	
20	Riley Nash		C	78	3	9	12	-8	19	0	0	1	79	3.8	10:50	45.0	
65	Markus Hannikaine		LW	44	4	3	7	-5	2	0	0	1	52	7.7	9:29	0.0	
54	Adam McQuaid	NYR	D	36	2	3	5	3	33	0	0	0	19	10.5	17:28	0.0	
		CBJ		14	1	1	2	-1	9	0	0	1	9	11.1	11:25	0.0	
		TOT		50	3	4	7	2	42	0	0	1	28	10.7	15:47	0.0	
45	Lukas Sedlak		C	47	4	2	6	-5	10	0	0	0	43	9.3	9:00	49.4	
14	Dean Kukan		D	25	0	5	5	6	6	0	0	0	16	0.0	13:28	0.0	
42	Alexandre Texier *		C	2	1	0	1	3	0	0	0	0	6	16.7	12:46	0.0	
22	Sonny Milano		LW	8	1	0	1	0	0	0	0	0	5	20.0	8:19	0.0	
29	Zac Dalpe		C	1	0	1	1	1	0	0	0	0	1	0.0	9:01	0.0	
53	Gabriel Carlsson *		D	1	0	0	0	-1	2	0	0	0	1	0.0	9:21	0.0	
55	Mark Letestu		C	2	0	0	0	-1	0	0	0	0	1	0.0	9:20	83.3	
88	Kole Sherwood *		RW	2	0	0	0	0	0	0	0	0	2	0.0	9:14	0.0	
6	Adam Clendening		D	4	0	0	0	1	0	0	0	0	3	0.0	10:39	0.0	
11	Kevin Stenlund *		C	4	0	0	0	0	4	0	0	0	3	0.0	10:58	50.0	
50	Eric Robinson *		LW	13	0	0	0	-4	0	0	0	0	18	0.0	11:50	0.0	
No.	GOALTENDER		GP	MIN	w	L	ОТ	so	SA	SV	SV%	GA	(GAA	G	Α	PIM
72	Sergei Bobrovsky		62	4,557	37	24	1	9	1,756	1,603	.913	153		2.58	0	0	2
70	Joonas Korpisalo		27	1,361	10	7	3	0	651	584	.897	67		2.95	0	0	0
1	Keith Kinkaid	NJD	41	2,302	15	18	6	3	1,188	1,059	.891	129		3.36	0	0	0

⁺ Traded or Claimed Player * Rookie

SCORING/GOALTENDING BREAKDOWN

	Eve	n Stren	igth	Po	ower Pl	ay	Sho	rthan	ded		H	lom	e				Road	d	
PLAYER	G	Α	P	G	Α	Р	G	Α	Р	GP	G	Α	P	+/-	GP	G	Α	Р	+/-
Artemi Panarin	22	47	69	6	12	18	0	0	0	39	15	25	40	-2	40	13	34	47	16
Pierre-Luc Dubois	25	27	52	2	7	9	0	0	0	41	12	16	28	-2	41	15	18	33	18
Cam Atkinson	29	22	51	8	6	14	4	0	4	41	21	19	40	-1	39	20	9	29	4
Josh Anderson	22	15	37	3	4	7	2	1	3	41	11	13	24	8	41	16	7	23	17
Boone Jenner	14	20	34	1	2	3	1	0	1	39	9	8	17	2	38	7	14	21	4
Oliver Bjorkstrand	20	13	33	3	0	3	0	0	0	39	10	6	16	-2	38	13	7	20	10
Seth Jones	9	24	33	0	10	10	0	3	3	37	3	21	24	1	38	6	16	22	0
Nick Foligno	15	16	31	2	2	4	0	0	0	40	14	9	23	6	33	3	9	12	6
Zach Werenski	9	20	29	2	13	15	0	0	0	41	5	21	26	-7	41	6	12	18	-5
Ryan Murray	1	27	28	0	1	1	0	0	0	30	1	13	14	4	26	0	15	15	16
David Savard	8	16	24	0	0	0	0	0	0	41	3	7	10	12	41	5	9	14	7
Markus Nutivaara	5	16	21	0	0	0	0	0	0	41	3	8	11	-3	39	2	8	10	6
Scott Harrington	2	15	17	0	0	0	0	0	0	36	1	7	8	2	37	1	8	9	4
Alexander Wennberg	0	16	16	1	5	6	1	2	3	37	1	12	13	3	38	1	11	12	-4
Anthony Duclair +	7	7	14	4	1	5	0	0	0	25	5	2	7	3	28	6	6	12	-6
Brandon Dubinsky	6	7	13	0	0	0	0	1	1	29	4	3	7	-10	32	2	5	7	-6
Riley Nash	3	9	12	0	0	0	0	0	0	39	2	7	9	0	39	1	2	3	-8
Ryan Dzingel	3	8	11	1	0	1	0	0	0	10	2	5	7	2	11	2	3	5	2
Matt Duchene	3	7	10	1	1	2	0	0	0	11	3	6	9	-2	12	1	2	3	1
Markus Hannikainen	4	3	7	0	0	0	0	0	0	20	3	2	5	1	24	1	1	2	-6
Lukas Sedlak	4	2	6	0	0	0	0	0	0	24	3	1	4	4	23	1	1	2	-9
Dean Kukan	0	5	5	0	0	0	0	0	0	10	0	2	2	3	15	0	3	3	3
Adam McQuaid	1	1	2	0	0	0	0	0	0	8	1	0	1	-2	6	0	1	1	1
Zac Dalpe	0	1	1	0	0	0	0	0	0	1	0	1	1	1	0	0	0	0	0
Sonny Milano	1	0	1	0	0	0	0	0	0	5	1	0	1	-1	3	0	0	0	1
Alexandre Texier *	1	0	1	0	0	0	0	0	0	0	0	0	0	0	2	1	0	1	3
Gabriel Carlsson *	0	0	0	0	0	0	0	0	0	0	0	0	0	0	1	0	0	0	-1
Adam Clendening	0	0	0	0	0	0	0	0	0	2	0	0	0	1	2	0	0	0	0
Mark Letestu	0	0	0	0	0	0	0	0	0	1	0	0	0	0	1	0	0	0	-1
Eric Robinson *	0	0	0	0	0	0	0	0	0	6	0	0	0	-3	7	0	0	0	-1
Kole Sherwood *	0	0	0	0	0	0	0	0	0	1	0	0	0	0	1	0	0	0	0
Kevin Stenlund *	0	0	0	0	0	0	0	0	0	3	0	0	0	0	1	0	0	0	0
			НОМЕ				ROAD				TOT	AL							

		по	IVIE			n C	AD			101	AL	
GOALTENDER	GP	REC	GAA	SV%	GP	REC	GAA	SV%	GP	REC	GAA	SV%
Sergei Bobrovsky	32	18-13-1	2.73	.907	30	19-11-0	2.43	.919	62	37-24-1	2.58	.913
Joonas Korpisalo	14	4-4-1	3.30	.880	13	6-3-2	2.63	.911	27	10-7-3	2.95	.897
Keith Kinkaid	22	10-8-4	2.97	.900	19	5-10-2	3.82	.882	41	15-18-6	3.36	.891

⁺ Traded or Claimed Player * Rookie

TIME ON ICE/FACE-OFF REPORT

TIME ON ICE

		TO	ΓAL	EVEN ST	RENGTH	SHORTI	HANDED	POWE	R PLAY		SHIFTS	5
PLAYER	GP	TOI	TOI/G	TOI	TOI/G	TOI	TOI/G	TOI	TOI/G	Shifts	TOI/S	Sft/G
Seth Jones	75	1,936:42	25:49	1,590:04	21:12	171:14	2:17	175:24	2:20	2,214	0:52	29.5
Zach Werenski	82	1,877:46	22:54	1,570:49	19:09	105:45	1:17	201:12	2:27	2,250	0:50	27.4
Ryan Murray	56	1,200:36	21:26	1,025:18	18:19	141:35	2:32	33:43	0:36	1,501	0:48	26.8
Artemi Panarin	79	1,568:40	19:51	1,343:45	17:01	3:24	0:03	221:31	2:48	1,816	0:52	23.0
David Savard	82	1,618:59	19:45	1,472:11	17:57	140:11	1:43	6:37	0:05	2,083	0:47	25.4
Cam Atkinson	80	1,550:14	19:23	1,228:17	15:21	107:05	1:20	214:52	2:41	1,951	0:48	24.4
Matt Duchene	23	412:44	17:57	358:32	15:35	0:35	0:02	53:37	2:20	471	0:53	20.5
Pierre-Luc Dubois	82	1,452:40	17:43	1,249:28	15:14	14:39	0:11	188:33	2:18	1,820	0:48	22.2
Nick Foligno	73	1,292:23	17:42	1,049:26	14:23	63:54	0:53	179:03	2:27	1,618	0:48	22.2
Markus Nutivaara	80	1,414:23	17:41	1,387:55	17:21	13:08	0:10	13:20	0:10	1,846	0:46	23.1
Boone Jenner	77	1,313:58	17:04	1,078:34	14:00	112:22	1:28	123:02	1:36	1,705	0:46	22.1
Josh Anderson	82	1,395:56	17:01	1,173:46	14:19	109:50	1:20	112:20	1:22	1,814	0:46	22.1
Alexander Wennberg	75	1,130:48	15:05	894:38	11:56	95:48	1:17	140:22	1:52	1,497	0:45	20.0
Ryan Dzingel	21	299:40	14:16	286:13	13:38	0:52	0:02	12:35	0:36	374	0:48	17.8
Dean Kukan	25	336:38	13:28	335:39	13:26	0:34	0:01	0:25	0:01	470	0:43	18.8
Scott Harrington	73	952:29	13:03	884:31	12:07	67:04	0:55	0:54	0:01	1,338	0:43	18.3
Alexandre Texier *	2	25:32	12:46	25:32	12:46	0:00	0:00	0:00	0:00	32	0:48	16.0
Brandon Dubinsky	61	753:41	12:21	669:45	10:59	78:58	1:18	4:58	0:05	1,178	0:38	19.3
Oliver Bjorkstrand	77	950:03	12:20	854:05	11:06	0:35	0:00	95:23	1:14	1,248	0:46	16.2
Anthony Duclair +	53	652:23	12:19	564:46	10:39	1:49	0:02	85:48	1:37	901	0:43	17.0
Eric Robinson *	13	153:50	11:50	152:35	11:44	0:00	0:00	1:15	0:06	197	0:47	15.2
Adam McQuaid	14	159:47	11:25	153:35	10:58	6:11	0:27	0:01	0:00	246	0:39	17.6
Kevin Stenlund *	4	43:51	10:58	43:46	10:57	0:00	0:00	0:05	0:01	59	0:45	14.8
Riley Nash	78	845:30	10:50	816:40	10:28	22:36	0:17	6:14	0:05	1,157	0:44	14.8
Adam Clendening	4	42:37	10:39	35:28	8:52	6:00	1:30	1:09	0:17	64	0:40	16.0
Markus Hannikainen	44	417:02	9:29	407:07	9:15	7:11	0:10	2:44	0:04	599	0:42	13.6
Gabriel Carlsson *	1	9:21	9:21	8:22	8:22	0:59	0:59	0:00	0:00	17	0:33	17.0
Mark Letestu	2	18:40	9:20	17:59	9:00	0:00	0:00	0:41	0:21	27	0:41	13.5
Kole Sherwood *	2	18:27	9:14	16:50	8:25	0:00	0:00	1:37	0:49	25	0:44	12.5
Zac Dalpe	1	9:01	9:01	9:01	9:01	0:00	0:00	0:00	0:00	16	0:34	16.0
Lukas Sedlak	47	422:57	9:00	392:56	8:22	27:13	0:35	2:48	0:04	620	0:41	13.2
Sonny Milano	8	66:34	8:19	64:58	8:07	0:00	0:00	1:36	0:12	94	0:42	11.8

FACE-OFF REPORT

		EVE	N STR	ENGTH			SHO	RTHA	NDED	1	OTAL	. FACE-OI	FFS	
PLAYER	GP	W	L	FO%	W	L	FO%	W	L	FO%	W	L	TOTAL	FO%
Boone Jenner	77	511	432	54.2	56	42	57.1	59	57	50.9	626	531	1,157	54.1
Pierre-Luc Dubois	82	417	544	43.4	34	45	43.0	4	3	57.1	455	592	1,047	43.5
Brandon Dubinsky	61	383	263	59.3	1	9	10.0	43	49	46.7	427	321	748	57.1
Alexander Wennberg	75	300	303	49.8	17	17	50.0	25	44	36.2	342	364	706	48.4
Matt Duchene	23	165	137	54.6	38	23	62.3	0	0	-	203	160	363	55.9
Riley Nash	78	141	165	46.1	1	5	16.7	8	13	38.1	150	183	333	45.0
Nick Foligno	73	78	47	62.4	47	45	51.1	8	10	44.4	133	102	235	56.6
Lukas Sedlak	47	41	39	51.3	1	2	33.3	1	3	25.0	43	44	87	49.4
Cam Atkinson	80	23	49	31.9	1	2	33.3	0	1	0.0	24	52	76	31.6
Josh Anderson	82	8	17	32.0	2	1	66.7	2	8	20.0	12	26	38	31.6
Oliver Bjorkstrand	77	5	8	38.5	0	0	-	0	0	-	5	8	13	38.5
Mark Letestu	2	4	1	80.0	1	0	100.0	0	0	-	5	1	6	83.3
Kevin Stenlund *	4	3	3	50.0	0	0	-	0	0	-	3	3	6	50.0
Ryan Dzingel	21	3	2	60.0	0	0	-	0	0	-	3	2	5	60.0
Anthony Duclair +	53	2	10	16.7	0	2	0.0	0	1	0.0	2	13	15	13.3
Artemi Panarin	79	1	2	33.3	0	1	0.0	0	0	-	1	3	4	25.0
Markus Hannikainen	44	0	2	0.0	0	1	0.0	0	0	-	0	3	3	0.0
Alexandre Texier *	2	0	1	0.0	0	0	-	0	0	-	0	1	1	0.0
Zac Dalpe	1	0	1	0.0	0	0	-	0	0	-	0	1	1	0.0

2018-19 SEASO

GAME-BY-GAME RESULTS

		The State of the S				The second secon							A
GM	DATE	OPPONENT	DEC	RECORD	SCORE	CBJ GOALS	GWG	PP	PK	SF-SA	W-GOALIE	L-GOALIE	ATT
1	Oct. 4	at DET	W*	01-00-00	3-2	13p,77,9	Panarin	1-6	2-3	39-20	Korpisalo	Howard	19,515
2	Oct. 5	CAR	Ľ	01-01-00	1-3	17	Aho	0-3	1-1	32-35	McElhinney	Bobrovsky	18,306+
3	Oct. 9	COL	W	02-01-00	5-2	71,18p,9,71,77	Panarin	1-6	3-4	35-27	Bobrovsky	Grubauer	11,694
4	Oct. 11	at FLA	W	03-01-00	5-4	8p,9,91p,38,13	Atkinson	2-3	2-2	32-41	Korpisalo	Reimer	14,394
5	Oct. 13	at TBL	L	03-02-00	2-8	77,28	Gourde	0-5	3-7	32-31	Vasilevskiy	Bobrovsky	19,092
6	Oct. 18	PHI	W	04-02-00	6-3	91,13,13,71,77,22	Foligno	0-2	2-2	28-35	Bobrovsky	Pickard	13,492
7 8	Oct. 20	CHI ARI	L L	04-03-00	1-4 1-4	8 18	Kruger	0-4	3-3 2-3	38-26 36-26	Crawford	Bobrovsky	17,005
9	Oct. 23 Oct. 25	at STL	W	04-04-00 05-04-00	7-4 7-4	38p,91,38,58,77,91p,3	Strome Anderson	0-3 2-4	2-3 2-3	30-20 32-37	Kuemper Korpisalo	Bobrovsky Johnson	11,458 17,068
10	Oct. 27	BUF	W*	06-04-00	5-4	18,9,13,13,9	Panarin	0-3	4-5	37-38	Korpisalo	Ullmark	15,642
11	Oct. 30	DET	Ĺ	06-05-00	3-5	77,65,18	Bertuzzi	0-5	1-2	37-32	Howard	Bobrovsky	14,288
12	Nov. 1	at SJS	W	07-05-00	4-1	91,3,71,77s	Jones	0-1	3-3	27-45	Bobrovsky	Dell	15,879
13	Nov. 3	at LAK	L	07-06-00	1-4	8	Carter	0-5	3-4	27-29	Campbell	Bobrovsky	18,230
14	Nov. 4	at ANA	0*	07-06-01	2-3	18,18	Fowler	0-6	5-5	26-30	Gibson	Korpisalo	16,727
15	Nov. 6	DAL	W	08-06-01	4-1	91p,65,71,27	Nutivaara	1-3	1-2	34-28	Bobrovsky	Bishop	14,159
16 17	Nov. 9 Nov. 10	at WSH NYR	W O**	09-06-01 09-06-02	2-1 4-5	28p,91p 13p,18,71,10s	Duclair Vesey	2-3 1-2	4-5 2-2	36-34 38-19	Bobrovsky Georgiev	Holtby Korpisalo	18,506 18,384+
18	Nov. 10	at DAL	W	10-06-02	2-1	13p,18	Dubois	1-3	4-4	28-27	Bobrovsky	Khudobin	17,543
19	Nov. 15	FLA	W	11-06-02	7-3	13s,17,18,37,91,77,38	Hannikainen	0-1	2-4	37-43	Korpisalo	Luongo	14,872
20	Nov. 17	at CAR	W	12-06-02	4-1	13,13,8,13p	Atkinson	1-5	3-3	24-31	Bobrovsky	Darling	13,040
21	Nov. 19	at TOR	L	12-07-02	2-4	13,18	Hyman	0-0	0-0	39-26	Andersen	Bobrovsky	19,134
22	Nov. 23	TOR	W	13-07-02	4-2	77,77,13s,37	Atkinson	0-2	3-3	24-34	Bobrovsky	Andersen	18,656+
23	Nov. 24	at PIT	L	13-08-02	2-4	4,13	Guentzel	0-1	1-1	39-36	DeSmith	Korpisalo	18,602
24	Nov. 26	at DET	W	14-08-02	7-5	18,77,9p,65,38,18,3	Dubois	1-4	2-3	32-32	Bobrovsky	Bernier	17,510
25 26	Nov. 29 Dec. 1	MIN at NYI	W L	15-08-02 15-09-02	4-2 2-3	37,13p,20,9 37,18	Nash Cizikas	1-2 0-2	1-1 3-3	29-25 30-29	Bobrovsky Greiss	Dubnyk Bobrovsky	15,210 13,917
27	Dec. 1 Dec. 4	CGY	Ĺ	15-09-02	6-9	8,77p,13,13,71,13	Monahan	1-3	1-4	30-29	Smith	Bobrovsky	14,885
28	Dec. 4	at PHI	W*	16-10-02	4-3	3,17,38,3	Jones	0-5	3-3	30-26	Bobrovsky	Stolarz	19,428
29	Dec. 8	WSH	Ĺ	16-11-02	0-4	-,,,-	Connolly	0-4	3-3	28-28	Holtby	Bobrovsky	18,501+
30	Dec. 11	VAN	L	16-12-02	2-3	3,28	Virtanen	0-2	1-1	36-25	Markstrom	Korpisalo	14,689
31	Dec. 13	LAK	W	17-12-02	4-1	45,9,9p,77	Panarin	1-3	3-3	41-30	Bobrovsky	Quick	15,087
32	Dec. 15	ANA	0*	17-12-03	1-2	65	Sprong	0-3	1-1	37-22	Gibson	Bobrovsky	16,171
33	Dec. 17	VGK	W	18-12-03	1-0	71	Foligno	0-2	1-1	31-28	Bobrovsky	Subban	15,008
34 35	Dec. 20 Dec. 22	NJD at PHI	W W	19-12-03 20-12-03	2-1 4-3	71,13 8,13,13,9	Atkinson Panarin	0-4 0-2	2-2 3-4	38-30 19-37	Bobrovsky Bobrovsky	Blackwood Hart	15,595 19,311
36	Dec. 23	at NJD	W	21-12-03	3-0	13,28,9	Atkinson	0-2	3-4	20-39	Bobrovsky	Kinkaid	12,872
37	Dec. 27	at NYR	W*	22-12-03	4-3	28,58,8,18	Dubois	0-1	0-1	29-22	Korpisalo	Lundqvist	18,006
38	Dec. 28	TOR	L	22-13-03	2-4	71,9	Marner	0-2	1-2	29-29	Sparks	Bobrovsky	18,963+
39	Dec. 31	OTT	W	23-13-03	6-3	8,18,18,8,13,77	Werenski	0-2	3-3	38-25	Bobrovsky	Hogberg	18,549+
40	Jan. 4	at CAR	L	23-14-03	2-4	28,9	McKegg	0-1	2-2	24-31	McElhinney	Bobrovsky	15,346
41	Jan. 5	at FLA	W*	24-14-03	4-3	91,77,17,3	Jones	0-2	1-1	35-30	Bobrovsky	Reimer	15,213
42	Jan. 8	at TBL	L W*	24-15-03	0-4	20.0 = 20.0 =	Joseph	0-1	1-1	31-22	Vasilevskiy	Bobrovsky	19,092
43 44	Jan. 10 Jan. 12	NSH at WSH	W*	25-15-03 26-15-03	4-3 2-1	38,9p,38,9p 13,9p	Panarin Panarin	2-2 1-3	2-2 2-2	33-35 22-33	Korpisalo Korpisalo	Rinne Copley	17,065 18,506
45	Jan. 12	NYR	W	27-15-03	7-5	9,91,13,45,71,58,71	Savard	0-5	3-3	40-27	Bobrovsky	Georgiev	17,417
46	Jan. 15	NJD	W	28-15-03	4-1	13,38,9,18p	Jenner	1-3	2-2	34-30	Korpisalo	Kinkaid	16,377
47	Jan. 18	MTL	L	28-16-03	1-4	28	Tatar	0-2	3-3	35-26	Price	Korpisalo	18,892+
48	Jan. 19	at MIN	L	28-17-03	1-2	9p	Parise	1-4	4-4	20-31	Dubnyk	Bobrovsky	19,054
49	Jan. 29	BUF	L	28-18-03	4-5	18,71p,17,13	Sheary	1-2	2-2	37-34	Hutton	Bobrovsky	15,615
50 51	Jan. 31 Feb. 2	at WPG STL	L	28-19-03 28-20-03	3-4 2-4	9,77p,28	Connor Tarasenko	1-3 0-1	3-4 2-2	31-26 20-33	Hellebuyck	Bobrovsky	15,321 18,681+
52	Feb. 5	at COL	W	29-20-03	6-3	28,18 28,18,13,77,10p,18	Anderson	1-2	2-2 4-4	37-30	Binnington Bobrovsky	Korpisalo Grubauer	15,398
53	Feb. 7	at ARI	W	30-20-03	4-2	45,58,77p,38	Anderson	1-2	3-3	33-31	Bobrovsky	Kuemper	15,319
54	Feb. 9	at VGK	W	31-20-03	4-3	77,9,13,13p	Atkinson	1-2	1-1	33-23	Bobrovsky	Fleury	18,301
55	Feb. 12	WSH	W	32-20-03	3-0	91,71,9	Duclair	0-4	1-1	32-20	Bobrovsky	Holtby	15,701
56	Feb. 14	NYI	L	32-21-03	0-3		Cizikas	0-1	2-2	31-27	Greiss	Bobrovsky	16,531
57	Feb. 16	at CHI	W	33-21-03	5-2	18,9,13,9,77	Atkinson	0-1	0-1	30-41	Bobrovsky	Ward	22,196
58	Feb. 18 Feb. 19	TBL	L	33-22-03	1-5	45 77.71	Kucherov	0-4	1-3 3-3	40-20	Vasilevskiy	Korpisalo Bobrovsky	16,411
59 60	Feb. 19 Feb. 22	at MTL at OTT	L W	33-23-03 34-23-03	2-3 3-0	77,71 77,13s,28	Tatar Anderson	0-2 0-4	3-3 4-4	33-32 40-22	Price Bobrovsky	Anderson	20,858 13,918
61	Feb. 23	SJS	W	35-23-03	4-0	38,95,13p,18	Jenner	1-2	2-2	26-26	Bobrovsky	Jones	19,025+
62	Feb. 26	PIT	Ĺ	35-24-03	2-5	28,13p	Malkin	1-3	2-2	23-27	Murray	Bobrovsky	18,776+
63	Feb. 28	PHI	W*	36-24-03	4-3	28,9,4,3	Jones	0-3	1-2	40-31	Bobrovsky	Elliott	17,169
64	Mar. 2	EDM	L	36-25-03	0-4		Kassian	0-1	1-1	30-24	Koskinen	Bobrovsky	18,628+
65	Mar. 3	WPG	L	36-26-03	2-5	71p,3	Wheeler	1-4	3-3	42-26	Hellebuyck	Bobrovsky	16,091
66	Mar. 5	at NJD	W**	37-26-03	2-1	13	Atkinson	0-2	2-2	18-30	Bobrovsky	Schneider	12,085
67 68	Mar. 7 Mar. 9	at PIT PIT	L W	37-27-03 38-27-03	0-3 4-1	38,13s,28,13	Kessel Atkinson	0-3 0-3	4-5 3-3	25-31 33-29	Murray Bobrovsky	Korpisalo Murray	18,611 19,146+
69	Mar. 11	at NYI	L	38-28-03	0-2	30,133,20,13	Pulock	0-3 0-1	2-2	31-29	Greiss	Bobrovsky	11,827
70	Mar. 12	BOS	w	39-28-03	7-4	77,19,38s,95,38,8p,38	Jenner	1-4	3-3	35-31	Bobrovsky	Rask	16,554
71	Mar. 15	CAR	W	40-28-03	3-0	54,58,77s	McQuaid	0-1	2-2	20-46	Bobrovsky	Mrazek	18,832+
72	Mar. 16	at BOS	O*	40-28-04	1-2	95	Marchand	0-1	1-2	25-33	Halak	Korpisalo	17,565
73	Mar. 19	at CGY	L	40-29-04	2-4	8,28p	Frolik	1-3	1-1	33-31	Rittich	Bobrovsky	18,288
74	Mar. 21	at EDM	L	40-30-04	1-4	58	Kassian	0-0	0-1	20-22	Koskinen	Korpisalo	18,347
75 76	Mar. 24	at VAN	W	41-30-04	5-0	77,18,19,28,77	Anderson	0-2	4-4	33-21	Bobrovsky	Demko	17,805
76 77	Mar. 26 Mar. 28	NYI MTL	W W	42-30-04 43-30-04	4-0 6-2	19p,9,28,13 58,28,9,20,28,17	Dzingel Panarin	1-1 0-2	0-0 2-2	33-26 30-28	Bobrovsky Bobrovsky	Greiss Price	17,928 18,641+
77 78	Mar. 30	at NSH	W	43-30-04 44-30-04	5-2 5-2	13,58,28,38,13	Bjorkstrand	0-2 0-5	2-2 2-2	30-28 32-25	Bobrovsky	Saros	17,751
78 79	Mar. 31	at BUF	W	45-30-04	4-0	18,28,71,77	Dubois	0-3	1-1	36-38	Bobrovsky	Ullmark	17,731
80	Apr. 2	BOS	Ĺ	45-31-04	2-6	28p,95p	Marchand	2-4	1-1	34-28	Rask	Bobrovsky	18,890 +
81	Apr. 5	at NYR	W**	46-31-04	3-2	19,9	Panarin	0-2	0-0	41-27	Bobrovsky	Georgiev	17,341
82	Apr. 6	at OTT	W	47-31-04	6-2	18,65,18,42,28,20	Dubois	0-0	0-0	27-29	Korpisalo	Anderson	18,425

GAME-BY-GAME RESULTS

	НОМЕ	•												
	GM	DATE	OPPONENT	DEC	RECORD	SCORE	CBJ GOALS	GWG	PP	PK	SF-SA	W-GOALIE	L-GOALIE	ATT
	1	Oct. 5	CAR	L	00-01-00	1-3	17	Aho	0-3	1-1	32-35	McElhinney	Bobrovsky	18,306+
	2	Oct. 9	COL	W	01-01-00	5-2	71,18p,9,71,77	Panarin	1-6	3-4	35-27	Bobrovsky	Grubauer	11,694
	3	Oct. 18	PHI	W	02-01-00	6-3	91,13,13,71,77,22	Foligno	0-2	2-2	28-35	Bobrovsky	Pickard	13,492
	4 5	Oct. 20 Oct. 23	CHI ARI	L L	02-02-00 02-03-00	1-4 1-4	8 18	Kruger Strome	0-4 0-3	3-3 2-3	38-26 36-26	Crawford Kuemper	Bobrovsky Bobrovsky	17,005 11,458
	6	Oct. 27	BUF	W*	03-03-00	5-4	18,9,13,13,9	Panarin	0-3	4-5	37-38	Korpisalo	Ullmark	15,642
	7	Oct. 30	DET	Ľ	03-04-00	3-5	77,65,18	Bertuzzi	0-5	1-2	37-32	Howard	Bobrovsky	14,288
	8	Nov. 6	DAL	W	04-04-00	4-1	91p,65,71,27	Nutivaara	1-3	1-2	34-28	Bobrovsky	Bishop	14,159
	9	Nov. 10	NYR	O**	04-04-01	4-5	13p,18,71,10s	Vesey	1-2	2-2	38-19	Georgiev	Korpisalo	18,384+
	10	Nov. 15	FLA	W	05-04-01	7-3	13s,17,18,37,91,77,38	Hannikainen	0-1	2-4	37-43	Korpisalo	Luongo	14,872
	11	Nov. 23	TOR	W	06-04-01	4-2	77,77,13s,37	Atkinson	0-2	3-3	24-34	Bobrovsky	Andersen	18,656+
	12 13	Nov. 29 Dec. 4	MIN CGY	W L	07-04-01 07-05-01	4-2 6-9	37,13p,20,9 8,77p,13,13,71,13	Nash Monahan	1-2 1-3	1-1 1-4	29-25 30-28	Bobrovsky Smith	Dubnyk Bobrovsky	15,210 14,885
	14	Dec. 4 Dec. 8	WSH	Ĺ	07-05-01	0-9	ο,/ / μ, ι ο, ι ο, ι ι, ι ο	Connolly	0-4	3-3	28-28	Holtby	Bobrovsky	18,501+
	15	Dec. 11	VAN	Ĺ	07-07-01	2-3	3,28	Virtanen	0-2	1-1	36-25	Markstrom	Korpisalo	14,689
	16	Dec. 13	LAK	w	08-07-01	4-1	45,9,9p,77	Panarin	1-3	3-3	41-30	Bobrovsky	Quick	15,087
	17	Dec. 15	ANA	0*	08-07-02	1-2	65	Sprong	0-3	1-1	37-22	Gibson	Bobrovsky	16,171
	18	Dec. 17	VGK	W	09-07-02	1-0	71	Foligno	0-2	1-1	31-28	Bobrovsky	Subban	15,008
	19	Dec. 20	NJD	W	10-07-02	2-1	71,13	Atkinson	0-4	2-2	38-30	Bobrovsky	Blackwood	15,595
	20	Dec. 28	TOR	L	10-08-02	2-4	71,9	Marner	0-2	1-2	29-29	Sparks	Bobrovsky	18,963+
	21	Dec. 31	OTT	W	11-08-02	6-3	8,18,18,8,13,77	Werenski	0-2	3-3	38-25	Bobrovsky	Hogberg	18,549+
	22 23	Jan. 10 Jan. 13	NSH NYR	W* W	12-08-02 13-08-02	4-3 7-5	38,9p,38,9p 9,91,13,45,71,58,71	Panarin Savard	2-2 0-5	2-2 3-3	33-35 40-27	Korpisalo Bobrovsky	Rinne Georgiev	17,065 17,417
	23 24	Jan. 15 Jan. 15	NJD	W	14-08-02	7-3 4-1	13,38,9,18p	Jenner	1-3	3-3 2-2	34-30	Korpisalo	Kinkaid	16,377
	25	Jan. 13 Jan. 18	MTL	L	14-08-02	1-4	13,36,9,16p 28	Tatar	0-2	3-3	35-26	Price	Korpisalo	18,892+
	26	Jan. 29	BUF	Ĺ	14-10-02	4-5	18,71p,17,13	Sheary	1-2	2-2	37-34	Hutton	Bobrovsky	15,615
	27	Feb. 2	STL	Ĺ	14-11-02	2-4	28,18	Tarasenko	0-1	2-2	20-33	Binnington	Korpisalo	18,681+
	28	Feb. 12	WSH	W	15-11-02	3-0	91,71,9	Duclair	0-4	1-1	32-20	Bobrovsky	Holtby	15,701
	29	Feb. 14	NYI	L	15-12-02	0-3		Cizikas	0-1	2-2	31-27	Greiss	Bobrovsky	16,531
	30	Feb. 18	TBL	L	15-13-02	1-5	45	Kucherov	0-4	1-3	40-20	Vasilevskiy	Korpisalo	16,411
	31	Feb. 23	SJS	W	16-13-02	4-0	38,95,13p,18	Jenner	1-2	2-2	26-26	Bobrovsky	Jones	19,025+
	32	Feb. 26	PIT	L \4/*	16-14-02	2-5	28,13p	Malkin	1-3	2-2	23-27	Murray	Bobrovsky	18,776+
	33 34	Feb. 28 Mar. 2	PHI EDM	W* L	17-14-02 17-15-02	4-3 0-4	28,9,4,3	Jones	0-3 0-1	1-2 1-1	40-31 30-24	Bobrovsky	Elliott	17,169
	35	Mar. 3	WPG	Ĺ	17-13-02	2-5	71p,3	Kassian Wheeler	1-4	3-3	42-26	Koskinen Hellebuyck	Bobrovsky Bobrovsky	18,628+ 16,091
	36	Mar. 9	PIT	W	18-16-02	4-1	38,13s,28,13	Atkinson	0-3	3-3	33-29	Bobrovsky	Murray	19,146+
	37	Mar. 12	BOS	W	19-16-02	7-4	77,19,38s,95,38,8p,38	Jenner	1-4	3-3	35-31	Bobrovsky	Rask	16,554
	38	Mar. 15	CAR	W	20-16-02	3-0	54,58,77s	McQuaid	0-1	2-2	20-46	Bobrovsky	Mrazek	18,832+
	39	Mar. 26	NYI	W	21-16-02	4-0	19p,9,28,13	Dzingel	1-1	0-0	33-26	Bobrovsky	Greiss	17,928
	40	Mar. 28	MTL	W	22-16-02	6-2	58,28,9,20,28,17	Panarin	0-2	2-2	30-28	Bobrovsky	Price	18,641+
	41	Apr. 2	BOS	L	22-17-02	2-6	28p,95p	Marchand	2-4	1-1	34-28	Rask	Bobrovsky	18,890 +
	ROAD		OPPONENT	DEC	RECORD	CCORE	CDICONIC	CWC	-	DI	CE CA	W COALIE	LCOALIE	
	GM	DATE	OPPONENT	1)+(KFC ()KI)	SCORE	CBJ GOALS	GWG	PP	PK	SF-SA	W-GOALIE	L-GOALIE	ATT
	1								16	2.2	20.20	Varnicala	Harrand	10 515
	1	Oct. 4	at DET	W*	01-00-00	3-2	13p,77,9	Panarin	1-6 2-3	2-3	39-20 32-41	Korpisalo	Howard Reimer	19,515 14 394
	2	Oct. 4 Oct. 11	at DET at FLA	W* W	01-00-00 02-00-00	3-2 5-4	13p,77,9 8p,9,91p,38,13	Panarin Atkinson	2-3	2-2	32-41	Korpisalo	Reimer	14,394
	2	Oct. 4 Oct. 11 Oct. 13	at DET at FLA at TBL	W* W L	01-00-00 02-00-00 02-01-00	3-2 5-4 2-8	13p,77,9 8p,9,91p,38,13 77,28	Panarin Atkinson Gourde	2-3 0-5	2-2 3-7	32-41 32-31	Korpisalo Vasilevskiy	Reimer Bobrovsky	14,394 19,092
	2	Oct. 4 Oct. 11	at DET at FLA	W* W	01-00-00 02-00-00	3-2 5-4	13p,77,9 8p,9,91p,38,13	Panarin Atkinson	2-3	2-2	32-41	Korpisalo	Reimer	14,394
	2 3 4	Oct. 4 Oct. 11 Oct. 13 Oct. 25	at DET at FLA at TBL at STL	W* W L W	01-00-00 02-00-00 02-01-00 03-01-00	3-2 5-4 2-8 7-4	13p,77,9 8p,9,91p,38,13 77,28 38p,91,38,58,77,91p,3	Panarin Atkinson Gourde Anderson	2-3 0-5 2-4	2-2 3-7 2-3	32-41 32-31 32-37	Korpisalo Vasilevskiy Korpisalo	Reimer Bobrovsky Johnson	14,394 19,092 17,068
	2 3 4 5 6 7	Oct. 4 Oct. 11 Oct. 13 Oct. 25 Nov. 1 Nov. 3 Nov. 4	at DET at FLA at TBL at STL at SJS at LAK at ANA	W* W L W L C*	01-00-00 02-00-00 02-01-00 03-01-00 04-01-00 04-02-00 04-02-01	3-2 5-4 2-8 7-4 4-1 1-4 2-3	13p,77,9 8p,9,91p,38,13 77,28 38p,91,38,58,77,91p,3 91,3,71,77s 8 18,18	Panarin Atkinson Gourde Anderson Jones Carter Fowler	2-3 0-5 2-4 0-1 0-5 0-6	2-2 3-7 2-3 3-3 3-4 5-5	32-41 32-31 32-37 27-45 27-29 26-30	Korpisalo Vasilevskiy Korpisalo Bobrovsky Campbell Gibson	Reimer Bobrovsky Johnson Dell Bobrovsky Korpisalo	14,394 19,092 17,068 15,879 18,230 16,727
	2 3 4 5 6 7 8	Oct. 4 Oct. 11 Oct. 13 Oct. 25 Nov. 1 Nov. 3 Nov. 4 Nov. 9	at DET at FLA at TBL at STL at SJS at LAK at ANA at WSH	W* W L W U C W	01-00-00 02-00-00 02-01-00 03-01-00 04-01-00 04-02-00 04-02-01 05-02-01	3-2 5-4 2-8 7-4 4-1 1-4 2-3 2-1	13p,77,9 8p,9,91p,38,13 77,28 38p,91,38,58,77,91p,3 91,3,71,77s 8 18,18 28p,91p	Panarin Atkinson Gourde Anderson Jones Carter Fowler Duclair	2-3 0-5 2-4 0-1 0-5 0-6 2-3	2-2 3-7 2-3 3-3 3-4 5-5 4-5	32-41 32-31 32-37 27-45 27-29 26-30 36-34	Korpisalo Vasilevskiy Korpisalo Bobrovsky Campbell Gibson Bobrovsky	Reimer Bobrovsky Johnson Dell Bobrovsky Korpisalo Holtby	14,394 19,092 17,068 15,879 18,230 16,727 18,506
	2 3 4 5 6 7 8	Oct. 4 Oct. 11 Oct. 13 Oct. 25 Nov. 1 Nov. 3 Nov. 4 Nov. 9 Nov. 12	at DET at FLA at TBL at STL at SJS at LAK at ANA at WSH at DAL	W* W L W U C W W W W W W W W W W W W	01-00-00 02-00-00 02-01-00 03-01-00 04-01-00 04-02-00 04-02-01 05-02-01	3-2 5-4 2-8 7-4 4-1 1-4 2-3 2-1 2-1	13p,77,9 8p,9,91p,38,13 77,28 38p,91,38,58,77,91p,3 91,3,71,77s 8 18,18 28p,91p 13p,18	Panarin Atkinson Gourde Anderson Jones Carter Fowler Duclair Dubois	2-3 0-5 2-4 0-1 0-5 0-6 2-3 1-3	2-2 3-7 2-3 3-3 3-4 5-5 4-5 4-4	32-41 32-31 32-37 27-45 27-29 26-30 36-34 28-27	Korpisalo Vasilevskiy Korpisalo Bobrovsky Campbell Gibson Bobrovsky Bobrovsky	Reimer Bobrovsky Johnson Dell Bobrovsky Korpisalo Holtby Khudobin	14,394 19,092 17,068 15,879 18,230 16,727 18,506 17,543
	2 3 4 5 6 7 8 9	Oct. 4 Oct. 11 Oct. 13 Oct. 25 Nov. 1 Nov. 3 Nov. 4 Nov. 9 Nov. 12 Nov. 17	at DET at FLA at TBL at STL at SJS at LAK at ANA at WSH at DAL at CAR	W* W L W U C W W U W W W W W W W W W	01-00-00 02-00-00 02-01-00 03-01-00 04-01-00 04-02-01 05-02-01 06-02-01 07-02-01	3-2 5-4 2-8 7-4 4-1 1-4 2-3 2-1 2-1 4-1	13p,77,9 8p,9,91p,38,13 77,28 38p,91,38,58,77,91p,3 91,3,71,77s 8 18,18 28p,91p 13p,18 13,13,8,13p	Panarin Atkinson Gourde Anderson Jones Carter Fowler Duclair Dubois Atkinson	2-3 0-5 2-4 0-1 0-5 0-6 2-3 1-3 1-5	2-2 3-7 2-3 3-3 3-4 5-5 4-5 4-4 3-3	32-41 32-31 32-37 27-45 27-29 26-30 36-34 28-27 24-31	Korpisalo Vasilevskiy Korpisalo Bobrovsky Campbell Gibson Bobrovsky Bobrovsky Bobrovsky	Reimer Bobrovsky Johnson Dell Bobrovsky Korpisalo Holtby Khudobin Darling	14,394 19,092 17,068 15,879 18,230 16,727 18,506 17,543 13,040
	2 3 4 5 6 7 8 9 10	Oct. 4 Oct. 11 Oct. 13 Oct. 25 Nov. 1 Nov. 3 Nov. 4 Nov. 9 Nov. 12 Nov. 17 Nov. 19	at DET at FLA at TBL at STL at SJS at LAK at ANA at WSH at DAL at CAR at TOR	W* W L W W L O* W W L	01-00-00 02-00-00 02-01-00 03-01-00 04-01-00 04-02-01 05-02-01 06-02-01 07-02-01 07-03-01	3-2 5-4 2-8 7-4 4-1 1-4 2-3 2-1 2-1 4-1 2-4	13p,77,9 8p,9,91p,38,13 77,28 38p,91,38,58,77,91p,3 91,3,71,77s 8 18,18 28p,91p 13p,18 13,13,8,13p 13,18	Panarin Atkinson Gourde Anderson Jones Carter Fowler Duclair Dubois Atkinson Hyman	2-3 0-5 2-4 0-1 0-5 0-6 2-3 1-3 1-5 0-0	2-2 3-7 2-3 3-3 3-4 5-5 4-5 4-4 3-3 0-0	32-41 32-31 32-37 27-45 27-29 26-30 36-34 28-27 24-31 39-26	Korpisalo Vasilevskiy Korpisalo Bobrovsky Campbell Gibson Bobrovsky Bobrovsky Bobrovsky Andersen	Reimer Bobrovsky Johnson Dell Bobrovsky Korpisalo Holtby Khudobin Darling Bobrovsky	14,394 19,092 17,068 15,879 18,230 16,727 18,506 17,543 13,040 19,134
	2 3 4 5 6 7 8 9 10 11	Oct. 4 Oct. 11 Oct. 13 Oct. 25 Nov. 1 Nov. 3 Nov. 4 Nov. 9 Nov. 12 Nov. 17 Nov. 19 Nov. 24	at DET at FLA at TBL at STL at SJS at LAK at ANA at WSH at DAL at CAR at TOR at PIT	W* W L W W L O* W W L	01-00-00 02-00-00 02-01-00 03-01-00 04-01-00 04-02-01 05-02-01 06-02-01 07-03-01 07-04-01	3-2 5-4 2-8 7-4 4-1 1-4 2-3 2-1 2-1 4-1 2-4	13p,77,9 8p,9,91p,38,13 77,28 38p,91,38,58,77,91p,3 91,3,71,77s 8 18,18 28p,91p 13p,18 13,13,8,13p 13,13	Panarin Atkinson Gourde Anderson Jones Carter Fowler Duclair Dubois Atkinson Hyman Guentzel	2-3 0-5 2-4 0-1 0-5 0-6 2-3 1-3 1-5 0-0	2-2 3-7 2-3 3-3 3-4 5-5 4-5 4-4 3-3 0-0 1-1	32-41 32-31 32-37 27-45 27-29 26-30 36-34 24-31 39-26 39-36	Korpisalo Vasilevskiy Korpisalo Bobrovsky Campbell Gibson Bobrovsky Bobrovsky Bobrovsky Andersen DeSmith	Reimer Bobrovsky Johnson Dell Bobrovsky Korpisalo Holtby Khudobin Darling Bobrovsky Korpisalo	14,394 19,092 17,068 15,879 18,230 16,727 18,506 17,543 13,040 19,134 18,602
	2 3 4 5 6 7 8 9 10 11 12	Oct. 4 Oct. 11 Oct. 13 Oct. 25 Nov. 1 Nov. 3 Nov. 4 Nov. 9 Nov. 12 Nov. 17 Nov. 19 Nov. 24 Nov. 26	at DET at FLA at TBL at STL at SJS at LAK at ANA at WSH at DAL at CAR at TOR at PIT at DET	W* W L W C O* W W L L W	01-00-00 02-00-00 02-01-00 03-01-00 04-01-00 04-02-01 05-02-01 06-02-01 07-02-01 07-03-01	3-2 5-4 2-8 7-4 4-1 1-4 2-3 2-1 2-1 4-1 2-4 2-4 7-5	13p,77,9 8p,9,91p,38,13 77,28 38p,91,38,58,77,91p,3 91,3,71,77s 8 18,18 28p,91p 13p,18 13,13,8,13p 13,18 4,13 18,77,9p,65,38,18,3	Panarin Atkinson Gourde Anderson Jones Carter Fowler Duclair Dubois Atkinson Hyman Guentzel Dubois	2-3 0-5 2-4 0-1 0-5 0-6 2-3 1-3 1-5 0-0 0-1 1-4	2-2 3-7 2-3 3-3 3-4 5-5 4-5 4-4 3-3 0-0 1-1 2-3	32-41 32-31 32-37 27-45 27-29 26-30 36-34 28-27 24-31 39-26 39-36 32-32	Korpisalo Vasilevskiy Korpisalo Bobrovsky Campbell Gibson Bobrovsky Bobrovsky Bobrovsky Andersen DeSmith Bobrovsky	Reimer Bobrovsky Johnson Dell Bobrovsky Korpisalo Holtby Khudobin Darling Bobrovsky Korpisalo Bernier	14,394 19,092 17,068 15,879 18,230 16,727 18,506 17,543 13,040 19,134 18,602 17,510
	2 3 4 5 6 7 8 9 10 11	Oct. 4 Oct. 11 Oct. 13 Oct. 25 Nov. 1 Nov. 3 Nov. 4 Nov. 9 Nov. 12 Nov. 17 Nov. 19 Nov. 24	at DET at FLA at TBL at STL at SJS at LAK at ANA at WSH at DAL at CAR at TOR at PIT	W* W L W W L O* W W L	01-00-00 02-00-00 02-01-00 03-01-00 04-01-00 04-02-01 05-02-01 06-02-01 07-03-01 07-04-01 08-04-01	3-2 5-4 2-8 7-4 4-1 1-4 2-3 2-1 2-1 4-1 2-4	13p,77,9 8p,9,91p,38,13 77,28 38p,91,38,58,77,91p,3 91,3,71,77s 8 18,18 28p,91p 13p,18 13,13,8,13p 13,13	Panarin Atkinson Gourde Anderson Jones Carter Fowler Duclair Dubois Atkinson Hyman Guentzel	2-3 0-5 2-4 0-1 0-5 0-6 2-3 1-3 1-5 0-0	2-2 3-7 2-3 3-3 3-4 5-5 4-5 4-4 3-3 0-0 1-1	32-41 32-31 32-37 27-45 27-29 26-30 36-34 24-31 39-26 39-36	Korpisalo Vasilevskiy Korpisalo Bobrovsky Campbell Gibson Bobrovsky Bobrovsky Bobrovsky Andersen DeSmith	Reimer Bobrovsky Johnson Dell Bobrovsky Korpisalo Holtby Khudobin Darling Bobrovsky Korpisalo	14,394 19,092 17,068 15,879 18,230 16,727 18,506 17,543 13,040 19,134 18,602 17,510 13,917 19,428
	2 3 4 5 6 7 8 9 10 11 11 12 13 14 15	Oct. 4 Oct. 11 Oct. 13 Oct. 25 Nov. 1 Nov. 3 Nov. 4 Nov. 9 Nov. 12 Nov. 17 Nov. 19 Nov. 24 Nov. 26 Dec. 1 Dec. 6 Dec. 22	at DET at FLA at TBL at STL at SJS at LAK at ANA at WSH at DAL at CAR at TOR at PIT at DET at NYI at PHI at PHI	W* W L W W L L W W W L L W W W L L W W W L L W W W W L L W	01-00-00 02-01-00 02-01-00 03-01-00 04-01-00 04-02-01 05-02-01 06-02-01 07-03-01 07-04-01 08-04-01 09-05-01 10-05-01	3-2 5-4 2-8 7-4 4-1 1-4 2-3 2-1 4-1 2-4 2-4 7-5 2-3 4-3	13p,77,9 8p,9,91p,38,13 77,28 38p,91,38,58,77,91p,3 91,3,71,77s 8 18,18 28p,91p 13p,18 13,13,8,13p 13,18 4,13 18,77,9p,65,38,18,3 37,18 3,17,38,3 8,13,13,9	Panarin Atkinson Gourde Anderson Jones Carter Fowler Duclair Dubois Atkinson Hyman Guentzel Dubois Cizikas Jones Panarin	2-3 0-5 2-4 0-1 0-5 0-6 2-3 1-3 1-5 0-0 0-1 1-4 0-2 0-5 0-2	2-2 3-7 2-3 3-3 3-4 5-5 4-5 4-4 3-3 0-0 1-1 2-3 3-3 3-3 3-3	32-41 32-31 32-37 27-45 27-29 26-30 36-34 28-27 24-31 39-26 39-36 32-32 30-29 30-29 19-37	Korpisalo Vasilevskiy Korpisalo Bobrovsky Campbell Gibson Bobrovsky Bobrovsky Bobrovsky Andersen DeSmith Bobrovsky Greiss Bobrovsky Bobrovsky	Reimer Bobrovsky Johnson Dell Bobrovsky Korpisalo Holtby Khudobin Darling Bobrovsky Korpisalo Bernier Bobrovsky Stolarz Hart	14,394 19,092 17,068 15,879 18,230 16,727 18,506 17,543 13,040 19,134 18,602 17,510 13,917 19,428 19,311
	2 3 4 5 6 7 8 9 10 11 12 13 14 15 16	Oct. 4 Oct. 11 Oct. 13 Oct. 25 Nov. 1 Nov. 3 Nov. 4 Nov. 9 Nov. 12 Nov. 17 Nov. 19 Nov. 24 Nov. 26 Dec. 1 Dec. 6 Dec. 22 Dec. 23	at DET at FLA at TBL at STL at SJS at LAK at ANA at WSH at DAL at CAR at TOR at PIT at DET at NYI at PHI at NJD	W* W L W W L CO* W W W L L W W L W W W W W W W W W W W	01-00-00 02-01-00 02-01-00 03-01-00 04-01-00 04-02-01 05-02-01 06-02-01 07-03-01 07-04-01 08-04-01 08-05-01 10-05-01 11-05-01	3-2 5-4 2-8 7-4 4-1 1-4 2-3 2-1 2-1 4-1 2-4 2-4 7-5 2-3 4-3 4-3 3-0	13p,77,9 8p,9,91p,38,13 77,28 38p,91,38,58,77,91p,3 91,3,71,77s 8 18,18 28p,91p 13p,18 13,13,8,13p 13,18 4,13 18,77,9p,65,38,18,3 37,18 3,17,38,3 8,13,13,9 13,28,9	Panarin Atkinson Gourde Anderson Jones Carter Fowler Duclair Dubois Atkinson Hyman Guentzel Dubois Cizikas Jones Panarin Atkinson	2-3 0-5 2-4 0-1 0-5 0-6 2-3 1-3 1-5 0-0 0-1 1-4 0-2 0-5 0-2	2-2 3-7 2-3 3-3 3-4 5-5 4-5 4-4 3-3 0-0 1-1 2-3 3-3 3-3 3-4 3-3	32-41 32-31 32-37 27-45 27-29 26-30 36-34 28-27 24-31 39-26 39-36 32-32 30-29 30-26 19-37 20-39	Korpisalo Vasilevskiy Korpisalo Bobrovsky Campbell Gibson Bobrovsky Bobrovsky Bobrovsky Andersen DeSmith Bobrovsky Greiss Bobrovsky Bobrovsky	Reimer Bobrovsky Johnson Dell Bobrovsky Korpisalo Holtby Khudobin Darling Bobrovsky Korpisalo Bernier Bobrovsky Stolarz Hart Kinkaid	14,394 19,092 17,068 15,879 18,230 16,727 18,506 17,543 13,040 19,134 18,602 17,510 13,917 19,428 19,311 12,872
	2 3 4 5 6 7 8 9 10 11 12 13 14 15 16 17	Oct. 4 Oct. 11 Oct. 13 Oct. 25 Nov. 1 Nov. 3 Nov. 4 Nov. 9 Nov. 12 Nov. 17 Nov. 19 Nov. 24 Nov. 26 Dec. 1 Dec. 6 Dec. 22 Dec. 23 Dec. 27	at DET at FLA at TBL at SJS at LAK at ANA at WSH at DAL at CAR at TOR at TOR at PIT at NYI at PHI at NJD at NYR	W* W L W U C W W U U W W W U U W W W W W W W W	01-00-00 02-00-00 02-01-00 03-01-00 04-01-00 04-02-01 05-02-01 07-02-01 07-03-01 08-04-01 08-05-01 10-05-01 11-05-01 12-05-01	3-2 5-4 2-8 7-4 4-1 1-4 2-3 2-1 2-1 2-1 2-4 7-5 2-3 4-3 4-3 3-0 4-3	13p,77,9 8p,9,91p,38,13 77,28 38p,91,38,58,77,91p,3 91,3,71,77s 8 18,18 28p,91p 13p,18 13,13,8,13p 13,18 4,13 18,77,9p,65,38,18,3 37,18 3,17,38,3 8,13,13,9 13,28,9 28,58,8,18	Panarin Atkinson Gourde Anderson Jones Carter Fowler Duclair Dubois Atkinson Hyman Guentzel Dubois Cizikas Jones Panarin Atkinson Dubois	2-3 0-5 2-4 0-1 0-5 0-6 2-3 1-3 1-5 0-0 0-1 1-4 0-2 0-5 0-2 0-4 0-1	2-2 3-7 2-3 3-3 3-4 5-5 4-5 4-4 3-3 0-0 1-1 2-3 3-3 3-3 3-4 3-3 0-1	32-41 32-31 32-37 27-45 27-29 26-30 36-34 28-27 24-31 39-26 39-36 32-32 30-29 30-26 19-37 20-39 29-22	Korpisalo Vasilevskiy Korpisalo Bobrovsky Campbell Gibson Bobrovsky Bobrovsky Bobrovsky Andersen DeSmith Bobrovsky Greiss Bobrovsky Bobrovsky Korpisalo	Reimer Bobrovsky Johnson Dell Bobrovsky Korpisalo Holtby Khudobin Darling Bobrovsky Korpisalo Bernier Bobrovsky Stolarz Hart Kinkaid Lundqvist	14,394 19,092 17,068 15,879 18,230 16,727 18,506 17,543 13,040 19,134 18,602 17,510 13,917 19,428 19,311 12,872 18,006
	2 3 4 5 6 7 8 9 10 11 12 13 14 15 16 17 18	Oct. 4 Oct. 11 Oct. 13 Oct. 25 Nov. 1 Nov. 3 Nov. 4 Nov. 9 Nov. 12 Nov. 17 Nov. 19 Nov. 24 Nov. 26 Dec. 1 Dec. 6 Dec. 22 Dec. 23 Dec. 27 Jan. 4	at DET at FLA at TBL at STL at SJS at LAK at ANA at WSH at DAL at CAR at TOR at PIT at DET at NYI at PHI at PHI at PHI at NJD at NYR at CAR	W* W L W W L L W* W W L L W* W L L W* W L L W* W W L L W* W W W W	01-00-00 02-00-00 02-01-00 03-01-00 04-01-00 04-02-01 05-02-01 07-02-01 07-03-01 07-04-01 08-05-01 10-05-01 11-05-01 12-06-01	3-2 5-4 2-8 7-4 4-1 1-4 2-3 2-1 2-1 4-1 2-4 7-5 2-3 4-3 4-3 3-0 4-3 2-4	13p,77,9 8p,9,91p,38,13 77,28 38p,91,38,58,77,91p,3 91,3,71,77s 8 18,18 28p,91p 13p,18 13,13,8,13p 13,18 4,13 18,77,9p,65,38,18,3 37,18 3,17,38,3 8,13,13,9 13,28,9 28,58,8,18 28,9	Panarin Atkinson Gourde Anderson Jones Carter Fowler Duclair Dubois Atkinson Hyman Guentzel Dubois Cizikas Jones Panarin Atkinson Dubois McKegg	2-3 0-5 2-4 0-1 0-5 0-6 2-3 1-3 1-5 0-0 0-1 1-4 0-2 0-5 0-2 0-4 0-1 0-1	2-2 3-7 2-3 3-3 3-4 5-5 4-5 4-4 3-3 0-0 1-1 2-3 3-3 3-3 3-4 3-3 0-1 2-2	32-41 32-31 32-37 27-45 27-29 26-30 36-34 28-27 24-31 39-26 39-36 32-32 30-29 30-26 19-37 20-39 29-22 24-31	Korpisalo Vasilevskiy Korpisalo Bobrovsky Campbell Gibson Bobrovsky Bobrovsky Andersen DeSmith Bobrovsky Greiss Bobrovsky Bobrovsky Greiss Bobrovsky Bobrovsky Bobrovsky Bobrovsky Bobrovsky	Reimer Bobrovsky Johnson Dell Bobrovsky Korpisalo Holtby Khudobin Darling Bobrovsky Korpisalo Bernier Bobrovsky Stolarz Hart Kinkaid Lundqvist Bobrovsky	14,394 19,092 17,068 15,879 18,230 16,727 18,506 17,543 13,040 19,134 18,602 17,510 13,917 19,428 19,311 12,872 18,006 15,346
	2 3 4 5 6 7 8 9 10 11 12 13 14 15 16 17 18 19 20	Oct. 4 Oct. 11 Oct. 13 Oct. 25 Nov. 1 Nov. 3 Nov. 4 Nov. 9 Nov. 12 Nov. 17 Nov. 19 Nov. 24 Nov. 26 Dec. 1 Dec. 6 Dec. 22 Dec. 23 Dec. 27 Jan. 4 Jan. 5	at DET at FLA at TBL at STL at SJS at LAK at ANA at WSH at DAL at CAR at TOR at PIT at DET at NYI at PHI at NJD at NJD at NJD at NYR at CAR at FLA	W* W L W U C W W U U W U U W U U W W U U W W W W	01-00-00 02-01-00 02-01-00 03-01-00 04-01-00 04-02-01 05-02-01 07-02-01 07-03-01 07-04-01 08-05-01 10-05-01 11-05-01 12-05-01 13-06-01	3-2 5-4 2-8 7-4 4-1 1-4 2-3 2-1 2-1 4-1 2-4 2-4 7-5 2-3 4-3 3-0 4-3 2-4 4-3	13p,77,9 8p,9,91p,38,13 77,28 38p,91,38,58,77,91p,3 91,3,71,77s 8 18,18 28p,91p 13p,18 13,13,8,13p 13,18 4,13 18,77,9p,65,38,18,3 37,18 3,17,38,3 8,13,13,9 13,28,9 28,58,8,18	Panarin Atkinson Gourde Anderson Jones Carter Fowler Duclair Dubois Atkinson Hyman Guentzel Dubois Cizikas Jones Panarin Atkinson Dubois McKegg Jones	2-3 0-5 2-4 0-1 0-5 0-6 2-3 1-3 1-5 0-0 0-1 1-4 0-2 0-5 0-2 0-4 0-1 0-1	2-2 3-7 2-3 3-3 3-4 5-5 4-5 4-4 3-3 0-0 1-1 2-3 3-3 3-3 3-4 3-3 0-1 1-1 2-1	32-41 32-31 32-37 27-45 27-29 26-30 36-34 28-27 24-31 39-26 39-36 32-32 30-29 30-26 19-37 20-39 29-22 24-31 35-30	Korpisalo Vasilevskiy Korpisalo Bobrovsky Campbell Gibson Bobrovsky Bobrovsky Andersen DeSmith Bobrovsky Greiss Bobrovsky Bobrovsky Modersen DeSmith Bobrovsky Greiss Bobrovsky Bobrovsky Bobrovsky Bobrovsky Bobrovsky	Reimer Bobrovsky Johnson Dell Bobrovsky Korpisalo Holtby Khudobin Darling Bobrovsky Korpisalo Bernier Bobrovsky Stolarz Hart Kinkaid Lundqvist Bobrovsky Reimer	14,394 19,092 17,068 15,879 18,230 16,727 18,506 17,543 13,040 19,134 18,602 17,510 13,917 19,428 19,311 12,872 18,006 15,346 15,213
	2 3 4 5 6 7 8 9 110 111 12 13 14 15 16 17 18 20 21	Oct. 4 Oct. 11 Oct. 13 Oct. 25 Nov. 1 Nov. 3 Nov. 4 Nov. 9 Nov. 12 Nov. 17 Nov. 19 Nov. 24 Nov. 26 Dec. 1 Dec. 6 Dec. 22 Dec. 23 Dec. 27 Jan. 4 Jan. 8	at DET at FLA at TBL at STL at SJS at LAK at ANA at WSH at DAL at CAR at TOR at PIT at DET at NYI at PHI at NJD at NYR at CAR at TOR	W* W L W L O* W W L L W* W W L L W* L L L L	01-00-00 02-01-00 02-01-00 03-01-00 04-01-00 04-02-01 05-02-01 06-02-01 07-03-01 07-04-01 08-04-01 09-05-01 10-05-01 11-05-01 12-05-01 13-06-01 13-06-01	3-2 5-4 2-8 7-4 4-1 1-4 2-3 2-1 4-1 2-4 2-4 7-5 2-3 4-3 3-0 4-3 3-0 4-3 3-0	13p,77,9 8p,9,91p,38,13 77,28 38p,91,38,58,77,91p,3 91,3,71,77s 8 18,18 28p,91p 13p,18 13,18,13p 13,18 4,13 18,77,9p,65,38,18,3 37,18 3,17,38,3 8,13,13,9 13,28,9 28,58,8,18 28,9 91,77,17,3	Panarin Atkinson Gourde Anderson Jones Carter Fowler Duclair Dubois Atkinson Hyman Guentzel Dubois Cizikas Jones Panarin Atkinson Dubois McKegg Jones Joseph	2-3 0-5 2-4 0-1 0-5 0-6 2-3 1-5 0-0 0-1 1-4 0-2 0-5 0-2 0-4 0-1 0-1 0-2 0-1	2-2 3-7 2-3 3-3 3-4 5-5 4-5 4-4 3-3 0-0 1-1 2-3 3-3 3-3 3-4 3-3 1-1 1-1	32-41 32-31 32-37 27-45 27-29 26-30 36-34 28-27 24-31 39-26 39-36 32-32 30-29 30-29 30-26 19-37 20-39 29-22 24-31 35-30 31-22	Korpisalo Vasilevskiy Korpisalo Bobrovsky Campbell Gibson Bobrovsky Bobrovsky Andersen DeSmith Bobrovsky Greiss Bobrovsky Bobrovsky Korpisalo McElhinney Bobrovsky Vasilevskiy	Reimer Bobrovsky Johnson Dell Bobrovsky Korpisalo Holtby Khudobin Darling Bobrovsky Korpisalo Bernier Bobrovsky Stolarz Hart Kinkaid Lundqvist Bobrovsky Reimer Bobrovsky	14,394 19,092 17,068 15,879 18,230 16,727 18,506 17,543 13,040 19,134 18,602 17,510 13,917 19,428 19,311 12,872 18,006 15,346 15,213 19,092
	2 3 4 5 6 7 8 9 11 12 13 14 15 16 17 18 19 20 21 22	Oct. 4 Oct. 11 Oct. 13 Oct. 25 Nov. 1 Nov. 3 Nov. 4 Nov. 9 Nov. 12 Nov. 17 Nov. 19 Nov. 24 Dec. 1 Dec. 6 Dec. 22 Dec. 23 Dec. 27 Jan. 4 Jan. 5 Jan. 8 Jan. 12	at DET at FLA at TBL at SJS at LAK at ANA at WSH at DAL at CAR at TOR at PIT at NYI at PHI at NJD at NYR at CAR at FLA at TBL at TBL at WSH	W* W L W W L O* W W L L W* W L W*	01-00-00 02-00-00 02-01-00 03-01-00 04-01-00 04-02-01 06-02-01 07-02-01 07-03-01 08-04-01 08-05-01 10-05-01 11-05-01 12-06-01 13-06-01 13-07-01	3-2 5-4 2-8 7-4 4-1 1-4 2-3 2-1 2-1 4-1 2-4 7-5 2-3 4-3 4-3 3-0 4-3 2-4 4-3 0-4 2-1	13p,77,9 8p,9,91p,38,13 77,28 38p,91,38,58,77,91p,3 91,3,71,77s 8 18,18 28p,91p 13p,18 13,13,8,13p 13,18 4,13 18,77,9p,65,38,18,3 37,18 3,17,38,3 8,13,13,9 13,28,9 28,58,8,18 28,9 91,77,17,3	Panarin Atkinson Gourde Anderson Jones Carter Fowler Duclair Dubois Atkinson Hyman Guentzel Dubois Cizikas Jones Panarin Atkinson Dubois McKegg Jones Joseph Panarin	2-3 0-5 2-4 0-1 0-5 0-6 2-3 1-3 1-5 0-0 0-1 1-4 0-2 0-5 0-2 0-4 0-1 0-2 0-1 1-3	2-2 3-7 2-3 3-3 3-4 5-5 4-5 4-4 3-3 0-0 1-1 2-3 3-3 3-4 3-3 0-1 2-2 1-1 1-1 2-2	32-41 32-31 32-37 27-45 27-29 26-30 36-34 28-27 24-31 39-26 39-36 32-32 30-29 30-26 19-37 20-39 29-22 24-31 35-30 31-22 22-33	Korpisalo Vasilevskiy Korpisalo Bobrovsky Campbell Gibson Bobrovsky Bobrovsky Bobrovsky Andersen DeSmith Bobrovsky Greiss Bobrovsky Bobrovsky Bobrovsky Korpisalo McElhinney Bobrovsky Vasilevskiy Korpisalo	Reimer Bobrovsky Johnson Dell Bobrovsky Korpisalo Holtby Khudobin Darling Bobrovsky Korpisalo Bernier Bobrovsky Stolarz Hart Kinkaid Lundqvist Bobrovsky Reimer Bobrovsky Copley	14,394 19,092 17,068 15,879 18,230 16,727 18,506 17,543 13,040 19,134 18,602 17,510 13,917 19,428 19,311 12,872 18,006 15,346 15,213 19,092 18,506
	2 3 4 5 6 7 8 9 110 111 12 13 14 15 16 17 18 20 21	Oct. 4 Oct. 11 Oct. 13 Oct. 25 Nov. 1 Nov. 3 Nov. 4 Nov. 9 Nov. 12 Nov. 17 Nov. 19 Nov. 24 Nov. 26 Dec. 1 Dec. 6 Dec. 22 Dec. 23 Dec. 27 Jan. 4 Jan. 8	at DET at FLA at TBL at STL at SJS at LAK at ANA at WSH at DAL at CAR at TOR at PIT at DET at NYI at PHI at NJD at NYR at CAR at TOR	W* W L W L O* W W L L W* W W L L W* L L L L	01-00-00 02-01-00 02-01-00 03-01-00 04-01-00 04-02-01 05-02-01 06-02-01 07-03-01 07-04-01 08-04-01 09-05-01 10-05-01 11-05-01 12-05-01 13-06-01 13-06-01	3-2 5-4 2-8 7-4 4-1 1-4 2-3 2-1 4-1 2-4 2-4 7-5 2-3 4-3 3-0 4-3 3-0 4-3 3-0	13p,77,9 8p,9,91p,38,13 77,28 38p,91,38,58,77,91p,3 91,3,71,77s 8 18,18 28p,91p 13p,18 13,18,13p 13,18 4,13 18,77,9p,65,38,18,3 37,18 3,17,38,3 8,13,13,9 13,28,9 28,58,8,18 28,9 91,77,17,3	Panarin Atkinson Gourde Anderson Jones Carter Fowler Duclair Dubois Atkinson Hyman Guentzel Dubois Cizikas Jones Panarin Atkinson Dubois McKegg Jones Joseph	2-3 0-5 2-4 0-1 0-5 0-6 2-3 1-5 0-0 0-1 1-4 0-2 0-5 0-2 0-4 0-1 0-1 0-2 0-1	2-2 3-7 2-3 3-3 3-4 5-5 4-5 4-4 3-3 0-0 1-1 2-3 3-3 3-3 3-4 3-3 1-1 1-1	32-41 32-31 32-37 27-45 27-29 26-30 36-34 28-27 24-31 39-26 39-36 32-32 30-29 30-29 30-26 19-37 20-39 29-22 24-31 35-30 31-22	Korpisalo Vasilevskiy Korpisalo Bobrovsky Campbell Gibson Bobrovsky Bobrovsky Andersen DeSmith Bobrovsky Greiss Bobrovsky Bobrovsky Korpisalo McElhinney Bobrovsky Vasilevskiy	Reimer Bobrovsky Johnson Dell Bobrovsky Korpisalo Holtby Khudobin Darling Bobrovsky Korpisalo Bernier Bobrovsky Stolarz Hart Kinkaid Lundqvist Bobrovsky Reimer Bobrovsky	14,394 19,092 17,068 15,879 18,230 16,727 18,506 17,543 13,040 19,134 18,602 17,510 13,917 19,428 19,311 12,872 18,006 15,346 15,213 19,092 18,506 19,054
	2 3 4 5 6 6 7 8 9 10 11 12 13 14 15 16 17 18 19 20 21 22 22 23	Oct. 4 Oct. 11 Oct. 13 Oct. 25 Nov. 1 Nov. 3 Nov. 4 Nov. 9 Nov. 12 Nov. 17 Nov. 19 Nov. 24 Nov. 26 Dec. 1 Dec. 6 Dec. 22 Dec. 23 Dec. 27 Jan. 4 Jan. 5 Jan. 8 Jan. 12 Jan. 19	at DET at FLA at TBL at STL at SJS at LAK at ANA at WSH at DAL at CAR at TOR at PIT at NYI at PHI at PHI at NJD at NYR at CAR at FLA at TBL at TBL at WSH at MIN	W* W L W U C W W U U W W U U W W U U W W U U W U U W U U W U U W U U W U U W U	01-00-00 02-00-00 02-01-00 03-01-00 04-01-00 04-02-01 05-02-01 07-02-01 07-03-01 07-04-01 08-04-01 08-05-01 10-05-01 11-05-01 12-06-01 13-06-01 13-07-01 14-08-01	3-2 5-4 2-8 7-4 4-1 1-4 2-3 2-1 2-1 4-1 2-4 7-5 2-3 4-3 4-3 3-0 4-3 2-4 4-3 0-4 2-1 1-2	13p,77,9 8p,9,91p,38,13 77,28 38p,91,38,58,77,91p,3 91,3,71,77s 8 18,18 28p,91p 13p,18 13,13,8,13p 13,18 4,13 18,77,9p,65,38,18,3 37,18 3,17,38,3 8,13,13,9 13,28,9 28,58,8,18 28,9 91,77,17,3	Panarin Atkinson Gourde Anderson Jones Carter Fowler Duclair Dubois Atkinson Hyman Guentzel Dubois Cizikas Jones Panarin Atkinson Dubois McKegg Jones Joseph Panarin Parise	2-3 0-5 2-4 0-1 0-5 0-6 2-3 1-3 1-5 0-0 0-1 1-4 0-2 0-5 0-2 0-4 0-1 0-1 1-3 1-4	2-2 3-7 2-3 3-3 3-4 5-5 4-4 3-3 0-0 1-1 2-3 3-3 3-3 3-4 3-3 0-1 2-2 1-1 1-1 1-1 2-2 4-4	32-41 32-31 32-37 27-45 27-29 26-30 36-34 28-27 24-31 39-26 39-36 30-29 30-26 19-37 20-39 29-22 24-31 35-30 31-22 22-33 20-31	Korpisalo Vasilevskiy Korpisalo Bobrovsky Campbell Gibson Bobrovsky Bobrovsky Andersen DeSmith Bobrovsky Greiss Bobrovsky Bobrovsky Bobrovsky Bobrovsky Korpisalo McElhinney Bobrovsky Vasilevskiy Korpisalo Dubnyk	Reimer Bobrovsky Johnson Dell Bobrovsky Korpisalo Holtby Khudobin Darling Bobrovsky Korpisalo Bernier Bobrovsky Stolarz Hart Kinkaid Lundqvist Bobrovsky Reimer Bobrovsky Reimer Bobrovsky	14,394 19,092 17,068 15,879 18,230 16,727 18,506 17,543 13,040 19,134 18,602 17,510 13,917 19,428 19,311 12,872 18,006 15,346 15,213 19,092 18,506 19,054 15,321 15,398
	2 3 4 5 6 7 8 9 10 11 12 13 14 15 16 17 18 19 20 21 22 23 24	Oct. 4 Oct. 11 Oct. 13 Oct. 25 Nov. 1 Nov. 3 Nov. 4 Nov. 9 Nov. 12 Nov. 17 Nov. 19 Nov. 24 Nov. 26 Dec. 1 Dec. 6 Dec. 22 Dec. 23 Dec. 23 Jan. 4 Jan. 5 Jan. 8 Jan. 12 Jan. 19 Jan. 31	at DET at FLA at TBL at STL at SJS at LAK at ANA at WSH at DAL at CAR at TOR at PIT at DET at NYI at PHI at NHD at NYR at CAR at TAR at TAR at TBL at TBL at WSH at MIN at WPG	W* W L W U C W W U U W U U W U U W U U W U U W U	01-00-00 02-00-00 02-01-00 03-01-00 04-01-00 04-02-01 05-02-01 07-02-01 07-03-01 07-04-01 08-05-01 10-05-01 11-05-01 11-05-01 11-05-01 13-06-01 13-07-01 14-07-01 14-09-01	3-2 5-4 2-8 7-4 4-1 1-4 2-3 2-1 2-1 4-1 2-4 2-4 7-5 2-3 4-3 3-0 4-3 2-4 4-3 0-4 2-1 1-2 3-4	13p,77,9 8p,9,91p,38,13 77,28 38p,91,38,58,77,91p,3 91,3,71,77s 8 18,18 28p,91p 13p,18 13,13,8,13p 13,18 4,13 18,77,9p,65,38,18,3 37,18 3,17,38,3 8,13,13,9 13,28,9 28,58,8,18 28,9 91,77,17,3 13,9p 9p 9,77p,28	Panarin Atkinson Gourde Anderson Jones Carter Fowler Duclair Dubois Atkinson Hyman Guentzel Dubois Cizikas Jones Panarin Atkinson Dubois McKegg Jones Joseph Panarin Parise Connor	2-3 0-5 2-4 0-1 0-5 0-6 2-3 1-3 1-5 0-0 0-1 1-4 0-2 0-5 0-2 0-1 0-1 0-2 0-1 1-3 1-4 1-3	2-2 3-7 2-3 3-3 3-4 5-5 4-4 3-3 0-0 1-1 2-3 3-3 3-3 3-4 3-3 0-1 1-1 1-1 2-2 1-1 1-1 2-4 4-4 3-4	32-41 32-31 32-37 27-45 27-29 26-30 36-34 28-27 24-31 39-26 39-36 32-32 30-29 30-26 19-37 20-39 29-22 24-31 35-30 31-22 22-33 20-31 31-26	Korpisalo Vasilevskiy Korpisalo Bobrovsky Campbell Gibson Bobrovsky Bobrovsky Andersen DeSmith Bobrovsky Greiss Bobrovsky Bobrovsky Bobrovsky Bobrovsky Korpisalo McElhinney Bobrovsky Vasilevskiy Korpisalo Dubnyk Hellebuyck	Reimer Bobrovsky Johnson Dell Bobrovsky Korpisalo Holtby Khudobin Darling Bobrovsky Korpisalo Bernier Bobrovsky Stolarz Hart Kinkaid Lundqvist Bobrovsky Reimer Bobrovsky Copley Bobrovsky Bobrovsky	14,394 19,092 17,068 15,879 18,230 16,727 18,506 17,543 13,040 19,134 18,602 17,510 13,917 19,428 19,311 12,872 18,006 15,346 15,213 19,092 18,506 19,054 15,321 15,398 15,319
	2 3 4 5 6 6 7 8 9 10 11 12 13 14 15 16 17 18 19 20 21 22 23 24 25 26 27	Oct. 4 Oct. 11 Oct. 13 Oct. 25 Nov. 1 Nov. 3 Nov. 4 Nov. 9 Nov. 12 Nov. 17 Nov. 19 Nov. 24 Nov. 26 Dec. 1 Dec. 6 Dec. 22 Dec. 23 Dec. 27 Jan. 4 Jan. 5 Jan. 8 Jan. 12 Jan. 19 Jan. 31 Feb. 5 Feb. 7 Feb. 9	at DET at FLA at TBL at STL at SJS at LAK at ANA at WSH at DAL at CAR at TOR at PIT at NYI at PHI at NJD at NYR at CAR at TBL at TBL at WSH at WSH at WSH at WSH at WSH at WSH at CAR at FLA at TBL at TBL at WSH at WSH at WSH at WCOL at ARI at VGK	W* W L W W L O* W W L L W* L W* L W* L W	01-00-00 02-00-00 02-01-00 03-01-00 04-01-00 04-02-01 05-02-01 07-02-01 07-03-01 08-04-01 08-05-01 10-05-01 11-05-01 12-06-01 13-06-01 13-06-01 14-09-01 14-09-01 16-09-01	3-2 5-4 2-8 7-4 4-1 1-4 2-3 2-1 2-1 2-1 2-4 7-5 2-3 4-3 3-0 4-3 2-4 4-3 0-4 2-1 1-2 3-4 6-3 4-2 4-3	13p,77,9 8p,9,91p,38,13 77,28 38p,91,38,58,77,91p,3 91,3,71,77s 8 18,18 28p,91p 13p,18 13,13,8,13p 13,18 4,13 18,77,9p,65,38,18,3 37,18 3,17,38,3 8,13,13,9 13,28,9 28,58,8,18 28,9 91,77,17,3 13,9p 9p 9,77p,28 28,18,13,77,10p,18 45,58,77p,38 77,913,13p	Panarin Atkinson Gourde Anderson Jones Carter Fowler Duclair Dubois Atkinson Hyman Guentzel Dubois Cizikas Jones Panarin Atkinson Dubois McKegg Jones Joseph Panarin Parise Connor Anderson Atkinson	2-3 0-5 2-4 0-1 0-5 0-6 2-3 1-3 1-5 0-0 0-1 1-4 0-2 0-5 0-2 0-1 0-1 1-3 1-4 1-3 1-2 1-2	2-2 3-7 2-3 3-3 3-4 5-5 4-4 3-3 0-0 1-1 2-2 3-3 3-3 3-3 3-4 3-3 0-1 2-2 1-1 1-1 1-2 2-2 4-4 3-4 4-4 3-3 1-1	32-41 32-31 32-37 27-45 27-29 26-30 36-34 28-27 24-31 39-26 39-36 30-29 30-26 19-37 20-39 29-22 24-31 35-30 31-22 22-33 20-31 31-26 37-30 33-31 33-23	Korpisalo Vasilevskiy Korpisalo Bobrovsky Campbell Gibson Bobrovsky Bobrovsky Andersen DeSmith Bobrovsky Greiss Bobrovsky Bobrovsky Bobrovsky Bobrovsky Korpisalo McElhinney Bobrovsky Vasilevskiy Korpisalo Dubnyk Hellebuyck Bobrovsky Bobrovsky Bobrovsky	Reimer Bobrovsky Johnson Dell Bobrovsky Korpisalo Holtby Khudobin Darling Bobrovsky Korpisalo Bernier Bobrovsky Stolarz Hart Kinkaid Lundqvist Bobrovsky Reimer Bobrovsky Reimer Bobrovsky Grubauer Kuemper Fleury	14,394 19,092 17,068 15,879 18,230 16,727 18,506 17,543 13,040 19,134 18,602 17,510 13,917 19,428 19,311 12,872 18,006 15,346 15,213 19,092 18,506 19,054 15,321 15,398 15,319 18,301
	2 3 4 5 6 7 8 9 10 11 12 13 14 15 16 17 18 19 20 21 22 22 22 22 24 25 27 28	Oct. 4 Oct. 11 Oct. 13 Oct. 25 Nov. 1 Nov. 3 Nov. 4 Nov. 9 Nov. 12 Nov. 17 Nov. 19 Nov. 24 Nov. 26 Dec. 1 Dec. 6 Dec. 22 Dec. 23 Dec. 27 Jan. 4 Jan. 5 Jan. 8 Jan. 12 Jan. 19 Jan. 31 Feb. 5 Feb. 7 Feb. 9 Feb. 16	at DET at FLA at TBL at STL at SJS at LAK at ANA at WSH at DAL at CAR at TOR at PIT at DET at NYI at PHI at NHI at NHI at NHI at NYR at CAR at TBL at WSH at MIN at WBH at MIN at WPG at COL at ARI at VGK at CHI	W* W L W U C W W U U W W U U W W W U U W W W W	01-00-00 02-00-00 02-01-00 03-01-00 04-01-00 04-02-01 05-02-01 07-02-01 07-03-01 07-04-01 08-05-01 10-05-01 11-05-01 11-05-01 12-06-01 13-06-01 14-09-01 15-09-01 17-09-01	3-2 5-4 2-8 7-4 4-1 1-4 2-3 2-1 2-1 4-1 2-4 7-5 2-3 4-3 3-0 4-3 2-4 4-3 0-4 2-1 1-2 3-4 6-3 4-3 5-2	13p,77,9 8p,9,91p,38,13 77,28 38p,91,38,58,77,91p,3 91,3,71,77s 8 18,18 28p,91p 13p,18 13,13,8,13p 13,18 4,13 18,77,9p,65,38,18,3 37,18 3,17,38,3 8,13,13,9 13,28,9 28,58,8,18 28,9 91,77,17,3 13,9p 9p 9,77p,28 28,18,13,77,10p,18 45,58,77p,38 77,91,3,13p 18,9,13,9,77	Panarin Atkinson Gourde Anderson Jones Carter Fowler Duclair Dubois Atkinson Hyman Guentzel Dubois Cizikas Jones Panarin Atkinson Dubois McKegg Jones Joseph Panarin Parise Connor Anderson Atkinson Atkinson	2-3 0-5 2-4 0-1 0-5 0-6 2-3 1-3 1-5 0-0 0-1 1-4 0-2 0-5 0-2 0-1 0-1 0-2 0-1 1-3 1-4 1-3 1-2 1-2 1-2	2-2 3-7 2-3 3-3 3-4 5-5 4-4 3-3 0-0 1-1 2-3 3-3 3-3 3-4 3-3 0-1 2-2 1-1 1-1 2-2 4-4 3-4 4-4 3-3 1-1 0-1	32-41 32-31 32-37 27-45 27-29 26-30 36-34 28-27 24-31 39-26 39-36 30-29 30-26 19-37 20-39 29-22 24-31 35-30 31-22 22-33 20-31 31-26 37-30 33-31 33-23 30-41	Korpisalo Vasilevskiy Korpisalo Bobrovsky Campbell Gibson Bobrovsky Bobrovsky Andersen DeSmith Bobrovsky Greiss Bobrovsky Bobrovsky Korpisalo McElhinney Bobrovsky Vasilevskiy Korpisalo Dubnyk Hellebuyck Bobrovsky Bobrovsky	Reimer Bobrovsky Johnson Dell Bobrovsky Korpisalo Holtby Khudobin Darling Bobrovsky Korpisalo Bernier Bobrovsky Stolarz Hart Kinkaid Lundqvist Bobrovsky Reimer Bobrovsky Copley Bobrovsky Grubauer Kuemper Fleury Ward	14,394 19,092 17,068 15,879 18,230 16,727 18,506 17,543 13,040 19,134 18,602 17,510 13,917 19,428 19,311 12,872 18,006 15,346 15,213 19,092 18,506 19,054 15,321 15,398 15,319 18,301 22,196
	2 3 4 5 6 6 7 8 9 10 11 12 13 14 15 16 17 18 19 20 21 22 22 23 24 25 26 27 28 28 29 29 20 20 20 20 20 20 20 20 20 20 20 20 20	Oct. 4 Oct. 11 Oct. 13 Oct. 25 Nov. 1 Nov. 3 Nov. 4 Nov. 9 Nov. 12 Nov. 17 Nov. 19 Nov. 24 Nov. 26 Dec. 21 Dec. 6 Dec. 22 Dec. 23 Dec. 27 Jan. 4 Jan. 5 Jan. 8 Jan. 12 Jan. 19 Jan. 31 Feb. 5 Feb. 7 Feb. 9 Feb. 16 Feb. 19	at DET at FLA at TBL at STL at SJS at LAK at ANA at WSH at DAL at CAR at TOR at PIT at DET at NYI at PHI at NJD at NYR at TAR at TBL at WSH at TBL at WSH at WSH at WSH at WBG at COL at ARI at WCGK at CHI at MTL	W* W L W W L O* W W L L W* W L W* L W* L	01-00-00 02-01-00 02-01-00 03-01-00 04-01-00 04-02-01 05-02-01 07-02-01 07-03-01 07-04-01 08-05-01 10-05-01 11-05-01 11-05-01 13-06-01 13-06-01 13-07-01 14-09-01 15-09-01 18-09-01 18-09-01 18-09-01	3-2 5-4 2-8 7-4 4-1 1-4 2-3 2-1 2-1 4-1 2-4 2-4 7-5 2-3 4-3 3-0 4-3 3-0 4-3 2-4 4-3 0-4 2-1 1-2 3-4 6-3 4-2 4-3 5-2 2-3	13p,77,9 8p,9,91p,38,13 77,28 38p,91,38,58,77,91p,3 91,3,71,77s 8 18,18 28p,91p 13p,18 13,13,8,13p 13,18 4,13 18,77,9p,65,38,18,3 3,71,38,3 8,13,13,9 13,28,9 28,58,8,18 28,9 91,77,17,3 13,9p 9p 9,77p,28 28,18,13,77,10p,18 45,58,77p,38 77,913,13p 18,913,9,77 77,71	Panarin Atkinson Gourde Anderson Jones Carter Fowler Duclair Dubois Atkinson Hyman Guentzel Dubois Cizikas Jones Panarin Atkinson Dubois McKegg Jones Joseph Panarin Parise Connor Anderson Atkinson Atkinson Atkinson Tatar	2-3 0-5 2-4 0-1 0-5 0-6 2-3 1-3 1-5 0-0 0-1 1-4 0-2 0-5 0-2 0-1 0-1 0-2 0-1 1-3 1-4 1-3 1-2 1-2 1-2 1-2	2-2 3-7 2-3 3-3 3-4 5-5 4-4 3-3 0-0 1-1 2-3 3-3 3-3 3-4 3-3 0-1 1-1 2-2 4-4 4-4 3-3 1-1 0-1 3-3	32-41 32-31 32-37 27-45 27-29 26-30 36-34 28-27 24-31 39-26 39-36 30-29 30-26 19-37 20-39 29-22 24-31 35-30 31-22 22-33 20-31 31-26 37-30 33-31 33-23 30-24 33-31	Korpisalo Vasilevskiy Korpisalo Bobrovsky Campbell Gibson Bobrovsky Bobrovsky Bobrovsky Andersen DeSmith Bobrovsky Greiss Bobrovsky Bobrovsky Korpisalo McElhinney Bobrovsky Vasilevskiy Korpisalo Dubnyk Hellebuyck Bobrovsky Bobrovsky Bobrovsky Bobrovsky Bobrovsky	Reimer Bobrovsky Johnson Dell Bobrovsky Korpisalo Holtby Khudobin Darling Bobrovsky Korpisalo Bernier Bobrovsky Stolarz Hart Kinkaid Lundqvist Bobrovsky Copley Bobrovsky Grubauer Kuemper Fleury Ward Bobrovsky	14,394 19,092 17,068 15,879 18,230 16,727 18,506 17,543 13,040 19,134 18,602 17,510 13,917 19,428 19,311 12,872 18,006 15,346 15,213 19,092 18,506 19,054 15,321 15,398 15,319 18,301 22,196 20,858
	2 3 4 5 6 7 8 9 10 11 12 13 14 15 16 17 18 20 21 22 22 23 24 25 26 27 28 29 30 30 30 30 30 30 30 30 30 30 30 30 30	Oct. 4 Oct. 11 Oct. 13 Oct. 25 Nov. 1 Nov. 3 Nov. 4 Nov. 9 Nov. 12 Nov. 17 Nov. 19 Nov. 26 Dec. 1 Dec. 6 Dec. 22 Dec. 23 Dec. 27 Jan. 4 Jan. 5 Jan. 8 Jan. 12 Jan. 19 Jan. 31 Feb. 5 Feb. 7 Feb. 9 Feb. 16 Feb. 19 Feb. 22	at DET at FLA at TBL at STL at SJS at LAK at ANA at WSH at DAL at CAR at TOR at PIT at DET at NJD at NHI at PHI at NJD at NYR at CAR at TBL at WSH at MIN at WSH at WSH at WSH at WBG at COL at ARI at VGK at CHI at MTL at OTT	W* W L W W L C O* W W W L L W W W L L W W W L L W W W W	01-00-00 02-01-00 02-01-00 03-01-00 04-01-00 04-02-01 05-02-01 07-02-01 07-03-01 07-04-01 08-05-01 10-05-01 11-05-01 11-05-01 12-06-01 13-06-01 13-07-01 14-07-01 14-09-01 15-09-01 18-09-01 18-10-01	3-2 5-4 2-8 7-4 4-1 1-4 2-3 2-1 2-1 4-1 2-4 2-4 7-5 2-3 4-3 3-0 4-3 3-0 4-3 0-4 2-1 1-2 3-4 6-3 4-2 4-3 5-2 2-3 3-0	13p,77,9 8p,9,91p,38,13 77,28 38p,91,38,58,77,91p,3 91,3,71,77s 8 18,18 28p,91p 13p,18 13,13,8,13p 13,18 4,13 18,77,9p,65,38,18,3 37,18 3,17,38,3 8,13,13,9 13,28,9 28,58,8,18 28,9 91,77,17,3 13,9p 9p 9p 9p 977p,28 28,18,13,77,10p,18 45,58,77p,38 77,913,13p 18,913,9,77 77,71 77,13s,28	Panarin Atkinson Gourde Anderson Jones Carter Fowler Duclair Dubois Atkinson Hyman Guentzel Dubois Cizikas Jones Panarin Atkinson Dubois McKegg Jones Joseph Panarin Parise Connor Anderson Atkinson Atkinson Atkinson	2-3 0-5 2-4 0-1 0-5 0-6 2-3 1-3 1-5 0-0 0-1 1-4 0-2 0-5 0-2 0-1 1-3 1-4 1-3 1-2 1-2 1-2 0-1 0-2	2-2 3-7 2-3 3-4 5-5 4-5 4-5 4-4 3-3 3-3 3-3 3-4 3-3 0-1 1-1 2-2 4-4 4-4 3-3 1-1 0-1 3-3 4-4	32-41 32-31 32-37 27-45 27-29 26-30 36-34 28-27 24-31 39-26 39-36 32-32 30-29 30-26 19-37 20-39 29-22 24-31 35-30 31-22 22-33 20-31 31-26 37-30 33-31 33-23 30-24 40-22	Korpisalo Vasilevskiy Korpisalo Bobrovsky Campbell Gibson Bobrovsky Bobrovsky Bobrovsky Andersen DeSmith Bobrovsky Bobrovsky Bobrovsky Bobrovsky Bobrovsky Bobrovsky Bobrovsky Korpisalo McElhinney Bobrovsky Vasilevskiy Korpisalo Dubnyk Hellebuyck Bobrovsky Bobrovsky Bobrovsky Bobrovsky Bobrovsky Bobrovsky Bobrovsky Bobrovsky Bobrovsky	Reimer Bobrovsky Johnson Dell Bobrovsky Korpisalo Holtby Khudobin Darling Bobrovsky Korpisalo Bernier Bobrovsky Stolarz Hart Kinkaid Lundqvist Bobrovsky Copley Bobrovsky Copley Bobrovsky Grubauer Kuemper Fleury Ward Bobrovsky Anderson	14,394 19,092 17,068 15,879 18,230 16,727 18,506 17,543 13,040 19,134 18,602 17,510 13,917 19,428 19,311 12,872 18,006 15,346 15,213 19,054 15,213 19,054 15,321 15,398 15,319 18,301 22,196 20,858 13,918
	2 3 4 5 6 7 8 9 110 111 12 13 14 15 16 17 18 19 20 21 22 22 23 24 25 26 27 28 29 30 31 31 31 31 31 31 31 31 31 31 31 31 31	Oct. 4 Oct. 11 Oct. 13 Oct. 25 Nov. 1 Nov. 3 Nov. 4 Nov. 9 Nov. 12 Nov. 17 Nov. 19 Nov. 26 Dec. 1 Dec. 6 Dec. 22 Dec. 23 Dec. 27 Jan. 4 Jan. 5 Jan. 8 Jan. 12 Jan. 19 Jan. 31 Feb. 5 Feb. 7 Feb. 9 Feb. 16 Feb. 19 Feb. 19 Feb. 19 Feb. 22 Mar. 5	at DET at FLA at TBL at STL at SJS at LAK at ANA at WSH at DAL at CAR at TOR at PIT at NYI at PHI at NJD at NYR at CAR at TBL at TBL at WSH at WSH at WSH at WSH at WSH at TBL at COL at COL at COL at CHI at MTL at MTL at MTL at MTL at MTL at NJD	W* W L W W L O* W W L L W* U W* L W* U W* U W* U W* U	01-00-00 02-00-00 02-01-00 03-01-00 04-01-00 04-02-01 05-02-01 07-02-01 07-03-01 08-04-01 08-05-01 10-05-01 11-05-01 12-05-01 12-06-01 13-06-01 13-06-01 14-09-01 14-09-01 18-09-01 18-09-01 18-09-01 19-10-01 20-10-01	3-2 5-4 2-8 7-4 4-1 1-4 2-3 2-1 2-1 2-4 7-5 2-3 4-3 3-0 4-3 2-4 4-3 0-4 2-1 1-2 3-4 6-3 4-2 4-3 5-2 2-3 3-0 2-1	13p,77,9 8p,9,91p,38,13 77,28 38p,91,38,58,77,91p,3 91,3,71,77s 8 18,18 28p,91p 13p,18 13,13,8,13p 13,18 4,13 18,77,9p,65,38,18,3 3,71,38,3 8,13,13,9 13,28,9 28,58,8,18 28,9 91,77,17,3 13,9p 9p 9,77p,28 28,18,13,77,10p,18 45,58,77p,38 77,913,13p 18,913,9,77 77,71	Panarin Atkinson Gourde Anderson Jones Carter Fowler Duclair Dubois Atkinson Hyman Guentzel Dubois Cizikas Jones Panarin Atkinson Dubois McKegg Jones Joseph Panarin Parise Connor Anderson Atkinson Atkinson Atkinson Tatar Anderson Atkinson	2-3 0-5 2-4 0-1 0-5 0-6 2-3 1-5 0-0 0-1 1-4 0-2 0-5 0-2 0-4 0-1 1-3 1-4 1-3 1-2 1-2 1-2 0-1 0-2 0-1	2-2 3-7 2-3 3-3 3-4 5-5 4-5 4-4 3-3 3-3 3-3 3-4 3-3 0-1 2-2 1-1 1-1 2-2 4-4 3-3 1-1 0-1 3-3 4-4 2-2	32-41 32-31 32-37 27-45 27-29 26-30 36-34 28-27 24-31 39-26 39-36 32-32 30-29 30-26 19-37 20-39 29-22 24-31 35-30 31-22 22-33 20-31 31-26 37-30 33-31 33-23 30-41 33-23 30-41 33-32 40-22 18-30	Korpisalo Vasilevskiy Korpisalo Bobrovsky Campbell Gibson Bobrovsky Bobrovsky Andersen DeSmith Bobrovsky Bobrovsky Bobrovsky Bobrovsky Bobrovsky Bobrovsky Bobrovsky Korpisalo McElhinney Bobrovsky Vasilevskiy Korpisalo Dubnyk Hellebuyck Bobrovsky	Reimer Bobrovsky Johnson Dell Bobrovsky Korpisalo Holtby Khudobin Darling Bobrovsky Korpisalo Bernier Bobrovsky Stolarz Hart Kinkaid Lundqvist Bobrovsky Reimer Bobrovsky Gopley Bobrovsky Grubauer Kuemper Fleury Ward Bobrovsky Anderson Schneider	14,394 19,092 17,068 15,879 18,230 16,727 18,506 17,543 13,040 19,134 18,602 17,510 13,917 19,428 19,311 12,872 18,006 15,346 15,213 19,054 15,321 15,398 15,319 15,398 15,319 18,301 22,196 20,858 13,918 12,085
	2 3 4 5 6 7 8 9 10 11 12 13 14 15 16 17 18 19 20 21 22 22 22 22 22 22 23 24 25 26 27 28 29 31 31 31 31 31 31 31 31 31 31 31 31 31	Oct. 4 Oct. 11 Oct. 13 Oct. 25 Nov. 1 Nov. 3 Nov. 4 Nov. 9 Nov. 12 Nov. 17 Nov. 19 Nov. 24 Nov. 26 Dec. 1 Dec. 6 Dec. 22 Dec. 23 Dec. 27 Jan. 4 Jan. 5 Jan. 8 Jan. 12 Jan. 19 Jan. 31 Feb. 5 Feb. 7 Feb. 9 Feb. 16 Feb. 19 Feb. 22 Mar. 5 Mar. 7	at DET at FLA at TBL at STL at SJS at LAK at ANA at WSH at DAL at CAR at TOR at PIT at DET at NYI at PHI at PHI at NHI at NYR at CAR at TBL at WSH at MIN at WPG at COL at ARI at WGK at CHI at MTL at MTL at MJD at PIT	W* W* U W U C W W W U U W W W U W W W U W W W U W W W U W W W W U W W W W U W W W W U W W W W U W W W W W U W W W W W U W	01-00-00 02-00-00 02-01-00 03-01-00 04-01-00 04-02-01 05-02-01 07-02-01 07-03-01 07-04-01 08-04-01 08-05-01 10-05-01 11-05-01 12-05-01 12-06-01 13-06-01 14-07-01 14-09-01 15-09-01 18-09-01 18-10-01 19-10-01 20-11-01	3-2 5-4 2-8 7-4 4-1 1-4 2-3 2-1 2-1 4-1 2-4 7-5 2-3 4-3 3-0 4-3 2-4 4-3 0-4 2-1 1-2 3-4 6-3 4-2 4-3 5-2 2-3 3-0	13p,77,9 8p,9,91p,38,13 77,28 38p,91,38,58,77,91p,3 91,3,71,77s 8 18,18 28p,91p 13p,18 13,13,8,13p 13,18 4,13 18,77,9p,65,38,18,3 37,18 3,17,38,3 8,13,13,9 13,28,9 28,58,8,18 28,9 91,77,17,3 13,9p 9p 9p 9p 977p,28 28,18,13,77,10p,18 45,58,77p,38 77,913,13p 18,913,9,77 77,71 77,13s,28	Panarin Atkinson Gourde Anderson Jones Carter Fowler Duclair Dubois Atkinson Hyman Guentzel Dubois Cizikas Jones Panarin Atkinson Dubois McKegg Jones Joseph Panarin Parise Connor Anderson Atkinson Atkinson Tatar Anderson Atkinson Kessel	2-3 0-5 2-4 0-1 0-5 0-6 2-3 1-3 1-5 0-0 0-1 1-4 0-2 0-5 0-2 0-1 0-1 0-2 0-1 1-3 1-4 1-3 1-2 1-2 1-2 0-1 0-2 0-1	2-2 3-7 2-3 3-3 3-4 5-5 4-4 3-3 0-0 1-1 2-3 3-3 3-3 3-4 4-4 3-3 1-1 0-1 3-3 4-4 4-4 3-3 4-4 4-4 3-3	32-41 32-31 32-37 27-45 27-29 26-30 36-34 28-27 24-31 39-26 39-36 30-29 30-26 19-37 20-39 29-22 24-31 35-30 31-22 22-33 20-31 31-26 37-30 33-32 40-22 18-30 25-31	Korpisalo Vasilevskiy Korpisalo Bobrovsky Campbell Gibson Bobrovsky Bobrovsky Andersen DeSmith Bobrovsky Bobrovsky Bobrovsky Bobrovsky Bobrovsky Korpisalo McElhinney Bobrovsky Vasilevskiy Korpisalo Dubnyk Hellebuyck Bobrovsky	Reimer Bobrovsky Johnson Dell Bobrovsky Korpisalo Holtby Khudobin Darling Bobrovsky Korpisalo Bernier Bobrovsky Stolarz Hart Kinkaid Lundqvist Bobrovsky Reimer Bobrovsky Copley Bobrovsky Grubauer Kuemper Fleury Ward Bobrovsky Anderson Schneider Korpisalo	14,394 19,092 17,068 15,879 18,230 16,727 18,506 17,543 13,040 19,134 18,602 17,510 13,917 19,428 19,311 12,872 18,006 15,346 15,213 19,092 18,506 19,054 15,321 15,398 15,319 18,301 22,196 20,858 13,918 12,085 13,918
	2 3 4 5 6 6 7 8 9 10 11 12 13 14 15 16 17 18 19 20 21 22 22 23 24 25 26 27 28 29 30 31 31 32 33 33 33 33 33 33 33 33 33 33 33 33	Oct. 4 Oct. 11 Oct. 13 Oct. 25 Nov. 1 Nov. 3 Nov. 4 Nov. 9 Nov. 12 Nov. 17 Nov. 19 Nov. 24 Nov. 26 Dec. 21 Dec. 6 Dec. 22 Dec. 23 Dec. 23 Dec. 27 Jan. 4 Jan. 5 Jan. 8 Jan. 12 Jan. 19 Jan. 31 Feb. 5 Feb. 7 Feb. 9 Feb. 16 Feb. 19 Feb. 16 Feb. 19 Feb. 17 Mar. 11	at DET at FLA at TBL at STL at SJS at LAK at ANA at WSH at DAL at CAR at TOR at PIT at DET at NYI at PHI at NJD at NYR at TBL at WSH at TBL at WSH at MIN at WPG at COL at ARI at WPG at COL at ARI at WTL at OTT at NJD at NTL at OTT at NJD at NTL at OTT at NJD at PIT at NYI	W* W* U W U W U W W U U W W W U U W W W U U W W U U W W U U W W U U W U	01-00-00 02-01-00 02-01-00 03-01-00 04-01-00 04-02-01 05-02-01 07-02-01 07-03-01 07-04-01 08-05-01 10-05-01 11-05-01 112-05-01 114-08-01 14-09-01 15-09-01 18-09-01 18-10-01 19-10-01 20-11-01 20-11-01 20-11-01	3-2 5-4 2-8 7-4 4-1 1-4 2-3 2-1 2-1 4-1 2-4 2-4 7-5 2-3 4-3 3-0 4-3 2-4 4-3 0-4 2-1 1-2 3-4 6-3 4-2 4-3 5-2 2-3 3-0 0-4 2-1 1-2 1-2 1-2 1-2 1-2 1-2 1-2	13p,77,9 8p,9,91p,38,13 77,28 38p,91,38,58,77,91p,3 91,3,71,77s 8 18,18 28p,91p 13p,18 13,13,8,13p 13,18 4,13 18,77,9p,65,38,18,3 37,18 3,17,38,3 8,13,13,9 13,28,9 28,58,8,18 28,9 91,77,17,3 13,9p 9p 9,77p,28 28,18,13,77,10p,18 45,58,77p,38 77,913,13p 18,913,9,77 77,71 77,13s,28 13	Panarin Atkinson Gourde Anderson Jones Carter Fowler Duclair Dubois Atkinson Hyman Guentzel Dubois Cizikas Jones Panarin Atkinson Dubois McKegg Jones Joseph Panarin Parise Connor Anderson Atkinson Atkinson Tatar Anderson Atkinson Kessel Pulock	2-3 0-5 2-4 0-1 0-5 0-6 2-3 1-3 1-5 0-0 0-1 1-4 0-2 0-5 0-2 0-1 1-3 1-2 1-2 1-2 1-2 0-4 0-2 0-1 0-2 0-1 1-3 1-3 1-2 1-2 1-2 1-2 0-1 0-2 0-1 0-2 0-1 0-1 0-1 0-2 0-1 1-3 1-3 1-2 1-2 1-2 1-2 1-2 1-2 1-2 1-2 1-2 1-2	2-2 3-7 2-3 3-3 3-4 5-5 4-4 3-3 0-0 1-1 2-3 3-3 3-3 3-4 3-3 1-1 1-1 2-2 4-4 4-4 3-4 4-4 3-3 1-1 0-1 3-3 4-4 4-4 2-2 4-5 2-2	32-41 32-31 32-37 27-45 27-29 26-30 36-34 28-27 24-31 39-26 39-36 30-29 30-26 19-37 20-39 29-22 24-31 35-30 31-22 22-33 20-31 31-26 37-30 33-31 33-31 33-32 40-22 18-30 25-31 31-20	Korpisalo Vasilevskiy Korpisalo Bobrovsky Campbell Gibson Bobrovsky Bobrovsky Bobrovsky Andersen DeSmith Bobrovsky Bobrovsky Bobrovsky Bobrovsky Korpisalo McElhinney Bobrovsky Vasilevskiy Korpisalo Dubnyk Hellebuyck Bobrovsky	Reimer Bobrovsky Johnson Dell Bobrovsky Korpisalo Holtby Khudobin Darling Bobrovsky Korpisalo Bernier Bobrovsky Stolarz Hart Kinkaid Lundqvist Bobrovsky Reimer Bobrovsky Copley Bobrovsky Grubauer Kuemper Fleury Ward Bobrovsky Anderson Schneider Korpisalo Bobrovsky	14,394 19,092 17,068 15,879 18,230 16,727 18,506 17,543 13,040 19,134 18,602 17,510 13,917 19,428 19,311 12,872 18,006 15,346 15,213 19,092 18,506 19,054 15,321 15,398 15,319 18,301 22,196 20,858 13,918 12,085 18,6611 11,827
NO5	2 3 4 5 6 6 7 8 9 10 11 12 13 14 15 16 17 18 20 21 22 22 23 24 25 26 27 30 31 33 33 33 34	Oct. 4 Oct. 11 Oct. 13 Oct. 25 Nov. 1 Nov. 3 Nov. 4 Nov. 9 Nov. 12 Nov. 17 Nov. 19 Nov. 24 Nov. 26 Dec. 1 Dec. 6 Dec. 22 Dec. 23 Dec. 27 Jan. 4 Jan. 5 Jan. 8 Jan. 12 Jan. 19 Jan. 31 Feb. 5 Feb. 7 Feb. 9 Feb. 16 Feb. 19 Feb. 22 Mar. 5 Mar. 7	at DET at FLA at TBL at STL at SJS at LAK at ANA at WSH at DAL at CAR at TOR at PIT at DET at NYI at PHI at PHI at NHI at NYR at CAR at TBL at WSH at MIN at WPG at COL at ARI at WGK at CHI at MTL at MTL at MJD at PIT	W* W* U W U C W W W U U W W W U W W W U W W W U W W W U W W W W U W W W W U W W W W U W W W W U W W W W W U W W W W W U W	01-00-00 02-00-00 02-01-00 03-01-00 04-01-00 04-02-01 05-02-01 07-02-01 07-03-01 07-04-01 08-04-01 08-05-01 10-05-01 11-05-01 12-05-01 12-06-01 13-06-01 14-07-01 14-09-01 15-09-01 18-09-01 18-10-01 19-10-01 20-11-01	3-2 5-4 2-8 7-4 4-1 1-4 2-3 2-1 2-1 4-1 2-4 7-5 2-3 4-3 3-0 4-3 2-4 4-3 0-4 2-1 1-2 3-4 6-3 4-2 4-3 5-2 2-3 3-0	13p,77,9 8p,9,91p,38,13 77,28 38p,91,38,58,77,91p,3 91,3,71,77s 8 18,18 28p,91p 13p,18 13,13,8,13p 13,18 4,13 18,77,9p,65,38,18,3 37,18 3,17,38,3 8,13,13,9 13,28,9 28,58,8,18 28,9 91,77,17,3 13,9p 9p 9p 9p 977p,28 28,18,13,77,10p,18 45,58,77p,38 77,913,13p 18,913,9,77 77,71 77,13s,28	Panarin Atkinson Gourde Anderson Jones Carter Fowler Duclair Dubois Atkinson Hyman Guentzel Dubois Cizikas Jones Panarin Atkinson Dubois McKegg Jones Joseph Panarin Parise Connor Anderson Atkinson Atkinson Tatar Anderson Atkinson Kessel	2-3 0-5 2-4 0-1 0-5 0-6 2-3 1-3 1-5 0-0 0-1 1-4 0-2 0-5 0-2 0-1 0-1 0-2 0-1 1-3 1-4 1-3 1-2 1-2 1-2 0-1 0-2 0-1	2-2 3-7 2-3 3-3 3-4 5-5 4-4 3-3 0-0 1-1 2-3 3-3 3-3 3-4 4-4 3-3 1-1 0-1 3-3 4-4 4-4 3-3 4-4 4-4 3-3	32-41 32-31 32-37 27-45 27-29 26-30 36-34 28-27 24-31 39-26 39-36 30-29 30-26 19-37 20-39 29-22 24-31 35-30 31-22 22-33 20-31 31-26 37-30 33-32 40-22 18-30 25-31	Korpisalo Vasilevskiy Korpisalo Bobrovsky Campbell Gibson Bobrovsky Bobrovsky Andersen DeSmith Bobrovsky Bobrovsky Bobrovsky Bobrovsky Bobrovsky Korpisalo McElhinney Bobrovsky Vasilevskiy Korpisalo Dubnyk Hellebuyck Bobrovsky	Reimer Bobrovsky Johnson Dell Bobrovsky Korpisalo Holtby Khudobin Darling Bobrovsky Korpisalo Bernier Bobrovsky Stolarz Hart Kinkaid Lundqvist Bobrovsky Reimer Bobrovsky Copley Bobrovsky Grubauer Kuemper Fleury Ward Bobrovsky Anderson Schneider Korpisalo	14,394 19,092 17,068 15,879 18,230 16,727 18,506 17,543 13,040 19,134 18,602 17,510 13,917 19,428 19,311 12,872 18,006 15,346 15,213 19,092 18,506 19,054 15,321 15,398 15,319 18,301 22,196 20,858 13,918 12,085 13,918 12,085 13,918 12,085 13,611 11,827 17,565
EASON	2 3 4 5 6 6 7 8 9 10 11 12 13 14 15 16 17 18 19 20 21 22 22 22 23 24 25 26 27 28 29 31 31 31 31 31 31 31 31 31 31 31 31 31	Oct. 4 Oct. 11 Oct. 13 Oct. 25 Nov. 1 Nov. 3 Nov. 4 Nov. 9 Nov. 12 Nov. 17 Nov. 19 Nov. 24 Nov. 26 Dec. 21 Dec. 6 Dec. 22 Dec. 27 Jan. 4 Jan. 5 Jan. 8 Jan. 12 Jan. 19 Jan. 31 Feb. 5 Feb. 7 Feb. 9 Feb. 16 Feb. 19 Feb. 22 Mar. 5 Mar. 11 Mar. 16	at DET at FLA at TBL at STL at SJS at LAK at ANA at WSH at DAL at CAR at TOR at PIT at DET at NYI at PHI at NJD at NYR at CAR at TBL at WSH at TBL at WSH at WSH at WBH at WBH at WBH at WBH at MIN at ARI at WBH at WBH at WBH at TBL at WSH at CAR at TBL at WSH at CAR at TBL at WSH at TBL at WSH at TBL at WSH at TBL at WBH at TBL at WSH at TBL at WBH at TBL at	W* W* U W U W U W W U U W W W U U W W W U U W W U U W W U U W W U U W W U U W W U U W W U U W W U U W W W U U W W W U U W W W W U U W W W W U U W W W W U U W W W W U U W W W W U U W W W W U U W W W W U U W W W W U U W W W W U U W W W W U U W W W W U U W W W W U U W W W W U U W W W W U U W W W W W U U W W W W W U U W W W W W U U W W W W W U U W W W W W W U U W W W W W W U U W	01-00-00 02-01-00 02-01-00 03-01-00 04-01-00 04-02-01 05-02-01 07-02-01 07-03-01 08-05-01 10-05-01 11-05-01 11-05-01 11-05-01 11-05-01 11-07-01 14-08-01 14-09-01 15-09-01 18-09-01 18-09-01 18-09-01 19-10-01 20-11-01 20-11-01 20-11-01 20-12-01	3-2 5-4 2-8 7-4 4-1 1-4 2-3 2-1 2-1 4-1 2-4 2-4 7-5 2-3 4-3 3-0 4-3 2-4 4-3 0-4 2-1 1-2 3-4 6-3 4-2 4-3 5-2 2-3 3-0 2-1 1-2	13p,77,9 8p,9,91p,38,13 77,28 38p,91,38,58,77,91p,3 91,3,71,77s 8 18,18 28p,91p 13p,18 13,13,8,13p 13,18 4,13 18,77,9p,65,38,18,3 3,17,38,3 8,13,13,9 13,28,9 28,58,8,18 28,9 91,77,17,3 13,9p 9p 9p 9p 977p,28 28,18,13,77,10p,18 45,58,77p,38 77,913,13p 18,913,9,77 77,71 77,13s,28 13	Panarin Atkinson Gourde Anderson Jones Carter Fowler Duclair Dubois Atkinson Hyman Guentzel Dubois Cizikas Jones Panarin Atkinson Dubois McKegg Jones Joseph Panarin Parise Connor Anderson Atkinson Atkinson Atkinson Atkinson Atkinson Kessel Pulock Marchand	2-3 0-5 2-4 0-1 0-5 0-6 2-3 1-3 1-5 0-0 0-1 1-4 0-2 0-4 0-1 1-3 1-2 1-2 1-2 1-2 0-4 0-2 0-4 0-1 0-2 0-1 0-1 0-2 0-1 0-1 0-2 0-1 1-3 1-0-2 0-1 0-1 0-2 0-1 0-1 0-2 0-1 0-1 0-2 0-1 0-1 0-2 0-1 0-1 0-2 0-1 0-1 0-1	2-2 3-7 2-3 3-3 3-4 5-5 4-4 3-3 0-0 1-1 2-3 3-3 3-3 3-4 3-3 0-1 1-1 2-2 4-4 4-4 3-3 1-1 0-1 3-3 4-4 2-2 4-4 2-2 4-4 2-2 4-4 2-2 4-4 2-2 4-4 2-2 4-2 4	32-41 32-31 32-37 27-45 27-29 26-30 36-34 28-27 24-31 39-26 39-36 39-36 30-29 30-26 19-37 20-39 29-22 24-31 35-30 31-22 22-33 20-31 31-26 37-30 33-31 33-23 30-41 33-32 40-22 18-30 25-31 31-20 25-33	Korpisalo Vasilevskiy Korpisalo Bobrovsky Campbell Gibson Bobrovsky Bobrovsky Andersen DeSmith Bobrovsky Bobrovsky Bobrovsky Bobrovsky Bobrovsky Bobrovsky Bobrovsky Korpisalo McElhinney Bobrovsky Vasilevskiy Korpisalo Dubnyk Hellebuyck Bobrovsky	Reimer Bobrovsky Johnson Dell Bobrovsky Korpisalo Holtby Khudobin Darling Bobrovsky Korpisalo Bernier Bobrovsky Stolarz Hart Kinkaid Lundqvist Bobrovsky Copley Bobrovsky Grubauer Kuemper Fleury Ward Bobrovsky Anderson Schneider Korpisalo Bobrovsky Korpisalo	14,394 19,092 17,068 15,879 18,230 16,727 18,506 17,543 13,040 19,134 18,602 17,510 13,917 19,428 19,311 12,872 18,006 15,346 15,213 19,092 18,506 19,054 15,321 15,398 15,319 18,301 22,196 20,858 13,918 12,085 18,611 11,827
SEASON	2 3 4 5 6 6 7 8 9 10 11 12 13 14 15 16 17 18 19 20 21 22 22 22 22 22 22 22 23 33 33 34 35 36 37 37 38 38 39 39 30 30 31 31 31 31 31 31 31 31 31 31 31 31 31	Oct. 4 Oct. 11 Oct. 13 Oct. 25 Nov. 1 Nov. 3 Nov. 4 Nov. 9 Nov. 12 Nov. 17 Nov. 19 Nov. 24 Nov. 26 Dec. 1 Dec. 6 Dec. 22 Dec. 23 Dec. 27 Jan. 4 Jan. 5 Jan. 8 Jan. 12 Jan. 19 Jan. 31 Feb. 5 Feb. 7 Feb. 9 Feb. 16 Feb. 19 Feb. 22 Mar. 5 Mar. 7 Mar. 11 Mar. 16 Mar. 17 Mar. 11 Mar. 12 Mar. 24	at DET at FLA at TBL at STL at SJS at LAK at ANA at WSH at DAL at CAR at TOR at PIT at DET at NYI at PHI at PHI at NJD at NYR at CAR at TBL at WSH at MIN at WBG at COL at ARI at WGK at CHI at MTL at OTT at NJD at PIT at NJD at PIT at NJD at COL at ARI at COL at ARI at COL at ARI at WGK at CHI at MTL at OTT at NJD at PIT at NJD at CGY at EDM at VAN	W* W* U W U W U W W U W W W U W W W U W W W U W W U W W U W W U W W U W W W U W W W U W W W U W W W U W W W W U W W W W U W W W W U W W W W U W W W W U W W W W U W W W W W U W W W W W U W W W W W W U W	01-00-00 02-01-00 02-01-00 03-01-00 04-01-00 04-02-01 05-02-01 06-02-01 07-03-01 07-03-01 07-03-01 10-05-01 11-05-01 11-05-01 11-05-01 11-05-01 11-05-01 11-05-01 11-05-01 11-01-01	3-2 5-4 2-8 7-4 4-1 1-4 2-3 2-1 2-1 4-1 2-4 7-5 2-3 4-3 3-0 4-3 2-4 4-3 0-4 2-1 1-2 3-4 6-3 4-2 4-3 5-2 2-3 3-0 2-1 1-2 3-4 5-2 2-3 3-0 4-1 1-2 4-3 5-2 1-2 4-3 5-2 1-2 4-3 5-2 1-2 1-2 1-2 1-2 1-2 1-2 1-2 1	13p,77,9 8p,9,91p,38,13 77,28 38p,91,38,58,77,91p,3 91,3,71,77s 8 18,18 28p,91p 13p,18 13,13,8,13p 13,18 4,13 18,77,9p,65,38,18,3 37,18 3,17,38,3 8,13,13,9 13,28,9 28,58,8,18 28,9 91,77,17,3 13,9p 9p 9,77p,28 28,18,13,77,10p,18 45,58,77p,38 77,913,13p 18,913,9,77 77,71 77,13s,28 13 95 8,28p 58 77,18,19,28,77	Panarin Atkinson Gourde Anderson Jones Carter Fowler Duclair Dubois Atkinson Hyman Guentzel Dubois Cizikas Jones Panarin Atkinson Dubois McKegg Jones Joseph Panarin Parise Connor Anderson Atkinson Tatar Anderson Atkinson Tatar Anderson Atkinson Folik Kassian Anderson	2-3 0-5 2-4 0-1 0-5 0-6 2-3 1-3 1-5 0-0 0-1 1-4 0-2 0-5 0-2 0-1 1-3 1-2 1-2 1-2 1-2 0-1 0-2 0-1 1-3 1-1 1-3 1-2 1-2 1-2 1-2 0-1 0-2 0-1 0-2 0-1 0-2 0-1 0-2 0-3 0-1 0-1 1-3 0-0 0-2	2-2 3-7 2-3 3-3 3-4 5-5 4-4 3-3 0-0 1-1 2-3 3-3 3-3 3-4 3-3 1-1 1-1 2-2 4-4 4-4 3-3 1-1 0-1 3-3 4-4 2-2 1-2 1-1 1-1 1-1 1-1 1-1 1-1 1-1 1-1	32-41 32-31 32-37 27-45 27-29 26-30 36-34 28-27 24-31 39-26 39-36 30-29 30-26 19-37 20-39 29-22 24-31 35-30 31-22 22-33 20-31 31-26 37-30 33-31 33-23 30-41 33-32 40-22 18-30 25-31 31-20 25-33 33-31 20-22 33-21	Korpisalo Vasilevskiy Korpisalo Bobrovsky Campbell Gibson Bobrovsky Bobrovsky Andersen DeSmith Bobrovsky Bobrovsky Bobrovsky Korpisalo McElhinney Bobrovsky Korpisalo Dubnyk Hellebuyck Bobrovsky Bobrovsky Korpisalo Cubnyk Hellebuyck Bobrovsky Robrovsky Bobrovsky	Reimer Bobrovsky Johnson Dell Bobrovsky Korpisalo Holtby Khudobin Darling Bobrovsky Korpisalo Bernier Bobrovsky Stolarz Hart Kinkaid Lundqvist Bobrovsky Reimer Bobrovsky Grubauer Kuemper Fleury Ward Bobrovsky Anderson Schneider Korpisalo Bobrovsky Korpisalo Bobrovsky Korpisalo Bobrovsky Korpisalo Bobrovsky Korpisalo Bobrovsky Korpisalo Bobrovsky Korpisalo	14,394 19,092 17,068 15,879 18,230 16,727 18,506 17,543 13,040 19,134 18,602 17,510 13,917 19,428 19,311 12,872 18,006 15,346 15,213 19,092 18,506 19,054 15,321 15,398 15,319 18,301 22,196 20,858 13,918 12,872 18,611 11,827 17,565 18,288 18,288 18,288 18,288 18,288 18,285 18,285
I SEASON	2 3 4 5 6 6 7 8 9 10 11 12 13 14 15 16 17 18 19 20 21 22 22 23 24 25 26 27 30 31 31 32 33 33 34 33 33 33 33 33 33 33 33 33 33	Oct. 4 Oct. 11 Oct. 13 Oct. 25 Nov. 1 Nov. 3 Nov. 4 Nov. 9 Nov. 12 Nov. 17 Nov. 19 Nov. 24 Nov. 26 Dec. 21 Dec. 6 Dec. 22 Dec. 23 Dec. 23 Jan. 8 Jan. 12 Jan. 19 Jan. 31 Feb. 5 Feb. 7 Feb. 9 Feb. 16 Feb. 19 Feb. 22 Mar. 5 Mar. 11 Mar. 16 Mar. 19 Mar. 11 Mar. 16 Mar. 19 Mar. 24 Mar. 30	at DET at FLA at TBL at STL at SJS at LAK at ANA at WSH at DAL at CAR at TOR at PIT at DET at NYI at PHI at NJD at NYR at TAR at TBL at WSH at WSH at WSH at WSH at CAR at TBL at WSH at CAR at TBL at WHI at NJD at NJD at NJD at TBL at WSH at COL at ARI at WGK at CHI at MTL at OTT at NJD at PIT at NYI at BOS at CGY at EDM at VAN at NSH	W* W* U W U W U W W U W W W U W W W U W W W U W W W W U W	01-00-00 02-01-00 02-01-00 03-01-00 04-01-00 04-02-01 05-02-01 07-02-01 07-03-01 07-04-01 08-05-01 10-05-01 11-05-01 11-05-01 11-05-01 11-07-01 14-08-01 14-09-01 15-09-01 18-09-01 18-09-01 18-09-01 19-10-01 20-11-01 20-12-01 20-13-04 20-11-01 20-11-01 20-11-01 20-11-01 20-11-01 20-11-01 20-11-02 21-14-02 21-14-02	3-2 5-4 2-8 7-4 4-1 1-4 2-3 2-1 2-1 4-1 2-4 2-4 7-5 2-3 4-3 3-0 4-3 3-0 4-3 3-4 6-3 4-2 4-3 5-2 2-3 3-0 2-1 1-2 2-3 3-0 2-1 1-2 3-4 6-3 4-2 4-3 5-2 2-3 3-0 5-2 3-0 5-2 3-0 5-2 3-0 5-2 3-0 5-2 3-0 5-2 5-2 5-2 5-2 5-2 5-2 5-2 5-2	13p,77,9 8p,9,91p,38,13 77,28 38p,91,38,58,77,91p,3 91,3,71,77s 8 18,18 28p,91p 13p,18 13,13,8,13p 13,18 4,13 18,77,9p,65,38,18,3 37,18 3,17,38,3 8,13,13,9 13,28,9 28,58,8,18 28,9 91,77,17,3 13,9p 9p 9,77p,28 28,18,13,77,10p,18 45,58,77p,38 77,913,13p 18,913,9,77 77,71 77,13s,28 13 95 8,28p 58 77,18,19,28,77 13,58,28,38,13	Panarin Atkinson Gourde Anderson Jones Carter Fowler Duclair Dubois Atkinson Hyman Guentzel Dubois Cizikas Jones Panarin Atkinson Dubois McKegg Jones Joseph Panarin Parise Connor Anderson Atkinson Atkinson Atkinson Tatar Anderson Atkinson Kessel Pulock Marchand Frolik Kassian Anderson Bjorkstrand	2-3 0-5 2-4 0-1 0-5 0-6 2-3 1-3 1-5 0-0 0-1 1-4 0-2 0-1 0-2 0-1 1-3 1-2 1-2 1-2 0-4 0-2 0-3 0-1 1-3 0-0 0-2 0-5	2-2 3-7 2-3 3-3 3-4 5-5 4-4 3-3 0-0 1-1 2-3 3-3 3-3 3-4 3-3 1-1 2-2 4-4 3-4 4-4 3-3 1-1 0-1 3-3 1-1 0-1 3-3 1-1 0-1 4-4 2-2 4-5 1-2 1-2 1-2 1-2 1-2 1-2 1-2 1-2 1-2 1-2	32-41 32-31 32-37 27-45 27-29 26-30 36-34 28-27 24-31 39-26 39-36 39-36 30-29 30-26 19-37 20-39 29-22 24-31 35-30 31-22 22-33 20-31 31-26 37-30 33-31 33-31 33-32 40-22 18-30 25-31 31-20 25-33 33-31 20-22 33-21 33-22 33-21 33-25	Korpisalo Vasilevskiy Korpisalo Bobrovsky Campbell Gibson Bobrovsky Bobrovsky Bobrovsky Andersen DeSmith Bobrovsky Bobrovsky Bobrovsky Bobrovsky Korpisalo McElhinney Bobrovsky Vasilevskiy Korpisalo Dubnyk Hellebuyck Bobrovsky	Reimer Bobrovsky Johnson Dell Bobrovsky Korpisalo Holtby Khudobin Darling Bobrovsky Korpisalo Bernier Bobrovsky Stolarz Hart Kinkaid Lundqvist Bobrovsky Copley Bobrovsky Grubauer Kuemper Fleury Ward Bobrovsky Anderson Schneider Korpisalo Bobrovsky Korpisalo Bobrovsky Korpisalo Bobrovsky Korpisalo Bobrovsky Korpisalo Bobrovsky Korpisalo Demko Saros	14,394 19,092 17,068 15,879 18,230 16,727 18,506 17,543 13,040 19,134 18,602 17,510 13,917 19,428 19,311 12,872 18,006 15,346 15,213 19,092 18,506 19,054 15,321 15,398 15,319 18,301 22,196 20,858 13,918 12,085 18,611 11,827 17,565 18,288 18,347 17,565 18,288 18,347 17,565 18,288 18,347 17,565 18,288 18,347 17,565 18,288 18,347 17,565 18,288
19 SEASON	2 3 4 5 6 6 7 8 9 10 11 12 13 14 15 16 17 18 20 21 22 22 23 24 25 26 27 33 33 33 33 33 33 33 33 33 33 33 33 33	Oct. 4 Oct. 11 Oct. 13 Oct. 25 Nov. 1 Nov. 3 Nov. 4 Nov. 9 Nov. 12 Nov. 17 Nov. 19 Nov. 26 Dec. 1 Dec. 6 Dec. 22 Dec. 23 Dec. 27 Jan. 4 Jan. 5 Jan. 8 Jan. 12 Jan. 19 Jan. 31 Feb. 5 Feb. 7 Feb. 9 Feb. 16 Feb. 17 Feb. 9 Feb. 16 Feb. 19 Feb. 22 Mar. 5 Mar. 7 Mar. 11 Mar. 16 Mar. 19 Mar. 21 Mar. 24 Mar. 30 Mar. 31	at DET at FLA at TBL at SJS at LAK at ANA at WSH at DAL at CAR at TOR at PIT at NYI at PHI at NJD at NYR at CAR at TBL at WSH at MIN at WPG at CAR at TBL at WSH at MIN at WPG at COL at ARI at WGK at CHI at NJD at NYR at COL at ARI at WSH at WHOG at COL at ARI at WSH at BOS at CGY at EDM at WSH at BUF	W* W* U W U W U W W U W W U W W U W W U W W U W W U W W W U W	01-00-00 02-01-00 02-01-00 03-01-00 04-01-00 04-02-01 05-02-01 06-02-01 07-03-01 08-04-01 08-05-01 10-05-01 11-05-01 12-05-01 13-07-01 14-08-01 14-09-01 17-09-01 18-09-01 18-10-01 20-11-01	3-2 5-4 2-8 7-4 4-1 1-4 2-3 2-1 2-1 4-1 2-4 7-5 2-3 4-3 3-0 4-3 2-4 4-3 0-4 2-1 1-2 3-4 6-3 4-2 4-3 5-2 2-3 3-0 2-1 1-2 3-4 6-3 4-2 4-3 5-2 2-3 3-0 3-0 4-1 1-2 4-1 1-2 4-1 1-2 4-1 1-2 4-1 1-2 4-1 1-2 4-3 1-2 1-2 1-2 1-2 1-2 1-2 1-2 1-2	13p,77,9 8p,9,91p,38,13 77,28 38p,91,38,58,77,91p,3 91,3,71,77s 8 18,18 28p,91p 13p,18 13,13,8,13p 13,18 4,13 18,77,9p,65,38,18,3 37,18 3,17,38,3 8,13,13,9 13,28,9 28,58,8,18 28,9 91,77,17,3 13,9p 9p 9,77p,28 28,18,13,77,10p,18 45,58,77p,38 77,913,13p 18,9,13,9,77 77,71 77,71 77,713s,28 13 95 8,28p 58 77,18,19,28,77 13,58,28,38,13 18,28,71,77	Panarin Atkinson Gourde Anderson Jones Carter Fowler Duclair Dubois Atkinson Hyman Guentzel Dubois Cizikas Jones Panarin Atkinson Dubois McKegg Jones Joseph Panarin Parise Connor Anderson Atkinson	2-3 0-5 2-4 0-1 0-5 0-6 2-3 1-3 1-5 0-0 0-1 1-4 0-2 0-5 0-2 0-4 1-3 1-2 1-2 1-2 1-2 1-2 0-1 0-1 0-1 0-2 0-1 1-3 0-0 0-2 0-4 0-2 0-3 0-1 1-3 0-0 0-2 0-5 0-2 0-5 0-2	2-2 3-7 2-3 3-3 3-4 5-5 4-5 4-5 4-3 3-3 3-3 3-4 3-3 0-1 1-1 2-2 4-4 4-4 3-3 1-1 0-1 3-3 4-4 2-2 4-5 2-1 1-1 0-1 4-4 2-2 4-4 4-4 2-2 4-4 4-4 2-1 1-1 1-1 1-1 1-1 1-1 1-1 1-1 1-1 1-1	32-41 32-31 32-37 27-45 27-29 26-30 36-34 28-27 24-31 39-26 39-36 32-32 30-29 30-26 19-37 20-39 29-22 24-31 35-30 31-22 22-33 20-31 31-26 37-30 33-31 33-23 30-21 33-23 30-25 33-31 33-23 30-22 33-31 33-32 30-22 33-31 33-32 33-31 33-32	Korpisalo Vasilevskiy Korpisalo Bobrovsky Campbell Gibson Bobrovsky Bobrovsky Bobrovsky Andersen DeSmith Bobrovsky Bobrovsky Bobrovsky Bobrovsky Bobrovsky Bobrovsky Bobrovsky Korpisalo McElhinney Bobrovsky Vasilevskiy Korpisalo Dubnyk Hellebuyck Bobrovsky	Reimer Bobrovsky Johnson Dell Bobrovsky Korpisalo Holtby Khudobin Darling Bobrovsky Korpisalo Bernier Bobrovsky Stolarz Hart Kinkaid Lundqvist Bobrovsky Copley Bobrovsky Grubauer Kuemper Fleury Ward Bobrovsky Anderson Schneider Korpisalo Bobrovsky Korpisalo	14,394 19,092 17,068 15,879 18,230 16,727 18,506 17,543 13,040 19,134 18,602 17,510 13,917 19,428 19,311 12,872 18,006 15,346 15,213 19,054 15,213 15,398 15,319 15,398 15,319 122,196 20,858 13,918 12,085 18,601 11,827 17,565 18,611 11,827 17,565 18,288 18,347 17,805 17,751 17,990
-19 SEASON	2 3 4 5 6 6 7 8 9 10 11 11 12 13 14 15 16 17 18 19 20 21 22 22 23 24 25 26 27 28 33 33 34 35 36 37 38 39 39 39 39 39 39 39 39 39 39 39 39 39	Oct. 4 Oct. 11 Oct. 13 Oct. 25 Nov. 1 Nov. 3 Nov. 4 Nov. 9 Nov. 12 Nov. 17 Nov. 19 Nov. 26 Dec. 1 Dec. 6 Dec. 22 Dec. 23 Dec. 27 Jan. 4 Jan. 5 Jan. 8 Jan. 12 Jan. 19 Jan. 31 Feb. 5 Feb. 7 Feb. 9 Feb. 16 Feb. 19 Feb. 19 Feb. 19 Feb. 19 Feb. 19 Feb. 19 Feb. 22 Mar. 5 Mar. 7 Mar. 11 Mar. 11 Mar. 11 Mar. 12 Mar. 21 Mar. 21 Mar. 30 Mar. 31 Apr. 5	at DET at FLA at TBL at SJS at LAK at ANA at WSH at DAL at CAR at TOR at PIT at NYI at PHI at NYR at CAR at THA at WSH at WSH at WSH at WSH at WSH at WSH at MIN at WPG at CAR at TBL at WSH at WBG at COL at ARI at VGK at CHI at WTL at OTT at NJD at PIT at NYI at BOS at CGY at EDM at VAN at NSH at WSH at NSH at WSH	W* W* U W U W U W W U W W U W W U W W U W W U W W U W W W U W W W W U W	01-00-00 02-01-00 02-01-00 03-01-00 04-01-00 04-02-01 05-02-01 07-02-01 07-03-01 08-04-01 08-05-01 10-05-01 11-05-01 11-05-01 12-06-01 13-06-01 13-06-01 14-09-01 14-09-01 15-09-01 18-09-01 18-09-01 18-10-01 20-11-01 20-11-01 20-11-01 20-11-01 20-11-01 20-11-01 20-11-02 21-14-02 21-14-02 21-14-02 24-14-02	3-2 5-4 2-8 7-4 4-1 1-4 2-3 2-1 2-1 4-1 2-4 7-5 2-3 4-3 3-0 4-3 2-4 4-3 0-4 2-1 1-2 3-4 6-3 4-2 4-3 5-2 2-3 3-0 2-1 1-2 3-4 6-3 4-2 4-3 5-2 2-3 3-0 3-0 3-2 4-3 3-2 4-3 3-2 4-3 3-2 4-3 3-2 4-3 3-2 4-3 4-3 4-3 3-2 4-3 4-3 4-3 4-3 4-3 4-3 4-3 4-3	13p,77,9 8p,9,91p,38,13 77,28 38p,91,38,58,77,91p,3 91,3,71,77s 8 18,18 28p,91p 13p,18 13,13,8,13p 13,18 4,13 18,77,9p,65,38,18,3 37,18 3,17,38,3 8,13,13,9 13,28,9 28,58,8,18 28,9 91,77,17,3 13,9p 9p 9,77p,28 28,18,13,77,10p,18 45,58,77p,38 77,913,13p 18,913,9,77 77,71 77,13s,28 13 95 8,28p 58 77,18,19,28,77 13,58,28,38,13 18,28,71,77 19,9	Panarin Atkinson Gourde Anderson Jones Carter Fowler Duclair Dubois Atkinson Hyman Guentzel Dubois Cizikas Jones Panarin Atkinson Dubois McKegg Jones Joseph Panarin Parise Connor Anderson Atkinson Atkinson Atkinson Tatar Anderson Atkinson Atkinson Guentzel Pulock Marchand Frolik Kassian Anderson Bjorkstrand Dubois Panarin	2-3 0-5 2-4 0-1 0-5 0-6 2-3 1-3 1-5 0-0 0-1 1-4 0-2 0-5 0-2 0-1 1-3 1-4 1-3 1-2 1-2 1-2 0-1 0-2 0-3 0-1 1-3 0-0 0-2 0-3 0-1 0-1 0-2 0-3 0-1 0-2 0-3 0-1 0-2 0-3 0-1 0-2 0-3 0-1 0-2 0-3 0-1 0-2 0-3 0-1 0-2 0-2 0-2 0-2 0-2	2-2 3-7 2-3 3-3 3-4 5-5 4-4 3-3 0-0 1-1 2-2 3-3 3-3 3-3 3-4 3-3 1-1 1-1 2-2 4-4 3-4 4-4 3-3 1-1 0-1 3-3 4-4 4-5 2-1 1-1 0-1 4-4 2-1 1-1 0-1 4-1 1-1 1-1 1-1 1-1 1-1 1-1 1-1 1-1 1	32-41 32-31 32-37 27-45 27-29 26-30 36-34 28-27 24-31 39-26 39-36 30-29 30-26 19-37 20-39 29-22 24-31 35-30 31-22 22-33 20-31 31-26 37-30 33-31 33-32 40-22 18-30 25-31 31-20 31-20	Korpisalo Vasilevskiy Korpisalo Bobrovsky Campbell Gibson Bobrovsky Bobrovsky Bobrovsky Andersen DeSmith Bobrovsky Vasilevskiy Korpisalo Dubnyk Hellebuyck Bobrovsky Bobrovsky Bobrovsky Bobrovsky Bobrovsky Bobrovsky Bobrovsky Bobrovsky Bobrovsky Brice Bobrovsky	Reimer Bobrovsky Johnson Dell Bobrovsky Korpisalo Holtby Khudobin Darling Bobrovsky Korpisalo Bernier Bobrovsky Stolarz Hart Kinkaid Lundqvist Bobrovsky Reimer Bobrovsky Grubauer Kuemper Fleury Ward Bobrovsky Anderson Schneider Korpisalo Bobrovsky Korpisalo Bobrovsky Korpisalo Bobrovsky Korpisalo Bobrovsky Korpisalo Bobrovsky Korpisalo Demko Saros Ullmark Georgiev	14,394 19,092 17,068 15,879 18,230 16,727 18,506 17,543 13,040 19,134 18,602 17,510 13,917 19,428 19,311 12,872 18,006 15,346 15,213 19,054 15,213 19,054 15,321 15,398 15,319 18,301 22,196 20,858 13,918 12,085 18,611 11,827 17,565 18,288 18,347 17,805 17,751 17,990 17,341
18-19 SEASON	2 3 4 5 6 6 7 8 9 10 11 12 13 14 15 16 17 18 20 21 22 22 23 24 25 26 27 33 33 33 33 33 33 33 33 33 33 33 33 33	Oct. 4 Oct. 11 Oct. 13 Oct. 25 Nov. 1 Nov. 3 Nov. 4 Nov. 9 Nov. 12 Nov. 17 Nov. 19 Nov. 26 Dec. 1 Dec. 6 Dec. 22 Dec. 23 Dec. 27 Jan. 4 Jan. 5 Jan. 8 Jan. 12 Jan. 19 Jan. 31 Feb. 5 Feb. 7 Feb. 9 Feb. 16 Feb. 17 Feb. 9 Feb. 16 Feb. 19 Feb. 22 Mar. 5 Mar. 7 Mar. 11 Mar. 16 Mar. 19 Mar. 21 Mar. 24 Mar. 30 Mar. 31	at DET at FLA at TBL at SJS at LAK at ANA at WSH at DAL at CAR at TOR at PIT at NYI at PHI at NJD at NYR at CAR at TBL at WSH at MIN at WPG at CAR at TBL at WSH at MIN at WPG at COL at ARI at WGK at CHI at NJD at NYR at COL at ARI at WSH at WHOG at COL at ARI at WSH at BOS at CGY at EDM at WSH at BUF	W* W* U W U W U W W U W W U W W U W W U W W U W W U W W W U W	01-00-00 02-01-00 02-01-00 03-01-00 04-01-00 04-02-01 05-02-01 06-02-01 07-03-01 08-04-01 08-05-01 10-05-01 11-05-01 12-05-01 13-07-01 14-08-01 14-09-01 17-09-01 18-09-01 18-10-01 20-11-01	3-2 5-4 2-8 7-4 4-1 1-4 2-3 2-1 2-1 4-1 2-4 7-5 2-3 4-3 3-0 4-3 2-4 4-3 0-4 2-1 1-2 3-4 6-3 4-2 4-3 5-2 2-3 3-0 2-1 1-2 3-4 6-3 4-2 4-3 5-2 2-3 3-0 3-0 4-1 1-2 4-1 1-2 4-1 1-2 4-1 1-2 4-1 1-2 4-1 1-2 4-3 1-2 1-2 1-2 1-2 1-2 1-2 1-2 1-2	13p,77,9 8p,9,91p,38,13 77,28 38p,91,38,58,77,91p,3 91,3,71,77s 8 18,18 28p,91p 13p,18 13,13,8,13p 13,18 4,13 18,77,9p,65,38,18,3 37,18 3,17,38,3 8,13,13,9 13,28,9 28,58,8,18 28,9 91,77,17,3 13,9p 9p 9,77p,28 28,18,13,77,10p,18 45,58,77p,38 77,913,13p 18,9,13,9,77 77,71 77,71 77,713s,28 13 95 8,28p 58 77,18,19,28,77 13,58,28,38,13 18,28,71,77	Panarin Atkinson Gourde Anderson Jones Carter Fowler Duclair Dubois Atkinson Hyman Guentzel Dubois Cizikas Jones Panarin Atkinson Dubois McKegg Jones Joseph Panarin Parise Connor Anderson Atkinson	2-3 0-5 2-4 0-1 0-5 0-6 2-3 1-3 1-5 0-0 0-1 1-4 0-2 0-5 0-2 0-4 1-3 1-2 1-2 1-2 1-2 1-2 0-1 0-1 0-1 0-2 0-1 1-3 0-0 0-2 0-4 0-2 0-3 0-1 1-3 0-0 0-2 0-5 0-2 0-5 0-2	2-2 3-7 2-3 3-3 3-4 5-5 4-5 4-5 4-3 3-3 3-3 3-4 3-3 0-1 1-1 2-2 4-4 4-4 3-3 1-1 0-1 3-3 4-4 2-2 4-5 2-1 1-1 0-1 4-4 2-2 4-4 4-4 2-2 4-4 4-4 2-1 1-1 1-1 1-1 1-1 1-1 1-1 1-1 1-1 1-1	32-41 32-31 32-37 27-45 27-29 26-30 36-34 28-27 24-31 39-26 39-36 32-32 30-29 30-26 19-37 20-39 29-22 24-31 35-30 31-22 22-33 20-31 31-26 37-30 33-31 33-23 30-21 33-23 30-25 33-31 33-23 30-22 33-31 33-32 30-22 33-31 33-32 33-31 33-32	Korpisalo Vasilevskiy Korpisalo Bobrovsky Campbell Gibson Bobrovsky Bobrovsky Bobrovsky Andersen DeSmith Bobrovsky Bobrovsky Bobrovsky Bobrovsky Bobrovsky Bobrovsky Bobrovsky Korpisalo McElhinney Bobrovsky Vasilevskiy Korpisalo Dubnyk Hellebuyck Bobrovsky	Reimer Bobrovsky Johnson Dell Bobrovsky Korpisalo Holtby Khudobin Darling Bobrovsky Korpisalo Bernier Bobrovsky Stolarz Hart Kinkaid Lundqvist Bobrovsky Copley Bobrovsky Grubauer Kuemper Fleury Ward Bobrovsky Anderson Schneider Korpisalo Bobrovsky Korpisalo	14,394 19,092 17,068 15,879 18,230 16,727 18,506 17,543 13,040 19,134 18,602 17,510 13,917 19,428 19,311 12,872 18,006 15,346 15,213 19,054 15,213 15,398 15,319 15,398 15,319 122,196 20,858 13,918 12,085 18,601 11,827 17,565 18,611 11,827 17,565 18,288 18,347 17,805 17,751 17,990
-19 SEASON	2 3 4 5 6 6 7 8 9 10 11 12 13 14 15 16 17 18 19 20 21 22 22 3 22 4 22 3 3 3 3 3 3 3 3 3 3 3 3	Oct. 4 Oct. 11 Oct. 13 Oct. 25 Nov. 1 Nov. 3 Nov. 4 Nov. 9 Nov. 12 Nov. 17 Nov. 19 Nov. 26 Dec. 1 Dec. 6 Dec. 22 Dec. 23 Dec. 27 Jan. 4 Jan. 5 Jan. 8 Jan. 12 Jan. 19 Jan. 31 Feb. 5 Feb. 7 Feb. 9 Feb. 16 Feb. 17 Feb. 9 Feb. 16 Feb. 19 Feb. 22 Mar. 5 Mar. 7 Mar. 11 Mar. 16 Mar. 19 Mar. 21 Mar. 24 Mar. 30 Mar. 31 Apr. 5 Apr. 6	at DET at FLA at TBL at SJS at LAK at ANA at WSH at DAL at CAR at TOR at PIT at NYI at PHI at NYR at CAR at THA at WSH at WSH at WSH at WSH at WSH at WSH at MIN at WPG at CAR at TBL at WSH at WBG at COL at ARI at VGK at CHI at WTL at OTT at NJD at PIT at NYI at BOS at CGY at EDM at VAN at NSH at WSH at NSH at WSH	W* W* U W U W U W W U U W W W U W W U W W U W W W W U W	01-00-00 02-01-00 02-01-00 03-01-00 04-01-00 04-02-01 05-02-01 07-02-01 07-03-01 07-04-01 08-05-01 10-05-01 11-05-01 11-05-01 11-05-01 11-07-01 14-08-01 15-09-01 16-09-01 17-09-01 18-10-01 19-10-01 20-11-01 20-11-01 20-11-01 20-11-01 20-11-01 20-11-01 20-11-01 20-11-01 20-11-01 20-11-01 20-11-01 20-11-02 21-14-02 21-14-02 21-14-02 25-14-02	3-2 5-4 2-8 7-4 4-1 1-4 2-3 2-1 2-1 4-1 2-4 2-4 2-4 3-3 4-3 3-0 4-3 2-4 4-3 0-4 2-1 1-2 3-4 6-3 4-2 4-3 5-2 2-3 3-0 2-1 0-3 0-4 2-1 1-2 4-3 6-3 4-2 4-3 6-3 3-0 2-1 6-3 3-0 3-0 2-1 6-3 3-0 3-0 3-0 3-0 3-0 3-0 3-0 3	13p,77,9 8p,9,91p,38,13 77,28 38p,91,38,58,77,91p,3 91,3,71,77s 8 18,18 28p,91p 13p,18 13,13,8,13p 13,18 4,13 18,77,9p,65,38,18,3 37,18 3,17,38,3 8,13,13,9 13,28,9 28,58,8,18 28,9 91,77,17,3 13,9p 9p 9,77p,28 28,18,13,77,10p,18 45,58,77p,38 77,913,13p 18,913,9,77 77,71 77,13s,28 13 95 8,28p 58 77,18,19,28,77 13,58,28,38,13 18,28,71,77 19,9	Panarin Atkinson Gourde Anderson Jones Carter Fowler Duclair Dubois Atkinson Hyman Guentzel Dubois Cizikas Jones Panarin Atkinson Dubois McKegg Joseph Panarin Parise Connor Anderson Atkinson Atkinson Atkinson Tatar Anderson Atkinson Kessel Pulock Marchand Frolik Kassian Anderson Bjorkstrand Dubois Panarin Dubois	2-3 0-5 2-4 0-1 0-5 0-6 2-3 1-3 1-5 0-0 0-1 1-4 0-2 0-1 0-2 0-1 1-3 1-2 1-2 1-2 0-4 0-2 0-1 1-3 1-2 1-2 0-1 0-2 0-3 0-1 0-1 1-3 0-0 0-2 0-5 0-2 0-0 0-1 0-1 0-1 0-1 0-2 0-1 0-1 0-1 0-2 0-1 0-1 0-2 0-3 0-1 0-1 0-1 0-1 0-1 0-1 0-1 0-1 0-1 0-1	2-2 3-7 2-3 3-3 3-4 5-5 4-4 3-3 0-0 1-1 2-3 3-3 3-3 3-4 3-3 1-1 2-2 4-4 3-4 4-4 3-3 1-1 0-1 3-3 4-4 2-2 4-5 2-2 1-1 0-0 0-0	32-41 32-31 32-37 27-45 27-29 26-30 36-34 28-27 24-31 39-26 39-36 30-29 30-26 19-37 20-39 29-22 24-31 35-30 31-22 22-33 20-31 31-26 37-30 33-31 33-31 33-32 40-22 18-30 25-31 31-20 25-33 33-31 20-25 33-21 32-25 36-38 41-27 27-29	Korpisalo Vasilevskiy Korpisalo Bobrovsky Campbell Gibson Bobrovsky Bobrovsky Bobrovsky Andersen DeSmith Bobrovsky Vasilevskiy Korpisalo Dubnyk Hellebuyck Bobrovsky Bobrovsky Bobrovsky Bobrovsky Bobrovsky Bobrovsky Bobrovsky Bobrovsky Bobrovsky Brice Bobrovsky	Reimer Bobrovsky Johnson Dell Bobrovsky Korpisalo Holtby Khudobin Darling Bobrovsky Korpisalo Bernier Bobrovsky Stolarz Hart Kinkaid Lundqvist Bobrovsky Reimer Bobrovsky Grubauer Kuemper Fleury Ward Bobrovsky Anderson Schneider Korpisalo Bobrovsky Korpisalo Bobrovsky Korpisalo Bobrovsky Korpisalo Bobrovsky Korpisalo Bobrovsky Korpisalo Demko Saros Ullmark Georgiev	14,394 19,092 17,068 15,879 18,230 16,727 18,506 17,543 13,040 19,134 18,602 17,510 13,917 19,428 19,311 12,872 18,006 15,346 15,213 19,054 15,213 19,054 15,321 15,398 15,319 18,301 22,196 20,858 13,918 12,085 18,611 11,827 17,565 18,288 18,347 17,805 17,751 17,990 17,341

STATISTICAL BREAKDOWN

TEAM BY PERIOD

SCORING	1st	2nd	3rd	OT	TOT	AVG
Columbus	84	83	81	8	256	3.1
Opponents	81	73	74	3	231	2.8
SHOTS	1st	2nd	3rd	ОТ	тот	AVG
Columbus	861	891	815	25	2,592	31.6
Opponents	775	817	810	16	2.418	29.5

MISCELLANEOUS RECORD

2018-19

One-Goal Games	17-6-4
Two-Goal Games	5-9
Three or More-Goal Games	25-16

RECORD VS. NHL

vs. Metropolitan Division:	18-9-1
vs. Atlantic Division:	13-10-1
vs. EASTERN CONFERENCE:	31-19-2
vs. Central Division:	9-5-0
V3. CCITCIAI DIVISIOII.	9-3-0
vs. Pacific Division:	7-7-2

RECORD BY MONTH

MONTH	REC	PTS
October	6-5-0	12
November	9-3-2	20
December	8-5-1	17
January	5-6-0	10
February	8-5-0	16
March	9-6-1	19
April	2-1-0	4
TOTALS	47-31-4	98

RECORD BY DAY

DAY	REC	PTS
Monday	4-3-0	8
Tuesday	8-10-0	16
Wednesday	0-0-0	0
Thursday	15-4-0	30
Friday	5-4-0	10
Saturday	11-9-3	25
Sunday	4-1-1	9
TOTALS	47-31-4	98

BLUE JACKETS RECORD WHEN...

OVERALL	HOME	AWAY
10-6-0	2-3-0	8-3-0
7-6-3	3-3-1	4-3-2
1-14-2	1-8-1	0-6-1
6-27-3	2-14-1	4-13-2
6-2-0	2-1-0	4-1-0
35-2-1	18-2-1	17-0-0
20-0-0	10-0-0	10-0-0
30-2-2	14-0-1	16-2-1
11-6-1	5-3-0	6-3-1
6-23-1	3-14-1	3-9-0
10-3-1	3-1-1	7-2-0
20-8-1	9-5-1	11-3-0
27-23-3	13-12-1	14-11-2
12-10-1	5-5-0	7-5-0
35-21-3	17-12-2	18-9-1
33-7-2	12-2-1	21-5-1
14-24-2	10-15-1	4-9-1
29-4-0	12-2-0	17-2-0
10-5-4	5-3-2	5-2-2
8-22-0	5-12-0	3-10-0
32-2-0	17-1-0	15-1-0
13-6-3	5-3-2	8-3-1
2-23-1	0-13-0	2-10-1
28-21-2	15-12-2	13-9-0
17-8-2	6-3-0	11-5-2
2-2-0	1-2-0	1-0-0
	10-6-0 7-6-3 1-14-2 6-27-3 6-2-0 35-2-1 20-0-0 30-2-2 11-6-1 6-23-1 10-3-1 20-8-1 27-23-3 12-10-1 35-21-3 33-7-2 14-24-2 29-4-0 10-5-4 8-22-0 13-6-3 2-23-1 28-21-2 17-8-2	10-6-0 2-3-0 7-6-3 3-3-1 1-14-2 1-8-1 6-27-3 2-14-1 6-2-0 2-1-0 35-2-1 18-2-1 20-0-0 10-0-0 30-2-2 14-0-1 11-6-1 5-3-0 6-23-1 3-14-1 10-3-1 3-1-1 20-8-1 9-5-1 27-23-3 13-12-1 12-10-1 5-5-0 35-21-3 17-12-2 33-7-2 12-2-1 14-24-2 10-15-1 29-4-0 12-2-0 10-5-4 5-3-2 8-22-0 5-12-0 32-2-0 17-1-0 13-6-3 5-3-2 2-23-1 0-13-0 28-21-2 15-12-2 17-8-2 6-3-0

STATISTICAL BREAKDOWN

HAT TRICKS FOR - 3

GOALS	PLAYER	DATE	OPPONENT	OPPOSING GOALTENDER	RESULT
3	Cam Atkinson	Nov. 17, 2018	at Carolina	Scott Darling	4-1, W
3	Cam Atkinson	Dec. 4, 2018	vs. Calgary	David Rittich-1, Mike Smith-2	6-9, L
3	Boone Jenner	Mar. 12, 2019	vs. Boston	Tuukka Rask-2, EN	7-4, W

HAT TRICKS AGAINST - 4

GOALS	PLAYER	DATE	OPPONENT	CBJ GOALTENDER	RESULT
3	Christian Fischer	Oct. 23, 2018	vs. Arizona	Sergei Bobrovsky	1-4, L
3	Cam Fowler	Nov. 4, 2018	at Anaheim	Joonas Korpisalo	2-3, OTL
3	Jake Guentzel	Nov. 24, 2018	at Pittsburgh	Joonas Korpisalo	2-4, L
4	Blake Wheeler	Mar. 3, 2019	vs. Winnipeg	Sergei Bobrovsky-3, EN	2-5, L

EXTRA ATTACKER GOALS FOR - 5

DATE	OPPONENT	GOAL SCORER	TIME	PERIOD	RESULT
Nov. 4, 2018	at Anaheim	Pierre-Luc Dubois	19:28	3rd	2-3, OTL
Jan. 29, 2019	vs. Buffalo	Pierre-Luc Dubois	3:17	1st	4-5, L
Feb. 2, 2019	vs. St. Louis	Pierre-Luc Dubois	17:23	3rd	2-4, L
Feb. 26, 2019	vs. Pittsburgh	Oliver Bjorkstrand	4:55	2nd	2-5, L
Mar. 30, 2019	at Nashville	David Savard	15:58	1st	5-2, W

EXTRA ATTACKER GOALS AGAINST - 5

DATE	OPPONENT	GOAL SCORER	TIME	PERIOD	RESULT
Nov. 3, 2018	at Los Angeles	Alex Iafallo	12:03	1st	L, 1-4
Nov. 26, 2018	at Detroit	Anthony Mantha	17:48	3rd	W, 7-5
Dec. 22, 2018	at Philadelphia	James van Riemsdyk	18:50	3rd	W, 4-3
Jan. 12, 2019	at Washington	Evgeny Kuznetsov	18:54	3rd	OTW, 2-1
Apr. 5, 2019	at NY Rangers	Pavel Buchnevich	19:53	3rd	SOW, 3-2

SPECIAL TEAMS

	•••				
POWER PLAY	PPG	ATT	PCT	RANK	
Overall	34	221	15.4	28th	
Home:	17	113	15.0	T-26th	
Road:	17	108	15.7	T-26th	
6 shorthanded goals against					
PENALTY KILLING	GA	ATT	PCT	RANK	
Overall:	30	200	85.0	T-1st	
Home:	14	93	84.9	5th	
Road:	16	107	85.0	3rd	
8 shorthanded goals scored					

PENALTIES

GP	PIM	AVG	RANK
82	512	6.2	2nd

SITUATIONAL SCORING

	GF	GA
5 ON 5	187	170
5 ON 4	30	5
5 ON 3	2	0
4 ON 4	2	5
4 ON 3	2	0
3 ON 3	6	3
3 ON 4	0	0
3 ON 5	0	1
4 ON 5	6	30
Empty Net	15	11
Penalty Shots	1	1
TOTALS	256	231

SHUTOUTS BY BLUE JACKETS - 9

51101001	J J . DEGE	JACKE I J	
DATE	OPPONENT	GOALTENDER	SV/SCORE
Dec. 17, 2018	vs. Vegas	Sergei Bobrovsky	28, 1-0 W
Dec. 23, 2018	at New Jersey	Sergei Bobrovsky	39, 3-0 W
Feb. 12, 2019	vs. Washington	Sergei Bobrovsky	20, 3-0 W
Feb. 22, 2019	at Ottawa	Sergei Bobrovsky	22, 3-0 W
Feb. 23, 2019	vs San Jose	Sergei Bobrovsky	26, 4-0 W
Mar. 15, 2019	vs. Carolina	Sergei Bobrovsky	46, 3-0 W
Mar. 24, 2019	at Vancouver	Sergei Bobrovsky	21, 5-0 W
Mar. 26, 2019	vs. NY Islanders	Sergei Bobrovsky	26, 4-0 W
Mar. 31, 2019	at Buffalo	Sergei Bobrovsky	38, 4-0 W

SHUTOUTS BY OPPONENTS - 6

DATE	OPPONENT	GOALTENDER	SV/SCORE
Dec. 8, 2018	vs. Washington	Braden Holtby	28, 0-4 L
Jan. 8, 2019	at Tampa Bay	Andrei Vasilevskiy	31, 0-4 L
Feb. 14, 2019	vs. NY Islanders	Thomas Greiss	31, 0-3 L
Mar. 2, 2019	vs. Edmonton	Mikko Koskinen	30, 0-4 L
Mar. 7, 2019	at Pittsburgh	Matt Murray	25, 0-3 L
Mar. 11, 2019	at NY Islanders	Thomas Greiss	31, 0-2 L

2018-19 SEASON

HIGHS & LOWS

TEAM SCORING	_	2018-19 SEASON		FRANCHISE RECORD
Most goals – game:	7	5x, MR: Mar. 12 vs. BOS	10	Nov. 4, 2016 vs. MTL
Most goals – period:	5	3rd period, Dec. 31 vs. OTT	5	3x, MR: Dec. 31, 2018 vs. OTT
Most goals allowed – game:	9	Dec. 4 vs. CGY	10	Mar. 30, 2002 at SJS
Most goals allowed – period:	5	2nd period, Dec. 4 vs. CGY	6	2nd period, Dec. 17, 2005 at NSH
Fewest goals – game:	0	6x, MR: Mar. 11 at NYI	0	120x, MR: Mar. 11, 2019 at NYI
Fewest goals allowed – game:	0	9x, MR: Mar. 31 at BUF	0	96x, MR: Mar. 31, 2019 at BUF
Most power play goals – game:	2	5x, MR: Apr. 2 vs. BOS	5	Dec. 10, 2006 vs. OTT
Most power play goals allowed – game:	4	Oct. 13 at TBL	5	3x, MR: Jan. 6, 2007 at SJS
Most power play attempts – game:	6	3x, MR: Nov. 4 at ANA	13	2x, MR: Jan. 24, 2004 vs. CHI
Most power play attempts allowed – game:	7	Oct. 13 at TBL	12	2x, MR: Oct. 26, 2005 vs. NSH
Most shorthanded goals – game:	1	8x, MR: Mar. 15 vs. CAR	2	3x, MR: Mar. 19, 2017 at NJD
Most shorthanded goals allowed – game:	2	Nov. 3 at LAK	2	12x, MR: Nov. 3, 2018 at LAK
Best PP efficiency (multiple attempts):		Jan. 10 vs. NSH		4x, MR: Jan. 10, 2019 vs. NSH
Best PK efficiency:	5-of-5		9-of-9	· · ·
Largest margin of victory:	5	Mar. 24 at VAN (5-0 W)	10	Nov. 4, 2016 vs. MTL (10-0 W)
Largest margin of defeat:	6	Oct. 13 at TBL (2-8 L)	8	3x, MR: Nov. 11, 2009 vs. DET (1-9 L)
SHOTS				
Most shots – game:	42	Mar. 3 vs. WPG	60	Dec. 3, 2016 at ARI
Most shots – period:	20	1st period, Feb. 18 vs. TBL	26	2x, MR: 1st period, Feb. 13, 2018 at NYI
Most shots – overtime period:	6	Apr. 5 at NYR	10	Dec. 3, 2016 at ARI
Most shots allowed – game:	46	Mar. 15 vs. CAR	55	Dec. 4, 2014 at FLA
Most shots allowed – period:	25	3rd period, Nov. 1 at SJS	27	1st period, Mar. 26, 2016 at NSH
Most shots allowed – overtime period:	4	2x, MR: Mar. 16 at BOS	11	Jan. 11, 2004 at ANA
Fewest shots – game:	18	Mar. 5 at NJD	10	Apr. 1, 2003 at PHI
Fewest shots – period:	2	2x, MR: 1st period, Mar. 21 at EDM	0	2nd period, Nov. 5, 2015 at LAK
Fewest shots – overtime period:	0	Dec. 15 vs. ANA	0	32x, MR: Dec. 15, 2018 vs. ANA
Fewest shots allowed – game:	19	Nov. 10 vs. NYR	13	Feb. 21, 2009 vs. ANA
Fewest shots allowed – period:	2	3rd period, Nov. 10 vs. NYR	0	3x, MR: Mar. 18, 2014 vs. CAR
Fewest shots allowed – overtime period:	0	5x, MR: Jan. 10 vs. NSH	0	34x, MR: Jan. 10, 2019 vs. NSH
PENALTIES				
Most penalties – game:	8	Oct. 13 at TBL	21	Jan. 11, 2006 vs.PIT
Most penalties – period:	5	3rd period, Oct. 13 at TBL	13	3rd period, Feb. 7, 2006 at VAN
Most penalty minutes – game:	25	Dec. 22 at PHI	70	Feb. 21, 2003 at SJS
Most penalty minutes – period:	19	1st period, Dec. 22 at PHI	52	2nd period, Mar. 26, 2009 vs. CGY
Fewest penalties – game:	0	3x, MR: Apr. 6 at OTT	0	10x, MR: Apr. 6, 2019 at OTT
Fewest penalty minutes – game:	0	3x, MR: Apr. 6 at OTT	0	10x, MR: Apr. 6, 2019 at OTT
STREAKS				
Longest winning streak – overall:	5	2x, MR: Mar. 24-31	16	Nov. 29, 2016-Jan. 3, 2017
Longest winning streak – overall. Longest winning streak – home:	5	Mar. 9-28	8	2x, MR: Feb. 24-Mar. 22, 2018
•	5	Mar. 24-Apr. 6	8	2x, MR. Peb. 24-Mai. 22, 2016 2x, MR: Dec. 1-31, 2016
Longest winning streak – road: Longest unbeaten streak (pt. earned):	5 7	2x, MR: Dec. 13-27 (6-0-1)	o 18	Nov. 25, 2016-Jan. 3, 2017 (17-0-1)
Longest unbeaten streak (pt. earned) - home:	5	2x, MR: Dec. 13-27 (0-0-1) 2x, MR: Mar. 9-28 (5-0-0)	12	Feb. 11-Mar. 31, 2013 (9-0-3)
Longest unbeaten streak (pt. earned) – nome. Longest unbeaten streak (pt. earned) – road:	5	Mar. 24-Apr. 6 (5-0-0)	11	Nov. 20-Dec. 31, 2016 (10-0-1)
Longest unbeater streak (pt. earned) – road. Longest regulation losing streak – overall:	5	Jan. 18-Feb. 2	8	3x, MR: Oct. 9-Oct. 22, 2015
Longest regulation losing streak – overall. Longest regulation losing streak – home:	3	2x, MR: Jan. 18-Feb. 2	6	2x, MR: Oct. 9-Oct. 22, 2013
Longest regulation losing streak – nome. Longest regulation losing streak – road:	2	4x, MR: Mar. 19-21	9	Oct. 12-Nov. 20, 2005
Longest regulation losing streak – road. Longest streak without a win – overall:	5	Jan. 18-Feb. 2 (0-5-0)	9	3x, MR: Oct.24-Nov. 11, 2014 (0-8-1)
Longest streak without a win – overall. Longest streak without a win – home:	3	2x, MR: Jan. 18-Feb. 2 (0-3-0)	8	2x, MR: Dec. 4-31, 2003 (0-6-1-1)
Longest streak without a win – nome. Longest streak without a win – road:	5	Mar. 7-21 (0-4-1)	14	Oct. 9-Dec. 23, 2003 (0-0-1-1)
Longest streak without a will load.	,	111011 / 21 (0 1 1)		36.7 56.23, 2003 (0 11 12)

Bold indicates team record set in 2018-19 Bold italics indicates tied team record in 2018-19

INDIVIDUAL		2018-19 SEASON		FRANCHISE RECORD
Most goals – game:	3	3x, MR: B. Jenner, Mar. 12 vs. BOS	4	G. Sanderson, Mar. 29, 2003 at CGY
Most assists – game:	4	A. Panarin, Mar. 30 at NSH	5	2x, MR: A. Panarin, Dec. 8, 2017 at NJD
Most points – game:	4	6x, MR: A. Panarin, Mar. 30 at NSH	5	5x, MR: A. Panarin, Dec. 8, 2017 at NJD
Most goals – period:	2	7x, MR: P. Dubois, 1st period, Apr. 6 at OTT	3	3x, MR: J. Carter, 1st period, Dec. 22, 2011 at NSH
Most assists – period:	3	A. Panarin, 1st period, Mar. 30 at NSH	3	13x, MR: A. Panarin, 1st period, Mar. 30, 2019 at NSH
Most points - period:	3	5x, MR: A. Panarin, 1st period, Mar. 30 at NSH	3	37x, MR: A. Panarin, 1st period, Mar. 30, 2019 at NSH
Most power play goals – game:	2	A. Panarin, Jan. 10 vs. NSH	3	B. Berard, Jan. 9, 2006 at PHX
Most shorthanded goals – game:	1	8x, MR: J. Anderson, Mar. 15 vs. CAR	1	116x, MR: J. Anderson, Mar. 15, 2019 vs. CAR
Most shots on goal – game:	8	4x, MR: B. Jenner, Feb. 22 vs. OTT	10	10x, MR: Z. Werenski, Dec. 5, 2017 vs. NJD
Most shots on goal – period:	6	M. Nutivaara, 1st period, Oct. 9 vs. COL	7	2x, MR: C. Atkinson, 3rd period, Nov. 8, 2014 vs. TBL
Highest Plus/Minus:	5	3x, MR: C. Atkinson & A. Panarin, Dec. 31 vs. OTT	6	A. Wennberg, Mar. 27, 2018 at EDM
Lowest Plus/Minus:	-4	C. Atkinson & A. Panarin, Oct. 20 vs. CHI	-5	4x, MR: B. Dubinsky, Oct. 13, 2016 vs. BOS
Most penalty minutes – game:	21	B. Dubinsky, Dec. 22 at PHI	31	D. Westcott, Apr. 13, 2006 vs. STL
Most penalty minutes – period:	19	B. Dubinsky, 1st period, Dec. 22 at PHI	31	D. Westcott, 2nd period, Apr. 13, 2006 vs. STL
Most ice time – forward (regulation game):	25:52	A. Panarin, Jan. 31 at WPG	27:19	R. Whitney, Oct. 14, 2002 vs. PHX
Most ice time – def. (regulation game):	29:24	S. Jones, Dec. 1 at NYI	34:59	J. Johnson, Feb. 2, 2013 vs. DET
Most ice time – forward (overtime game):	24:49	A. Panarin, Dec. 15 vs. ANA	27:43	D. Vyborny, Dec. 8, 2005 vs. NYI
Most ice time – def. (overtime game):	30:14	S. Jones, Nov. 4 at ANA	33:18	D. Quint, Nov. 21, 2001 vs. Detroit
Longest point scoring streak:	12	C. Atkinson, Nov. 10-Dec. 6 (13-7-20)	13	R. Johansen, Dec. 18, 2014 - Jan. 17, 2015 (8-8-16)
Longest goal-scoring streak:	7	C. Atkinson, Nov. 10-24 (9 G)	7	2x, MR: C. Atkinson, Nov. 10-24, 2018 (9G)
Longest assist-scoring streak:	4	5x, MR: Z. Werenski, Feb. 22-28 (4 A)	8	R. Umberger, Nov. 10-26, 2010 (8A)
Most saves by a goalie – game:	46	S. Bobrovsky, Mar. 15 vs. CAR	52	S. Bobrovsky, Dec. 4, 2014 at FLA, 55 shots
Most saves by a goalie – period:	25	S. Bobrovsky, 3rd period, Nov. 1 at SJS	25	2x, MR: S. Bobrovsky, 3rd period, Nov. 1 at SJS
MISCELLANEOUS				
Fastest goal to start – game:	0:31	P. Dubois, Oct. 23 vs. ARI	0:10	2x, MR: C. Atkinson, Mar. 28, 2013 at EDM
Fastest goal to start allowed – game:	1:06	M. Rasmussen, Oct. 30 vs. DET	0:08	2x, MR: A. Laaksonen, Feb. 10, 2006 vs. COL
Fastest goal to start – period:	0:21	N. Foligno, 2nd period, Jan. 29 vs. BUF	0:10	2x, MR: C. Atkinson, 1st period Mar. 28, 2013 at EDM
Fastest goal to start allowed – period:	0:12	B. Point, 3rd period, Feb. 18 vs. TBL	0:08	2x, MR: A. Laaksonen, Feb. 10, 2006 vs. COL
Fastest two goals:	0:11	A. Panarin 13:32 (3rd) & B. Jenner 13:43 (3rd),	0:08	2x, MR: V. Prospal 5:37 (3rd) & M. Letestu 5:45 (3rd),
-		Jan. 10 vs. NSH		Feb. 11, 2013 vs. SJS

B. Point 0:12 (3rd) & B. Point 0:46 (3rd),

B. Point 0:46 (3rd), Feb. 18 vs. TBL

Z. Werenski 17:59 (3rd), C. Atkinson 19:00 (3rd) & J. Anderson 19:34 (3rd), Dec. 31 vs. OTT

1:15 S. Stamkos 19:31 (2nd), B. Point 0:12 (3rd) & 1:15

Feb. 18 vs. TBL

T. Holmstrom 10:44 (2nd) & P. Datsyuk 10:49 (2nd) -

S. Stamkos 19:31 (2nd), B. Point 0:12 (3rd) &

B. Point 0:46 (3rd), Feb. 18, 2019 vs. TBL

S. Hartnell 2:44 (3rd), B. Saad 3:01 (3rd) & B. Jenner 3:35

Nov. 24, 2007 vs. DET

(3rd), Dec. 22, 2016 vs. PIT

Bold indicates individual record set in 2018-19 Bold italics indicates tied individual record in 2018-19

0:34

Fastest two goals against:

Fastest three goals against:

Fastest three goals:

NJURY REPORT

The Blue Jackets lost 88 man games due to injury in 2018-19, the fewest in a single season in club history... The man games missed totals for the club's previous seasons were – **2017-18:** 224; **2016-17:** 210; **2015-16:** 298; **2014-15:** 508; **2013-14:** 297; **2012-13:** 137; **2011-12:** 411; **2010-11:** 244; **2009-10:** 275; **2008-09:** 343; **2007-08:** 233; **2006-07:** 290; **2005-06:** 289; **2003-04:** 213; **2002-03:** 199; **2001-02:** 155 and **2000-01:** 176

Player	Injury	Date of Injury/First Game Missed	First Game Back From Injury	Games Missed
Cam Atkinson	Illness	Nov. 9 at Washington	Nov. 10 vs. NY Rangers	1
	Face	Jan. 31 at Winnipeg	Feb. 2 vs. St. Louis	1
Sergei Bobrovsky	Illness	Nov. 15 vs. Florida	Nov. 17 at Carolina	1
	Upper Body	Mar. 21 at Edmonton	Mar. 24 at Vancouver	1
Brandon Dubinsky	Strained Oblique	Oct. 9 vs. Colorado	Nov. 3 at Los Angeles	10
	Hamstring	Jan. 10 vs. Nashville	Jan. 18 vs. Montreal	4
	Hip	Feb. 5 at Colorado	Feb. 19 at Montreal	7
Markus Hannikainen	Elbow	Jan. 10 vs. Nashville	Jan. 29 vs. Buffalo	6
	Illness	Feb. 16 at Chicago	Feb. 26 vs. Pittsburgh	5
Scott Harrington	Upper body	Oct. 4 at Detroit	Oct. 9 vs. Colorado	2
	Illness	Jan. 5 at Florida	Jan. 10 vs. Nashville	2
Boone Jenner	Ankle Infection	Jan. 29 vs. Buffalo	Feb. 5 at Colorado	3
	Lower Body	Feb. 16 at Chicago	Feb. 18 vs. Tampa Bay	1
	Illness	Mar. 11 at NY Islanders	Mar. 12 vs. Boston	1
Seth Jones	Knee	Oct. 4 at Detroit	Oct. 23 vs. Arizona	7
Adam McQuaid	Upper Body	Mar. 30 at Nashville		5
Ryan Murray	Illness	Jan. 12 at Washington	Jan. 13 vs. NY Rangers	1
	Lower Body	Feb. 5 at Colorado	Feb. 7 at Arizona	1
	Upper Body	Feb. 19 at Montreal		24
Riley Nash	Illness	Nov. 15 vs. Florida	Nov. 17 at Carolina	1
Markus Nutivaara	Illness	Mar. 19 at Calgary	Mar. 21 at Edmonton	1
Artemi Panarin	Illness	Nov. 15 vs. Florida	Nov. 17 at Carolina	1
	Lower Body	Dec. 17 vs. Vegas	Dec. 20 vs. New Jersey	1
	Illness	Feb. 19 at Montreal	Feb. 22 at Ottawa	1

TOTAL MAN GAMES MISSED: 88



recalled C Mark Letestu from Cleveland (AHL).

DATE	TRANSACTION	DATE	TRANSACTION
Oct. 1, 2018	Placed D Seth Jones (knee) on injured reserve retroactive to	Feb. 11, 2019	Assigned C Mark Letestu to Cleveland (AHL).
Oct. 1, 2016	Sept. 25 and D Ryan Murray (lower body) on Injured Reserve		Placed C Brandon Dubinsky on Injured Reserve and recalled RW
		Feb. 15, 2019	
	retroactive to Sept. 18. Assigned F Kevin Stenlund to Cleveland	F.I. 10 2010	Kole Sherwood from Cleveland (AHL).
	(AHL). Placed F Alex Broadhurst on waivers for purpose of	Feb. 19, 2019	Activated C Brandon Dubinsky off Injured Reserve, placed
	assigning him to the AHL team. Assigned F Jonathan Davidsson		LW Markus Hannikainen on Injured Reserve, recalled D Adam
0.1.2.2010	to Djurgardens IF in the Swedish Hockey League.		Clendening from Cleveland (AHL) and assigned RW Kole
Oct. 2, 2018	Assigned C Alex Broadhurst and G Matiss Kivlenieks to Cleveland		Sherwood to AHL club.
0 . 0	(AHL).	Feb. 22, 2019	Placed D Ryan Murray on Injured Reserve.
Oct. 3, 2018	Activated D Ryan Murray off Injured Reserve and placed D Scott	Feb. 22, 2019	Acquired C Matt Duchene and D Julius Bergman from Ottawa in
	Harrington (upper body) on Injured Reserve.		exchange for two conditional first round picks (2019 and 2020),
Oct. 8, 2018	Placed C Brandon Dubinsky (strained oblique) on Injured		RW Vitaly Abramov and RW Jonathan Davidsson.
	Reserve. Activated D Scott Harrington off Injured Reserve.	Feb. 23, 2019	Assigned D Adam Clendening to Cleveland (AHL).
Oct. 10, 2018	Assigned D Gabriel Carlsson to Cleveland (AHL).	Feb. 23, 2019	Acquired LW Ryan Dzingel and a 2019 seventh round pick from
Oct. 22, 2018	Activated D Seth Jones off Injured Reserve.		Ottawa in exchange for LW Anthony Duclair and two second
Nov. 3, 2018	Activated C Brandon Dubinsky off Injured Reserve and assigned		round selections (2020 and 2021).
N 44 2040	LW Sonny Milano to Cleveland (AHL).	Feb. 24, 2019	Activated LW Markus Hannikainen off Injured Reserve.
Nov. 14, 2018	Assigned D Adam Clendening to Cleveland (AHL).	Feb. 25, 2019	Acquired G Keith Kinkaid from New Jersey in exchange for a 2022
Nov. 14, 2018	Recalled D Gabriel Carlsson from Cleveland (AHL).	E	fifth round pick.
Nov. 15, 2018	Recalled C Zac Dalpe and added G Jean-Francois Berube to roster	Feb. 25, 2019	Acquired D Adam McQuaid from NY Rangers in exchange for D
	on emergency recall from Cleveland (AHL). Assigned D Gabriel	E	Julius Bergman along with 2019 fourth and seventh round picks.
N 46 2040	Carlsson to AHL club.	Feb. 25, 2019	Traded C Alex Broadhurst to Winnipeg in exchange for future
Nov. 16, 2018	Recalled D Gabriel Carlsson from Cleveland (AHL). Assigned G	E 0= 0010	considerations.
N 20 2010	Jean-Francois Berube and C Zac Dalpe to AHL club.	Feb. 27, 2019	Signed C Zac Dalpe to a two-year, two-way NHL/AHL contract
Nov. 20, 2018	Assigned D Gabriel Carlsson to Cleveland (AHL).	M. 15 2010	extension.
Dec. 5, 2018	Loaned D Dean Kukan to Cleveland (AHL) for conditioning	Mar. 15, 2019	Signed RW Trey Fix-Wolansky to a three-year, entry level contract.
D (2010	purposes.	Mar. 15, 2019	Assigned C Alexandre Texier from KalPa (Liiga) to Cleveland
Dec. 6, 2018	Recalled D Gabriel Carlsson from Cleveland (AHL).		(AHL).
Dec. 7, 2018	Assigned D Gabriel Carlsson to Cleveland (AHL).	Mar. 20, 2019	Signed G Elvis Merzlikins to one-year, entry level contract.
Dec. 12, 2018	Recalled C Zac Dalpe from Cleveland (AHL).	Mar. 30, 2019	Recalled D Adam Clendening from Cleveland (AHL).
Dec. 13, 2018	Assigned C Zac Dalpe to Cleveland (AHL).	Apr. 1, 2019	Signed D Andrew Peeke to three-year, entry level contract.
Dec. 17, 2018	Recalled D Dean Kukan from Cleveland (AHL).	Apr. 3, 2019	Assigned D Adam Clendening from Cleveland (AHL).
Dec. 31, 2018	Recalled LW Eric Robinson from Cleveland (AHL).	Apr. 4, 2019	Recalled D Adam Clendening and C Alexandre Texier from
Jan. 10, 2019	Placed C Brandon Dubinsky and LW Markus Hannikkainen		Cleveland (AHL).
	on Injured Reserve. Recalled G Jean-Francois Berube from	Apr. 7, 2019	Assigned D Adam Clendening to Cleveland (AHL).
L 11 2010	Cleveland (AHL).	Apr. 9, 2019	Recalled D Adam Clendening from Cleveland (AHL).
Jan. 11, 2019	Recalled C Kevin Stenlund from Cleveland (AHL). Assigned G	Apr. 11, 2019	Assigned D Adam Clendening to Cleveland (AHL).
	Jean-Francois Berube and LW Eric Robinson to AHL club.	Apr. 12, 2019	Recalled D Adam Clendening from Cleveland (AHL).
Jan. 12, 2019	Recalled D Gabriel Carlsson from Cleveland (AHL).	Apr. 13, 2019	Signed D Vladislav Gavrikov to a two-year entry level contract.
Jan. 13, 2019	Recalled RW Kole Sherwood from Cleveland (AHL).	Apr. 15, 2019	Recalled C Zac Dalpe from Cleveland (AHL).
Jan. 14, 2019	Assigned D Gabriel Carlsson and RW Kole Sherwood to	Apr. 17, 2019	Assigned C Zac Dalpe to Cleveland (AHL).
la.a. 17 2010	Cleveland (AHL).	Apr. 18, 2019	Assigned C Liam Foudy to Cleveland (AHL).
Jan. 17, 2019	Activated C Brandon Dubinsky off Injured Reserve.	May 4, 2019	Signed G Daniil Tarasov to a three-year entry level contract.
Jan. 20, 2019	Assigned C Kevin Stenlund to Cleveland (AHL).	May 7, 2019	Assigned C Alexandre Texier to Cleveland (AHL).
Jan. 29, 2019	Activated LW Markus Hannikainen off Injured Reserve and		

VS. THE NHL



	TOTAL									AT HOME									ON ROAD								
	GP	W	L	T	OL	GF*	GA*	PTS	ı.	GP	W	L	Т	OL	GF*	GA*	PTS		GΡ	W	L	T	OL	GF*	GA*	PTS	
ANAHEIM	59	29	24	1	5	156	163	64	ш	29	16	11	0	2	78	72	34		30	13	13	1	3	78	91	30	
ARIZONA	59	26	27	4	2	144	159	58	ш	29	15	12	1	1	73	70	32		30	11	15	3	1	71	89	26	
BOSTON	30	12	11	0	7	80	101	31	ш	16	7	6	0	3	45	57	17		14	5	5	0	4	35	44	14	
BUFFALO	32	19	12	1	0	97	84	39	ш	15	9	5	1	0	50	41	19		17	10	7	0	0	47	43	20	
CALGARY	59	32	21	0	6	157	149	70	ш	30	18	8	0	4	86	69	40		29	14	13	0	2	71	80	30	
CAROLINA	38	18	17	0	3	98	93	39	ш	18	9	8	0	1	45	41	19		20	9	9	0	2	53	52	20	
CHICAGO	85	34	41	2	8	231	280	78	ш	43	19	18	1	5	134	147	44		42	15	23	1	3	97	133	34	
COLORADO	59	20	33	1	5	129	194	46	ш	29	10	15	1	3	61	93	24		30	10	18	0	2	68	101	22	
DALLAS	59	26	27	0	6	139	158	58	ш	30	13	13	0	4	74	82	30		29	13	14	0	2	65	76	28	
DETROIT	92	36	43	1	12	214	278	85	ш	47	20	19	1	7	106	136	48		45	16	24	0	5	108	142	37	
EDMONTON	59	22	31	3	3	149	209	50	ш	30	14	12	3	1	81	101	32		29	8	19	0	2	68	108	18	
FLORIDA	30	21	7	0	2	94	69	44	ш	15	12	2	0	1	46	28	25		15	9	5	0	1	48	42	19	
LOS ANGELES	59	24	29	1	5	139	176	54	ш	29	15	11	0	3	80	88	33		30	9	18	1	2	59	88	21	
MINNESOTA	58	30	23	1	4	140	137	65	ш	28	18	8	1	1	73	56	38		30	12	15	0	3	67	81	27	
MONTREAL	29	14	12	1	2	76	65	31	ш	13	7	5	0	1	44	30	15		16	7	7	1	1	32	35	16	
NASHVILLE	86	27	48	1	10	191	261	65	ш	42	18	19	0	5	97	116	41		44	9	29	1	5	94	145	24	
NEW JERSEY	37	22	13	1	1	97	79	46	ш	19	12	7	0	0	57	45	24		18	8	6	1	1	40	34	22	
NY ISLANDERS	39	21	12	1	5	122	104	48	ш	21	14	3	1	3	75	46	32		18	7	9	0	2	47	58	16	
NY RANGERS	37	18	14	1	4	118	110	41	ш	20	10	9	0	1	63	53	21		17	8	5	1	3	55	57	20	
OTTAWA	29	13	14	2	0	87	87	28	ш	14	7	6	1	0	43	43	15		15	6	8	1	0	42	44	13	
PHILADELPHIA	38	21	11	3	1	101	98	46	ш	18	13	2	2	1	49	35	29		18	8	9	1	0	52	63	17	
PITTSBURGH	39	13	19	0	7	104	126	33	ш	20	9	7	0	4	61	61	22		19	4	12	0	3	43	65	11	
SAN JOSE	59	23	31	0	5	143	162	51	ш	30	15	12	0	3	82	63	33		29	8	19	0	2	61	99	18	
ST. LOUIS	85	31	39	3	12	224	259	77	ш	42	20	15	2	5	120	110	47		43	11	24	1	7	104	149	30	
TAMPA BAY	31	10	17	1	3	62	89	24	ш	15	6	8	1	0	30	40	13		16	4	9	0	3	32	49	11	
TORONTO	28	14	13	1	0	81	84	29	ш	13	6	7	0	0	41	44	12		15	8	6	1	0	40	40	17	
VANCOUVER	59	20	29	2	8	145	199	50	ш	30	10	15	2	3	67	99	25		29	10	14	0	5	78	100	25	
VEGAS	4	3	1	0	0	12	10	6	ш	2	2	0	0	0	5	1	4		2	1	1	0	0	7	9	2	
WASHINGTON	40	15	18	1	6	105	121	37	П	21	9	9	0	3	63	64	21		19	6	9	1	3	42	57	16	
WINNIPEG	26	13	13	0	0	72	69	26	П	13	6	7	0	0	32	34	12		13	7	6	0	0	40	35	14	
TOTALS	1,442	627	650	33	132	3,707	4,173	1,419	П	721	359	279	18	65	1,961	1,964	801	7	21	268	371	15	67	1,746	2,209	618	

*GOALS SCORED IN REGULATION AND OVERTIME

LAST 10 GAMES VS. OTHER CLUBS

MOST TO LEAS	T RECENT											
ANAHEIM	OVERALL HOME ROAD	1 0 0 0	2 O W L	3 L W	4 W W	5 W W L	6 W L W	7 W W	8 L L	9 W W	10 L L	RECORD 5-3-2 6-3-1 4-5-1
ARIZONA	OVERALL	W	L	W	W	W	W	W	W	L	L	7-3-0
	HOME	L	W	W	W	L	W	W	W	W	W	8-2-0
	ROAD	W	W	W	W	L	W	L	L	L	W	6-4-0
BOSTON	OVERALL	L	O	W	W	L	W	W	L	L	W	5-4-1
	HOME	L	W	W	W	L	O	W	O	L	L	4-4-2
	ROAD	O	W	L	L	W	O	W	L	O	O	3-3-4
BUFFALO	OVERALL	W	L	W	L	W	W	W	L	W	W	7-3-0
	HOME	L	W	W	W	W	L	W	L	L	W	6-4-0
	ROAD	W	L	W	L	W	L	W	W	W	L	6-4-0
CALGARY	OVERALL	L	L	W	W	W	L	W	L	W	W	6-4-0
	HOME	L	W	L	L	W	L	W	O	O	W	4-4-2
	ROAD	L	W	W	W	W	W	W	W	W	L	8-2-0
CAROLINA	OVERALL HOME ROAD	1 W W L	2 L L W	3 W W L	4 L L W	5 L W O	6 W W L	7 L L W	8 W O L	9 O L W	10 W L O	RECORD 5-4-1 4-5-1 4-4-2
CHICAGO	OVERALL	W	L	W	L	L	W	W	L	W	W	6-4-0
	HOME	L	W	W	W	W	L	O	L	L	L	4-5-1
	ROAD	W	L	L	L	W	L	O	L	L	L	2-7-1
COLORADO	OVERALL	W	W	W	L	W	0	W	W	L	W	7-2-1
	HOME	W	W	O	W	L	0	W	L	O	W	5-2-3
	ROAD	W	L	W	W	W	L	W	L	W	W	7-3-0
DALLAS	OVERALL	W	W	W	W	W	W	W	L	W	L	8-2-0
	HOME	W	W	W	W	L	W	O	W	L	L	6-3-1
	ROAD	W	W	W	L	W	W	W	W	L	L	7-3-0

LAST 10 GAMES VS.

	1000	.										
			2	,	4	-		-	0	•	10	DECORD
DETROIT	OVERALL	1 W	2 L	3 W	4 W	5 W	6 W	7 W	8 W	9 W	10 L	RECORD 8-2-0
DEIROII	HOME	L	W	W	W	L VV	W	L	W	W	W	7-3-0
	ROAD	W	W	W	W	W	O	W	W	L	W	8-1-1
EDMONTON	OVERALL	L	L	W	L	W	W	W	L	W	W	6-4-0
EDMONTON	HOME	Ĺ	Ĺ	W	W	W	W	W	L	L	W	6-4-0
	ROAD	Ĺ	W	W	L	W	L	L	Ĺ	Ĺ	L	3-7-0
ELOBIDA	OVERALL	W	W	W	W	W	W	W	L	0	W	8-1-1
FLORIDA	HOME	W	W	W	W	W	O	W	W	W	W	9-0-1
	ROAD	W	W	W	L	0	L	L	W	W	W	6-3-1
LOS ANGELES	OVERALL	W	L	L	L	W	0	0	W	L	L	3-5-2
LOS ANGLELS	HOME	W	Ĺ	W	0	L	W	L	W	Ĺ	Ĺ	4-5-1
	ROAD	Ľ	Ĺ	Ö	W	Ĺ	0	Ĺ	Ľ	Ĺ	W	2-6-2
MINNESOTA	OVERALL	L	W	0	W	W	W	L	L	W	W	6-3-1
MINNESOTA	HOME	W	O	W	L VV	W	W	L	W	L	W	6-3-1
	ROAD	Ľ	W	W	Ĺ	W	W	W	Ľ	W	Ľ	6-4-0
		1	2	3	4	5	6	7	8	9	10	RECORD
MONTREAL	OVERALL	W	L	L	W	L	W	0	W	W	W	6-3-1
	HOME	W	L	W	W	W	W	L	L	0	W	6-3-1
	ROAD	L	L	W	0	W	L	L	W	L	W	4-5-1
NASHVILLE	OVERALL	W	W	L	L	L	L	L	W	L	L	3-7-0
	HOME	W	L	L	W	L	L	W	W	L	0	4-5-1
	ROAD	W	L	L	L	L	W	W	L	W	L	4-6-0
NEW JERSEY	OVERALL	W	W	W	W	W	W	W	L	W	W	9-1-0
	HOME	W	W	W	L	W	L	W	W	W	L	7-3-0
	ROAD	W	W	W	W	W	W	L	W	W	W	9-1-0
NY ISLANDERS	OVERALL	W	L	L	L	W	L	W	W	W	W	6-4-0
	HOME	W	L	W	W	W	W	0	0	L	W	6-2-2
	ROAD	L	L	W	L	W	L	L	L	W	L	3-7-0
NY RANGERS	OVERALL	W	W	W	0	W	W	L	W	W	L	7-2-1
	HOME	W	0	W	W	L	L	W	L	L	L	4-5-1
	ROAD	W	W	W	L	W	W	L	L	0	0	5-3-2
		1	2	3	4	5	6	7	8	9	10	RECORD
OTTAWA	OVERALL	W	W	W	W	Ĺ	W	Ĺ	W	Ĺ	W	7-3-0
	HOME	W	W	W	Ĺ	W	Ľ	Ĺ	Ľ	Ĺ	W	5-5-0
	ROAD	W	W	L	L	W	L	W	L	W	L	5-5-0
PHILADELPHIA	OVERALL	W	W	W	W	W	L	0	W	L	W	7-2-1
	HOME	W	W	0	W	W	W	W	W	W	W	9-0-1
	ROAD	W	W	W	L	L	W	L	W	W	L	6-4-0
PITTSBURGH	OVERALL	W	L	L	L	0	L	0	0	L	W	2-5-3
	HOME	W	L	0	L	W	W	L	W	W	W	6-3-1
	ROAD	L	L	0	0	L	0	L	W	L	W	2-5-3
SAN JOSE	OVERALL	W	W	W	L	L	L	L	W	W	W	6-4-0
	HOME	W	L	L	L	W	0	W	W	W	L	5-4-1
	ROAD	W	W	L	W	W	L	W	L	L	W	6-4-0
ST LOUIS	OVERALL	L	W	L	L	W	0	L	W	W	W	5-4-1
	HOME	L	L	W	W	W	0	W	L	L	W	5-4-1
	ROAD	W	L	0	L	W	L	L	L	W	L	3-6-1
										_	- 10	DECORD
ТАМРА ВАҮ	OVERALL	1 L	2 L	3 L	4 L	5 O	6 L	7 W	8 W	9 W	10 L	RECORD 3-6-1
IAWPA DAT	HOME	Ĺ	Ĺ	L	W	L	Ĺ	VV L	W	W	Ĺ	3-7-0
	ROAD	Ĺ	Ĺ	Ö	W	W	Ĺ	Ĺ	W	Ľ	Ĺ	3-6-1
TORONTO	OVERALL	L	W	L	L	W	W	W	L	W	W	6-4-0
TORONTO	HOME	Ĺ	W	W	Ĺ	W	L	W	L	W	L	5-5-0
	ROAD	Ĺ	Ľ	W	W	W	W	Ľ	W	W	W	7-3-0
VANCOUVER	OVERALL	W	L	0	L	L	W	W	L	W	L	4-5-1
VANCOUVER	HOME	L	Ĺ	L	Ĺ	Ĺ	W	O	W	W	Ĺ	3-6-1
	ROAD	W	0	W	W	W	L	0	L	L	0	4-3-3
VEGAS	OVERALL	W	W	W	L		_	-	-	_	-	3-1-0
VEGRA	HOME	W	W	VV	L							2-0-0
	ROAD	W	L									1-1-0
WASHINGTON	OVERALL	W	W	L	W	W	L	L	L	L	0	4-5-1
MAJIMATON	HOME	W	L VV	W	VV L	L VV	W	L	W	L	W	5-5-0
	ROAD	W	W	L	Ĺ	Ö	L	W	L	Ĺ	W	4-5-1
WINNIPEG	OVERALL	L	L	W	W	L	W	L	L	L	L	3-7-0
WINNIFEG	HOME	L	W	VV L	VV L	L	VV L	W	W	W	W	5-5-0
	ROAD	Ĺ	W	W	Ĺ	L	W	W	W	W	L	6-4-0
		-	**	**	_	_	* *	**	**	**	_	0 7 0

33 ANAHEIM DUCKS



ANAHEIM DUCKS

Honda Center / 2695 E. Katella Ave. / Anaheim, CA 92806 anaheimducks.com / p: 714.940.2900 / @AnaheimDucks



DIRECTORY

First Season: 1993-94 **Home Ice:** Honda Center

Capacity: 17,174 (opened in 1993)

Playoff Appearances: 15 (most recent, 2017-18)

Stanley Cup Titles: 1 (2007)

EVP and General Manager: Bob Murray

Head Coach: Dallas Eakins

Assistant Coaches: Marty Wilford, Mark Morrison, Rich Preston

Public Relations Contact: Alex Gilchrist

TV Play-by-Play: John Ahlers TV Color Anaylst: Brian Hayward Radio Play-by-Play: Steve Carroll Radio Color Analyst: Dan Wood

2019-20 SCHEDULE

 DATE
 HOME/AWAY
 START (ET)

 Oct. 11, 2019
 at CBJ
 7:00 PM

 Jan. 7, 2020
 at ANA
 10:00 PM

2018-19 SEASON

Record: 35-37-10, 80 pts. **Home:** 19-14-8, 46 pts. **Away:** 16-23-2, 34 pts. **Playoffs:** Did not qualify

LEADERS

Points: Ryan Getzlaf, 48 **Goals:** Jakob Silfverberg, 24 **Assists:** Ryan Getzlaf, 34

+/-: Troy Terry, 8

Def. Points: Hampus Lindholm, 28

Goaltending: John Gibson, 26-22-8, 2.84 GAA

2018-19 RESULTS (0-0-2)

GP MIN

61

60

GA GAA

3.00

0

0

1

22

2 1.98

DATE Nov. 4, 2018 Dec. 15, 2018			NA 3, 0		2 (OT) I (OT)	1	TTN 6,727 6,171			W/L GOALTENDERS John Gibson / Joonas Korpisalo John Gibson / Sergei Bobrovsky					Cam										
GOALS BY PERIOD	19	ST	2ND)	3RD		ОТ	TO	TAL				SHOTS BY PERIOD	1	ST	2ND		3RD		ОТ	TOTA	\L			
Columbus		1	1		1		0		3				Columbus		14	21		27		1	6	53			
Anaheim		1	2		0		2		5				Anaheim		15	19		16		2	5	52			
POWER PLAY	G	OALS		ı	ATTEN	/IPTS			РСТ				PENALTY KILLING	KI	LLS		A	ΓΤΕΛ	NPTS		PC	Т			
Columbus		0			9				0.0				Columbus		6			6			100	.0			
Anaheim		0			6				0.0				Anaheim		9			9			100	.0			
SKATERS																									
COLUMBUS	GΡ	G	Α	P	+/-	PIM	PP	SH	GW	EN	S	%	ANAHEIM	GP	G	Α	Ρ	+/-	PIM	PP	SH	GW	EN	S	%
Pierre-Luc Dubois	2	2	0	2	0	6	0	0	0	0	4	50.0	Cam Fowler	1	3	0	3	1	2	0	0	1	0	6 5	0.0
Boone Jenner	2	0	2	2	2	0	0	0	0	0	1	0.0	Daniel Sprong	1	2	0	2	2	0	0	0	1	0	2 10	0.00
Seth Jones	2	0	2	2	-1	0	0	0	0	0	3	0.0	Adam Henrique	2	0	2	2	3	0	0	0	0	0	2	0.0
Markus Nutivaara	2	1	0	1	-1	0	0	0	0	0	2	50.0	Brandon Montour	2	0	1	1	1	0	0	0	0	0	4	0.0
Brandon Dubinsky	2	0	1	1	1	0	0	0	0	0	7	0.0	Kiefer Sherwood	2	0	1	1	0	0	0	0	0	0	4	0.0
Josh Anderson	2	0	0	0	2	2	0	0	0	0	6	0.0													
GOALTEND	NIC	G																							

COLUMBUS

Sergei Bobrovsky 1

Joonas Korpisalo 1

SV%

.909

.900

ANAHEIM

John Gibson

GP MIN

2 122

GA GAA

3 1.48

SV%

.952

ANAHEIM DUCKS

COLUMBUS VS. ANAHEIM ALL-TIME

SEASON	W-L-T-O	HOME	AWAY	GF-GA	SF-SA	PP	PK	PIM
2000-01	3-0-0-1	2-0-0-0	1-0-0-1	16-10	84-121	8-of-19	13-of-16	36-44
2001-02	3-1-0-0	2-0-0-0	1-1-0-0	10-8	115-123	3-of-12	18-of-19	58-44
2002-03	0-4-0-0	0-2-0-0	0-2-0-0	5-14	113-125	1-of-18	12-of-15	49-55
2003-04	2-1-1-0	2-0-0-0	0-1-1-0	8-7	118-152	2-of-20	19-of-20	44-42
2005-06	2-2-0	1-1-0	1-1-0	9-10	123-150	5-of-37	19-of-22	70-110
2006-07	2-2-0	0-2-0	2-0-0	13-16	130-130	1-of-22	15-of-21	87-78
2007-08	1-1-2	1-0-1	0-1-1	9-7	119-124	6-of-31	20-of-24	99-104
2008-09	1-3-0	0-2-0	1-1-0	9-13	121-98	3-of-24	13-of-15	83-103
2009-10	3-1-0	1-1-0	2-0-0	14-11	131-133	4-of-16	13-of-16	65-79
2010-11	2-2-0	1-1-0	1-1-0	9-13	115-133	3-of-14	10-of-16	61-68
2011-12	2-2-0	1-1-0	1-1-0	13-15	87-117	5-of-15	11-of-17	101-90
2012-13	2-1-0	1-0-0	1-1-0	7-6	73-87	0-of-7	5-of-8	20-18
2013-14	1-1-0	0-1-0	1-0-0	7-6	54-68	2-of-6	6-of-7	25-12
2014-15	1-1-0	1-0-0	0-1-0	6-7	44-74	2-of-7	6-of-9	35-31
2015-16	1-1-0	1-0-0	0-1-0	5-7	70-61	1-of-6	4-of-5	19-21
2016-17	2-0-0	1-0-0	1-0-0	7-2	55-67	1-of-8	7-of-7	21-23
2017-18	1-1-0	1-0-0	0-1-0	6-6	67-62	1-of-11	6-of-6	18-30
2018-19	0-0-2	0-0-1	0-0-1	3-5	63-52	0-of-9	6-of-6	14-20
TOTAL	29-24-1-5	16-11-0-2	13-13-1-3	156-163	1,682-1,877	48-of-282	203-of-249	905-972

Current Streak: Last 10 Games: **Last Win: Last Regulation Loss: Most Lopsided Win: Most Lopsided Loss: Last Tie: Last OT Game:** OT Record (W-L-T): **Most Goals Scored: Most Goals Allowed: Most Goals, Both Teams:**

Longest Win Streak: Longest Pts. Streak: **Longest Pointless Streak: Longest Winless Streak:**

OVERALL 0-1-2 since 3/2/18 5-3-2

12/1/17, 4-2 at CBJ 3/2/18, 2-4 at ANA 4, 2x (10/28/16 most recent, 4-0 at ANA)

6, 1/7/11 (0-6 at ANA) 1/11/04, 2-2 at ANA 12/15/18, 1-2 OTL at CBJ 8-5-1

6, 10/24/09 at ANA (6-4 W) 7, 1/8/12 at ANA (4-7 L) 11, 1/8/12 at ANA (4-7 L) 5, 1/27/01 - 12/31/01 7, 12/6/00 – 12/31/01 (6-0-0-1)

5, 1/30/02 - 3/24/03 5, 2x, 11/1/07 - 12/7/08 (0-3-0-2) AT CBJ

4-0-1 since 3/24/15 6-3-1 12/1/17, 4-2 10/27/13, 3-4 4, 10/5/07 (4-0)

3, 2x (2/21/09 most recent, 2-5) None 12/15/18, 1-2 OTL

4-2-0

5, 2x (3/24/15 most recent, 5-3 W) 5, 3x (2/12/12 most recent, 3-5 L) 8, 2x (3/24/15 most recent, 5-3 W) 4, 2x, 3/24/15 – 12/1/17, most recent 5, 3/24/15 – current (4-0-0-1)

3, 3/19/06 - 4/7/07 3, 2x, 12/10/07 - 2/21/09, most recent (0-2-0-1)

6, 10/24/09 (6-4 W) 7, 1/8/12 (4-7 L) 11, 1/8/12 (4-7 L) 4, 12/31/08 - 11/19/10

AT ANA

4-5-1

4-3-1

0-1-1 since 3/2/18

10/28/16, 4-0

6, 1/7/11 (0-6)

1/11/04, 2-2

4, 10/28/16 [4-0]

11/4/18, 2-3 OTL

3/2/18, 2-4

4, 2x, 12/31/08 - 11/19/10, most recent (4-0-0-0)

3, 1/30/02 - 3/24/03

6, 1/30/02 - 10/14/05 (0-5-1-0)

ALL-TIME RESULTS

2000-0	01 (3-0-0-1)	2001-02	(3-1-0-0)	2002-03	(0-4-0-0)	2003-0)4 (2-1-1-0)	2005-0	6 (2-2-0)	2006-	07 (2-2-0)
12/6	at CBJ 5, ANA 2	11/16	at CBJ 3, ANA 2	11/14	ANA 3, at CBJ 2	12/2	at CBJ 2, ANA 1	10/14	at ANA 4, CBJ 3	1/5	CBJ 4, at ANA 3
12/13	at ANA 5, CBJ 4 OT	12/14	CBJ 3, at ANA 2	1/15	ANA 4, at CBJ 3	1/11	CBJ 2, at ANA 2 OT	12/28	at CBJ 1, ANA 0	3/14	CBJ 5, at ANA 4 SO
1/27	at CBJ 2, ANA 1	12/31	at CBJ 3, ANA 1	2/19	at ANA 2, CBJ 0	2/18	at ANA 3, CBJ 1	3/5	CBJ 3, at ANA 2 SO	3/29	ANA 5, at CBJ 2
2/25	CBJ 5, at ANA 2	1/30	at ANA 3, CBJ 1	3/24	at ANA 5, CBJ 0	3/26	at CBJ 3, ANA 1	3/19	ANA 4, at CBJ 3	4/7	ANA 4, at CBJ 3
2007-0	08 (1-1-2)	2008-09	(1-3-0)	2009-10	(3-1-0)	2010-1	1 (2-2-0)	2011-12	2 (2-2-0)	2012-1	3 (2-1-0)
10/5	at CBJ 4, ANA 0	10/27	ANA 3, at CBJ 2	10/24	CBJ 6, at ANA 4	10/20	at CBJ 3, ANA 1	10/30	at CBJ 3, ANA 1	2/18	at ANA 3, CBJ 2
11/1	at ANA 2, CBJ 1 SO	12/7	at ANA 5, CBJ 3	11/13 at	CBJ 3, ANA 2 SO	11/19	CBJ 4, at ANA 3	1/8	at ANA 7, CBJ 4	3/31	at CBJ 2, ANA 1 OT
12/10	ANA 4, at CBJ 3 OT	12/31	CBJ 2, at ANA 0	12/12	ANA 3, at CBJ 1	1/7	at ANA 6, CBJ 0	2/3	CBJ 3, at ANA 2 OT	4/17	CBJ 3, at ANA 2 OT
1/2	at ANA 2, CBJ 1	2/21	ANA 5, at CBJ 2	3/9	CBJ 5, at ANA 2	1/25	ANA 3, at CBJ 2	2/12	ANA 5, at CBJ 3		
2013-1	4 (1-1-0)	2014-15	(1-1-0)	2015-16	(1-1-0)	2016-1	7 (2-0-0)	2017-18	3 (1-1-0)	2018-1	19 (0-0-2)
10/27	ANA 4, at CBJ 3	10/24	at ANA 4, CBJ 1	11/6	at ANA 4, CBJ 2	10/28	CBJ 4, at ANA 0	12/1	at CBJ 4, ANA 2	11/4	at ANA 3, CBJ 2 OT
2/3	CBJ 4, at ANA 2	3/24	at CBJ 5, ANA 3	2/11 at	CBJ 4, ANA 3 SO	11/9	at CBJ 3, ANA 2 OT	3/2	at ANA 4, CBJ 2	12/15	ANA 2, at CBJ 1 OT

SHUTOUTS

12/28/05, Denis 40 saves (1-0 at CBJ); 10/5/07, Leclaire 28 saves (4-0 at CBJ); 12/31/08, Mason 27 saves (2-0 at ANA); CBJ 10/28/16, Bobrovsky 35 saves [4-0 at ANA]

ANA 3 2/19/03, Giguere 26 saves (0-2 at ANA); 3/24/03, Giguere 29 saves (0-5 at ANA); 1/7/11, Hiller 27 saves (0-6 at ANA)

HAT TRICKS

3/24/15, Hartnell against Gibson (2) and 1 EN (5-3 W at CBJ) CBJ

ANA 1/8/12, Perry against Sanford (3) (4-7 L at ANA); 2/12/12, Perry against Mason (3) (3-5 L at CBJ); 11/4/18, Fowler against Korpisalo (3) (2-3 OTL at ANA)

PENALTY SHOTS

CBJ 0 None

3/5/06, S. Niedermayer unsuccessful against Leclaire (3-2 SOW at ANA); 1/5/07, Selanne unsuccessful against Norrena (4-3 W at ANA); ANA 3

12/10/07, Pahlsson goal against Leclaire (3-4 OTL at CBJ)

ARIZONA COYOTES



ARIZONA COYOTES

Gila River Arena / 9400 W. Maryland Ave. / Glendale, AZ 85305 arizonacoyotes.com / p: 623.772.3200 / @ArizonaCoyotes



DIRECTORY

First Season: 1979-80

(Relocated from Winnipeg in 1996, Changed name from Phoenix to Arizona in 2014)

Home Ice: Gila River Arena

Capacity: 17,125 (opened in 2003)

Playoff Appearances: 19 (most recent, 2011-12)

Stanley Cup Titles: None

President & General Manager: John Chayka

Head Coach: Rick Tocchet

Assistant Coaches: Phil Housley, John MacLean

Public Relations Contact: Richard Nairn

TV Play-by-Play: Matt McConnell TV Color Analyst: Tyson Nash Radio Play-by-Play: Bob Heethuis Radio Color Analyst: Paul Bissonnette

ATTN

2019-20 SCHEDULE

 DATE
 HOME/AWAY
 START (ET)

 Nov. 7, 2019
 at ARI
 9:00 PM

 Dec. 3, 2019
 at CBJ
 7:00 PM

2018-19 SEASON

Record: 39-35-8, 86 pts. **Home:** 20-17-4, 44 pts. **Away:** 19-18-4, 42 pts. **Playoffs:** Did not qualify

LEADERS

Points: Clayton Keller, 47 **Goals:** Brad Richardson, 19 **Assists:** Clayton Keller, 33 +/-: Jason Demers, 9

Def. Points: Oliver Ekman-Larsson, 44

GW GOAL

Goaltending: Darcy Kuemper, 27-20-8, 2.33 GAA

SV%

.928

2018-19 RESULTS (1-1-0)

GOALTENDING

Sergei Bobrovsky 2 120

GP MIN

GA GAA

6 3.00

COLUMBUS

RESULT

DATE

Oct. 23, 2018		ARI 4	, at C	.BJ 1		1	1,458	;		Dar	cy K	luempe	er / Sergei Bobrovsky			Dyl	an S	trome	5						
Feb. 7, 2019		CBJ 4	1, at A	ARI 2		1	5,319)		Serg	gei l	Bobrov	sky / Darcy Kuemper			Jos	h An	derso	n						
GOALS BY PERIOD) 15	т	2ND		3RD)	ОТ	TO	TAL				SHOTS BY PERIOD		1ST	2N[)	3RD)	ОТ	TOT	AL			
Columbus		3	1		1		-		5				Columbus		29	22	2	18	3	-		69			
Arizona		2	3	3	1		-		6				Arizona		21	22	2	14	ļ	-		57			
POWER PLAY	GC	ALS		P	TTEN	MPTS		F	РСТ				PENALTY KILLING	K	ILLS		P	ATTE	MPTS		P	СТ			
Columbus		1			5			2	20.0				Columbus		5			6	<u>,</u>		83	3.3			
Arizona		1			6			•	16.7				Arizona		4			5	;		80	0.0			
SKATERS																									
COLUMBUS	GP	G	Α	Р	+/-	PIM	PP	SH	GW	EN	S	%	ARIZONA	GP	G	Α	Ρ	+/-	PIM	PP	SH	GW	EN	S	%
Josh Anderson	2	1	1	2	1	0	1	0	1	0	6	16.7	Christian Fischer	2	3	1	4	4	2	0	0	0	0	7	42.9
Boone Jenner	2	1	1	2	2	4	0	0	0	0	4	25.0	Jordan Oesterle	2	1	2	3	0	0	0	0	0	0	1 1	0.00
Pierre-Luc Dubois	2	1	0	1	-1	0	0	0	0	0	5	20.0	Derek Stepan	2	0	3	3	0	0	0	0	0	0	2	0.0
David Savard	2	1	0	1	-1	0	0	0	0	0	3	33.3	Conor Garland	1	1	0	1	1	0	0	0	0	0	2	50.0
Lukas Sedlak	2	1	0	1	0	2	0	0	0	0	4	25.0	Dylan Strome	1	1	0	1	0	0	1	0	1	0	2	50.0

W/L GOALTENDERS

SV%

.895

ARIZONA

Darcy Kuemper

GP MIN

2 118

GA GAA

2.55

ARIZONA COYOTES

COLUMBUS VS. ARIZONA ALL-TIME

SEASON	W-L-T-O	HOME	AWAY	GF-GA	SF-SA	PP	PK	PIM
2000-01	2-1-1-0	2-0-0-0	0-1-1-0	10-7	132-125	3-of-25	11-of-13	48-80
2001-02	1-3-0-0	1-1-0-0	0-2-0-0	7-9	108-101	2-of-21	8-of-8	42-66
2002-03	1-2-1-0	1-1-0-0	0-1-1-0	9-12	95-135	3-of-26	22-of-27	94-112
2003-04	0-2-2-0	0-1-1-0	0-1-1-0	8-10	112-120	1-of-19	15-of-18	67-68
2005-06	2-2-0	1-1-0	1-1-0	13-16	102-136	5-of-21	23-of-28	64-48
2006-07	2-1-1	1-1-0	1-0-1	13-11	109-115	4-of-27	26-of-30	82-106
2007-08	3-1-0	1-1-0	2-0-0	11-8	122-122	2-of-11	19-of-23	62-46
2008-09	0-4-0	0-2-0	0-2-0	5-13	135-109	2-of-18	18-of-21	68-72
2009-10	1-2-1	0-1-1	1-1-0	6-10	117-109	2-of-16	18-of-22	95-61
2010-11	1-3-0	1-1-0	0-2-0	10-14	130-112	5-of-18	16-of-17	52-54
2011-12	3-1-0	2-0-0	1-1-0	12-9	144-129	0-of-15	10-of-11	34-42
2012-13	1-2-0	1-0-0	0-2-0	4-10	69-116	0-of-8	12-of-14	40-28
2013-14	2-0-0	1-0-0	1-0-0	6-3	61-66	2-of-5	7-of-7	24-20
2014-15	0-2-0	0-1-0	0-1-0	4-10	57-63	2-of-6	2-of-7	34-22
2015-16	2-0-0	1-0-0	1-0-0	12-7	42-61	2-of-5	7-of-8	41-45
2016-17	2-0-0	1-0-0	1-0-0	6-3	94-52	2-of-11	4-of-6	20-32
2017-18	2-0-0	1-0-0	1-0-0	3-1	61-74	1-of-3	4-of-5	12-8
2018-19	1-1-0	0-1-0	1-0-0	5-6	69-57	1-of-5	5-of-6	16-14
TOTAL	26-27-4-2	15-12-1-1	11-15-3-1	144-159	1,759-1,802	39-of-260	227-of-271	895-924

Current Streak: Last 10 Games: **Last Win:**

Last Regulation Loss: Most Lopsided Win: Most Lopsided Loss:

Last Tie:

Last OT Game: OT Record (W-L-T): **Most Goals Scored: Most Goals Allowed: Most Goals, Both Teams: Longest Win Streak:**

Longest Pts. Streak: **Longest Pointless Streak: Longest Winless Streak:**

OVERALL

1-0-0 since 2/7/19 7-3-0

2/7/19, 4-2 at ARI 10/23/18, 1-4 at CBJ 4, 10/9/06 (5-1 at CBJ)

4, 2x (1/23/13 most recent, 1-5 at PHX)

2/2/04, 3-3 at PHX 12/3/16, 3-2 SOW at ARI

3-2-4

7, 12/17/15 (7-5 at ARI) 6, 1/3/15 (3-6 L at ARI) 12, (12/17/15, 7-5 at ARI) 6, 11/14/15 - 1/25/18 6, 11/14/15 - 1/25/18 (6-0-0-0) 4, 2x, 10/11/08 - 12/20/08, most recent

6, 2/18/03 - 11/20/05 (0-4-2-0)

0-1-0 since 10/23/18 8-2-0 12/9/17, 1-0 10/23/18, 1-4 4, 10/9/06 (5-1)

3, 6x (10/23/18 most recent, 1-4)

11/16/03, 2-2 4/8/14, 4-3 OTW

2-1-1 5, 5x (11/14/15, most recent, 5-2) 5, 2x (11/12/08, most recent, 2-5)

9, 3/9/06 (5-4 W) 5, 2/25/11 - 4/8/14 5, 2/25/11 - 4/8/14 (5-0-0-0)

4, 1/29/08 - 10/28/09 6, 1/29/08 - 1/11/11 (0-5-0-1) **AT ARI**

4-0-0 since 12/17/15 6-4-0

2/7/19, 4-2 1/3/15, 3-6

3, 2x (3/3/12 most recent, 5-2) 4, 2x (1/23/13 most recent, 1-5)

2/2/04, 3-3 12/3/16, 3-2 SOW 1-1-3

7, 12/17/15 (7-5 W) 6, 1/3/15 (3-6 L) 12, 12/17/15 (7-5 W) 4, 12/17/15 - current

5, 1/8/06 - 2/7/08 (4-0-0-1) 3, 3x, 4/3/12 - 2/16/13, most recent 9, 12/10/00 - 11/20/05 (0-6-3-0)

ALL-TIME RESULTS

01 (2-1-1-0)	2001-02	(1-3-0-0)	2002-03	(1-2-1-0)	2003-	04 (0-2-2-0)	2005-06	(2-2-0)	2006-07	7 (2-1-1)
at CBJ 2, PHX 1	11/27	at CBJ 3, PHX 0	10/14	PHX 4, at CBJ 2	11/16	at CBJ 2, PHX 2 OT	11/20	at PHX 5, CBJ 1	10/9	at CBJ 5, PHX 1
CBJ 1, at PHX 1 OT	12/17	at PHX 4, CBJ 1	12/9 C	CBJ 3, at PHX 3 OT	12/23	PHX 2, at CBJ 1	1/8	CBJ 5, at PHX 2	12/14 a	it PHX 5, CBJ 4 SO
at PHX 3, CBJ 2	1/26	PHX 3, at CBJ 2	1/4	at CBJ 2, PHX 0	2/2	CBJ 3, at PHX 3 OT	3/9	at CBJ 5, PHX 4	2/6	PHX 3, at CBJ 0
at CBJ 5, PHX 2	3/3	at PHX 2, CBJ 1	2/18	at PHX 5, CBJ 2	2/20	at PHX 3, CBJ 2	3/21	PHX 5, at CBJ 2	3/3	CBJ 4, at PHX 3
08 (3-1-0)	2008-09	(0-4-0)	2009-10	(1-2-1)	2010-1	1 (1-3-0)	2011-12	(3-1-0)	2012-13	(1-2-0)
at CBJ 3, PHX 0	10/11	at PHX 3, CBJ 1	10/10	CBJ 2, at PHX 0	1/4	at PHX 4, CBJ 2	1/13	at CBJ 4, PHX 3	1/23	at PHX 5, CBJ 1
CBJ 4, at PHX 3	11/12	PHX 5, at CBJ 2	10/28	PHX 4, at CBJ 1	1/11	PHX 4, at CBJ 3	3/3	CBJ 5, at PHX 2	2/16	at PHX 5, CBJ 3
PHX 4, at CBJ 2	11/26	PHX 3, at CBJ 2	12/17 P	PHX 2, at CBJ 1 SO	2/25	at CBJ 5, PHX 3	3/6	at CBJ 3, PHX 2	3/16 a	at CBJ 1, PHX 0 SO
CBJ 2, at PHX 1	12/20	at PHX 2, CBJ 0	12/21	at PHX 5, CBJ 2	3/24	at PHX 3, CBJ 0	4/3	at PHX 2, CBJ 0		
14 (2-0-0)	2014-15	(0-2-0)	2015-16	(2-0-0)	2016-1	7 (2-0-0)	2017-18	(2-0-0)	2018-19	(1-1-0)
CBJ 2, at PHX 0	1/3	at ARI 6, CBJ 3	11/14	at CBJ 5, ARI 2	12/3	CBJ 3, at ARI 2 SO	12/9	at CBJ 1, ARI 0	10/23	ARI 4, at CBJ 1
at CBJ 4, PHX 3 OT	2/3	ARI 4, at CBJ 1	12/17	CBJ 7, at ARI 5	12/5	at CBJ 4, ARI 1	1/25	CBJ 2, at ARI 1	2/7	CBJ 4, at ARI 2
•	at CBJ 2, PHX 1 CBJ 1, at PHX 1 OT at PHX 3, CBJ 2 at CBJ 5, PHX 2 08 (3-1-0) at CBJ 3, PHX 0 CBJ 4, at PHX 3 PHX 4, at CBJ 2 CBJ 2, at PHX 1 14 (2-0-0) CBJ 2, at PHX 0	at CBJ 2, PHX 1 11/27 CBJ 1, at PHX 1 OT 12/17 at PHX 3, CBJ 2 1/26 at CBJ 5, PHX 2 3/3 08 (3-1-0) 2008-09 at CBJ 3, PHX 0 10/11 CBJ 4, at PHX 3 11/12 PHX 4, at CBJ 2 11/26 CBJ 2, at PHX 1 12/20 14 (2-0-0) 2014-15 CBJ 2, at PHX 0 1/3	at CBJ 2, PHX 1 11/27 at CBJ 3, PHX 0 CBJ 1, at PHX 1 OT 12/17 at PHX 4, CBJ 1 at PHX 3, CBJ 2 1/26 PHX 3, at CBJ 2 at CBJ 5, PHX 2 3/3 at PHX 2, CBJ 1 08 (3-1-0) 2008-09 (0-4-0) at CBJ 3, PHX 0 10/11 at PHX 3, CBJ 1 CBJ 4, at PHX 3 11/12 PHX 5, at CBJ 2 PHX 4, at CBJ 2 11/26 PHX 3, at CBJ 2 CBJ 2, at PHX 1 12/20 at PHX 2, CBJ 0 14 (2-0-0) 2014-15 (0-2-0) CBJ 2, at PHX 0 1/3 at ARI 6, CBJ 3	at CBJ 2, PHX 1 11/27 at CBJ 3, PHX 0 10/14 CBJ 1, at PHX 1 OT 12/17 at PHX 4, CBJ 1 12/9 of at PHX 3, CBJ 2 1/26 PHX 3, at CBJ 2 1/4 at CBJ 5, PHX 2 3/3 at PHX 2, CBJ 1 2/18 08 (3-1-0) 2008-09 (0-4-0) 2009-10 at CBJ 3, PHX 0 10/11 at PHX 3, CBJ 1 10/10 CBJ 4, at PHX 3 11/12 PHX 5, at CBJ 2 10/28 PHX 4, at CBJ 2 11/26 PHX 3, at CBJ 2 12/17 FC CBJ 2, at PHX 1 12/20 at PHX 2, CBJ 0 12/21 14 (2-0-0) 2014-15 (0-2-0) 2015-16 CBJ 2, at PHX 0 1/3 at ARI 6, CBJ 3 11/14	at CBJ 2, PHX 1 11/27 at CBJ 3, PHX 0 10/14 PHX 4, at CBJ 2 CBJ 1, at PHX 1 OT 12/17 at PHX 4, CBJ 1 12/9 CBJ 3, at PHX 3 OT at PHX 3, CBJ 2 1/26 PHX 3, at CBJ 2 1/4 at CBJ 2, PHX 0 at CBJ 5, PHX 2 3/3 at PHX 2, CBJ 1 2/18 at PHX 5, CBJ 2 08 (3-1-0) 2008-09 (0-4-0) 2009-10 (1-2-1) at CBJ 3, PHX 0 10/11 at PHX 3, CBJ 1 10/10 CBJ 2, at PHX 0 CBJ 4, at PHX 3 11/12 PHX 5, at CBJ 2 10/28 PHX 4, at CBJ 1 PHX 4, at CBJ 2 11/26 PHX 3, at CBJ 2 12/17 PHX 2, at CBJ 1 SO CBJ 2, at PHX 1 12/20 at PHX 2, CBJ 0 12/21 at PHX 5, CBJ 2 14 (2-0-0) 2014-15 (0-2-0) 2015-16 (2-0-0) CBJ 2, at PHX 0 1/3 at ARI 6, CBJ 3 11/14 at CBJ 5, ARI 2	at CBJ 2, PHX 1 11/27 at CBJ 3, PHX 0 10/14 PHX 4, at CBJ 2 11/16 CBJ 1, at PHX 1 OT 12/17 at PHX 4, CBJ 1 12/9 CBJ 3, at PHX 3 OT 12/23 at PHX 3, CBJ 2 1/26 PHX 3, at CBJ 2 1/4 at CBJ 2, PHX 0 2/2 at CBJ 5, PHX 2 3/3 at PHX 2, CBJ 1 2/18 at PHX 5, CBJ 2 2/20 08 (3-1-0) 2008-09 (0-4-0) 2009-10 (1-2-1) 2010-1 at CBJ 3, PHX 0 10/11 at PHX 3, CBJ 1 10/10 CBJ 2, at PHX 0 1/4 CBJ 4, at PHX 3 11/12 PHX 5, at CBJ 2 10/28 PHX 4, at CBJ 1 1/11 PHX 4, at CBJ 2 11/26 PHX 3, at CBJ 2 12/17 PHX 2, at CBJ 1 SO 2/25 CBJ 2, at PHX 1 12/20 at PHX 2, CBJ 0 12/21 at PHX 5, CBJ 2 3/24 14 (2-0-0) 2014-15 (0-2-0) 2015-16 (2-0-0) 2016-1 CBJ 2, at PHX 0 1/3 at ARI 6, CBJ 3 11/14 at CBJ 5, ARI 2 12/3	at CBJ 2, PHX 1 11/27 at CBJ 3, PHX 0 10/14 PHX 4, at CBJ 2 11/16 at CBJ 2, PHX 2 OT CBJ 1, at PHX 1 OT 12/17 at PHX 4, CBJ 1 12/9 CBJ 3, at PHX 3 OT 12/23 PHX 2, at CBJ 1 at PHX 3, CBJ 2 1/26 PHX 3, at CBJ 2 1/4 at CBJ 2, PHX 0 2/2 CBJ 3, at PHX 3 OT at CBJ 5, PHX 2 3/3 at PHX 2, CBJ 1 2/18 at PHX 5, CBJ 2 2/20 at PHX 3, CBJ 2 2/20 at PHX 3, CBJ 2 2/20 at PHX 3, CBJ 2 2/20 at CBJ 3, PHX 0 10/11 at PHX 3, CBJ 1 10/10 CBJ 2, at PHX 0 1/4 at CBJ 2, PHX 4, at CBJ 3 PHX 4, at CBJ 3 PHX 4, at CBJ 2 11/26 PHX 3, at CBJ 2 10/28 PHX 4, at CBJ 1 1/11 PHX 4, at CBJ 3 PHX 4, at CBJ 2 11/26 PHX 3, at CBJ 2 12/17 PHX 2, at CBJ 1 SO 2/25 at CBJ 5, PHX 3 CBJ 2, at PHX 1 12/20 at PHX 2, CBJ 0 12/21 at PHX 5, CBJ 2 3/24 at PHX 3, CBJ 0 14 (2-0-0) 2014-15 (0-2-0) 2015-16 (2-0-0) 2016-17 (2-0-0) CBJ 2, at PHX 0 1/3 at ARI 6, CBJ 3 11/14 at CBJ 5, ARI 2 12/3 CBJ 3, at ARI 2 SO	at CBJ 2, PHX 1 11/27 at CBJ 3, PHX 0 10/14 PHX 4, at CBJ 2 11/16 at CBJ 2, PHX 2 OT 11/20 CBJ 1, at PHX 1 OT 12/17 at PHX 4, CBJ 1 12/9 CBJ 3, at PHX 3 OT 12/23 PHX 2, at CBJ 1 1/8 at PHX 3, CBJ 2 1/26 PHX 3, at CBJ 2 1/4 at CBJ 2, PHX 0 2/2 CBJ 3, at PHX 3 OT 3/9 at CBJ 5, PHX 2 3/3 at PHX 2, CBJ 1 2/18 at PHX 5, CBJ 2 2/20 at PHX 3, CBJ 2 3/21 08 (3-1-0) 2008-09 (0-4-0) 2009-10 (1-2-1) 2010-11 (1-3-0) 2011-12 at CBJ 3, PHX 0 10/11 at PHX 3, CBJ 1 10/10 CBJ 2, at PHX 0 1/4 at PHX 4, CBJ 2 1/13 CBJ 4, at PHX 3 11/12 PHX 5, at CBJ 2 10/28 PHX 4, at CBJ 1 1/11 PHX 4, at CBJ 3 3/3 PHX 4, at CBJ 2 11/26 PHX 3, at CBJ 2 12/17 PHX 2, at CBJ 1 SO 2/25 at CBJ 5, PHX 3 3/6 CBJ 2, at PHX 1 12/20 at PHX 2, CBJ 0 12/21 at PHX 5, CBJ 2 3/24 at PHX 3, CBJ 0 4/3 14 (2-0-0) 2014-15 (0-2-0) 2015-16 (2-0-0) 2016-17 (2-0-0) 2017-18 CBJ 2, at PHX 0 1/3 at ARI 2 SO 12/9	at CBJ 2, PHX 1 11/27 at CBJ 3, PHX 0 10/14 PHX 4, at CBJ 2 11/16 at CBJ 2, PHX 2 OT 11/20 at PHX 5, CBJ 1 12/9 CBJ 3, at PHX 3 OT 12/23 PHX 2, at CBJ 1 1/8 CBJ 5, at PHX 2 at CBJ 5, PHX 2 at CBJ 5, PHX 2 3/3 at PHX 2, CBJ 1 2/18 at PHX 5, CBJ 2 2/20 at PHX 3, CBJ 2 3/21 PHX 5, at CBJ 2 2/18 at PHX 5, CBJ 2 2/20 at PHX 3, CBJ 2 3/21 PHX 5, at CBJ 2 2/20 at CBJ 3, PHX 4, at CBJ 2 PHX 5, at CBJ 2 2/20 at CBJ 3, PHX 4 CBJ 2 1/13 at CBJ 3, PHX 0 10/11 at PHX 3, CBJ 1 10/10 CBJ 2, at PHX 0 1/4 at PHX 4, CBJ 2 1/13 at CBJ 4, PHX 3 CBJ 4, at PHX 3 11/12 PHX 5, at CBJ 2 10/28 PHX 4, at CBJ 1 1/11 PHX 4, at CBJ 3 3/3 CBJ 5, at PHX 2 CBJ 2, at PHX 1 12/20 at PHX 2, CBJ 0 12/21 at PHX 5, CBJ 2 3/24 at PHX 3, CBJ 0 4/3 at PHX 2, CBJ 0 12/21 at PHX 5, CBJ 2 3/24 at PHX 3, CBJ 0 4/3 at PHX 2, CBJ 0 12/3 CBJ 2, at PHX 0 1/3 CBJ 2, at PHX 0 1/3 CBJ 3, at ARI 2 SO 12/9 at CBJ 1, ARI 0	at CBJ 2, PHX 1 11/27 at CBJ 3, PHX 0 10/14 PHX 4, at CBJ 2 11/16 at CBJ 2, PHX 2 OT 11/20 at PHX 5, CBJ 1 10/9 CBJ 1, at PHX 1 OT 12/17 at PHX 4, CBJ 1 12/9 CBJ 3, at PHX 3 OT 12/23 PHX 2, at CBJ 1 1/8 CBJ 5, at PHX 2 12/14 at PHX 3, CBJ 2 1/26 PHX 3, at CBJ 2 1/4 at CBJ 2, PHX 0 2/2 CBJ 3, at PHX 3 OT 3/9 at CBJ 5, PHX 4 2/6 at CBJ 5, PHX 2 3/3 at PHX 2, CBJ 1 2/18 at PHX 5, CBJ 2 2/20 at PHX 3, CBJ 2 3/21 PHX 5, at CBJ 2 3/3 08 (3-1-0) 2008-09 (0-4-0) 2009-10 (1-2-1) 2010-11 (1-3-0) 2011-12 (3-1-0) 2012-13 at CBJ 3, PHX 0 10/11 at PHX 3, CBJ 1 10/10 CBJ 2, at PHX 0 1/4 at PHX 4, CBJ 2 1/13 at CBJ 4, PHX 3 1/23 CBJ 4, at PHX 3 11/12 PHX 5, at CBJ 2 10/28 PHX 4, at CBJ 1 1/11 PHX 4, at CBJ 3 3/3 CBJ 5, at PHX 2 2/16 PHX 4, at CBJ 2 11/26 PHX 3, at CBJ 2 12/17 PHX 2, at CBJ 1 SO 2/25 at CBJ 5, PHX 3 3/6 at CBJ 3, PHX 2 3/16 at CBJ 2, at PHX 1 12/20 at PHX 2, CBJ 0 12/21 at PHX 5, CBJ 2 3/24 at PHX 3, CBJ 0 4/3 at PHX 2, CBJ 0 12/21 at PHX 5, CBJ 2 3/24 at PHX 3, CBJ 0 4/3 at PHX 2, CBJ 0 10/28 PHX 4, at CBJ 5, ARI 2 12/3 CBJ 3, at ARI 2 SO 12/9 at CBJ 1, ARI 0 10/23

SHUTOUTS

CBJ 11/27/01, Tugnutt 26 saves (3-0 at CBJ); 1/4/03, Denis 23 saves (2-0 at CBJ); 10/10/07, Leclaire 32 saves (3-0 at CBJ); 10/10/09, Garon 36 saves (2-0 at PHX); 3/16/13, Bobrovsky 39 saves (1-0 SO at CBJ); 1/2/14, McElhinney 34 saves (2-0 at PHX); 12/9/17, Bobrovsky 35 saves (1-0 at CBJ)

ARI 5 2/6/07, Joseph 28 saves (0-3 at CBJ); 12/20/08, Bryzgalov 33 saves (0-2 at PHX);

3/24/11, Bryzgalov 28 saves (0-3 at PHX); 4/3/12, Smith 54 saves (0-3 at PHX); 3/16/13, Smith 23 saves (0-1 SO at CBJ)

HAT TRICKS

1/8/06, Berard against Joseph (3) (5-2 W at PHX); 2/25/11, Calvert against Bryzgalov (3) (5-3 W at CBJ) CBJ ARI 2 1/23/13, Sullivan against Mason (1-5 L at PHX); 10/23/18, Fischer against Bobrovsky (3) (1-4 L at CBJ)

PENALTY SHOTS

CBJ 2/2/04, Vyborny goal against Boucher (3-3 T at PHX); 2/25/11, Umberger unsuccessful against Bryzgalov (5-3 W at CBJ) ARI 2/28/01, Roenick unsuccessful against Denis (5-2 W at CBJ)

BOSTON BRUINS



BOSTON BRUINS

TD Garden / 100 Legends Way / Boston, MA 02114 bostonbruins.com / p: 617.624.1900 / @NHLBruins



DIRECTORY

First Season: 1924-25 **Home Ice:** TD Garden

Capacity: 17,565 (opened in 1995)

Playoff Appearances: 72 (most recent, 2018-19)

Stanley Cup Titles: 6 (most recent, 2011)

President: Cam Neely

General Manager: Don Sweeney **Head Coach:** Bruce Cassidy

Assistant Coaches:

Jay Pandolfo, Joe Sacco, Kevin Dean **Public Relations Contact:** Matthew Chmura

TV Play-by-Play: Jack Edwards TV Color Analyst: Andy Brickley Radio Play-by-Play: Judd Sirot Radio Color Analyst: Bob Beers

ATTN

2019-20 SCHEDULE

DATE	HOME/AWAY	START (ET)
Jan. 2, 2020	at BOS	7:00 PM
Jan. 14, 2020	at CBJ	7:00 PM
Mar. 16, 2020	at BOS	7:00 PM

2018-19 SEASON

Record: 49-24-9, 107 pts. **Home:** 29-9-3, 61 pts. **Away:** 20-15-6, 46 pts.

Playoffs: Lost 4-3 (STL) in Stanley Cup Final

LEADERS

Points: Brad Marchand, 100 Goals: David Pastrnak, 38 Assists: Brad Marchand, 64 +/-: Patrice Bergeron, 23 Def. Points: Torey Krug, 53

GW GOAL

GA GAA

2

1.27

4.76

SO

Ω

Ω

GP MIN

2 95

2 88

Goaltending: Tuukka Rask, 27-13-5, 2.48 GAA

SV%

.943

.879

OTI

Λ

0

SA

35

2018-19 RESULTS (1-1-1)

RESULT

DATE

M. 12 2010	at CBJ 7, BOS 4 16,554					C			I /T II D. I			0.													
Mar. 12, 2019			•				6,554				_		sky / Tuukka Rask					Jenne							
Mar. 16, 2019		at BC)S 2, (CBJ 1	(OT)	1	7,565			Jars	ola	∕ Halak	/ Joonas Korpisalo			Bra	id Ma	archai	nd						
Apr. 2, 2019		BOS	6, at (CBJ 2		1	8,890			Tuu	kka	Rask /	Sergei Bobrovsky			Bra	id Ma	archai	nd						
		_															_								
GOALS BY PERIOD	15	ST	2ND		3RD		OT	TO	TAL				SHOTS BY PERIOD	,	IST	2N		3RD		ОТ	TOT				
Columbus		4	2	2	4		0		10				Columbus		27	3	3	31		3	,	94			
Boston		4	5	5	2		1		12				Boston		27	3	4	27	,	4		92			
POWER PLAY	G	DALS		_	TTF	ИРТS			ст				PENALTY KILLING	K	ILLS			ATTF/	иртs		PO	т			
Columbus	٠.	3		•	9				33.3				Columbus		5		•	6			83				
		ے 1													_										
Boston		ı			6				16.7				Boston		6			9	,		66	0./			
SKATERS																									
COLUMBUS	GΡ	G	Α	Р	+/-	PIM	PP	SH	GW	EN	S	%	BOSTON	GP	G	Α	P	+/-	PIM	PP	SH	GW	EN	S	%
Josh Anderson	3	1	4	5	3	0	0	0	0	0	9	11.1	Brad Marchand	3	4	3	7	2	2	0	0	2	0	14	28.6
Zach Werenski	3	1	3	4	1	0	1	0	0	0	9	11.1	Patrice Bergeron	3	2	3	5	2	0	1	1	0	0	8	25.0
Matt Duchene	3	3	0	3	-1	0	1	0	0	0	8	37.5	Jake DeBrusk	2	2	1	3	3	0	0	0	0	0	4	50.0
Boone Jenner	3	3	0	3	0	2	0	1	1	1	6	50.0	David Krejci	3	0	3	3	1	0	0	0	0	0	6	0.0
Ryan Dzingel	3	1	2	3	1	0	0	0	0	0	6	16.7	Chris Wagner	3	1	1	2	0	0	0	0	0	0	7	14.3
GOALTEND	IN	G																							
UVALILIV		~																							

W/L GOALTENDERS

COLUMBUS

Joonas Korpisalo 2 87

Sergei Bobrovsky 2 96

GP MIN

GA GAA

5.00

4 2.75

SO

0 0

0

SV%

.895

.852

38

54

1

n

BOSTON

Jaroslav Halak

Tuukka Rask

BOSTON BRUINS

COLUMBUS VS. BOSTON ALL-TIME

SEASON	W-L-T-O	HOME	AWAY	GF-GA	SF-SA	PP	PK	PIM
2000-01	1-0-0-0	1-0-0-0	0-0-0-0	3-2	34-28	0-of-2	3-of-4	33-9
2001-02	1-1-0-0	0-1-0-0	1-0-0-0	5-9	48-62	0-of-7	7-of-8	19-19
2002-03	0-1-0-0	0-0-0-0	0-1-0-0	2-7	24-45	1-of-4	3-of-6	19-15
2003-04	0-1-0-0	0-1-0-0	0-0-0-0	0-4	24-27	0-of-3	1-of-2	14-26
2005-06	DID NOT PLAY							
2006-07	1-0-0	1-0-0	0-0-0	5-4	42-26	1-of-6	5-of-6	12-12
2007-08	0-1-0	0-0-0	0-1-0	0-2	32-18	0-of-5	2-of-3	11-13
2008-09	1-0-0	1-0-0	0-0-0	2-0	34-35	1-of-3	3-of-3	13-13
2009-10	1-0-0	0-0-0	1-0-0	3-2	25-34	1-of-4	2-of-2	11-13
2010-11	0-0-1	0-0-1	0-0-0	2-2	36-29	0-of-6	1-of-1	2-10
2011-12	0-1-1	0-1-0	0-0-1	4-6	67-56	2-of-9	5-of-8	28-30
2012-13	DID NOT PLAY	•						
2013-14	0-2-1	0-1-0	0-1-1	4-9	75-103	2-of-10	10-of-11	42-32
2014-15	2-0-1	1-0-1	1-0-0	12-6	89-104	2-of-7	6-of-6	21-33
2015-16	1-0-2	0-0-1	1-0-1	9-8	97-94	2-of-10	11-of-11	25-35
2016-17	1-2-0	1-1-0	0-1-0	9-14	70-109	2-of-9	7-of-7	18-22
2017-18	2-1-0	1-0-0	1-1-0	10-14	75-113	1-of-12	7-of-12	43-65
2018-19	1-1-1	1-1-0	0-0-1	10-12	94-92	3-of-9	5-of-6	17-23
TOTAL	12-11-0-7	7-6-0-3	5-5-0-4	80-101	866-975	18-of-106	78-of-96	328-370

Current Streak: Last 10 Games: Last Win:

Last Win: Last Regulation Loss: Most Lopsided Win: Most Lopsided Loss:

Most Lopsided Loss: Last Tie: Last OT Game: OT Record (W-L-T):

Most Goals Scored: Most Goals Allowed: Most Goals, Both Teams: Longest Win Streak: Longest Pts. Streak:

Longest Pointless Streak: Longest Winless Streak: **OVERALL** 0-1-1 since 3/16/19

5-4-1

3/12/19, 7-4 at CBJ 4/2/19, 2-6 at CBJ

4, 2x (12/27/14 most recent, 6-2 at CBJ)

8, 2/4/02 (0-8 at CBJ)

None 3/16/10

3/16/19, 1-2 OTL at BOS

4-7-0

4-7-0 7, 3/12/19 (7-4 W at CBJ) 8, 2/4/02 (0-8 L at CBJ) 11, 3/12/19 (7-4 W at CBJ) 2, 5x, 3/19/18 – 3/12/19, most recent 6, 11/21/14 – 2/22/16 (3-0-0-3)

3, 2/4/02 – 11/14/03

7, 3/15/11 – 11/21/14 (0-3-0-4)

AT CBJ

0-1-0 since 4/2/19 4-4-2 3/12/19, 7-4 4/2/19, 2-6 4, 12/27/14 (6-2) 8, 2/4/02 (0-8) None 10/30/17, 4-3 SOW

3-3-0 7, 3/12/19 (7-4 W) 8, 2/4/02 (0-8 L) 11, 3/12/19 (7-4 W) 3, 12/27/16 – 3/12/19

3, 3x, 12/27/16 – 3/12/19, most recent (3-0-0) 2, 2x, 12/10/11 – 10/12/13, most recent 4, 3/15/11 – 11/21/14 (0-2-0-2) AT BOS

1-0-1 since 3/19/18 3-3-4 3/19/18, 5-4 OT 12/18/17, 2-7 4, 11/10/01 (5-1)

5, 2x (12/18/17 most recent, 2-7)

None 3/16/19, 1-2 OTL 1-4-0

6, 2/22/16, (6-4 W)

7, 2x (12/18/17 most recent, 2-7 L)

10, 2/22/16 (6-4 W) 1, 5x, 3/19/18, most recent

3, 2x, 1/17/15 – 2/22/16, most recent (2-0-1) 2, 2x, 11/10/16 – 12/18/17, most recent 3, 11/17/11 – 11/30/13 (0-1-0-2)

ALL-TIME RESULTS

2000-01 (1-0-0-0) 12/8 at CBJ 3, BOS 2 OT		2002-03 (0-1-0-0) 1/18 at BOS 7, CBJ 2	2003-04 (0-1-0-0) 2005-06 11/14 BOS 4, at CBJ 0 DID NOT	
2007-08 (0-1-0) 12/15 at BOS 2, CBJ 0	2008-09 (1-0-0) 3/10 at CBJ 2, BOS 0	2009-10 (1-0-0) 1/21 CBJ 3, at BOS 2	2010-11 (0-0-1) 2011-12 3/15 BOS 3, at CBJ 2 SO 11/17 a 12/10	(0-1-1) 2012-13 (0-0-0) at BOS 2, CBJ 1 SO DID NOT PLAY BOS 5, at CBJ 3
2013-14 (0-2-1)	2014-15 (2-0-1)	2015-16 (1-0-2)	2016-17 (1-2-0) 2017-18	, , , , , , , , , , , , , , , , , , , ,
10/12 BOS 3 at CBJ 1	11/21 BOS 4, at CBJ 3 OT	1/23 at BOS 3, CBJ 2 SO	10/13 BOS 6, at CBJ 3 10/30 a	at CBJ 4, BOS 3 SO 3/12 at CBJ 7, BOS 4
11/14 at BOS 3, CBJ 2 OT	12/27 at CBJ 6, BOS 2	2/16 BOS 2, at CBJ 1 OT	11/10 at BOS 5, CBJ 2 12/18	at BOS 7, CBJ 2 3/16 at BOS 2, CBJ 1 OT
11/30 at BOS 3, CBJ 1	1/17 CBJ 3, at BOS 1	2/22 CBJ 6, at BOS 4	12/27 at CBJ 4, BOS 3 3/19	CBJ 5, at BOS 4 OT 4/2 BOS 6, at CBJ 2

SHUTOUTS

CBJ 1 3/10/09, Mason 35 saves (2-0 at CBJ)

BOS 3 2/4/02, Grahame 30 saves (0-8 at CBJ); 11/14/03, Potvin 24 saves (0-4 at CBJ); 12/15/07, Auld 32 saves (0-2 at BOS)

HAT TRICKS

CBJ 1 3/12/19, Jenner against Rask (2) and 1 EN (7-4 W at CBJ) **BOS** 1 2/4/02, Guerin against Denis (3) (0-8 L at CBJ)

PENALTY SHOTS

CBJ 1 2/16/16, Wennberg successful against Rask (1-2 OTL at CBJ)

BOS 1 12/18/17, Schaller unsuccessful against Bobrovsky (2-7 L at BOS)

BUFFALO SABRES



BUFFALO SABRES

KeyBank Center / One Seymour H. Knox III Plaza / Buffalo, NY 14203 buffalosabres.com / p: 716.855.4100 / @BuffaloSabres



DIRECTORY

First Season: 1970-71 Home Ice: KeyBank Center

Capacity: 19,070 (opened in 1996)

Playoff Appearances: 29 (most recent, 2010-11)

Stanley Cup Titles: None

General Manager: Jason Botterill **Head Coach:** Ralph Krueger

Assistant Coaches:

Mike Bales, Don Granato, Steve Smith **Public Relations Contact:** Chris Bandura

Play-by-Play: Rick Jeanneret

Play-By-Play/Reporter: Dan Dunleavy

ATTN

Color Analyst: Rob Ray

2019-20 SCHEDULE

DATE	HOME/AWAY	START (ET)
Oct. 7, 2019	at CBJ	7:00 PM
Feb. 1, 2020	at BUF	1:00 PM
Feb. 13, 2020	at BUF	7:00 PM

2018-19 SEASON

Record: 33-39-10, 76 pts. **Home:** 21-15-5, 47 pts. **Away:** 12-24-5, 29 pts. **Playoffs:** Did not qualify

LEADERS

Points: Jack Eichel, 82 **Goals:** Jeff Skinner, 40 **Assists:** Jack Eichel, 54 +/-: Casey Nelsen, 1

Def. Points: Rasmus Dahlin, 44

GWG GOAL

Goaltending: Carter Hutton, 18-25-5, 3.00 GAA

SV%

.892

.877

OTI

Λ

0

SA

37

2018-19 RESULTS (2-1-0)

DATE

RESULT

	at CR	31 5. F	SUF 4	(OT)	1	5.642			Joonas Korpisalo / Linus Ullmark					Ar	temi	Panar	in							
				. ,		•																		
		•				•						,					,							
15	т	2ND)	3RD		ОТ	TO	ΓAL				SHOTS BY PERIOD	1	ST	2N	D	3RD)	ОТ	TOT	AL			
	5	7	7	0		1		13				Columbus		38	3	39	32	2	1	1	10			
	5	1	l	3		0		9	Buffalo			45	2	27	38	3	0	1	10					
GC	ALS		,	TTEN	/IPTS		Р	ст				PENALTY KILLING	K	ILLS			ATTEN	MPTS		PO	т			
	1			7			1	4.3				Columbus		7			8			87	' .5			
	1			8			1	2.5	Columbus Buffalo					6			7			85	5.7			
GP	G	Α	Р	+/-	PIM	PP	SH	GW	EN	S	%	BUFFALO	GP	G	Α	Р	+/-	PIM	PP	SH	GW	EN	S	%
3	3	5	8	4	0	0	0	1	0	8	37.5	Jeff Skinner	3	2	1	3	3	0	0	0	0	0	7	28.6
3	3	2	5	2	0	0	0	0	0	18	16.7	Jack Eichel	3	0	3	3	0	0	0	0	0	0	16	0.0
3	2	3	5	2	2	0	0	1	0	10	20.0	Jake McCabe	3	0	3	3	-2	0	0	0	0	0	4	0.0
3	2	2	4	4	0	1	0	0	0	8	25.0	Casey Mittelstadt	3	1	1	2	0	0	1	0	0	0	6	16.7
3	1	1	2	5	0	0	0	0	0	7	14.3	Conor Sheary	3	1	1	2	-1	2	0	0	1	0	4	25.0
3	2	-	4	4	0	1	0		0		25.0	Casey Mittelstadt	3	1	1	-	0	0	1	0	-	0	(6
	GC 3 3 3 3 3 3 3	BUF: CBJ 4 1ST 5 5 GOALS 1 1 SFP G 3 3 3 3 3 3 2 3 2 3 2	BUF 5, at 6 CBJ 4, at E 1ST 2NE 5 5 GOALS 1 1 1 SP G A 3 3 5 3 3 2 3 2 3 3 2 2 3 1 1	BUF 5, at CBJ 4 CBJ 4, at BUF 0 1ST 2ND 5 7 5 1 GOALS 1 1 1 SP G A P 3 3 5 8 3 3 2 5 3 2 3 5 3 2 2 4 3 1 1 2	5 7 0 5 1 3 GOALS ATTEN 1 7 1 8 GP G A P +/- 3 3 5 8 4 3 3 2 5 2 3 2 3 5 2 3 2 2 4 4 3 1 1 2 5	BUF 5, at CBJ 4 1 CBJ 4, at BUF 0 1 1ST 2ND 3RD 5 7 0 5 1 3 GOALS ATTEMPTS 1 7 1 8 SP G A P +/- PIM 3 3 5 8 4 0 3 3 2 5 2 0 3 2 3 5 2 2 3 2 2 4 4 0 3 1 1 2 5 0	BUF 5, at CBJ 4 15,615 CBJ 4, at BUF 0 17,990 1ST 2ND 3RD OT 5 7 0 1 5 1 3 0 GOALS ATTEMPTS 1 7 1 8 SP G A P +/- PIM PP 3 3 5 8 4 0 0 3 3 2 5 2 0 0 3 2 3 5 2 2 0 3 2 2 4 4 0 1 3 1 1 2 5 0 0	BUF 5, at CBJ 4 15,615 CBJ 4, at BUF 0 17,990 1ST 2ND 3RD OT TOT 5 7 0 1 5 1 3 0 GOALS ATTEMPTS P 1 7 1 1 8 1 1 SP G A P +/- PIM PP SH 3 3 5 8 4 0 0 0 0 3 2 3 5 2 2 0 0 0 3 2 2 4 4 0 1 0 3 1 1 2 5 0 0 0 0	BUF 5, at CBJ 4 15,615 CBJ 4, at BUF 0 17,990 1ST 2ND 3RD OT TOTAL 5 7 0 1 13 5 1 3 0 9 GOALS ATTEMPTS PCT 1 7 14.3 1 8 12.5 GP G A P +/- PIM PP SH GW 3 3 5 8 4 0 0 0 1 3 2 3 5 2 0 0 0 0 3 2 3 5 2 2 0 0 1 3 2 2 4 4 0 1 0 0 3 1 1 2 5 0 0 0 0	BUF 5, at CBJ 4 15,615 Car CBJ 4, at BUF 0 17,990 Ser 1ST 2ND 3RD OT TOTAL 5 7 0 1 13 5 1 3 0 9 GOALS ATTEMPTS PCT 1 7 14.3 1 8 12.5 SP G A P +/- PIM PP SH GW EN 3 3 5 8 4 0 0 0 0 1 0 3 2 3 5 2 2 0 0 0 0 0 0 3 2 3 5 2 2 0 0 1 0 3 2 2 4 4 0 1 0 0 0 3 1 1 2 5 0 0 0 0 0	BUF 5, at CBJ 4 15,615 Carter F CBJ 4, at BUF 0 17,990 Sergei E 1ST 2ND 3RD OT TOTAL 5 7 0 1 13 5 1 3 0 9 GOALS ATTEMPTS PCT 1 7 14.3 1 8 12.5 SP G A P +/- PIM PP SH GW EN S 3 3 5 8 4 0 0 0 1 0 8 3 3 5 8 4 0 0 0 0 1 0 8 3 3 2 5 2 0 0 0 0 0 18 3 2 3 5 2 2 0 0 1 0 10 3 2 2 4 4 0 1 0 0 0 8 3 1 1 2 5 0 0 0 0 7	BUF 5, at CBJ 4 15,615 Carter Hutton. CBJ 4, at BUF 0 17,990 Sergei Bobrovs 1ST 2ND 3RD OT TOTAL 5 7 0 1 13 5 1 3 0 9 GOALS ATTEMPTS PCT 1 7 14.3 1 8 12.5 GP G A P +/- PIM PP SH GW EN S % 3 3 5 8 4 0 0 0 1 0 8 37.5 3 3 2 5 2 0 0 0 0 0 1 8 16.7 3 2 3 5 2 2 0 0 1 0 10 20.0 3 2 2 4 4 0 1 0 0 0 8 25.0 3 1 1 2 5 0 0 0 0 0 0 7 14.3	BUF 5, at CBJ 4 15,615 Carter Hutton / Sergei Bobrovsky CBJ 4, at BUF 0 17,990 Sergei Bobrovsky / Linus Ullmark 1ST 2ND 3RD OT TOTAL SHOTS BY PERIOD Columbus 5 1 3 0 9 Buffalo GOALS ATTEMPTS PCT PENALTY KILLING 1 7 14.3 Columbus Buffalo 1 7 14.3 Columbus Buffalo SP G A P +/- PIM PP SH GW EN S % BUFFALO 3 3 5 8 4 0 0 0 1 0 8 37.5 Jeff Skinner 3 3 2 5 2 0 0 0 0 0 18 16.7 Jack Eichel 3 2 3 5 2 2 0 0 1 0 10 20.0 Jake McCabe 3 2 2 4 4 0 1 0 0 0 8 25.0 Casey Mittelstadt 3 1 1 2 5 0 0 0 0 0 0 7 14.3 Conor Sheary	BUF 5, at CBJ 4 15,615 Carter Hutton / Sergei Bobrovsky CBJ 4, at BUF 0 17,990 Sergei Bobrovsky / Linus Ullmark 1ST 2ND 3RD OT TOTAL SHOTS BY PERIOD 1 Columbus Buffalo 5 7 0 1 13 Columbus Buffalo GOALS ATTEMPTS PCT PENALTY KILLING K Columbus Buffalo 1 7 14.3 Columbus Buffalo GP G A P +/- PIM PP SH GW EN S % BUFFALO GP SH S S SH S SH S SH S SH S SH S SH S	BUF 5, at CBJ 4 15,615 Carter Hutton / Sergei Bobrovsky CBJ 4, at BUF 0 17,990 Sergei Bobrovsky / Linus Ullmark 1ST 2ND 3RD OT TOTAL SHOTS BY PERIOD 1ST Columbus 38 Buffalo 45 5 7 0 1 13 0 9 Buffalo 45 GOALS ATTEMPTS PCT PENALTY KILLING KILLS Columbus 7 Buffalo 6 5 P G A P +/- PIM PP SH GW EN S Buffalo 6 GP G 3 3 5 8 4 0 0 0 1 0 8 37.5 Jeff Skinner 3 2 3 3 2 5 2 0 0 0 1 0 18 16.7 Jack Eichel 3 0 3 2 3 5 2 2 0 0 1 1 0 10 20.0 Jake McCabe 3 0 3 2 2 4 4 0 1 0 0 0 8 25.0 Casey Mittelstadt 3 1 3 1 1 2 5 0 0 0 0 0 0 7 14.3 Conor Sheary 3 1	BUF 5, at CBJ 4 15,615 Carter Hutton / Sergei Bobrovsky CBJ 4, at BUF 0 17,990 Sergei Bobrovsky / Linus Ullmark Pie Sergei Bobrovsky / Linus Ullmark Pie SHOTS BY PERIOD 1ST 2ND 5 7 0 1 13 Columbus 38 3 5 1 3 0 9 Buffalo 45 2	BUF 5, at CBJ 4 15,615	BUF 5, at CBJ 4 15,615 Carter Hutton / Sergei Bobrovsky CBJ 4, at BUF 0 17,990 Sergei Bobrovsky / Linus Ullmark Pierre-Luc Du SHOTS BY PERIOD 1ST 2ND 3RD 5 7 0 1 13 Columbus 38 39 32 5 1 3 0 9 Buffalo 45 27 38 Buffalo 45 27 38 1 8 12.5 PENALTY KILLING KILLS ATTEM 1 7 14.3 Columbus 7 8 Buffalo 6 7 Columbus 7 8 Buffalo 8 Duffalo 9 Columbus 7 8 Buffalo 9 Columbus 7 9 Columbus 7 8 Buffalo 9 Columbus 7 8 Buff	BUF 5, at CBJ 4 15,615 Carter Hutton / Sergei Bobrovsky Conor Sheary Pierre-Luc Dubois 1ST 2ND 3RD OT TOTAL 5 7 0 1 133 Columbus 38 39 32 5 1 3 0 9 PENALTY KILLING KILLS 1 7 14.3 Columbus 7 8 1 8 12.5 Buffalo 6 7 GP G A P +/- PIM PP SH GW EN S Buffalo 6 7 GP G A P +/- PIM 3 3 0 0 0 1 0 8 37.5 Jeff Skinner 3 2 1 3 3 0 0 0 3 3 3 0 0 0 0 0 1 0 10 20.0 Jake McCabe 3 0 3 3 -2 0 0 0 0 0 1 0 10 20.0 Jake McCabe 3 0 3 3 -2 0 0 0 0 0 1 1 0 0 0 0 1 1 0 0 0 0 1 1 0 0 0 0 1	BUF 5, at CBJ 4 15,615 Carter Hutton / Sergei Bobrovsky Conor Sheary Pierre-Luc Dubois 1ST 2ND 3RD OT TOTAL SHOTS BY PERIOD 1ST 2ND 3RD OT 5 7 0 1 13	BUF 5, at CBJ 4 15,615	BUF 5, at CBJ 4 15,615	BUF 5, at CBJ 4 15,615	BUF 5, at CBJ 4

W/L GOALTENDERS

COLUMBUS

Sergei Bobrovsky 2 118

Joonas Korpisalo 1 61

GP MIN

GA GAA

2.54

3.97

SO

1

O

SV%

.931

.895

72

38

OTI

0

n

BUFFALO

Carter Hutton

Linus Ullmark

GP MIN

1 60

2 120

GA GAA

4.02

4 48

SO

Ω

COLUMBUS VS. BUFFALO ALL-TIME

SEASON	W-L-T/O	HOME	AWAY	GF-GA	SF-SA	PP	PK	PIM
2000-01	1-0-0-0	0-0-0-0	1-0-0-0	2-1	18-23	0-of-2	2-of-2	4-4
2001-02	1-0-1-0	0-0-1-0	1-0-0-0	5-3	44-62	2-of-9	7-of-7	16-20
2002-03	1-1-0-0	1-0-0-0	0-1-0-0	7-7	47-65	2-of-13	11-of-11	37-41
2003-04	0-1-0-0	0-0-0-0	0-1-0-0	0-6	23-39	0-of-5	3-of-3	8-12
2005-06	DID NOT PLAY	•						
2006-07	1-0-0	1-0-0	0-0-0	3-2	26-38	1-of-6	4-of-6	21-23
2007-08	1-0-0	0-0-0	1-0-0	3-0	29-21	1-of-6	5-of-5	10-14
2008-09	1-0-0	0-0-0	1-0-0	6-1	25-37	0-of-2	7-of-8	16-6
2009-10	1-0-0	1-0-0	0-0-0	4-0	25-28	2-of-6	5-of-5	20-22
2010-11	0-2-0	0-1-0	0-1-0	4-10	55-67	1-of-10	5-of-10	68-73
2011-12	1-1-0	1-0-0	0-1-0	7-5	77-55	1-of-11	4-of-6	26-34
2012-13	DID NOT PLAY	,						
2013-14	2-1-0	0-1-0	2-0-0	9-9	106-78	1-of-10	5-of-6	32-42
2014-15	2-1-0	1-1-0	1-0-0	9-7	127-78	1-of-9	5-of-7	18-22
2015-16	1-2-0	0-1-0	1-1-0	6-9	92-103	3-of-11	11-for-16	55-25
2016-17	2-1-0	2-0-0	0-1-0	10-9	104-105	2-of-9	5-of-8	34-46
2017-18	2-1-0	1-0-0	1-1-0	9-6	112-96	2-of-4	4-of-4	10-12
2018-19	2-1-0	1-1-0	1-0-0	13-9	110-110	1-of-7	7-of-8	16-14
TOTAL	19-12-1-0	9-5-1-0	10-7-0-0	97-84	1,020-1,005	20-of-119	90-of-112	391-410

Current Streak: Last 10 Games: Last Win: **Last Regulation Loss: Most Lopsided Win:** Most Lopsided Loss: Last Tie: **Last OT Game:** OT Record (W-L-T): **Most Goals Scored: Most Goals Allowed:**

Most Goals, Both Teams: Longest Win Streak: Longest Pts. Streak:

Longest Pointless Streak: Longest Winless Streak:

OVERALL 1-0-0 since 3/31/19 7-3-0

3/31/19, 4-0 at BUF 1/29/19, 4-5 at CBJ 5, 11/14/08 (6-1 at BUF) 6, 3/29/04 (0-6 at BUF) 12/29/01, 2-2 at CBJ 10/27/18, 5-4 OTW at CBJ 2-0-1

6, 11/14/08 (6-1 W at BUF) 6, 3/29/04 (0-6 L at BUF)

9, 4x (1/29/19 most recent, 4-5 L at CBJ) 4, 1/26/07 - 2/6/10

4, 2x, 1/26/07 - 2/6/10, most recent (4-0-0-0) 3, 12/3/10 - 10/27/11

3, 12/3/10 - 10/27/11 (0-3-0-0)

AT CBJ

0-1-0 since 1/29/19 6-4-0 10/27/18, 5-4 OT 1/29/19, 4-5 4, 3x (10/25/17 most recent, 5-1) 4, 2/19/16 (0-4) 12/29/01, 2-2 10/27/18, 5-4 OTW

1-0-1 5, 3x (10/27/18 most recent, 5-4 OTW) 5, 3x (1/29/19 most recent, 4-5 L) 9, 3x, (1/29/19 most recent, 4-5 L) 4, 3/10/17 - 10/27/18

4, 12/29/01 - 2/6/10 (3-0-1-0) 2, 1/25/14 - 2/24/15

2, 1/25/14 - 2/24/15 (0-2-0-0)

AT BUF

1-0-0 since 3/31/19 6-4-0 3/31/19, 4-0 1/11/18, 1-3 5, 11/14/08 (6-1) 6, 3/29/04 (0-6) None 1/18/14, 4-3 SOW 1-0-0 6, 11/14/08 (6-1 W)

6, 3/29/04 (0-6 L) 9, 11/22/02 (4-5 L) 3, 10/10/13 - 10/9/14

3, 10/10/13 - 10/9/14 (3-0-0-0) 2, 2x, 12/3/10 - 10/27/11, most recent 2, 2x, 12/3/10 - 10/27/11, most recent (0-2-0)

ALL-TIME RESULTS

2000-01	(1-0-0-0)	2001-02	(1-0-1-0)	2002-03	(1-1-0-0)	2003-04	(0-1-0-0)	2005-06	(0-0-0)	2006-07	(1-0-0)
1/23	CBJ 2, at BUF 1	10/19	CBJ 3, at BUF 1	11/3	at CBJ 3, BUF 2	3/29	at BUF 6, CBJ 0	DID NOT F	PLAY	1/26 a	t CBJ 3, BUF 2
		12/29 B	UF 2, at CBJ 2 OT	11/22	at BUF 5, CBJ 4						
2007-08	(1-0-0)	2008-09	(1-0-0)	2009-10	(1-0-0)	2010-11	(0-2-0)	2011-12	(1-1-0)	2012-13	(0-0-0)
10/19	CBJ 3, at BUF 0	11/14	CBJ 6, at BUF 1	2/6	at CBJ 4, BUF 0	12/3	at BUF 5, CBJ 0	10/27	at BUF 4, CBJ 2	DID NOT PLA	ΑY
						4/9	BUF 5, at CBJ 4	11/25	at CBJ 5, BUF 1		
2013-14	(2-1-0)	2014-15	(2-1-0)	2015-16	(1-2-0)	2016-17	(2-1-0)	2017-18	(2-1-0)	2018-19	(2-1-0)
10/10	CBJ 4 at BUF 1	10/9	CBJ 3, at BUF 1	10/12	at BUF 4, CBJ 2	3/10	at CBJ 4, BUF 3	10/25	at CBJ 5, BUF 1	10/27 at Cl	3J 5, BUF 4 OT
1/18 C	BJ 4 at BUF 3 SO	2/24	BUF 4, at CBJ 2	2/19	BUF 4, at CBJ 0	3/11	at BUF 5, CBJ 3	11/20	CBJ 3, at BUF 2	1/29 E	BUF 5, at CBJ 4
1/25	BUF 5 at CBJ 2	4/10	at CBJ 4, BUF 2	4/8	CBJ 4, at BUF 1	3/28	at CBJ 3, BUF 1	1/11	at BUF 3, CBJ 1	3/31	BJ 4, at BUF 0

SHUTOUTS

CBJ 3 10/19/07, Leclaire 21 saves (3-0 at BUF); 2/6/10, Mason 28 saves (4-0 at CBJ); 3/31/19, Bobrovsky 38 saves (4-0 at BUF) **BUF** 3/29/04, Biron 23 saves (0-6 at BUF); 12/3/10, Miller 19 saves (0-5 at BUF); 2/19/16, Lehner 38 Saves (0-4 at CBJ) 3

HAT TRICKS

CBJ None **BUF** None

PENALTY SHOTS

CBJ 10/19/07, Nash unsuccessful against Miller (3-0 W at BUF) **BUF** 1/26/07, Paille unsuccessful against Norrena (3-2 W at CBJ)

CALGARY FLAMES



CALGARY FLAMES

Scotiabank Saddledome / 555 Saddledome Rise S.E. / Calgary, AB T2G 2WI calgaryflames.com / p: 403.777.2177 / @NHLFlames



DIRECTORY

First Season: 1972-73

Home Ice: Scotiabank Saddledome **Capacity:** 19,289 (opened in 1983)

Playoff Appearances: 29 (most recent, 2018-19)

Stanley Cup Titles: 1 (1989) **General Manager:** Brad Treliving

Head Coach: Bill Peters **Associate Coach:** Geoff Ward

Assistant Coaches: Ryan Huska, Martin Gelinas

Public Relations Contact: Peter Hanlon

TV Play-by-Play: Rick Ball **TV Color Analyst:** Kelly Hrudey Radio Play-by-Play: Derek Wills

Radio Color Analyst: Peter Loubardias

ATTN

2019-20 SCHEDULE

DATE HOME/AWAY START (ET) 7:00 PM Nov. 2, 2019 at CBJ Mar. 4, 2020 at CGY 8:30 PM

2018-19 SEASON

Record: 50-25-7, 107 pts. Home: 26-10-5, 57 pts. Away: 24-15-2, 50 pts.

Playoffs: Lost 4-1 (COL) in First Round

LEADERS

Points: Johnny Gaudreau, 99 Goals: Johnny Gaudreau, 36 Assists: Johnny Gaudreau, 63 +/-: Mark Giordano, 39

Def. Points: Mark Giordano, 74

GW GOAL

Goaltending: David Rittich, 27-9-5, 2.61 GAA

SV%

.894

.812

OTI

0 0

1

SA

47

2018-19 RESULTS (0-2-0)

GOALTENDING

Joonas Korpisalo 1 14

Sergei Bobrovsky 2 105

GP MIN

GA GAA

1

11 6.29

4.44

SO W

> 0 0 0

COLUMBUS

RESULT

DATE

Dec. 4, 2018 Mar. 19, 2019		CGY at CC	•				4,885 8,288						ergei Bobrovsky Sergei Bobrovsky					onaha I Froli							
GOALS BY PERIOD) 1:	ST	2ND)	3RD)	ОТ	то	TAL				SHOTS BY PERIOD		1ST	2ND)	3RD)	ОТ	TOT	ΑL			
Columbus		4	2	2	2	<u> </u>	-		8				Columbus		23	21	l	19)	-		63			
Calgary		3	6	5	4	ļ	-		13				Calgary		22	25	5	12	2	-		59			
POWER PLAY	G	DALS		ı	TTE	MPTS		ı	РСТ				PENALTY KILLING	H	ILLS		-	ATTE	MPTS		PC	т			
Columbus		2			6	<u>,</u>		:	33.3				Columbus		2			5	;		40	0.0			
Calgary		3			5	;		(60.0				Calgary		4			6	•		66	5.7			
SKATERS																									
COLUMBUS	GP	G	Α	P	+/-	PIM	PP	SH	GW	EN	S	%	CALGARY	GP	G	Α	Р	+/-	PIM	PP	SH	GW	EN	S	%
Cam Atkinson	2	3	0	3	-1	0	0	0	0	0	8	37.5	Johnny Gaudreau	2	3	2	5	4	0	0	0	0	0	9	33.3
Zach Werenski	2	2	1	3	-4	2	0	0	0	0	5	40.0	Matthew Tkachuk	2	2	2	4	3	0	1	0	0	1	5	40.0
Artemi Panarin	2	0	3	3	-4	0	0	0	0	0	6	0.0	Sean Monahan	1	2	2	4	3	0	2	0	1	0	2 1	0.00
Josh Anderson	2	1	1	2	1	2	1	0	0	0	7	14.3	Mark Giordano	2	0	4	4	1	2	0	0	0	0	1	0.0
Oliver Bjorkstrand	2	1	1	2	-2	0	1	0	0	0	3	33.3	Austin Czarnik	2	1	2	3	1	0	0	0	0	0	5	20.0

W/L GOALTENDERS

SV%

.500

.804

SA

2

56

CALGARY

David Rittich

Mike Smith

GP MIN

2 80

40

GA GAA

5

3.75

4.50

SO W

0

OTI

COLUMBUS VS. CALGARY ALL-TIME

SEASON	W-L-T-O	HOME	AWAY	GF-GA	SF-SA	PP	PK	PIM
2000-01	3-1-0-0	2-0-0-0	1-1-0-0	12-9	92-109	6-of-21	14-of-16	85-111
2001-02	2-2-0-0	2-0-0-0	0-2-0-0	9-12	96-134	2-of-20	12-of-14	66-76
2002-03	3-0-0-1	1-0-0-1	2-0-0-0	18-9	106-127	5-of-21	20-of-22	93-87
2003-04	1-3-0-0	1-1-0-0	0-2-0-0	5-10	100-135	3-of-33	17-of-18	69-95
2005-06	2-2-0	1-1-0	1-1-0	6-8	85-134	2-of-21	24-of-25	62-52
2006-07	2-2-0	2-0-0	0-2-0	9-13	109-112	5-of-25	17-of-23	73-87
2007-08	2-2-0	1-1-0	1-1-0	8-7	140-96	1-of-18	15-of-17	83-85
2008-09	2-1-1	2-0-0	0-1-1	13-9	126-115	3-of-21	18-of-21	141-132
2009-10	2-1-1	1-0-1	1-1-0	11-12	117-99	4-of-15	11-of-12	36-46
2010-11	1-2-1	1-1-0	0-1-1	10-14	123-106	1-of-11	17-of-20	49-35
2011-12	3-0-1	1-0-1	2-0-0	9-6	109-120	1-of-13	8-of-10	39-49
2012-13	2-0-1	1-0-1	1-0-0	14-9	82-88	1-of-9	8-of-10	25-23
2013-14	1-1-0	0-1-0	1-0-0	5-5	50-54	1-of-6	3-of-3	4-10
2014-15	2-0-0	1-0-0	1-0-0	6-4	52-71	1-of-5	8-of-9	34-26
2015-16	1-1-0	0-1-0	1-0-0	4-5	47-58	0-of-1	1-for1	6-6
2016-17	1-1-0	0-1-0	1-0-0	4-3	63-43	1-of-7	6-of-8	21-21
2017-18	2-0-0	1-0-0	1-0-0	6-1	69-60	1-of-5	3-of-3	6-10
2018-19	0-2-0	0-1-0	0-1-0	8-13	63-59	2-of-6	2-of-5	15-17
TOTAL	32-21-0-6	18-8-0-4	14-13-0-2	157-149	1,629-1,720	40-of-258	204-of-237	907-968

Current Streak:
Last 10 Games:
Last Win:
Last Regulation Loss:
Most Lopsided Win:
Most Lopsided Loss:
Last Tie:
Last OT Game:
OT Record (W-L-T):
Most Goals Scored:
Most Goals Allowed:
Most Goals, Both Teams:
Longest Win Streak:
Longest Pointless Streak:

Longest Winless Streak:

OVERALL
0-2-0 since 12/4/18
6-4-0
3/29/18, 5-1 at CGY
3/19/19, 2-4 at CGY
5, 2x (3/26/09, 5-0 at CBJ)
5, 3/25/02 (1-6 at CGY)
None
11/22/17, 1-0 OTW at CBJ
8-6-0
7, 1/11/03 (7-2 W at CGY)
9, 12/4/18 (6-9 L at CBJ)
15, 12/4/18 (6-9 L at CBJ)
7, 11/21/11 - 3/29/13 (5-0-0-2)

4, 12/19/03 - 11/3/05

4, 12/19/03 - 11/3/05 (0-4-0-0)

AT CBJ 0-1-0 since 12/4/18 4-4-2 11/22/17, 1-0 OT 12/4/18, 6-9 5, 3/26/09 (5-0) 4, 10/22/10 (2-6) None 11/22/17, 1-0 OTW 2-4-0 6, 2x (12/4/18 most recent, 6-9 L) 9, 12/4/18 (6-9 L) 15, 12/4/18 (6-9 L) 5, 3/14/01 - 12/19/02 7, 3/14/01 - 11/9/03 (6-0-0-1) 2, 2x, 1/21/16 - 11/23/16, most recent 2, 4x, 1/21/16 - 11/23/16, most recent (0-2-0-0)

AT CGY 0-1-0 since 3/19/19 8-2-0 3/29/18, 5-1 3/19/19, 2-4 5, 1/11/03 (7-2) 5, 3/25/02 (1-6) None 3/21/15, 3-2 OTW 6-2-0 7, 1/11/03 (7-2 W) 6, 3x (10/20/09 most recent, 3-6 L) 10, 2x (3/29/13 most recent, 6-4 W) 8, 12/1/11 - 3/29/18 8, 12/1/11 - 3/29/18 (8-0-0-0) 3, 2x, 11/1/03 - 11/3/05, most recent 4, 3/4/08 - 10/20/09 (0-3-0-1)

ALL-TIME RESULTS

2000-01	(3-1-0-0)	2001-02	(2-2-0-0)	2002-03	(3-0-0-1)	2003-04	(1-3-0-0)	2005-0	6 (2-2-0)	2006-0	7 (2-2-0)
10/12	CBJ 3, at CGY 2	11/1	at CGY 2, CBJ 1	12/19	at CBJ 3, CGY 0	11/1	at CGY 3, CBJ 0	10/7	CGY 3, at CBJ 1	11/3	at CBJ 5, CGY 4 SO
3/14	at CBJ 3, CGY 0	11/25	at CBJ 4, CGY 3	1/11	CBJ 7, at CGY 2	11/9	at CBJ 4, CGY 3	11/3	at CGY 2, CBJ 1	12/1	at CGY 2, CBJ 1
3/24	at CBJ 6, CGY 4	3/16	at CBJ 3, CGY 1	3/8 C	GY 3, at CBJ 2 OT	12/19	CGY 2, at CBJ 1	2/1	CBJ 2, at CGY 1 SO	2/2	at CGY 6, CBJ 2
3/27	at CGY 3, CBJ 0	3/25	at CGY 6, CBJ 1	3/29	CBJ 6, at CGY 4	3/18	at CGY 2, CBJ 0	3/24	at CBJ 3, CGY 2	2/8	at CBJ 2, CGY 1
2007-08	(2-2-0)	2008-09	(2-1-1)	2009-10	(2-1-1)	2010-11	(1-2-1)	2011-12	2 (3-0-1)	2012-13	3 (2-0-1)
12/1 CE	3J 4, at CGY 3 OT	11/8	at CBJ 3, CGY 1	10/13	at CBJ 2, CGY 1	10/22	CGY 6, at CBJ 2	11/21	at CBJ 4, CGY 1	2/7	CGY 4, at CBJ 3 OT
12/18	CGY 3, at CBJ 1	1/21 at 0	CGY 5, CBJ 4 SO	10/20	at CGY 6, CBJ 3	12/13 a	t CGY 3, CBJ 2 OT	12/1	CBJ 4, at CGY 3 SO	3/22	at CBJ 5, CGY 1
3/4	at CGY 1, CBJ 0	2/24	at CGY 4, CBJ 1	11/28 C	GY 4, at CBJ 3 SO	12/21	at CBJ 3, CGY 1	12/27	CGY 2, at CBJ 1 SO	3/29	CBJ 6, at CGY 4
3/18	at CBJ 3, CGY 0	3/26	at CBJ 5, CGY 0	1/8	CBJ 3, at CGY 2	3/4	at CGY 4, CBJ 3	3/18	CBJ 2, at CGY 1 SO		
2013-14	(1-1-0)	2014-15	(2-0-0)	2015-16	(1-1-0)	2016-17	(1-1-0)	2017-1	3 (2-0-0)	2018-1	9 (0-2-0)
10/4	CGY 4, at CBJ 3	10/17	at CBJ 3, CGY 2	1/21	CGY 4, at CBJ 2	11/23	CGY 2, at CBJ 0	11/22	at CBJ 1, CGY 0 OT	12/4	CGY 9, at CBJ 6
11/20 CE	BJ 2, at CGY 1 OT	3/21 CB.	J 3, at CGY 2 OT	2/5	CBJ 2, at CGY 1	12/16	CBJ 4, at CGY 1	3/29	CBJ 5, at CGY 1	3/19	at CGY 4, CBJ 2

SHUTOUTS

CBJ 5 3/14/01, Tugnutt 30 saves (3-0 at CBJ); 12/19/02, Denis 29 saves (3-0 at CBJ); 3/18/08, Norrena 18 saves (3-0 at CBJ);

3/26/09, Mason 33 saves (5-0 at CBJ); 11/22/17, Bobrovsky 22 saves (1-0 OT at CBJ)

CGY 5 3/27/01, Brathwaite 19 saves (0-3 at CGY); 11/1/03, McLennan 15 saves (0-3 at CGY);

3/18/04, Kiprusoff 23 saves (0-2 at CGY); 3/4/08, Kiprusoff 39 saves (0-1 at CGY); 11/23/16, Johnson 34 saves (0-2 at CBJ)

HAT TRICKS

CBJ 3 3/29/03, Sanderson against Turek (3) and 1 EN (6-4 W at CGY); 3/29/18, Dubois against Gillies (3) (5-1 W at CGY); 12/4/18, Atkinson against Rittich

(1) and Smith (2) (6-9 L at CBJ)

CGY 1 10/22/10, Bourque against Mason (3) (2-6 L at CBJ)

PENALTY SHOTS

CBJ 2 3/4/11, Calvert unsuccessful against Kiprusoff (3-4 L at CGY); 3/4/11, Vermette unsuccessful against Kiprusoff (3-4 L at CGY)


CGY 0 None

© CAROLINA HURRICANES



CAROLINA HURRICANES

PNC Arena / 1400 Edwards Mill Rd. / Raleigh, NC 27607 carolinahurricanes.com / p: 919.467.7825 / @NHLCanes



DIRECTORY

First Season: 1979-80

(Relocated from Hartford in 1997)

Home Ice: PNC Arena

Capacity: 18,680 (opened in 1999)

Playoff Appearances: 14 (most recent, 2018-19)

Stanley Cup Titles: 1 (2006)

President and General Manager: Don Waddell

Head Coach: Rod Brind'Amour

Assistant Coaches: Jeff Daniels, Dean Chynoweth

Public Relations Contact: Mike Sundheim

Play-by-Play: John Forslund **Color Analyst:** Tripp Tracy

ΔΤΤΝ

2019-20 SCHEDULE

DATE	HOME/AWAY	START (ET)
Oct. 12, 2019	at CAR	7:00 PM
Oct. 24, 2019	at CBJ	7:00 PM
Jan. 16, 2020	at CBJ	7:00 PM
Apr. 3, 2020	at CAR	7:30 PM

2018-19 SEASON

Record: 46-29-7, 99 pts. **Home:** 24-13-4, 52 pts. **Away:** 22-16-3, 47 pts.

Playoffs: Lost 4-0 (BOS) in East Finals

LEADERS

Points: Sebastian Aho, 83 **Goals:** Sebastian Aho, 30 **Assists:** Teuvo Teravainen, 55

+/-: Brett Pesce, 35

Def. Points: Dougle Hamilton, 39

GW GOAL

Goaltending: Petr Mrazek, 23-14-3, 2.39 GAA

2018-19 RESULTS (2-2-0)

DATE

RESULT

Oct. 5, 2018 Nov. 17, 2018 Jan. 4, 2019 Mar. 15, 2019		CAR : CBJ 4 at CA at CB	3, at C I, at C IR 4, C	AR 1 BJ 2		1 1 1	8,306 3,040 5,346 8,832			Cur Ser Cur	tis N gei E tis N	AcElhir Bobrov AcElhir	nney / Sergei Bobrovsky vsky / Scott Darling nney / Sergei Bobrovsky vsky / Petr Mrazek			Sel Car Gre	m At eg M	an Ah kinsor cKegg VIcQua	n J							
GOALS BY PERIOD	15	т	2ND		3RD		ОТ	TO	TAL				SHOTS BY PERIOD	,	1ST	2N		3RD		ОТ	TOT					
Columbus		4	5		1		-		10				Columbus		43	3	2	25		-	10	00				
Carolina		3	3		2		-		8				Carolina		49	5	2	42		-	14	43				
POWER PLAY	GC	DALS		P	TTEN	лРТS		F	PCT				PENALTY KILLING	K	ILLS			ATTEN	APTS		PC	T				
Columbus		1			10)		•	10.0				Columbus		8			8			100	0.0				
Carolina		0			8				0.0				Carolina		9			10)		90	0.0				
SKATERS																										
COLUMBUS	GP	G	Α	P	+/-	PIM	PP	SH	GW	EN	S	%	CAROLINA	GP	G	Α	P	+/-	PIM	PP	SH	GW	EN	S	%	
Cam Atkinson	4	3	2	5	3	0	1	0	1	0	16	18.8	Sebastian Aho	4	3	2	5	0	2	0	0	1	1	11	27.3	
Artemi Panarin	4	1	4	5	3	0	0	0	0	0	4	25.0	Micheal Ferland	4	2	1	3	0	0	0	0	0	0	14	14.3	
David Savard	4	1	1	2	0	4	0	0	0	0	7	14.3	Greg McKegg	2	1	1	2	1	2	0	0	1	0	3	33.3	
Zach Werenski	4	1	1	2	1	0	0	0	0	0	6	16.7	Dougie Hamilton	4	1	0	1	0	2	0	0	0	0	12	8.3	
Pierre-Luc Dubois	4	0	2	2	3	2	0	0	0	0	6	0.0	Jordan Martinook	4	1	0	1	0	0	0	0	0	0	6	16.7	

W/L GOALTENDERS

GOALTENDING

Joonas Korpisalo 1 30

Sergei Bobrovsky 4 207

GP MIN

GA GAA

0.00

2.03

0 0

0

14

128

COLUMBUS

SV%

1.000

.945

CAROLINA

Peter Mrazek

Scott Darling

Curtis McElhinney 2 120

GP MIN

1 159

60

GAA

2.02

4.00

0 2 0 0

0 0 1 0

3 1.50

2

SV%

.946

.895

.833

56

CAROLINA HURRICANES

COLUMBUS VS. CAROLINA ALL-TIME

SEASON	W-L-T/O	HOME	AWAY	GF-GA	SF-SA	PP	PK	PIM
2000-01	1-1-0-0	1-0-0-0	0-1-0-0	4-3	40-58	2-of-11	5-of-6	28-36
2001-02	0-1-0-0	0-0-0-0	0-1-0-0	2-5	18-38	1-of-4	6-of-6	10-10
2002-03	0-2-0-0	0-1-0-0	0-1-0-0	7-10	67-66	2-of-7	7-of-10	27-21
2003-04	1-1-0-0	0-1-0-0	1-0-0-0	4-4	45-63	2-of-9	7-of-8	20-22
2005-06	0-1-0	0-0-0	0-1-0	1-2	26-32	0-of-4	6-of-7	14-8
2006-07	DID NOT PLAY	1						
2007-08	1-0-0	1-0-0	0-0-0	4-1	23-24	1-of-6	3-of-4	13-17
2008-09	1-0-0	0-0-0	1-0-0	5-1	20-27	2-of-4	3-of-3	6-8
2009-10	1-0-0	1-0-0	0-0-0	3-2	26-26	0-of-3	5-of-5	10-6
2010-11	1-0-0	0-0-0	1-0-0	3-2	28-31	0-of-5	9-of-9	18-12
2011-12	1-0-0	1-0-0	0-0-0	5-1	26-40	1-of-3	5-of-5	10-6
2012-13	DID NOT PLAY	1						
2013-14	3-2-0	1-1-0	2-1-0	13-11	152-151	2-of-11	14-of-18	38-26
2014-15	1-2-1	0-2-0	1-0-1	9-13	106-131	5-of-16	19-of-23	51-35
2015-16	1-2-1	0-1-1	1-1-0	11-12	131-110	2-of-14	9-of-11	43-37
2016-17	2-1-1	2-0-0	0-1-1	11-10	107-121	0-of-11	11-of-12	26-24
2017-18	2-2-0	1-1-0	1-1-0	6-8	127-122	0-of-10	7-of-7	14-20
2018-19	2-2-0	1-1-0	1-1-0	10-8	100-143	1-of-10	8-of-8	16-20
TOTAL	18-17-0-3	9-8-0-1	9-9-0-2	98-93	1,042-1,183	21-of-128	124-of-142	344-308

Current Streak: Last 10 Games: **Last Win: Last Regulation Loss: Most Lopsided Win: Most Lopsided Loss:** Last Tie: **Last OT Game:** OT Record (W-L-T): **Most Goals Scored: Most Goals Allowed:**

Most Goals, Both Teams: Longest Win Streak: Longest Pts. Streak: **Longest Pointless Streak: Longest Winless Streak:**

OVERALL 1-0-0 since 3/15/19 5-4-1 3/15/19, 3-0 at CBJ

1/4/19, 2-4 at CAR 4, 3x (4/2/16, most recent, 5-1 at CAR) 3, 3x (1/8/16 most recent, 1-4 at CAR) None 11/28/17, 3-2 SOW at CBJ

4-3-0 5, 4x (4/2/16, most recent, 5-1 W at CAR) 5, 3/23/12 (5-1 W) 6, 3/10/03 (5-6 L at CAR) 11, 3/10/03 (5-6 L at CAR) 7, 12/29/07 - 1/10/14

7, 12/29/07 - 1/10/14 (7-0-0-0) 4, 3/7/01 - 3/10/03 4, 2x, 3/15/15 - 3/24/16, most recent (0-3-0-1) 5, 3/18/14 - 3/24/16 (0-4-0-1)

AT CBJ 1-0-0 since 3/15/19 4-5-1 3/15/19, 3-0

10/5/18, 1-3 4, 3/23/12 (5-1) 3, 3/8/04 (1-4) None 11/28/17, 3-2 SOW

1-1-0 4, 4x (1/9/16 most recent, 3-4 OTL) 7, 1/9/16 (3-4 OTL)

4, 12/29/07 - 1/10/14 4, 12/29/07 - 1/10/14 (4-0-0-0) 3, 3/18/14 - 3/15/15

AT CAR

0-1-0 since 1/4/19 4-4-2 11/17/18, 4-1 1/4/19, 2-4

4, 2x (4/2/16 most recent, 5-1) 3, 2x (1/8/16 most recent, 1-4) None 10/10/17, 2-1 OTW

3-2-0 5, 3x (4/2/16, most recent, 5-1 W) 6, 3/10/03 (5-6 L)

11, 3/10/03 (5-6 L) 3, 2/14/09 - 12/23/13

3, 2x, 3/29/14 - 3/10/15, most recent (2-0-0-1) 3, 3/7/01 - 3/10/03 3, 3/7/01 - 3/10/03 (0-3-0-0)

ALL-TIME RESULTS

2000-01 12/29 3/7	(1-1-0-0) at CBJ 3, CAR 1 at CAR 2, CBJ 1	2001-0 11/19	2 (0-1-0-0) at CAR 5, CBJ 2	2002-03 11/30 3/10	(0-2-0-0) CAR 4, at CBJ 2 at CAR 6, CBJ 5	2003-04 3/2 3/8	(1-1-0-0) CBJ 3, at CAR 0 CAR 4, at CBJ 1	2005-06 12/15	at CAR 2, CBJ 1	2006-07 DID NOT	(0-0-0) PLAY
2007-08 12/29	(1-0-0) at CBJ 4, CAR 1	2008-0 2/14	9 (1-0-0) CBJ 5, at CAR 1	2009-10 11/7	(1-0-0) at CBJ 3, CAR 2	2010-11 3/12	(1-0-0) CBJ 3, at CAR 2	2011-12 3/23	(1-0-0) at CBJ 5, CAR 1	2012-13 DID NOT	(0-0-0) PLAY
2013-14	(3-2-0)	2014-1	5 (1-2-1)	2015-16	(1-2-1)	2016-17	(2-1-1)	2017-18	(2-2-0)	2018-19	(2-2-0)
12/23	CBJ 4, at CAR 3	11/4	CAR 4, at CBJ 2	1/8	at CAR 4, CBJ 1	1/10	at CAR 5, CBJ 3	10/10 C	BJ 2, at CAR 1 OT	10/5	CAR 3, at CBJ 1
1/10	at CBJ 3, CAR 0	11/7	at CAR 3, CBJ 2 OT	1/9 C	AR 4, at CBJ 3 OT	1/17	at CBJ 4, CAR 1	11/10	CAR 3, at CBJ 1	11/17	CBJ 4, at CAR 1
1/27	at CAR 3, CBJ 2	3/10	CBJ 4, at CAR 3 SO	3/24	CAR 3, at CBJ 2	1/21	at CBJ 3, CAR 2	11/28 a	it CBJ 3, CAR 2 SO	1/4	at CAR 4, CBJ 2
3/18	CAR 3, at CBJ 1	3/15	CAR 3, at CBJ 2	4/2	CBJ 5, at CAR 1	3/30 a	at CAR 2, CBJ 1 OT	12/16	at CAR 2, CBJ 1	3/15	at CBJ 3, CAR 0
3/29 CI	BJ 3, at CAR 2 OT										

SHUTOUTS

CBJ 3 3/2/04, Denis 25 saves (3-0 at CAR); 1/10/14, Bobrovsky 36 saves (3-0 W at CBJ); 3/15/19, Bobrovsky 46 saves (3-0 at CBJ) CAR 0 None

HAT TRICKS

CBJ

3 3/23/12, Umberger against Ward (3) (5-1 W at CBJ); 4/2/16, Saad against Lack (3) (5-1 W at CAR); 11/17/18, Atkinson against Darling (3) (4-1 W at CAR)

CAR None

PENALTY SHOTS

CBJ 0 None CAR 0 None

CHICAGO BLACKHAWKS



CHICAGO BLACKHAWKS

United Center / 1901 W. Madison St. / Chicago, IL 60612 chicagoblackhawks.com/p: 312.455.7000/@NHLBlackhawks



DIRECTORY

First Season: 1926-27 Home Ice: United Center

Capacity: 19,717 (opened in 1994)

Playoff Appearances: 62 (most recent, 2016-17) **Stanley Cup Titles:** 6 (most recent, 2015) Senior VP and General Manager: Stan Bowman

Head Coach: Jeremy Colliton

Assistant Coaches:

Sheldon Brookbank, Tomas Mitell, Marc Crawford

Public Relations Contact: Adam Rogowin

TV Play-by-Play: Pat Foley TV Color Analyst: Eddie Olczyk Radio Play-by-Play: John Wiedeman Radio Color Analyst: Troy Murray

ATTN

2019-20 SCHEDULE

DATE HOME/AWAY START (ET) Oct. 18, 2019 at CHI 8:30 PM Dec. 29, 2019 at CBJ 5:00 PM

2018-19 SEASON

Record: 36-34-12, 84 pts. Home: 19-14-8, 46 pts. Away: 17-20-4, 38 pts. Playoffs: Did not qualify

LEADERS

Points: Patrick Kane, 110 Goals: Patrick Kane, 44 Assists: Patrick Kane, 66 +/-: Duncan Keith, 13

Def. Points: Eric Gustafsson, 60

GW GOAL

GAA

1.00

5.00

SV%

.974

.833

38

Goaltending: Corey Crawford, 14-18-5, 2.93 GAA

2018-19 RESULTS (1-1-0)

GOALTENDING

Sergei Bobrovsky 2 119

GP MIN

GA GAA

COLUMBUS

DATE

RESULT

Oct. 20, 2018 Feb. 16, 2019			4, at C 5, at C				7,005 2,196				•		d / Sergei Bobrovsky sky / Cam Ward					Kruge kinso							
GOALS BY PERIO) 19	ST	2ND)	3RD)	ОТ	TO	TAL				SHOTS BY PERIOD		1ST	2ND)	3RD)	ОТ	TOT	AL			
Columbus		4	()	2	2	-		6				Columbus		25	25	5	18	3	-		68			
Chicago		2	1		3	;	-		6				Chicago		25	25	5	17	,	-		67			
POWER PLAY	G	OALS			ATTE	иртs		ı	РСТ				PENALTY KILLING	K	ILLS		-	ATTE	иртs		PC	т			
Columbus		0			5				0.0				Columbus		3			4			75	5.0			
Chicago		1			4	<u> </u>		:	25.0				Chicago		5			5			100	0.0			
SKATERS																									
COLUMBUS	GP	G	Α	P	+/-	PIM	PP	SH	GW	EN	S	%	CHICAGO	GP	G	Α	Р	+/-	PIM	PP	SH	GW	EN	S	%
Artemi Panarin	2	2	1	3	0	0	0	0	0	0	8	25.0	Patrick Kane	2	3	2	5	2	0	1	0	0	1	10	30.0
Ryan Murray	2	0	3	3	2	0	0	0	0	0	2	0.0	Alex DeBrincat	2	1	1	2	0	0	0	0	0	0	6	16.7
Pierre-Luc Dubois	2	1	1	2	1	2	0	0	0	0	4	25.0	Brent Seabrook	2	0	2	2	2	0	0	0	0	0	3	0.0
Josh Anderson	2	1	0	1	0	0	0	0	0	0	6	16.7	Marcus Kruger	2	1	0	1	1	0	0	0	1	0	2	50.0
Cam Atkinson	2	1	0	1	-1	2	0	0	1	0	7	14.3	Jonathan Toews	2	1	0	1	1	0	0	0	0	0	5	20.0

W/L GOALTENDERS

SV%

.924

CHICAGO

Cam Ward

Corey Crawford

GP MIN

CHICAGO BLACKHAWKS

COLUMBUS VS. CHICAGO ALL-TIME

SEASON	W-L-T/O	HOME	AWAY	GF-GA	SF-SA	PP	PK	PIM
2000-01	1-4-0-0	1-2-0-0	0-2-0-0	9-18	118-137	2-of-25	18-of-23	86-80
2001-02	1-2-2-0	1-0-1-0	0-2-1-0	10-12	124-154	6-of-26	17-of-19	121-135
2002-03	2-3-0-0	2-1-0-0	0-2-0-0	11-15	141-153	2-of-25	21-of-23	105-152
2003-04	4-2-0-0	2-1-0-0	2-1-0-0	17-19	204-188	6-of-34	21-of-25	106-120
2005-06	5-3-0	3-1-0	2-2-0	26-21	212-299	5-of-40	42-of-48	106-100
2006-07	4-4-0	2-2-0	2-2-0	27-26	220-192	11-of-43	26-of-31	116-130
2007-08	4-3-1	2-2-0	2-1-1	27-28	229-217	6-of-38	28-of-35	107-129
2008-09	3-1-2	1-0-2	2-1-0	16-16	175-164	2-of-22	19-of-26	69-59
2009-10	2-2-2	1-1-1	1-1-1	24-21	153-206	3-of-21	17-of-23	54-62
2010-11	2-3-1	0-2-1	2-1-0	17-24	202-193	5-of-28	16-of-21	54-69
2011-12	0-6-0	0-3-0	0-3-0	10-31	190-176	2-of-20	14-of-19	90-92
2012-13	0-2-2	0-1-1	0-1-1	6-9	106-126	1-of-13	9-of-9	46-52
2013-14	0-2-0	0-1-0	0-1-0	4-10	50-71	1-of-7	4-of-6	17-19
2014-15	2-0-0	1-0-0	1-0-0	7-4	46-74	0-of-3	9-of-9	22-10
2015-16	1-1-0	1-0-0	0-1-0	6-8	48-56	1-of-4	7-of-10	39-15
2016-17	1-1-0	1-0-0	0-1-0	4-5	61-58	2-of-6	6-of-7	16-14
2017-18	1-1-0	1-0-0	0-1-0	4-7	62-62	1-of-3	4-of-5	17-13
2019-19	1-1-0	0-1-0	1-0-0	6-6	68-67	0-of-5	3-of-4	8-10
TOTAL	34-41-2-8	19-18-1-5	15-23-1-3	231-280	2,409-2,593	56-of-363	281-of-343	1,179-of-1,261

Current Streak:
Last 10 Games:
Last Win:
Last Regulation Loss:
Most Lopsided Win:
Most Lopsided Loss:
Last Tie:
Last OT Game:
OT Record (W-L-T):

OT Record (W-L-T):
Most Goals Scored:
Most Goals Allowed:
Most Goals, Both Teams:
Longest Win Streak:
Longest Pts. Streak:
Longest Pointless Streak:
Longest Winless Streak:

OVERALL 1-0-0 since 2/16/19 6-4-0 2/16/19, 5-2 at CHI

2/16/19, 5-2 at CHI 10/20/18, 1-4 at CBJ 5, 3/25/10 (8-3 at CBJ) 7, 1/22/04 (0-7 at CHI) 11/23/01, 2-2 at CBJ 4/9/16, 5-4 OTW at CBJ 7-8-2

8, 3/25/10 (8-3 W at CBJ) 7, 4x (2/1/11 most recent, 4-7 L at CBJ) 11, 4x (2/1/11 most recent, 4-7 L at CBJ) 4, 2/27/04 - 12/30/05

5, 3/13/09 - 12/1/09 (3-0-0-2) 8, 10/29/11 - 2/24/13 13, 4/1/11 - 4/4/14 (0-10-0-3) AT CBJ

0-1-0 since 10/20/18 4-5-1 2/24/18, 3-2 10/20/18, 1-4 5, 3/25/10 (8-3) 6, 2/15/03 (1-7) 11/23/01, 2-2 4/9/16, 5-4 OTW 5-5-1

8, 3/25/10 (8-3 W) 7, 3x (2/1/11 most recent, 4-7 L) 11, 3x (2/1/11 most recent, 4-7 L) 4, 12/20/14 - 2/24/18 5, 4/8/01 - 1/20/03 (4-0-1-0)

5, 4/8/01 - 1/20/03 (4-0-1-0) 4, 11/10/11 - 1/26/13 9, 10/15/10 - 4/4/14 (0-7-0-2) AT CHI

1-0-0 since 2/16/19 2-7-1 2/16/19, 5-2 10/7/17, 1-5

3, 4x (2/16/19 most recent, 5-2)

7, 1/22/04 (0-7) 10/14/01, 2-2 3/1/13, 3-4 OTL 2-3-1 7, 10/23/07 (7-4 W) 7, 1/22/04 (0-7 L) 11, 10/23/07 (7-4 W) 3, 2/27/04 - 12/30/05

3, 2x, 3/13/09 - 12/1/09, most recent (2-0-0-1) 4, 2x, 10/29/11 - 2/24/13, most recent 7, 10/15/00 - 12/20/02 (0-6-1-0)

ALL-TIME RESULTS

2000-01	(1-4-0-0)	2001-02 (1-2-2-0	2002-03	(2-3-0-0)	2003-04	(4-2-0-0)	2005-06	(5-3-0)	2006-0	7 (4-4-0)
10/7	CHI 5, at CBJ 3	10/14 CBJ 2, at CHI 2 O	10/10	at CBJ 2, CHI 1	10/16	at CBJ 2, CHI 1	10/9	CBJ 3, at CHI 2	10/7	CBJ 5, at CHI 4
10/15	at CHI 2, CBJ 1	11/23 CHI 2, at CBJ 2 O	10/29	at CHI 3, CBJ 2	12/26	CBJ 4, at CHI 1	12/26 a	it CBJ 4, CHI 3 OT	11/12	at CHI 1, CBJ 0
12/3	at CHI 5, CBJ 0	1/10 at CHI 2, CBJ	12/20	at CHI 3, CBJ 1	1/22	at CHI 7, CBJ 0	12/30	CBJ 3, at CHI 2	12/16	CHI 6, at CBJ 4
1/12	CHI 3, at CBJ 1	1/12 at CBJ 5, CHI 4	1/20	at CBJ 5, CHI 1	1/24	at CBJ 4, CHI 3	3/7	CHI 3, at CBJ 1	12/31	at CBJ 3, CHI 1
4/8 a	at CBJ 4, CHI 3 OT	4/14 at CHI 2, CBJ (2/15	CHI 7, at CBJ 1	2/25	CHI 4, at CBJ 3	3/15	at CHI 3, CBJ 2	1/16	CBJ 5, at CHI 4 OT
					2/27	CBJ 4, at CHI 3	4/1	at CBJ 5, CHI 2	2/11	CHI 5, at CBJ 4
							4/15	at CBJ 5, CHI 2	3/20	at CBJ 5, CHI 2
							4/16	at CHI 4, CBJ 3	3/30	at CHI 3, CBJ 1
2007-08	(4-3-1)	2008-09 (3-1-2	2009-10	(2-2-2)	2010-11	(2-3-1)	2011-12	(0-6-0)	2012-13	(0-2-2)
10/23	CBJ 7, at CHI 4	11/1 CHI 4, at CBJ 3 SC		it CHI 4, CBJ 3 SO	10/15	CHI 5, at CBJ 2	10/29	at CHI 5, CBJ 2	1/26	CHI 3, at CBJ 2
11/7	at CHI 5, CBJ 2	12/14 at CHI 3, CBJ		at CHI 3, CBJ 0	10/23	CBJ 3, at CHI 2	11/10	CHI 6, at CBJ 3	2/24	at CHI 1, CBJ 0
11/14	at CBJ 4, CHI 2	3/13 CBJ 5, at CHI 3		CHI 6, at CBJ 5	12/26	at CHI 4, CBJ 1	12/26	at CHI 4, CBJ 1	3/1	at CHI 4, CBJ 3 OT
1/24	CBJ 1, at CHI 0	3/18 at CBJ 4, CHI 3 O	2/14	CHI 5, at CBJ 4 SO	2/1	CHI 7, at CBJ 4	1/10	at CHI 5, CBJ 2		CHI 2, at CBJ 1 SO
2/13	CHI 7, at CBJ 2	4/5 CHI 1, at CBJ 0 O	3/25	at CBJ 8, CHI 3	2/18	CBJ 4, at CHI 3	2/18	CHI 6, at CBJ 1		•
3/14	CHI 6, at CBJ 3	4/8 CBJ 4, at CHI 3 SC	3/28	CBJ 4, at CHI 2	4/1	CHI 4, at CBJ 3 SO	3/20	CHI 5, at CBJ 1		
3/26	at CBJ 4, CHI 0									
3/30 a	at CHI 5, CBJ 4 SO									
2013-14	(0-2-0)	2014-15 (2-0-0	2015-16	(1-1-0)	2016-17	(1-1-0)	2017-18	(1-1-0)	2018-19	(1-1-0)
3/6	at CHI 6, CBJ 1	12/20 at CBJ 3, CHI 2 SC		at CHI 4, CBJ 1	10/21	at CBJ 3, CHI 2	10/7	at CHI 5, CBJ 1	10/20	CHI 4, at CBJ 1
4/4	CHI 4, at CBJ 3	3/27 CBJ 5, at CHI 2		it CBJ 5, CHI 4 OT	3/31	at CHI 3, CBJ 1	2/24	at CBJ 3, CHI 2	2/16	CBJ 5, at CHI 2

SHUTOUTS

CBJ 2 1/24/08, Leclaire 30 saves (1-0 at CHI); 3/26/08, Norrena 17 saves (4-0 at CBJ)

12/3/00, Thibault 29 saves (0-5 at CHI); 4/14/02, Thibault 28 saves (0-2 at CHI); 1/22/04, Anderson 30 saves (0-7 at CHI); 11/12/06, Boucher 28 saves (0-1 at CHI); 4/5/09, Khabibulin 20 saves (0-1 OT at CBJ); 1/14/10, Huet 24 saves (0-3 at CHI); 2/24/13, Crawford 28 saves (0-1 at CHI)

HAT TRICKS

CHI

CBJ 1 3/27/15, Atkinson against Crawford (2) and 1 EN (5-2 W at CHI)

CHI 1 1/10/12, Stalberg against Sanford (3) (2-5 L at CHI)

PENALTY SHOTS

CBJ 5 10/15/00, Vyborny goal against Tallas (1-2 L at CHI); 3/15/06, Fritsche unsuccessful against Khabibulin (2-3 L at CHI);

12/31/06, Nash unsuccessful against Khabibulin (3-1 W at CBJ); 4/8/09, Nash unsuccessful against Khabibulin (4-3 SOW at CHI);

3/25/10, Voracek goal against Huet (8-3 W at CBJ)

CHI 2 3/30/07, Keith unsuccessful against Boucher (1-3 L at CHI); 12/26/10, Skille unsuccessful against Garon (1-4 L at CHI)

COLORADO AVALANCHE



COLORADO AVALANCHE

Pepsi Center / 1000 Chopper Cir. / Denver, CO 80204 coloradoavalanche.com / p: 303.405.1100 / @Avalanche



DIRECTORY

First Season: 1979-80

(Relocated from Quebec City in 1995)

Home Ice: Pepsi Center

Capacity: 17,809 (opened in 1999)

Playoff Appearances: 24 (most recent, 2018-19)

Stanley Cup Titles: 2 (1996 and 2001) **EVP and General Manager:** Joe Sakic

Head Coach: Jared Bednar

Assistant Coaches: Ray Bennett, Nolan Pratt Public Relations Contact: Jean Martineau

TV Play-by-Play: Marc Moser TV Color Analyst: Peter McNab Radio Play-by-Play: Conor McGahey

ATTN

0

0

1

2019-20 SCHEDULE

DATE HOME/AWAY START (ET) Nov. 9, 2019 at COL 9:00 PM Feb. 8, 2020 at CBJ 7:00 PM

2018-19 SEASON

Record: 38-30-14, 90 pts. Home: 21-14-6, 48 pts. Away: 17-16-8, 42 pts.

Playoffs: Lost 4-3 (SJS) in West Semifinals

LEADERS

Points: Nathan MacKinnon, 99 Goals: Nathan MacKinnon, 41 Assists: Nathan MacKinnon, 58 +/-: Nathan MacKinnon, 20 **Def. Points:** Tyson Barrie, 59

GW GOAL

Goaltending: Philipp Grubauer, 18-9-5, 2.64 GAA

0 0 6 16.7

3 33.3

3 33.3

-4 n

2018-19 RESULTS (2-0-0)

DATE

RESULT

Oct. 9, 2018 Feb. 5, 2019		BJ 5, C0 6, at C0		11,694 15,398			•	ky / Philipp Grubauer ky / Philipp Grubauer				Panari derso							
GOALS BY PERIOD	1ST	2ND	3RD	ОТ	TOTAL			SHOTS BY PERIOD	1ST	2N[)	3RD		ОТ	TOTA	۱L			
Columbus	4	1	6	-	11			Columbus	23	20	0	29		-	7	72			
Colorado	2	3	0	-	5			Colorado	20	2.	3	14		-	5	57			
POWER PLAY	GOALS	;	ATTEM	IPTS	РСТ			PENALTY KILLING	KILLS	;	A	TTEN	NPTS		PC	т			
Columbus	2		8		25.0			Columbus	7			8			87	.5			
Colorado	1		8		12.5			Colorado	6			8			75	.0			
SKATERS																			
COLUMBUS	GP G	Α	P +/-	PIM PP	SH GW	EN	S %	COLORADO	GP G	Α	Ρ	+/-	PIM	PP	SH	GW	EN	S	%
Alexander Wennberg	2 1	3	4 4	2 1	0 0	0	1 100.0	Erik Johnson	2 1	2	3	2	0	0	0	0	0	4	25.0
Pierre-Luc Dubois	2 3	0	3 1	4 1	0 0	1	5 60.0	Samuel Girard	2 1	1	2	0	0	0	0	0	0	4	25.0

4 50.0

0 10 10.0

3 66.7

W/L GOALTENDERS

GOALTENDING

2 2 0 2

Nick Foligno

Josh Anderson

Cam Atkinson

COLUMBUS GP MIN GA GAA SO W **OTL** SV% **COLORADO GP MIN** GA GAA SO SV% Sergei Bobrovsky 2 120 2.50 .912 Philipp Grubauer 2 118 .871

Nathan MacKinnon 2

2

1

0 1 -2 0 1 0 0 0

Carl Soderberg

Nikita Zadorov

COLORADO AVALANCHE

COLUMBUS VS. COLORADO ALL-TIME

SEASON	W-L-T-O	HOME	AWAY	GF-GA	SF-SA	PP	PK	PIM
2000-01	0-4-0-0	0-2-0-0	0-2-0-0	6-17	84-114	2-of-12	15-of-21	100-62
2001-02	0-4-0-0	0-2-0-0	0-2-0-0	2-16	103-113	1-of-17	8-of-11	43-75
2002-03	0-3-1-0	0-1-1-0	0-2-0-0	7-17	93-155	2-of-15	21-of-25	86-66
2003-04	1-3-0-0	1-1-0-0	0-2-0-0	8-19	154-150	4-of-25	9-of-15	66-78
2005-06	0-3-1	0-2-0	0-1-1	3-12	109-149	0-of-11	14-of-21	59-37
2006-07	1-3-0	0-2-0	1-1-0	8-11	113-115	1-of-19	11-of-14	49-49
2007-08	2-2-0	2-0-0	0-2-0	11-13	99-105	1-of-12	13-of-16	70-54
2008-09	4-0-0	2-0-0	2-0-0	17-6	104-113	2-of-10	14-of-17	66-44
2009-10	0-4-0	0-2-0	0-2-0	7-16	110-113	3-of-15	11-of-14	44-44
2010-11	1-2-1	1-1-0	0-1-1	9-15	128-124	1-of-10	11-of-13	60-56
2011-12	2-1-1	0-1-1	2-0-0	9-9	117-127	2-of-13	9-of-10	58-54
2012-13	2-1-0	1-0-0	1-1-0	6-8	97-79	2-of-12	7-of-8	51-57
2013-14	0-1-1	0-0-1	0-1-0	5-8	64-51	0-of-5	0-of-4	19-15
2014-15	1-1-0	0-1-0	1-0-0	4-7	71-62	0-of-5	8-of-10	20-8
2015-16	2-0-0	1-0-0	1-0-0	6-4	57-64	1-of-8	8-of-9	21-21
2016-17	1-0-1	0-0-1	1-0-0	5-5	79-47	0-of-5	3-of-4	15-17
2017-18	1-1-0	1-0-0	0-1-0	5-6	78-59	1-of-8	4-of-6	14-18
2018-19	2-0-0	1-0-0	1-0-0	11-5	72-57	2-of-8	7-of-8	16-16
TOTAL	20-33-1-5	10-15-1-3	10-18-0-2	129-194	1,732-1,797	25-of-210	173-of-226	862-771

Current Streak: Last 10 Games: Last Win: **Last Regulation Loss: Most Lopsided Win:** Most Lopsided Loss: Last Tie: **Last OT Game:** OT Record (W-L-T): **Most Goals Scored: Most Goals Allowed: Most Goals, Both Teams:** Longest Win Streak: Longest Pts. Streak:

Longest Pointless Streak: Longest Winless Streak:

OVERALL 3-0-0 since 3/8/18 7-2-1 2/5/19, 6-3 at COL 1/4/18, 0-2 at COL 5, 1/2/09 (6-1 at COL) 6, 1/6/04 (0-6 at COL) 1/28/03, 2-2 at CBJ 3/8/18, 5-4 OTW at CBJ 4-5-1 6, 1/6/04 (0-6 L at COL)

9, 6x (2/5/19 most recent, 6-3 W at COL) 9, 3x (3/8/18 most recent, 5-4 OTW) 4, 10/30/08 - 2/10/09 4, 2x, 10/24/15 - 12/1/16, most recent (3-0-0-1) 4, 2x, 1/16/16 - current, most recent (3-0-0-1) 10, 10/14/00 - 1/23/03

14, 10/14/00 - 1/6/04 (0-13-1-0)

AT CBJ 3-0-1 since 1/16/16

5-2-3 10/9/18, 5-2 3/7/15, 0-4 3, 3x (10/9/18, 5-2) 5, 3x (2/24/12 most recent, 0-5)

1/28/03, 2-2 3/8/18, 5-4 OTW

3-3-1 6, 2x (2/5/19 most recent, 6-3 W at COL) 5, 4x (10/9/18 most recent, 5-2 W) 5, 7x (2/24/12 most recent, 0-5 L)

4. 12/5/07 - 2/10/09

5, 4/2/04 - 11/17/06 6, 10/18/00 - 3/13/03 (0-5-1-0) AT COL

1-0-0 since 2/5/19 7-3-0 2/5/19, 6-3 1/4/18, 0-2 5, 1/2/09 (6-1) 6, 1/6/04 (0-6) None 4/15/13, 4-3 OTW

1-2-0 6, 2x (2/5/19 most recent, 6-3 W)

6, 1/6/04 (0-6 L) 9, 3x (2/5/19 most recent, 6-3 W)

3, 1/4/15 - 12/1/16 3, 2x, 1/4/15 - 12/1/16, most recent

8, 10/14/00 - 1/6/04 10, 10/14/00 - 3/2/06 (0-9-0-1)

ALL-TIME RESULTS

2000-01	(0-4-0-0)	2001-02	(0-4-0-0)	2002-03	(0-3-1-0)	2003-04	4 (1-3-0-0)	2005-0	6 (0-3-1)	2006-0	7 (1-3-0)
10/14	at COL 3, CBJ 1	10/20	COL 5, at CBJ 0	11/12	at COL 5, CBJ 4	12/6	at COL 5, CBJ 1	11/25	COL 5, at CBJ 0	11/1	COL 5, at CBJ 3
10/18	COL 5, at CBJ 1	12/8	COL 2, at CBJ 0	1/23	at COL 5, CBJ 0	1/6	at COL 6, CBJ 0	1/7	at COL 3, CBJ 2 SO	11/17	COL 3, at CBJ 0
11/22	at COL 5, CBJ 2	12/12	at COL 5, CBJ 1	1/28 at	t CBJ 2, COL 2 OT	2/28	at CBJ 5, COL 4 OT	2/10	COL 4, at CBJ 1	12/5	CBJ 3, at COL 0
1/10	COL 4, at CBJ 2	3/6	at COL 4, CBJ 1	3/13	COL 5, at CBJ 1	4/2	COL 4, at CBJ 2	3/2	at COL 1, CBJ 0	2/27	at COL 3, CBJ 2
2007-08	(2-2-0)	2008-09	(4-0-0)	2009-10	(0-4-0)	2010-11	(1-2-1)	2011-12	2 (2-1-1)	2012-13	3 (2-1-0)
10/13	at COL 5, CBJ 1	10/30	CBJ 4, at COL 2	12/5	COL 3, at CBJ 2	10/30	at COL 5, CBJ 1	10/12	COL 3, at CBJ 2 SO	1/24	at COL 4, CBJ 0
12/5	at CBJ 5, COL 4	1/2	CBJ 6, at COL 1	12/19	at COL 5, CBJ 2	11/12	COL 5, at CBJ 1	2/24	COL 5, at CBJ 0	3/3	at CBJ 2, COL 1 OT
12/12	at CBJ 4, COL 1	1/13	at CBJ 4, COL 3	1/2	COL 3, at CBJ 2	2/11	at CBJ 3, COL 1	3/1	CBJ 2, at COL 0	4/15	CBJ 4, at COL 3 OT
1/20	at COL 3, CBJ 1	2/10	at CBJ 3, COL 0	2/2	at COL 5, CBJ 1	3/22	at COL 5, CBJ 4 SO	4/5	CBJ 5, at COL 2		
2013-14	(0-1-1)	2014-15	(1-1-0)	2015-16	(2-0-0)	2016-17	(1-0-1)	2017-18	3 (1-1-0)	2018-19	(2-0-0)
12/31	at COL 5, CBJ 3	1/4	CBJ 4, at COL 3	10/24	CBJ 4, at COL 3	11/21	COL 3, at CBJ 2 OT	1/4	at COL 2, CBJ 0	10/9	at CBJ 5, COL 2
4/1 CC	OL 3, at CBJ 2 OT	3/7	COL 4, at CBJ 0	1/16	at CBJ 2, COL 1	12/1	CBJ 3, at COL 2	3/8	at CBJ 5, COL 4 OT	2/5	CBJ 6, at COL 3

SHUTOUTS

12/5/06, Norrena 42 saves (3-0 at COL); 2/10/09, LaCosta 31 saves (3-0 at CBJ); 3/1/12, Mason 33 saves (2-0 at COL) CBJ 3 COL 11 10/20/01, Roy 24 saves (0-5 at CBJ); 12/8/01, Roy 26 saves (0-2 at CBJ); 1/23/03, Roy 18 saves (0-5 at COL);

1/6/04, Aebischer 35 saves (0-6 at COL); 11/25/05, Aebischer 35 saves (0-5 at CBJ); 3/2/06, Aebischer 24 saves (0-1 at COL); 11/17/06, Budaj 25 saves (0-3 at CBJ); 2/24/12, Varlamov 28 saves (0-5 at CBJ); 1/24/13, Varlamov 33 saves (0-4 at COL);

3/7/15, Varlamov 44 saves (0-4 at CBJ); 1/4/18, Bernier 34 saves (0-2 at COL)

HAT TRICKS

CBJ 4/5/12, Atkinson against Varlamov (3) (5-2 W at COL)

3/13/03, Sakic against Denis (3) (1-5 L at CBJ); 10/13/07, Sakic against Leclaire (3) (1-5 L at COL) COL 2

PENALTY SHOTS

CBJ 1/2/09, Nash goal against Budaj (6-1 W at COL)

COL 3 12/12/01, Podein unsuccessful against Denis (1-5 L at COL); 1/23/03, McAmmond unsuccessful against Denis (0-5 L at COL); 2/28/04, Kariya unsuccessful against Denis (5-4 OTW at CBJ)



DALLAS STARS

American Airlines Center / 2500 Victory Ave. / Dallas, TX 75219 dallasstars.com / p: 214.387.5500 / @DallasStars



DIRECTORY

First Season: 1967-68

(Relocated from Minneapolis-St. Paul in 1993)

Home Ice: American Airlines Center **Capacity:** 18,532 (opened in 2001)

Playoff Appearances: 32 (most recent, 2018-19)

Stanley Cup Titles: 1 (1999) General Manager: Jim Nill **Head Coach:** Jim Montgomery

Assistant Coaches:

Rick Bowness, Todd Nelson, John Stevens

Public Relations Contact: Tom Holy

ATTN

Play-by-Play: Josh Bogorad Color Analyst: Daryl Reaugh

2019-20 SCHEDULE

HOME/AWAY START (ET) DATE Oct. 16, 2019 7:00 PM at CBJ Mar. 28, 2020 at DAL 8:00 PM

2018-19 SEASON

Record: 42-32-7, 93 pts. Home: 24-14-3, 51 pts. Away: 19-18-4, 42 pts.

Playoffs: Lost 4-3 (STL) in West Semifinals

LEADERS

Points: Tyler Seguin, 80 Goals: Tyler Seguin, 33 Assists: Tyler Seguin, 47 +/-: Alexander Radulov, 22 Def. Points: John Klingberg, 45

Goaltending: Ben Bishop, 27-15-2, 1.98 GAA

GWG GOAL

SV%

.929

.909

SA

28

0

2018-19 RESULTS (2-0-0)

GOALTENDING

Sergei Bobrovsky 2 120

GP MIN

GA GAA

2 1.00

COLUMBUS

RESULT

DATE

									,															
	at CB	3J 4, C	OAL 1		1	4,159)		Sergei Bobrovsky / Ben Bishop					Mar	kus I	Nutiv	aara							
	CBJ 2	2, at D	OAL 1		1	7,543	3		Ser	gei l	Bobrovs	sky / Anton Khudobin			Pier	re-Lu	ıc Dı	ıbois						
15	т	2ND		3RD)	ОТ	то	TAL				SHOTS BY PERIOD		IST	2ND)	3RD)	ОТ	TOT	ΑL			
	1	3	3	2	2	-		6				Columbus		26	22	2	14	ļ	-		62			
	0	1		1		-		2				Dallas		18	18	3	19)	-		55			
GC	OALS		ļ	ATTEN	иртѕ			РСТ				PENALTY KILLING	К	ILLS		A	TTE	иртѕ		PC	т			
	2			6	,		:	33.3				Columbus		5			6	,		83	3.3			
	1			6	i			16.7		Dallas			4			6	,		66	5.7				
GP	G	Α	P	+/-	PIM	PP	SH	GW	EN	S	%	DALLAS	GP	G	Α	Р	+/-	PIM	PP	SH	GW	EN	S	%
2	1	1	2	3	0	1	0	0	0	6	16.7	Jamie Benn	2	1	1	2	-2	7	1	0	0	0	8	12.5
2	1	1	2	2	0	0	0	0	1	2	50.0	Miro Heiskanen	2	0	2	2	-2	0	0	0	0	0	3	0.0
2	0	2	2	2	2	0	0	0	0	3	0.0	Alexander Radulov	1	1	0	1	0	2	0	0	0	0	5	20.0
2	1	0	1	2	0	0	0	1	0	6	16.7	John Klingberg	1	0	1	1	-1	0	0	0	0	0	2	0.0
2	1	0	1	0	0	1	0	0	0	8	12.5	Blake Comeau	2	0	0	0	0	2	0	0	0	0	2	0.0
	GC GP 2 2 2 2	CBJ 2 1ST	CBJ 2, at C 1ST 2ND 1 3 0 1 GOALS 2 1 1 GP G A 2 1 1 2 1 1 2 0 2 2 1 0	GOALS 2 1 1 2 2 1 1 2 2 2 0 2 2 1 0 1	CBJ 2, at DAL 1 1ST	CBJ 2, at DAL 1 1 1ST 2ND 3RD 1 3 2 0 1 1 GOALS ATTEMPTS 2 6 1 6 GP G A P +/- PIM 2 1 1 2 3 0 2 1 1 2 2 0 2 0 2 2 2 2 2 1 0 1 2 0	CBJ 2, at DAL 1 17,543 1ST 2ND 3RD OT 1 3 2 - 0 1 1 - GOALS ATTEMPTS 2 6 1 6 GP G A P +/- PIM PP 2 1 1 2 3 0 1 2 1 1 2 2 0 0 2 0 2 2 2 2 0 2 1 0 1 2 0 0	CBJ 2, at DAL 1 17,543 1ST 2ND 3RD OT TO 1 3 2 - 0 1 1 - GOALS ATTEMPTS 2 6 1 6 GP G A P +/- PIM PP SH 2 1 1 2 3 0 1 0 2 1 1 2 2 0 0 0 2 0 2 2 2 2 2 0 0 2 1 0 1 2 0 0 0	CBJ 2, at DAL 1 17,543 1ST 2ND 3RD OT TOTAL 1 3 2 - 6 0 1 1 1 - 2 GOALS ATTEMPTS PCT 2 6 33.3.3 1 6 33.3.3 1 6 16.7 GP G A P +/- PIM PP SH GW 2 1 1 2 3 0 1 0 0 2 1 1 2 2 0 0 0 0 2 0 2 2 2 2 2 0 0 0 2 1 0 1 2 0 0 0 1	CBJ 2, at DAL 1 17,543 Sergers 1ST 2ND 3RD OT TOTAL 1 3 2 - 6 0 1 1 - 2 GOALS ATTEMPTS PCT 2 6 33.3 1 6 16.7 GP G A P +/- PIM PP SH GW EN 2 1 1 2 3 0 1 0 0 0 2 1 1 2 2 0 0 0 0 1 2 0 2 2 2 2 2 0 0 0 0 2 1 0 1 2 0 0 0 1 0	CBJ 2, at DAL 1 17,543 Sergei II 1ST 2ND 3RD OT TOTAL 1 3 2 - 6 0 1 1 - 2 GOALS ATTEMPTS PCT 2 6 33.3 1 6 33.3 1 6 16.7 GP G A P +/- PIM PP SH GW EN S 2 1 1 2 3 0 1 0 0 0 6 2 1 1 2 2 0 0 0 0 0 1 2 2 0 2 2 2 2 0 0 0 0 0 3 2 1 0 1 2 0 0 0 1 0 6	CBJ 2, at DAL 1 17,543 Sergei Bobrovs 1ST 2ND 3RD OT TOTAL 1 3 2 - 6 0 1 1 - 2 GOALS ATTEMPTS PCT 2 6 33.3 1 6 16.7 GP G A P +/- PIM PP SH GW EN S % 2 1 1 2 3 0 1 0 0 0 6 16.7 2 1 1 2 2 0 0 0 0 0 1 2 50.0 2 0 2 2 2 2 2 0 0 0 0 0 3 0.0 2 1 0 1 2 0 0 0 1 0 6 16.7	CBJ 2, at DAL 1 17,543 Sergei Bobrovsky / Anton Khudobin 1ST 2ND 3RD OT TOTAL SHOTS BY PERIOD 1 3 2 - 6 Columbus 0 1 1 - 2 Dallas GOALS ATTEMPTS PCT PENALTY KILLING 2 6 33.3 Columbus 1 6 16.7 Dallas GP G A P +/- PIM PP SH GW EN S M DALLAS 2 1 1 2 3 0 1 0 0 0 6 16.7 Jamie Benn 2 1 1 2 2 0 0 0 0 0 1 2 50.0 Miro Heiskanen 2 0 2 2 2 2 2 0 0 0 0 0 3 0.0 Alexander Radulov 2 1 0 1 2 0 0 0 1 0 6 16.7 John Klingberg	CBJ 2, at DAL 1 17,543 Sergei Bobrovsky / Anton Khudobin 1ST 2ND 3RD OT TOTAL SHOTS BY PERIOD 1 3 2 - 6 Columbus 0 1 1 - 2 Dallas GOALS ATTEMPTS PCT PENALTY KILLING K 2 6 33.3 Columbus 1 6 16.7 Dallas GP G A P +/- PIM PP SH GW EN S % DALLAS GP 2 1 1 2 3 0 1 0 0 0 6 16.7 Jamie Benn 2 2 1 1 2 2 0 0 0 0 1 2 50.0 Miro Heiskanen 2 2 0 2 2 2 2 2 0 0 0 0 1 0 6 16.7 John Klingberg 1	CBJ 2, at DAL 1 17,543 Sergei Bobrovsky / Anton Khudobin 1ST 2ND 3RD OT TOTAL SHOTS BY PERIOD 1ST 1 3 2 - 6 Columbus 26 0 1 1 1 - 2 Dallas 18 GOALS ATTEMPTS PCT PENALTY KILLING KILLS 2 6 33.3 Columbus 5 1 6 16.7 Dallas 4 GP G A P +/- PIM PP SH GW EN S % DALLAS GP G 2 1 1 2 3 0 1 0 0 0 6 16.7 Jamie Benn 2 1 2 1 1 2 2 0 0 0 0 0 1 2 50.0 Miro Heiskanen 2 0 2 0 2 2 2 2 2 0 0 0 0 0 3 0.0 Alexander Radulov 1 1 2 1 0 1 2 0 0 0 1 0 6 16.7 John Klingberg 1 0	CBJ 2, at DAL 1 17,543 Sergei Bobrovsky / Anton Khudobin Pier 1ST 2ND 3RD OT TOTAL SHOTS BY PERIOD 1ST 2ND 1 3 2 - 6 Columbus 26 22 0 1 1 1 - 2 Dallas 18 18 GOALS ATTEMPTS PCT PENALTY KILLING KILLS 2 6 33.3 Columbus 5 1 6 16.7 Dallas 4 GP G A P +/- PIM PP SH GW EN S % DALLAS GP G A 2 1 1 2 3 0 1 0 0 0 6 16.7 Jamie Benn 2 1 1 2 1 1 2 2 0 0 0 0 0 1 2 50.0 Miro Heiskanen 2 0 2 2 0 2 2 2 2 2 0 0 0 0 0 3 0.0 Alexander Radulov 1 1 0 2 1 0 1 2 0 0 0 1 0 6 16.7 John Klingberg 1 0 1	CBJ 2, at DAL 1 17,543 Sergei Bobrovsky / Anton Khudobin Pierre-Lu 1ST 2ND 3RD OT TOTAL SHOTS BY PERIOD 1ST 2ND 1 3 2 - 6 Columbus 26 22 0 1 1 1 - 2 Dallas 18 18 GOALS ATTEMPTS PCT PENALTY KILLING KILLS 2 6 33.3 Columbus 5 1 6 16.7 Dallas 4 GP G A P +/- PIM PP SH GW EN S % DALLAS GP G A P 2 1 1 2 3 0 1 0 0 0 6 16.7 Jamie Benn 2 1 1 2 2 1 1 2 2 0 0 0 0 0 1 2 50.0 Miro Heiskanen 2 0 2 2 2 0 2 2 2 2 2 0 0 0 0 0 Alexander Radulov 1 1 0 1 2 1 0 1 2 0 0 0 1 0 6 16.7 John Klingberg 1 0 1 1	CBJ 2, at DAL 1 17,543 Sergei Bobrovsky / Anton Khudobin Pierre-Luc Duce 1ST 2ND 3RD OT TOTAL SHOTS BY PERIOD 1ST 2ND 3RD 1 3 2 - 6 Columbus 26 22 14 0 1 1 1 - 2 Dallas 18 18 19 19 19 19 19 19 19 19 19 19 19 19 19	CBJ 2, at DAL 1 17,543 Sergei Bobrovsky / Anton Khudobin Pierre-Luc Dubois 1ST 2ND 3RD OT TOTAL SHOTS BY PERIOD 1ST 2ND 3RD 1 3 2 - 6 Columbus 26 22 14 0 1 1 1 - 2 Dallas 18 18 19 GOALS ATTEMPTS PCT PENALTY KILLING KILLS ATTEMPTS 2 6 33.3 Columbus 5 6 1 6 16.7 Dallas 4 6 GP G A P +/- PIM PP SH GW EN S M DALLAS GP G A P +/- PIM 2 1 1 2 3 0 1 0 0 0 6 16.7 Jamie Benn 2 1 1 2 -2 7 2 1 1 2 2 0 0 0 0 0 1 2 50.0 Miro Heiskanen 2 0 2 2 -2 0 2 0 2 2 2 2 2 0 0 0 0 0 1 0 6 16.7 John Klingberg 1 0 1 1 -1 0	CBJ 2, at DAL 1 17,543 Sergei Bobrovsky / Anton Khudobin Pierre-Luc Dubois 1ST 2ND 3RD OT TOTAL SHOTS BY PERIOD 1ST 2ND 3RD OT 1 3 2 - 6 Columbus 26 22 14 - 0 1 1 1 - 2 Dallas 18 18 19 - GOALS ATTEMPTS PCT PENALTY KILLING KILLS ATTEMPTS 2 6 33.3 Columbus 5 6 1 6 16.7 Dallas 4 6 GP G A P +/- PIM PP SH GW EN S % DALLAS GP G A P +/- PIM PP 2 1 1 2 3 0 1 0 0 0 6 16.7 Jamie Benn 2 1 1 2 -2 7 1 2 1 1 2 2 0 0 0 0 0 1 2 50.0 Miro Heiskanen 2 0 2 2 -2 0 0 2 0 2 2 2 2 2 0 0 0 0 1 0 6 16.7 John Klingberg 1 0 1 1 -1 0 0	CBJ 2, at DAL 1 17,543 Sergei Bobrovsky / Anton Khudobin Pierre-Luc Dubois 1ST 2ND 3RD OT TOTAL SHOTS BY PERIOD 1ST 2ND 3RD OT TOTAL 1 3 2 - 6 Columbus 26 22 14 - 6 0 1 1 1 - 2 Dallas 18 18 19 - 5 GOALS ATTEMPTS PCT PENALTY KILLING KILLS ATTEMPTS PC 2 6 33.3 Columbus 5 6 83 1 6 16.7 Dallas 4 6 6 66 GOALS ATTEMPTS PCT PENALTY KILLING KILLS ATTEMPTS PC 2 1 1 2 3 0 1 0 0 0 6 16.7 Jamie Benn 2 1 1 2 -2 7 1 0 2 1 1 2 2 0 0 0 0 0 1 2 50.0 Miro Heiskanen 2 0 2 2 -2 0 0 0 0 2 0 2 2 2 2 2 0 0 0 0 1 0 6 16.7 John Klingberg 1 0 1 1 -1 0 0 0	CBJ 2, at DAL 1 17,543 Sergei Bobrovsky / Anton Khudobin Pierre-Luc Dubois 1ST 2ND 3RD OT TOTAL 1 3 2 - 6 Columbus 26 22 14 - 62 0 1 1 1 - 2 Dallas 18 18 19 - 55 GOALS ATTEMPTS PCT 2 6 33.3 Columbus 5 6 83.3 1 6 16.7 Dallas 4 6 66.7 GP G A P +/- PIM PP SH GW EN S % DALLAS GP G A P +/- PIM PP SH GW 2 1 1 2 3 0 1 0 0 0 6 16.7 Jamie Benn 2 1 1 2 -2 7 1 0 0 2 1 1 2 2 0 0 0 0 1 2 50.0 Miro Heiskanen 2 0 2 2 -2 0 0 0 0 0 0 0 0 0 0 0 0 0 0	CBJ 2, at DAL 1 17,543 Sergei Bobrovsky / Anton Khudobin Pierre-Luc Dubois 1ST 2ND 3RD OT TOTAL 1 3 2 - 6 Columbus 26 22 14 - 62 0 1 1 - 2 Dallas 18 18 19 - 55 GOALS ATTEMPTS PCT PENALTY KILLING KILLS ATTEMPTS PCT 2 6 33.3 Columbus 5 6 83.3 1 6 16.7 Dallas 4 6 66.7 GP G A P +/- PIM PP SH GW EN S M DALLAS GP G A P +/- PIM PP SH GW EN S M DALLAS GP G A P -/- PIM PP SH GW EN S M DALLAS GP G A P -/- PIM PP SH GW EN S M DALLAS GP G A P -/- PIM PP SH GW EN S M DALLAS GP G A P -/- PIM PP SH GW EN S M DALLAS GP G A P -/- PIM PP SH GW EN S M DALLAS GP G A P -/- PIM PP SH GW EN S M DALLAS GP G A P -/- PIM PP SH GW EN S M DALLAS GP G A P -/- PIM PP SH GW EN S M DALLAS GP G A P -/- PIM PP SH GW EN S M DALLAS GP G A P -/- PIM PP SH GW EN S M DALLAS GP G A P -/- PIM PP SH GW EN S M DALLAS GP G A P -/- PI	CBJ 2, at DAL 1 17,543 Sergei Bobrovsky / Anton Khudobin Pierre-Luc Dubois

DALLAS

Ben Bishop

Anton Khudobin

GP MIN

1 58

1 56

GA GAA

2

2.06

3.19

SO

0

W/L GOALTENDERS

SV%

.964

DALLAS STARS

COLUMBUS VS. DALLAS ALL-TIME

SEASON	W-L-T/O	HOME	AWAY	GF-GA	SF-SA	PP	PK	PIM
2000-01	1-3-0-0	1-1-0-0	0-2-0-0	5-13	88-106	2-of-9	13-of-16	41-29
2001-02	0-4-0-0	0-2-0-0	0-2-0-0	8-16	102-116	2-of-11	11-of-14	49-43
2002-03	1-2-0-1	1-1-0-0	0-1-0-1	8-11	87-144	3-of-16	20-of-20	65-68
2003-04	0-4-0-0	0-2-0-0	0-2-0-0	7-12	86-117	3-of-18	10-of-11	40-62
2005-06	1-3-0	1-1-0	0-2-0	13-18	92-126	4-of-24	20-of-27	54-50
2006-07	3-1-0	1-1-0	2-0-0	7-7	105-101	0-of-13	18-of-22	50-32
2007-08	1-1-2	0-0-2	1-1-0	8-8	121-111	4-of-19	17-of-17	55-58
2008-09	1-1-2	0-1-1	1-0-1	15-18	136-101	3-of-17	14-of-17	95-65
2009-10	3-1-0	2-0-0	1-1-0	9-5	129-103	4-of-16	16-of-16	58-69
2010-11	2-2-0	1-1-0	1-1-0	5-8	127-101	1-of-12	18-of-21	78-50
2011-12	1-3-0	0-2-0	1-1-0	10-12	112-123	4-of-15	11-of-12	33-39
2012-13	2-0-1	1-0-1	1-0-0	9-7	82-96	2-of-12	6-of-8	32-40
2013-14	2-0-0	1-0-0	1-0-0	7-3	45-67	2-of-5	5-of-7	16-12
2014-15	1-1-0	0-1-0	1-0-0	6-6	55-61	2-of-9	6-of-6	24-24
2015-16	1-1-0	1-0-0	0-1-0	7-8	68-77	1-of-4	6-of-6	29-25
2016-17	2-0-0	1-0-0	1-0-0	6-2	54-70	1-of-4	9-of-9	28-18
2017-18	2-0-0	1-0-0	1-0-0	3-2	52-58	0-of-3	4-of-4	10-8
2018-19	2-0-0	1-0-0	1-0-0	6-2	62-55	2-of-6	5-of-6	19-19
TOTAL	26-27-0-6	13-13-0-4	13-14-0-2	139-158	1,603-1,733	40-of-213	209-of-239	776-711

Current Streak: Last 10 Games: Last Win:

Last Regulation Loss: Most Lopsided Win: Most Lopsided Loss:

Most Lopsided Loss:
Last Tie:
Last OT Game:
OT Record (W-L-T):
Most Goals Scored:
Most Goals Allowed:
Most Goals, Both Teams:
Longest Win Streak:
Longest Pts. Streak:

Longest Pointless Streak: Longest Winless Streak: **OVERALL**

7-0-0 since 12/29/15

8-2-0

11/12/18, 2-1 at DAL 12/15/15, 1-5 at DAL

3, 5x (11/6/18 most recent, 4-1 at CBJ) 4, 3x (12/15/15 most recent, 1-5 at DAL)

None

1/18/18, 2-1 SOW at CBJ

7-6-0

6, 12/29/15 (6-3 W at CBJ) 7, 1/31/09 (3-7 L at CBJ) 11, 12/18/08 (5-6 SOL at DAL) 7, 12/29/15 - current

7, 12/29/15 - current (7-0-0-0) 9, 1/22/03 - 4/11/06

10, 11/17/02 - 4/11/06 (0-9-0-1)

AT CBJ

4-0-0 since 12/29/15 6-3-1

11/6/18, 4-1 10/14/14, 2-4

3, 2x (11/6/18 most recent, 4-1)

4, 1/31/09 (3-7) None 1/18/18, 2-1 SOW

5-4-0

6, 12/29/15 (6-3 W) 7, 1/31/09 (3-7 L) 10, 1/31/09 (3-7 L) 4, 12/29/15 - current

4, 2x, 12/29/15 - current, most recent (4-0-0-0)

4, 3/11/03 - 12/21/05

4, 2x, 10/17/07 - 2/16/09, most recent (0-1-0-3)

AT DAL

3-0-0 since 10/22/16 7-3-0 11/12/18, 2-1

12/15/15, 1-5 3, 3x (10/22/16 most recent, 3-0) 4, 2x, (12/15/15 most recent, 1-5)

None

12/18/08, 5-6 SOL

2-2-0

5, 2x (12/18/08 most recent, 5-6 SOL) 6, 2x (12/18/08 most recent, 5-6 SOL)

11, 12/18/08 (5-6 SOL) 4, 12/29/11 - 1/6/15

4, 2x, 12/29/11 - 1/6/15, most recent (4-0-0-0)

5, 1/22/03 - 4/11/06

10, 11/1/00 - 4/11/06 (0-9-0-1)

ALL-TIME RESULTS

2000-0)1 (1-3-0-0)	2001-02 (0-4-0-0)	2002-03 (1-2-0-1) 2003-04 (0-4-0-0)	2005-06 (1-3-0)	2006-07 (3-1-0)
11/1	at DAL 4, CBJ 0	12/22 DAL 4, at CBJ 2	11/1 at CBJ 4, DAL	2 10/25 DAL 3, at CBJ 2	11/18 at DAL 6, CBJ 3	12/12 CBJ 3, at DAL 1
11/14	at CBJ 3, DAL 2	1/21 DAL 5, at CBJ 3	11/17 at DAL 3, CBJ 2 O	Γ 12/27 DAL 4, at CBJ 3	12/21 DAL 5, at CBJ 3	3/2 CBJ 3, at DAL 2 SO
11/24	at DAL 3, CBJ 0	1/28 at DAL 4, CBJ 2	1/22 at DAL 4, CBJ	2 2/4 at DAL 1, CBJ 0	4/11 at DAL 3, CBJ 2	3/9 DAL 3, at CBJ 0
11/25	DAL 4, at CBJ 2	4/1 at DAL 3, CBJ 1	3/11 DAL 2, at CBJ	0 3/3 at DAL 4, CBJ 2	4/18 at CBJ 5, DAL 4 OT	4/5 at CBJ 2, DAL 1 OT
2007-0)8 (1-1-2)	2008-09 (1-1-2)	2009-10 (3-1-0) 2010-11 (2-2-0)	2011-12 (1-3-0)	2012-13 (2-0-1)
10/17	DAL 3, at CBJ 2 SO	10/10 CBJ 5, at DAL 4 OT	11/19 CBJ 4, at DAL	1 12/6 at CBJ 3, DAL 2 SO	10/15 at DAL 4, CBJ 2	1/28 at CBJ 2, DAL 1
12/3	DAL 2, at CBJ 1 SO	12/18 at DAL 6, CBJ 5 SO	12/23 at DAL 3, CBJ	1 12/18 DAL 2, at CBJ 1	10/18 DAL 3, at CBJ 2	2/26 DAL 5, at CBJ 4 OT
1/19	at DAL 3, CBJ 1	1/31 DAL 7, at CBJ 3	1/10 at CBJ 2, DAL) 2/13 CBJ 2, at DAL 1	12/29 CBJ 4, at DAL 1	4/25 CBJ 3, at DAL 1
1/22	CBJ 4, at DAL 2	2/16 DAL 3, at CBJ 2 SO	2/4 at CBJ 2, DAL	1 4/5 at DAL 3, CBJ 0	2/9 DAL 4, at CBJ 2	
2013-1	4 (2-0-0)	2014-15 (1-1-0)	2015-16 (1-1-0) 2016-17 (2-0-0)	2017-18 (2-0-0)	2018-19 (2-0-0)
3/4	at CBJ 4, DAL 2	10/14 DAL 4, at CBJ 2	12/15 at DAL 5, CBJ	1 10/22 CBJ 3, at DAL 0	1/2 CBJ 2, at DAL 1	11/6 at CBJ 4. DAL 1
4/9	CBJ 3, at DAL 1	1/6 CBJ 4, at DAL 2	12/29 at CBJ 6, DAL	3 11/1 at CBJ 3, DAL 2 OT	1/18 at CBJ 2, DAL 1 SO	11/12 CBJ 2, at DAL 1

SHUTOUTS

CBJ 2 1/10/10, Garon 26 saves (2-0 at CBJ); 10/22/16, Bobrovsky 32 saves (3-0 at DAL)

DAL 6 11/1/00, Belfour 14 saves (0-4 at DAL); 11/24/00, Belfour 23 saves (0-3 at DAL); 3/11/03, Tugnutt 25 saves (0-2 at CBJ);

2/4/04, Turco 18 saves (0-1 at DAL); 3/9/07, Turco 30 saves (0-3 at CBJ); 4/5/11, Lehtonen 23 saves (0-3 at DAL)

HAT TRICKS
CBJ 0

CBJ 0 None

DAL 3 3/3/04, Guerin against Denis (3) (2-4 L at DAL); 12/18/08, Eriksson against Leclaire (3) (5-6 SOL at DAL);

10/14/14, Seguin against Bobrovsky (2) and 1 EN (2-4 L at CBJ)

PENALTY SHOTS

CBJ 1 10/22/16, Atkinson unsuccessful against Lehtonen (3-0 W at DAL)

DAL 0 None



DETROIT RED WINGS

Little Caesars Arena / 2645 Woodward Ave. / Detroit, MI 48201 detroitredwings.com / p: 313.471.7000 / @DetroitRedWings



DIRECTORY

First Season: 1926-27

Home Ice: Little Caesars Arena **Capacity:** 19,515 (opened in 2017)

Playoff Appearances: 64 (most recent, 2015-16) Stanley Cup Titles: 11 (most recent, 2008) EVP and General Manager: Steve Yzerman

Head Coach: Jeff Blashill **Assistant Coaches:**

Dan Bylsma, Doug Houda, Adam Nightingale

Public Relations Contact: Todd Beam

TV Play-by-Play: Ken Daniels

TV Color Analyst: Mickey Redmond

Radio Play-by-Play: Ken Kal Radio Color Analyst: Paul Woods

ATTN

2019-20 SCHEDULE

DATE	HOME/AWAY	START (ET)
Nov. 21, 2019	at CBJ	7:00 PM
Dec. 17, 2019	at DET	7:30 PM
Feb. 7, 2020	at CBJ	7:00 PM

2018-19 SEASON

Record: 32-40-10, 74 pts. **Home:** 17-19-5, 39 pts. **Away:** 15-21-5, 35 pts. **Playoffs:** Did not qualify

LEADERS

Points: Dylan Larkin, 73 **Goals:** Dylan Larkin, 32 **Assists:** Dylan Larkin, 41 +/-: Tyler Bertuzzi, 11

Def. Points: Niklas Kronwall, 27

GW GOAL

Goaltending: Jimmy Howard, 23-22-5, 3.07 GAA

2018-19 RESULTS (2-1-0)

GP MIN

GA GAA

3.42

3.99

0

0

RESULT

DATE

						_																			
Oct. 4, 2018		CBJ 3	8, at [DET 2	2 (OT)	,			Joo	nas	Korpisa	alo / Jimmy Howard			Art	emi	Panar	in							
Oct. 30, 2018		DET.	5, at	CBJ 3	3	1	4,288			Jim	my	Howard	d / Sergei Bobrovsky			Tyl	er Be	ertuzzi							
Nov. 26, 2018		CBJ 7	', at [DET 5	5	1	7,510)		Ser	gei B	Bobrov:	sky / Jonathan Bernier			Pie	rre-L	uc Du	bois						
GOALS BY PERIOD	19	ST	2N[)	3RD)	OT	TO	TAL				SHOTS BY PERIOD		1ST	2NI	D	3RD		OT	TOT	AL			
Columbus		4		3	5	j	1		13				Columbus		38	2	8	41		1	1	80			
Detroit		3		5	4	1	0		12				Detroit		25	3	5	21		3		84			
POWER PLAY	G	DALS			ATTEN	иртѕ			РСТ				PENALTY KILLING	K	ILLS		,	ATTEN	/IPTS		P	т			
Columbus		2											Columbus	-	5		-	8			62				
Detroit		3	15 13.3 8 37.5					Detroit		13			15			86									
Detroit		5			O	'		•	57.5				Detroit		13				,		00). <i>1</i>			
SKATERS																									
SKAIEKS																									
COLUMBUS	GP	G	Α	Ρ	+/-	PIM	PP	SH	GW	EN	S	%	DETROIT	GP	G	Α	Р	+/-	PIM	PP	SH	GW	EN	S	%
Pierre-Luc Dubois	3	3	2	5	2	2	0	0	1	0	8	37.5	Dylan Larkin	3	2	4	6	3	4	0	1	0	1	15 13	3.3
Artemi Panarin	3	2	3	5	2	2	1	0	1	0	10	20.0	Anthony Mantha	3	3	1	4	1	0	0	0	0	0	13 23	3.1
Josh Anderson	3	3	1	4	0	2	0	0	0	0	14	21.4	Dennis Cholowski	3	2	2	4	-3	4	1	0	0	0	3 66	5.7
Markus Nutivaara	3	2	1	3	2	0	0	0	0	0	5	40.0	Gustav Nyquist	3	1	3	4	0	0	0	0	0	0	7 14	1.3
Ryan Murray	3	0	3	3	5	0	0	0	0	0	3	0.0	Tyler Bertuzzi	3	2	0	2	-1	2	1	0	1	0	4 50	0.0
GOALTENE	NIC	G																							
		_																							

W/L GOALTENDERS

COLUMBUS

Sergei Bobrovsky 2 105

Joonas Korpisalo 2 75

SV%

.893

.815

DETROIT

Jimmy Howard

Jonathan Bernier 1 39

GP MIN

3 142

GA GAA

9

3

3.80

4.58

SO

0

0 0

OTL

SA

92

SV%

.902

.800

OTL

0

56

DETROIT RED WINGS

COLUMBUS VS. DETROIT ALL-TIME

SEASON	W-L-T-O	HOME	AWAY	GF-GA	SF-SA	PP	PK	PIM
2000-01	1-2-0-2	1-0-0-2	0-2-0-0	8-14	133-177	4-of-21	19-of-22	58-60
2001-02	1-2-0-2	0-0-0-2	1-2-0-0	9-15	135-157	1-of-19	13-of-17	48-67
2002-03	0-4-1-0	0-2-1-0	0-2-0-0	13-19	147-155	1-of-28	17-of-19	75-73
2003-04	2-4-0-0	1-2-0-0	1-2-0-0	13-17	163-193	2-of-25	17-of-19	54-74
2005-06	1-5-2	0-4-0	1-1-2	18-37	203-305	3-of-39	35-of-44	105-80
2006-07	3-5-0	2-2-0	1-3-0	14-28	219-260	6-of-51	36-of-40	86-108
2007-08	3-4-1	2-1-1	1-3-0	20-24	181-250	8-of-41	28-of-40	94-98
2008-09	3-3-0	2-1-0	1-2-0	17-18	138-208	2-of-22	20-of-26	71-65
2009-10	1-4-1	1-1-1	0-3-0	8-18	163-212	1-of-16	19-of-25	88-60
2010-11	2-3-1	1-2-0	1-1-1	13-16	187-197	3-of-28	20-of-22	51-59
2011-12	2-3-1	2-1-0	0-2-1	16-22	172-190	4-of-26	19-of-28	77-76
2012-13	4-0-1	2-0-1	2-0-0	15-9	130-159	5-of-24	24-of-25	83-81
2013-14	2-1-0	2-0-0	0-1-0	9-5	102-105	3-of-10	9-of-10	24-22
2014-15	2-1-0	0-1-0	2-0-0	3-6	83-112	1-of-9	9-of-12	34-29
2015-16	1-1-1	1-1-0	0-0-1	7-7	89-85	3-of-11	8-of-9	27-27
2016-17	3-0-0	1-0-0	2-0-0	9-4	91-95	0-of-4	6-of-9	32-22
2017-18	3-0-0	2-0-0	1-0-0	9-7	109-84	3-of-9	3-of-5	10-18
2018-19	2-1-0	0-1-0	2-0-0	13-12	108-84	2-of-15	5-of-8	16-30
TOTAL	36-43-1-12	20-19-1-7	16-24-0-5	214-278	2,553-3,028	52-of-398	307-380	1,033-1,049

Current Streak: Last 10 Games: Last Win: **Last Regulation Loss:** Most Lopsided Win: **Most Lopsided Loss:** Last Tie: **Last OT Game:** OT Record (W-L-T): **Most Goals Scored: Most Goals Allowed: Most Goals, Both Teams: Longest Win Streak:** Longest Pts. Streak:

Longest Pointless Streak:

Longest Winless Streak:

OVERALL 1-0-0 since 11/26/18 8-2-0 11/26/18, 7-5 at DET 10/30/18, 3-5 at CBJ 6, 3/7/09 (8-2 at DET) 8, 11/11/09 (1-9 at CBJ) 4/4/03, 5-5 at CBJ 12-12-1

10/4/18, 3-2 OTW at DET 8, 3/7/09 (8-2 W at DET) 9, 11/11/09 (1-9 L at CBJ) 12, 11/26/18 (7-4 W at DET) 7, 12/9/16 - 10/4/18 7, 12/9/16 - 10/4/18 (7-0-0-0) 5, 3/19/08 - 1/6/09 8, 3/21/02 - 11/19/03 (0-6-1-1) AT CBJ

0-1-0 since 10/30/18 7-3-0 4/3/18, 5-4 OT 10/30/18, 3-5 3, 4x (3/11/14 most recent, 4-1) 8, 11/11/09 (1-9) 4/4/03, 5-5 4/3/18, 5-4 OTW 5-7-1 5, 3x (4/3/18 most recent, 5-4 OTW) 9, 11/11/09 (1-9 L) 11, 12/28/06 (4-7 L) 4, 2/2/13 - 3/25/14 6, 3/28/12 - 3/25/14 (5-0-0-1) 6, 3/11/04 - 4/8/06

6, 3/11/04 - 4/8/06 (0-6-0-0)

7-0-1 since 12/16/14 8-1-1 11/26/18, 7-5 10/15/13, 1-2 6, 3/7/09 (8-2) 5, 2x (3/26/12 most recent, 2-7) None 10/4/18, 3-2 OTW 7-5-0 8, 3/7/09 (8-2 W) 7, 3/26/12 (2-7 L) 12, 11/26/18 (7-5 W) 5, 12/9/16 - current 8, 12/16/14 - current (7-0-0-1) 4, 4x, 12/26/09 - 11/28/10, most recent 5, 12/26/09 - 1/15/11 (0-4-0-1)

AT DET

ALL-TIME RESULTS

10/28	1 (1-2-0-2) DET 2, at CBJ 1 OT at DET 4, CBJ 1 DET 3, at CBJ 2 OT at DET 4, CBJ 2 at CBJ 2, DET 1	2001-02 (1-2-0-2) 10/16 at DET 4, CBJ 3 11/21 DET 1, at CBJ 0 OT 12/27 at DET 5, CBJ 1 2/8 CBJ 3, at DET 2 3/21 DET 3, at CBJ 2 OT	12/14 at DET 6, CBJ 4 12/23 DET 1, at CBJ 0 12/26 at DET 4, CBJ 2 3/3 DET 3, at CBJ 2	10/22 at D 11/19 at D 11/20 at C 3/11 DET 3/31 DET	DET 4, CBJ 1 DET 5, CBJ 1 CBJ 3, DET 0 F 4, at CBJ 2 F 3, at CBJ 2 4, at DET 1	2005-06 (1-5-2) 10/22 DET 6, at CBJ 0 10/24 DET 6, at CBJ 2 12/20 at DET 4, CBJ 3 SO 12/31 DET 4, at DET 5, CBJ 2 1/18 DET 4, at CBJ 0 3/25 CBJ 5, at DET 4 SO 4/7 at DET 6, CBJ 5 SO 4/8 DET 4, at CBJ 2	2006-07 (3-5-0) 11/4 at DET 4, CBJ 1 12/18 at CBJ 4, DET 3 12/20 at DET 5, CBJ 0 12/28 DET 7, at CBJ 4 1/19 at CBJ 3, DET 1 3/22 CBJ 2, at DET 1 SO 4/1 DET 4, at CBJ 1 4/3 at DET 3, CBJ 0
2007-08 11/9 11/18 11/24 2/15 3/16 3/19 3/22 4/3	at DET 4, CBJ 1 DET 5, at CBJ 4 SO at CBJ 3, DET 2 SO CBJ 5, at DET 1 at CBJ 4, DET 3 at DET 3, CBJ 1 DET 4, at CBJ 1 at DET 3, CBJ 1	2008-09 (3-3-0) 11/28 at DET 5, CBJ 3 1/6 at DET 3, CBJ 0 1/27 at CBJ 3, DET 2 OT 2/13 at CBJ 3, DET 2 3/7 CBJ 8, at DET 2 3/15 DET 4, at CBJ 0	11/11 DET 9, at CBJ 1 12/26 at DET 2, CBJ 1 12/28 at CBJ 1, DET 0 OT 4/1 at DET 3, CBJ 2 4/7 at DET 4, CBJ 3	11/26 DET 11/28 at D 1/14 at CBJ 3 1/15 at DET 2/4 CBJ	T 2, at CBJ 1 DET 4, CBJ 2 3, DET 2 SO 6, CBJ 5 OT 3, at DET 0	2011-12 (2-3-1) 10/21 at DET 5, CBJ 2 10/25 at CBJ 4, DET 1 1/21 at DET 3, CBJ 2 SO 2/28 DET 5, at CBJ 2 3/26 at DET 7, CBJ 2 3/28 at CBJ 4, DET 2	2012-13 (4-0-1) 1/21 DET 4, at CBJ 3 SO 2/2 at CBJ 4, DET 2 2/21 CBJ 3, at DET 2 3/9 at CBJ 3, DET 0 3/10 CBJ 3, at DET 2 SO
2013-14 10/15 3/11 3/25	(2-1-0) at DET 2, CBJ 1 at CBJ 4, DET 1 at CBJ 4, DET 2	2014-15 (2-1-0) 11/18 DET 5, at CBJ 0 12/16 CBJ 1, at DET 0 SO 3/12 CBJ 3, at DET 1	2015-16 (1-1-1) 2/23 at DET 2, CBJ 1 SO 3/8 at CBJ 5, DET 3 3/17 DET 3, at CBJ 1	2/7 CBJ 3, at	4, at DET 1 t DET 2 OT	2017-18 (3-0-0) 11/11 CBJ 2, at DET 1 SO 3/9 at CBJ 3, DET 2 4/3 at CBJ 5, DET 4 OT	2018-19 (2-1-0) 10/4 CBJ 3, at DET 2 OT 10/30 DET 5, at CBJ 3 11/26 CBJ 7, at DET 5

SHUTOUTS

CBJ	6	11/20/03, Denis 25 saves (3-0 at CBJ); 12/28/09, Mason 34 saves (1-0 OT at CBJ); 4/9/10, Mason 45 saves (0-1 SO at CBJ);
		2/4/11, Mason 34 saves (3-0 at DET); 3/9/13, Bobrovsky 30 saves (3-0 at CBJ); 12/16/14, Bobrovsky 30 Saves (1-0 SO at DET)
DET	12	11/21/01, Legace 38 saves (0-1 OT at CBJ); 12/23/02, Joseph 33 saves (0-1 at CBJ); 10/22/05, Legace 17 saves (0-6 at CBJ);
		1/18/06, Osgood 26 saves (0-4 at CBJ); 12/20/06, Hasek 27 saves (0-5 at DET); 4/3/07, Hasek 35 saves (0-3 at DET);
		1/6/09, Conklin 23 saves (0-3 at DET); 3/15/09, Osgood 23 saves (0-4 at CBJ); 4/9/10, Howard 22 saves (0-1 SO at CBJ);
		3/17/11, MacDonald 37 saves (0-2 at CBJ); 11/18/14, Howard 28 Saves (0-5 at CBJ); 12/16/14, Howard 29 Saves (1-0 SO at DET)

HAT TRICKS

CBJ 3 4/7/06, Nash against Legace (3) (5-6 SOL at DET); 1/27/09, Nash against Osgood (3) (3-2 OTW at CBJ); 3/7/09, Nash against Osgood (2) and Conklin (1) (8-2 W at DET)

DET 10/22/05, Williams against Denis (3) (0-6 L at CBJ); 12/28/06, Cleary against Norrena (3) (4-7 L at CBJ); 3 3/19/08, Zetterberg against Norrena (3) (1-3 L at DET)

PENALTY SHOTS

CBJ 4/9/10, Bertuzzi unsuccessful against Mason (0-1 SOL at CBJ) DET

11/26/10, Boll unsuccessful against Howard (1-2 L at CBJ); 11/11/17, Anderson unsuccessful against Howard (2-1 OTW at DET)



EDMONTON OILERS

Rogers Place / 10220 104 Ave. NW / Edmonton, AB T5J 448 edmontonoilers.com / p: 780.414.4000 / @EdmontonOilers



DIRECTORY

First Season: 1979-80 Home Ice: Rogers Place

Capacity: 18,641 (opened in 2016)

Playoff Appearances: 21 (most recent, 2016-17) **Stanley Cup Titles:** 5 (most recent, 1990) President and General Manager: Ken Holland

Head Coach: Dave Tippett **Associate Coach:** Jim Playfair

Assistant Coaches:

Glen Gulutzan, Brian Wiseman **Public Relations Contact:** Tim Shipton

TV Play-by-Play: Kevin Quinn TV Color Analyst: Drew Remenda Radio Play-by-Play: Jack Michaels Radio Color Analyst: Bob Stauffer

ATTN

2019-20 SCHEDULE

HOME/AWAY START (ET) DATE Oct. 30, 2019 at CBJ 7:30 PM Mar. 7, 2020 at EDM 10:00 PM

2018-19 SEASON

Record: 35-38-9, 79 pts. **Home:** 18-19-4, 40 pts. Away: 17-19-5, 39 pts. **Playoffs:** Did not qualify

LEADERS

Points: Connor McDavid, 116 Goals: Leon Draisaitl, 50 Assists: Connor McDavid, 75

+/-: Matt Benning, 11

Def. Points: Darnell Nurse, 41

GW GOAL

Goaltending: Mikko Koskinen, 25-21-6, 2.93 GAA

SV%

.980

2018-19 RESULTS (0-2-0)

DATE

GOALTENDING

Joonas Korpisalo 2 80

Sergei Bobrovsky 1

GP MIN

GA GAA

3.00

6.00

SO

n

n

COLUMBUS

RESULT

Mar. 2, 2019 Mar. 21, 2019			4, at 0M 4,				8,628 8,347			Mikko Koskinen / Sergei Bobrovsky Mikko Koskinen / Joonas Korpisalo							ssian ssian								
GOALS BY PERIOD	15	т	2ND)	3RD)	ОТ	то	TAL				SHOTS BY PERIOD		IST	2N[)	3RD)	ОТ	TOT	۸L			
Columbus		0	1		()	-		1				Columbus		15	19	9	16	5	-		50			
Edmonton		1	4	ļ	3	3	-		8				Edmonton		11	18	8	17	7	-		46			
POWER PLAY	GC	ALS		ı	ATTE	MPTS			РСТ				PENALTY KILLING	K	ILLS		ı	ATTE	MPTS		PO	T			
Columbus		0			1				0.0				Columbus		1			2	2		50	.0			
Edmonton		1			2	2		!	50.0				Edmonton		1			1			100	.0			
SKATERS																									
COLUMBUS	GP	G	Α	Р	+/-	PIM	PP	SH	GW	EN	S	%	EDMONTON	GP	G	Α	Р	+/-	PIM	PP	SH	GW	EN	S	%
David Savard	2	1	0	1	1	0	0	0	0	0	3	33.3	Leon Draisaitl	2	1	5	6	5	0	0	0	0	0	6	16.7
Ryan Dzingel	2	0	1	1	0	0	0	0	0	0	2	0.0	Connor McDavid	2	1	4	5	5	0	0	0	0	0	2	50.0
Markus Nutivaara	2	0	1	1	-1	0	0	0	0	0	3	0.0	Zack Kassian	2	2	0	2	2	0	0	0	2	0	7	28.6
Josh Anderson	2	0	0	0	-1	0	0	0	0	0	7	0.0	Josh Currie	2	1	1	2	2	0	0	0	0	0	2	50.0
Cam Atkinson	2	0	0	0	-1	0	0	0	0	0	1	0.0	Kris Russell	2	0	2	2	5	0	0	0	0	0	1	0.0

W/L GOALTENDERS

SV%

.852

.789

EDMONTON

Mikko Koskinen

GP MIN

2 120

GA GAA

0.50

SA

27

OTI

EDMONTON OILERS

COLUMBUS VS. EDMONTON ALL-TIME

SEASON	W-L-T/O	HOME	AWAY	GF-GA	SF-SA	PP	PK	PIM
2000-01	1-3-0-0	1-1-0-0	0-2-0-0	11-14	92-114	2-of-13	12-of-18	50-40
2001-02	1-3-0-0	0-2-0-0	1-1-0-0	5-12	98-113	2-of-18	13-of-14	68-97
2002-03	0-3-1-0	0-1-1-0	0-2-0-0	9-18	85-122	1-of-15	7-of-11	36-44
2003-04	0-1-2-1	0-0-2-0	0-1-0-1	12-14	117-132	5-of-20	15-of-16	38-48
2005-06	2-2-0	1-1-0	1-1-0	7-12	104-111	1-of-19	15-of-19	54-54
2006-07	1-3-0	0-2-0	1-1-0	7-13	100-115	3-of-15	15-of-19	91-84
2007-08	1-1-2	1-0-1	0-1-1	9-10	139-94	2-of-18	13-of-15	39-80
2008-09	2-2-0	1-1-0	1-1-0	11-15	132-86	2-of-19	8-of-12	35-49
2009-10	3-1-0	2-0-0	1-1-0	15-13	122-115	4-of-13	15-of-20	61-47
2010-11	2-2-0	2-0-0	0-2-0	11-15	143-127	1-of-18	16-of-19	59-59
2011-12	1-3-0	1-1-0	0-2-0	10-17	118-122	4-of-17	10-of-13	35-43
2012-13	1-2-0	1-1-0	0-1-0	8-12	108-68	1-of-13	9-of-9	48-18
2013-14	1-1-0	1-0-0	0-1-0	4-9	42-59	2-of-6	7-of-11	29-19
2014-15	2-0-0	1-0-0	1-0-0	7-7	51-82	1-of-5	7-of-11	29-17
2015-16	1-1-0	1-0-0	0-1-0	7-8	64-71	1-of-8	3-for-6	22-30
2016-17	2-0-0	1-0-0	1-0-0	6-2	66-56	4-of-9	7-of-7	19-23
2017-18	1-1-0	0-1-0	1-0-0	9-10	56-63	0-of-5	4-of-7	24-20
2018-19	0-2-0	0-1-0	0-1-0	1-8	50-46	0-of-1	1-of-2	4-2
TOTAL	22-31-3-3	14-12-3-1	8-19-0-2	149-209	1,687-1,696	36-of-232	177-229	741-773

Current Streak: Last 10 Games: Last Win:

Last Regulation Loss: Most Lopsided Win: Most Lopsided Loss:

Last Tie: **Last OT Game:** OT Record (W-L-T): **Most Goals Scored: Most Goals Allowed: Most Goals, Both Teams: Longest Win Streak:** Longest Pts. Streak:

Longest Pointless Streak: Longest Winless Streak:

OVERALL 0-2-0 since 3/2/19

6-4-0 3/27/18, 7-3 at EDM 3/21/19, 1-4 at EDM

4, 2x (3/27/18 most recent, 7-3 at EDM) 3, 2x (3/4/16, most recent, 6-3) 7, 11/19/13 (0-7 at EDM)

1/18/04, 4-4 at CBJ 3/18/15, 4-3 SOW at EDM 7-3-3

7, (3/27/18, 7-3 at EDM) 8, 1/13/03 (5-8 L at EDM) 13, 1/13/03 (5-8 L at EDM) 4, 11/16/09 - 10/28/10

4, 2x, 11/16/09 - 10/28/10 (4-0-0-0)

4, 11/9/01 - 1/13/03

12, 11/9/01 - 11/11/05 (0-8-3-1)

AT CBJ

0-2-0 since 12/12/17 6-4-0 1/3/17, 3-1 3/2/19, 0-4

5, 2x (12/12/17 most recent, 2-7)

1/18/04, 4-4 3/13/15, 5-4 SOW 5-1-3 6, 3/4/16 (6-3)

7, 2x (12/12/17 most recent, 2-7 L) 9, 6x (12/12/17 most recent, 2-7 L) 5, 2x, 3/5/13 - 1/3/17, most recent

5, 2x, 3/5/13 - 1/3/17, most recent (5-0-0-0) 3, 10/25/01 - 11/27/02

7, 10/25/01 - 11/11/05 (0-4-3-0)

AT EDM

0-1-0 since 3/21/19 3-7-0 3/27/18, 7-3 3/21/19, 1-4

4, 2x (3/27/18 most recent, 7-3)

7, 11/19/13 (0-7) None 3/18/15, 4-3 SOW 2-2-0 7, 3/27/18 (7-3 W)

8, 1/13/03 (5-8 L) 13, 1/13/03 (5-8 L)

2, 2x, 12/13/16 - 3/27/17, most recent 2, 2x, 12/13/16 - 3/27/18, most recent (2-0-0-0)

6, 12/16/10 - 11/19/13

6, 2x, 12/16/10 - 11/19/13, most recent (0-6-0-0)

ALL-TIME RESULTS

2000-0)1 (1-3-0-0)	2001-02	(1-3-0-0)	2002-03	(0-3-1-0)	2003-04	1 (0-1-2-1)	2005-06	5 (2-2-0)	2006-07	(1-3-0)
11/5	EDM 4, at CBJ 2	10/25 ED	DM 5, at CBJ 2	11/27	EDM 3, at CBJ 1	10/30 a	t EDM 4, CBJ 3 OT	11/1	at EDM 5, CBJ 1	11/10	EDM 4, at CBJ 1
1/3	at CBJ 5, EDM 2	11/2 CB	3J 2, at EDM 1	1/13	at EDM 8, CBJ 5	11/25 a	t CBJ 3, EDM 3 OT	11/11	EDM 3, at CBJ 1	12/2	CBJ 4, at EDM 0
1/7	at EDM 4, CBJ 2	11/9 ED	OM 3, at CBJ 0	3/1 at 0	CBJ 3, EDM 3 OT	1/18 a	t CBJ 4, EDM 4 OT	2/2	BJ 2, at EDM 1 SO	1/31	at EDM 5, CBJ 2
3/26	at EDM 4, CBJ 2	3/26 at	EDM 3, CBJ 1	3/28	at EDM 4, CBJ 0	3/16	at EDM 3, CBJ 2	3/11 a	t CBJ 4, EDM 3 OT	2/22	EDM 4, at CBJ 0
2007-0	8 (1-1-2)	2008-09	(2-2-0)	2009-10	(3-1-0)	2010-11	(2-2-0)	2011-12	(1-3-0)	2012-13	(1-2-0)
11/26	at EDM 3, CBJ 1	11/5 at	CBJ 5, EDM 4	10/22	at EDM 6, CBJ 4	10/28 a	t CBJ 3, EDM 2 SO	12/2	at EDM 6, CBJ 3	2/10	EDM 3, at CBJ 1
12/31	at CBJ 4, EDM 2	11/18 ED	OM 7, at CBJ 2	11/16 at C	CBJ 3, EDM 2 SO	12/16	at EDM 6, CBJ 3	1/17	at CBJ 4, EDM 2	3/5 at	CBJ 4, EDM 3 SO
3/2	at EDM 4, CBJ 3 SO	1/20 at	EDM 4, CBJ 3	1/7	CBJ 4, at EDM 2	2/5	at CBJ 4, EDM 3	3/14	at EDM 3, CBJ 0	3/28	at EDM 6, CBJ 4
3/7	EDM 2, at CBJ 1 OT	2/26 CB	3J 1, at EDM 0	3/15	at CBJ 5, EDM 3	3/3	at EDM 4, CBJ 2	3/25	EDM 6, at CBJ 3		
2013-1	4 (1-1-0)	2014-15	(2-0-0)	2015-16	(1-1-0)	2016-17	(2-0-0)	2017-18	(1-1-0)	2018-19	(0-2-0)
11/19	at EDM 7, CBJ 0	3/13 at CBJ	J 5, EDM 4 SO	2/2	at EDM 5, CBJ 1	12/13	CBJ 3, at EDM 1	12/12	EDM 7, at CBJ 2	3/2	EDM 4, at CBJ 0
11/29	at CBJ 4, EDM 2	3/18 CBJ 4,	, at EDM 3 SO	3/4	at CBJ 6, EDM 3	1/3	at CBJ 3, EDM 1	3/27	CBJ 7, at EDM 3	3/21	at EDM 4, CBJ 1

SHUTOUTS

CBJ 2 12/2/06, Norrena 21 saves (4-0 at EDM); 2/26/09, Mason 19 saves (1-0 at EDM)

11/9/01, Salo 23 saves (0-3 at CBJ); 3/28/03, Markkanen 26 saves (0-4 at EDM); 2/22/07, Roloson 28 saves (0-4 at CBJ); **EDM** 6 3/14/12, Dubnyk 22 saves (0-3 at EDM); 11/19/13, Dubnyk 14 saves (0-7 at EDM); 3/2/19, Koskinen 30 saves (0-4 at CBJ)

HAT TRICKS

CBJ 3 12/31/07, Nash against Roloson (2) and 1 EN (4-2 W at CBJ); 12/16/10, Huselius against Khabibulin (3) (3-6 L at EDM);

3/27/18, Vanek against Talbot (2) and Brossoit (1) (7-3 W at EDM)

EDM 1 12/2/11, Jones against Sanford (3) (3-6 L at EDM)

PENALTY SHOTS

CBJ 11/26/07, Nash unsuccessful against Roloson (1-3 L at EDM); 3/3/11, Umberger unsuccessful against Dubnyk (2-4 L at EDM);

3/25/12, Nash goal against Dubnyk (3-6 L at CBJ)

EDM 0 None



FLORIDA PANTHERS

BB&T Center / 1 Panther Pkwy. / Sunrise, FL 33323 floridapanthers.com / p: 954.835.7000 / @FlaPanthers



DIRECTORY

First Season: 1993-94 Home Ice: BB&T Center

Capacity: 19,250 (opened in 1998)

Playoff Appearances: 5 (most recent, 2015-16)

Stanley Cup Titles: None

President and Genral Manager: Dale Tallon

Head Coach: Joel Quenneville

Assistant Coaches: Andrew Brunette, Mike Kitchen, Derek MacKenzie

Public Relations Contact: Adelyn Biedenbach

TV Play-by-Play: Steve Goldstein TV Color Analyst: Randy Moller Radio Play-by-Play: Doug Plagens

Radio Analyst: Bill Lindsay

2019-20 SCHEDULE

DATE	HOME/AWAY	START (ET)
Dec. 7, 2019	at FLA	7:00 PM
Dec. 31, 2019	at CBJ	7:00 PM
Feb. 4, 2020	at CBJ	7:00 PM

2018-19 SEASON

Record: 36-32-14, 86 pts. **Home:** 20-13-8, 48 pts. **Away:** 16-19-6, 38 pts. **Playoffs:** Did not qualify

LEADERS

Points: Aleksander Barkov, 96 **Goals:** Mike Hoffman, 36

Assists: Jonathan Huberdeau, 62

CWCON

+/-: Aaron Ekblad, 1

Def. Points: Keith Yandle, 62

Goaltending: Roberto Luongo, 18-16-5, 3.12 GAA

10.0 20.0

5 40.0

2018-19 RESULTS (3-0-0)

DATE						P	II I N			W/	L G(<i>J</i> ALI EN	IDERS			G۱	v GO	AL						
Oct. 11, 2018		CBJ 5	5, at Fl	_A 4		1	4,394			Joc	onas	Korpisa	alo / James Reimer			Ca	m At	kinsoı	n					
Nov. 15, 2018		at CE	3J 7, FI	_A 3		1	4,872			Joc	onas	Korpisa	alo / Roberto Luongo			Ma	arkus	Hann	ikaine	en				
Jan. 5, 2019		CBJ 4	4, at Fl	_A 3	(OT)	1	5,213			Ser	gei l	Bobrovs	sky / James Reimer			Se	th Jo	nes						
GOALS BY PERIOD	15	ST.	2ND		3RD	ı	ОТ	то	TAL				SHOTS BY PERIOD		IST	2N	D	3RD)	ОТ	TOT	ΑL		
Columbus		3	5		7		1		16				Columbus		38	3	33	32	2	1	1	04		
Florida		5	4		1		0		10				Florida		34	4	13	37	,	0	1	14		
POWER PLAY	G	DALS		A	TTEN	ИРТS			РСТ				PENALTY KILLING	K	ILLS		ļ	ATTE	иртs		PC	т		
Columbus		2			6			:	33.3				Columbus		5			7	•		71	.4		
Florida		2			7			:	28.6				Florida		4			6	i		66	5.7		
SKATERS																								
COLUMBUS	GP	G	Α	P	+/-	PIM	PP	SH	GW	EN	S	%	FLORIDA	GP	G	Α	Р	+/-	PIM	PP	SH	GW	EN	S
Artemi Panarin	2	1	4	5	1	0	0	0	0	0	8	12.5	Keith Yandle	3	1	3	4	-4	0	1	0	0	0	10
Anthony Duclair	3	3	1	4	3	0	1	0	0	0	7	42.9	Aleksander Barkov	3	1	2	3	-2	0	0	0	0	0	5
Cam Atkinson	3	2	2	4	-2	2	0	1	1	0	13	15.4	Evgenii Dadonov	3	1	2	3	0	0	0	0	0	0	7

1 9 22.2

W/I CONTENDED

GOALTENDING

Boone Jenner

Pierre-Luc Dubois

COLUMBUS	GP	MIN	GA	GAA	SO	W	L	OTL	SA	SV%	FLORIDA	GP	MIN	GA	GAA	SO	W	L	OTL	SA	SV%
Sergei Bobrovsky	1	60	3	2.99	0	1	0	0	30	.900	James Reimer	2	119	9	4.55	0	0	1	1	67	.866
Joonas Korpisalo	2	120	7	3.50	0	2	0	0	84	.917	Roberto Luongo	1	59	6	6.05	0	0	1	0	36	.833

Aaron Ekblad

Nick Bjugstad

FLORIDA PANTHERS

COLUMBUS VS. FLORIDA ALL-TIME

SEASON	W-L-T/O	HOME	AWAY	GF-GA	SF-SA	PP	PK	PIM
2000-01	1-1-0-0	0-1-0-0	1-0-0-0	7-9	64-50	1-of-13	8-of-8	32-42
2001-02	0-1-0-0	0-0-0-0	0-1-0-0	0-2	23-29	0-of-4	2-of-2	9-13
2002-03	1-0-0-0	1-0-0-0	0-0-0-0	4-1	22-27	2-of-4	6-of-6	19-26
2003-04	0-1-0-0	0-0-0-0	0-1-0-0	0-1	42-34	0-of-4	3-of-3	11-13
2005-06	1-0-0	0-0-0	1-0-0	5-4	23-52	1-of-8	6-of-7	14-16
2006-07	DID NOT PLAY	<i>(</i>						
2007-08	0-1-0	0-1-0	0-0-0	2-5	36-29	1-of-6	3-of-6	17-17
2008-09	1-0-0	0-0-0	1-0-0	3-1	37-23	0-of-1	3-of-3	6-2
2009-10	1-0-0	1-0-0	0-0-0	3-0	32-32	0-of-2	3-of-3	6-14
2010-11	2-0-0	1-0-0	1-0-0	5-4	70-62	1-of-6	6-of-7	19-17
2011-12	1-0-0	1-0-0	0-0-0	4-1	29-31	1-of-5	3-of-3	8-12
2012-13	DID NOT PLAY	1						
2013-14	3-0-0	2-0-0	1-0-0	13-6	105-91	5-of-10	11-of-11	29-40
2014-15	2-1-0	1-0-0	1-1-0	7-7	76-111	0-of-5	9-of-11	31-29
2015-16	1-1-1	1-0-1	0-1-0	6-7	65-95	2-of-12	13-of-14	36-28
2016-17	1-1-1	1-0-0	0-1-1	6-6	104-89	1-of-8	7-of-7	18-20
2017-18	3-0-0	2-0-0	1-0-0	13-5	121-111	5-of-11	7-of-8	24-30
2018-19	3-0-0	1-0-0	2-0-0	16-10	104-114	2-of-6	5-of-7	16-14
TOTAL	21-7-0-2	12-2-0-1	9-5-0-1	94-69	953-980	22-of-105	95-of-106	295-333

Current Streak: Last 10 Games: Last Win:

Last OT Game:

Last Regulation Loss: Most Lopsided Win: Most Lopsided Loss: Last Tie:

OT Record (W-L-T): **Most Goals Scored: Most Goals Allowed:** Most Goals, Both Teams: Longest Win Streak:

Longest Pointless Streak: Longest Winless Streak:

Longest Pts. Streak:

OVERALL

7-0-0 since 3/16/17 8-1-1

1/5/19, 4-3 OT at FLA 1/14/17, 3-4 at FLA

4, 3x (11/15/18 most recent, 7-3 at CBJ) 3, 2x (11/21/07 most recent, 2-5 at CBJ)

1/5/19, 4-3 OTW at FLA 8-2-0

6, 3/9/01 (7-6 OTW at FLA) 13, 3/9/01 (7-6 OTW at FLA) 10, 3/21/09 - 12/4/14

10, 3/21/09 - 12/4/14 (10-0-0-0) 1, 7x, 1/14/17, most recent 3, 1/29/15 - 12/27/15 (0-2-0-1)

AT CBJ

11-0-1 since 12/9/09 9-0-1 11/15/18, 7-3 11/21/07, 2-5

4, 2x (11/15/18 most recent, 7-3) 3, 2x (11/21/07 most recent, 2-5)

None 1/7/18, 3-2 SOW

3-1-0 7, 3x (11/15/18 most recent, 7-3 W at CBJ) 7, 11/15/18 (7-3 W) 5, 11/21/07 (2-5 L) 10, 11/15/18 (7-3 W) 6, 12/9/09 - 12/1/14

12, 12/9/09 - current (11-0-0-1) 1, 2x, 11/21/07, most recent 1, 3x, 12/4/15, most recent (0-0-0-1) AT FLA

3-0-0 since 11/2/17 6-3-1 1/5/19, 4-3 OT 1/14/17, 3-4 4, 11/2/17 (7-3) 2, 12/5/01 (0-2) None 1/5/19, 4-3 OTW 5-1-0

7, 2x (11/2/17 most recent, 7-3 W) 6, 3/9/01 (7-6 OTW) 13, 3/9/01 (7-6 OTW)

5, 1/14/06 - 12/4/14

5, 1/14/06 - 12/4/14 (5-0-0-0) 2, 2x, 1/29/15 - 12/27/15, most recent 4, 1/29/15 - 1/14/17, most recent (0-3-0-1)

ALL-TIME RESULTS

2000-01	(1-1-0-0)	2001-02	(0-1-0-0)	2002-03	(1-0-0-0)	2003-04		2005-0	, , , ,	2006-07	
11/17 3/9 CI	FLA 3, at CBJ 0 BJ 7, at FLA 6 OT	12/5	at FLA 2, CBJ 0	10/19	at CBJ 4, FLA 1	1/3	at FLA 1, CBJ 0	1/14	CBJ 5, at FLA 4 OT	DID NOT	PLAY
	,										
2007-08	(0-1-0)	2008-09	(1-0-0)	2009-10	(1-0-0)	2010-11	(2-0-0)	2011-1	2 (1-0-0)	2012-13	(0-0-0)
11/21	FLA 5, at CBJ 2	3/21	CBJ 3, at FLA 1	12/9	at CBJ 3, FLA 0	1/19 C	BJ 3, at FLA 2 OT	3/30	at CBJ 4, FLA 1	DID NOT	PLAY
						3/29 a	t CBJ 3, FLA 2 SO				
2013-14	(3-0-0)	2014-15	(2-1-0)	2015-16	(1-1-1)	2016-17	(1-1-1)	2017-1	8 (3-0-0)	2018-19	(3-0-0)
2/1	at CBJ 4, FLA 1	12/1	at CBJ 2, FLA 1	12/4 FI	LA 2, at CBJ 1 SO	11/26 a	t FLA 2, CBJ 1 SO	11/2	CBJ 7, at FLA 3	10/11	CBJ 5, at FLA 4
3/1	at CBJ 6, FLA 3	12/4 C	BJ 4, at FLA 3 SO	12/27	at FLA 3, CBJ 2	1/14	at FLA 4, CBJ 3	1/7	at CBJ 3, FLA 2 SO	11/15	at CBJ 7, FLA 3
4/12	CBJ 3, at FLA 2	1/29	at FLA 3, CBJ 2	2/27 at	t CBJ 4, FLA 3 SO	3/16	at CBJ 2, FLA 1	3/22	at CBJ 4, FLA 0	1/5 (CBJ 4, at FLA 3 OT

SHUTOUTS

12/9/09, Mason 32 saves (3-0 at CBJ); 3/22/18, Bobrovsky 33 saves (4-0 at CBJ) CBJ 2 FLA

3 11/17/00, Kidd 30 saves (0-3 at CBJ); 12/5/01, Luongo 23 saves (0-2 at FLA); 1/3/04, Luongo 42 saves (0-1 at FLA)

HAT TRICKS

3/9/01, Quint against Kidd (3) (7-6 OTW at FLA) CBJ

FLA 0 None

PENALTY SHOTS

CBJ 0 None FLA None

US ANGELES KINGS



LOS ANGELES KINGS

STAPLES Center / 1111 S. Figueroa St. / Los Angeles, CA 90015 losangeleskings.com / p: 213.742.7100 / @LAKings



DIRECTORY

First Season: 1967-68 **Home Ice:** STAPLES Center

Capacity: 18,230 (opened in 1999)

Playoff Appearances: 30 (most recent, 2017-18)

Stanley Cup Titles: 2, 2012 & 2014

President: Luc Robitaille

VP and General Manager: Rob Blake

Head Coach: Todd McLellan

Assistant Coaches: Marco Sturm, Trent Yawney

Public Relations Contact: Michael Altieri

TV Play-by-Play: Alex Faust TV Color Analyst: Jim Fox

Radio Play-by-Play: Nick Nickson Radio Color Analyst: Daryl Evans

ATTN

2019-20 SCHEDULE

 DATE
 HOME/AWAY
 START (ET)

 Dec. 19, 2019
 at CBJ
 7:00 PM

 Jan. 6, 2020
 at LAK
 10:30 PM

2018-19 SEASON

Record: 31-42-9, 71 pts. **Home:** 17-21-3, 37 pts. **Away:** 14-21-6, 34 pts. **Playoffs:** Did not qualify

LEADERS

Points: Anze Kopitar, 60

Goals: Anze Kopitar, Dustin Brown, 22

Assists: Anze Kopitar, 38 +/-: Kyle Clifford, 4

Def. Points: Drew Doughty, 45

GW GOAL

Goaltending: Jack Campbell, 10-14-1, 2.30 GAA

SV%

.963

.902

SA

27

2018-19 RESULTS (1-1-0)

RESULT

DATE

Nov. 3, 2018 at LAK 4, CBJ 1 Dec. 13, 2018 at CBJ 4, LAK 1			1	8,230)		Jack	c Ca	mpbel	l / Sergei Bobrovsky			Jef	f Car	ter										
Dec. 13, 2018		at C	BJ 4, L	_AK 1		1	5,087	,		Ser	gei l	Bobrov	sky / Jonathan Quick			Ar	temi	Panar	in						
GOALS BY PERIOR) 1S	т	2N[)	3RD)	ОТ	то	TAL				SHOTS BY PERIOD		1ST	2N	D	3RD)	ОТ	TOT	AL			
Columbus		2	:	2	1		-		5				Columbus		15	2	28	25	;	-	(68			
Los Angeles		2		1	2	<u>)</u>	-		5				Los Angeles		16	2	24	24		-		59			
POWER PLAY	GOAL	.s		ATT	EMP	ΓS			РСТ				PENALTY KILLING	KII	LLS		AT.	ГЕМР	TS		P	СТ			
Columbus		1			8	3			12.5				Columbus		6			7			85	5.7			
Los Angeles		1			7	•			14.3				Los Angeles		7			8			87	7.5			
SKATERS																									
COLUMBUS	GP	G	Α	P	+/-	PIM	PP	SH	GW	EN	S	%	LOS ANGELES	GP	G	Α	P	+/-	PIM	PP	SH	GW	EN	S	%
Artemi Panarin	2	2	0	2	-2	0	1	0	1	0	8	25.0	Dustin Brown	2	2	2	4	4	0	0	1	0	0	6	33.3
Josh Anderson	2	1	1	2	2	2	0	0	0	0	2	50.0	Jeff Carter	2	1	1	2	-1	2	1	0	1	0	4	25.0
Cam Atkinson	2	0	2	2	0	0	0	0	0	0	8	0.0	Alex Iafallo	2	1	1	2	2	0	0	0	0	0	5	20.0
Zach Werenski	2	1	0	1	-2	0	0	0	0	0	4	25.0	Drew Doughty	2	0	2	2	0	2	0	0	0	0	3	0.0
Lukas Sedlak	1	1	0	1	1	0	0	0	0	0	1	100.0	Anze Kopitar	2	1	0	1	3	2	0	1	0	0	8	12.5
GOALTEN	NIC	c																							
GOALIENL	JIIV	U																							

W/L GOALTENDERS

COLUMBUS

Sergei Bobrovsky 2 120

GP MIN

GA GAA

5 2.51

SV%

.915

LOS ANGELES

Jonathan Quick

Jack Campbell

GP MIN

1 60

1 60

GA GAA

1

1.01

4.00

SO

0

0

LOS ANGELES KINGS

COLUMBUS VS. LOS ANGELES ALL-TIME

SEASON	W-L-T/O	HOME	AWAY	GF-GA	SF-SA	PP	PK	PIM
2000-01	1-3-0-0	1-1-0-0	0-2-0-0	6-14	103-148	2-of-18	15-of-18	52-52
2001-02	1-3-0-0	0-2-0-0	1-1-0-0	6-15	85-119	0-of-16	10-of-18	69-78
2002-03	4-0-0-0	2-0-0-0	2-0-0-0	14-5	110-123	5-of-25	20-of-21	58-76
2003-04	2-1-1-0	2-0-0-0	0-1-1-0	11-10	119-130	3-of-19	7-of-10	32-52
2005-06	1-3-0	1-1-0	0-2-0	12-18	111-121	2-of-22	22-of-27	75-78
2006-07	2-2-0	2-0-0	0-2-0	8-10	104-119	1-of-20	29-of-33	107-61
2007-08	3-0-1	1-0-1	2-0-0	12-7	132-135	2-of-14	18-of-21	42-28
2008-09	2-2-0	1-1-0	1-1-0	7-10	97-110	2-of-13	11-of-12	34-36
2009-10	1-3-0	1-1-0	0-2-0	7-17	92-106	3-of-17	12-of-18	71-38
2010-11	1-2-1	0-1-1	1-1-0	14-16	118-123	0-of-12	11-of-15	42-40
2011-12	2-2-0	1-1-0	1-1-0	7-6	101-135	0-of-17	12-of-14	39-45
2012-13	0-3-0	0-1-0	0-2-0	4-8	54-76	0-of-9	7-of-10	57-46
2013-14	1-0-1	1-0-0	0-0-1	6-5	59-49	2-of-8	9-of-9	18-18
2014-15	0-2-0	0-1-0	0-1-0	5-9	50-71	1-of-4	4-of-5	20-28
2015-16	1-0-1	0-0-1	1-0-0	5-5	48-74	2-of-6	6-of-7	30-28
2016-17	1-0-1	1-0-0	0-0-1	4-5	48-76	1-of-3	2-of-3	11-11
2017-18	0-2-0	0-1-0	0-1-0	6-11	68-66	1-of-6	3-of-4	8-12
2018-19	1-1-0	1-0-0	0-1-0	5-5	68-59	1-of-8	6-of-7	19-21
TOTAL	24-29-1-5	15-11-0-3	9-18-1-2	139-176	1,567-1,840	28-of-237	204-of-252	784-748

OVERALL

Current Streak: Last 10 Games: Last Win:

Last Regulation Loss: Most Lopsided Win: Most Lopsided Loss:

Last Tie: Last OT Game: OT Record (W-L-T): Most Goals Scored:

Most Goals Allowed: Most Goals, Both Teams: Longest Win Streak: Longest Pts. Streak: Longest Pointless Streak:

Longest Winless Streak:

L A

3-5-2 12/13/18, 4-1 at CBJ 11/3/18, 1-4 at LAK 4, 10/27/02 (5-1 at CBJ)

1-0-0 since 12/13/18

6, 4x (3/8/10 most recent, 0-6 at LAK) 1/10/04, 2-2 at LAK

1/10/04, 2-2 at LAK 12/20/16, 3-2 SOW at CBJ

5-5-1 7, 2/8/06 (7-4 W at CBJ) 8, 11/13/05 (2-8 L at CBJ)

11, 2/8/06 (7-4 W at CBJ) 5, 3/2/02 - 3/25/03 8, 3/2/02 - 2/11/04 (7-0-1-0) 5, 2/24/01 - 2/26/02

5, 2/24/01 - 2/26/02 (0-5-0-0)

AT CBJ

1-0-0 since 12/13/18 4-5-1 12/13/18, 4-1 10/21/17, 4-6

4, 10/27/02 (5-1) 6, 3x (11/13/05 most recent, 2-8)

None

12/20/16, 3-2 SOW 4-3-0 7, 2/8/06 (7-4 W)

8, 11/13/05 (2-8 L) 11, 2/8/06 (7-4 W) 4, 2x, 2/8/06 - 12/21

4, 2x, 2/8/06 - 12/21/07, most recent 5, 2/8/06 - 2/10/08 (4-0-0-1) 2, 2x, 3/11/11 - 12/15/11, most recent 4, 1/28/10 - 12/15/11 (0-3-0-1) AT LAK

0-2-1 since 10/25/16 2-6-2 11/5/15, 3-2 11/3/18, 1-4 3, 10/31/07 (4-1) 6, 3/8/10 (0-6) 1/10/04, 2-2 10/25/16, 2-3 OTL

1-2-1

5, 11/17/10 (5-3 W) 6, 3x (1/8/11 most recent, 4-6 L)

10, 1/8/11 (4-6 L) 3, 3/2/02 - 3/25/03 4, 3/2/02 - 1/10/04 (3-0-1-0) 5, 2/21/04 - 3/17/07 6, 1/10/04 - 3/17/07 (0-5-1-0)

ALL-TIME RESULTS

2000-01	(1-3-0-0)	2001-02	(1-3-0-0)	2002-03	(4-0-0-0)	2003-0)4 (2-1-1-0)	2005-06	(1-3-0)	2006-07	(2-2-0)
10/9	LAK 7, at CBJ 1	10/23	LAK 7, at CBJ 1	10/27	at CBJ 5, LAK 1	1/10	CBJ 2, at LAK 2 OT	10/16	at LAK 3, CBJ 1	10/27	at CBJ 2, LAK 0
10/31	at CBJ 4, LAK 1	12/15	at LAK 3, CBJ 2	12/7	CBJ 4, at LAK 2	1/16	at CBJ 3, LAK 2 OT	11/13	LAK 8, at CBJ 2	1/3	at LAK 3, CBJ 0
2/24	at LAK 3, CBJ 1	2/26	LAK 5, at CBJ 1	2/27	at CBJ 3, LAK 1	2/11	at CBJ 3, LAK 2 OT	2/8	at CBJ 7, LAK 4	3/7 a	t CBJ 3, LAK 2 OT
3/29	at LAK 3, CBJ 0	3/2	CBJ 2, at LAK 0	3/25 C	BJ 2, at LAK 1 OT	2/21	at LAK 4, CBJ 3	3/4	at LAK 3, CBJ 2	3/17	at LAK 5, CBJ 3
2007-08	(3-0-1)	2008-09	(2-2-0)	2009-10	(1-3-0)	2010-1	1 (1-2-1)	2011-12	(2-2-0)	2012-13	(0-3-0)
10/31	CBJ 4, at LAK 1	12/6	at LAK 3, CBJ 0	10/17	at CBJ 4, LAK 1	11/17	CBJ 5, at LAK 3	12/15	LAK 2, at CBJ 1	2/5	LAK 4, at CBJ 2
12/21	at CBJ 2, LAK 1	12/23	LAK 3, at CBJ 0	10/25	at LAK 6, CBJ 2	1/8	at LAK 6, CBJ 4	1/7	CBJ 1, at LAK 0	2/15	at LAK 2, CBJ 1
1/3	CBJ 4, at LAK 3	12/29	CBJ 2, at LAK 0	1/28	LAK 4, at CBJ 1	2/16	LAK 4, at CBJ 3 SO	2/1	at LAK 3, CBJ 2	4/18	at LAK 2, CBJ 1
2/10 L	AK 3, at CBJ 2 SO	3/3	at CBJ 5, LAK 4	3/8	at LAK 6, CBJ 0	3/11	LAK 4, at CBJ 2	3/8	at CBJ 3, LAK 1		
2013-14	(1-0-1)	2014-15	(0-2-0)	2015-16	(1-0-1)	2016-1	7 (1-0-1)	2017-18	(0-2-0)	2018-19	(1-1-0)
1/21	at CBJ 5, LAK 3	10/26	at LAK 5, CBJ 2	11/5	CBJ 3, at LAK 2	10/25	at LAK 3, CBJ 2 OT	10/21	LAK 6, at CBJ 4	11/3	at LAK 4, CBJ 1
2/6	at LAK 2, CBJ 1 OT	2/9	LAK 4, at CBJ 3	12/8 L	AK 3, at CBJ 2 OT	12/20	at CBJ 3, LAK 2 SO	3/1	at LAK 5, CBJ 2	12/13	at CBJ 4, LAK 1

SHUTOUTS

CBJ 4 3/2/02, Tugnutt 30 saves (2-0 at LAK); 10/27/06, Leclaire 38 saves (2-0 at CBJ); 12/29/08, Mason 24 saves (2-0 at LAK); 1/7/12, Sanford 31 saves (1-0 at LAK)

LAK 5 3/29/01, Potvin 27 saves (0-3 at LAK); 1/3/07, Garon 26 saves (0-3 at LAK); 12/6/08, LaBarbera 23 saves (0-3 at LAK); 12/23/08, Quick 24 saves (0-3 at CBJ); 3/8/10, Quick 11 saves (0-6 at LAK)

HAT TRICKS

CBJ 2 10/27/02, Wright against Storr (3) (5-1 W at CBJ); 2/27/03, Whitney against Storr (2) and 1 EN (3-1 W at CBJ)

LAK 3 11/13/05, Conroy against Denis (2) and Prusek (1) (2-8 L at CBJ); 11/13/05, Frolov against Prusek (2) and Denis (1) (2-8 L at CBJ); 3/11/11, Kopitar against Mason (2-4 L at CBJ)

PENALTY SHOTS

CBJ 2 3/25/03, Nedorost unsuccessful against Huet (2-1 OTW at LAK); 10/25/09, Nash unsuccessful against Quick (2-6 L at LAK)
LAK 2 12/6/08, O'Sullivan unsuccessful against Mason (0-3 L at CBJ); 11/3/18, Brown goal against Bobrovsky (1-4 L at LAK)



MINNESOTA WILD

Xcel Energy Center / 199 W. Kellogg Blvd. / St. Paul, MN 55102 minnesotawild.com / p: 651.602.6000 / @mnwild



DIRECTORY

First Season: 2000-01

Home Ice: Xcel Energy Center **Capacity:** 17,954 (opened in 2000)

Playoff Appearances: 9 (most recent, 2017-18)

Stanley Cup Titles: None President: Matt Majka General Manager: Bill Guerin

Head Coach: Bruce Boudreau

Assistant Coaches:

Bob Woods, Dean Evason, Darby Hendrickson **Public Relations Contact:** Aaron Sickman

TV Play-by-Play: Anthony LaPanta TV Color Analyst: Mike Greenlay Radio Play-by-Play: Bob Kurtz

ATTN

15,210

19,054

2019-20 SCHEDULE

 DATE
 HOME/AWAY
 START (ET)

 Feb. 25, 2020
 at MIN
 8:00 PM

 Feb. 28, 2020
 at CBJ
 7:00 PM

2018-19 SEASON

Record: 37-36-9, 83 pts. **Home:** 16-18-7, 39 pts. **Away:** 21-18-2, 44 pts. **Playoffs:** Did not qualify

LEADERS

Points: Zach Parise, 61 Goals: Zach Parise, 28 Assists: Ryan Suter, 40 +/-: Matt Bartkowski, 2 Def. Points: Ryan Suter, 47

Goaltending: Devan Dubnyk, 31-28-6, 2.54 GAA

GW GOAL Riley Nash

Zach Parise

2018-19 RESULTS (1-1-0)

RESULT

at CBJ 4, MIN 2

at MIN 2, CBJ 1

DATE

Nov. 29, 2018

Jan. 19, 2019

ŕ			,				•					,	,												
GOALS BY PERIOR) 19	ST	2ND		3RD)	ОТ	то	TAL				SHOTS BY PERIOD		IST	2N[)	3RD)	ОТ	TOT	AL			
Columbus		1	4		C)	-		5				Columbus		18	19	9	12	2	-		49			
Minnesota		3	1		C)	-		4				Minnesota		19	2	5	12	2	-		56			
POWER PLAY	G	DALS		ı	ATTE!	MPTS			РСТ				PENALTY KILLING	K	ILLS		P	TTE	иртѕ		PC	т			
Columbus		2			6	,)			33.3				Columbus		5			5			100	0.0			
Minnesota		0			5	i			0.0				Minnesota		4			6	i		66	5.7			
SKATERS																									
COLUMBUS	GP	G	Α	P	+/-	PIM	PP	SH	GW	EN	S	%	MINNESOTA	GP	G	Α	P	+/-	PIM	PP	SH	GW	EN	S	%
Pierre-Luc Dubois	2	0	3	3	1	0	0	0	0	0	3	0.0	Zach Parise	2	2	0	2	2	2	0	0	1	0	7	28.6
Artemi Panarin	2	2	0	2	1	0	1	0	0	0	3	66.7	Eric Staal	2	0	2	2	1	0	0	0	0	0	7	0.0
Riley Nash	2	1	1	2	1	0	0	0	1	0	2	50.0	Mikael Granlund	2	1	0	1	0	0	0	0	0	0	10	10.0
Seth Jones	2	0	2	2	-1	4	0	0	0	0	3	0.0	Jordan Greenway	2	1	0	1	1	0	0	0	0	0	3	33.3
Cam Atkinson	2	1	0	1	1	2	1	0	0	0	4	25.0	Charlie Coyle	2	0	1	1	1	0	0	0	0	0	3	0.0

W/L GOALTENDERS

Sergei Bobrovsky / Devan Dubnyk

Devan Dubnyk / Sergei Bobrovsky

GOALTENDING

COLUMBUS	GP	MIN	GΑ	GAA	SO	W	L	OTL	SA	SV%	MINNESOTA	GP MIN	GΑ	GAA	SO	W	L	OTL	SA	SV%
Sergei Bobrovsky	2	118	4	2.03	0	1	1	0	56	.929	Devan Dubnyk	2 118	5	2.54	0	1	1	0	49	.898

COLUMBUS VS. MINNESOTA ALL-TIME

SEASON	W-L-T/O	HOME	AWAY	GF-GA	SF-SA	PP	PK	PIM
2000-01	1-1-0-1	1-0-0-0	0-1-0-1	7-6	75-96	2-of-15	10-of-11	32-40
2001-02	1-2-1-0	0-1-1-0	1-1-0-0	7-12	92-111	5-of-21	20-of-25	69-75
2002-03	3-1-0-0	2-0-0-0	1-1-0-0	13-5	102-93	5-of-18	19-of-20	75-77
2003-04	2-2-0-0	2-0-0-0	0-2-0-0	8-9	102-117	3-of-12	20-of-20	86-61
2005-06	3-1-0	2-0-0	1-1-0	8-9	125-114	2-of-27	17-of-21	47-55
2006-07	2-1-1	2-0-0	0-1-1	11-14	108-113	4-of-19	24-of-31	76-50
2007-08	1-3-0	0-2-0	1-1-0	8-9	116-109	3-of-11	20-of-20	77-53
2008-09	1-2-1	1-1-0	0-1-1	10-12	112-104	0-of-8	13-of-16	35-21
2009-10	2-2-0	2-0-0	0-2-0	9-9	117-104	0-of-11	12-of-13	38-34
2010-11	3-1-0	1-1-0	2-0-0	13-12	117-123	0-of-8	14-of-17	82-55
2011-12	2-2-0	1-1-0	1-1-0	10-10	132-114	3-of-20	9-of-12	56-72
2012-13	1-2-0	0-1-0	1-1-0	4-8	65-91	1-of-10	6-of-9	57-46
2013-14	2-0-0	1-0-0	1-0-0	5-1	70-53	1-of-3	5-of-5	12-10
2014-15	2-0-0	1-0-0	1-0-0	6-2	49-55	2-of-4	6-of-8	16-8
2015-16	0-2-0	0-1-0	0-1-0	4-7	60-56	1-of-3	3-of-4	10-6
2016-17	2-0-0	1-0-0	1-0-0	5-2	65-69	0-of-6	6-of-7	36-34
2017-18	1-0-1	0-0-1	1-0-0	7-6	65-64	1-of-6	2-of-5	10-12
2018-19	1-1-0	1-0-0	0-1-0	5-4	49-56	2-of-6	5-of-5	10-12
TOTAL	30-23-1-4	18-8-1-1	12-15-0-3	140-137	1,621-1,642	35-of-208	211-of-249	824-721

Current Streak: Last 10 Games: Last Win: **Last Regulation Loss: Most Lopsided Win: Most Lopsided Loss:** Last Tie: **Last OT Game:**

OT Record (W-L-T): **Most Goals Scored: Most Goals Allowed:** Most Goals, Both Teams: Longest Win Streak:

Longest Pts. Streak: **Longest Pointless Streak:** Longest Winless Streak:

OVERALL 0-1-0 since 1/19/19 6-3-1

11/29/18, 4-2 at CBJ 1/19/19, 1-2 at MIN 5, 3/15/03 (5-0 at CBJ) 5, 2x (10/14/06 most recent, 0-5 at MIN) 3, 3x (4/7/13 most recent, 0-3)

2/12/02, 3-3 at CBJ 1/30/18, 2-3 SOL at CBJ 8-4-1

5, 4x (10/14/17 most recent, 5-4 OTW at MIN) 5, 2x (11/25/06 most recent, 5-3 W)6, 4/11/09 (3-6 L at CBJ)

9, 3x (10/14/17 most recent, 5-4 OTW at MIN) 9, 4/11/09 (3-6 L) 5, 4/13/13 - 1/19/15 5, 2x, 12/31/16 - 11/29/18, most recent (4-0-0-1) 9, 2/12/02 - 1/27/07 (8-0-1-0)

5, 1/17/01 - 3/10/02 (0-3-1-1)

3, 12/8/07 - 10/25/08

AT CBJ 2-0-1 since 3/2/17

6-3-1 11/29/18, 4-2 1/5/16, 2-4 5, 3/15/03 (5-0)

2/12/02, 3-3 1/30/18, 2-3 SOL

3-1-1

6, 4/11/09 (3-6 L) 8, 3/15/03 - 1/27/07

2, 12/8/07 - 2/2/08

2, 2x, 12/8/07 - 2/2/08, most recent (0-2-0-0)

AT MIN

0-1-0 since 1/19/19 6-4-0 10/14/17, 5-4 OT 1/19/19, 1-2 4, 11/23/07 (4-0)

5, 2x (10/14/06 most recent, 0-5)

None 10/14/17, 5-4 OTW

5-3-0 5. 2x (10/14/17 most recent 5-4 OTW) 5, 3x (10/14/06 most recent, 0-5 L) 9, 2x (10/14/17 most recent, 5-4 OTW)

3, 4/13/13 - 1/19/15

3, 4/13/13 - 1/19/15 (3-0-0-0)

4, 4/6/03 - 10/29/05

4, 2x, 10/25/08 - 1/23/10, most recent (0-3-0-1)

ALL-TIME RESULTS

2000-0)1 (1-1-0-1)	2001-02 (1-2-1-0)	2002-03	(3-1-0-0)	2003-04 (2-2-0-	0) 2005-06 (3-1-0)	2006-07 (2-1-1)
1/15	at CBJ 3, MIN 0	1/18 MIN 3, at CBJ 1	1/8	CBJ 2, at MIN 1	12/20 at MIN 5, CB.	2 10/28 at CBJ 2, MIN 1 SO	10/14 at MIN 5, CBJ 0
1/17	at MIN 3, CBJ 2 OT	2/12 at CBJ 3, MIN 3 OT	3/15	at CBJ 5, MIN 0	1/31 at CBJ 2, MIN 1 (OT 10/29 at MIN 3, CBJ 1	11/25 at CBJ 5, MIN 3
4/6	at MIN 3, CBJ 2	3/10 at MIN 5, CBJ 0	4/2	at CBJ 3, MIN 0	3/14 at MIN 3, CB.	2 11/30 CBJ 3, at MIN 2 SO	12/29 at MIN 4, CBJ 3 OT
		3/20 CBJ 3, at MIN 1	4/6	at MIN 4, CBJ 3	3/24 at CBJ 2, MIN	0 1/27 at CBJ 4, MIN 3	1/27 at CBJ 3, MIN 2
2007-0	8 (1-3-0)	2008-09 (1-2-1)	2009-10	(2-2-0)	2010-11 (3-1-	0) 2011-12 (2-2-0)	2012-13 (1-2-0)
10/6	at MIN 3, CBJ 2	10/25 at MIN 2, CBJ 1	10/3	at CBJ 2, MIN 1	10/16 CBJ 3, at MIN	2 10/8 at MIN 4, CBJ 2	1/29 at MIN 3, CBJ 2
11/23	CBJ 4, at MIN 0	11/15 at MIN 3, CBJ 2 SO	12/15	at MIN 2, CBJ 1	11/6 MIN 3, at CB.	2 11/15 MIN 4, at CBJ 2	4/7 MIN 3, at CBJ 0
12/8	MIN 2, at CBJ 1	1/10 at CBJ 4, MIN 2	1/23	at MIN 4, CBJ 2	12/27 at CBJ 4, MIN 3 5	O 2/7 at CBJ 3, MIN 1	4/13 CBJ 3, at MIN 2 SO
2/2	MIN 4, at CBJ 1	4/11 MIN 6, at CBJ 3	3/19	at CBJ 4, MIN 2	3/19 CBJ 5, at MIN 4	OT 2/11 CBJ 3, at MIN 1	
2013-1	4 (2-0-0)	2014-15 (2-0-0)	2015-16	(0-2-0)	2016-17 (2-0-	0) 2017-18 (1-0-1)	2018-19 (1-1-0)
12/6	at CBJ 4, MIN 0	12/31 at CBJ 3, MIN 1	10/22	At MIN 3, CBJ 2	12/31 CBJ 4, at MIN	2 10/14 CBJ 5, at MIN 4 OT	11/29 at CBJ 4, MIN 2
3/15	CB12 at MIN 1 SO	1/19 CRI 3 at MIN 1	1/5	MIN 4 at CB12	3/2 at CRI 1 MIN	0 1/30 MIN 3 at CBI 2 SO	1/19 at MIN 2 CR I 1

SHUTOUTS

1/15/01, Tugnutt 31 saves (3-0 at CBJ); 3/15/03, Denis 24 saves (5-0 at CBJ); 4/2/03, Denis 27 saves (3-0 at CBJ); CBJ 7 3/24/04, Denis 20 saves (2-0 at CBJ); 11/23/07, Leclaire 32 saves (4-0 at MIN); 12/6/13, McElhinney 20 saves (4-0 at CBJ);

3/2/17, Bobrovsky 38 saves (1-0 at CBJ)

MIN 3 3/10/02, Roloson 14 saves (0-5 at MIN); 10/14/06, Fernandez 24 saves (0-5 at MIN); 4/7/13, Backstrom 24 saves (3-0 at CBJ)

HAT TRICKS CBJ

1/10/09, Filatov against Harding (3) (4-2 W at CBJ) MIN 3/10/02, Gaborik against Tugnutt (3) (0-5 L at MIN); 1/5/16, Parise against Forsberg (2) and EN (2-4 L at CBJ) 2

PENALTY SHOTS

CBJ

MIN 2 1/29/13, Bouchard unsuccessful against Mason (2-3 at MIN); 1/29/15, Parise unsuccessful against Bobrovsky (3-1 W at MIN)



MONTREAL CANADIENS

Bell Centre / 1909 Avenue des Canadiens-de-Montreal / Montreal, QC H4B 5G0 montrealcanadiens.com / p: 514.932.2582 / @CanadiensMTL



DIRECTORY

First Season: 1909-10 **Home Ice:** Bell Centre

Capacity: 21,302 (opened in 1996)

Playoff Appearances: 83 (most recent, 2016-17) Stanley Cup Titles: 24 (most recent, 1993) EVP and General Manager: Marc Bergevin

Head Coach: Claude Julien **Associate Coach:** Kirk Muller

Assistant Coaches:

Dominique Ducharme, Luke Richardson **Public Relations Contact:** Dominick Saillant

TSN Play-by-Play: John Bartlett **TSN Color Analyst:** Dave Poulin

TSN 690 Play-by-Play: Dan Robertson TSN 690 Color Analyst: Sergio Momesso

RDS Play-by-Play: Pierre Houde RDS Color Analyst: Marc Denis

98.5 FM Cogeco Play-by-Play: Martin McGuire **98.5 FM Cogeco Color Analyst:** Danny Dubé

2019-20 SCHEDULE

DATE	HOME/AWAY	START (ET)
Nov. 12, 2019	at MTL	7:00 PM
Nov. 19, 2019	at CBJ	7:00 PM
Feb. 2, 2020	at MTL	2:00 PM

2018-19 SEASON

Record: 44-30-8, 96 pts. **Home:** 25-12-4, 54 pts. **Away:** 19-18-4, 42 pts. **Playoffs:** Did not qualify

LEADERS

Points: Max Domi, 72

Goals: Brendan Gallagher, 33 **Assists:** Max Domi, 44

+/-: Tomas Tatar, 21 **Def. Points:** Jeff Petry, 46

Goaltending: Carey Price, 35-24-6, 2.49 GAA

2018-19 RESULTS (1-2-0)

DATE		RES	ULT			-	ATTN			W/L	. G(DALTE	NDERS			G	W GO	AL							
Jan. 18, 2019		MTL	4, at	CBJ 1		1	8,892	<u>-</u>		Car	ey P	rice / J	oonas Korpisalo			To	mas T	atar							
Feb. 19, 2019		at M	TL 3,	CBJ 2		2	20,858	3		Care	ey P	rice / S	Sergei Bobrovsky			To	mas T	atar							
Mar. 28, 2019		at Cl	3J 6, I	MTL 2		1	8,641			Ser	gei I	Bobrov	sky / Carey Price			Α	rtemi l	Panar	in						
GOALS BY PERIOD	1	ST	2NI)	3RD)	ОТ	то	TAL				SHOTS BY PERIOD		1ST	21	ID	3RD)	ОТ	TOT	AL			
Columbus		0		4	5	5	-		9				Columbus		31		33	34	ļ	-		98			
Montreal		4		2	3	3	-		9				Montreal		30		22	34	ļ	-		86			
POWER PLAY	G	OALS		P	ATTE	MPTS			РСТ				PENALTY KILLING	K	(ILLS		P	ATTE	иртѕ		P	СТ			
Columbus		0			6	<u>,</u>			0.0				Columbus		8			8			100	0.0			
Montreal		0			8	3			0.0				Montreal		6			6	,		100	0.0			
SKATERS																									
COLUMBUS	GΡ	G	Α	Р	+/-	PIM	PP	SH	GW	EN	S	%	MONTREAL	GP	G	Α	Р	+/-	PIM	PP	SH	GW	EN	S	%
Oliver Bjorkstrand	3	3	0	3	3	2	0	0	0	0	9	33.3	Max Domi	3	1	3	4	0	7	0	0	0	0	4	25.0
Josh Anderson	3	1	1	2	-1	4	0	0	0	0	7	14.3	Tomas Tatar	3	3	0	3	1	0	0	0	2	0	10	30.0
Brandon Dubinsky	3	1	1	2	1	0	0	0	0	1	8	12.5	Shea Weber	3	0	3	3	0	2	0	0	0	0	2	0.0
Nick Foligno	3	1	1	2	1	7	0	0	0	0	5	20.0	Joel Armia	3	2	0	2	4	0	0	0	0	1	7	28.6
Riley Nash	3	1	1	2	3	0	0	0	0	0	9	11.1	Brett Kulak	3	1	1	2	0	0	0	0	0	0	4	25.0
GOALTEND	IN	G																							
		/IN	GA	GA	A S	0 V	v i		TL	SA		SV%	MONTREAL C	SP M	IN	GA	GAA	S) W	, I	L 01	ΓL	SA	5	SV%

Sergei Bobrovsky 2 118

Joonas Korpisalo 1

5 2.54

3

60

3.01

0

0

0

60

.917

.880

Carey Price

3 176

8 2.72

0

.918

MONTREAL CANADIENS

COLUMBUS VS. MONTREAL ALL-TIME

SEASON	W-L-T/O	HOME	AWAY	GF-GA	SF-SA	PP	PK	PIM
2000-01	1-0-0-0	0-0-0-0	1-0-0-0	2-0	16-27	0-of-4	6-of-6	17-15
2001-02	0-2-0-0	0-1-0-0	0-1-0-0	2-7	49-42	0-of-10	4-of-5	10-20
2002-03	1-0-0-0	0-0-0-0	1-0-0-0	2-1	26-39	2-of-4	5-of-5	16-14
2003-04	0-0-1-0	0-0-0-0	0-0-1-0	1-1	36-31	1-of-3	5-of-5	15-11
2005-06	DID NOT PLAY	•						
2006-07	0-1-0	0-1-0	0-0-0	2-3	33-28	0-of-4	5-of-7	14-8
2007-08	1-0-0	0-0-0	1-0-0	3-0	22-31	0-of-3	6-of-6	21-15
2008-09	1-0-0	1-0-0	0-0-0	3-3	28-37	0-of-8	5-of-7	14-16
2009-10	0-1-0	0-0-0	0-1-0	3-5	36-29	2-of-4	3-of-3	6-8
2010-11	1-0-0	1-0-0	0-0-0	3-0	24-29	1-of-3	3-of-3	6-6
2011-12	1-0-0	0-0-0	1-0-0	2-2	28-20	0-of-4	3-of-3	6-8
2012-13	DID NOT PLAY	•						
2013-14	1-1-1	0-0-1	1-1-0	8-9	98-103	2-of-17	8-of-11	34-46
2014-15	0-3-0	0-2-0	0-1-0	5-11	75-82	1-of-7	8-of-12	36-28
2015-16	2-1-0	1-0-0	1-1-0	11-6	74-90	2-of-6	610-of-13	29-30
2016-17	2-0-1	2-0-0	0-0-1	12-2	90-97	5-of-11	6-of-7	16-24
2017-18	2-1-0	1-0-0	1-1-0	8-6	88-97	2-of-10	6-of-7	14-20
2018-19	1-2-0	1-1-0	0-1-0	9-9	98-86	0-of-6	8-of-8	26-22
TOTAL	14-12-1-2	7-5-0-1	7-7-1-1	76-65	821-868	18-of-104	91-of-108	280-291

OVERALL

Current Streak: Last 10 Games: Last Win: **Last Regulation Loss:**

Most Lopsided Win: Most Lopsided Loss: Last Tie:

Last OT Game: OT Record (W-L-T):

Most Goals Scored: Most Goals Allowed: Most Goals, Both Teams: Longest Win Streak: Longest Pts. Streak: **Longest Pointless Streak:**

Longest Winless Streak:

1-0-0 since 3/28/19

6-3-1

3/28/19, 6-2 at CBJ 2/19/19, 2-3 at MTL 10, 11/4/16 (10-0 at CBJ)

3, 3x (1/18/19 most recent, 1-4 at CBJ 11/11/03, 1-1 at MTL 11/14/17, 2-1 OTW at MTL

4-2-1

10, 11/4/16 (10-0 W at CBJ) 5, 3x (2/26/15 most recent, 2-5 L at CBJ) 5, 2/26/15 (2-5 L)

10, 11/4/16 (10-0 W at CBJ) 4, 1/25/16 - 12/23/16 6, 1/25/16 - 11/14/17, (5-0-0-1)

4, 1/14/15 - 12/1/15 4, 1/14/15 - 12/1/15 (0-4-0-0) AT CBJ

1-0-0 since 3/28/19 6-3-1 3/28/19, 6-2 1/18/19, 1-4 10, 11/4/16 (10-0) 3, 2x (1/18/19 most recent, 1-4 at CBJ)

None 11/15/13, 2-3 SOL

1-1-0

10, 11/4/16 (10-0 W) 10, 11/4/16 (10-0 W) 4, 1/25/16 - 3/12/18

4, 1/25/16 - 3/12/18 (4-0-0-0) 2, 2x, 1/14/15 - 2/26/15, most recent 3, 11/15/13 - 2/26/15 (0-2-0-1)

AT MTL

0-2-0 since 11/27/17 11/14/17, 2-1 OT 2/19/19, 2-3

3, 2x (1/26/16 most recent, 5-2)

3, 4/6/02 (1-4) 11/11/03, 1-1 11/14/17, 2-1 OTW 3-1-1

5, 1/26/16 (5-2 W)

5, 2x (10/17/13 most recent, 3-5 L) 8, 2x (10/17/13 most recent, 3-5 L) 1, 7x, 11/14/17, most recent

3, 2x, 1/26/16 - 11/14/17 most recent (2-0-0-1) 2, 2x, 11/27/17 - current, most recent

2, 2x, 11/27/17 - current, most recent (0-2-0-0)

ALL-TIME RESULTS

2000-01 12/18	(1-0-0-0) CBJ 2, at MTL 0	2001-02 10/12	(0-2-0-0) MTL 3, at CBJ 1	2002-03 2/13 CF	(1-0-0-0) 3J 2, at MTL 1 OT	2003-0 -	4 (0-0-1-0) CBJ 1, at MTL 1 OT	2005-	06 (0-0-0) OT PLAY	2006-07 2/18	(0-1-0) MTL 3, at CBJ 2
12/10	CDJ 2, at WITE 0	4/6	at MTL 4, CBJ 1	2/13 CI	55 2, at WITE 1 OT	11/11	CBJ 1, at MIL 1 OI	או טוט אי	JI FLAT	2/10	WITE 3, at CBJ 2
2007-08	(1-0-0)	2008-09	(1-0-0)	2009-10	(0-1-0)	2010-11	(1-0-0)	2011-1	2 (1-0-0)	2012-13	(0-0-0)
2/23	CBJ 3, at MTL 0	11/7 a	t CBJ 4, MTL 3 SO	11/24	at MTL 5, CBJ 3	11/2	at CBJ 3, MTL 0	12/6	CBJ 3, at MTL 2 SO	DID NOT	PLAY
2013-14	(1-1-1)	2014-15	(0-3-0)	2015-16	(2-1-0)	2016-17	(2-0-1)	2017-1	8 (2-1-0)	2018-19	(1-2-0)
10/17	at MTL 5, CBJ 3	1/14	MTL 3, at CBJ 2	12/1	at MTL 2, CBJ 1	11/4	at CBJ 10, MTL 0	11/14	CBJ 2, at MTL 1 OT	1/18	MTL 4, at CBJ 1
11/15 M	TL 3, at CBJ 2 SO	2/21	at MTL 3, CBJ 1	1/25	at CBJ 5, MTL 2	12/23	at CBJ 2, MTL 1	11/27	at MTL 3, CBJ 1	2/19	at MTL 3, CBJ 2
3/20	CBJ 3, at MTL 2	2/26	MTL 5. at CBJ 2	1/26	CBJ 5, at MTL 2	2/28	at MTL 1. CBJ 0 OT	3/12	at CB15, MTL2	3/28	at CB16, MTL 2

SHUTOUTS

12/18/00, Tugnutt 27 saves (2-0 at MTL); 2/23/08, Leclaire 31 saves (3-0 at MTL); 11/2/10, Garon 29 saves (3-0 at CBJ); **CBJ**

11/4/16, Bobrovsky 30 saves (10-0 at CBJ) 2/28/17, Price 26 saves (0-1 OT at MTL)

HAT TRICKS

MTL

CBJ 1/25/16, Cam Atkinson against Condon (3) (5-2 W at CBJ)

MTL 0 None

PENALTY SHOTS

CBJ

MTL 3/20/14, Eller unsuccessful against Bobrovsky (3-2 W at MTL)

***NASHVILLE PREDATORS



NASHVILLE PREDATORS

Bridgestone Arena / 501 Broadway / Nashville, TN 37203 nashvillepredators.com / p: 615.770.2100 / @PredsNHL



DIRECTORY

First Season: 1998-99

Home Ice: Bridgestone Arena **Capacity:** 17,113 (opened in 1996)

Playoff Appearances: 12 (most recent, 2018-19)

Stanley Cup Titles: None

Pres. of Hockey Operations and GM: David Poile

Head Coach: Peter Laviolette **Associate Coach:** Kevin McCarthy

Assistant Coaches: Dan Muse, Dan Lambert **Public Relations Contact:** Kevin Wilson

TV Play-by-Play: Willy Daunic TV Color Analyst: Chris Mason Radio Play-by-Play: Pete Weber Radio Color Analyst: Hal Gill

2019-20 SCHEDULE

 DATE
 HOME/AWAY
 START (ET)

 Feb. 22, 2020
 at NSH
 8:00 PM

 Mar. 14, 2020
 at CBJ
 7:00 PM

2018-19 SEASON

Record: 47-29-6, 100 pts. **Home:** 25-14-2, 52 pts. **Away:** 22-15-4, 48 pts.

Playoffs: Lost 4-2 (DAL) in First Round

LEADERS

Points: Ryan Johansen, 64 **Goals:** Viktor Arvidsson, 34 **Assists:** Ryan Johansen, 50

+/-: Nick Bonino & Mattias Ekholm, 27

Def. Points: Roman Josi, 56

Goaltending: Pekka Rinne, 30-19-4, 2.42 GAA

2018-19 RESULTS (2-0-0)

DATE Jan. 10, 2019 Mar. 30, 2019			H 3 (OT) H 2	ATTN 17,065 17,751		W/L GOALTENDERS Joonas Korpisalo / Pekka Rinne Sergei Bobrovsky / Juuse Saros			DAL i Panarin Bjorkstran	d	
GOALS BY PERIOD	1ST	2ND	3RD	ОТ	TOTAL	SHOTS BY PERIOD	1ST	2ND	3RD	ОТ	TOTAL
Columbus	4	2	2	1	9	Columbus	19	23	22	1	65
Nashville	1	1	3	0	5	Nashville	20	15	25	0	60
POWER PLAY	GOALS	;	ATTEMPT	s	PCT	PENALTY KILLING	KILLS		ATTEMPT	S	PCT
Columbus	2		7		28.6	Columbus	4		4		100.0
Nashville	0		4		0.0	Nashville	5		7		71.4

SKATERS

COLUMBUS	GP	G	Α	P	+/-	PIM	PP	SH	GW	EN	S	%	NASHVILLE	GP	G	Α	P	+/-	PIM	PP	SH	GW	EN	S	%
Artemi Panarin	2	2	4	6	3	0	2	0	1	0	3	66.7	Viktor Arvidsson	2	2	0	2	0	4	0	1	0	0	6	33.3
Boone Jenner	2	3	0	3	0	2	0	0	0	0	5	60.0	Mattias Ekholm	2	1	1	2	0	0	0	0	0	0	7	14.3
Cam Atkinson	2	2	1	3	0	0	0	0	0	0	8	25.0	Nick Bonino	2	1	0	1	0	0	0	0	0	0	2	50.0
Zach Werenski	2	0	2	2	1	0	0	0	0	0	5	0.0	Filip Forsberg	2	1	0	1	-1	2	0	0	0	0	5	20.0
Matt Duchene	1	0	2	2	3	0	0	0	0	0	2	0.0	Ryan Johansen	2	0	1	1	0	0	0	0	0	0	3	0.0

GOALTENDING

COLUMBUS	GΡ	MIN	GΑ	GAA	SO	W	L	OTL	SA	SV%	NASHVILLE	GP	MIN	GΑ	GAA	SO	W	L	OTL	SA	SV%
Sergei Bobrvosky	1	60	2	2.02	0	1	0	0	25	.920	Pekka Rinne	1	61	4	3.91	0	0	0	1	33	.879
Joonas Korpisalo	1	61	3	2.93	0	1	0	0	35	.914	Juuse Saros	1	59	5	5.08	0	0	1	0	32	.844

NASHVILLE PREDATORS

COLUMBUS VS. NASHVILLE ALL-TIME

SEASON	W-L-T/O	HOME	AWAY	GF-GA	SF-SA	PP	PK	PIM
2000-01	3-2-0-0	1-1-0-0	2-1-0-0	15-10	136-149	2-of-20	21-of-26	71-63
2001-02	2-2-0-1	2-0-0-1	0-2-0-0	9-10	126-133	2-of-24	21-of-22	103-90
2002-03	1-3-1-0	1-1-0-0	0-2-1-0	6-15	102-168	2-of-17	17-of-23	72-62
2003-04	2-4-0-0	1-2-0-0	1-2-0-0	17-21	181-192	6-of-27	29-of-33	159-141
2005-06	3-5-0	2-2-0	1-3-0	23-34	242-267	7-of-45	52-of-68	148-108
2006-07	0-7-1	0-3-1	0-4-0	12-27	245-203	3-of-38	33-of-40	116-124
2007-08	1-6-1	1-3-0	0-3-1	11-24	280-231	4-of-30	33-of-39	142-120
2008-09	3-2-1	3-0-0	0-2-1	17-19	179-164	3-of-20	22-of-23	72-68
2009-10	1-1-4	1-1-1	0-0-3	13-16	173-210	5-of-21	22-of-24	46-40
2010-11	2-3-1	2-0-1	0-3-0	13-14	183-155	4-of-23	17-of-19	56-62
2011-12	1-4-1	0-2-1	1-2-0	15-23	182-175	6-of-22	8-of-17	63-70
2012-13	4-1-0	2-0-0	2-1-0	14-12	167-152	5-of-12	3-of-6	33-60
2013-14	1-1-0	0-1-0	1-0-0	1-4	55-57	0-of-7	3-of-4	13-19
2014-15	0-2-0	0-1-0	0-1-0	2-7	53-77	2-of-6	8-of-8	16-12
2015-16	1-1-0	1-0-0	0-1-0	5-5	37-87	0-of-2	5-of-6	14-6
2016-17	0-2-0	0-1-0	0-1-0	6-8	71-64	0-of-3	2-of-3	8-10
2017-18	0-2-0	0-1-0	0-1-0	3-7	67-56	0-of-5	7-of-9	30-22
2018-19	2-0-0	1-0-0	1-0-0	9-5	65-60	2-of-7	4-of-4	8-14
TOTAL	27-48-1-10	18-19-0-5	9-29-1-5	191-261	2,544-2,600	53-of-329	307-374	1,170-1,091
		OVERALL		AT CB.	l		AT NSH	

Current Streak: Last 10 Games: **Last Win: Last Regulation Loss: Most Lopsided Win: Most Lopsided Loss:** Last Tie: Last OT Game: OT Record (W-L-T): Most Goals Scored: **Most Goals Allowed: Most Goals, Both Teams: Longest Win Streak:** Longest Pts. Streak:

OVERALL 2-0-0 since 1/10/19 3-7-0 3/30/19, 5-2 at NSH 4/7/18, 2-4 at NSH 4, 3x (11/20/15 most recent, 4-0 at CBJ) 5, 2x (1/21/06 most recent, 2-7 at NSH) 11/16/02, 1-1 at NSH 1/10/19, 4-3 OTW at CBJ 7-10-1 11, 12/22/11 (5-6 L at NSH) 3, 2/16/04 - 10/26/05 5, 12/31/09 - 12/1/10 (2-0-0-3) 6, 2x, 11/15/06 - 1/18/07, most recent

AT CBJ 1-0-0 since 1/10/19 4-5-1 1/10/19, 4-3 OT 11/7/17, 1-3 4, 2x, (11/20/15 most recent, 4-0) None 1/10/19, 4-3 OTW 4-5-0 5, 10/17/08 (5-3 W) 6, 1/29/04 (4-6 L) 10, 1/29/04 (4-6 L) 3, 10/17/08 - 3/31/09

4, 11/16/00 (5-1) 3-5-1

1-0-0 since 3/30/19

4-6-0

3/30/19, 5-2

4/7/18, 2-4

4, 3x (12/22/14 most recent, 1-5) 5, 2x (1/21/06 most recent, 2-7) 11/16/02, 1-1 1/19/13, 3-2 SOW 5, 5x (3/30/19 most recent, 5-2 W at NSH) 5, 4x (3/30/19 most recent, 5-2 W) 7, 2x (1/21/06 most recent, 2-7 L at NSH) 7, 2x (1/21/06 most recent, 2-7 L) 11, 12/22/11 (5-6 L) 2, 4/4/13 - 3/8/14 5, 12/31/09 - 2/22/11 (3-0-0-2) 4, 4/4/09 - 3/20/10 (0-0-0-4) **Longest Pointless Streak:** 5, 12/27/07 - 3/05/09 3, 11/15/06 - 1/13/07 **Longest Winless Streak:** 12, 11/15/06 - 12/27/07 (0-10-0-2) 6, 11/15/06 - 12/23/07 (0-5-0-1) 17, 11/18/06 - 4/8/11 (0-12-0-5)

ALL-TIME RESULTS

2000-01 (3-2-0	-0) 2001-02 (2-2-0-1)	2002-03 (1-3-1-0)	2003-04 (2-4-0-0)	2005-06 (3-5-0)	2006-07 (0-7-1)
11/16 CBJ 5, at NS	H 1 11/17 at NSH 3, CBJ 2	11/16 CBJ 1, at NSH 1 OT	10/18 at NSH 3, CBJ 2	10/26 at CBJ 3, NSH 2 OT	11/15 NSH 5, at CBJ 4
2/8 at NSH 3, CE	J 1 1/6 at CBJ 4, NSH 3	1/6 NSH 5, at CBJ 1	11/26 at NSH 4, CBJ 2	11/23 NSH 4, at CBJ 2	11/18 at NSH 4, CBJ 2
2/10 at CBJ 3, NS	H 2 1/19 at NSH 2, CBJ 1	1/30 at CBJ 2, NSH 1	12/4 NSH 4, at CBJ 2	12/17 at NSH 7, CBJ 3	11/20 NSH 3, at CBJ 1
3/1 CBJ 5, at NS	H 2 2/9 NSH 1, at CBJ 0 OT	2/8 at NSH 3, CBJ 2	1/29 NSH 6, at CBJ 4	12/23 NSH 5, at CBJ 4	1/12 at NSH 2, CBJ 0
3/19 NSH 2, at CE	J 1 4/4 at CBJ 2, NSH 1	2/25 at NSH 5, CBJ 0	2/16 at CBJ 4, NSH 2	1/21 at NSH 7, CBJ 2	1/13 NSH 4, at CBJ 1
			3/27 CBJ 3, at NSH 2 OT	1/28 at CBJ 4, NSH 3	1/18 at NSH 4, CBJ 0
				2/11 at NSH 5, CBJ 2	2/25 NSH 4, at CBJ 3 SO
				4/3 CBJ 3, at NSH 1	3/10 at NSH 2, CBJ 1
2007-08 (1-6	-1) 2008-09 (3-2-1)	2009-10 (1-1-4)	2010-11 (2-3-1)	2011-12 (1-4-1)	2012-13 (4-1-0)
11/10 at NSH 4, CBJ 3			11/22 at CBJ 2, NSH 0	10/7 NSH 3, at CBJ 2	1/19 CBJ 3, at NSH 2 SO
11/12 NSH 4, at CE	J 1 10/18 at NSH 6, CBJ 3	12/10 at NSH 4, CBJ 3 SO	12/1 NSH 4, at CBJ 3 SO	11/19 CBJ 4, at NSH 3 OT	3/19 at CBJ 4, NSH 3
12/23 NSH 3, at CI	J 1 12/11 at CBJ 2, NSH 1 SO	12/14 NSH 5, at CBJ 3	1/2 at NSH 4, CBJ 1	12/8 NSH 4, at CBJ 3 OT	3/23 at NSH 5, CBJ 2
12/27 at NSH 4, CE	J 3 3/05 at NSH 4, CBJ 2	12/31 NSH 2, at CBJ 1 OT	2/22 at CBJ 4, NSH 0	12/22 at NSH 6, CBJ 5	4/4 CBJ 3, at NSH 1
1/12 at CBJ 2, NSH 1	SO 3/31 at CBJ 2, NSH 1	1/26 at CBJ 3, NSH 2	2/27 at NSH 3, CBJ 2	1/19 NSH 3, at CBJ 0	4/27 at CBJ 3, NSH 1
1/31 at NSH 4, CE	J 2 4/4 at NSH 5, CBJ 4 SO	3/20 at NSH 1, CBJ 0 OT	4/8 at NSH 4, CBJ 1	1/23 at NSH 4, CBJ 1	
3/25 at NSH 3, CE	10				
3/28 NSH 2, at CE	10				
2013-14 (1-1	-0) 2014-15 (0-2-0)	2015-16 (1-1-0)	2016-17 (0-2-0)	2017-18 (0-2-0)	2018-19 (2-0-0)
11/27 NSH 4, at CE		11/20 at CBJ 4, NSH 0	1/26 at NSH 4, CBJ 3	11/7 NSH 3, at CBJ 1	1/10 at CBJ 4, NSH 3 OT
3/8 CRI1 at NS		3/26 at NSH 5 CB L1	2/19 NSH 4 at CR I 3	4/7 at NSH 4 CB12	3/30 CBL5 at NSH 2

SHUTOUTS

NSH

CBJ	4	11/22/10, Mason 27 saves (2-0 at CBJ); 2/22/11, Mason 20 saves (4-0 at CBJ); 3/8/14, Bobrovsky 28 saves (1-0 at NSH);
		11/20/15, Bobrovsky 39 saves (4-0 at CBJ)

2/9/02, Vokoun 25 saves (0-1 OT at CBJ); 2/25/03, Vokoun 19 saves (0-5 at NSH); 1/12/07, Vokoun 22 saves (0-2 at NSH); 1/18/07, Mason 33 saves (0-4 at NSH); 3/25/08, Ellis 36 saves (0-3 at NSH); 3/28/08, Ellis 43 saves (0-2 at CBJ); 3/20/10, Rinne 33 saves (0-1 OT at NSH); 1/19/12, Rinne 38 saves (0-3 at CBJ); 11/27/13, Mazanec 19 saves (0-4 at CBJ)

HAT TRICKS

CBJ	2	2/10/01, Sanderson against Dunham (3) (3-2 W at CBJ); 12/22/11, Carter against Rinne (3) (5-6 L at NSH)
NSH	2	12/14/09, Sullivan against Mason (3) (3-5 L at CBJ); 4/7/18, Forsberg against Korpisalo (2) and EN (2-4 L at NSH)

PENALTY SHOTS

IALI I JI	1013	
CBJ	4	3/19/01, Vyborny goal against Vokoun (1-2 L at CBJ); 12/17/05, Vyborny goal against Vokoun (3-7 L at NSH);
		1/21/06, Letowski unsuccessful against Vokoun (2-7 L at NSH); 3/30/19, Atkinson unsuccessful against Saros (5-2 W at NSH)
NSH	1	12/23/05 Sullivan unsuccessful against Denis (4-5 Lat CRI)

NEW JERSEY DEVILS



NEW JERSEY DEVILS

Prudential Center / 25 Lafayette St. / Newark, NJ 07102 newjerseydevils.com / p: 973.757.6100 / @NJDevils



DIRECTORY

First Season: 1974-75

(Relocated from Denver in 1982) **Home Ice:** Prudential Center **Capacity:** 16,514 (opened in 2007)

Playoff Appearances: 23 (most recent, 2017-18) Stanley Cup Titles: 3 (most recent, 2003) EVP & General Manager: Ray Shero

Head Coach: John Hynes **Assistant Coaches:**

Alain Nasreddine, Rick Kowalsky, Mike Grier **Public Relations Contact:** Peter Albietz

TV Play-by-Play: Steve Cangialosi
TV Color Analyst: Ken Daneyko
Radio Play-by-Play: Matt Loughlin
Radio Color Analyst: Glenn "Chico" Resch

ATTN

2019-20 SCHEDULE

DATE	HOME/AWAY	START (ET)
Dec. 21, 2019	at CBJ	7:00 PM
Jan. 18, 2020	at CBJ	7:00 PM
Feb. 16, 2020	at NJD	6:00 PM
Mar. 23, 2020	at NJD	7:00 PM

2018-19 SEASON

Record: 31-41-10, 72 pts. **Home:** 20-14-7, 47 pts. **Away:** 11-27-3, 25 pts. **Playoffs:** Did not qualify

LEADERS

Points: Kyle Palmieri, 50 **Goals:** Kyle Palmieri, 27 **Assists:** Nico Hischier, 30 +/-: Ben Lovejoy, 1

Def. Points: Damon Severson, 39

GW GOAL

Goaltending: Mackenzie Blackwood, 10-10-0, 2.61 GAA

2018-19 RESULTS (4-0-0)

RESULT

DATE

DAIL		ILL	OLI							**/	- 01	JALIL	IDENS			91		AL							
Dec. 20, 2018		at CBJ 2, NJD 1 15,595				Ser	gei l	Bobrov	sky / Mackenzie Blackv	vood		Ca	m At	kinsoı	n										
Dec. 23, 2018		CBJ:	3, at N	ND 0)	1	2,872			Ser	gei l	Bobrov	sky / Keith Kinkaid			Ca	m At	kinsoı	n						
Jan. 15, 2019		at CE	3J 4, N	JD 1		1	6,377			Joc	nas	Korpis	alo / Keith Kinkaid			Во	one .	Jenne	r						
Mar. 5, 2019		CBJ :	2, at N	JJD 1	(SO)	1	2,085			Ser	gei l	Bobrov	sky / Cory Schneider			Ca	m At	kinsoı	n						
GOALS BY PERIOD	15	т	2NE)	3RD)	ОТ	то	TAL				SHOTS BY PERIOD	,	1ST	2N	D	3RD)	ОТ	TOT	AL			
Columbus		7	3	3	0)	0		10				Columbus		34	3	8	36	,)	2	1	10			
New Jersey		0	3	3	0)	0		3				New Jersey		32	3	7	58	3	2	1.	29			
POWER PLAY	GC	ALS		ļ	ATTE	MPTS			PCT				PENALTY KILLING	i K	ILLS		ļ	ATTE	MPTS		PO	т			
Columbus		1			13	3			7.7				Columbus		9			9	1		100	0.0			
New Jersey		0			9)			0.0				New Jersey		12			13	3		92	2.3			
SKATERS																									
	GP	G	Α	Р	+/-	PIM	PP	SH	GW	EN	S	%	NEW JERSEY	GP	G	Α	P	+/-	PIM	PP	SH	GW	EN	S	%
Cam Atkinson	4	4	1	5	5	0	0	0	2	0	17	23.5	Blake Coleman	4	1	1	2	-3	0	0	0	0	0	9	11.1
Artemi Panarin	4	2	2	4	3	0	0	0	0	0	11	18.2	Travis Zajac	4	1	0	1	-3	4	0	0	0	0	5	20.0
Pierre-Luc Dubois	4	1	2	3	4	2	1	0	0	0	7	14.3	Taylor Hall	2	1	0	1	-1	0	0	0	0	0	9	11.1
David Savard	4	0	2	2	3	2	0	0	0	0	2	0.0	Andy Greene	4	0	1	1	-2	0	0	0	0	0	6	0.0
Zach Werenski	4	0	2	2	2	2	0	0	0	0	3	0.0	Ben Lovejoy	3	0	1	1	1	0	0	0	0	0	8	0.0

W/L GOALTENDERS

GOALTENDING

Sergei Bobrovsky 3 183

Joonas Korpisalo 1 60

GP MIN

GA GAA

1.00

1 3 0 0

2 0.66

COLUMBUS

SV%

.980

.967

NEW JERSEY

Keith Kinkaid

Cory Schneider 1 65

Mackenzie Blackwood 2

GP MIN

2 91

87

GA GAA

1.38

4.63

1 0.92

SO

0 0 0 1

SA

18

47

SV%

.944

.957

.844

SA

NEW JERSEY DEVILS

COLUMBUS VS. NEW JERSEY ALL-TIME

SEASON	W-L-T/O	HOME	AWAY	GF-GA	SF-SA	PP	PK	PIM
2000-01	0-1-1-0	0-1-0-0	0-0-1-0	5-8	39-75	0-of-8	5-of-9	25-33
2001-02	1-0-0-0	1-0-0-0	0-0-0-0	3-1	23-30	0-of-0	1-of-1	9-7
2002-03	1-1-0-0	1-0-0-0	0-1-0-0	6-5	49-65	3-of-11	12-of-12	34-32
2003-04	0-1-0-0	0-1-0-0	0-0-0-0	3-4	31-39	1-of-5	2-of-3	11-15
2005-06	1-0-0	1-0-0	0-0-0	3-2	39-30	1-of-5	7-of-7	21-17
2006-07	0-1-0	0-0-0	0-1-0	0-1	22-21	0-of-4	5-of-5	27-15
2007-08	DID NOT PLAY	•						
2008-09	0-1-0	0-1-0	0-0-0	1-2	27-28	0-of-3	0-of-1	2-of-6
2009-10	0-1-0	0-0-0	0-1-0	3-6	22-30	0-of-3	3-of-6	19-23
2010-11	0-1-0	0-1-0	0-0-0	0-3	13-31	0-of-1	4-of-4	8-0
2011-12	0-0-1	0-0-0	0-0-1	1-1	36-24	0-of-6	3-of-3	6-12
2012-13	DID NOT PLAY	•						
2013-14	3-1-0	2-0-0	1-1-0	12-11	96-111	1-of-12	9-of-12	32-30
2014-15	2-2-0	1-1-0	1-1-0	8-9	122-97	2-of-13	13-of-17	48-38
2015-16	4-1-0	2-0-0	2-1-0	18-8	125-130	2-of-14	17-of-20	49-33
2016-17	3-1-0	1-1-0	2-0-0	10-6	106-119	0-of-6	7-of-9	31-19
2017-18	3-1-0	1-1-0	2-0-0	14-9	139-126	2-of-16	8-of-8	18-34
2018-19	4-0-0	2-0-0	2-0-0	10-3	110-129	1-of-13	9-of-9	25-33
TOTAL	22-13-1-1	12-7-0-0	10-6-1-1	97-79	999-1,085	13-of-120	105-of-126	365-347

Current Streak: Last 10 Games: Last Win: Last Regulation Lo

Last Win: Last Regulation Loss: Most Lopsided Win: Most Lopsided Loss: Last Tie:

Last OT Game: OT Record (W-L-T): Most Goals Scored:

Most Goals Allowed: Most Goals, Both Teams: Longest Win Streak: Longest Pts. Streak:

Longest Pointless Streak: Longest Winless Streak: OVERALL

7-0-0 since 12/8/17

9-1-0 3/5/19, 2-1 SO at NJD

12/5/17, 1-4 at CBJ 5, 2x (2/10/18 most recent, 6-1 at CBJ)

4, 2/4/17 (1-5 at CBJ) 12/27/00, 2-2 at NJD 3/5/19, 2-1 SOW at NJD

4-1-1 6 3x (2

6, 3x (2/10/18 most recent, 6-1 W at CBJ) 6, 2x (3/23/10 most recent, 3-6 L at NJD) 9, 4x (3/19/16 most recent, 6-3 W at CBJ)

7, 12/8/17 - current

7, 12/8/17 - current (7-0-0-0) 4, 10/28/06 - 3/20/11

5, 10/28/06 - 11/23/11 (0-4-0-1)

AT CBJ

3-0-0 since 2/10/18 7-3-0 1/15/19, 4-1 12/5/17, 1-4

5, 2x (2/10/18 most recent, 6-1)

4, 2/4/17 (1-5) None 3/31/15, 3-2 OTW 2-0-0

6, 3x (2/10/18 most recent, 6-1 W) 6, 12/31/00 (3-6 L)

9, 3x (3/19/16 most recent, 6-3 W) 3, 2x, 2/10/18 - current, most recent

3, 2x, 2/10/18 - current, most recent (3-0-0-0) 2, 1/16/09 - 3/20/11

2, 1/16/09 - 3/20/11 (0-2-0-0)

AT NJD

6-0-0 since 3/5/17 9-1-0 3/5/19, 2-1 SO 3/20/16, 1-2

3, 3x (12/23/18 most recent, 3-0) 3, 2x, (2/27/14 most recent, 2-5)

12/27/00, 2-2 3/5/19, 2-1 SOW 2-1-1 5, 12/8/17 (5-3 W)

5, 12/8/1/ (5-3 W) 6, 3/23/10 (3-6 L) 9, 3/23/10 (3-6 L) 6, 3/5/17 - current

6, 3/5/17 - current (6-0-0-0) 3, 10/12/02 - 3/23/10 5, 12/27/00 - 11/23/11 (0-3-1-1)

ALL-TIME RESULTS

2000-01 (0-1-1-0)	2001-02 (1-0-0-0)	2002-03	(1-1-0-0)	2003-04	(0-1-0-0)	2005-06	(1-0-0)	2006-07	(0-1-0)
12/27 CBJ 2, at NJD 2 OT	12/10 at CBJ 3, NJD 1	10/12	at NJD 3, CBJ 2	1/27	NJD 4, at CBJ 3	12/11 at	CBJ 3, NJD 2 OT	10/28	at NJD 1, CBJ 0
12/31 NJD 6, at CBJ 3		12/12	at CBJ 4, NJD 2						
2007-08 (0-0-0)	2008-09 (0-1-0)	2009-10	(0-1-0)	2010-11	(0-1-0)	2011-12	(0-0-1)	2012-13	(0-0-0)
DID NOT PLAY	1/16 NJD 2, at CBJ 1	3/23	at NJD 6, CBJ 3	3/20	NJD 3, at CBJ 0	11/23 at	NJD 2, CBJ 1 SO	DID NOT	PLAY
2013-14 (3-1-0)	2014-15 (2-2-0)	2015-16	(4-1-0)	2016-17	(3-1-0)	2017-18	(3-1-0)	2018-19	(4-0-0)
10/22 at CBJ 4, NJD 1	11/1 at NJD 3, CBJ 2	10/27	CBJ 3, at NJD 1	2/4	NJD 5, at CBJ 1	12/5	NJD 4, at CBJ 1	12/20	at CBJ 2, NJD 1
12/10 at CBJ 5, NJD 4	2/28 NJD 2, at CBJ 0	11/25	CBJ 2, at NJD 1	3/5	CBJ 3, at NJD 0	12/8	CBJ 5, at NJD 3	12/23	CBJ 3, at NJD 0
12/27 CBJ 2, at NJD 1 SO	3/6 CBJ 3, at NJD 2	2/25	at CBJ 6, NJD 1	3/7	at CBJ 2, NJD 0	2/10	at CBJ 6, NJD 1	1/15	at CBJ 4, NJD 1
2/27 at NJD 5, CBJ 2	3/31 at CBJ 3, NJD 2 OT	3/19	at CBJ 6, NJD 3	3/19	CBJ 4, at NJD 1	2/20	CBJ 2, at NJD 1	3/5 (CBJ 2, at NJD 1 SO
		3/20	at NJD 2, CBJ 1						

SHUTOUTS

CBJ 3 3/5/17, Bobrovsky 20 saves (3-0 at NJD); 3/7/17, Bobrovsky 33 saves (2-0 at CBJ); 12/23/18, Bobrovsky 39 saves (3-0 at NJD)
NJD 3 10/28/06, Brodeur 22 saves (0-1 at NJD); 3/20/11, Brodeur 13 saves (0-3 at CBJ); 2/28/15, Schneider 33 Saves (0-2 at CBJ)

HAT TRICKS

CBJ 1 2/25/16, Foligno against Schneider (2) & Kinkaid (1) (6-1 W at CBJ)

NJD 0 None

PENALTY SHOTS

CBJ 4 3/31/15, Dubinsky goal against Schneider (3-2 OTW at CBJ); 3/19/17, Sedlak goal against Schneider (4-1 W at NJD);

3/19/17, Dubinsky goal against Schneider (4-1 W at NJD); 12/20/18, Atkinson goal against Blackwood (2-1 W at CBJ)

NJD 0 None



NEW YORK ISLANDERS

Barclays Center / 620 Atlantic Ave. / Brooklyn, NY 11217 Nassau Veterans Memorial Coliseum / 1255 Hempstead Turnpike / Uniondale, NY 11553

newyorkislanders.com / p: 516.501.6700 / @NYIslanders



DIRECTORY

First Season: 1972-73

Home Ice: Barclays Center / Nassau Coliseum

Capacity: 15,795 (opened in 2012)

Playoff Appearances: 25 (most recent, 2018-19)

Stanley Cup Titles: 4 (most recent, 1983)

President and General Manager: Lou Lamoriello

Head Coach: Barry Trotz

Associate Coach: Lane Lambert

Assistant Coaches: John Gruden, Jim Hiller **Public Relations Contact:** Kimber Auerbach

TV Play-by-Play: Brendan Burke TV Color Analyst: Butch Goring Radio Play-by-Play: Chris King Radio Analyst: Greg Picker

ATTN

0 0

2019-20 SCHEDULE

DATE	HOME/AWAY	START (ET)
Oct. 19, 2019	at CBJ	7:00 PM
Nov. 30, 2019	at NYI *	7:00 PM
Dec. 23, 2019	at NYI ^	7:00 PM
Mar. 30, 2020	at CBJ	7:00 PM

^{*} Barclays Center | ^ Nassau Coliseum

2018-19 SEASON

Record: 48-27-7, 103 pts. **Home:** 24-13-4, 52 pts. **Away:** 24-14-3, 51 pts.

Playoffs: Lost 4-0 (CAR) in East Semifinals

LEADERS

Points: Mathew Barzal, 62 **Goals:** Anders Lee, 28 **Assists:** Mathew Barzal, 44

+/-: Adam Pelech & Casey Cizikas, 22

GW GOAL

2

3

1

2 0 0

0 0

Def. Points: Ryan Pulock, 37

Goaltending: Robin Lehner, 25-13-5, 2.13 GAA

50.0 25.0

20.0

1 10

7 14.3

2018-19 RESULTS (1-3-0)

RESULT

DATE

						-																		
Dec. 1, 2018	'		3,917			Tho	oma:	s Greiss	/ Sergei Bobrovsky			Ca	sey C	izika	5									
Feb. 14, 2019		NYI 3	at C	BJ 0		1	6,531			Tho	oma:	s Greiss	/ Sergei Bobrovsky			Ca	sey C	izika	5					
Mar. 11, 2019		at NY	/I 2, C	BJ 0		1	1,827			Tho	ma:	s Greiss	/ Sergei Bobrovsky			Ry	an Pu	ulock						
Mar. 26, 2019		at CB	3J 4, N	NYI O		1	7,928			Ser	gei l	Bobrovs	ky / Thomas Greiss			Ry	an D	zinge	I					
GOALS BY PERIOD	19	т	2NC)	3RD)	ОТ	то	TAL				SHOTS BY PERIOD	,	IST	2N	D	3RE)	ОТ	TOT	AL		
Columbus		1	2	2	3	}	-		6				Columbus		37	4	1 1	47	7	-	1	25		
NY Islanders		2	4	1	2	2	-		8				NY Islanders		35	3	39	28	3	-	1	02		
POWER PLAY	GC	ALS		F	TTE	иртs		1	РСТ				PENALTY KILLING	K	ILLS		ı	ATTE	MPTS		P	СТ		
Columbus		1			5	;		:	20.0				Columbus		7			7	7		100	0.0		
NY Islanders		0			7	,			0.0				NY Islanders		4			5	5		80	0.0		
SKATERS																								
COLUMBUS	GΡ	G	Α	P	+/-	PIM	PP	SH	GW	EN	S	%	NEW YORK	GP	G	Α	P	+/-	PIM	PP	SH	G 0W	EN	S
Cam Atkinson	4	1	2	3	0	0	0	0	0	1	12	8.3	Casey Cizikas	4	3	0	3	3	2	0	0	2	0	6
Seth Jones	4	0	2	2	-2	0	0	0	0	0	7	0.0	Josh Bailey	4	1	2	3	1	0	0	0	0	0	4

5 0.0

0 10 10.0

12.5

0 8

W/L GOALTENDERS

GOALTENDING

4 1

Matt Duchene

Oliver Bjorkstrand

Pierre-Luc Dubois

COLUMBUS	GP	MIN	GA	GAA	SO	W	L	OTL	SA	SV%	NEW YORK	GP M	IN	GΑ	GAA	SO	W	L	OTL	SA	SV%
Sergei Bobrovsky	4	236	7	1.78	1	1	3	0	101	.931	Thomas Greiss	4 2	37	5	1.27	2	3	1	0	124	.960

Anders Lee

Ryan Pulock

Cal Clutterbuck

COLUMBUS VS. NY ISLANDERS ALL-TIME

SEASON	W-L-T/O	HOME	AWAY	GF-GA	SF-SA	PP	PK	PIM
2000-01	1-0-1-0	0-0-1-0	1-0-0-0	10-8	60-52	3-of-15	5-of-8	24-37
2001-02	1-0-0-0	1-0-0-0	0-0-0-0	4-2	17-41	1-of-3	4-of-4	17-15
2002-03	2-0-0-0	1-0-0-0	1-0-0-0	8-3	54-61	3-of-8	6-of-8	35-35
2003-04	1-0-0-0	1-0-0-0	0-0-0-0	2-1	29-25	0-of-5	6-of-6	17-13
2005-06	1-0-0	1-0-0	0-0-0	3-3	27-40	3-of-7	8-of-10	27-21
2006-07	0-1-0	0-0-0	0-1-0	0-4	26-23	0-of-9	4-of-5	19-27
2007-08	DID NOT PLAY	1						
2008-09	1-0-1	1-0-0	0-0-1	6-5	69-54	2-of-9	5-of-5	12-20
2009-10	0-0-2	0-0-1	0-0-1	4-5	79-53	1-of-7	4-of-4	8-14
2010-11	1-0-0	0-0-0	1-0-0	4-3	38-24	1-of-4	2-of-2	13-27
2011-12	1-0-0	1-0-0	0-0-0	7-3	37-38	2-of-3	2-of-2	19-21
2012-13	DID NOT PLAY	1						
2013-14	3-1-0	2-0-0	1-1-0	11-6	132-119	6-of-18	7-of-9	48-76
2014-15	2-2-0	1-1-0	1-1-0	12-18	131-166	2-of-12	15-of-15	50-44
2015-16	0-3-2	0-1-2	0-2-0	9-18	142-154	1-of-16	12-of-16	48-53
2016-17	3-1-0	2-0-0	1-1-0	18-8	145-105	1-of-6	5-of-5	27-29
2017-18	3-1-0	2-0-0	1-1-0	18-9	172-122	5-of-11	7-of-10	31-33
2018-19	1-3-0	1-1-0	0-2-0	6-8	125-102	1-of-5	7-of-7	20-16
TOTAL	21-12-1-5	14-3-1-3	7-9-0-2	122-104	1,283-1,179	32-of-138	99-of-116	415-481

Current Streak: Last 10 Games: Last Win:

Last Regulation Loss: Most Lopsided Win: Most Lopsided Loss:

Last Tie:

Last OT Game: OT Record (W-L-T): **Most Goals Scored: Most Goals Allowed:** Most Goals, Both Teams: Longest Win Streak:

Longest Pts. Streak: **Longest Pointless Streak:**

Longest Winless Streak:

OVERALL

1-0-0 since 3/26/19 6-4-0

3/26/19, 4-0 at CBJ 3/11/19, 0-2 at NYI 7, 2/25/17 (7-0 at CBJ)

4, 2x (10/20/15 most recent, 0-4 at CBJ)

3/17/01, 3-3 at CBJ 3/18/17, 3-2 OTW at NYI

6-5-1

7, 3x (2/25/17 most recent, 7-0 W at CBJ)

6, 2/14/15 (3-6 L at NYI) 12, 12/23/00 (7-5 W at NYI) 5, 3/8/02 - 12/8/05 8, 11/3/08 - 11/9/13 (5-0-0-3)

3, 12/1/18 - 3/11/19

5, 10/20/15 - 3/31/16 (0-3-0-2)

AT CBJ

1-0-0 since 3/26/19 6-2-2 3/26/19, 4-0 2/14/19, 0-3 7, 2/25/17 (7-0) 4, 10/20/15 (0-4)

3/17/01, 3-3 2/9/16, 2-3 SOL

2-3-1 7, 2x (2/25/17 most recent, 7-0 W)

5, 1/10/15 (2-5 L) 10, 2x (12/14/17 most recent, 6-4 W)

5, 3/8/02 - 12/13/08

10, 3/17/01 - 4/6/14 (8-0-1-1) 1, 3x, 2/14/19, most recent

3, 10/20/15 - 2/9/16 (0-1-0-2)

AT NYI

0-2-0 since 12/1/18 3-7-0 2/13/18, 4-1 3/11/19, 0-2 3, 2/13/18 (4-1) 4, 12/23/06 (0-4) None 3/18/17, 3-2 OTW

4-2-0

7, 12/23/00 (7-5 W) 6, 2/14/15 (3-6 L) 12, 12/23/00 (7-5 W)

2, 2x, 11/24/10 - 10/5/13, most recent 4, 11/3/08 - 10/5/13 (2-0-0-2)

3, 1/12/16 - 1/24/17

3, 2x, 1/12/16 - 1/24/17, most recent (0-3-0-0)

ALL-TIME RESULTS

20	00-01 (1-0-1-0)	2001-02	2 (1-0-0-0)	2002-03	3 (2-0-0-0)	2003-04	4 (1-0-0-0)	2005-0	6 (1-0-0)	2006-07	(0-1-0)
12/	23 CBJ 7, at NYI 5	3/8	at CBJ 4, NYI 2	11/29	CBJ 4, at NYI 2	11/22	at CBJ 2, NYI 1	12/8	at CBJ 4, NYI 3 SO	12/23	at NYI 4, CBJ 0
3/1	7 at CBJ 3, NYI 3 OT			1/25	at CBJ 4, NYI 1						
20	07-08 (0-0-0)	2008-0	9 (1-0-1)	2009-10	(0-0-2)	2010-11	(1-0-0)	2011-12	2 (1-0-0)	2012-13	(0-0-0)
DII	NOT PLAY	11/3	at NYI 4, CBJ 3 OT	12/29	at NYI 2, CBJ 1 SO	11/24	CBJ 4, at NYI 3 OT	4/7	at CBJ 7, NYI 3	DID NOT F	PLAY
		12/13	at CBJ 3, NYI 1	3/27	NYI 4, at CBJ 3 OT						
20	13-14 (3-1-0)	2014-15	(2-2-0)	2015-16	(0-3-2)	2016-17	(3-1-0)	2017-18	3 (3-1-0)	2018-19	(1-3-0)
10/	'5 CBJ 3, at NYI 2 SO	1/10	NYI 5, at CBJ 2	10/20	NYI 4, at CBJ 0	12/10	at CBJ 6, NYI 2	10/6	at CBJ 5, NYI 0	12/1	at NYI 3, CBJ 2
11/	9 at CBJ 5, NYI 2	2/14	at NYI 6, CBJ 3	12/12	NYI 3, at CBJ 2 OT	1/24	at NYI 4, CBJ 2	12/14	at CBJ 6, NYI 4	2/14	NYI 3, at CBJ 0
3/2	at NYI 2, CBJ 0	4/2	at CBJ 4, NYI 3 SO	1/12	at NYI 5, CBJ 2	2/25	at CBJ 7, NYI 0	2/3	at NYI 4, CBJ 3	3/11	at NYI 2, CBJ 0
4/6	at CBJ 4, NYI 0	4/11	CBJ 5, at NYI 4 SO	2/9	NYI 3, at CBJ 2 SO	3/18	CBJ 3, at NYI 2 OT	2/13	CBJ 4, at NYI 1	3/26	at CBJ 4, NYI 0
				3/31	at NYI 4, CBJ 3						

SHUTOUTS

4/6/14, Bobrovsky 31 saves (4-0 at CBJ); 2/25/17, Korpisalo 24 saves (7-0 at CBJ); 10/6/17, Bobrovsky 29 saves (5-0 at CBJ); CBJ 3/26/19, Bobrovsky 26 saves (4-0 at CBJ)

NYI 12/23/06, DiPietro 26 saves (0-4 at NYI); 3/23/14, Nabokov 41 saves (0-2 at NYI); 10/20/15, Halak 37 saves (0-4 at CBJ); 5 2/14/19, Greiss 31 saves (0-3 at CBJ); 3/11/19, Greiss 31 saves (0-2 at NYI)

HAT TRICKS

CBJ 0 None

NYI 1/12/16, Nelson against Forsberg (3) (2-5 L at NYI); 12/14/17, Bailey against Bobrovsky (3) (6-4 W at CBJ) 2

PENALTY SHOTS

CBJ None



NEW YORK RANGERS

Madison Square Garden / 2 Pennsylvania Plz. / New York, NY 10121 newyorkrangers.com / p: 212.465.6486 / @NYRangers



DIRECTORY

First Season: 1926-27

Home Ice: Madison Square Garden **Capacity:** 18,006 (opened in 1968)

Playoff Appearances: 59 (most recent, 2016-17)

Stanley Cup Titles: 4 (most recent, 1994)

President: John Davidson **General Manager:** Jeff Gorton Head Coach: David Quinn

Assistant Coaches: Lindy Ruff, Benoit Allaire,

Greg Brown, David Oliver

Public Relations Contact: John Rosasco

TV Play-by-Play: Sam Rosen

TV Color Analysts: Joe Micheletti, John Giannone

Radio Play-by-Play: Kenny Albert Radio Color Analyst: Dave Maloney

2019-20 SCHEDULE

DATE	HOME/AWAY	START (ET)
Dec. 5, 2019	at CBJ	7:00 PM
Jan. 19, 2020	at NYR	7:00 PM
Feb. 14, 2020	at CBJ	7:00 PM
Mar. 24, 2020	at NYR	7:00 PM

2018-19 SEASON

Record: 32-26-14, 78 pts. Home: 18-14-9, 45 pts. **Away:** 14-22-5, 33 pts. Playoffs: Did not qualify

LEADERS

Points: Mika Zibanejad, 74 Goals: Mika Zibanejad, 30 Assists: Mika Zibanejad, 44 +/-: Tony DeAngelo, 6

Def. Points: Tony DeAngelo, 30

Goaltending: Henrik Lundqvist, 18-23-10, 3.07 GAA

2018-19 RESULTS (3-0-1)

DATE Nov. 10, 2018 Dec. 27, 2018 Jan. 13, 2019 Apr. 5, 2019	N C a									Ale Joc Ser	xan nas gei	dar Geo Korpis Bobrov	NDERS orgiev / Joonas Korpisa alo / Henrik Lundqvist sky / Alexandar Georg sky / Alexandar Georgi	jiev		Jim Pie Dav	rre-L vid S	AL /esey uc Du avard Pana							
GOALS BY PERIOD	1ST		2ND		3RD)	ОТ	TO	TAL				SHOTS BY PERIOD		1ST	2NI)	3RD	ı	ОТ	TOTA	۸L			
Columbus	5	;	6		5		1		17				Columbus		51	4	6	40		11	14	48			
NY Rangers	4	1	6		4	<u> </u>	0		14				NY Rangers		25	3	9	29	1	2	9	95			
POWER PLAY	GO	ALS		A.	TTEN	ИРТS		F	PCT				PENALTY KILLING	K	ILLS		A	TTE	/IPTS		PC	т.			
Columbus	1				10)		1	10.0				Columbus		5			6			83	.3			
NY Rangers	1				6			1	16.7				NY Rangers		9			10)		90	.0			
SKATERS																									
COLUMBUS	GP	G	Α	P	+/-	PIM	PP	SH	GW	EN	S	%	NEW YORK	GP	G	Α	Р	+/-	PIM	PP	SH	GW	EN	S	%
Artemi Panarin	4	2	3	5	2	0	0	0	0	0	14	14.3	Chris Kreider	4	5	0	5	1	0	1	0	0	0	14	35.7
Nick Foligno	4	3	1	4	0	2	0	0	0	0	8	37.5	Jimmy Vesey	4	3	1	4	0	0	0	0	0	0	7	42.9
Cam Atkinson	4	2	2	4	1	0	1	0	0	0	10	20.0	Mika Zibanejad	4	1	3	4	1	0	0	0	0	0	10	10.0
Pierre-Luc Dubois	4	2	2	4	2	2	0	0	1	0	13	15.4	Kevin Hayes	2	0	4	4	0	0	0	0	0	0	1	0.0
David Savard	4	2	2	4	4	0	0	0	1	0	5	40.0	Pavel Buchnevich	4	2	1	3	0	0	0	0	0	0	5	40.0

GOALTENDING

COLUMBUS	GP	MIN	GΑ	GAA	SO	W	L	OTL	SA	SV%	NEW YORK	GΡ	MIN	GΑ	GAA	SO	W	L	OTL	SA	SV%
Joonas Korpisalo	2	126	7	3.35	0	1	0	1	41	.829	Henrik Lundqvist	1	61	4	3.97	0	0	0	1	29	.862
Sergei Bobrovsky	2	125	7	3.36	0	2	0	0	54	.870	Alexandar Georgiev	/ 3	187	13	4.18	0	1	1	1	119	.891

COLUMBUS VS. NY RANGERS ALL-TIME

SEASON	W-L-T/O	HOME	AWAY	GF-GA	SF-SA	PP	PK	PIM
2000-01	0-1-0-0	0-1-0-0	0-0-0-0	3-4	40-24	2-of-4	5-of-5	24-14
2001-02	1-0-1-0	1-0-0-0	0-0-1-0	4-2	66-61	2-of-12	5-of-6	24-36
2002-03	1-1-0-0	1-0-0-0	0-1-0-0	9-8	56-69	1-of-8	10-of-10	86-96
2003-04	1-0-0-0	1-0-0-0	0-0-0-0	5-0	36-25	3-of-11	3-of-3	15-29
2005-06	1-0-0	1-0-0	0-0-0	4-3	32-36	1-of-3	1-of-1	7-11
2006-07	1-0-0	0-0-0	1-0-0	3-2	25-42	0-of-2	4-of-5	15-9
2007-08	DID NOT PLAY	1						
2008-09	0-1-0	0-1-0	0-0-0	1-3	26-32	0-of-6	7-of-8	18-14
2009-10	0-1-0	0-0-0	0-1-0	4-7	30-33	0-of-1	3-of-4	18-12
2010-11	1-0-0	1-0-0	0-0-0	3-1	23-33	1-of-2	4-of-5	10-4
2011-12	0-0-1	0-0-0	0-0-1	2-3	23-35	1-of-4	2-of-2	4-8
2012-13	DID NOT PLAY	1						
2013-14	2-2-0	0-2-0	2-0-0	10-12	126-143	0-of-10	13-of-16	56-53
2014-15	1-1-2	1-1-0	0-0-2	12-11	122-131	0-of-13	11-of-11	41-55
2015-16	0-4-0	0-2-0	0-2-0	7-15	128-107	2-of-15	5-of-6	21-39
2016-17	3-2-0	1-2-0	2-0-0	21-16	145-151	2-of-11	11-of-12	30-28
2017-18	3-1-0	2-0-0	1-1-0	13-9	141-132	1-of-9	11-of-16	34-20
2018-19	3-0-1	1-0-1	2-0-0	17-14	148-95	1-of-10	5-of-6	17-25
TOTAL	18-14-1-4	10-9-0-1	8-5-1-3	118-110	1,165-1,149	17-of-121	100-of-116	420-453

AT CBJ

1/13/19, 7-5

2/13/17, 2-3

5, 10/11/03 (5-0)

11/10/18, 4-5 SOL

7, 1/13/19 (7-5 W)

12, 1/13/19 (7-5 W)

4, 1/16/02 - 1/16/06

5, 2x (1/13/19 most recent, 7-5 W)

4-5-1

None

0-1-0

3-0-1 since 10/13/17

Current Streak: Last 10 Games: Last Win: **Last Regulation Loss: Most Lopsided Win:**

Most Lopsided Loss: Last Tie: Last OT Game: OT Record (W-L-T): **Most Goals Scored: Most Goals Allowed: Most Goals, Both Teams:** Longest Win Streak:

Longest Pts. Streak: **Longest Pointless Streak:** Longest Winless Streak:

OVERALL 5-0-1 since 11/17/17 7-2-1

4/5/19, 3-2 SO 11/6/17, 3-5 at NYR 5, 10/11/03 (5-0 at CBJ) 3, 2x (10/10/15 most recent, 2-5 at NYR) 2, 5x (4/4/16 most recent, 2-4)

1/14/02, 2-2 at NYR 4/5/19, 3-2 SOW at NYR 3-4-1

7. 1/13/19 (7-5 W at CBJ) 7, 11/23/09 (4-7 L at NYR) 12, 1/13/19 (7-5 W at CBJ) 3, 2x, 12/27/18 - current, most recent

6, 11/17/17 - current (5-0-0-1) 4, 10/9/15 - 4/4/16

7, 1/16/15 - 4/4/16 (0-5-0-2)

3, 1/16/15 - 4/4/16 3, 1/16/15 - 4/4/16 (0-3-0-0) **AT NYR**

3-0-0 since 3/20/18 5-3-2 4/5/19, 3-2 SO 11/6/17, 3-5 3, 2/26/17 (5-2)

3, 2x (10/10/15 most recent, 2-5)

1/14/02, 2-2 4/5/19, 3-2 SOW 3-3-1 6, 1/31/17 (6-4 W) 7, 11/23/09 (4-7 L) 11, 11/23/09 (4-7 L)

3, 3/20/18 - current 4, 2x, 10/13/17 - current, most recent (3-0-0-1) 5, 2/19/12 - 4/6/15 (2-0-0-3) 2, 10/10/15 - 2/29/16

4, 2/22/15 - 2/29/16, most recent (0-2-0-2)

ALL-TIME RESULTS

2000-01 (0-1-0-0) 2/12 NYR 4, at CBJ 3	2001-02 (1-0-1-0) 1/14 CBJ 2, at NYR 2 OT 1/16 at CBJ 2, NYR 0	2002-03 (1-1-0-11/9 at CBJ 6, NYR 12/3 at NYR 5, CBJ	3 10/11 at CBJ 5, NYR 0	,	2006-07 (1-0-0) 2/24 CBJ 3, at NYR 2
2007-08 (0-0-0) DID NOT PLAY	2008-09 (0-1-0) 10/24 NYR 3, at CBJ 1	2009-10 (0-1- 11/23 at NYR 7, CBJ	, ,	2011-12 (0-0-1) 2/19 at NYR 3, CBJ 2 OT	2012-13 (0-0-0) DID NOT PLAY
2013-14 (2-2-0)	2014-15 (1-1-2)	2015-16 (0-4-	o) 2016-17 (3-2-0)	2017-18 (3-1-0)	2018-19 (3-0-1)
11/7 NYR 4, at CBJ 2	10/11 at CBJ 5, NYR 2	10/9 NYR 4, at CBJ	2 11/18 at CBJ 4, NYR 2	10/13 at CBJ 3, NYR 1	11/10 NYR 5, at CBJ 4 SO
12/12 CBJ 4, at NYR 2	1/16 NYR 2, at CBJ 1	10/10 at NYR 5, CBJ	2 1/7 NYR 5, at CBJ 4	11/6 at NYR 5, CBJ 3	12/27 CBJ 4, at NYR 3 OT
1/6 CBJ 4, at NYR 3 SO	2/22 at NYR 4, CBJ 3 SO	2/29 at NYR 2, CBJ	1 1/31 CBJ 6, at NYR 4	11/17 at CBJ 2, NYR 0	1/13 at CBJ 7, NYR 5
3/21 NYR 3, at CBJ 1	4/6 at NYR 4, CBJ 3 OT	4/4 NYR 4, at CBJ	2 2/13 NYR 3, at CBJ 2	3/20 CBJ 5, at NYR 3	4/5 CBJ 3, at NYR 2 SO
			2/26 CBJ 5, at NYR 2		

SHUTOUTS

1/16/02, Denis 31 saves (2-0 at CBJ); 10/11/03, Denis 25 saves (5-0 at CBJ); 11/17/17, Bobrovsky 36 saves (2-0 at CBJ) CBJ 3

NYR 0

HAT TRICKS

CBJ 3/20/18, Panarin against Lundqvist (2) and EN (5-3 W at NYR)

12/3/02, Bure against Denis (3) (3-5 L at NYR); 1/7/17, Grabner against McElhinney (3) (4-5 L at CBJ) NYR 2

PENALTY SHOTS

CBJ 2/26/17, Saad unsuccessful against Lundqvist (5-2 at NYR)

NYR 1/14/02, Malhotra unsuccessful against Denis (2-2 T at NYR); 10/10/15, Nash unsuccessful against Bobrovsky (2-5 L at NYR)

OTTAWA SENATORS



OTTAWA SENATORS

Canadian Tire Centre / 1000 Palladium Dr. / Ottawa, ON K2V 1A5 ottawasenators.com / p: 613.599.0250 / @Senators



DIRECTORY

First Season: 1992-93

Home Ice: Canadian Tire Centre **Capacity:** 17,373 (opened in 1996)

Playoff Appearances: 16 (most recent, 2016-17)

Stanley Cup Titles: None

General Manager: Pierre Dorion

Head Coach: DJ Smith

Associate Coach: Jack Capuano

Assistant Coaches: Bob Jones, Davis Payne **Public Relations Contact:** Brian Morris

TSN Play-by-Play: Gord Miller, Chris Cuthbert

TSN Color Analysts:

Ray Ferraro, Jamie McLennan, Mike Johnson

TSN 1200 Play-by-Play: Dean Brown TSN 1200 Color Analyst: Gord Wilson RDS Play-by-Play: Michel Lacroix RDS Color Analyst: Norman Flynn

94.5 Unique FM Play-by-Play: Nicolas St. Pierre **94.5 Unique FM Color Analyst:** Alain Sanscartier

0

47

2019-20 SCHEDULE

DATE	HOME/AWAY	START (ET)
Nov. 25, 2019	at CBJ	7:00 PM
Dec. 14, 2019	at OTT	1:00 PM
Feb. 24, 2020	at CBJ	7:00 PM

2018-19 SEASON

Record: 29-47-6, 64 pts. **Home:** 18-19-4, 40 pts. **Away:** 11-28-2, 24 pts. **Playoffs:** Did not qualify

LEADERS

Points: Thomas Chabot, 55 **Goals:** Brady Tkachuk, 22 **Assists:** Thomas Chabot, 41

+/-: Christian Wolanin & Brian Gibbons, 3

Def. Points: Thomas Chabot, 55

Goaltending: Craig Anderson, 17-27-4, 3.51 GAA

19

36

0

.895

.889 .872

2018-19 RESULTS (3-0-0)

	DATE		RES					TTN			W/L GOALTENDERS			GW GOAL												
- 1	Dec. 31, 2018		at Cl	3J 6, 0	OTT 3		1	8,549)		Ser	gei I	Bobrov	rsky / Marcus Hogberg			Z	ach We	erens	ki						
- 1	Feb. 22, 2019		CBJ	3, at (O TTC		1	3,918	3		Ser	gei I	Bobrov	sky / Craig Anderson			Jo	sh An	dersc	n						
,	Apr. 6, 2019		CBJ	6, at (OTT 2		1	8,425	;		Joo	nas	Korpis	alo / Craig Anderson			Pi	erre-L	uc Du	ıbois						
	GOALS BY PERIOD) 1:	ST	2N[)	3RD)	ОТ	TO	TAL				SHOTS BY PERIO	D	1ST	21	ND	3RD)	ОТ	TOT	AL			
(Columbus		4		2	9)	-		15				Columbus		34		36	35	;	-	1	05			
(Ottawa		0	:	2	3	3	-		5				Ottawa		22		33	21		-		76			
	POWER PLAY	G	OALS		A	TTE	иртѕ			РСТ				PENALTY KILLING	3 I	KILLS		Α	TTE	иртѕ		PC	т			
(Columbus		0			6	,			0.0				Columbus		7			7			100	0.0			
(Ottawa		0			7	,			0.0				Ottawa		6			6	,		100	0.0			
	SKATERS																									
	COLUMBUS	GP	G	Α	P	+/-	PIM	PP	SH	GW	EN	S	%	OTTAWA	GP	G	Α	Р	+/-	PIM	PP	SH	GW	EN	S	%
- 1	Pierre-Luc Dubois	3	4	3	7	9	0	0	0	1	0	6	66.7	Bobby Ryan	3	1	2	3	-2	0	0	0	0	0	3	33.3
(Cam Atkinson	3	2	2	4	8	0	0	1	0	1	11	18.2	Ryan Dzingel	1	2	0	2	0	0	0	0	0	0	4	50.0
(Oliver Bjorkstrand	3	2	2	4	2	0	0	0	0	0	6	33.3	Mikkel Boedker	3	1	1	2	-2	0	0	0	0	0	3	33.3
	Artemi Panarin	3	0	4	4	8	2	0	0	0	0	4	0.0	Chris Tierney	3	0	2	2	-1	0	0	0	0	0	2	0.0
2	Zach Werenski	3	2	1	3	3	0	0	0	1	0	7	28.6	Thomas Chabot	2	1	0	1	-4	0	0	0	0	0	6	16.7
	GOALTENE	NIC	ıG																							
		GP N		GA	GA	۸ د	o v	, ,	0	TL	SA		SV%	OTTAWA	GP N	IINI	GA	GAA	SC	o w	ı	. 01		SA		V %

Sergei Bobrovsky 2 120

Joonas Korpisalo 1

1.50

2.00

3

.936

.931

Anders Nilsson

Marcus Hogberg

Craig Anderson

1 49

1 59

2 2.45

4 4.05

0 0 1 0

TAWA SENATORS

COLUMBUS VS. OTTAWA ALL-TIME

SEASON	W-L-T-O	HOME	AWAY	GF-GA	SF-SA	PP	PK	PIM
2000-01	0-0-2-0	0-0-1-0	0-0-1-0	5-5	52-53	2-of-11	8-of-11	35-27
2001-02	0-1-0-0	0-1-0-0	0-0-0-0	4-6	28-30	1-of-5	3-of-4	24-36
2002-03	0-1-0-0	0-0-0-0	0-1-0-0	2-5	39-30	0-of-2	3-of-3	8-6
2003-04	0-1-0-0	0-0-0-0	0-1-0-0	2-5	17-35	1-of-9	7-of-12	34-30
2005-06	DID NOT PLAY	,						
2006-07	1-0-0	1-0-0	0-0-0	6-2	31-33	5-of-11	6-of-7	21-38
2007-08	1-0-0	0-0-0	1-0-0	2-2	24-29	0-of-1	3-of-4	25-9
2008-09	1-0-0	1-0-0	0-0-0	1-0	26-17	0-of-6	5-of-5	15-39
2009-10	0-1-0	0-0-0	0-1-0	1-2	33-36	1-of-6	3-of-4	8-12
2010-11	1-0-0	1-0-0	0-0-0	4-3	23-38	0-of-4	3-of-3	13-15
2011-12	0-1-0	0-0-0	0-1-0	3-4	21-27	1-of-4	0-of-2	4-18
2012-13	DID NOT PLAY	,						
2013-14	1-2-0	0-2-0	1-0-0	7-8	91-82	6-of-14	11-of-14	69-70
2014-15	1-2-0	0-1-0	1-1-0	8-9	111-104	1-of-10	7-of-9	50-55
2015-16	1-2-0	1-1-0	0-1-0	7-12	106-91	1-of-9	8-of-11	52-45
2016-17	1-2-0	0-1-0	1-1-0	9-11	98-89	3-of-11	7-of-8	41-47
2017-18	2-1-0	2-0-0	0-1-0	11-8	92-78	2-of-9	5-of-5	10-18
2018-19	3-0-0	1-0-0	2-0-0	15-5	105-76	0-of-6	7-of-7	21-19
TOTAL	13-14-2-0	7-6-1-0	6-8-1-0	87-87	897-848	24-of-118	86-of-109	430-486

Current Streak: Last 10 Games: Last Win:

Last Regulation Loss: Most Lopsided Win: Most Lopsided Loss: Last Tie:

Last OT Game: OT Record (W-L-T): **Most Goals Scored: Most Goals Allowed: Most Goals, Both Teams: Longest Win Streak:**

Longest Pts. Streak: **Longest Pointless Streak:** Longest Winless Streak:

OVERALL

4-0-0 since 3/17/18 7-3-0

4/6/19, 6-2 at OTT 12/29/17, 4-5 at OTT

4, 2x (4/6/19 most recent, 6-2 at OTT)

4, 10/14/15 (3-7 at CBJ) 12/21/00, 3-3 at CBJ 1/22/17, 7-6 OTW at OTT

3-0-2 7. 1/22/17 (7-6 OTW at OTT)

7, 10/14/15 (3-7 L at CBJ) 13, 1/22/17 (7-6 OTW at OTT) 4, 3/17/18 - current 4, 3/17/18 - current (4-0-0-0) 3, 2x, 1/28/14 - 10/28/14, most recent 5, 11/4/00 - 11/13/03 (0-3-2-0)

AT CBJ

3-0-0 since 11/24/17 5-5-0 12/31/18, 6-3 1/19/17, 0-2 4, 12/10/06 (6-2) 4, 10/14/15 (3-7) 12/21/00, 3-3 12/31/10, 4-3 OTW

6, 2x (12/31/18 most recent, 6-3 W) 7, 10/14/15 (3-7 L) 10, 2x, (10/14/15 most recent, 3-7 L)

3, 2x, 11/24/17 - current, most recent 3, 2x, 11/24/17 - current, most recent (3-0-0-0) 2, 2/22/19 - current (2-0-0-0) 4, 11/5/13 - 10/14/15

4, 11/5/13- 10/14/15 (0-4-0-0)

AT OTT

2-0-0 since 2/22/19 5-5-0 4/6/19, 6-2 12/29/17, 4-5 4, 4/6/19 (6-2)

3, 3x (11/19/15 most recent, 0-3) 11/4/00, 2-2

1/22/17, 7-6 OTW 2-0-1 7, 1/22/17 (7-6 OTW) 6, 1/22/17 (7-6 OTW) 13, 1/22/17 (7-6 OTW)

2, 2/22/19 - current 2, 3x, 3/4/17 - 12/29/17, most recent 3, 11/4/00 - 11/13/03 (0-2-1-0)

ALL-TIME RESULTS

	(0-0-2-0) BJ 2, at OTT 2 OT CBJ 3, OTT 3 OT	2001-02 2/6	(0-1-0-0) OTT 6, at CBJ 4	2002-03 11/23	(0-1-0-0) at OTT 5, CBJ 2	2003-04 11/13	(0-1-0-0) at OTT 5, CBJ 2	2005-06 DID NOT I	(0-0-0) PLAY	2006-07 12/10	(1-0-0) at CBJ 6, OTT 2
2007-08 2/21 CB	(1-0-0) 3J 3, at OTT 2 SO	2008-09 1/30	(1-0-0) at CBJ 1, OTT 0	2009-10 11/26	(0-1-0) at OTT 2, CBJ 1	2010-11 12/31 at	(1-0-0) t CBJ 4, OTT 3 OT	2011-12 10/22	(0-1-0) at OTT 4, CBJ 3	2012-13 DID NOT I	(0-0-0) PLAY
2013-14	(1-2-0)	2014-15	(1-2-0)	2015-16	(1-2-0)	2016-17	(1-2-0)	2017-18	(2-1-0)	2018-19	(3-0-0)
11/5	OTT 4, at CBJ 1	10/18	at OTT 3, CBJ 2	10/14	OTT 7, at CBJ 3	1/19	OTT 2, at CBJ 0	11/24	at CBJ 5, OTT 2	12/31	at CBJ 6, OTT 3
11/17	CBJ 4, at OTT 1	10/28	OTT 5, at CBJ 2	11/19	at OTT 3, CBJ 0	1/22 C	BJ 7, at OTT 6 OT	12/29	at OTT 5, CBJ 4	2/22	CBJ 3, at OTT 0
1/28	OTT 3, at CBJ 2	2/7	CBJ 4, at OTT 1	2/13	at CBJ 4, OTT 2	3/4	at OTT 3, CBJ 2	3/17	at CBJ 2, OTT 1	4/6	CBJ 6, at OTT 2

SHUTOUTS

CBJ 1/30/09, Mason 17 saves (1-0 at CBJ); 2/22/19, Bobrovsky 22 saves (3-0 at OTT) OTT 11/19/16, Anderson 25 saves (0-3 at OTT); 1/19/17, Condon 42 saves (0-2 at CBJ) 2

HAT TRICKS

CBJ 0 None

OTT 11/23/02, Hossa against Labbe (3) (3-5 L at OTT)

PENALTY SHOTS

CBJ 0 None

12/10/06, Schaefer unsuccessful against Leclaire (6-2 W at CBJ); 10/18/14, Hoffman unsuccessful against McElhinney (2-3 L at OTT); OTT 3

11/19/15, Hoffman unsuccessful against McElhinney (1-4 L at OTT)

EPHILADELPHIA FLYERS



PHILADELPHIA FLYERS

Wells Fargo Center / 3601 S. Broad St. / Philadelphia, PA 19148 philadelphiaflyers.com / p: 215.465.4500 / @NHLFlyers



DIRECTORY

First Season: 1967-68

Home Ice: Wells Fargo Center **Capacity:** 19,543 (opened in 1996)

Playoff Appearances: 39 (most recent, 2017-18)

Stanley Cup Titles: 2 (most recent, 1975)

President and General Manager: Chuck Fletcher

Head Coach: Alain Vigneault

Assistant Coaches:

Michel Therrien, Ian Laperriere, Mike Yeo **Public Relations Contact:** Zack Hill

TV Play-By-Play: Jim Jackson

TV Color Analysts: Keith Jones / Bill Clement

Radio Play-By-Play: Tim Saunders Radio Color Analyst: Steve Coates

ATTN

2019-20 SCHEDULE

DATE	HOME/AWAY	START (ET)
Oct. 26, 2019	at PHI	7:00 PM
Nov. 27, 2019	at CBJ	7:00 PM
Feb. 18, 2020	at PHI	7:00 PM
Feb. 20, 2020	at CBJ	7:00 PM

2018-19 SEASON

Record: 37-37-8, 82 pts. **Home:** 19-18-4, 42 pts. **Away:** 18-19-4, 40 pts. **Playoffs:** Did not qualify

LEADERS

Points: Claude Giroux, 85 **Goals:** Sean Couturier, 33 **Assists:** Claude Giroux, 63 **+/-:** Claude Giroux, 9

Def. Points: Shayne Gostisbehere, 37 **Goaltending:** Carter Hart, 16-13-1, 2.83 GAA

GWG GOAL

2018-19 RESULTS (4-0-0)

RESULT

DATE

Oct. 18, 2018 Dec. 6, 2018 Dec. 22, 2018 Feb. 28, 2019		CBJ 4	3J 6, P 4, at P 4, at P 3J 4, P	'HI 3 ('HI 3	,	1 1	3,492 9,428 9,311 7,169			Ser Ser	gei gei	Bobi Bobi	rovsk rovsk	xy / Calvin Pickard xy / Anthony Stolarz xy / Carter Hart xy / Brian Elliott			Set Arte	h Jo	Panari	n						
GOALS BY PERIOD			2ND)	3RD		ОТ	TO	TAL					SHOTS BY PERIOD	,	IST	2N[3RD		ОТ	TOT				
Columbus Philadelphia		5 6	1		4 5		2 0		18 12					Columbus Philadelphia		44 38	42 38		28 51		3 2		17 29			
POWER PLAY	GO	ALS		Α	TTEN	ИРТS		F	СТ					PENALTY KILLING	K	ILLS		P	TTEN	/IPTS		PC	т			
Columbus		0			12	2			0.0					Columbus		9			11			81	.8			
Philadelphia		2			11	1			18.2					Philadelphia		12			12	2		100	0.0			
SKATERS																										
COLUMBUS	GP	G	Α	P	+/-	PIM	PP	SH	GW	EN	S	9	%	PHILADELPHIA	GP	G	Α	Р	+/-	PIM	PP	SH	GW	EN	S	%
Artemi Panarin	4	2	7	9	7	0	0	0	1	0	11	18.	.2	Claude Giroux	4	1	5	6	1	0	0	0	0	0	17	5.9
Cam Atkinson	4	4	1	5	5	2	0	0	0	0	16	25.	.0	Travis Konecny	4	1	4	5	1	0	0	0	0	0	8	12.5
Pierre-Luc Dubois	4	0	4	4	6	4	0	0	0	0	8	0.	.0	Travis Sanheim	4	4	0	4	0	0	0	0	0	0	6	66.7
Seth Jones	3	3	0	3	5	2	0	0	2	0	8	37.	.5	Jakub Voracek	4	1	3	4	-6	0	1	0	0	0	12	8.3
Oliver Bjorkstrand	4	1	2	3	2	0	0	0	0	0	6	16.	.7	Sean Couturier	4	2	1	3	-5	2	1	0	0	0	11	18.2

W/L GOALTENDERS

GOALTENDING

COLUMBUS	GΡ	MIN	GA	GAA	SO	W	L	OTL	SA	SV%	PHILADELPHIA	GP	MIN	GA	GAA	SO	W	L	OTL	SA	SV%
Sergei Bobrovsky	4	245	12	2.94	0	4	0	0	129	.907	Brian Elliott	1	64	4	3.72	0	0	0	1	40	.900
											Anthony Stolarz	1	60	4	4.02	0	0	0	1	30	.867
											Carter Hart	1	58	4	4.15	0	0	1	0	19	.789
											Calvin Pickard	1	60	6	6.00	0	0	1	0	28	786

PHILADELPHIA FLYERS

COLUMBUS VS. PHILADELPHIA ALL-TIME

SEASON	W-L-T/O	HOME	AWAY	GF-GA	SF-SA	PP	PK	PIM
2000-01	0-1-0-0	0-1-0-0	0-0-0-0	3-4	26-31	1-of-2	2-of-2	9-9
2001-02	0-0-2-0	0-0-1-0	0-0-1-0	5-5	48-72	2-of-8	10-of-11	34-26
2002-03	0-1-0-0	0-0-0-0	0-1-0-0	0-4	10-29	0-of-3	7-of-7	21-13
2003-04	0-0-1-0	0-0-1-0	0-0-0-0	1-1	20-41	0-of-2	5-of-5	8-4
2005-06	0-1-0	0-1-0	0-0-0	1-3	24-31	1-of-8	5-of-5	12-16
2006-07	0-1-0	0-0-0	0-1-0	2-3	41-22	1-of-6	4-of-5	10-12
2007-08	DID NOT PLAY	,						
2008-09	1-0-0	1-0-0	0-0-0	3-0	33-20	1-of-6	3-of-3	15-21
2009-10	0-1-0	0-0-0	0-1-0	3-5	28-37	2-of-3	4-of-5	15-11
2010-11	1-0-0	1-0-0	0-0-0	2-1	25-29	1-of-4	2-of-2	6-22
2011-12	0-1-0	0-0-0	0-1-0	2-9	35-33	0-of-2	4-of-5	27-23
2012-13	DID NOT PLAY	,						
2013-14	3-1-0	2-0-0	1-1-0	17-10	124-140	3-of-17	18-of-19	43-39
2014-15	4-1-0	2-0-0	2-1-0	18-14	142-154	7-of-13	11-of-16	39-33
2015-16	3-1-0	2-0-0	1-1-0	8-11	143-129	2-of-15	12-of-13	69-68
2016-17	3-1-0	2-0-0	1-1-0	10-8	97-112	2-of-8	13-of-15	55-41
2017-18	2-1-1	1-0-1	1-1-0	8-8	121-106	1-of-6	10-of-12	26-14
2018-19	4-0-0	2-0-0	2-0-0	18-12	117-129	0-of-12	9-of-11	39-31
TOTAL	21-11-3-1	13-2-2-1	8-9-1-0	101-98	1,034-1,115	24-of-115	119-of-136	428-383

Current Streak: Last 10 Games: Last Win:

Last Regulation Loss: Most Lopsided Win: Most Lopsided Loss: Last Tie:

Last OT Game: OT Record (W-L-T): **Most Goals Scored: Most Goals Allowed: Most Goals, Both Teams: Longest Win Streak:** Longest Pts. Streak:

Longest Pointless Streak: Longest Winless Streak:

OVERALL

5-0-0 since 3/15/18 7-2-1

2/28/19, 4-3 OT at CBJ 2/22/18, 1-2 at PHI

3, 6x (10/18/18 most recent, 6-3 at CBJ)

7, 11/5/11 (2-9 at PHI) 12/10/03, 1-1 at CBJ 2/28/19, 4-3 OTW at CBJ 8-1-3

6, 2x (10/18/18 most recent, 6-3 W at CBJ) 9, 11/5/11 (2-9 L at PHI)

11, 11/5/11 (2-9 L at PHI) 5, 2x, 3/15/18 - current, most recent

2, 2x, 11/5/11 - 12/19/13 most recent 7, 11/29/00 - 11/24/06 (0-4-3-0)

AT CBJ

9-0-1 2/28/19, 4-3 OT 12/13/05, 1-3

13-0-1 since 12/27/08

3, 4x (10/18/18 most recent, 6-3)

2, 12/13/05 (1-3) 12/10/03, 1-1 2/28/19, 4-3 OTW 7-1-2

6, 2x (10/18/18 most recent, 6-3 W) 4, 11/29/00 (3-4 L)

9, 2x (10/18/18 most recent, 6-3 W)

11, 12/7/08 - 12/23/17 5, 2x, 3/15/18 - current, most recent (5-0-0-0) 14, 12/7/08 - current (13-0-0-1) 1, 2x, 12/13/05, most recent

4, 11/29/00 - 12/13/05 (0-2-2-0)

AT PHI

3-0-0 since 3/15/18 6-4-0 12/22/18, 4-3 2/22/18, 1-2

3, 2x, (12/5/15 most recent, 4-1)

7, 11/5/11 (2-9) 10/6/01, 3-3 12/6/18, 4-3 OTW

1-0-1

5, 3x (3/15/18 most recent, 5-3 W)

9, 11/5/11 (2-9 L) 11, 11/5/11 (2-9 L) 3, 3/15/18 - current 3, 3/15/18 - current (3-0-0-0)

5, 4/1/03 - 12/19/13 6, 10/6/01 - 12/19/13 (0-5-1-0)

ALL-TIME RESULTS

2000-01	(0-1-0-0)	2001-0	02 (0-0-2-0)	2002-0	3 (0-1-0-0)	2003-0	4 (0-0-1-0)	2005-0	6 (0-1-0)	2006-0	7 (0-1-0)
11/29	PHI 4, at CBJ 3	10/6	CBJ 3, at PHI 3 OT	4/1	at PHI 4, CBJ 0	12/10	at CBJ 1, PHI 1 OT	12/13	PHI 3, at CBJ 1	11/24	at PHI 3, CBJ 2
		10/8	at CBJ 2, PHI 2 OT								
2007-08	(0-0-0)	2008-	09 (1-0-0)	2009-1	0 (0-1-0)	2010-1	1 (1-0-0)	2011-12	2 (0-1-0)	2012-13	(0-0-0)
DID NOT F	PLAY	12/27	at CBJ 3, PHI 0	1/19	at PHI 5, CBJ 3	10/25	at CBJ 2, PHI 1	11/5at F	PHI 9, CBJ 2 2012-13	DID NO	T PLAY
2013-14	(3-1-0)	2014-1	5 (4-1-0)	2015-16	6 (3-1-0)	2016-1	7 (3-1-0)	2017-18	3 (2-1-1)	2018-19	(4-0-0)
12/19	at PHI 5, CBJ 4	11/14	CBJ 4, at PHI 3	12/5	CBJ 4, at PHI 1	1/8	at CBJ 2, PHI 1 OT	12/23	at CBJ 2, PHI 1 SO	10/18	at CBJ 6, PHI 3
12/21	at CBJ 6, PHI 3	11/22	at PHI 4, CBJ 2	12/19	at CBJ 3, PHI 2 SO	3/13	CBJ 5, at PHI 3	2/16	PHI 2, at CBJ 1 OT	12/6	CBJ 4, at PHI 3 OT
1/23	at CBJ 5, PHI 2	12/9	at CBJ 3, PHI 2 OT	3/5	at PHI 6, CBJ 0	3/25	at CBJ 1, PHI 0	2/22	at PHI 2, CBJ 1	12/22	CBJ 4, at PHI 3
4/3	CBJ 2, at PHI 0	2/13	at CBJ 4, PHI 3 OT	3/22	at CBJ 3, PHI 2 SO	4/8	at PHI 4, CBJ 2	3/15	CBJ 5, at PHI 3	2/28	at CBJ 4, PHI 3 OT
		2/17	CBJ 5, at PHI 2								

SHUTOUTS

CBJ 3 12/27/08, Mason 20 saves (3-0 at CBJ); 4/3/14, Bobrovsky 37 saves (2-0 at PHI); 3/25/17, Bobrovsky 36 saves (1-0 at CBJ)

PHI 4/1/03. Cechmanek 10 saves (0-4 at PHI): 3/5/16. Mason 19 saves (0-6 at PHI)

HAT TRICKS

CBJ 3/15/18, Atkinson against Mrazek (2) and EN (5-3 W at PHI)

PHI 0 None

PENALTY SHOTS

CBJ 0 None PHI None



PITTSBURGH PENGUINS

PPG Paints Arena / 1001 Fifth Ave. / Pittsburgh, PA 15219 pittsburghpenguins.com / p: 412.642.1300 / @penguins



DIRECTORY

First Season: 1967-68 Home Ice: PPG Paints Arena Capacity: 18,387 (opened in 2010)

Playoff Appearances: 33 (most recent, 2017-18) Stanley Cup Titles: 5 (most recent, 2017) EVP and General Manager: Jim Rutherford

Head Coach: Mike Sullivan

Assistant Coaches:

Sergei Gonchar, Jacques Martin, Mark Recchi

Public Relations Contact: Jennifer Bullano Ridgley

TV Play-By-Play: Steve Mears
TV Color Analyst: Bob Errey

Radio Play-By-Play: Mike Lange / Josh Getzoff

Radio Color Analyst: Phil Bourque

2019-20 SCHEDULE

DATE	HOME/AWAY	START (ET)
Oct. 5, 2019	at PIT	7:00 PM
Nov. 29, 2019	at CBJ	7:00 PM
Dec. 12, 2019	at PIT	7:00 PM
Mar. 12, 2020	at CBJ	7:00 PM

2018-19 SEASON

Record: 44-26-12, 100 pts. **Home:** 23-14-4, 50 pts. **Away:** 21-12-8, 50 pts.

Playoffs: Lost 4-0 (NYI) in First Round

LEADERS

Points: Sidney Crosby, 100 Goals: Jake Guentzel, 40 Assists: Sidney Crosby, 65 +/-: Brian Dumoulin, 31 Def. Points: Kris Letang, 56

Goaltending: Matt Murray, 29-14-6, 2.69 GAA

2018-19 RESULTS (1-3-0)

DATE Nov. 24, 2018 Feb. 26, 2019 Mar. 7, 2019 Mar. 9, 2019	PIT 5 at Pi	ULT T 4, CBJ i, at CBJ T 3, CBJ BJ 4, PIT	2 0	ATTN 18,602 18,776 18,611 19,146		W/L GOALTENDERS Casey DeSmith / Joonas Korpisalo Matt Murray / Sergei Bobrovsky Matt Murray / Joonas Korpisalo Sergei Bobrovsky / Matt Murray		Evger Phil K	Guentzel ni Malkin		
GOALS BY PERIOD	1ST	2ND	3RD	ОТ	TOTAL	SHOTS BY PERIOD	1ST	2ND	3RD	ОТ	TOTAL
Columbus	2	4	2	-	8	Columbus	37	41	42	-	120
Pittsburgh	6	4	3	-	13	Pittsburgh	35	53	35	-	123
POWER PLAY	GOALS		ATTEMPT	S	PCT	PENALTY KILLING	KILLS		ATTEMPTS		PCT
Columbus	1		10		10.0	Columbus	10		11		90.9
Pittsburgh	1		11		9.1	Pittsburgh	9		10		90.0

SKATERS

COLUMBUS	GP	G	Α	P	+/-	PIM	PP	SH	GW	EN	S	%	PITTSBURGH	GP	G	Α	P	+/-	PIM	PP	SH	GW	EN	S	%
Cam Atkinson	4	4	0	4	-3	0	1	1	1	1	19	21.1	Jake Guentzel	4	4	1	5	2	4	0	0	1	0	8	50.0
Oliver Bjorkstrand	3	2	0	2	2	0	0	0	0	0	6	33.3	Sidney Crosby	4	2	3	5	1	0	0	0	0	2	9	22.2
Scott Harrington	4	1	1	2	-1	4	0	0	0	0	1	100.0	Phil Kessel	4	1	3	4	1	0	1	0	1	0	11	9.1
Boone Jenner	4	1	1	2	-1	6	0	0	0	0	9	11.1	Evgeni Malkin	4	1	3	4	2	0	0	0	1	0	13	7.7
Nick Foliano	1	Λ	2	2	_2	۵	Λ	Λ	Λ	Λ	6	0.0	lared McCann	3	2	1	3	1	2	Λ	Λ	Λ	Λ	6	333

GOALTENDING

COLUMBUS	GP	MIN	GA	GAA	SO	W	L	OTL	SA	SV%	PITTSBURGH	GP	MIN	GA	GAA	SO	W	L	OTL	SA	SV%
Sergei Bobrovsky	2	119	5	2.52	0	1	1	0	55	.909	Matt Murray	3	179	5	1.67	0	2	1	0	80	.938
Joonas Korpisalo	2	116	6	3.11	0	0	2	0	66	.909	Casey DeSmith	1	60	2	2.00	0	1	0	0	39	.949

PITTSBURGH PENGUINS

COLUMBUS VS. PITTSBURGH ALL-TIME

SEASON	W-L-T/O	HOME	AWAY	GF-GA	SF-SA	PP	PK	PIM
2000-01	0-1-0-1	0-0-0-1	0-1-0-0	4-8	71-63	1-of-12	8-of-11	49-51
2001-02	1-0-0-1	0-0-0-1	1-0-0-0	7-6	44-69	1-of-7	4-of-6	26-28
2002-03	1-0-0-0	1-0-0-0	0-0-0-0	5-2	34-32	3-of-8	5-of-6	12-16
2003-04	0-1-0-0	0-0-0-0	0-1-0-0	3-5	26-25	1-of-4	3-of-5	15-13
2005-06	1-0-0	1-0-0	0-0-0	6-1	32-29	2-of-6	8-of-8	64-84
2006-07	0-1-0	0-0-0	0-1-0	3-5	39-34	2-of-11	6-of-9	27-41
2007-08	DID NOT PLAY	•						
2008-09	1-1-0	1-0-0	0-1-0	4-7	62-66	1-of-11	3-of-5	20-32
2009-10	0-0-1	0-0-1	0-0-0	3-3	32-32	1-of-7	5-of-5	12-16
2010-11	1-1-0	0-1-0	1-0-0	6-8	48-68	1-of-7	2-of-6	36-39
2011-12	0-1-0	0-0-0	0-1-0	2-4	24-40	0-of-2	3-of-5	10-4
2012-13	DID NOT PLAY	•						
2013-14	0-5-0	0-3-0	0-2-0	7-16	155-145	1-of-14	14-of-19	79-59
2014-15	3-1-0	2-0-0	1-1-0	13-12	117-143	2-of-15	12-of-15	80-79
2015-16	2-2-0	1-1-0	1-1-0	8-10	122-120	1-of-13	13-of-17	49-49
2016-17	2-1-1	2-0-0	0-1-1	13-10	137-125	1-of-8	7-of-8	29-29
2017-18	0-1-3	0-1-1	0-0-2	12-16	132-144	2-of-12	6-of-12	51-42
2018-19	1-3-0	1-1-0	0-2-0	8-13	120-123	1-of-10	10-of-11	31-31
TOTAL	13-19-0-7	9-7-0-4	4-12-0-3	104-126	1,195-1,258	21-of-147	109-of-148	590-613

Current Streak: Last 10 Games: **Last Win:**

Last Regulation Loss: Most Lopsided Win: Most Lopsided Loss: Last Tie:

Last OT Game: OT Record (W-L-T): **Most Goals Scored: Most Goals Allowed: Most Goals, Both Teams: Longest Win Streak:**

Longest Pts. Streak: **Longest Pointless Streak: Longest Winless Streak:**

OVERALL 1-0-0 since 3/9/19

2-5-3 3/9/19, 4-1 at CBJ 3/7/19, 0-3 at PIT 6, 12/22/16 (7-1 at CBJ) 5, 12/4/10 (2-7 at CBJ) None

4/5/18, 4-5 OTL at CBJ 4-7-0

7, 12/22/16 (7-1 W at CBJ) 7, 12/4/10 (2-7 L at CBJ) 9, 3x (4/5/18 most recent, 4-5 OTL at CBJ) 9, 2x (4/5/18 most recent, 4-5 OTL)

3, 4/4/15 - 11/27/15 4, 2/17/01 - 12/31/02 (2-0-0-2) 6, 2/26/12 - 3/28/14

8, 4/4/17 - 3/7/19 (0-5-0-3)

AT CBJ

1-0-0 since 3/9/19 6-3-1 3/9/19, 4-1 2/26/19, 2-5 6, 12/22/16 (7-1) 5, 12/4/10 (2-7) None 4/5/18, 4-5 OTL

4-4-0 7, 12/22/16 (7-1 W) 7, 12/4/10 (2-7 L)

3, 2x, 12/13/14 - 11/27/15, most recent 6, 2/17/01 - 10/30/09 (3-0-0-3) 4, 12/4/10 - 3/28/14

5, 10/30/09 - 3/28/14 (0-4-0-1)

AT PIT

0-4-3 since 12/21/15 2-5-3 11/13/15, 2-1 3/7/19, 0-3 3, 2/8/11 (4-1)

3, 5x (3/7/19 most recent, 0-3)

12/27/17, 4-5 SOL

0-3-0 4, 3x (12/27/17 most recent, 4-5 SOL) 5, 6x (12/27/17 most recent, 4-5 SOL)

9, 12/27/17 (4-5 SOL) 1, 4x, 11/13/15, most recent

2, 12/21/17 - 12/27/17 (0-0-0-2) 3, 2x, 2/26/12 - 12/9/13 most recent 7, 12/21/15 - current (0-4-0-3)

ALL-TIME RESULTS

2000-01	(0-1-0-1)	2001-0	2 (1-0-0-1)	2002-03	3 (1-0-0-0)	2003-0	4 (1-0-0-0)	2005-0	5 (1-0-0)	2006-07	(0-1-0)
10/21	at PIT 5, CBJ 2	2/28	PIT 4, at CBJ 3 OT	12/31	at CBJ 5, PIT 2	12/13	at PIT 5, CBJ 3	1/11	at CBJ 6, PIT 1	10/21	at PIT 5, CBJ 3
2/17 PI	IT 3, at CBJ 2 OT	3/11	CBJ 4, at PIT 2								
2007-08	(0-0-0)	2008-0)9 (1-1-0)	2009-10	0-0-1)	2010-11	(1-1-0)	2011-12	(0-1-0)	2012-13	(0-0-0)
DID NOT P	PLAY	2/6	at PIT 4, CBJ 1	10/30	PIT 4, at CBJ 3 SO	12/4	PIT 7, at CBJ 2	2/26	at PIT 4, CBJ 2	DID NOT F	PLAY
		3/12	at CBJ 4, PIT 3 SO			2/8	CBJ 4, at PIT 1				
2013-14	(0-5-0)	2014-1	5 (3-1-0)	2015-16	6 (2-2-0)	2016-17	(2-1-1)	2017-18	(0-1-3)	2018-19	(1-3-0)
11/1	at PIT 4, CBJ 2	12/13	at CBJ 4, PIT 3 SO	11/13	CBJ 2, at PIT 1	12/22	at CBJ 7, PIT 1	12/21	at PIT 3, CBJ 2 SO	11/24	at PIT 4, CBJ 2
11/2	PIT 3, at CBJ 0	2/19	CBJ 2, at PIT 1	11/27	at CBJ 2, PIT 1 OT	2/3	at PIT 4, CBJ 3 OT	12/27	at PIT 5, CBJ 4 SO	2/26	PIT 5, at CBJ 2
12/9	at PIT 2, CBJ 1	3/1	at PIT 5, CBJ 3	12/21	at PIT 5, CBJ 2	2/17	at CBJ 2, PIT 1 OT	2/18	PIT 5, at CBJ 2	3/7	at PIT 3, CBJ 0
12/29	PIT 5, at CBJ 3	4/4	at CBJ 5, PIT 3	3/11	PIT 3, at CBJ 2	4/4	at PIT 4, CBJ 1	4/5	PIT 5, at CBJ 4 OT	3/9	at CBJ 4, PIT 1
3/28	PIT 2, at CBJ 1										

SHUTOUTS

CBJ 0

PIT 2 11/2/13, Zatkoff 19 saves (0-3 at CBJ); 3/7/19, Murray 25 saves (0-3 at PIT)

HAT TRICKS

4/4/15, Foligno against Fleury (2) and 1 EN (5-3 W at CBJ); 12/22/16, Hartnell against Murray (2) and Fleury (1) (7-1 W at CBJ) **CBJ**

PIT 12/29/13, Neal against McElhinney (3) (3-5 L at CBJ); 11/24/18, Guentzel against Korpisalo (3) (2-4 L at PIT)

PENALTY SHOTS

12/13/14, Jenner goal against Greiss (4-3 SOW at CBJ) **CBJ** PIT 10/21/06, Staal goal against Norrena (3-5 L at PIT)



SAN JOSE SHARKS

SAP Center at San Jose / 525 W. Santa Clara St. / San Jose, CA 95113 sanjosesharks.com / p: 408.287.7070 / @SanJoseSharks



DIRECTORY

First Season: 1991-92

Home Ice: SAP Center at San Jose **Capacity:** 17,562 (opened in 1993)

Playoff Appearances: 21 (most recent, 2018-19)

Stanley Cup Titles: None **General Manager:** Doug Wilson **Head Coach:** Peter DeBoer

Assistant Coaches: Dave Barr, Bob Boughner,

Johan Hedberg, Steve Spott

Public Relations Contact: Scott Emmert

TV Play-By-Play: Randy Hahn
TV Color Analyst: Jamie Baker
Radio Play-Ry-Play: Dan Rusano

Radio Play-By-Play: Dan Rusanowsky Radio Color Analyst: Bret Hedican

ATTN

15,879

19,025

2019-20 SCHEDULE

 DATE
 HOME/AWAY
 START (ET)

 Jan. 4, 2020
 at CBJ
 1:00 PM

 Jan. 9, 2020
 at SJS
 10:30 PM

2018-19 SEASON

Record: 46-27-9, 101 pts. **Home:** 25-11-5, 55 pts. **Away:** 21-16-4, 46 pts.

Playoffs: Lost 4-3 (STL) in West Finals

LEADERS

Points: Brent Burns, 83
Goals: Joe Pavelski, 38
Assists: Brent Burns, 67
+/-: Brenden Dillon, 19
Def. Points: Brent Burns, 83

Goaltending: Martin Jones, 36-19-5, 2.94 GAA

GW GOAL

Seth Jones

Boone Jenner

2018-19 RESULTS (2-0-0)

GP MIN

GA GAA

0.50

SO

RESULT

CBJ 4, at SJS 1

at CBJ 4, SJS 0

DATE

Nov. 1, 2018

Feb. 23, 2019

COLUMBUS

Sergei Bobrovsky 2 120

GOALS BY PERIOD Columbus San Jose	15	2 1		4	3RD 2	!	OT - -	TO	FAL 8 1				SHOTS BY PERIOD Columbus San Jose	1	1 ST 18 19	2N C 19)	3RD 16 33		OT -		NL 53 71			
POWER PLAY Columbus	GC	DALS 1		A	TTE!	MPTS			PCT 33.3				PENALTY KILLING Columbus	K	ILLS 5		A	TTE!	ИРТS		PC 100				
San Jose		0			5				0.0				San Jose		2			3			66	.7			
SKATERS																									
COLUMBUS	GP	G	Α	Р	+/-	PIM	PP	SH	GW	EN	S	%	SAN JOSE	GΡ	G	Α	Р	+/-	PIM	PP	SH	GW	EN	S	%
Josh Anderson	2	1	1	2	3	0	0	1	0	1	5	20.0	Kevin Labanc	2	1	0	1	-2	0	0	0	0	0	4	25.0
Cam Atkinson	2	1	1	2	0	0	1	0	0	0	7	14.3	Logan Couture	2	0	1	1	0	0	0	0	0	0	3	0.0
Anthony Duclair	2	1	1	2	3	2	0	0	0	0	4	25.0	Marc-Edouard Vlasic	2	0	1	1	-1	0	0	0	0	0	4	0.0
Matt Duchene	1	1	1	2	1	0	0	0	0	0	1 1	0.00	Justin Braun	2	0	0	0	0	0	0	0	0	0	3	0.0
Pierre-Luc Dubois	2	1	0	1	0	0	0	0	0	0	4	25.0	Brent Burns	2	0	0	0	-4	0	0	0	0	0	4	0.0
GOALTEND	IN	G																							

W/L GOALTENDERS

Sergei Bobrovsky / Aaron Dell

Sergei Bobrovsky / Martin Jones

SV%

.986

SAN JOSE

Aaron Dell

Martin Jones

GP MIN

49

2 69

GA GAA

3

2.60

4.89

0

0 1 0

OTL

SA

29

SV% .897

.826

SA

SAN JOSE SHARKS

COLUMBUS VS. SAN JOSE ALL-TIME

SEASON	W-L-T/O	HOME	AWAY	GF-GA	SF-SA	PP	PK	PIM
2000-01	1-2-0-1	1-1-0-0	0-1-0-1	9-10	110-125	2-of-23	17-of-20	54-58
2001-02	1-3-0-0	1-1-0-0	0-2-0-0	11-19	109-107	6-of-22	9-of-16	67-69
2002-03	1-3-0-0	1-1-0-0	0-2-0-0	7-14	111-136	3-of-21	16-of-20	105-86
2003-04	1-2-0-1	0-1-0-1	1-1-0-0	6-9	101-153	2-of-17	14-of-15	50-52
2005-06	2-2-0	2-0-0	0-2-0	12-12	106-130	4-of-19	22-of-25	54-46
2006-07	1-3-0	1-1-0	0-2-0	5-11	96-118	3-of-22	20-of-27	72-62
2007-08	1-2-1	1-1-0	0-1-1	7-10	92-90	2-of-14	12-of-15	46-44
2008-09	2-2-0	2-0-0	0-2-0	9-11	116-125	2-of-12	14-of-18	58-46
2009-10	1-2-1	1-0-1	0-2-0	9-10	98-150	2-of-12	15-of-17	61-61
2010-11	2-2-0	0-2-0	2-0-0	10-8	128-130	5-of-19	18-of-22	63-57
2011-12	1-3-0	1-1-0	0-2-0	8-13	115-156	3-of-10	13-of-17	91-91
2012-13	3-0-0	2-0-0	1-0-0	14-5	88-92	3-of-8	4-of-6	26-28
2013-14	0-1-1	0-0-1	0-1-0	5-6	59-74	0-of-7	7-of-8	16-14
2014-15	2-0-0	1-0-0	1-0-0	7-5	56-74	2-of-8	7-of-8	21-21
2015-16	1-1-0	0-1-0	1-0-0	8-7	55-72	1-of-5	8-of-9	41-25
2016-17	0-2-0	0-1-0	0-1-0	3-6	53-67	1-of-5	4-of-7	14-10
2017-18	1-1-0	0-1-0	1-0-0	5-5	57-63	0-of-3	5-of-7	16-8
2018-19	2-0-0	1-0-0	1-0-0	8-1	53-71	1-of-3	5-of-5	12-8
TOTAL	23-31-0-5	15-12-0-3	8-19-0-2	143-162	1,603-1,933	42-of-230	210-of-262	867-786

Current Streak: Last 10 Games: Last Win:

Last Regulation Loss: Most Lopsided Win:

Most Lopsided Loss: Last Tie:

Last OT Game: OT Record (W-L-T):

Most Goals Scored:

Most Goals Allowed: Most Goals, Both Teams: Longest Win Streak: Longest Pts. Streak:

Longest Pointless Streak: Longest Winless Streak: **OVERALL**

3-0-0 since 3/4/18

6-4-0

2/23/19, 4-0 at CBJ 2/2/18, 1-3 at CBJ

4, 4x (2/23/19 most recent, 4-0 at CBJ)

8, 3/30/02 (2-10 at SJS)

None

3/13/14, 3-4 SOL at CBJ

4-5-0

6, 3x (2/11/13 most recent, 6-2 W at CBJ)

10, 3/30/02 (2-10 L at SJS) 12, 3/30/02 (2-10 L at SJS) 4, 2/21/12 - 4/21/13

4, 2/21/12 - 4/21/13 4, 2x, 3/13/14 - 11/3/15 (3-0-0-1) 4, 3x, 11/22/15 - 2/2/18, most recent

10/8/09, Heatley against Mason (2) and Garon (1) (3-6 L at SJS)

5, 1/5/08 - 12/4/08 (0-4-0-1)

AT CBJ

1-0-0 since 2/23/19 5-4-1

2/23/19, 4-0 2/2/18, 1-3

4, 4x (2/23/19 most recent, 4-0)

3, 10/23/06 (0-3) None

3/13/14, 3-4 SOL 2-3-0

6, 3x (2/11/13 most recent, 6-2 W)

5, 3x (11/22/15 most recent, 3-5 L) 9, 2x (2/21/12 most recent, 6-3 W)

3, 2/21/12 - 4/9/13 5, 2/21/12 - 11/15/14 (4-0-0-1) 3, 2x, 11/22/15 - 2/2/18, most recent

3, 2x (11/22/15 - 2/2/18, most recent (0-3-0-0)

AT SJS

2-0-0 since 3/4/18 6-4-0

11/1/18, 4-1 10/27/16, 1-3

3, 3x (11/1/18 most recent, 4-1)

8, 3/30/02 (2-10) None

10/9/10, 3-2 OTW 2-2-0

5, 2x (11/3/15 most recent, 5-2 W)

10, 3/30/02 (2-10 L) 12, 3/30/02 (2-10 L)

2, 3x, 3/4/18 - current, most recent

2, 3x, 3/4/18 - current, most recent (2-0-0-0)

6, 2/23/04 - 1/5/08

11, 2/23/04 - 3/6/10 (0-10-0-1)

ALL-TIME RESULTS

2000-0	1 (1-2-0-1)	2001-0	2 (1-3-0-0)	2002-0	3 (1-3-0-0)	2003-0	4 (1-2-0-1)	2005-06	(2-2-0)	2006-07	(1-3-0)
10/25	SJS 3, at CBJ 1	10/27	at SJS 2, CBJ 0	10/25	SJS 5, at CBJ 4	12/31	SJS 1, at CBJ 0	10/12	at SJS 4, CBJ 1	10/23	SJS 3, at CBJ 0
11/9	at CBJ 5, SJS 2	1/24	at CBJ 6, SJS 2	12/6	at SJS 3, CBJ 2	1/8	CBJ 3, at SJS 2 OT	10/21	at CBJ 4, SJS 1	1/6	at SJS 5, CBJ 2
12/14	at SJS 2, CBJ 1	3/30	at SJS 10, CBJ 2	2/12	at CBJ 1, SJS 0	2/14	SJS 2, at CBJ 1 OT	1/5	at SJS 6, CBJ 3	2/16	at CBJ 3, SJS 0
2/20	at SJS 3, CBJ 2 OT	4/10	SJS 5, at CBJ 3	2/21	at SJS 6, CBJ 0	2/23	at SJS 4, CBJ 2	3/28	at CBJ 4, SJS 1	3/16	at SJS 3, CBJ 0
2007-0	8 (1-2-1)	2008-0	9 (2-2-0)	2009-1	0 (1-2-1)	2010-1	1 (2-2-0)	2011-12	(1-3-0)	2012-13	(3-0-0)
10/27	at CBJ 2, SJS 1	10/14	at SJS 5, CBJ 2	10/8	at SJS 6, CBJ 3	*10/8	SJS 3, at CBJ 2	1/5	at SJS 2, CBJ 1	2/11	at CBJ 6, SJS 2
1/5	at SJS 3, CBJ 2	12/4	at SJS 3, CBJ 2	11/4	SJS 3, at CBJ 2 SO	*10/9	CBJ 3, at SJS 2 OT	1/14	SJS 2, at CBJ 1	4/9	at CBJ 4, SJS 0
2/8	at SJS 2, CBJ 1 OT	12/17	at CBJ 2, SJS 1 OT	2/10	at CBJ 3, SJS 0	11/20	CBJ 3, at SJS 0	1/31	at SJS 6, CBJ 0	4/21	CBJ 4, at SJS 3
2/27	SJS 4, at CBJ 2	2/7	at CBJ 3, SJS 2 OT	3/6	at SJS 2, CBJ 1	2/9	SJS 3, at CBJ 2	2/21	at CBJ 6, SJS 3		
2013-14	4 (0-1-1)	2014-1	5 (2-0-0)	2015-10	5 (1-1-0)	2016-17	7 (0-2-0)	2017-18	(1-1-0)	2018-19	(2-0-0)
2/7	at SJS 3, CBJ 2	10/23	CBJ 5, at SJS 4	11/3	CBJ 5, at SJS 2	10/15	SJS 3, at CBJ 2	2/2	SJS 3, at CBJ 1	11/1	CBJ 4, at SJS 1
3/13	SJS 4 at CBJ 3 SO	11/15	at CBJ 2, SJS 1	11/22	SJS 5, at CBJ 3	10/27	at SJS 3, CBJ 1	3/4	CBJ 4, at SJS 2	2/23	at CBJ 4, at SJS 0

SHUTOUTS

CBJ	6	2/12/03, Denis 38 saves (1-0 at CBJ); 2/16/07, Norrena 29 saves (3-0 at CBJ); 2/10/10, Mason 40 saves (3-0 at CBJ);
		11/20/10, Garon 35 saves (3-0 at SJS); 4/9/13, Bobrovsky 30 saves (4-0 at CBJ); 2/23/19, Bobrovsky 26 saves (4-0 at CBJ)
SJ	6	10/27/01, Nabokov 16 saves (0-2 at SJS); 2/21/03, Nabokov 29 saves (0-6 at SJS); 12/31/03, Nabokov 26 saves (0-1 at CBJ);
		10/23/06 Toskala 23 saves (0-3 at CRI): 3/16/07 Toskala 35 saves (0-3 at SIS): 1/31/12 Niemi 30 saves (0-6 at SIS)

HAT TRICKS

CBJ	3	1/24/02, Knutsen against Nabokov (2) and Kiprusoff (1) (6-2 W at CBJ); 11/20/10, Nash against Nittymaki (2) and 1 EN (3-0 W at SJS);
		2/21/12, Carter against Niemi (2) and Greiss (1) (6-3 W at CBJ)
SJ	3	1/5/06, Cheechoo against Denis (3) (3-6 L at SJS); 1/6/07, Clowe against Norrena (3) (2-5 L at SJS);

PENALTY SHOTS

CBJ 2 11/9/00, Kron unsuccessful against Shields (5-2 W at CBJ); 2/8/08, Nash unsuccessful against Nabokov (1-2 OTL at SJS)
SJ 2/23/04, Cheechoo goal against Leclaire (2-4 L at SJS); 10/8/09, Heatley goal against Garon (3-6 L at SJS)



ST. LOUIS BLUES



ST. LOUIS BLUES

Enterprise Center / 1401 Clark Ave. at Brett Hull Way / St. Louis, MO 63103 stlouisblues.com / p: 314.622.2500 / @StLouisBlues



DIRECTORY

First Season: 1967-68 Home Ice: Enterprise Center Capacity: 18,724 (opened in 1994)

Playoff Appearances: 42 (most recent, 2018-19)

Stanley Cup Titles: 1 (2018-19)

Pres. of Hockey Ops. & GM: Doug Armstrong

Head Coach: Craig Berube

Assistant Coaches:

Mike Van Ryn, Steve Ott, Marc Savard **Public Relations Contact:** Mike Caruso

TV Play-By-Play: John Kelly

TV Color Analyst: Darren Pang / Bernie Federko

Radio Play-By-Play: Chris Kerber Radio Color Analyst: Joey Vitale

ATTN

17,068

2019-20 SCHEDULE

 DATE
 HOME/AWAY
 START (ET)

 Nov. 1, 2019
 at STL
 8:00 PM

 Nov. 15, 2019
 at CBJ
 7:00 PM

2018-19 SEASON

Record: 45-28-9, 99 pts. **Home:** 24-15-2, 50 pts. **Away:** 21-13-7, 49 pts.

Playoffs: Won 4-3 (BOS) in Stanley Cup Final

LEADERS

Points: Ryan O'Reilly, 77
Goals: Vladimir Tarasenko, 33
Assists: Ryan O'Reilly, 49
+/-: Ryan O'Reilly, 22

Def. Points: Alex Pietrangelo, 41

GW GOAL

Josh Anderson

Goaltending: Jordan Binnington, 24-5-1, 1.89 GAA

SV%

.900

727

.810

OTL

0

0 0

1

1

SA

20

11

2018-19 RESULTS (1-1-0)

GP MIN

GA GAA

3.54

DATE

Oct. 25, 2018

COLUMBUS

Joonas Korpisalo 2 119

RESULT

CBJ 7, at STL 4

Feb. 2, 2019		STL 4	, at C	BJ 2		1	8,681			Jord	lan	Binning	gton / Joonas Korpisalo			Vla	dimi	r Taras	senko						
GOALS BY PERIOD	15	т	2ND		3RD)	ОТ	TO	TAL				SHOTS BY PERIOD		1ST	2NI)	3RD		ОТ	TOTA	۱L			
Columbus		1	3		5	;	-		9				Columbus		19	1	8	15		-		52			
St. Louis		4	1		3	3	-		8				St. Louis		18	2	3	29		-		70			
POWER PLAY	GO	ALS		Α	TTE	MPTS			РСТ				PENALTY KILLING	ŀ	(ILLS		ı	ATTEN	/IPTS		PC	T			
Columbus		2			5	;		4	40.0				Columbus		4			5			80	.0			
St. Louis		1			5	i		2	20.0				St. Louis		3			5			60	.0			
SKATERS																									
COLUMBUS	GP	G	Α	P	+/-	PIM	PP	SH	GW	EN	S	%	ST. LOUIS	GP	G	Α	Р	+/-	PIM	PP	SH	GW	EN	S	%
Artemi Panarin	2	0	5	5	2	0	0	0	0	0	5	0.0	Vladimir Tarasenko	2	2	2	4	1	0	1	0	1	0	9	22.2
Anthony Duclair	2	2	0	2	-1	0	1	0	0	0	6	33.3	Brayden Schenn	2	0	4	4	3	0	0	0	0	0	3	0.0
Boone Jenner	1	2	0	2	0	0	1	0	0	0	5	40.0	Ryan O'Reilly	2	1	2	3	3	0	0	0	0	0	8	12.5
Josh Anderson	2	1	1	2	0	6	0	0	1	0	4	25.0	Zach Sanford	2	1	0	1	0	0	0	0	0	0	4	25.0
Oliver Bjorkstrand	2	1	1	2	1	0	0	0	0	0	3	33.3	Jaden Schwartz	2	1	0	1	0	2	0	0	0	0	8	12.5
GOALTEND	IN	c																							

ST. LOUIS

Jake Allen

Chad Johnson

Jordan Binnington 1 60

GP MIN

1

31

29

GA GAA

3

2

2.00

5.80

8.29

SO

0

0 0

W/L GOALTENDERS

Joonas Korpisalo / Chad Johnson

SV%

.899

69

TLOUIS BLUES

DIA

COLUMBUS VS. ST. LOUIS ALL-TIME

SEASON	W-L-T/O	HOME	AWAY	GF-GA	SF-SA	PP	PK	PIM
2000-01	1-2-2-0	1-0-1-0	0-2-1-0	7-14	110-172	3-of-24	20-of-24	63-63
2001-02	1-3-1-0	1-1-1-0	0-2-0-0	12-16	108-161	3-of-24	13-of-16	54-72
2002-03	2-3-0-0	1-1-0-0	1-2-0-0	12-22	127-159	5-of-26	21-of-28	97-93
2003-04	1-3-0-2	1-1-0-1	0-2-0-1	14-19	162-190	6-of-30	18-of-25	74-84
2005-06	5-2-1	3-1-0	2-1-1	21-19	220-251	5-of-38	48-of-55	190-138
2006-07	4-1-3	1-1-2	3-0-1	29-19	211-211	9-of-37	38-of-45	127-127
2007-08	3-5-0	3-1-0	0-4-0	17-25	218-213	4-of-31	26-of-34	165-153
2008-09	1-4-1	1-2-0	0-2-1	14-23	150-153	3-of-20	27-of-35	105-80
2009-10	3-2-1	2-1-0	1-1-1	15-17	156-181	4-of-31	17-of-25	95-94
2010-11	2-2-2	1-1-1	1-1-1	22-21	167-170	4-of-26	8-of-15	128-166
2011-12	2-4-0	1-2-0	1-2-0	14-17	178-186	4-of-32	19-of-22	104-146
2012-13	1-3-0	1-1-0	0-2-0	7-10	91-99	1-of-11	13-of-16	82-74
2013-14	0-1-1	0-0-1	0-1-0	5-10	57-68	1-of-8	3-of-4	22-30
2014-15	2-0-0	1-0-0	1-0-0	11-3	50-64	1-of-2	8-of-10	21-9
2015-16	1-1-0	1-0-0	0-1-0	4-4	62-52	0-of-5	4-of-5	10-8
2016-17	1-0-1	1-0-0	0-0-1	9-6	51-67	1-of-5	5-of-9	33-25
2017-18	0-2-0	0-1-0	0-1-0	2-6	71-70	0-of-5	5-of-5	12-10
2018-19	1-1-0	0-1-0	1-0-0	9-8	52-70	2-of-5	4-of-5	14-14
TOTAL	31-39-3-12	20-15-2-5	11-24-1-7	224-259	2,241-2,537	56-of-360	297-of-378	1,396-1,386

Current Streak: Last 10 Games: Last Win:

Last Regulation Loss: Most Lopsided Win: Most Lopsided Loss:

Last Tie: **Last OT Game:** OT Record (W-L-T): **Most Goals Scored: Most Goals Allowed: Most Goals, Both Teams: Longest Win Streak:** Longest Pts. Streak: **Longest Pointless Streak:** Longest Winless Streak:

OVERALL 0-1-0 since 2/2/19

5-4-1 10/25/18, 7-4 at STL 2/2/19, 2-4 at CBJ 7, 11/10/10 (8-1 at CBJ) 6, 10/17/02 (1-7 at STL) 10/4/01, 3-3 at CBJ 11/5/16, 1-2 OTL at STL 3-12-3

8, 2x (11/12/16 most recent, 8-1 W at CBJ) 8, 2x, (11/12/16 most recent, 8-4 W) 7, 10/17/02 (1-7 L at STL) 12, 11/12/16 (8-4 W at CBJ)

4, 3/25/07 - 11/4/07 8, 1/20/06 - 1/9/07 (5-0-0-3) 5, 2/17/08 - 2/3/09

6, 12/28/02 - 1/15/04 (0-4-0-2)

AT CBJ

0-2-0 since 3/24/18 5-4-1 11/12/16, 8-4 2/2/19, 2-4 7, 11/10/10 (8-1)

5, 2x (4/3/11 most recent, 1-6) 10/4/01, 3-3 12/14/13, 3-4 OTL

2-5-2

6, 2x (4/3/11 most recent, 1-6 L) 12, 11/12/16 (8-4 W) 4, 3/25/07 - 1/11/08 5, 4/12/13 - 11/12/16, (4-0-0-1)

2, 4x, 3/24/18 - current, most recent 3, 3x, 3/9/11 - 11/27/11, most recent (0-2-0-1) AT STL

1-0-0 since 10/25/18 3-6-1 10/25/18, 7-4 10/28/17, 1-4 4, 12/9/06 (5-1) 6, 10/17/02 (1-7) 2/1/01, 2-2 11/5/16, 1-2 OTL 1-7-1 7, 10/25/18 (7-4 W) 7, 10/17/02 (1-7 L)

11, 10/25/18 (7-4 W) 3, 3/31/06 - 12/9/06 6, 3/13/06 - 3/27/07 (4-0-0-2) 5, 11/16/07 - 1/3/09

8, 11/16/07 - 1/12/10 (0-7-0-1)

ALL-TIME RESULTS

2000-	01 (1-2-2-0)	2001-0	2 (1-3-1-0)	2002-03	3 (2-3-0-0)	2003-0	04 (1-3-0-2)	2005-0	6 (5-2-1)	2006-0	7 (4-1-3)
12/26	at STL 5, CBJ 0	10/4	at CBJ 3, STL 3 OT	10/17	at STL 7, CBJ 1	12/12	STL 3, at CBJ 2 OT	11/9	at CBJ 3, STL 1	11/9	CBJ 4, at STL 2
2/1	CBJ 2, at STL 2 OT	11/13	at CBJ 3, STL 2 OT	11/7	CBJ 5, at STL 2	12/16	at STL 2, CBJ 1 OT	11/16	STL 2, at CBJ 0	11/22	STL 4, at CBJ 3 SO
2/6	at CBJ 2, STL 2 OT	11/29	STL 3, at CBJ 1	11/20	at CBJ 3, STL 2	12/29	STL 3, at CBJ 2	11/26	CBJ 4, at STL 3	12/9	CBJ 5, at STL 1
4/1	at CBJ 2, STL 1	12/1	at STL 4, CBJ 3	12/28	STL 6, at CBJ 1	1/15	at STL 5, CBJ 3	12/1	at STL 4, CBJ 1	1/9	STL 4, at CBJ 3 SO
4/5	at STL 4, CBJ 1	1/3	at STL 4, CBJ 2	12/29	at STL 5, CBJ 2	1/21	at CBJ 3, STL 1	1/20	at CBJ 4, STL 3 SO	2/14	STL 4, at CBJ 2
						3/13	at STL 5, CBJ 3	3/13	at STL 3, CBJ 2 OT	2/20	at STL 5, CBJ 4 SO
								3/31	CBJ 4, at STL 2	3/25	at CBJ 4, STL 1
								4/13	at CBJ 4, STL 1	3/27	CBJ 4, at STL 1
2007-	08 (3-5-0)	2008-0	9 (1-4-1)	2009-10	0 (3-2-1)	2010-1	1 (2-2-2)	2011-1	2 (2-4-0)	2012-13	3 (1-3-0)
10/25	at CBJ 3, STL 0	1/3	at STL 5, CBJ 2	11/30	at CBJ 5, STL 2	11/10	at CBJ 8, STL 1	11/27	STL 2, at CBJ 1	1/31	STL 4, at CBJ 1
11/4	at CBJ 3, STL 0	2/3	STL 4, at CBJ 2	1/12	at STL 4, CBJ 1	12/9	at STL 4, CBJ 1	12/18	at STL 6, CBJ 4	2/23	at STL 2, CBJ 1
11/16	at STL 3, CBJ 2	2/18	at CBJ 4, STL 3	1/18	at CBJ 4, STL 2	1/22	CBJ 5, at STL 2	2/14	at CBJ 2, STL 1	4/5	at STL 3, CBJ 1
1/8	at STL 6, CBJ 1	3/28	at STL 4, CBJ 3 SO	1/30	CBJ 3, at STL 2 OT	3/7	at STL 5, CBJ 4 SO	3/10	at STL 4, CBJ 1	4/12	at CBJ 4, STL 1
1/11	at CBJ 6, STL 4	3/29	STL 5, at CBJ 2	3/13	STL 5, at CBJ 1	3/9	STL 4, at CBJ 3 OT	3/11	STL 2, at CBJ 1		
2/17	at STL 5, CBJ 1	4/10	at STL 3, CBJ 1	4/5	at STL 2, CBJ 1 OT	4/3	STL 6, at CBJ 1	3/31	CBJ 5, at STL 2		
4/5	at STL 3, CBJ 0										
4/6	STL 4, at CBJ 1										
2013-1	4 (0-1-1)	2014-1	5 (2-0-0)	2015-16	5 (1-1-0)	2016-1	7 (1-0-1)	2017-1	B (0-2-0)	2018-19	(1-1-0)
12/14	STL 4, at CBJ 3 OT	2/6	at CBJ 7, STL 1	11/17	at CBJ 3, STL 1	11/5	at STL 2, CBJ 1 OT	10/28	at STL 4, CBJ 1	10/25	CBJ 7, at STL 4
1/4	at STL 6, CBJ 2	3/28	CBJ 4, at STL 2	11/28	at STL 3, CBJ 1	11/12	at CBJ 8, STL 4	3/24	STL 2, at CBJ 1	2/2	STL 4, at CBJ 2

SHUTOUTS

CBJ 2 10/25/07, Leclaire 36 saves (3-0 at CBJ); 11/4/07, Leclaire 21 saves (3-0 at CBJ)

12/26/00, Johnson 24 saves (0-5 at STL); 11/16/05, Sanford 36 saves (0-2 at CBJ); 4/5/08, Legace 25 saves (0-3 at STL) STL 3

HAT TRICKS

CBJ 11/30/09, Umberger against Mason (2) and 1 EN (5-2 W at CBJ)

STL None

PENALTY SHOTS

CBJ

STL 12/16/03, Demitra unsuccessful against Denis (1-2 OTL at STL)

TAMPA BAY LIGHTNING



TAMPA BAY LIGHTNING

Amalie Arena / 401 Channelside Dr. / Tampa, FL 33602 tampabaylightning.com / p: 813.301.6500 / @TBLightning



DIRECTORY

First Season: 1992-93 Home Ice: Amalie Arena

Capacity: 19,092 (opened in 1995)

Playoff Appearances: 11 (most recent, 2018-19)

Stanley Cup Titles: 1 (2004)

Chairman and Governor: Jeff Vinik

VP and General Manager: Julien Brisebois

Head Coach: Jon Cooper **Assistant Coaches:**

Todd Richards, Jeff Halpern, Derek Lalonde **Public Relations Contact:** Brian Breseman

TV Play-By-Play: Rick Peckham TV Color Analyst: Brian Engblom Radio Play-By-Play: Dave Mishkin Radio Color Analyst: Phil Esposito

2019-20 SCHEDULE

DATE	HOME/AWAY	START (ET)
Feb. 10, 2020	at CBJ	7:30 PM
Mar. 27, 2020	at TBL	7:00 PM
Apr. 2, 2020	at CBJ	7:00 PM

2018-19 SEASON

Record: 62-16-4, 128 pts. **Home:** 32-7-2, 66 pts. **Away:** 30-9-2, 62 pts.

Playoffs: Lost 4-0 (CBJ) in First Round

LEADERS

Points: Nikita Kucherov, 128 Goals: Steven Stamkos, 45 Assists: Nikita Kucherov, 87 +/-: Ryan McDonagh, 38

Def. Points: Victor Hedman, 54

Goaltending: Andrei Vasilevskiy, 39-10-4, 2.40 GAA

SV%

.971

SA

2018-19 RESULTS (0-3-0)

GP MIN

GA GAA

12 6.66

5 4.22

DATE		RESU	JLT			A	NTT			W/L	. GC	DALTE	NDERS			G۷	N GC	AL							
Oct. 13, 2018		at TB	L 8, C	BJ 2		1	9,092			And	lrei '	Vasilevs	skiy / Sergei Bobrovsky			Yaı	nni G	iourde	<u> </u>						
Jan. 8, 2019		at TB	L 4, C	BJ 0		1	9,092			And	lrei '	Vasilevs	skiy / Sergei Bobrovsky			Ma	athie	u Jose	ph						
Feb. 18, 2019		TBL 5	5, at (CBJ 1		1	6,411			And	lrei '	Vasilevs	skiy / Joonas Korpisalo			Nil	kita k	lucher	ov						
GOALS BY PERIOD) 19	ST	2NE		3RD)	ОТ	TO	ΓAL				SHOTS BY PERIOD		IST	2N	D	3RD)	ОТ	TOTA	۱L			
Columbus		0	2	2	1		-		3				Columbus		36	4	12	25	;	-	10	03			
Tampa Bay		7	2	2	8	1	-		17				Tampa Bay		30	1	6	27	,	-	;	73			
POWER PLAY	G	OALS		A	TTE	ИРТS		P	ст				PENALTY KILLING	К	ILLS			ATTEN	ИРТS		PC	т			
Columbus		0			10)			0.0				Columbus		5			11	l		45	.5			
Tampa Bay		6			1	l		5	4.5				Tampa Bay		10			10)		100	.0			
SKATERS																									
COLUMBUS	GP	G	Α	Р	+/-	PIM	PP	SH	GW	EN	S	%	TAMPA BAY	GP	G	Α	Р	+/-	PIM	PP	SH	GW	EN	S	%
Josh Anderson	3	1	0	1	-1	4	0	0	0	0	6	16.7	Brayden Point	3	6	3	9	8	2	2	0	0	0	7	85.7
Oliver Bjorkstrand	3	1	0	1	2	0	0	0	0	0	6	16.7	Nikita Kucherov	3	4	5	9	8	6	0	0	1	0	11	36.4
Lukas Sedlak	2	1	0	1	1	2	0	0	0	0	3	33.3	Mikhail Sergachev	3	0	6	6	4	0	0	0	0	0	5	0.0
Ryan Murray	3	0	1	1	-1	0	0	0	0	0	3	0.0	Tyler Johnson	3	0	4	4	5	2	0	0	0	0	2	0.0
Riley Nash	3	0	1	1	1	0	0	0	0	0	4	0.0	Yanni Gourde	3	1	2	3	4	2	1	0	1	0	6	16.7
GOALTEN	DIN	G																							

COLUMBUS

Joonas Korpisalo 2 71

Sergei Bobrovsky 2 108

SV%

.783

.760

TAMPA BAY

Andrei Vasilevskiy 3 180

GP MIN

GA GAA

1.00

OTL

0

23

TAMPA BAY LIGHTNING

COLUMBUS VS. TAMPA BAY ALL-TIME

SEASON	W-L-T/O	HOME	AWAY	GF-GA	SF-SA	PP	PK	PIM
2000-01	1-1-0-0	1-0-0-0	0-1-0-0	4-5	52-60	1-of-12	9-of-12	28-24
2001-02	0-1-0-0	0-0-0-0	0-1-0-0	0-1	27-24	0-of-1	3-of-3	16-2
2002-03	0-0-1-0	0-0-1-0	0-0-0-0	2-2	26-27	1-of-8	5-of-6	12-16
2003-04	1-1-0-0	0-1-0-0	1-0-0-0	2-1	35-65	0-of-5	3-of-3	8-12
2005-06	0-1-0	0-0-0	0-1-0	2-4	24-39	1-of-3	6-of-6	12-6
2006-07	DID NOT PLAY	1						
2007-08	1-0-0	1-0-0	0-0-0	5-3	25-27	1-of-4	7-of-7	24-18
2008-09	0-0-1	0-0-0	0-0-1	1-2	34-17	0-of-3	0-of-1	2-6
2009-10	1-0-0	1-0-0	0-0-0	3-2	25-18	1-of-6	3-of-4	18-22
2010-11	0-0-1	0-0-0	0-0-1	2-2	30-22	0-of-4	3-of-4	8-6
2011-12	0-2-0	0-1-0	0-1-0	4-7	52-59	1-of-7	6-of-7	14-14
2012-13	DID NOT PLAY	1						
2013-14	2-1-0	2-0-0	0-1-0	6-5	87-76	3-of-10	7-of-9	20-22
2014-15	1-2-0	0-1-0	1-1-0	8-11	87-106	4-of-12	7-of-9	30-32
2015-16	0-3-0	0-2-0	0-1-0	3-11	95-91	0-of-10	10-of-13	71-36
2016-17	3-0-0	1-0-0	2-0-0	13-5	107-87	2-of-7	5-of-5	19-23
2017-18	0-2-1	0-2-0	0-0-1	4-11	98-92	0-of-11	8-of-10	20-22
2018-19	0-3-0	0-1-0	0-2-0	3-17	103-73	0-of-10	5-of-11	26-24
TOTAL	10-17-1-3	6-8-1-0	4-9-0-3	62-89	907-883	15-of-113	87-of-110	328-285

Current Streak: Last 10 Games: Last Win: Last Regulation Loss: Most Lopsided Win: Most Lopsided Loss:

Last Tie:
Last OT Game:
OT Record (W-L-T):
Most Goals Scored:
Most Goals Allowed:
Most Goals, Both Teams:
Longest Win Streak:
Longest Pts. Streak:

Longest Pts. Streak: Longest Pointless Streak: Longest Winless Streak: **OVERALL** 0-5-1 since 10/19/17

3-6-1 1/13/17, 3-1 at TBL 2/18/19, 1-5 at CBJ 4, 11/29/16 (5-1 at CBJ) 6, 10/13/18 (2-8 at TBL) 10/23/02, 2-2 at CBJ 11/4/17, 4-5 SOL at TBL

0-3-1 5, 3x (11/29/16 most recent, 5-1 W at CBJ) 8, 10/13/18 (2-8 L at TBL)

11, 11/8/14 (4-7 L at CBJ) 3, 11/25/16 - 1/13/17 4, 3/9/08 - 1/18/11 (2-0-0-2) 4, 2x, 12/31/17 - current, most recent

6, 10/19/17 - current

AT CBJ

0-3-0 since 10/19/17 3-7-0 11/29/16, 5-1 2/18/19, 1-5 4, 11/29/16 (5-1) 5, 12/31/17 (0-5) 10/23/02, 2-2 10/23/02, 2-2 T 0-0-1

5, 2x (11/29/16 most recent, 5-1 W)

7, 11/8/14 (4-7 L) 11, 11/8/14 (4-7 L)

2, 2x, 12/3/13 - 1/13/14, most recent 2, 3x, 12/3/13 - 1/13/14, most recent (2-0-0-0) 3, 2x, 10/19/17 - current, most recent

3, 2x, 10/19/17 - current, most recent (0-3-0-0)

AT TBL

0-2-1 since 11/4/17 3-6-1 1/13/17, 3-1 1/8/19, 0-4

2, 4x (1/13/17 most recent, 3-1)

6, 10/13/18 (2-8) None

11/4/17, 4-5 SOL 0-3-0 5, 11/25/16 (5-3 W) 8, 10/13/18 (2-8 L) 10, 10/13/18 (2-8 L) 2, 11/25/16 - 1/13/17

2, 11/23/16 - 11/3/17 3, 11/25/16 - 11/4/17 (2-0-0-1) 2, 4x, 10/13/18 - current, most recent 5, 1/13/06 - 4/11/14 (0-3-0-2)

ALL-TIME RESULTS

2000-01 1/21 3/10	(1-1-0-0) at CBJ 3, TBL 1 at TBL 4, TBL 1	2001-02 12/6	(0-1-0-0) at TBL 1, CBJ 0	2002-03 10/23 at	(0-0-1-0) t CBJ 2, TBL 2 OT	2003-04 10/23 1/2	(1-1-0-0) TBL 1, at CBJ 0 CBJ 2, at TBL 0	2005-06 1/13	(0-1-0) at TBL 4, CBJ 2	2006-07 DID NOT P	(0-0-0) PLAY
2007-08	(1-0-0)	2008-09	(0-0-1)	2009-10	(1-0-0)	2010-11	(0-0-1)	2011-12	(0-2-0)	2012-13	(0-0-0)
3/9	at CBJ 5, TBL 3	3/24 a	t TBL 2, CBJ 1 OT	3/30	at CBJ 3, TBL 2	1/18 a	at TBL 3, CBJ 2 SO	12/17	TBL 3, at CBJ 2	DID NOT P	LAY
								1/24	at TBL 4, CBJ 2		
2013-14	(2-1-0)	2014-15	(1-2-0)	2015-16	(0-3-0)	2016-17	(3-0-0)	2017-18	(0-2-1)	2018-19	(0-3-0)
12/3	at CBJ 1, TBL 0	11/8	TBL 7, at CBJ 4	12/14	TBL 2, at CBJ 1	11/25	CBJ 5, at TBL 3	10/19	TBL 2, at CBJ 0	10/13	at TBL 8, CBJ 2
1/13	at CBJ 3, TBL 2	12/6	CBJ 3, at TBL 1	12/26	at TBL 5, CBJ 2	11/29	at CBJ 5, TBL 1	11/4 at	TBL 5, CBJ 4 SO	1/8	at TBL 4, CBJ 0
4/11	at TBL 3, CBJ 2	1/31	at TBL 3, CBJ 1	3/13	TBL 4, at CBJ 0	1/13	CBJ 3, at TBL 1	12/31	TBL 5, at CBJ 0	2/18	TBL 5, at CBJ 1

SHUTOUTS

CBJ 2 1/2/04, Denis 37 saves (2-0 at TBL); 12/3/13, Bobrovsky/McElhinney 26 saves (1-0 at CBJ)

TBL 6 12/6/01, Khabibulin 27 saves (0-1 at TBL); 10/23/03, Grahame 20 saves (0-1 at CBJ); 3/13/16, Bishop 37 saves (0-4 at CBJ); 10/19/17, Vasilevskiy 43 saves (0-2 at CBJ); 12/31/17, Vasilevskiy 21 saves (0-5 at CBJ); 1/8/19, Vasilevskiy 31 saves (0-4 at TBL)

HAT TRICKS

CBJ 0 None TBL 0 None

PENALTY SHOTS

CBJ 0 None

TBL 2 3/9/08, Lecavalier goal against Leclaire (5-3 W at CBJ); 11/8/14, Kucherov unsuccessful against Forsberg (4-7 L at CBJ)



TORONTO MAPLE LEAFS

Scotiabank Arena / 40 Bay St. / Toronto, ON M5J 2X2 torontomapleleafs.com / p: 416.815.5700 / @MapleLeafs



DIRECTORY

First Season: 1917-18 Home Ice: Scotiabank Arena Capacity: 18,819 (opened in 1999)

Playoff Appearances: 68 (most recent, 2018-19) **Stanley Cup Titles:** 13 (most recent, 1967)

President: Brendan Shanahan **General Manager:** Kyle Dubas **Head Coach:** Mike Babcock

Assistant Coaches:

Paul McFarland, Andrew Brewer, Dave Hakstol

Public Relations Contact: Steve Keogh

TV Play-By-Play:

Chris Cuthbert, Gord Miller, Dave Randorf

TV Color Analysts:

Ray Ferraro, Jamie McLennan, Greg Millen

Radio Play-By-Play: Joe Bowen Radio Color Analyst: Jim Ralph

2019-20 SCHEDULE

DATE	HOME/AWAY	START (ET)
Oct. 4, 2019	at CBJ	7:00 PM
Oct. 21, 2019	at TOR	7:00 PM
Mar. 21, 2020	at TOR	7:00 PM

2018-19 SEASON

Record: 46-28-8, 100 pts. **Home:** 23-16-2, 48 pts. **Away:** 23-12-6, 52 pts.

Playoffs: Lost 4-3 (BOS) in First Round

LEADERS

Points: Mitchell Marner, 94 **Goals:** John Tavares, 47 **Assists:** Mitchell Marner, 68

+/-: Ron Hainsey, 30

Def. Points: Morgan Rielly, 72

Goaltending: Frederik Andersen, 36-16-7, 2.77 GAA

2018-19 RESULTS (1-2-0)

DATE		RESU	ULT			P	ATTN			W/	L G	DALTEN	NDERS			G۱	N GO	AL							
Nov. 19, 2018		at TC)R 4,	CBJ 2		1	9,134	ı		Fre	deri	k Andei	rsen / Sergei Bobrovsky	у		Za	ch H	yman							
Nov. 23, 2018		at CE	3J 4, T	OR 2		1	8,656	i		Ser	gei l	Bobrov	sky / Frederik Anderser	n		Ca	m At	kinsoı	n						
Dec. 28, 2018		TOR	4, at	CBJ 2		1	8,963			Ser	gei	Bobrov	sky / Garret Sparks			Mi	itchel	l Marr	ner						
GOALS BY PERIOD) 19	ST	2N[)	3RD)	ОТ	TO	TAL				SHOTS BY PERIOD	,	1ST	2N	D	3RD)	ОТ	TOTA	AL			
Columbus		5		1	2		-		8				Columbus		30	2	27	35	;	-	9	92			
Toronto		3	4	4	3	1	-		10				Toronto		31	2	26	32	<u>!</u>	-	:	89			
POWER PLAY	G	OALS		F	TTE	иртs		F	ст				PENALTY KILLING	i K	ILLS		ı	ATTE	MPTS		PC	T			
Columbus		0			4				0.0				Columbus		4			5			80	0.0			
Toronto		1			5			2	20.0				Toronto		4			4			100	0.0			
SKATERS																									
COLUMBUS	GP	G	Α	P	+/-	PIM	PP	SH	GW	EN	S	%	TORONTO	GP	G	Α	P	+/-	PIM	PP	SH	GW	EN	S	%
Cam Atkinson	3	2	1	3	2	0	0	1	1	0	14	14.3	Mitchell Marner	3	1	4	5	2	0	0	0	1	0	11	9.1
Artemi Panarin	3	1	2	3	1	2	0	0	0	0	4	25.0	John Tavares	3	3	1	4	1	4	1	0	0	0	11	27.3
Josh Anderson	3	2	0	2	1	4	0	0	0	0	14	14.3	Ron Hainsey	3	1	2	3	2	0	0	0	0	0	3	33.3
Pierre-Luc Dubois	3	1	1	2	-1	2	0	0	0	0	8	12.5	Zach Hyman	2	2	0	2	1	0	0	0	1	1	6	33.3
Nick Foligno	3	1	1	2	-1	0	0	0	0	0	11	9.1	Frederik Gauthier	3	1	1	2	1	0	0	0	0	0	5	20.0
GOALTENE	DIN	G																							

COLUMBUS

Sergei Bobrovsky 3 178

GP MIN

GA GAA

3.04

SV%

TORONTO

Garret Sparks

Frederik Andersen 2 118

GP MIN

1 60

GAA

2.00

3.06

SA

SV%

.931

.905

TORONTO MAPLE LEAFS

COLUMBUS VS. TORONTO ALL-TIME

SEASON	W-L-T/O	HOME	AWAY	GF-GA	SF-SA	PP	PK	PIM
2000-01	0-0-1-0	0-0-0-0	0-0-1-0	2-2	24-29	0-of-4	5-of-6	19-15
2001-02	0-1-0-0	0-0-0-0	0-1-0-0	1-4	30-34	0-of-3	5-of-5	22-18
2002-03	1-0-0-0	1-0-0-0	0-0-0-0	4-3	32-32	2-of-9	4-of-5	22-40
2003-04	0-1-0-0	0-0-0-0	0-1-0-0	1-4	19-28	0-of-3	3-of-5	12-8
2005-06	DID NOT PLAY	,						
2006-07	0-1-0	0-1-0	0-0-0	2-4	25-27	0-of-7	3-of-4	10-16
2007-08	0-1-0	0-0-0	0-1-0	1-3	27-25	0-of-4	4-of-5	10-8
2008-09	1-0-0	0-0-0	1-0-0	3-3	34-35	0-of-2	4-of-5	15-9
2009-10	0-1-0	0-1-0	0-0-0	3-6	36-25	2-of-5	3-of-3	13-17
2010-11	1-0-0	0-0-0	1-0-0	3-2	32-22	1-of-2	0-of-1	2-4
2011-12	0-1-0	0-1-0	0-0-0	1-4	39-18	0-of-4	2-of-2	4-8
2012-13	DID NOT PLAY	′						
2013-14	3-0-0	1-0-0	2-0-0	13-3	91-72	3-of-11	6-of-6	26-36
2014-15	1-2-0	1-1-0	0-1-0	8-9	82-94	3-of-8	7-of-10	16-16
2015-16	2-1-0	0-1-0	2-0-0	11-8	81-103	2-of-8	6-of-6	14-18
2016-17	2-1-0	1-1-0	1-0-0	10-9	101-97	1-of-7	8-of-9	20-29
2017-18	2-1-0	1-0-0	1-1-0	10-10	127-106	1-of-7	5-of-6	14-16
2018-19	1-2-0	1-1-0	0-1-0	8-10	92-89	0-of-4	4-of-5	12-10
TOTAL	14-13-1-0	6-7-0-0	8-6-1-0	81-84	872-836	15-of-88	69-of-83	231-268

Current Streak: Last 10 Games: Last Win: Last Regulation Loss Most Lonsided Win:

Last Win: Last Regulation Loss: Most Lopsided Win: Most Lopsided Loss: Last Tie:

Last OT Game: OT Record (W-L-T): Most Goals Scored:

Most Goals Allowed: Most Goals, Both Teams: Longest Win Streak: Longest Pts. Streak: Longest Pointless Streak:

Longest Winless Streak:

OVERALL

0-1-0 since 12/28/18 6-4-0

11/23/18, 4-2 at CBJ 12/28/18, 2-4 at CBJ 6, 11/25/13 (6-0 at TOR)

3, 9x (2/14/18 most recent, 3-6 at TOR) 2/14/01, 2-2 at TOR

1/8/18, 3-2 OTW at TOR

3-0-1

6, 11/25/13, 6-0 W at TOR

6, 3x (2/14/18 most recent, 3-6 L at TOR) 9, 3x (2/14/18 most recent, 3-6 L at TOR)

3, 3x, 4/9/17 - 1/8/18, most recent 3, 3x, 4/9/17 - 1/8/18, most recent (3-0-0-0)

3, 2/12/04 - 2/19/08

3, 2/12/04 - 2/19/08 (0-3-0-0)

AT CBJ

0-1-0 since 12/28/18 5-5-0 11/23/18, 4-2 12/28/18, 2-4 5, 4/8/15 (5-0)

3, 5x (3/22/17 most recent, 2-5)

None 3/20/03, 4-3 OTW

1-0-0 5, 3x (2/15/17 most recent, 5-2 W) 6, 2x (10/16/15 most recent, 3-6 L) 9, 2x (10/16/15 most recent, 3-6 L)

2, 12/20/17 - 11/23/18 2, 12/20/17 - 11/23/18 (2-0-0-0)

3, 10/20/06 - 11/3/11 3, 10/20/06 - 11/3/11 (0-3-0-0) AT TOR

0-2-0 since 2/14/18 7-3-0 1/8/18, 3-2 OT 11/19/18, 2-4 6, 11/25/13 (6-0)

3, 4x (2/14/18 most recent, 3-6)

2/14/01, 2-2 1/8/18, 3-2 OTW 2-0-1

6, 11/25/13 (6-0 W) 6, 2/14/18 (3-6 L) 9, 2/14/18 (3-6 L)

4, 2x, 1/13/16 - 1/8/18, most recent 4, 2x, 1/13/16 - 1/8/18, most recent (4-0-0-0)

3, 4/8/02 - 2/19/08

4, 2/14/01 - 2/19/08 (0-3-1-0)

ALL-TIME RESULTS

2000-01	(0-0-1-0)	2001-02	(0-1-0-0)	2002-03	(1-0-0-0)	2003-04	(0-1-0-0)	2005-06	(0-0-0)	2006-07	(0-1-0)
2/14 C	BJ 2, at TOR 2 OT	4/8	at TOR 4, CBJ 1	3/20 at	t CBJ 4, TOR 3 OT	2/12	at TOR 4, CBJ 1	DID NOT PLAY	′	10/20	TOR 4, at CBJ 2
2007-08	(0-1-0)	2008-09	(1-0-0)	2009-10	(0-1-0)	2010-11	(1-0-0)	2011-12	(0-1-0)	2012-13	(0-0-0)
2/19	at TOR 3, CBJ 1	2/19 C	BJ 4, at TOR 3 SO	12/3	TOR 6, at CBJ 3	12/30	CBJ 3, at TOR 2	11/3 TO	R 4, at CBJ 1	DID NOT I	PLAY
2013-14	(3-0-0)	2014-15	(1-2-0)	2015-16	(2-1-0)	2016-17	(2-1-0)	2017-18	(2-1-0)	2018-19	(1-2-0)
10/25	at CBJ 5, TOR 2	10/31	TOR 4, at CBJ 1	10/16	TOR 6, at CBJ 3	2/15	at CBJ 5, TOR 2	12/20 at 0	CBJ 4, TOR 2	11/19	at TOR 4, CBJ 2
11/25	CBJ 6, at TOR 0	1/9	at TOR 5, CBJ 2	1/13	CBJ 3, at TOR 1	3/22	TOR 5, at CBJ 2	1/8 CBJ 3,	at TOR 2 OT	11/23	at CBJ 4, TOR 2
3/3	CBJ 2, at TOR 1	4/8	at CBJ 5, TOR 0	4/6	CBJ 5, at TOR 1	4/9	CBJ 3, at TOR 2	2/14 at	TOR 6, CBJ 3	12/28	TOR 4, at CBJ 2

SHUTOUTS

CBJ 2 11/25/13, Bobrovsky 18 saves (6-0 at TOR); 4/8/15, Bobrovsky 35 Saves (5-0 at CBJ)

TOR 0 None

HAT TRICKS

CBJ 1 10/27/02, Wright against Kidd (3) (4-3 OTW at CBJ) **TOR** 1 2/14/18, Kadri against Korpisalo (3) (3-6 L at TOR)

PENALTY SHOTS

CBJ 0 None TOR 0 None



VANCOUVER CANUCKS

Rogers Arena / 800 Griffiths Way / Vancouver, BC V6B 6G1 vancouvercanucks.com / p: 604.899.4600 / @Canucks



DIRECTORY

First Season: 1970-71 Home Ice: Rogers Arena

Capacity: 18,910 (opened in 1995)

Playoff Appearances: 27 (most recent, 2014-15)

Stanley Cup Titles: None **General Manager:** Jim Benning **Head Coach:** Travis Green

Assistant Coaches: Nolan Baumgartner, Newell Brown, Manny Malhotra Public Relations Contact: Ben Brown

TV Play-By-Play: John Shorthouse **TV Color Analyst:** John Garrett

Radio Play-By-Play: Brendan Batchelort Radio Color Analyst: Corey Hirsch

2019-20 SCHEDULE

 DATE
 HOME/AWAY
 START (ET)

 Mar. 1, 2020
 at CBJ
 7:00 PM

 Mar. 8, 2020
 at VAN
 10:00 PM

2018-19 SEASON

Record: 35-36-11, 81 pts. **Home:** 20-16-5, 45 pts. **Away:** 15-20-6, 36 pts. **Playoffs:** Did not qualify

LEADERS

Points: Elias Pettersson, 66 **Goals:** Elias Pettersson, 28 **Assists:** Elias Pettersson, 38

+/-: Troy Stecher, 9

Def. Points: Alexander Edler, 34

CMC COAL

Goaltending: Jacob Markstrom, 28-23-9, 2.77 GAA

2018-19 RESULTS (1-0-0)

DATE		RESU	JLT			Α	TTN			W/L	. GC	DALTEN	NDERS			G۷	VG G	OAL					
Dec. 11, 2018		VAN	3, at C	CBJ 2		1-	4,689)		Jaco	b N	∕larkstro	om / Joonas Korpisalo			Jak	e Vir	tanen	١				
Mar. 24, 2019		CBJ 5	5, at V	AN 0		1	7,805			Serg	gei l	Bobrovs	ky / Thatcher Demko			Jos	h An	derso	n				
GOALS BY PERIOD	15	ST	2ND		3RD		ОТ	TO	TAL				SHOTS BY PERIOD	1	ST	2N	D	3RD)	ОТ	TOTA	۸L	
Columbus		2	2		3		-		7				Columbus		18	3	3	18	3	-	(59	
Vancouver		0	0		3		-		3				Vancouver		16	1	5	15	;	-	4	46	
POWER PLAY	GC	DALS		A	TTEN	ИРТS		P	СТ				PENALTY KILLING	K	ILLS		P	ATTE	MPTS		PC	T	
Columbus		0			4				0.0				Columbus		5			5			100	.0	
Vancouver		0			5				0.0				Vancouver		4			4			100	.0	
SKATERS																							
COLUMBUS	GP	G	Α	P	+/-	PIM	PP	SH	GW	EN	S	%	VANCOUVER	GP	G	Α	P	+/-	PIM	PP	SH	GW	EN
Josh Anderson	2	2	1	3	4	2	0	0	1	0	5	40.0	Elias Pettersson	2	1	1	2	-1	0	0	0	0	0
Pierre-Luc Dubois	2	1	2	3	2	0	0	0	0	0	6	16.7	Josh Leivo	1	1	1	2	1	2	0	0	0	0
Oliver Bjorkstrand	2	2	0	2	1	4	0	0	0	0	7	28.6	Jake Virtanen	2	1	0	1	-1	0	0	0	1	0
Artemi Panarin	2	0	2	2	1	2	0	0	0	0	4	0.0	Alexander Edler	2	0	1	1	-1	0	0	0	0	0

GOALTENDING

Seth Jones

COLUMBUS	GP	MIN	GA	GAA	SO	W	L	OTL	SA	SV%	VANCOUVER	GP	MIN	GA	GAA	SO	W	L	OTL	SA	SV%
Sergei Bobrovsky	1	60	0	0.00	1	1	0	0	21	1.000	Jacob Markstrom	1	60	2	2.00	0	1	0	0	36	.944
Joonas Korpisalo	1	58	3	3.10	0	0	1	0	25	.880	Thatcher Demko	1	60	5	5.00	0	0	1	0	33	.848

Tyler Motte

VANCOUVER CANUCKS

COLUMBUS VS. VANCOUVER ALL-TIME

SEASON	W-L-T/O	HOME	AWAY	GF-GA	SF-SA	PP	PK	PIM
2000-01	0-3-1-0	0-1-1-0	0-2-0-0	8-15	114-116	1-of-19	8-of-12	45-47
2001-02	0-3-0-1	0-2-0-0	0-1-0-1	7-15	98-136	1-of-19	13-of-17	70-64
2002-03	2-1-1-0	1-0-1-0	1-1-0-0	14-17	114-133	7-of-26	17-of-22	89-98
2003-04	2-2-0-0	1-1-0-0	1-1-0-0	11-16	100-112	2-of-18	13-of-14	61-71
2005-06	1-3-0	1-1-0	0-2-0	15-20	124-130	8-of-30	17-of-28	84-80
2006-07	2-1-1	1-0-1	1-1-0	7-8	94-147	4-of-21	14-of-18	49-53
2007-08	2-2-0	1-1-0	1-1-0	7-10	116-90	3-of-25	15-of-17	70-86
2008-09	3-1-0	2-0-0	1-1-0	13-12	109-117	3-of-19	12-of-17	90-84
2009-10	1-2-1	0-1-1	1-1-0	14-18	121-133	1-of-16	12-of-15	34-38
2010-11	0-2-2	0-2-0	0-0-2	7-15	128-110	1-of-13	13-of-17	40-32
2011-12	1-3-0	1-1-0	0-2-0	7-12	139-129	1-of-13	10-of-13	30-30
2012-13	1-0-2	1-0-1	0-0-1	3-2	71-107	0-of-7	6-of-6	12-14
2013-14	1-1-0	1-0-0	0-1-0	5-7	45-73	0-of-10	6-of-7	23-29
2014-15	1-1-0	0-1-0	1-0-0	6-7	64-70	1-of-4	4-of-4	13-13
2015-16	1-1-0	0-1-0	1-0-0	4-6	73-68	3-of-6	5-of-6	12-10
2016-17	1-1-0	0-1-0	1-0-0	4-6	58-41	2-of-4	4-of-6	16-12
2017-18	0-1-1	0-1-0	0-0-1	6-10	59-58	3-of-5	2-of-4	8-10
2018-19	1-1-0	0-1-0	1-0-0	7-3	69-46	0-of-4	5-of-5	10-8
TOTAL	20-29-2-8	10-15-2-3	10-14-0-5	145-199	1,696-1,816	41-of-259	176-of-228	756-779

Current Streak: Last 10 Games: **Last Win: Last Regulation Loss: Most Lopsided Win: Most Lopsided Loss:** Last Tie: **Last OT Game:** OT Record (W-L-T): **Most Goals Scored: Most Goals Allowed: Most Goals, Both Teams: Longest Win Streak:** Longest Pts. Streak: **Longest Pointless Streak:**

Longest Winless Streak:

1-0-0 since 3/24/19 4-5-1 3/24/19, 5-0 at VAN 12/11/18, 2-3 at CBJ 5, 3/24/19 (5-0 at VAN) 5, 3x (11/28/14 most recent, 0-5 at CBJ) 2/5/03, 4-4 at CBJ 3/31/18, 4-5 OTL at VAN 8-8-2 6, 3x (3/19/15 most recent, 6-2 W at VAN) 6, 1/24/06 (6-5 W) 7, 4x (12/23/10 most recent, 3-7 L at CBJ) 7, 12/23/10 (3-7 L) 11, 3x (1/18/09 most recent, 6-5 SOW at VAN) 11, 1/24/06 (6-5 W) 5, 1/15/08 - 1/18/09 5, 1/15/08 - 1/18/09 (5-0-0-0) 3, 3x, 3/27/11 - 11/29/11, most recent 9, 1/5/10 - 11/29/11 (0-6-0-3)

OVERALL

AT CBJ 0-5-0 since 11/28/14 3-6-1 10/20/13, 3-1 12/11/18, 2-3 2, 2x (10/20/13 most recent, 3-1) 5, 2x (11/28/14 most recent, 0-5) 2/5/03, 4-4 3/12/13, 1-2 SOL 3-3-2 3, 1/15/08 - 12/1/08 4, 12/13/11 - 10/20/13 (3-0-0-1) 5, 11/28/14 - current

5, 3x, 11/28/14 - current, most recent (0-5-0-0)

AT VAN 4-0-1 since 3/19/15 4-3-3 3/24/19, 5-0 11/22/13, 2-6 5, 3/24/19 (5-0) 5, 2/23/03 (2-7) None 3/31/18, 4-5 OTL 5-5-0 6, 2x (3/19/15 most recent, 6-2 W) 7, 3x (1/5/10 most recent, 3-7 L) 11, 2x (1/18/09 most recent, 6-5 SOW)

3, 3/19/15 - 12/18/16 5, 3/19/15 - current (4-0-0-1) 3, 2x, 11/4/05 - 11/28/06, most recent 7, 1/5/10 - 11/22/13 (0-4-0-3)

ALL-TIME RESULTS

2000-0	1 (0-3-1-0)	2001-02 (0-3-0-1)	2002-03 (2-1-1-0)	2003-04 (2-2-0-0)	2005-06 (1-3-0)	2006-07 (2-1-1)
11/19	VAN 6, at CBJ 1	10/30 at VAN 3, CBJ 1	1/10 CBJ 3, at VAN 2	10/13 at CBJ 3, VAN 2	11/4 at VAN 5, CBJ 3	10/6 VAN 3, at CBJ 2 OT
12/16	at VAN 4, CBJ 3	11/6 VAN 3, at CBJ 2	2/5 at CBJ 4, VAN 4 OT	10/28 at VAN 6, CBJ 3	1/24 at CBJ 6, VAN 5	11/28 at VAN 1, CBJ 0
1/6	at VAN 4, CBJ 3	3/14 VAN 5, at CBJ 1	2/23 at VAN 7, CBJ 2	3/6 VAN 4, at CBJ 0	2/6 at VAN 7, CBJ 4	12/22 at CBJ 3, VAN 2
3/21	at CBJ 1, VAN 1 OT	3/28 at VAN 4, CBJ 3 OT	3/6 at CBJ 5, VAN 4 OT	3/21 CBJ 5, at VAN 4	3/17 VAN 3, at CBJ 2	1/30 CBJ 3, at VAN 2 SO
2007-0	8 (2-2-0)	2008-09 (3-1-0)	2009-10 (1-2-1)	2010-11 (0-2-2)	2011-12 (1-3-0)	2012-13 (1-0-2)
10/21	VAN 4, at CBJ 1	10/21 at CBJ 4, VAN 2	10/5 CBJ 5, at VAN 3	12/15 at VAN 3, CBJ 2 OT	10/10 VAN 3, at CBJ 2	3/7 at CBJ 2, VAN 1 OT
11/29	at VAN 2, CBJ 0	12/1 at CBJ 3, VAN 2	1/5 at VAN 7, CBJ 3	12/23 VAN 7, at CBJ 3	11/29 at VAN 4, CBJ 1	3/12 VAN 2, at CBJ 1 SO
1/15	at CBJ 3, VAN 2	1/18 CBJ 6, at VAN 5 SO	2/12 VAN 4, at CBJ 3	3/1 at VAN 2, CBJ 1 SO	12/13 at CBJ 2, VAN 1 SO	3/26 at VAN 1, CBJ 0 SO
2/29	CBJ 3, at VAN 2 OT	3/1 at VAN 3, CBJ 1	3/2 VAN 4, at CBJ 3 OT	3/27 VAN 4, at CBJ 1	3/17 at VAN 4, CBJ 3	
2013-14	(1-1-0)	2014-15 (1-1-0)	2015-16 (1-1-0)	2016-17 (1-1-0)	2017-18 (0-1-1)	2018-19 (1-1-0)
10/20	at CBJ 3, VAN 1	11/28 VAN 5, at CBJ 0	11/10 VAN 5, at CBJ 3	12/18 CBJ 4, at VAN 3 OT	1/12 VAN 5, at CBJ 2	12/11 VAN 3, at CBJ 2
11/22	at VAN 6, CBJ 2	3/19 CBJ 6, at VAN 2	2/4 CBJ 2, at VAN 1 SO	2/9 VAN 3, at CBJ 0	3/31 at VAN 5, CBJ 4 OT	3/24 CBJ 5, at VAN 0

SHUTOUTS

3/26/13, Bobrovsky 34 saves (0-1 SO at VAN); 3/24/19, Bobrovsky 21 saves (5-0 at VAN) CBJ 2 VAN 6 3/6/04, Hedberg 32 saves (0-4 at CBJ); 11/28/06, Luongo 24 saves (0-1 at VAN); 11/29/07, Luongo 26 saves (0-2 at VAN); 3/26/13, Schneider 17 saves (0-1 SO at VAN); 11/28/14, Miller 31 saves (0-5 at CBJ); 2/9/17, Miller 33 saves (0-3 at CBJ)

HAT TRICKS

CBJ 0

1

1/5/10, Burrows against Mason (2) and Garon (1) (3-7 L at VAN); 12/15/10, Kesler against Garon (3) (2-3 L at VAN) VAN

PENALTY SHOTS

VAN

3/14/02, Sillinger unsuccessful against Cloutier (1-5 L at CBJ); 2/6/06, Nash unsuccessful against Auld (4-7 L at VAN); CBJ 3

10/10/11, Mayorov unsuccessful against Schneider (2-3 L at CBJ) 11/22/13, Hansen unsuccessful against Bobrovsky (2-6 L at VAN)

VEGAS GOLDEN KNIGHTS



VEGAS GOLDEN KNIGHTS

T-Mobile Arena / 3780 Las Vegas Blvd. / Las Vegas, NV 89158 vegasgoldenknights.com / p: 4702.692.1600 / @GoldenKnights



DIRECTORY

First Season: 2017-18 Home Ice: T-Mobile Arena

Capacity: 17,368 (opened in 2016)

Playoff Appearances: 2 (most recent, 2018-19)

Stanley Cup Titles: None

Pres. of Hockey Ops: George McPhee General Manager: Kelly McCrimmon

Head Coach: Gerard Gallant

Assistant Coaches:

Mike Kelly, Ryan Craig, Ryan McGill **Public Relations Contact:** Eric Tosi

TV Play-By-Play: Dave Goucher TV Color Analyst: Shane Hnidy Radio Play-By-Play: Dan D'Uva

2019-20 SCHEDULE

DATE **HOME/AWAY START (ET)** Nov. 5, 2019 at CBJ 7:00 PM Jan. 11, 2020 at VGK 10:00 PM

2018-19 SEASON

Record: 43-32-7, 93 pts. Home: 24-12-5, 53 pts. Away: 19-20-2, 40 pts.

Playoffs: Lost 4-3 (SJS) in First Round

LEADERS

Points: Jonathan Marchessault, 59 Goals: Jonathan Marchessault, 25

Assists: Jonathan Marchessault & Reilly Smith, 34

+/-: Nate Schmidt, 22

Def. Points: Shea Theodore, 37

Goaltending: Marc-Andre Fleury, 35-21-5, 2.51 GAA

SV%

.968

.879

OTL

SA

31

2018-19 RESULTS (2-0-0)

DATE Dec. 17, 2018 Feb. 9, 2019			JLT 8J 1, V I , at V			1	TTN 5,008 8,301			Serg	gei l		IDERS sky / Malcolm Subban sky / Marc-Andre Fleury	/		Nic		AL ligno kinsor	า						
GOALS BY PERIOD Columbus Vegas		r 1 2	2ND		3RD 3		OT	TO	FAL 5 3				SHOTS BY PERIOD Columbus Vegas		1 ST 21 16	2NI 2.	2	3RD 21 25		OT - -		NL 54 51			
POWER PLAY Columbus Vegas		ALS 1 0		A	ATTEN 4 2			2	25.0 0.0				PENALTY KILLING Columbus Vegas	K	2 3		A	ATTEN 2 4			PC 100 75	.0			
SKATERS COLUMBUS Artemi Panarin Cam Atkinson Josh Anderson Seth Jones Nick Foligno	GP 1 2 2 2 2	G 1 2 1 0 1	A 2 0 1 2 0	P 3 2 2 2 1	+/- 1 0 0 0	PIM 0 0 0 0 0 0 0 0	PP 0 1 0 0 0	SH 0 0 0 0 0	GW 0 1 0 0 1	EN 0 0 0 0 0 0	S 2 9 2 7	% 50.0 22.2 11.1 0.0 14.3	VEGAS Reilly Smith Cody Eakin Nate Schmidt Jon Merrill P-E Bellemare	GP 2 2 2 1 2	G 0 1 1 0	A 2 0 0 1	P 2 1 1 1 1 1	+/- 1 1 1 2 -1	PIM 0 0 0 0 0 0 0 0	PP 0 0 0 0 0 0 0 0	SH 0 0 0 1 0	GW 0 0 0 0 0	EN 0 0 0 0 0 0	3 1 1 4	% 0.0 00.0 25.0 00.0 0.0

GOALTENDING

Sergei Bobrovsky 2 120

GP MIN

GA GAA

3 1.50

1 2

COLUMBUS

SV%

.941

51

VEGAS

GP MIN

Malcolm Subban 1 59

Marc-Andre Fleury 1 58

GA GAA

4.15

1 1.02 0

0

0 1 0

VEGAS GOLDEN KNIGHTS

COLUMBUS VS. VEGAS ALL-TIME

SEASON W-L-T/O HOME PP PIM GF-GA SF-SA PΚ 2017-18 1-1-0 1-0-0 0-1-0 7-7 53-76 0-of-5 3-of-5 14-14 2018-19 2-0-0 1-0-0 1-0-0 5-3 64-51 1-of-4 2-of-2 6-10 1-of-9 TOTAL 3-1-0 2-0-0 1-1-0 12-10 97-127 5-of-7 20-24

Current Streak: Last 10 Games: Last Win: **Last Regulation Loss:**

Most Lopsided Win: Most Lopsided Loss: Last Tie: **Last OT Game:**

OT Record (W-L-T): **Most Goals Scored: Most Goals Allowed: Most Goals, Both Teams: Longest Win Streak:** Longest Pts. Streak: **Longest Pointless Streak: Longest Winless Streak:**

OVERALL 3-0-0 since 3/6/18 3-1-0 2/9/19, 4-3 at VGK

1/23/18, 3-6 at VGK 3, 3/6/18 (4-1 at CBJ) 3, 1/23/18 (3-6 at VGK) None None

0-0-0 4, 2x (2/9/19 most recent, 4-3 W at VGK) 6, 1/23/18 (3-6 L at VGK) 9, 1/23/18 (3-6 at VGK)

3, 3/6/18 - current 3, 3/6/18 - current (3-0-0-0) 1, 1/23/18

1, 1/23/18 (0-1-0-0)

AT CBJ

2-0-0 since 3/6/18 2-0-0 12/17/18, 1-0 None 3, 3/6/18 (4-1) None None None 0-0-0

4, 3/6/18 (4-1 W) 1, 3/6/18 (4-1 W) 5, 3/6/18 (4-1 W) 2, 3/6/18 - current

2, 3/6/18 - current (2-0-0-0) None

None

AT VGK

1-0-0 since 2/9/19 1-1-0 2/9/19, 4-3 1/23/18, 3-6 1, 2/9/19 (4-3) 3, 1/23/18 (3-6) None None 0-0-0 4, 2/9/19 (4-3 W)

6, 1/23/18 (3-6 L) 9, 1/23/18 (3-6 L) 1, 2/9/19 - current 1, 2/9/19 - current (1-0-0-0)

1. 1/23/18 1, 1/23/18 (0-1-0-0)

ALL-TIME RESULTS

2017-18 (1-1-0)2018-19 (2-0-0)1/23 at VGK 6, CBJ 3 12/17 at CBJ 1, VGK 0 3/6 at CBJ 4, VGK 1 2/9 CBJ 4, at VGK 3

SHUTOUTS

CBJ 12/17/18, Bobrovsky 28 saves (1-0 at CBJ)

VGK

HAT TRICKS

CBJ None VGK None

PENALTY SHOTS

CBJ None VGK None



WASHINGTON CAPITALS



WASHINGTON CAPITALS

Capital One Arena / 601 F Street NW / Washington, DC 20004 washingtoncapitals.com / p: 202.266.2200 / @Capitals



DIRECTORY

First Season: 1974-75 Home Ice: Capital One Arena Capacity: 18,506 (opened in 1997)

Playoff Appearances: 28 (most recent, 2017-18)

Stanley Cup Titles: 1 (2018)

Sr. VP and General Manager: Brian MacLellan

Head Coach: Todd Reirden

Assistant Coaches:

Scott Arniel, Reid Cashman, Blaine Forsythe **Public Relations Contact:** Sergey Kocharov

TV Play-By-Play: Joe Beninati TV Color Analyst: Craig Laughlin Radio Play-By-Play: John Walton Radio Color Analyst: Ken Sabourin

ATTN

2019-20 SCHEDULE

DATE	HOME/AWAY	START (ET)
Dec. 9, 2019	at WSH	7:00 PM
Dec. 16, 2019	at CBJ	7:00 PM
Dec. 27, 2019	at WSH	7:00 PM
Mar. 19, 2020	at CBJ	7:00 PM

2018-19 SEASON

Record: 48-26-8, 104 pts. **Home:** 24-11-6, 54 pts. **Away:** 24-15-2, 50 pts.

Playoffs: Lost 4-3 (CAR) in First Round

LEADERS

Points: Alex Ovechkin, 89 Goals: Alex Ovechkin, 51 Assists: John Carlson, 57 +/-: Michal Kempny, 24 Def. Points: John Carlson, 70

GW GOAL

Goaltending: Braden Holtby, 32-19-5, 2.82 GAA

0

0

9.1 9.1 25.0

0.0

2018-19 RESULTS (3-1-0)

RESULT

DATE

D/112						•							102110			٠.									
Nov. 9, 2018		CBJ 2	2, at W	/SH 1	1	1	8,506			Ser	gei l	Bobrovs	sky / Braden Holtby			An	thon	y Duc	lair						
Dec. 8, 2018		WSH	4, at (CBJ (0	1	8,501			Bra	den	Holtby	/ Sergei Bobrovsky			Bre	tt Co	nnoll	y						
Jan. 12, 2019		CBJ 2	2, at W	/SH 1	1 (OT)	1	8,506			Joc	nas	Korpisa	lo / Pheonix Copley			Art	emi	Panari	in						
Feb. 12, 2019		at CE	3J 3, W	/SH ()	1	5,701			Ser	gei l	Bobrovs	ky / Braden Holtby			An	thon	y Duc	lair						
GOALS BY PERIOD) 19	T.	2ND		3RD		ОТ	TO	TAL				SHOTS BY PERIOD		1ST	2NI	D	3RD		ОТ	TOTA	ΛΙ.			
Columbus	' '	2	1		3		1	10	7				Columbus		36		.3	38		1		18			
		_	1		_		1		,											1					
Washington		3	1		2		0		6				Washington		43	3	0	41		1	1	15			
POWER PLAY	G	DALS		A	ATTEN	1PTS		F	СТ				PENALTY KILLING	K	ILLS		A	TTEN	/IPTS		PC	T			
Columbus		3			14			2	21.4				Columbus		10			11			90	.9			
Washington		1			11				9.1				Washington		11			14	ļ		78	.6			
J.,													3												
SKATERS																									
COLUMBUS	GP	G	Α	P	+/-	PIM	PP	SH	GW	EN	S	%	WASHINGTON	GP	G	Α	P	+/-	PIM	PP	SH	GW	EN	S	
Artemi Panarin	4	2	1	3	1	2	1	0	1	1	9	22.2	Evgeny Kuznetsov	4	1	2	3	-1	6	0	0	0	0	11	
Anthony Duclair	4	2	0	2	-1	0	1	0	2	0	3	66.7	Alex Ovechkin	4	1	2	3	0	2	0	0	0	0	11	
Oliver Bjorkstrand	4	1	1	2	1	0	1	0	0	0	12	8.3	Travis Boyd	3	1	1	2	2	0	0	0	0	0	4	2

W/L GOALTENDERS

GOALTENDING

Nick Foligno

Seth Jones

COLUMBUS	GP	MIN	GA	GAA	SO	W	L	OTL	SA	SV%	WASHINGTON	GP	MIN	GA	GAA	SO	W	L	OTL	SA	SV%
Joonas Korpisalo	2	103	2	1.16	0	1	0	0	48	.958	Braden Holtby	4	204	5	1.47	0	1	2	0	106	.953
Sergei Bobrovsky	3	139	4	1.73	0	2	1	0	67	.940	Pheonix Copley	1	34	1	1.75	0	0	0	1	11	.909

John Carlson

Brett Connolly

0 10 10.0

WASHINGTON CAPITALS

COLUMBUS VS. WASHINGTON ALL-TIME

SEASON	W-L-T/O	HOME	AWAY	GF-GA	SF-SA	PP	PK	PIM
2000-01	1-0-0-0	1-0-0-0	0-0-0-0	3-1	19-33	1-of-9	6-of-7	34-36
2001-02	0-2-0-0	0-1-0-0	0-1-0-0	5-11	51-66	1-of-9	4-of-5	10-16
2002-03	0-0-1-1	0-0-0-1	0-0-1-0	5-6	57-69	3-of-14	5-of-7	27-39
2003-04	0-1-0-0	0-1-0-0	0-0-0-0	3-5	28-24	1-of-4	1-of-2	4-8
2005-06	0-1-0	0-0-0	0-1-0	2-3	37-19	0-of-9	6-of-8	18-18
2006-07	DID NOT PLAY	•						
2007-08	0-0-1	0-0-1	0-0-0	3-4	31-37	0-of-4	3-of-3	6-8
2008-09	2-0-0	1-0-0	1-0-0	6-0	54-71	2-of-10	11-of-11	20-20
2009-10	1-1-0	0-1-0	1-0-0	7-7	68-63	2-of-9	9-of-11	34-20
2010-11	0-0-1	0-0-0	0-0-1	3-4	23-33	0-of-2	1-of-1	7-9
2011-12	0-1-0	0-1-0	0-0-0	2-4	37-26	0-of-1	0-of-1	6-6
2012-13	DID NOT PLAY	•						
2013-14	2-1-1	2-0-0	0-1-1	14-11	130-132	2-of-17	16-of-18	68-56
2014-15	2-2-1	1-1-1	1-1-0	16-19	135-170	4-of-18	16-of-19	93-93
2015-16	1-3-0	1-1-0	0-2-0	9-16	116-129	3-of-12	10-of-15	37-31
2016-17	2-2-1	1-1-0	1-1-1	8-12	146-145	2-of-15	11-of-12	38-44
2017-18	1-3-0	1-1-0	0-2-0	12-12	146-91	2-of-10	6-of-10	33-27
2018-19	3-1-0	1-1-0	2-0-0	7-6	118-115	3-of-14	10-of-11	24-30
TOTAL	15-18-1-6	9-9-0-3	6-9-1-3	105-121	1,196-1,223	26-of-157	115-of-141	459-461

	OVERA
Current Streak:	2-0-0 si

Last 10 Games: Last Win:

Last Regulation Loss: Most Lopsided Win:

Most Lopsided Loss:

Last Tie:

Last OT Game: OT Record (W-L-T):

Most Goals Scored: Most Goals Allowed: Most Goals, Both Teams:

Longest Win Streak: Longest Pts. Streak: **Longest Pointless Streak:**

Longest Winless Streak:

OVERALL

since 1/12/19

4-5-1

2/12/19, 3-0 at CBJ 12/8/18, 0-4 at CBJ

4, 2x (2/26/18 most recent, 5-1 at CBJ)

5, 1/5/17 (0-5 at WSH) 1/3/03, 2-2 at WSH 1/12/19, 2-1 OTW at WSH

5-6-1

5, 5x (2/26/18 most recent, 5-1 W at CBJ) 6, 2x (1/19/16 most recent, 3-6 L at CBJ) 9, 5x (1/19/16 most recent, 3-6 L at CBJ)

3, 11/29/08 - 11/1/09

4, 2/5/08 - 11/1/09 (3-0-0-1)

4, 4/2/17 - 2/9/18

7, 1/9/02 - 2/5/08 (0-4-1-2)

AT CBJ

1-0-0 since 2/12/19

5-5-0 2/12/19, 3-0 12/8/18, 0-4

4, 2x (2/26/18 most recent, 5-1)

4, 12/8/18 (0-4) None

11/15/16, 2-1 OTW

2-3-0

5, 4x (2/26/18 most recent, 5-1 W)

6, 1/19/16 (3-6)

9, 3x, (1/19/16 most recent, 3-6 L)

2, 1/17/14 - 1/30/14

4, 1/17/14 - 1/27/15 (3-0-0-1)

2, 2x, 4/2/17 - 2/6/18, most recent 4, 3/23/02 - 2/5/08 (0-2-0-2)

AT WSH

2-0-0 since 11/9/18

4-5-1

1/12/19, 2-1 OT 2/9/18, 2-4 3, 1/9/09 (3-0) 5, 1/5/17 (0-5) 1/3/03, 2-2

1/12/19, 2-1 OTW 3-3-1

5, 11/1/09 (5-4 OTW)

6, 1/9/02 (3-6 L)

9, 2x (11/1/09 most recent, 5-4 OTW)

2. 2x. 11/9/18 - current, most recent

3, 1/9/09 - 3/31/11 (2-0-0-1)

2, 2x, 12/2/17 - 2/9/18, most recent

4, 2x, 1/5/17 - 2/9/18, most recent (0-3-0-1)

ALL-TIME RESULTS

2000 - 10/27	at CBJ 3, WSH 1	2001-02 1/9 3/23	(0-2-0-0) at WSH 6, CBJ 3 WSH 5, at CBJ 2	2002 - 11/5 1/3	-03 (0-0-1-1) WSH 4, at CBJ 3 OT CBJ 2, at WSH 2 OT	2003-0 4 11/29	WSH 5, at CBJ 3	2005-06 10/5	(0-1-0) at WSH 3, CBJ 2	2006 - DID N	OT PLAY	(0-0-0)
2007 - 2/5	08 (0-0-1) WSH 4, at CBJ 3 OT	2008-09 11/29 1/9	(2-0-0) at CBJ 3, WSH 0 CBJ 3, at WSH 0	2009 - 11/1 4/3	-10 (1-1-0) CBJ 5, at WSH 4 OT WSH 3, at CBJ 2	2010-11 3/31 a	(0-0-1) t WSH 4, CBJ 3 OT	2011-12 12/31	(0-1-0) WSH 4, at CBJ 2	2012- DID N	13 OT PLAY	(0-0-0)
2013-	14 (2-1-1)	2014-15	(2-2-1)	2015-	-16 (1-3-0)	2016-17	(2-2-1)	2017-18	(1-3-0)	2018-	19	(3-1-0)
10/19	at WSH 4, CBJ 1	11/11	at WSH 4, CBJ 2	10/30	at WSH 2, CBJ 1	11/15 a	t CBJ 2, WSH 1 OT	12/2	at WSH 4, CBJ 3	11/9	CBJ 2,	at WSH 1
11/12	at WSH 4, CBJ 3 OT	12/11 CI	BJ 3, at WSH 2 OT	1/2	at CBJ 5, WSH 4 SO	11/20	CBJ 3, at WSH 2	2/6	WSH 3, at CBJ 2	12/8	WSH 4	, at CBJ 0
1/17	at CBJ 5, WSH 1	12/18 W	SH 5, at CBJ 4 OT	1/19	WSH 6, at CBJ 3	1/5	at WSH 5, CBJ 0	2/9	at WSH 4, CBJ 2	1/12	CBJ 2, at V	VSH 1 OT
1/30	at CBJ 5, WSH 2	1/27	at CBJ 4, WSH 3	3/28	at WSH 4, CBJ 1	3/23 a	t WSH 2, CBJ 1 SO	2/26	at CBJ 5, WSH 1	2/12	at CBJ	3, WSH 0
		3/3	WSH 5, at CBJ 3			4/2	WSH 3, at CBJ 2					

SHUTOUTS

CBJ 11/29/08, Mason 26 saves (3-0 at CBJ); 1/9/09, Mason 45 saves (3-0 at WSH); 2/12/19, Bobrovsky 20 saves (3-0 at CBJ)

WSH 1/5/17, Holtby 29 saves (0-5 at WSH); 12/8/18, Holtby 28 saves (0-4 at CBJ) 2

HAT TRICKS

CBJ 0 None

WSH 11/29/03, Bondra against Denis (2) and Brathwaite (1) (3-5 L at CBJ)

PENALTY SHOTS

3/3/15, Hartnell unsuccessful against Holtby (3-5 L at CBJ) CBJ **WSH** 1/20/16, Ovechkin unsuccessful against Bobrovsky (3-6 L at CBJ)

WINNIPEG JETS



WINNIPEG JETS

Bell MTS Place / 300 Portage Ave. / Winnipeg, MB R3C 5S4 winnipegjets.com / p: 204.987.7825 / @NHLJets



DIRECTORY

First Season: 1999-2000

(Relocated from Atlanta in 2011)

Home Ice: Bell MTS Place

Capacity: 15,321 (opened in 2004)

Playoff Appearances: 4 (most recent 2018-19)

Stanley Cup Titles: None

Executive VP and GM: Kevin Cheveldayoff

Head Coach: Paul Maurice

Associate Coach: Jamie Kompon

Assistant Coaches:

Charlie Huddy, Wade Flaherty, Todd Woodcroft

Public Relations Contact: Scott Brown

TV Play-By-Play: Dennis Beyak
TV Color Analyst: Kevin Sawyer

Radio Play-By-Play:

Dennis Beyak, Paul Edmonds
Radio Color Analyst: Brian Munz

ATTN

15,321

2019-20 SCHEDULE

 DATE
 HOME/AWAY
 START (ET)

 Nov. 23, 2019
 at WPG
 7:00 PM

 Jan. 22, 2020
 at CBJ
 7:30 PM

2018-19 SEASON

Record: 47-30-5, 99 pts. **Home:** 25-12-4, 54 pts. **Away:** 22-18-1, 45 pts.

Playoffs: Lost 4-2 (STL) in First Round

LEADERS

Points: Blake Wheeler, 91 **Goals:** Mark Scheifele, 38 **Assists:** Blake Wheeler, 71 +/-: Andrew Copp, 20

Def. Points: Jacob Trouba, 50

GWG GOAL

Kyle Connor

Goaltending: Connor Hellebuyck, 34-23-3, 2.90 GAA

2018-19 RESULTS (0-2-0)

RESULT

GP MIN GA GAA

at WPG 4, CBJ 3

DATE

Jan. 31, 2019

GOALTENDING

Sergei Bobrovsky 2 118

COLUMBUS

Mar. 3, 2019		WPG	5, at	CBJ 2	2	1	6,091			Cor	non	Helleb	ouyck / Sergei Bobrovsky	y		Bla	ke W	/heele	er						
GOALS BY PERIOD	15	Т	2ND		3RD)	ОТ	TO	TAL				SHOTS BY PERIOD	1	ST	2NI)	3RD)	ОТ	TOTA	AL			
Columbus		3	2		0)	-		5				Columbus		24	2	5	24	ļ	-		73			
Winnipeg		2	2		5		-		9				Winnipeg		18	1	7	17	,	-		52			
POWER PLAY	GO	ALS		A	TTE	иртs		F	РСТ				PENALTY KILLING	K	ILLS		ı	ATTE	MPTS		PC	т			
Columbus		2			7			2	28.6				Columbus		6			7			85	.7			
Winnipeg		1			7			1	14.3				Winnipeg		5			7			71	.4			
SKATERS																									
COLUMBUS	GP	G	Α	P	+/-	PIM	PP	SH	GW	EN	S	%	WINNIPEG	GP	G	Α	P	+/-	PIM	PP	SH	GW	EN	S	%
Artemi Panarin	2	1	3	4	-1	0	0	0	0	0	10	10.0	Blake Wheeler	2	4	1	5	4	2	0	0	1	1	8	50.0
Seth Jones	2	1	2	3	-3	0	0	0	0	0	4	25.0	Mark Scheifele	2	1	3	4	5	2	0	0	0	0	4	25.0
Nick Foligno	2	1	1	2	0	5	1	0	0	0	6	16.7	Andrew Copp	2	0	2	2	2	0	0	0	0	0	2	0.0
Josh Anderson	2	1	0	1	1	2	1	0	0	0	6	16.7	Jacob Trouba	2	0	2	2	2	0	0	0	0	0	4	0.0
Oliver Bjorkstrand	2	1	0	1	0	0	0	0	0	0	10	10.0	Nathan Beaulieu	1	0	2	2	3	0	0	0	0	0	0	0.0

W/L GOALTENDERS

Connor Hellebuyck / Sergei Bobrovsky

SV%

.843

WINNIPEG

Connor Hellebuyck 2 120

GP MIN

GA GAA

SV%

.932

COLUMBUS VS. WINNIPEG ALL-TIME

SEASON	W-L-T/O	HOME	AWAY	GF-GA	SF-SA	PP	PK	PIM
2000-01	1-1-0-0	0-1-0-0	1-0-0-0	4-2	56-60	1-of-8	10-of-10	32-41
2001-02	1-0-0-0	1-0-0-0	0-0-0-0	5-4	31-31	3-of-4	3-of-3	11-13
2002-03	0-2-0-0	0-1-0-0	0-1-0-0	4-6	67-57	1-of-10	10-of-11	32-40
2003-04	1-1-0-0	1-0-0-0	0-1-0-0	5-4	50-41	0-of-12	11-of-13	52-50
2005-06	0-1-0	0-0-0	0-1-0	2-5	28-31	1-of-5	5-of-6	31-19
2006-07	DID NOT PLAY	,						
2007-08	1-0-0	1-0-0	0-0-0	2-0	28-21	1-of-4	2-of-2	9-13
2008-09	1-0-0	0-0-0	1-0-0	2-0	31-15	0-of-3	2-of-2	11-13
2009-10	2-0-0	1-0-0	1-0-0	6-4	42-64	1-of-6	8-of-10	22-14
2010-11	1-0-0	0-0-0	1-0-0	3-0	42-25	0-of-1	2-of-2	4-2
2011-12	1-0-0	1-0-0	0-0-0	2-1	27-36	0-of-4	5-of-5	15-13
2012-13	DID NOT PLAY	′						
2013-14	1-1-0	0-1-0	1-0-0	8-6	50-63	0-of-6	7-of-9	50-4
2014-15	0-2-0	0-1-0	0-1-0	2-8	63-61	1-of-9	5-of-7	21-40
2015-16	0-2-0	0-1-0	0-1-0	6-9	50-62	1-of-9	4-of-6	34-30
2016-17	1-1-0	0-1-0	1-0-0	9-8	74-66	2-of-4	3-of-7	18-12
2017-18	2-0-0	1-0-0	1-0-0	7-3	76-56	0-of-7	7-of-7	14-14
2018-19	0-2-0	0-1-0	0-1-0	5-9	73-52	2-of-7	6-of-7	10-10
TOTAL	13-13-0-0	6-7-0-0	7-6-0-0	72-69	788-741	14-of-99	90-of-107	366-328

Current Streak: Last 10 Games:

Last Win: Last Regulation Loss: Most Lopsided Win:

Most Lopsided Loss: Last Tie:

Last OT Game: OT Record (W-L-T):

Most Goals Scored: Most Goals Allowed: Most Goals, Both Teams: Longest Win Streak: Longest Pts. Streak:

Longest Pointless Streak: Longest Winless Streak:

OVERALL

0-2-0 since 1/31/19 3-7-0

10/27/17, 2-1 OT at CBJ 3/3/19, 2-5 at CBJ

3, 4x (10/17/17 most recent, 5-2 at WPG)

4, 1/21/15 (0-4 at WPG)

None

10/27/17, 2-1 OTW at CBJ

2-0-0

6, 1/11/14 (6-3 W at WPG) 6, 12/10/15 (4-6 L at WPG) 10, 12/10/15 (4-6 L) 6, 12/26/07 - 11/12/11

6, 12/26/07 - 11/12/11 (6-0-0-0)

4, 11/25/14 - 12/10/15

4, 11/25/14 - 12/10/15 (0-4-0-0)

AT CBJ

0-1-0 since 3/3/19 5-5-0 10/27/17, 2-1 OT 3/3/19, 2-5

2, 2x (12/26/07 most recent, 2-0)

3, 3/3/19 (2-5) None

10/27/17, 2-1 OTW 2-0-0

5, 4/12/02 (5-4 OTW)

5, 2x (3/3/19 most recent, 2-5 L) 9, 2x (4/6/17 most recent, 4-5 L) 4, 11/7/03 - 11/12/11

4, 11/7/03 - 11/12/11 (4-0-0-0) 4, 12/16/13 - 4/6/17

4, 12/16/13 - 4/6/17 (0-4-0-0)

AT WPG/ATL

0-1-0 since 1/31/19 6-4-0 10/17/17, 5-2 1/31/19, 3-4

3, 4x (10/17/17 most recent, 5-2)

4, 1/21/15 (0-4)

None None 0-0-0

6, 1/11/14 (6-3 W) 6, 12/10/15 (4-6 L) 10, 12/10/15 (4-6 L) 4, 11/22/08 - 1/11/14

4, 11/22/08 - 1/11/14 (4-0-0-0) 3, 3/17/03 - 12/9/05

3, 3/17/03 - 12/9/05 (0-3-0-0)

ALL-TIME RESULTS

2000-01	(1-1-0-0)	2001-02	(1-0-0-0)	2002-03	(0-2-0-0)	2003-04	(1-1-0-0)	2005-06	(0-1-0)	2006-07	(0-0-0)
12/2	ATL 2, at CBJ 1	4/12 a	at CBJ 5, ATL 4 OT	3/17	at ATL 3, CBJ 2	10/9	at ATL 2, CBJ 1	12/9	at ATL 5, CBJ 2	DID NOT I	PLAY
3/16	CBJ 3, at ATL 0			3/22	ATL 3, at CBJ 2	11/7	at CBJ 4, ATL 2				
2007-08	(1-0-0)	2008-09	(1-0-0)	2009-10	(2-0-0)	2010-11	(1-0-0)	2011-12	(1-0-0)	2012-13	(0-0-0)
12/26	at CBJ 2, ATL 0	11/22	CBJ 2, at ATL 0	11/5	CBJ 4, at ATL 3	11/4	CBJ 3, at ATL 0	11/12	at CBJ 2, WPG 1	DID NOT I	PLAY
				3/11	at CBJ 2, ATL 1						
2013-14	(1-1-0)	2014-15	(0-2-0)	2015-16	(0-2-0)	2016-17	(1-1-0)	2017-18	(2-0-0)	2018-19	(0-2-0)
12/16	WPG 3, at CBJ 2	11/25	WPG 4, at CBJ 2	10/31	WPG 3, at CBJ 2	12/29	CBJ 5, at WPG 3	10/17	CBJ 5, at WPG 2	1/31	at WPG 4, CBJ 3
1/11	CBJ 6, at WPG 3	1/21	at WPG 4, CBJ 0	12/10	at WPG 6, CBJ 4	4/6	WPG 5, at CBJ 4	10/27 at	CBJ 2, WPG 1 OT	3/3	WPG 5, at CBJ 2

SHUTOUTS

CBJ 3/16/01, Tugnutt 34 saves (3-0 at ATL); 12/26/07, Leclaire 21 saves (2-0 at CBJ); 11/22/08, Mason 15 saves (2-0 at ATL);

11/4/10, Garon 25 saves (3-0 at ATL)

1/21/15. Hutchinson 29 saves (0-4 at WPG)

HAT TRICKS

WPG

1

3/16/01, Wright against Maracle (2) and 1 EN (3-0 W at ATL); 11/7/03, Vyborny against Dafoe (2) and 1 EN (4-2 W at CBJ) CBJ 2 WPG 2

12/9/05, Petrovicky against Leclaire (2) and 1 EN (2-5 L at ATL); 3/3/19, Wheeler against Bobrovsky (3) and 1 EN (2-5 L at CBJ)

PENALTY SHOTS

CBJ 1/11/14, Jenner goal against Pavelec (6-3 W at WPG) WPG 4/12/02, Hrkac goal against Denis (5-4 OTW at CBJ)

RECORD BOOK



TEAM TOTALS

Games Played:	1,442	Goals:	3,707	Overtime Wins:	151	Shootout Losses:	65
Wins:	627	Goals, Home:	1,961	Overtime Wins, Home:	79	Shootout Losses, Home:	31
Wins, Home:	359	Goals, Road:	1,746	Overtime Wins, Road:	72	Shootout Losses, Road:	34
Wins, Road:	268	Goals Against:	4,173	Overtime Losses:	67	Shutouts For:	96
Regulation Losses:	650	Goals Against, Home:	1,964	Overtime Losses, Home:	34	Shutouts Against:	120
Regulation Losses, Home:	279	Goals Against, Road:	2,209	Overtime Losses, Road:	33	-	
Regulation Losses, Road:	371	Penalty Minutes:	18,986	Shootout Games:	133		
Ties:	33	Power Play Goals:	892	Shootout Wins:	68		
Ties, Home:	18	Shorthanded Goals:	116	Shootout Wins, Home:	34		
Ties, Road:	15	Overtime Games:	316	Shootout Wins, Road:	34		

TEAM TOTALS BY SEASON

GOALS SC	ORED			SHOTS				SHUTOUT	S
Year	G	AVG.	Rank	Year	SF	AVG.	Rank	Year	SO
2000-01	190	2.32 avg.	26th	2000-01	2,082	25.4 avg.	27th	2000-01	4
2001-02	164	2.00 avg.	30th	2001-02	2,046	25.0 avg.	27th	2001-02	3
2002-03	213	2.60 avg.	16th	2002-03	2,143	26.1 avg.	27th	2002-03	5
2003-04	177	2.16 avg.	29th	2003-04	2,280	27.8 avg.	18th	2003-04	5
2005-06	215	2.62 avg.	28th	2005-06	2,250	27.4 avg.	29th	2005-06	1
2006-07	196	2.39 avg.	28th	2006-07	2,273	27.7 avg.	25th	2006-07	4
2007-08	190	2.32 avg.	29th	2007-08	2,378	29.0 avg.	14th	2007-08	11
2008-09	220	2.68 avg.	21st	2008-09	2,370	28.9 avg.	20th-T	2008-09	11
2009-10	214	2.61 avg.	20th-T	2009-10	2,338	28.5 avg.	26th	2009-10	6
2010-11	210	2.56 avg.	24th	2010-11	2,506	30.6 avg.	14th	2010-11	6
2011-12	198	2.42 avg.	26th	2011-12	2,454	29.9 avg.	14th	2011-12	2
2012-13	115	2.40 avg.	25th	2012-13	1,283	26.7 avg.	27th	2012-13	4
2013-14	226	2.76 avg.	12th	2013-14	2,431	29.6 avg.	19th	2013-14	8
2014-15	227	2.77 avg.	12th	2014-15	2,366	28.9 avg.	24th	2014-15	2
2015-16	213	2.60 avg.	18th-T	2015-16	2,387	29.1 avg.	21st-T	2015-16	1
2016-17	247	3.01 avg.	6th	2016-17	2,540	31.0 avg	9th	2016-17	8
2017-18	236	2.88 avg.	17th	2017-18	2,761	33.7 avg.	5th	2017-18	5
2018-19	256	3.12 avg.	12th	2018-19	2,592	31.6 avg.	16th	2018-19	9

GOALS AGAINST SHOTS AGAINST

Year	GA	AVG.	Rank	Year	SA	AVG.	Rank	Year	SO
2000-01	233	2.84 avg.	19th	2000-01	2,475	30.2 avg.	26th	2000-01	7
2001-02	255	3.11 avg.	28th	2001-02	2,469	30.1 avg.	25th	2001-02	11
2002-03	263	3.21 avg.	29th	2002-03	2,641	32.2 avg.	28th	2002-03	9
2003-04	238	2.90 avg.	24th	2003-04	2,623	32.0 avg.	28th	2003-04	11
2005-06	276	3.37 avg.	26th	2005-06	2,762	33.7 avg.	28th	2005-06	5
2006-07	244	2.98 avg.	16th	2006-07	2,345	28.6 avg.	10th	2006-07	16
2007-08	210	2.56 avg.	8th	2007-08	2,247	27.4 avg.	6th-T	2007-08	6
2008-09	223	2.72 avg.	9th-T	2008-09	2,281	27.8 avg.	3rd	2008-09	6
2009-10	249	3.04 avg.	24th	2009-10	2,514	30.7 avg.	17th	2009-10	4
2010-11	250	3.05 avg.	26th	2010-11	2,447	29.8 avg.	11th	2010-11	6
2011-12	257	3.13 avg.	28th	2011-12	2,537	30.9 avg.	25th	2011-12	5
2012-13	115	2.40 avg.	9th-T	2012-13	1,436	26.7 avg.	19th	2012-13	5
2013-14	214	2.61 avg.	13th	2013-14	2,524	30.8 avg.	20th	2013-14	4
2014-15	248	3.02 avg.	25th	2014-15	2,742	33.4 avg.	28th	2014-15	6
2015-16	248	3.02 avg.	29th	2015-16	2,550	31.1 avg.	26th-T	2015-16	5
2016-17	193	2.35 avg.	2nd	2016-17	2,489	30.4 avg.	17th-T	2016-17	5
2017-18	226	2.76 avg.	9th-T	2017-18	2,567	31.3 avg.	11th-T	2017-18	3
2018-19	231	2.82 avg.	11th	2018-19	2,418	29.5 avg.	6th-T	2018-19	6

FACE-OFF	PERCEN	TAGE	PENALTY N	IINUTES	;	
Year	PCT.	Rank	Year	PIM	AVG.	Rank
2000-01	51.2	9th	2000-01	1,234	15.0 avg.	15th
2001-02	50.1	15th-T	2001-02	1,198	14.6 avg.	20th
2002-03	48.6	23rd	2002-03	1,505	18.4 avg.	2nd
2003-04	47.8	25th	2003-04	1,209	14.7 avg.	17th-T
2005-06	49.4	20th	2005-06	1,396	17.0 avg.	12th
2006-07	50.2	14th	2006-07	1,357	16.5 avg.	28th
2007-08	52.3	4th	2007-08	1,301	16.2 avg.	25th
2008-09	51.2	11th-T	2008-09	1,207	15.0 avg.	21st
2009-10	51.0	9th	2009-10	1,070	13.2 avg.	18th
2010-11	51.2	8th-T	2010-11	1,127	13.6 avg	22nd-T
2011-12	50.9	9th	2011-12	1,053	12.6 avg.	23rd-T
2012-13	52.0	4th-T	2012-13	605	12.6 avg.	23rd
2013-14	51.6	8th-T	2013-14	910	11.1 avg.	10th
2014-15	49.3	17th	2014-15	978	11.9 avg.	28th
2015-16	49.0	24th	2015-16	995	12.1 avg.	28th
2016-17	48.6	20th	2016-17	714	8.7 avg.	9th
2017-18	48.4	26th	2017-18	565	6.9 avg.	3rd
2018-19	50.2	16th	2018-19	512	6.2 avg.	2nd

CHLITOUTS AGAINST

SHUTOUT	S AGA
Year	SO
2000-01	7
2001-02	11
2002-03	9
2003-04	11
2005-06	5
2006-07	16
2007-08	6
2008-09	6
2009-10	4
2010-11	6
2011-12	5
2012-13	5
2013-14	4
2014-15	6
2015-16	5
2016-17	5
2017-18	3
2018-19	6

ieai	FIIVI	AVG.	naiik
2000-01	1,234	15.0 avg.	15th
2001-02	1,198	14.6 avg.	20th
2002-03	1,505	18.4 avg.	2nd
2003-04	1,209	14.7 avg.	17th-T
2005-06	1,396	17.0 avg.	12th
2006-07	1,357	16.5 avg.	28th
2007-08	1,301	16.2 avg.	25th
2008-09	1,207	15.0 avg.	21st
2009-10	1,070	13.2 avg.	18th
2010-11	1,127	13.6 avg	22nd-T
2011-12	1,053	12.6 avg.	23rd-T
2012-13	605	12.6 avg.	23rd
2013-14	910	11.1 avg.	10th
2014-15	978	11.9 avg.	28th
2015-16	995	12.1 avg.	28th
2016-17	714	8.7 avg.	9th
2017-18	565	6.9 avg.	3rd
2018-19	512	6.2 avg.	2nd

	RECORD BY SEASON												
	Year 2000-01 2001-02 2002-03 2003-04 2005-06 2006-07 2007-08 2008-09 2009-10 2010-11 2011-12 2012-13 2013-14 2014-15 2015-16 2016-17 2017-18	GP 41 41 41 41 41 41 41 41 41 41 41 41 41	W L T 19 15 4 14 18 5 20 14 5 17 18 4 23 18 18 19 20 14 25 13 20 12 17 19 14 5 22 15 19 20 18 17 28 12 26 12 22 17	4 40 7 47 3 53 9 49 5 39 3 37 5 33 4 48	GP 41 41 41 41 41 41 41 41 41 41 41 41 41	8 29 9 24 8 29 9 28 8 27 12 25 15 23 14 22 16 18 12 23 17 16 12 25 10 12 21 17 23 15 16 23 22 12 19 18 25 14	T OTL PTS 5 3 26 3 1 20 3 1 22 4 2 22 4 28 5 33 5 33 7 39 6 30 8 42 4 28 2 22 3 45 3 49 2 34 7 51 4 42 2 52	GP W 82 28 82 29 82 25 82 35 82 34 82 41 82 34 82 34 82 29 48 24 82 43 82 43 82 42 82 45 82 45 82 47	39 9 6 47 8 5 42 8 3 45 8 4 43 4 42 7 36 12 31 10 35 15 35 13 46 7 17 7 32 7 35 5 40 8 24 8 30 7	PTS 71 57 69 62 74 73 80 92 79 81 65 55 93 89 76 108	5th Centr 5th Centr 4th Centr 4th Centr 4th Centr 5th Centr 5th Centr 5th Centr 4th Metro 5th Metro 8th Metro 3rd Metro 4th Metro	al/15th West al/15th West al/15th West al/13th West al/13th West al/11th West al/14th West al/15th West al/15th West al/9th al/15th popolitan/15th appolitan/8th il/9th al/9th west al/9th west al/9th al/9th west al/9th a	tern tern tern tern tern tern tern tern
	Year 2000-01 2001-02 2002-03 2003-04 2005-06 2006-07 2007-08 2008-09 2009-10	GP 41 41 41 41 41 41 41 41	Total 715,513 743,576 727,522 712,415 688,655 672,443 592,824 637,334 632,086	Average 17,452 18,136 17,744 17,376 16,796 16,401 14,459 15,545 15,417	Capacity 18,136 18,136 18,136 18,136 18,136 18,136 18,134 18,144 18,144	% CAP. 96.2 pct. 100 pct. 97.8 pct. 95.8 pct. 92.6 pct. 90.4 pct. 79.7 pct. 85.7 pct. 85.0 pct.	Sellouts 26 41 23 16 9 5 2 7 7	Year GP 2010-11 40 2011-12 41 2012-13 24 2013-14 41 2014-15 41 2015-16 41 2016-17 41 2017-18 41 2018-19 41	Total 546,350 601,071 349,558 602,619 635,973 601,293 650,157 683,004 682,984	Average 13,659 14,660 14,564 14,698 15,512 14,666 15,857 16,659	Capacity 18,144 18,144 18,144 18,144 18,144 18,144 18,144 18,144	% CAP. 75.3 pct. 80.8 pct. 80.3 pct. 81.0 pct. 85.5 pct. 80.8 pct. 87.4 pct. 91.8 pct. 91.8 pct.	Sellouts 6 4 3 6 4 12 8 15
		IAL	TEAMS I G 37 29 41 38 34 41 29 23 27 21 28 14 32 27 21 22 25 17		Rank 20th 20th 7th 30th 30th 30th 430th 525th 525th 525th 523rd 4th 623rd 54th 631th 64th 6523rd 654th 653th 654th		G 19 21 30 20 30 24 24 24 18 29 21 21 8 22 26 22 20 14	ROAD ATT PCT 162 11.7 168 12.5 194 15.5 174 11.5 215 14.0 214 11.2 180 13.3 134 13.4 144 20.1 135 15.6 154 13.6 69 11.6 138 15.9 121 21.5 117 18.8 100 20.0 108 13.0 108 15.7	•	15,958	18,144	88.0 pct. OVERALL T PCT 1 14.7 1 14.0 0 17.3 1 14.5 1 14.2 8 14.8 6 14.9 12.7 8 18.2 1 14.0 7 15.5 5 14.2 0 19.3 4 21.7 8 17.3 1 19.9 7 17.2	Rank 22nd 25th 12th 24th 26th 26th 30th 14th 29th 24th 12th 25th 12th 28th 10th 5th 21st 12th 25th 28th
LLUND DOOR	PENALTY Year 2000-01 2001-02 2002-03 2003-04 2005-06 2006-07 2007-08 2008-09 2009-10 2010-11 2011-12 2012-13 2013-14 2014-15 2015-16 2016-17 2017-18 2018-19	KILL	GA 30 26 26 18 41 37 31 27 25 25 25 25 27 27 27 27 27 27 27 27 27 27 27 27 27	HOME ATT PCT 179 83.2 143 81.8 193 86.9 152 88.2 244 83.2 207 82.1 170 81.8 174 84.9 153 83.7 154 83.8 128 80.9 67 88.1 143 85.3 142 78.9 126 82.9 102 83.3 105 81.9 93 84.9	2 21st 2 27th 4th 2 17th 2 17th 2 20th 3 22nd 8 22nd 8 11th-7 3 12th 5 26th 6th 6th 6th 6th 6th 6th 6th		GA 40 26 34 32 54 48 32 35 36 37 39 17 29 30 31 22 32	ROAD ATT PCT 184 78.3 163 84.0 216 84.3 185 82.7 279 80.6 246 80.5 208 84.6 172 79.6 181 80.1 160 76.9 146 73.3 77 77.9 137 78.8 161 81.4 153 79.7 121 81.8 109 70.6 107 85.0	Rank 27th 16th 9th 17th 18th-T 18th 5th 21st 20th 26th 30th 21st 25th-T 12th 19th 13th 30th 3rd		GA AT 70 36. 52 30. 60 40. 50 33. 95 52. 85 45. 63 37. 62 34. 61 33. 62 31. 64 27. 25 14. 50 30. 53 27. 39 22. 51 21. 30 20.	3 80.7 6 83.0 9 85.3 9 85.2 3 81.8 8 83.3 6 82.1 4 81.7 4 81.7 4 81.7 4 82.6 0 82.1 8 80.2 9 81.0 3 82.5 4 76.2	Rank 27th 22nd 8th 9th 17th 21st 9th 13th 17th 22nd 30th 11th 14th-T 23rd-T 19th 9th-T 26th-T 1st-T

SPECIAL TEAMS BY SEASON continued

SHORTHANDED		HC	OME			R	OAD			OV	ERALL	
Year	GF	Rank	GA	Rank	GF	Rank	GA	Rank	GF	Rank	GA	Rank
2000-01	1	28th-T	5	20th-T	2	25th-T	3	5th-T	3	28th-T	8	14th-T
2001-02	2	22nd-T	3	9th-T	1	22nd-T	5	19th-T	3	26th-T	8	17th-T
2002-03	4	9th-T	3	7th-T	8	1st-T	6	26th	12	2nd-T	9	20th-T
2003-04	2	20th-T	7	27th-T	3	22nd-T	7	27th-T	5	24th-T	14	27th-T
2005-06	6	10th-T	6	19th-T	4	16th-T	2	2nd	10	14th-T	8	8th-T
2006-07	2	22nd-T	3	7th-T	4	15th-T	7	23rd-T	6	21st-T	10	17th-T
2007-08	2	23rd-T	4	13th-T	6	5th-T	1	1st	8	12th-T	5	4th-T
2008-09	4	12th-T	6	26th-T	4	12th-T	6	24th-T	8	11th-T	12	27th
2009-10	3	18th-T	3	16th-T	3	10th-T	6	23rd-T	6	16th-T	9	26th-T
2010-11	1	26th-T	8	28th-T	5	8th-T	3	11th-T	6	15th-T	11	26th-T
2011-12	3	14th-T	5	23rd-T	4	6th-T	3	14th-T	7	9th-T	8	21st-T
2012-13	1	13th-T	1	5th-T	2	7th-T	1	6th-T	3	8th-T	2	7th-T
2013-14	5	6th-T	3	13th-T	4	6th-T	5	20th-T	9	6th-T	8	20th-T
2014-15	1	22nd-T	4	20th-T	4	7th-T	1	1st-T	5	17th	5	11th-T
2015-16	3	12th-T	5	26th-T	0	28th-T	3	13th-T	3	24th-T	8	22nd-T
2016-17	2	15th-T	1	2nd-T	8	1st-T	1	1st-T	10	2nd-T	2	1st-T
2017-18	2	23rd-T	1	1st-T	2	20th-T	6	26th-T	4	25th-T	7	18th-T
2018-19	6	7th-T	2	9th-T	2	23rd-T	4	15th-T	8	11th-T	6	10th

SITUATIONAL SCORING BY SEASON

Year	5-ON-5	5-ON-4	5-ON-3	4-ON-4	4-ON-3	3-ON-3	3-ON-4	3-ON-5	4-ON-5	Empty Net	Pen. Shot
2000-01	115-137	45-9	7-0	6-9	1-0	0-0	1-0	0-2	2-67	9-7	2-0
2001-02	99-170	41-7	4-0	7-13	3-0	0-0	0-1	0-3	3-46	4-9	0-1
2002-03	116-178	63-8	4-0	5-9	4-0	0-0	0-1	0-5	12-54	9-4	0-0
2003-04	101-155	47-11	8-0	8-7	2-0	0-0	0-0	0-3	3-48	4-10	1-1
2005-06	123-159	53-8	7-0	7-5	3-0	0-0	1-1	0-10	8-82	3-8	1-0
2006-07	110-130	50-7	9-0	10-13	2-0	0-0	0-3	0-12	6-68	2-5	0-1
2007-08	112-126	45-1	6-0	10-10	1-0	0-0	0-2	1-7	5-52	9-9	0-2
2008-09	153-132	39-9	1-0	9-8	1-0	0-1	0-1	0-6	7-55	7-9	1-0
2009-10	136-166	47-8	5-0	5-9	1-0	0-0	0-1	1-4	5-55	11-3	1-1
2010-11	139-160	34-11	4-0	10-9	1-0	0-0	0-1	0-4	6-55	9-7	0-0
2011-12	130-162	42-6	6-0	2-8	0-0	0-0	0-0	0-1	6-63	9-12	1-0
2012-13	83-82	19-1	1-0	4-4	2-0	0-0	0-1	0-3	3-19	2-6	0-0
2013-14	148-136	46-7	5-0	4-8	3-0	0-0	1-1	0-2	8-45	8-8	1-0
2014-15	144-168	50-4	1-0	7-2	2-0	0-0	0-1	0-6	5-53	11-12	2-0
2015-16	150-161	38-9	4-0	1-2	1-0	1-4	0-1	0-4	2-44	11-18	1-0
2016-17	168-133	39-2	0-0	7-2	1-0	9-4	0-2	0-2	8-33	9-9	2-0
2017-18	169-149	36-7	1-0	2-5	1-0	8-3	0-1	0-1	3-48	10-10	0-0
2018-19	187-170	30-5	2-0	2-5	2-0	6-3	0-0	0-1	6-30	15-11	1-1
Total	2.382-2.674	764-120	75-0	106-128	31-0	24-15	3-18	2-76	98-917	142-157	14-7

20-PLUS GOAL SEASONS

20 1 L03 G	OAL JL	ASONS									
Player	Season	Date/Opponent	TGm	PGM	Tot	Player	Season	Date/Opponent	TGm	PGM	Tot
Geoff Sanderson	2000-01	Jan. 21 vs. Tampa Bay	48	48	30	R.J. Umberger	2010-11	Feb. 25 vs. Phoenix	60	60	25
Steve Heinze*	2000-01	Feb. 28 vs. Phoenix	64	61	22*	Rick Nash	2011-12	Feb. 21 vs. San Jose	60	60	30
Ray Whitney	2001-02	Mar. 21 vs. Detroit	70	57	21	R.J. Umberger	2011-12	Apr. 7 at NY Islanders	82	77	20
Mike Sillinger	2001-02	Apr. 6 at Montreal	78	76	20	Ryan Johansen	2013-14	Jan. 30 vs. Washington	54	54	33
Geoff Sanderson	2002-03	Dec. 31 vs. Pittsburgh	37	37	34	Artem Anisimov	2013-14	Mar. 29 at Carolina	74	73	22
Ray Whitney	2002-03	Mar. 6 vs. Vancouver	66	65	24	Cam Atkinson	2013-14	Apr. 1 vs. Colorado	75	72	21
Andrew Cassels	2002-03	Apr. 4 vs. Detroit	81	78	20	Ryan Johansen	2014-15	Feb. 6 vs. St. Louis	50	50	26
David Vyborny	2002-03	Apr. 6 at Minnesota	79	82	20	Nick Foligno	2014-15	Feb. 6 vs. St. Louis	50	49	31
Rick Nash	2003-04	Dec. 19 vs. Calgary	31	31	41	Scott Hartnell	2014-15	Mar. 13 vs. Edmonton	68	63	28
David Vyborny	2003-04	Mar. 14 at Minnesota	72	72	22	Cam Atkinson	2014-15	Mar. 28 at St. Louis	75	71	22
Nikolai Zherdev	2005-06	Mar. 4 at Los Angeles	60	59	27	Brandon Saad	2015-16	Feb. 11 vs. Anaheim	56	55	31
Rick Nash	2005-06	Mar. 15 at Chicago	66	38	31	Boone Jenner	2015-16	Feb. 22 at Boston	60	60	30
David Vyborny	2005-06	Apr. 15 vs. Chicago	80	78	22	Scott Hartnell	2015-16	Feb. 27 vs. Florida	63	61	23
Rick Nash	2006-07	Mar. 3 at Phoenix	66	59	27	Cam Atkinson	2015-16	Feb. 29 at NY Rangers	64	63	27
Fredrik Modin	2006-07	Mar. 25 at St. Louis	75	72	22	Cam Atkinson	2016-17	Jan. 10 at Carolina	40	40	35
Rick Nash	2007-08	Dec. 31 vs. Edmonton	39	37	38	Nick Foligno	2016-17	Feb. 15 vs. Toronto	56	54	26
Nikolai Zherdev	2007-08	Jan. 19 at Dallas	48	48	26	Brandon Saad	2016-17	Mar. 4 at Ottawa	63	63	24
Rick Nash	2008-09	Jan. 27 vs. Detroit	48	44	40	Artemi Panarin	2017-18	Mar. 4 at San Jose	66	66	27
R.J. Umberger	2008-09	Feb. 19 at Toronto	59	59	26	Cam Atkinson	2017-18	Mar. 27 at Edmonton	77	61	24
Kristian Huselius	2008-09	Mar. 13 at Chicago	66	65	21	Pierre-Luc Dubois	2017-18	Apr. 3 vs. Detroit	80	80	20
Rick Nash	2009-10	Jan. 16 vs. Chicago	50	50	33	Cam Atkinson	2018-19	Dec. 20 vs. New Jersey	34	33	41
Antoine Vermette	2009-10	Mar. 2 vs. Vancouver	64	64	27	Artemi Panarin	2018-19	Jan. 31 at Winnipeg	50	48	28
R.J. Umberger	2009-10	Mar. 11 vs. Atlanta	68	68	23	Pierre-Luc Dubois	2018-19	Feb. 5 at Colorado	52	52	27
Kristian Huselius	2009-10	Mar. 19 vs. Minnesota	71	63	23	Josh Anderson	2018-19	Feb. 16 at Chicago	57	57	27
Rick Nash	2010-11	Jan. 8 at Los Angeles	42	41	32	Oliver Bjorkstrand	2018-19	Mar. 30 at Nashville	78	73	23

*Had 22 goals in 65 games with Columbus before being traded to Buffalo. Finished the season with 27 goals in 79 games. TGM - Team Game Played... PGM - Player Game Played... TOT - Season Total



HAT TRICKS

HAT TRICKS FOR - 37

Goals	Player	Date	Opponent	Goaltender	Result
3	Geoff Sanderson	Feb. 10, 2001	Nashville	Mike Dunham	W, 3-2
3	Deron Quint	Mar. 9, 2001	at Florida	Trevor Kidd	W, 7-6
3	Tyler Wright *	Mar. 16, 2001	at Atlanta	Norm Maracle (2, EN)	W, 3-0
3	Espen Knutsen	Jan. 24, 2002	San Jose	Evgeni Nabokov (2), Miikka Kiprusoff	W, 6-2
3	Tyler Wright	Oct. 27, 2002	Los Angeles	Jamie Storr	W, 5-1
3	Ray Whitney	Feb. 27, 2003	Los Angeles	Jamie Storr (2, EN)	W, 3-1
3	Tyler Wright	Mar. 20, 2003	Toronto	Trevor Kidd	W, 4-3 OT
4	Geoff Sanderson *	Mar. 29, 2003	at Calgary	Roman Turek (3, EN)	W, 6-4
3	David Vyborny	Nov. 7, 2003	Atlanta	Byron Dafoe (2, EN)	W, 4-2
3	Bryan Berard	Jan. 8, 2006	at Phoenix	Curtis Joseph	W, 5-2
3	Rick Nash	Apr. 7, 2006	at Detroit	Manny Legace	L, 6-5 SO
3	Rick Nash	Dec. 31, 2007	Edmonton	Dwayne Roloson (2, EN)	W, 4-2
3	Nikita Filatov	Jan. 10, 2009	Minnesota	Josh Harding	W, 4-2
3	Rick Nash	Jan. 27, 2009	Detroit	Chris Osgood	W, 3-2 OT
3	Rick Nash	Mar. 7, 2009	at Detroit	Chris Osgood	W, 8-2
3	R.J. Umberger	Nov. 30, 2009	St. Louis	Chris Mason (2, EN)	W, 5-2
3	Rick Nash *	Nov. 20, 2010	at San Jose	Antero Nittymaki	W, 3-0
3	Kristian Huselius	Dec. 16, 2010	at Edmonton	Nikolai Khabibulin	L, 3-6
3	Matt Calvert *	Feb. 25, 2011	Phoenix	Ilya Bryzgalov	W, 5-3
3	Jeff Carter	Dec. 22, 2011	at Nashville	Pekka Rinne	L, 5-6
3	Jeff Carter	Feb. 21, 2012	San Jose	Antti Niemi (2), Thomas Greiss	W, 6-3
3	R.J. Umberger	Mar. 23, 2012	Carolina	Cam Ward	W, 5-1
3	Cam Atkinson	Apr. 5, 2012	at Colorado	Semyon Varlamov	W, 5-2
3	Scott Hartnell	Mar. 24, 2015	Anaheim	John Gibson (2, EN)	W, 5-3
3	Cam Atkinson	Mar. 27, 2015	at Chicago	Corey Crawford (2, EN)	W, 5-2
3	Nick Foligno	Apr. 4, 2015	Pittsburgh	Marc-Andre Fleury (2, EN)	W, 5-3
3	Cam Atkinson	Jan. 25, 2016	Montreal	Mike Condon	W, 5-2
3	Nick Foligno	Feb. 25, 2016	New Jersey	Cory Schneider (2), Keith Kinkaid	W, 6-1
3	Brandon Saad *	Apr. 2, 2016	at Carolina	Eddie Lack	W, 5-1
3	Scott Hartnell	Dec. 22, 2016	Pittsburgh	Matt Murray (2), Marc-Andre Fleury	W, 7-1
3	Cam Atkinson	Mar. 15, 2018	at Philadelphia	Petr Mrazek (2, EN)	W, 5-3
3	Artemi Panarin	Mar. 20, 2018	at NY Rangers	Henrik Lundqvist (2, EN)	W, 5-3
3	Thomas Vanek	Mar. 27, 2018	at Edmonton	Cam Talbot (2), Laurent Brossoit	W, 7-3
3	Pierre-Luc Dubois	Mar. 29, 2018	at Calgary	Jon Gillies	W, 5-1
3	Cam Atkinson	Nov. 17, 2018	at Carolina	Scott Darling	W, 4-1
3	Cam Atkinson	Dec. 4, 2018	Calgary	David Rittich, Mike Smith (2)	L, 6-9
3	Boone Jenner	Mar. 12, 2019	Boston	Tuukka Rask (2, EN)	W, 7-4

^{*} Natural Hat Trick



CAM ATKINSON



BOONE JENNER

HAT TRICKS

HAT TRICKS AGAINST - 40

Goals	Player	Date	Opponent	Goaltender	Result
3	Bill Guerin	Feb. 4, 2002	Boston	Marc Denis	L, 0-8
3	Marian Gaborik	Mar. 10, 2002	at Minnesota	Ron Tugnutt	L, 0-5
3	Marian Hossa	Nov. 23, 2002	at Ottawa	J.F. Labbe	L, 2-5
3	Pavel Bure	Dec. 3, 2002	at NY Rangers	Marc Denis	L, 3-5
3	Joe Sakic *	Mar. 13, 2003	Colorado	Marc Denis	L, 1-5
3	Peter Bondra	Nov. 29, 2003	Washington	Marc Denis (2), Fred Brathwaite	L, 3-5
3	Bill Guerin	Mar. 3, 2004	at Dallas	Marc Denis	L, 2-4
3	Jason Williams	Oct. 22, 2005	Detroit	Marc Denis	L, 0-6
3	Alexander Frolov *	Nov. 13, 2005	Los Angeles	Martin Prusek (2), Marc Denis	L, 2-8
3	Craig Conroy	Nov. 13, 2005	Los Angeles	Martin Prusek, Marc Denis (2)	L, 2-8
3	Ronald Petrovicky	Dec. 9, 2005	at Atlanta	Pascal Leclaire (2, EN)	L, 2-5
3	Jonathan Cheechoo	Jan. 5, 2006	at San Jose	Marc Denis	L, 3-6
3	Dan Cleary	Dec. 28, 2006	Detroit	Fredrik Norrena	L, 4-7
3	Ryane Clowe	Jan. 6, 2007	at San Jose	Fredrik Norrena	L, 2-5
3	Joe Sakic	Oct. 13, 2007	at Colorado	Pascal Leclaire	L, 1-5
3	Henrik Zetterberg *	Mar. 19, 2008	at Detroit	Fredrik Norrena	L, 1-3
3	Loui Eriksson	Dec. 18, 2008	at Dallas	Pascal Leclaire	L, 5-6 SO
3	Dany Heatley	Oct. 8, 2009	at San Jose	Steve Mason (2), Mathieu Garon	L, 3-6
3	Steve Sullivan	Dec. 14, 2009	Nashville	Steve Mason	L, 3-5
3	Alexandre Burrows	Jan. 5, 2010	at Vancouver	Steve Mason (2), Mathieu Garon	L, 3-7
3	Rene Bourque	Oct. 22, 2010	Calgary	Steve Mason	L, 2-6
3	Ryan Kesler	Dec. 15, 2010	at Vancouver	Mathieu Garon	L, 2-3
3	Anze Kopitar	Mar. 11, 2011	Los Angeles	Steve Mason	L, 2-4
3	Ryan Jones	Dec. 2, 2011	at Edmonton	Curtis Sanford	L, 3-6
3	Corey Perry	Jan. 8, 2012	at Anaheim	Curtis Sanford	L, 4-7
3	Viktor Stalberg	Jan. 10, 2012	at Chicago	Curtis Sanford	L, 2-5
3	Corey Perry	Feb. 12, 2012	Anaheim	Steve Mason	L, 3-5
3	Steve Sullivan	Jan. 23, 2013	at Phoenix	Steve Mason	L, 1-5
3	James Neal	Dec. 29, 2013	Pittsburgh	Curtis McElhinney	L, 3-5
3	Tyler Seguin	Oct. 14, 2014	Dallas	Sergei Bobrovsky (2, EN)	L, 2-4
3	Zach Parise	Jan. 5, 2016	Minnesota	Anton Forsberg (2, EN)	L, 2-4
3	Brock Nelson	Jan. 12, 2016	at NY Islanders	Anton Forsberg (2, EN)	L, 2-5
3	Michael Grabner	Jan. 7, 2017	NY Rangers	Curtis McElhinney	L, 4-5
3	Josh Bailey	Dec. 14, 2017	NY Islanders	Sergei Bobrovsky	W, 6-4
3	Nazem Kadri	Feb. 14, 2018	at Toronto	Joonas Korpisalo	L, 3-6
3	Filip Forsberg	Apr. 7, 2018	at Nashville	Joonas Korpisalo (2, EN)	L, 2-4
3	Christian Fischer	Oct. 23, 2018	Arizona	Sergei Bobrovsky	L, 1-4
3	Cam Fowler	Nov. 4, 2018	at Anaheim	Joonas Korpisalo	L, 2-3 OT
3	Jake Guentzel	Nov. 24, 2018	at Pittsburgh	Joonas Korpisalo	L, 2-4
4	Blake Wheeler	Mar. 3, 2019	Winnipeg	Sergei Bobrovsky (3, EN)	L, 2-5

EXTRA ATTACKER GOALS GOALS FOR - 74

GOALS FOR - 74					
Date	Opponent	Goal Scorer	Time	Period	Result
Oct. 22, 2000	Detroit	Steve Heinze	19:00	3rd	L, 1-2 OT
Jan. 6, 2001	at Vancouver	Chris Nielsen Steve Heinze	19:17 17:43	3rd 3rd	L, 3-4 L, 3-4
Feb. 12, 2001 Feb. 16, 2001	NY Rangers at Detroit	Steve Heinze	17:45 18:25	3rd	L, 3-4 L, 2-4
Oct. 14, 2001	at Chicago	Grant Marshall	16:18	1st	T, 2-2
Nov. 13, 2001	St. Louis	David Vyborny	18:45	3rd	W, 3-2 OT
Jan. 14, 2002	at NY Rangers	Tyler Wright	18:51	3rd	T, 2-2
Dec. 14, 2002	at Detroit	Jody Shelley	1:40	3rd	L, 4-6
Dec. 4, 2003	Nashville	Rick Nash	19:39	3rd	L, 2-4
Jan. 8, 2004 Feb. 21, 2004	at San Jose at Los Angeles	Mark Hartigan Rick Nash	14:11 18:32	2nd 3rd	W, 3-2 OT L, 3-4
Oct. 9, 2005	at Chicago	Jason Chimera	4:31	1st	L, 3-4 W, 3-2
Oct. 28, 2005	Minnesota	Adam Foote	19:18	3rd	W, 2-1 SO
Nov. 26, 2005	at St. Louis	Luke Richardson	13:52	2nd	W, 4-3
Dec. 9, 2005	at Atlanta	Nikolai Zherdev	5:16	3rd	L, 2-5
Dec. 26, 2005	Chicago	Nikolai Zherdev	19:36	3rd	W, 4-3 OT
Mar. 4, 2006	at Los Angeles at Detroit	Nikolai Zherdev Rick Nash	4:35 19:27	3rd 3rd	L, 2-3
Apr. 7, 2006 Apr. 11, 2006	at Detroit at Dallas	Sergei Fedorov	18:26	3rd	L, 5-6 SO L, 2-3
Apr. 18, 2006	Dallas	Mark Hartigan	19:03	3rd	W, 5-4 OT
Oct. 21, 2006	at Pittsburgh	Nikolai Zherdev	15:25	3rd	L, 3-5
Nov. 25, 2006	Minnesota	Sergei Fedorov	14:46	3rd	W, 5-3
Dec. 26, 2006	Boston	Sergei Fedorov	19:37	3rd	W, 5-4 OT
Feb. 20, 2007	at St. Louis	Rick Nash	19:46	3rd	L, 4-5 SO
Feb. 27, 2007 Mar. 7, 2007	at Colorado Los Angeles	Rick Nash Geoff Platt	19:31 16:34	3rd 1st	L, 2-3 W, 3-2
Mar. 30, 2007	at Chicago	Jason Chimera	11:56	2nd	vv, 3-2 L, 1-3
Nov. 4, 2007	St. Louis	Manny Malhotra	15:41	1st	W, 3-0
Mar. 7, 2008	Edmonton	Dan Fritsche	19:59	3rd	L, 1-2 OT
Dec. 7, 2008	at Anaheim	Fredrik Modin	19:14	3rd	L, 3-5
Dec. 18, 2008	at Dallas	Rick Nash	1:34	1st	L, 5-6 OT
Oct. 8, 2009	at San Jose	Raffi Torres Raffi Torres	3:35 19:37	3rd 3rd	L, 3-6
Nov. 1, 2009 Mar. 9, 2010	at Washington at Anaheim	Derek Dorsett	8:55	1st	W, 5-4 OT W, 5-2
Apr. 1, 2010	at Detroit	R.J. Umberger	18:47	3rd	L. 2-3
Nov. 28, 2010	at Detroit	R.J. Umberger	18:29	3rd	L, 2-4
Dec. 6, 2010	Dallas	Rick Nash	19:13	3rd	W, 3-2
Jan. 15, 2011	at Detroit	Rick Nash	18:56	3rd	L, 5-6
Jan. 19, 2011	at Florida	Antoine Vermette	19:07	3rd	W, 3-2
Feb. 8, 2011 Feb. 16, 2011	at Pittsburgh Los Angeles	Samuel Pahlsson Kris Russell	8:08 18:37	2nd 3rd	W, 4-1 L, 3-4
Mar. 12, 2011	at Carolina	Derek MacKenzie	18:59	3rd	L, 3-4 W, 3-2
Apr. 9, 2011	Buffalo	Kristian Huselius	19:37	3rd	L, 4-5
Dec. 1, 2011	at Calgary	Rick Nash	19:02	3rd	W, 4-3 SO
Feb. 7, 2012	Minnesota	David Savard	8:59	1st	W, 3-1
Feb. 19, 2012	NY Rangers	Rick Nash	18:27	3rd	L, 2-3 OT
Jan. 26, 2013 Dec. 9, 2013	Chicago at Pittsburgh	Artem Anisimov Matt Calvert	17:41 19:04	3rd 3rd	L, 2-3 L, 1-2
Mar. 18, 2014	Carolina	Boone Jenner	19:10	3rd	L, 1-2 L, 1-3
Jan. 31, 2015	at Tampa Bay	Ryan Johansen	16:34	3rd	L, 1-3
Feb. 9, 2015	Los Angeles	David Savard	18:07	3rd	L, 3-4
Apr. 11, 2015	at NY Islanders	Alexander Wennberg	11:11	3rd	W, 5-4 SO
Apr. 11, 2015	at NY Islanders	Scott Hartnell	18:25	3rd	W, 5-4 SO
Nov. 6, 2015 Dec. 10, 2015	at Anaheim at Winnipeg	Scott Hartnell Cam Atkinson	19:00 18:16	3rd 3rd	L, 2-4 L, 4-6
Jan. 2, 2016	Washington	Brandon Saad	18:52	3rd	W, 5-4 SO
Jan. 5, 2016	Minnesota	Nick Foligno	19:44	3rd	L, 2-4
Mar. 22, 2016	Philadelphia	Boone Jenner	18:56	3rd	W, 3-2 SO
Mar. 22, 2016	Philadelphia	Cam Atkinson	19:52	3rd	W, 3-2 SO
Nov. 1, 2016	Dallas	Sam Gagner (PP)	19:44	3rd	W, 3-2 OT
Nov. 21, 2016	Colorado	Cam Atkinson Josh Anderson	19:53 16:00	3rd 2nd	L, 2-3 OT W, 5-1
Nov. 29, 2016 Mar. 4, 2017	Tampa Bay at Ottawa	Sam Gagner (PP)	17:38	3rd	L, 2-3
Oct. 6, 2017	NY Islanders	Ryan Murray	6:57	2nd	W, 5-0
Dec. 14, 2017	NY Islanders	Nick Foligno	17:52	2nd	W, 6-4
Dec. 29, 2017	at Ottawa	Zach Werenski (PP)	19:28	3rd	L, 4-5
Mar. 20, 2018	at NY Rangers	Artemi Panarin	9:28	2nd	W, 5-3
Mar. 31, 2018	at Vancouver at Vancouver	Zach Werenski Cam Atkinson	18:23	3rd 3rd	L, 4-5 OT
Mar. 31, 2018 Nov. 4, 2018	at Anaheim	Pierre-Luc Dubois	18:39 19:28	3rd	L, 4-5 OT L, 2-3, OT
Jan. 29, 2019	vs. Buffalo	Pierre-Luc Dubois	3:17	1st	L, 2-5, 01 L, 4-5
Feb. 2, 2019	vs. St. Louis	Pierre-Luc Dubois	17:23	3rd	L, 2-4
Feb. 26, 2019	vs. Pittsburgh	Oliver Bjorkstrand	4:55	2nd	L, 2-5
Mar. 30, 2019	at Nashville	David Savard	15:58	1st	W, 5-2

EXTRA ATTACKER GOALS

GOALS AGAINST - 79

GOALS AGAINST - 79					
Date	Opponent	Goal Scorer	Time	Period	Result
Dec. 27, 2000	at New Jersey	Jason Arnott	18:51	3rd	T, 2-2 OT
Feb. 6, 2001	St. Louis	Scott Young	19:51	3rd	T, 2-2 OT
Feb. 17, 2001	Pittsburgh	Robert Lang	19:10	3rd	L, 2-3 OT
Dec. 31, 2001	Anaheim	Oleg Tverdovsky	18:26	3rd	W, 3-1
Jan. 6, 2002	Nashville	Greg Johnson	19:15	3rd	W, 4-3
				3rd	W, 4-3 W, 5-4
Jan. 12, 2002	Chicago	Eric Daze	18:48		
Feb. 28, 2002	Pittsburgh	Alexei Morozov	19:28	3rd	L, 3-4 OT
Mar. 28, 2002	at Vancouver	Henrik Sedin	8:14	1st	L, 3-4 OT
Nov. 17, 2002	at Dallas	Scott Young	18:56	3rd	L, 2-3 OT
Nov. 22, 2002	at Buffalo	Taylor Pyatt	2:35	2nd	L, 4-5
Feb. 21, 2003	at San Jose	Jonathan Cheechoo	16:30	1st	L, 0-6
Apr. 4, 2003	Detroit	Pavel Datsyuk	19:48	3rd	T, 5-5 OT
Nov. 22, 2003	NY Islanders	Oleg Kvasha	19:19	3rd	W, 2-1
Dec. 2, 2003	Anaheim	Vinny Prospal	19:28	3rd	W, 2-1
Jan. 8, 2004	at San Jose	Scott Thornton	19:03	3rd	W, 3-2 OT
Jan. 24, 2004	Chicago	Steve Sullivan	19:19	3rd	W, 4-3
Oct. 26, 2005	Nashville	Adam Hall	19:40	3rd	W, 3-2 OT
Dec. 8, 2005	NY Islanders	Mark Parrish	19:23	3rd	W, 4-3 SO
Jan. 14, 2006	at Florida	Nathan Horton	19:13	3rd	W, 5-4 OT
Mar. 9, 2006	Phoenix	Dave Scatchard	18:13	3rd	W, 5-4
Oct. 7, 2006	at Chicago	Patrick Sharp	15:41	3rd	W, 5-4
Nov. 20, 2006	Nashville	Martin Erat	18:28	2nd	L, 1-3
Dec. 22, 2006	Vancouver	Daniel Sedin	18:45	3rd	W, 3-2
Jan. 6, 2007	at San Jose	Ryane Clowe	5:24	3rd	L, 2-5
Feb. 24, 2007	at NY Rangers	Blair Betts	2:46	1st	W, 3-2
Oct. 17, 2007	Dallas	Brenden Morrow	18:49	3rd	L, 2-3 SO
Jan. 17, 2008	at Phoenix	Martin Hanzal	18:22	3rd	W, 4-3
Nov. 3, 2008	at NY Islanders	Chris Campoli	14:15	2nd	L, 3-4 OT
Nov. 7, 2008	Montreal	Sergei Kostitsyn	19:19	3rd	W, 4-3 SO
Dec. 4, 2008	at San Jose	Joe Thornton	7:41	3rd	L, 2-3
Feb. 24, 2009	at Calgary	Mike Cammalleri	15:12	2nd	L, 1-4
Nov. 5, 2009	at Atlanta	Pavel Kubina	2:06	3rd	L, 1-4 W, 4-3
	at Ottawa	Jason Spezza			
Nov. 26, 2009			18:34	1st	L, 1-2
Jan. 23, 2010	at Minnesota	Robbie Earl	18:52	3rd	L, 2-4
Feb. 4, 2010	Dallas	Brad Richards	19:13	3rd	W, 2-1
Oct. 28, 2010	Edmonton	Taylor Hall	9:57	3rd	W, 3-2 SO
Dec. 31, 2010	Ottawa	Daniel Alfredsson	18:49	3rd	W, 4-3
Mar. 9, 2011	St. Louis	Chris Stewart	6:23	3rd	L, 3-4
Mar. 12, 2011	at Carolina	Tuomo Ruutu	19:25	3rd	W, 3-2
Mar. 22, 2011	at Colorado	Daniel Winnik	19:56	3rd	L, 4-5 SO
Oct. 12, 2011	Colorado	Gabriel Landeskog	19:19	3rd	L, 2-3 SO
Oct. 22, 2011	at Ottawa	Jason Spezza	19:24	3rd	L, 3-4
Dec. 8, 2011	Nashville	Patric Horngvist	18:24	3rd	L, 3-4 OT
Dec. 8, 2011	Nashville	Sergei Kostitsyn	19:47	3rd	L, 3-4 OT
Jan. 10, 2012	at Chicago	Viktor Stalberg	6:32	3rd	L, 2-5
Mar. 26, 2012	at Detroit	Nicklas Lidstrom	6:17	2nd	L, 2-7
· · · · · · · · · · · · · · · · · · ·					
Mar. 19, 2013	Nashville	Mike Fisher	18:46	3rd	W, 4-3
Dec. 21, 2013	Philadelphia	Wayne Simmons	18:19	3rd	W, 6-3
Jan. 18, 2014	at Buffalo	Tyler Myers	19:35	3rd	W, 4-3 SO
Jan. 21, 2014	Los Angeles	Robyn Regehr	16:30	3rd	W, 5-3
Apr. 9, 2014	at Dallas	Trevor Daley	8:39	3rd	W, 3-1
Dec. 6, 2014	at Tampa Bay	Ondrej Palat	18:47	3rd	W, 3-1
Dec. 9, 2014	Philadelphia	Brayden Schenn	19:04	3rd	W, 3-2 OT
Dec. 13, 2014	Pittsburgh	Kris Letang	19:49	3rd	W, 4-3 SO
Apr. 6, 2015	at NY Rangers	Derek Stepan	19:32	3rd	L, 3-4 OT
Oct. 27, 2015	at New Jersey	Kyle Palmieri (PP)	17:32	3rd	Ŵ, 3-1
Nov. 5, 2015	at Los Angeles	Jeff Carter	19:00	3rd	W, 3-2
Dec. 8, 2015	Los Angeles	Jeff Carter	18:33	3rd	L, 2-3 OT
Jan. 5, 2016	Minnesota	Zach Parise	17:22	1st	L, 2-4
Jan. 13, 2016	at Toronto	Brad Boyes	17:33	3rd	W, 3-1
Feb. 22, 2016	at Boston	Loui Eriksson	17:03	3rd	W, 6-4
Mar. 8, 2016	Detroit	Tomas Tatar	15:44	3rd	W, 5-3
Mar. 8, 2016	Detroit	Andreas Athanasiou	16:30	3rd	W, 5-3
Nov. 25, 2016	at Tampa Bay	Ondrej Palat	3:37	3rd	W, 5-3
Dec. 18, 2016	at Vancouver	Jannik Hansen	18:51	3rd	W, 4-3 OT
Dec. 29, 2016	at Winnipeg	Mathieu Perreault (PP)	18:27	3rd	W, 5-3
Jan. 8, 2017	Philadelphia	Brayden Schenn	19:43	3rd	W, 2-1 OT
Jan. 10, 2017	at Carolina	Brock McGinn	13:58	2nd	L, 3-5
Jan. 31, 2017	at NY Rangers	Kevin Klein	18:53	3rd	W, 6-4
Mar. 13, 2017	at Philadelphia	Travis Konecny	14:10	1st	W, 5-3
Oct. 10, 2017	at Carolina	Jeff Skinner	18:35	3rd	W, 2-1 OT
Jan. 7, 2018	Florida	Aleksander Barkov	18:26	3rd	W, 3-2 SO
Jan. 18, 2018	Dallas	Alexander Radulov	17:55	3rd	W, 2-1 SO
Mar. 20, 2018	at NY Rangers	Chris Kreider (PP)	18:08	3rd	W, 5-3
Nov. 3, 2018	at Los Angeles	Alex lafallo	12:03	1st	L, 1-4
Nov. 26, 2018	at Detroit	Anthony Mantha	17:48	3rd	W, 7-5
Dec. 22, 2018	at Philadelphia	James van Riemsdyk	18:50	3rd	W, 4-3
Jan. 12, 2019	at Washington	Evgeny Kuznetsov	18:54	3rd	W, 2-1 OT
		9,			
Apr. 5, 2019	at NY Rangers	Pavel Buchnevich	19:53	3rd	W, 3-2 SO

PENALTY SHOTS

PENALTY SHOTS	S FOR - 37 (14 GOALS)						
Date	Opponent	Player	Goaltender	Result	Time	Per.	Score
Oct. 15, 2000	at Chicago	David Vyborny	Robbie Tallas	Goal	7:16	2nd	L, 1-2
Nov. 9, 2000	San Jose	Robert Kron	Steve Shields	Unsuccessful	5:34	1st	W, 5-2
Mar. 19, 2001	Nashville	David Vyborny	Tomas Vokoun	Goal	18:01	3rd	L, 1-2
Mar. 14, 2002	Vancouver	Mike Sillinger	Dan Cloutier	Unsuccessful	11:38	3rd	L, 1-5
Mar. 25, 2003	at Los Angeles	Andrej Nedorost	Cristobal Huet	Unsuccessful	16:09	2nd	W, 2-1 OT
Feb. 2, 2004	at Phoenix	David Vyborny	Brian Boucher	Goal	1:23	2nd	T, 3-3
Dec. 17, 2005	at Nashville	David Vyborny	Tomas Vokoun	Goal	14:50	3rd	L, 7-3
Jan. 21, 2006	at Nashville	Trevor Letowski	Tomas Vokoun	Unsuccessful	0:28	3rd	L, 7-2
Feb. 6, 2006	at Vancouver	Rick Nash	Alex Auld	Unsuccessful	13:09	2nd	L, 4-7
Mar. 15, 2006	at Chicago	Dan Fritsche	Nikolai Khabibulin	Unsuccessful	6:06	2nd	L, 2-3
Dec. 31, 2006	Chicago	Rick Nash	Nikolai Khabibulin	Unsuccessful	19:54	2nd	W, 3-1
Oct. 19, 2007	at Buffalo	Rick Nash	Ryan Miller	Unsuccessful	12:08	2nd	W, 3-0
Nov. 26, 2007	at Edmonton	Rick Nash	Dwayne Roloson	Unsuccessful	14:04	1st	L, 1-3
Feb. 8, 2008	at San Jose	Rick Nash	Evgeni Nabokov	Unsuccessful	13:03	2nd	L, 2-1 OT
Jan. 2, 2009	at Colorado	Rick Nash	Peter Budaj	Goal	12:33	2nd	W, 6-1
Apr. 8, 2009	at Chicago	Rick Nash	Nikolai Khabibulin	Unsuccessful	8:59	1st	W, 4-3 SO
Oct. 25, 2009	at Los Angeles	Rick Nash	Jonathan Quick	Unsuccessful	13:15	1st	L, 2-6
Mar. 25, 2010	Chicago	Jakub Voracek	Cristobal Huet	Goal	11:02	2nd	W, 8-3
Nov. 26, 2010	Detroit	Jared Boll	Jimmy Howard	Unsuccessful	8:53	2nd	L, 1-2
Feb. 25, 2011	Phoenix	R.J. Umberger	Ilya Bryzgalov	Unsuccessful	3:19	1st	W, 5-3
Mar. 3, 2011	at Edmonton	R.J. Umberger	Devan Dubnyk	Unsuccessful	10:15	1st	L, 2-4
Mar. 4, 2011	at Calgary	Matt Calvert	Miikka Kiprusoff	Unsuccessful	12:02	2nd	L, 3-4
Mar. 4, 2011	at Calgary	Antoine Vermette	Miikka Kiprusoff	Unsuccessful	9:25	3rd	L, 3-4
Oct. 10, 2011	Vancouver	Maksim Mayorov	Cory Schneider	Unsuccessful	19:09	3rd	L, 2-3
Mar. 25, 2012	Edmonton	Rick Nash	Devan Dubnyk	Goal	7:42	2nd	L, 3-6
Jan. 11, 2014	at Winnipeg	Boone Jenner	Ondrej Pavelec	Goal	9:07	2nd	W, 6-3
Dec. 13, 2014	Pittsburgh	Boone Jenner	Thomas Greiss	Goal	12:05	3rd	W, 4-3 SO
Mar. 3, 2015	Washington	Scott Hartnell	Braden Holtby	Unsuccessful	8:47	2nd	L, 3-5
Mar. 31, 2015	New Jersey	Brandon Dubinsky	Cory Schneider	Goal	4:40	2nd	W, 3-2 OT
Feb. 16, 2016	Boston	Alexander Wennberg	Tuukka Rask	Goal	9:54	1st	L, 2-1 OT
Oct. 22, 2016	at Dallas	Cam Atkinson	Kari Lehtonen	Unsuccessful	9:39	3rd	W, 3-0
Feb. 26, 2017	at NY Rangers	Brandon Saad	Henrik Lundqvist	Unsuccessful	19:07	1st	W, 5-2
Mar. 19, 2017	at New Jersey	Lukas Sedlak	Cory Schneider	Goal	6:32	1st	W, 4-1
Mar. 19, 2017	at New Jersey	Brandon Dubinsky	Cory Schneider	Goal	6:28	2nd	W, 4-1
Nov. 11, 2017	at Detroit	Josh Anderson	Jimmy Howard	Unsuccessful	19:17	1st	W, 2-1 SO
Dec. 20, 2018	New Jersey	Cam Atkinson	Mackenzie Blackwood	Goal	1:15	2nd	W, 2-1
Mar. 30, 2019	at Nashville	Cam Atkinson	Juuse Saros	Unsuccessful	15:13	34d	W, 5-2

PENALTY SHOTS	AGAINST - 32 (25 SAVES)						
Date	Opponent	Player	Goaltender	Result	Time	Per.	Score
Feb. 28, 2001	Phoenix	Jeremy Roenick	Marc Denis	Unsuccessful	17:06	2nd	W, 5-2
Dec. 12, 2001	at Colorado	Shjon Podein	Marc Denis	Unsuccessful	13:42	2nd	L, 1-5
Jan. 14, 2002	at NY Rangers	Manny Malhotra	Marc Denis	Unsuccessful	3:07	2nd	T, 2-2
Apr. 12, 2002	Atlanta	Tony Ĥrkac	Marc Denis	Goal	16:23	3rd	W, 5-4 OT
Jan. 23, 2003	at Colorado	Dean McAmmond	Marc Denis	Unsuccessful	7:52	1st	L, 0-5
Dec. 16, 2003	at St. Louis	Pavol Demitra	Marc Denis	Unsuccessful	18:12	2nd	L, 1-2 OT
Feb. 23, 2004	at San Jose	Jonathan Cheechoo	Pascal Leclaire	Goal	0:32	3rd	L, 2-4
Feb. 28, 2004	Colorado	Paul Kariya	Marc Denis	Unsuccessful	10:27	2nd	W, 5-4 OT
Dec. 23, 2005	Nashville	Steve Sullivan	Marc Denis	Unsuccessful	9:07	2nd	L, 4-5
Mar. 5, 2006	at Anaheim	Scott Niedermayer	Pascal Leclaire	Unsuccessful	12:14	3rd	W, 3-2 SO
Oct. 21, 2006	at Pittsburgh	Jordan Staal	Fredrik Norrena	Goal	7:49	3rd	L, 3-5
Dec. 10, 2006	Ottawa	Peter Schaefer	Pascal Leclaire	Unsuccessful	3:55	2nd	W, 6-2
Jan. 5, 2007	at Anaheim	Teemu Selanne	Fredrik Norrena	Unsuccessful	19:39	3rd	W, 4-3
Jan. 26, 2007	Buffalo	Daniel Paille	Fredrik Norrena	Unsuccessful	19:42	2nd	W, 3-2
Dec. 10, 2007	Anaheim	Samuel Pahlsson	Pascal Leclaire	Goal	18:44	2nd	L, 3-4 OT
Mar. 9, 2008	Tampa Bay	Vincent Lecavalier	Pascal Leclaire	Goal	17:37	2nd	W, 5-3
Mar. 30, 2007	at Chicago	Duncan Keith	Brian Boucher	Unsuccessful	9:39	3rd	L, 1-3
Dec. 6, 2008	at Los Angeles	Patrick O'Sullivan	Steve Mason	Unsuccessful	6:43	2nd	L, 0-3
Oct. 8, 2009	at San Jose	Dany Heatley	Mathieu Garon	Goal	7:08	3rd	L, 3-6
Apr. 9, 2010	Detroit	Darren Helm	Steve Mason	Unsuccessful	7:26	3rd	L, 0-1 SO
Dec. 26, 2010	at Chicago	Jack Skille	Mathieu Garon	Unsuccessful	16:44	2nd	L, 1-4
Jan. 29, 2013	at Minnesota	Pierre-Marc Bouchard	Steve Mason	Unsuccessful	15:49	3rd	L, 2-3
Nov. 22, 2013	at Vancouver	Jannik Hansen	Sergei Bobrovsky	Unsuccessful	16:33	3rd	L, 2-6
Mar. 20, 2014	at Montreal	Lars Eller	Sergei Bobrovsky	Unsuccessful	3:21	3rd	W, 3-2
Oct. 18, 2014	at Ottawa	Mike Hoffman	Curtis McElhinney	Unsuccessful	11:56	1st	L, 2-3
Nov. 8, 2014	Tampa Bay	Nikita Kucherov	Anton Forsberg	Unsuccessful	16:10	1st	L, 4-7
Jan. 19, 2015	at Minnesota	Zach Parise	Sergei Bobrovsky	Unsuccessful	9:02	2nd	W, 3-1
Oct. 10, 2015	at NY Rangers	Rick Nash	Sergei Bobrovsky	Unsuccessful	17:09	1st	L, 5-2
Nov. 19, 2015	at Ottawa	Mike Hoffman	Curtis McElhinney	Unsuccessful	14:09	1st	L, 1-4
Jan. 20, 2016	Washington	Alex Ovechkin	Sergei Bobrovsky	Unsuccessful	10:40	3rd	L, 3-6
Dec. 18, 2017	at Boston	Tim Schaller	Sergei Bobrovsky	Unsuccessful	13:06	3rd	L, 2-7
Nov. 3, 2018	at Los Angeles	Dustin Brown	Sergei Bobrovsky	Goal	8:43	3rd	L, 1-4

SHUTOUTS FOR - 96

Date	Opponent	Goaltender	Saves	Score	Date	Opponent	Goaltender	Saves	Score
Dec. 18, 2000	at Montreal	Ron Tugnutt	27	2-0	Feb. 6, 2010	Buffalo	Steve Mason	28	4-0
Jan. 15, 2001	Minnesota	Ron Tugnutt	31	3-0	Feb. 10, 2010	San Jose	Steve Mason	40	3-0
Mar. 14, 2001	Calgary	Ron Tugnutt	30	3-0	Apr. 9, 2010	Detroit	Steve Mason	45	0-1 SO
Mar. 16, 2001	at Atlanta	Ron Tugnutt	34	3-0	Nov. 2, 2010	Montreal	Mathieu Garon	29	3-0
Nov. 27, 2001	Phoenix	Ron Tugnutt	26	3-0	Nov. 4, 2010	at Atlanta	Mathieu Garon	25	3-0
Jan. 16, 2002	NY Rangers	Marc Denis	31	2-0	Nov. 20, 2010	at San Jose	Mathieu Garon	35	3-0
Mar. 2, 2002	at Los Angeles	Ron Tugnutt	30	2-0	Nov. 22, 2010	Nashville	Steve Mason	27	2-0
Dec. 19, 2002	Calgary	Marc Denis	29	3-0	Feb. 4, 2011	at Detroit	Steve Mason	34	3-0
Jan. 4, 2003	Phoenix	Marc Denis	23	2-0	Feb. 22, 2011	Nashville	Steve Mason	20	4-0
Feb. 12, 2003	San Jose	Marc Denis	38	1-0	Jan. 7, 2012	at Los Angeles	Curtis Sanford	31	1-0
Mar. 15, 2003	Minnesota	Marc Denis	24	5-0	Mar. 1, 2012	at Colorado	Steve Mason	33	2-0
Apr. 2, 2003	Minnesota	Marc Denis	27	3-0	Mar. 9, 2013	Detroit	Sergei Bobrovsky	30	3-0
Oct. 11, 2003	NY Rangers	Marc Denis	25	5-0	Mar. 16, 2013	Phoenix	Sergei Bobrovsky	39	1-0 SO
Nov. 20, 2003	Detroit	Marc Denis	25	3-0	Mar. 26, 2013	at Vancouver	Sergei Bobrovsky	34	0-1 SO
Jan. 2, 2004	at Tampa Bay	Marc Denis	37	2-0	Apr. 9, 2013	San Jose	Sergei Bobrovsky	30	4-0
Mar. 2, 2004	at Carolina	Marc Denis	25	3-0	Nov. 25, 2013	at Toronto	Sergei Bobrovsky	18	6-0
Mar. 24, 2004	Minnesota	Marc Denis	20	2-0	Dec. 3, 2013	Tampa Bay	Bobrovsky/McElhinr	ney	26 1-0
Dec. 28, 2005	Anaheim	Marc Denis	40	1-0	Dec. 6, 2013	Minnesota	Curtis McElhinney	20	4-0
Oct. 27, 2006	Los Angeles	Pascal Leclaire	38	2-0	Jan. 2, 2014	at Phoenix	Curtis McElhinney	34	2-0
Dec. 2, 2006	at Edmonton	Fredrik Norrena	21	4-0	Jan. 10, 2014	Carolina	Sergei Bobrovský	36	3-0
Dec. 5, 2006	at Colorado	Fredrik Norrena	42	3-0	Mar. 8, 2014	at Nashville	Sergei Bobrovsky	28	1-0
Feb. 16, 2007	San Jose	Fredrik Norrena	29	3-0	Apr. 3, 2014	at Philadelphia	Sergei Bobrovsky	37	2-0
Oct. 5, 2007	Anaheim	Pascal Leclaire	28	4-0	Apr. 6, 2014	NY Islanders	Sergei Bobrovsky	31	4-0
Oct. 10, 2007	Phoenix	Pascal Leclaire	32	3-0	Dec. 16, 2014	at Detroit	Sergei Bobrovsky	30	1-0 SO
Oct. 19, 2007	at Buffalo	Pascal Leclaire	21	3-0	Apr. 8, 2015	Toronto	Sergei Bobrovsky	35	5-0
Oct. 25, 2007	St. Louis	Pascal Leclaire	36	3-0	Nov. 20, 2015	Nashville	Sergei Bobrovsky	39	4-0
Nov. 4, 2007	St. Louis	Pascal Leclaire	21	3-0	Oct. 22, 2016	at Dallas	Sergei Bobrovsky	32	3-0
Nov. 23, 2007	at Minnesota	Pascal Leclaire	32	4-0	Oct. 28, 2016	at Anaheim	Sergei Bobrovsky	35	4-0
Dec. 26, 2007	Atlanta	Pascal Leclaire	21	2-0	Nov. 4, 2016	Montreal	Sergei Bobrovsky	30	10-0
Jan. 24, 2008	at Chicago	Pascal Leclaire	30	1-0	Feb. 25, 2017	NY Islanders	Joonas Korpisalo	24	7-0
Feb. 23, 2008	at Montreal	Pascal Leclaire	31	3-0	Mar. 2, 2017	Minnesota	Sergei Bobrovsky	38	1-0
Mar. 18, 2008	Calgary	Fredrik Norrena	18	3-0	Mar. 5, 2017	at New Jersey	Sergei Bobrovsky	20	3-0
Mar. 26, 2008	Chicago	Fredrik Norrena	17	4-0	Mar. 7, 2017	New Jersey	Sergei Bobrovsky	33	2-0
Nov. 22, 2008	at Atlanta	Steve Mason	15	2-0	Mar. 25, 2017	Philadelphia	Sergei Bobrovsky	36	1-0
Nov. 29, 2008	Washington	Steve Mason	26	3-0	Oct. 6, 2017	NY Islanders	Sergei Bobrovsky	29	5-0
Dec. 27, 2008	Philadelphia	Steve Mason	20	3-0	Nov. 17, 2017	NY Rangers	Sergei Bobrovsky	36	2-0
Dec. 29, 2008	at Los Angeles	Steve Mason	24	2-0	Nov. 22, 2017	Calgary	Sergei Bobrovsky	22	1-0 OT
Dec. 31, 2008	at Anaheim	Steve Mason	27	2-0	Dec. 9, 2017	Arizona	Sergei Bobrovsky	35	1-0
Jan. 9, 2009	at Washington	Steve Mason	45	3-0	Mar. 22, 2018	Florida	Sergei Bobrovsky	33	4-0
Jan. 30, 2009	Ottawa	Steve Mason	17	1-0	Dec. 17, 2018	Vegas	Sergei Bobrovsky	28	1-0
Feb. 10, 2009	Colorado	Daniel LaCosta	31	3-0	Dec. 17, 2018	at New Jersey	Sergei Bobrovsky	39	3-0
Feb. 26, 2009	at Edmonton	Steve Mason	19	1-0	Feb. 12, 2019	Washington	Sergei Bobrovsky	20	3-0
Mar. 10, 2009	Boston	Steve Mason	35	2-0	Feb. 22, 2019	at Ottawa	Sergei Bobrovsky	22	3-0
Mar. 26, 2009	Calgary	Steve Mason	33	5-0	Feb. 23, 2019	San Jose	Sergei Bobrovsky	26	4-0
Oct. 10, 2009	at Phoenix	Mathieu Garon	36	2-0	Mar. 15, 2019	Carolina	Sergei Bobrovsky	46	3-0
Dec. 9, 2009	Florida	Steve Mason	32	2-0 3-0	Mar. 24, 2019	at Vancouver	Sergei Bobrovsky	21	5-0 5-0
Dec. 28, 2009	Detroit	Steve Mason	32 34	3-0 1-0 OT	Mar. 26, 2019	NY Islanders	Sergei Bobrovsky	26	3-0 4-0
	Dallas	Mathieu Garon	34 26	2-0		at Buffalo	Sergei Bobrovsky	26 38	4-0 4-0
Jan. 10, 2010	Dallas	Manney Galon	20	2-0	Mar. 31, 2019	at DullaiO	serger bobrovsky	20	4-0
THE REAL PROPERTY AND ADDRESS OF THE PERSON NAMED IN COLUMN 1985.				-	The second secon		The second second	Name and Address of the Owner, where the Owner, which is the Owner, where the Owner, which is the Owner, where the Owner, which is the O	



RON TUGNUTT



SERGEI BOBROVSKY

SHUTOUTS AGAINST - 120

2HOIOO	13 AGAINS	1 - 120							
Date	Opponent	Goaltender	Saves	Score	Date	Opponent	Goaltender	Saves	Score
Nov. 1, 2000	at Dallas	Ed Belfour	14	0-4	Dec. 15, 2007	at Boston	Alexander Auld	32	0-2
Nov. 17, 2000	Florida	Trevor Kidd	30	0-3	Mar. 4, 2008	at Calgary	Miikka Kiprusoff	39	0-1
Nov. 24, 2000	at Dallas	Ed Belfour	23	0-3	Mar. 25, 2008	at Nashville	Dan Ellis	36	0-3
Dec. 3, 2000	at Chicago	Jocelyn Thibault	29	0-5	Mar. 28, 2008	Nashville	Dan Ellis	43	0-2
Dec. 26, 2000	at St. Louis	Brent Johnson	24	0-5	Apr. 5, 2008	at St. Louis	Manny Legace	25	0-3
		Fred Brathwaite	19	0-3		at Los Angeles	, ,	23	0-3
Mar. 27, 2001	at Calgary				Dec. 6, 2008	,	Jason LaBarbera		
Mar. 29, 2001	at Los Angeles	Felix Potvin	27	0-3	Dec. 20, 2008	at Phoenix	Ilya Bryzgalov	33	0-2
Oct. 20, 2001	Colorado	Patrick Roy	24	0-5	Dec. 23, 2008	Los Angeles	Jonathan Quick	24	0-3
Oct. 27, 2001	at San Jose	Evgeni Nabokov	16	0-2	Jan. 6, 2009	at Detroit	Ty Conklin	23	0-3
Nov. 9, 2001	Edmonton	Tommy Salo	23	0-3	Mar. 15, 2009	Detroit	Chris Osgood	23	0-4
Nov. 21, 2001	Detroit	Manny Legace	38	0-1 OT	Apr. 5, 2009	Chicago	Nikolai Khabibulin	20	0-1 OT
Dec. 5, 2001	at Florida	Roberto Luongo	23	0-2	Jan. 14, 2010	at Chicago	Cristobal Huet	24	0-3
Dec. 6, 2001	at Tampa Bay	Nikolai Khabibulin	27	0-1	Mar. 8, 2010	at Los Angeles	Jonathan Quick	11	0-6
Dec. 8, 2001	Colorado	Patrick Roy	26	0-2	Mar. 20, 2010	at Nashville	Pekka Rinne	33	0-1 OT
Feb. 4, 2002	Boston	John Grahame	30	0-8	Apr. 9, 2010	Detroit	Jimmy Howard	22	0-1 SO
Feb. 9, 2002	Nashville	Tomas Vokoun	25	0-1 OT	Dec. 3, 2010	at Buffalo	Ryan Miller	19	0-5
Mar. 10, 2002	at Minnesota	Dwayne Roloson	14	0-5	Jan. 7, 2011	at Anaheim	Jonas Hiller	27	0-6
Apr. 14, 2002	at Chicago	Jocelyn Thibault	28	0-2	Mar. 17, 2011	Detroit	Joey MacDonald	37	0-2
Dec. 23, 2002	Detroit	Curtis Joseph	33	0-1	Mar. 20, 2011	New Jersey	Martin Brodeur	13	0-3
	at Colorado	•	18	0-5		at Phoenix		28	0-3
Jan. 23, 2003		Patrick Roy			Mar. 24, 2011		Ilya Bryzgalov		
Feb. 19, 2003	at Anaheim	J-S Giguere	26	0-2	Apr. 5, 2011	at Dallas	Kari Lehtonen	23	0-3
Feb. 21, 2003	at San Jose	Evgeni Nabokov	29	0-6	Jan. 19, 2012	Nashville	Pekka Rinne	38	0-3
Feb. 25, 2003	at Nashville	Tomas Vokoun	19	0-5	Jan. 31, 2012	at San Jose	Antti Niemi	30	0-6
Mar. 11, 2003	Dallas	Ron Tugnutt	25	0-2	Feb. 24, 2012	Colorado	Semyon Varlamov	28	0-5
Mar. 24, 2003	at Anaheim	J-S Giguere	29	0-5	Mar. 14, 2012	at Edmonton	Devan Dubnyk	22	0-3
Mar. 28, 2003	at Edmonton	Jussi Markkanen	26	0-4	Apr. 3, 2012	at Phoenix	Mike Smith	54	0-2
Apr. 1, 2003	at Philadelphia	Roman Cechmanek	10	0-4	Jan. 24, 2013	at Colorado	Semyon Varlamov	33	0-4
Oct. 23, 2003	Tampa Bay	John Grahame	20	0-1	Feb. 24, 2013	at Chicago	Corey Crawford	28	0-1
Nov. 1, 2003	at Calgary	Jamie McLennan	15	0-3	Mar. 16, 2013	Phoenix	Mike Smith	23	1-0 SO
Nov. 14, 2003	Boston	Felix Potvin	24	0-4	Mar. 26, 2013	at Vancouver	Cory Schneider	17	0-1 SO
Dec. 31, 2003	San Jose	Evgeni Nabokov	26	0-1	Apr. 7, 2013	Minnesota	Niklas Backstrom	24	0-3
Jan. 3, 2004	at Florida	Roberto Luongo	42	0-1	Nov. 2, 2013	Pittsburgh	Jeff Zatkoff	19	0-3
Jan. 6, 2004	at Colorado	David Aebischer	35	0-6	Nov. 19, 2013	at Edmonton	Devan Dubynk	14	0-7
Jan. 22, 2004	at Chicago	Craig Anderson	30	0-7	Nov. 27, 2013	Nashville	Marek Mazanec	19	0-4
Feb. 4, 2004	at Dallas	Marty Turco	18	0-1	Mar. 23, 2014	at NY Islanders	Evgeni Nabokov	41	0-2
	Vancouver	Johan Hedberg	32	0-4	Nov. 18, 2014	Detroit	Jimmy Howard	28	0-2
Mar. 6, 2004		•	23	0-4			·	31	0-5 0-5
Mar. 18, 2004	at Calgary	Miikka Kiprusoff			Nov. 28, 2014	Vancouver	Ryan Miller		
Mar. 29, 2004	at Buffalo	Martin Biron	23	0-6	Dec. 16, 2014	at Detroit	Jimmy Howard	29	1-0 SO
Oct. 22, 2005	Detroit	Manny Legace	17	0-6	Jan. 21, 2015	at Winnipeg	Michael Hutchinson	29	0-4
Nov. 16, 2005	St. Louis	Curtis Sanford	36	0-2	Feb. 28, 2015	New Jersey	Cory Schneider	33	0-2
Nov. 25, 2005	Colorado	David Aebischer	35	0-5	Mar. 7, 2015	Colorado	Semyon Varlamov	44	0-4
Jan. 18, 2006	Detroit	Chris Osgood	26	0-4	Oct. 22, 2015	NY Islanders	Jaroslav Halak	37	0-4
Mar. 2, 2006	at Colorado	David Aebischer	24	0-1	Nov. 19, 2015	at Ottawa	Craig Anderson	25	0-3
Oct. 14, 2006	at Minnesota	Manny Fernandez	24	0-5	Feb. 19, 2016	Buffalo	Robin Lehner	38	0-4
Oct. 23, 2006	San Jose	Vesa Toskala	23	0-3	Mar. 5, 2016	at Philadelphia	Steve Mason	19	0-6
Oct. 28, 2006	at New Jersey	Martin Brodeur	22	0-1	Mar. 13, 2016	Tampa Bay	Ben Bishop	37	0-4
Nov. 12, 2006	at Chicago	Brian Boucher	28	0-1	Nov. 23, 2016	Calgary	Chad Johnson	34	0-2
Nov. 17, 2006	Colorado	Peter Budaj	25	0-3	Jan. 5, 2017	at Washington	Braden Holtby	29	0-5
Nov. 28, 2006	at Vancouver	Roberto Luongo	24	0-1	Jan. 19, 2017	Ottawa	Mike Condon	42	0-2
Dec. 20, 2006	at Detroit	Dominik Hasek	27	0-5	Feb. 9, 2017	Vancouver	Ryan Miller	33	0-3
Dec. 23, 2006	at NY Islanders	Rick DiPietro	26	0-4	Feb. 28, 2017	at Montreal	Carey Price	26	0-1 OT
Jan. 3, 2007		Mathieu Garon	26	0-3	Oct. 19, 2017	Tampa Bay	Andrei Vasilevskiy	43	0-1-01
	at Los Angeles						•		
Jan. 12, 2007	at Nashville	Tomas Vokoun	22	0-2	Dec. 31, 2017	Tampa Bay	Andrei Vasilevskiy	21	0-5
Jan. 18, 2007	at Nashville	Chris Mason	33	0-4	Jan. 4, 2018	at Colorado	Jonathan Bernier	34	0-2
Feb. 6, 2007	Phoenix	Curtis Joseph	28	0-3	Dec. 8, 2018	Washington	Braden Holtby	28	0-4
Feb. 22, 2007	Edmonton	Dwayne Roloson	28	0-4	Jan. 8, 2019	at Tampa Bay	Andrei Vasilevskiy	31	0-4
Mar. 9, 2007	Dallas	Marty Turco	30	0-3	Feb. 14, 2019	NY Islanders	Thomas Greiss	31	0-3
Mar. 16, 2007	at San Jose	Vesa Toskala	35	0-3	Mar. 2, 2019	Edmonton	Mikko Koskinen	30	0-4
Apr. 3, 2007	at Detroit	Dominik Hasek	35	0-3	Mar. 7, 2019	at Pittsburgh	Matt Murray	25	0-3
Nov. 29, 2007	at Vancouver	Roberto Luongo	26	0-2	Mar. 11, 2019	at NY Islanders	Thomas Greiss	31	0-2
,			-						

OVERTIME RECORD BY SEASON

HOME							ROAD OVERALL								
YEAR	GP	W	L	Т	PTS	GP	W	L	Т	PTS	GP	W	L	Т	PTS
2000-01	9	2	3	4	11	9	1	3	5	10	18	3	6	9	21
2001-02	11	2	4	5	13	4	0	1	3	4	15	2	5	8	17
2002-03	9	2	2	5	11	6	2	1	3	8	15	4	3	8	19
2003-04	10	4	2	4	14	8	2	2	4	10	18	6	4	8	24
	GP	W	L	SO	PTS	GP	W	L	SO	PTS	GP	W	L	SO	PTS
2005-06	8	8	0	0	16	10	6	1	3	16	18	14	1	3	32
2006-07	8	4	1	3	12	8	5	1	2	13	16	9	2	5	25
2007-08	9	2	3	4	11	8	3	1	4	11	17	5	4	8	22
2008-09	10	7	1	2	17	11	4	2	5	15	21	11	3	7	32
2009-10	12	3	3	6	15	8	2	2	4	10	20	5	5	10	25
2010-11	11	6	1	4	17	12	4	4	4	16	23	10	5	8	33
2011-12	4	1	1	2	5	9	5	1	3	14	13	6	2	5	19
2012-13	10	5	2	3	15	7	5	1	1	12	17	10	3	4	27
2013-14	5	1	2	2	6	10	7	3	0	17	15	8	5	2	23
2014-15	9	7	1	1	16	10	7	2	1	17	19	14	3	2	33
2015-16	13	7	4	2	20	3	1	0	2	4	16	8	4	4	24
2016-17	7	6	1	0	13	12	5	5	2	17	19	11	6	2	30
2017-18	12	9	2	1	21	10	6	1	3	16	22	15	3	4	37
2018-19	5	3	1	1	8	9	7	2	0	16	14	10	3	1	24
TOTALS	162	79	34	49	241	154	72	33	49	226	316	151	67	98	467

OVERTIME RECORD BY TEAM

	но	ME					l RO	ΑD					OVE	RAL	L			
Team	GP	W	L	Т	SO	PTS	GP	W	L	Т	SO	PTS	GP	W	L	Т	SO	PTS
ANA	6	4	2	0	0	10	8	4	2	1	1	12	14	8	4	1	1	22
ARI	4	2	0	1	1	6	5	1	0	3	1	6	9	3	0	4	2	12
BOS	6	3	1	0	2	9	5	1	2	0	2	5	11	4	3	0	4	15
BUF	2	1	0	1	0	3	1	1	0	0	0	2	3	2	0	1	0	5
CGY	6	2	2	0	2	8	8	6	1	0	1	14	14	8	3	0	3	22
CAR	2	1	1	0	0	3	5	3	2	0	0	8	7	4	3	0	0	11
CHI	11	5	1	1	4	16	6	2	1	1	2	8	17	7	2	2	6	24
COL	7	3	2	1	1	10	3	1	0	0	2	4	10	4	2	1	3	14
DAL	9	5	1	0	3	14	4	2	1	0	1	6	13	7	2	0	4	20
DET	13	5	4	1	3	18	12	7	1	0	4	19	25	12	5	1	7	37
EDM	9	5	1	3	0	14	4	2	1	0	1	6	13	7	2	3	1	20
FLA	4	3	0	0	1	7	6	5	0	0	1	11	10	8	0	0	2	18
LAK	7	4	1	0	2	11	4	1	2	1	0	5	11	5	3	1	2	16
MIN	5	3	0	1	1	8	8	5	2	0	1	13	13	8	2	1	2	21
MTL	2	1	0	0	1	3	5	3	1	1	0	8	7	4	1	1	1	11
NSH	9	4	3	0	2	13	9	3	1	1	4	12	18	7	4	1	6	25
NJD	2	2	0	0	0	4	4	2	0	1	1	6	6	4	0	1	1	10
NYI	6	2	2	1	1	8	6	4	1	0	1	10	12	6	3	1	2	18
NYR	1	0	0	0	1	1	7	3	2	1	1	10	8	3	2	1	2	11
OTT	2	1	0	1	0	3	3	2	0	1	0	5	5	3	0	2	0	8
PHI	10	7	1	2	0	17	2	1	0	1	0	3	12	8	1	3	0	20
PIT	8	4	3	0	1	12	3	0	1	0	2	3	11	4	4	0	3	15
STL	9	2	3	2	2	11	9	1	4	1	3	10	18	3	7	3	5	21
SJS	5	2	1	0	2	7	4	2	2	0	0	6	9	4	3	0	2	13
TBL	1	0	0	1	0	1	3	0	1	0	2	3	4	0	1	1	2	4
TOR	1	1	0	0	0	2	3	2	0	1	0	5	4	3	0	1	0	7
VAN	8	3	2	2	1	11	10	5	3	0	2	15	18	8	5	2	3	26
VGK	0	0	0	0	0	0	0	0	0	0	0	0	0	0	0	0	0	0
WSH	5	2	3	0	0	7	7	3	2	1	1	10	12	5	5	1	1	17
WPG	2	2	0	0	0	4	0	0	0	0	0	0	2	2	0	0	0	4
тот	162	79	34	18	31	241	154	72	33	15	34	226	316	151	67	33	65	467

OVERTIME WINS - 83

OVERTIN
Date
Dec. 8, 2000
Mar. 9, 2001
Apr. 8, 2001
Nov. 13, 2001
Apr. 12, 2002
Feb. 13, 2003
Mar. 6, 2003
Mar. 20, 2003 Mar. 25, 2003
Jan. 8, 2004
Jan. 16, 2004
Jan. 31, 2004
Feb. 11, 2004
Feb. 28, 2004
Mar. 27, 2004
Mar. 27, 2004 Oct. 26, 2005
Dec. 11, 2005
Dec. 26, 2005
Jan. 14, 2006
Mar. 11, 2006
Apr. 18, 2006 Dec. 26, 2006
Dec. 26, 2006
Jan. 16, 2007
Mar. 7, 2007
Apr. 5, 2007
Dec. 1, 2007 Feb. 29, 2008
Feb. 29, 2008
Oct. 10, 2008
Dec. 17, 2008
Jan. 27, 2009
Feb. 7, 2009
Mar. 18, 2009
Nov. 1, 2009 Dec. 28, 2009
Dec. 28, 2009
Jan. 30, 2010
Oct. 9, 2010
Nov. 24, 2010

Dec. 31, 2010

Jan. 19, 2011

Mar. 19, 2011

Ottawa

at Florida

at Minnesota

Game-Winning Goal
Geoff Sanderson
Robert Kron (SH)
Tyler Wright
Ray Whitney (PP)
Jaroslav Spacek (PP)
Jaroslav Spacek (PP)
Rick Nash
Tyler Wright
Ándrew Čassels
Rick Nash (PP)
Rick Nash
Anders Eriksson
David Vyborny
Jaroslav Spacek (PP)
Tyler Wright
Adam Foote (SH)
Bryan Berard
Jaroslav Balastik
David Vyborny (PP)
Rostislav Klesla
Sergei Fedorov (PP)
David Vyborny
Jason Chimera
David Vyborny (PP)
Rick Nash
Curtis Glencross
Jason Chimera
Rick Nash
R.J. Umberger
Rick Nash
Christian Backman
Antoine Vermette
R.J. Umberger (PP)
Fredrik Modin
Kris Russell
Ethan Moreau

Jakub Voracek

Jakub Voracek

R.J. Umberger (PP)

Antoine Vermette

162 79	34	18	31	24
	rle Od	delei	in	
nt	`			
ger, Ray V	Vhitn	ey		
	y Wh	itne	y	
е у				
orny, And	lers E	riks	son	
or Ibotro la	rocla	v Cn	acol	,
		·		`
uchy, Too	dd M	arch	ant	
			rov	
orny, Mai	k Ha	rtiga	n	
	nder	Svito	OV	
y, Rick N				
		ov		
				'n
selius, Fe	dor '	Tyut	in	411
			ıtin	
ger, Rost	islav	Kles	la	
in, Samu	el Pa	hlsso		
	rc M	etho	t	
l				
ome, Ricl	k Nas	h		
	ucera, Ly or nt n, Marc I ger, Ray V ssels, Ra acek ey orny, Ancor hotra, Ja sssels, Da owski, Jan uchy, Tor orov, Ror uchy, Jar , Duvie V erdev, Se orny, Man ey, Alexa hotra ey, Rick N , Sergei F Kris Rus erdev, Di nera, Chr sselius, Fe nodore, ger, Jan I ger, Rost Jakub Vo in, Samu in ome, Ricl	ucera, Lyle Octor nt n, Marc Denis ger, Ray Whitn ssels, Ray Whitn ssels, Ray Wh acek ey orny, Anders E or lhotra, Jarosla ussels, David V owski, Jaroslav uchy, Todd M orov, Ron Hain uchy, Jan Hrd , Duvie Westo erdev, Sergei F orny, Mark Ha ey, Alexander hotra ey, Rick Nash , Sergei Fedor Kris Russell erdev, Dick Tan nera, Christian selius, Fedor nodore, Fedo ger, Jan Hejda ger, Rostislav Jakub Voracel in, Samuel Pa ssard, Marc M in oome, Rick Nas	ucera, Lyle Odelei or nt n, Marc Denis ger, Ray Whitney ssels, Ray Whitney ssels, Ray Whitney ssels, Ray Whitney ssels, Bay Whitney ssels, David Vybo orny, Anders Eriks or hotra, Jaroslav Sp uchy, Todd March orov, Ron Hainsey uchy, Jan Hrdina , Duvie Westcott erdev, Sergei Fedo orny, Mark Hartiga ey, Alexander Svito hotra ey, Rick Nash , Sergei Fedorov Kris Russell erdev, Dick Tarnstr hotra ey, Rick Nash , Sergei Fedor Tyu ger, Jan Hejda ger, Rostislav Kles Jakub Voracek in, Samuel Pahlss sisard, Marc Metho in ome, Rick Nash	nt n, Marc Denis n, Marc Denis ger, Ray Whitney ssels, Ray Whitney ssels, Ray Whitney ssels, Ray Whitney sacek gery prony, Anders Eriksson or shotra, Jaroslav Spacel ssels, David Vyborny swski, Jaroslav Spacek uchy, Todd Marchant orov, Ron Hainsey uchy, Jan Hrdina , Duvie Westcott grdev, Sergei Fedorov prony, Mark Hartigan ey, Alexander Svitov hotra ey, Rick Nash , Sergei Fedorov Kris Russell grdev, Dick Tarnstrom sera, Christian Backma selius, Fedor Tyutin modore, Fedor Tyutin ger, Jan Hejda ger, Rostislav Klesla Jakub Voracek in, Samuel Pahlsson ssard, Marc Methot in loome, Rick Nash

3	2	- 1	- 1	10	12	5	5	- 1	- 1	17			
0	0	0	0	0	2	2	0	0	0	4			
72	33	15	34	226	['] 316	151	67	33	65	467			
Go	alte	nde	ar .			Time	_		Res	ult			
		kud				4:51	_		3-2				
		Kida				0:43				-6			
			nore	۵		2:41				-3			
		ohn		•		4:55				-2			
		inili				0:29				-4			
		ieoc				0:28				-1			
Ale	xan	der	Auld	l		2:02			5.	-4			
Tre	vor	Kido	ł			4:16				-3			
em	pty	net				4:12			2	-1			
Evc	eni	Nab	oko	V		4:57			3.	-2			
Ror	man	Ced	hma	anek		2:58			3.	-2			
Dw	ayn	e Ro	losc	n		2:59			2	-1			
Ror	nan	Ced	hma	anek		1:58			3-	-2			
Phi	lipp	e Sa	uve			3:24			5-	-4			
Tor	nas	Vok	oun			2:03			3-	-2			
Tor	nas	Vok	oun			0:35			3	-2			
Ma	rtin	Bro	deur			4:46			3	-2			
Nik	olai	Kha	bibu	ılin		2:35			4	-3			
			ong			4:48				-4			
			olosc			4:06				-3			
Joh	an l	Hed	berg	l		0:35				-4			
		oma				3:06				-4			
			bibu	ılin		2:31				-4			
			aron			4:38				-2			
		mith				1:04				-1			
			usof			2:03				-3			
			ong	0		1:07				-2			
		Turc				4:39				-4			
			oko	V		2:55				-1			
		sgo				3:27				-2			
			oko	V		1:33				-2			
		al H				2:38				-3			
		ieoc				1:45				-4			
			vard			3:12				-0			
		laso		1.2		1:32				-2			
			yma	iki		1:56				-2			
		Piet				2:31				-3			
		lliot				2:06				-3 2			
		Vok	oun stro			4:06 4:26				-2 -4			
INIK	ıds l	back	Stro	111		4:26			Э.	-4			



OVERTIME WINS continued				
Date	Opponent	Game-Winning Goal		
Nov. 19, 2011	at Nashville	James Wisniewski		
Feb. 3, 2012	at Anaheim	Derick Brassard		
Mar. 3, 2013	Colorado	Artem Anisimov (PP)		
Mar. 7, 2013	Vancouver	Matt Calvert		
Mar. 31, 2013	Anaheim	Mark Letestu		
Apr. 15, 2013	at Colorado	Nick Foligno		
Apr. 17, 2013	at Anaheim	Fedor Tyutin		
Nov. 20, 2013	at Calgary	Nikita Nikitin		
Mar. 29, 2014	at Carolina	Ryan Johansen (PP)		
Apr. 8, 2014	Phoenix	Ryan Johansen		
Dec. 9, 2014	Philadelphia	Kevin Connauton		
Dec. 11, 2014	at Washington	Nick Foligno (PP)		
Feb. 13, 2015	Philadelphia	Artem Anisimov		
Mar. 21, 2015	at Calgary	Rene Bourque		
Mar. 31, 2015	New Jersey	Jack Johnson		
Nov. 27, 2015	Pittsburgh	Cam Atkinson		
Apr. 9, 2016	Chicago	Scott Hartnell (PP)		
Nov. 1, 2016	Dallas	Seth Jones		
Nov. 9, 2016	Anaheim	Zach Werenski		
Nov. 15, 2016	Washington	Cam Atkinson		
Dec. 18, 2016	at Vancouver	Seth Jones		
Jan. 8, 2017	Philadelphia	Nick Foligno		
Jan. 22, 2017	at Ottawa	Cam Atkinson		
Feb. 7, 2017	at Detroit	Seth Jones		
Feb. 17, 2017	Pittsburgh	Brandon Dubinsky		
Mar. 18, 2017	at NY Islanders	Cam Atkinson		
Oct. 10, 2017	at Carolina	Sonny Milano		
Oct. 14, 2017	at Minnesota	Alexander Wennberg		
Oct. 27, 2017	Winnipeg	Josh Anderson		
Nov. 14, 2017	at Montreal	Zach Werenski		
Nov. 22, 2017	Calgary	Josh Anderson		
Jan. 8, 2018	at Toronto	Artemi Panarin		
Mar. 8, 2018	Colorado	Seth Jones		
Mar. 19, 2018	at Boston	Cam Atkinson		
Apr. 3, 2018	Detroit	Pierre-Luc Dubois		
Oct. 4, 2018	at Detroit	Artemi Panarin		
Oct. 27, 2018	Buffalo	Artemi Panarin		
Dec. 6, 2018	at Philadelphia	Seth Jones		
Dec. 27, 2018	at NY Rangers	Pierre-Luc Dubois		
Jan. 5, 2019	at Florida	Seth Jones		
Jan. 10, 2019	Nashville	Artemi Panarin (PP)		
Jan. 12, 2019	at Washington	Artemi Panarin (PP)		
Feb. 28, 2019	Philadelphia	Seth Jones		

Antoine Vermette			
Antoine vermette			
Unassisted			
Tim Erixon, Mark Letestu			
Fedor Tyutin, Jack Johnson			
Nikita Nikitin, Dalton Prout			
Fedor Tyutin			
Nick Foligno, Marian Gaborik			
David Savard, Cam Atkinson			
Artem Anisimov, James Wisniewski			
James Wisniewski			
Ryan Johansen			
Jack Johnson, Ryan Johansen			
James Wisniewski, Nick Foligno			
Kevin Connauton, Fedor Tyutin			
David Savard, Ryan Johansen			
Brandon Dubinsky, Jack Johnson			
Cam Atkinson, Seth Jones			
Brandon Saad, Alexander Wennberg			
Alexander Wennberg, Brandon Saad			
Brandon Dubinsky			
Cam Atkinson			
Seth Jones			
Unassisted			
Brandon Dubinsky			
Brandon Dubinsky Cam Atkinson, Seth Jones			
Brandon Dubinsky Cam Atkinson, Seth Jones Brandon Dubinsky, Zach Werenski			
Brandon Dubinsky Cam Atkinson, Seth Jones Brandon Dubinsky, Zach Werenski Unassisted			
Brandon Dubinsky Cam Atkinson, Seth Jones Brandon Dubinsky, Zach Werenski Unassisted Artemi Panarin, Seth Jones			
Brandon Dubinsky Cam Atkinson, Seth Jones Brandon Dubinsky, Zach Werenski Unassisted Artemi Panarin, Seth Jones Unassisted			
Brandon Dubinsky Cam Atkinson, Seth Jones Brandon Dubinsky, Zach Werenski Unassisted Artemi Panarin, Seth Jones Unassisted Cam Atkinson, Brandon Dubinsky			
Brandon Dubinsky Cam Atkinson, Seth Jones Brandon Dubinsky, Zach Werenski Unassisted Artemi Panarin, Seth Jones Unassisted Cam Atkinson, Brandon Dubinsky Nick Foligno			
Brandon Dubinsky Cam Atkinson, Seth Jones Brandon Dubinsky, Zach Werenski Unassisted Artemi Panarin, Seth Jones Unassisted Cam Atkinson, Brandon Dubinsky Nick Foligno Zach Werenski, Seth Jones			
Brandon Dubinsky Cam Atkinson, Seth Jones Brandon Dubinsky, Zach Werenski Unassisted Artemi Panarin, Seth Jones Unassisted Cam Atkinson, Brandon Dubinsky Nick Foligno Zach Werenski, Seth Jones Pierre-Luc Dubois, Artemi Panarin			
Brandon Dubinsky Cam Atkinson, Seth Jones Brandon Dubinsky, Zach Werenski Unassisted Artemi Panarin, Seth Jones Unassisted Cam Atkinson, Brandon Dubinsky Nick Foligno Zach Werenski, Seth Jones Pierre-Luc Dubois, Artemi Panarin Ryan Murray, Alexander Wennberg			
Brandon Dubinsky Cam Atkinson, Seth Jones Brandon Dubinsky, Zach Werenski Unassisted Artemi Panarin, Seth Jones Unassisted Cam Atkinson, Brandon Dubinsky Nick Foligno Zach Werenski, Seth Jones Pierre-Luc Dubois, Artemi Panarin Ryan Murray, Alexander Wennberg Ryan Murray, Oliver Bjorkstrand			
Brandon Dubinsky Cam Atkinson, Seth Jones Brandon Dubinsky, Zach Werenski Unassisted Artemi Panarin, Seth Jones Unassisted Cam Atkinson, Brandon Dubinsky Nick Foligno Zach Werenski, Seth Jones Pierre-Luc Dubois, Artemi Panarin Ryan Murray, Alexander Wennberg Ryan Murray, Oliver Bjorkstrand Nick Foligno, Markus Nutivaara			
Brandon Dubinsky Cam Atkinson, Seth Jones Brandon Dubinsky, Zach Werenski Unassisted Artemi Panarin, Seth Jones Unassisted Cam Atkinson, Brandon Dubinsky Nick Foligno Zach Werenski, Seth Jones Pierre-Luc Dubois, Artemi Panarin Ryan Murray, Alexander Wennberg Ryan Murray, Oliver Bjorkstrand Nick Foligno, Markus Nutivaara Pierre-Luc Dubois			
Brandon Dubinsky Cam Atkinson, Seth Jones Brandon Dubinsky, Zach Werenski Unassisted Artemi Panarin, Seth Jones Unassisted Cam Atkinson, Brandon Dubinsky Nick Foligno Zach Werenski, Seth Jones Pierre-Luc Dubois, Artemi Panarin Ryan Murray, Alexander Wennberg Ryan Murray, Oliver Bjorkstrand Nick Foligno, Markus Nutivaara Pierre-Luc Dubois Cam Atkinson			
Brandon Dubinsky Cam Atkinson, Seth Jones Brandon Dubinsky, Zach Werenski Unassisted Artemi Panarin, Seth Jones Unassisted Cam Atkinson, Brandon Dubinsky Nick Foligno Zach Werenski, Seth Jones Pierre-Luc Dubois, Artemi Panarin Ryan Murray, Alexander Wennberg Ryan Murray, Oliver Bjorkstrand Nick Foligno, Markus Nutivaara Pierre-Luc Dubois Cam Atkinson Artemi Panarin, Seth Jones			
Brandon Dubinsky Cam Atkinson, Seth Jones Brandon Dubinsky, Zach Werenski Unassisted Artemi Panarin, Seth Jones Unassisted Cam Atkinson, Brandon Dubinsky Nick Foligno Zach Werenski, Seth Jones Pierre-Luc Dubois, Artemi Panarin Ryan Murray, Alexander Wennberg Ryan Murray, Oliver Bjorkstrand Nick Foligno, Markus Nutivaara Pierre-Luc Dubois Cam Atkinson Artemi Panarin, Seth Jones Pierre-Luc Dubois, Artemi Panarin			
Brandon Dubinsky Cam Atkinson, Seth Jones Brandon Dubinsky, Zach Werenski Unassisted Artemi Panarin, Seth Jones Unassisted Cam Atkinson, Brandon Dubinsky Nick Foligno Zach Werenski, Seth Jones Pierre-Luc Dubois, Artemi Panarin Ryan Murray, Alexander Wennberg Ryan Murray, Oliver Bjorkstrand Nick Foligno, Markus Nutivaara Pierre-Luc Dubois Cam Atkinson Artemi Panarin, Seth Jones Pierre-Luc Dubois, Artemi Panarin Seth Jones, Cam Atkinson			
Brandon Dubinsky Cam Atkinson, Seth Jones Brandon Dubinsky, Zach Werenski Unassisted Artemi Panarin, Seth Jones Unassisted Cam Atkinson, Brandon Dubinsky Nick Foligno Zach Werenski, Seth Jones Pierre-Luc Dubois, Artemi Panarin Ryan Murray, Alexander Wennberg Ryan Murray, Oliver Bjorkstrand Nick Foligno, Markus Nutivaara Pierre-Luc Dubois Cam Atkinson Artemi Panarin, Seth Jones Pierre-Luc Dubois, Artemi Panarin			

Goaltender	Time	Result
Pekka Rinne	2:43	4-3
Jonas Hiller	3:55	3-2
Semyon Varlamov	2:26	2-1
Cory Schneider	4:03	2-1
Jonas Hiller	4:00	2-1
Jean-Sebastien Giguere	4:31	4-3
Viktor Fasth	2:19	3-2
Reto Berra	2:25	2-1
Anton Khubodin	2:40	3-2
Thomas Greiss	3:33	4-3
Steve Mason	1:58	3-2
Braden Holtby	4:41	3-2
Ray Emery	2:17	4-3
Karri Ramo	4:01	3-2
Cory Schneider	0:56	3-2
Marc-Andre Fleury	2:42	2-1
Corey Crawford	2:28	5-4
Antti Niemi	0:46	3-2
John Gibson	1:21	3-2
Philipp Grubauer	0:37	2-1
Ryan Miller	0:46	4-3
Steve Mason	2:33	2-1
Mike Condon	1:09	7-6
Petr Mrazek	3:22	3-2
Matt Murray	1:04	2-1
Thomas Greiss	1:19	3-2
Scott Darling	4:29	2-1
Devan Dubnyk	0:47	5-4
Steve Mason	2:38	2-1
Charlie Lindgren	1:09	2-1
Mike Smith	2:02	1-0
Frederik Andersen	3:11	3-2
Semyon Varlamov	0:59	5-4
Tuukka Rask	2:55	5-4
Jimmy Howard	2:55	5-4
Jimmy Howard	2:11	3-2
Linus Ullmark	0:31	5-4
Anthony Stolarz	0:10	4-3
Henrik Lundqvist	0:31	4-3
James Reimer	0:18	4-3
Pekka Rinne	1:22	4-3
Pheonix Copley	3:30	2-1
Brian Elliott	4:27	4-3



PIERRE-LUC DUBOIS

RECORD BOOK



ALL-TIME STATISTICS

OVERTIME LOSSES - 67

OVERTIME	: FO22F2 - 0)/				
Date	Opponent	Game-Winning Goal	Assist(s)	Goaltender	Time	Result
Oct. 22, 2000	Detroit	Kirk Maltby	Sergei Fedorov, Jiri Fischer	Ron Tugnutt	2:01	1-2
Dec. 13, 2000	at Anaheim	Niclas Havelid	Marty McInnis, Anthony Hrkac	Marc Denis	2:13	4-5
Jan. 17, 2001	at Minnesota	Sean O'Donnell	Scott Pellerin, Brad Bombardir	Ron Tugnutt	3:53	2-3
Jan. 31, 2001	Detroit	Steve Yzerman	Igor Larionov	Ron Tugnutt	1:00	2-3
Feb. 17, 2001	Pittsburgh	Alexei Kovalev	Martin Straka	Ron Tugnutt	1:19	2-3
Feb. 20, 2001	at San Jose	Marco Sturm	Bryan Marchment, Jeff Friesen	Ron Tugnutt	4:18	2-3
Nov. 21, 2001	Detroit	Luc Robitaille (PP)	Nicklas Lidstrom, Igor Larionov	Ron Tugnutt	4:17	0-1
Feb. 9, 2002	Nashville	Denis Arkhipov	Vladimir Orszagh, Andy Delmore	Marc Denis	2:45	0-1
Feb. 28, 2002	Pittsburgh	Michal Rozsival	Jan Hrdina, Kris Beech	Ron Tugnutt	1:42	3-4
Mar. 21, 2002	Detroit	Sergei Fedorov	Brendan Shanahan, Nicklas Lidstrom	Marc Denis	0:25	2-3
Mar. 28, 2002	at Vancouver	Andrew Cassels	Todd Bertuzzi, Mattias Ohlund	Marc Denis	4:20	3-4
Nov. 5, 2002	Washington	Peter Bondra	Michael Nylander, Kip Miller	Marc Denis	4:56	3-4
Nov. 17, 2002	at Dallas	Pierre Turgeon	Scott Young, Sergei Zubov	Marc Denis	3:19	2-3
Mar. 8, 2003	Calgary	Jarome Iginla	Craig Conroy	Marc Denis	4:52	2-3
Oct. 30, 2003	at Edmonton	Brad Isbister	Mike York, Marc-Andre Bergeron	Marc Denis	2:29	3-4
Dec. 12, 2003	St. Louis	Doug Weight	Pavol Demitra, Keith Tkachuk	Fred Brathwaite	4:51	2-3
Dec. 16, 2003	at St. Louis	Keith Tkachuk	Chris Pronger, Pavol Demitra	Marc Denis	4:17	1-2
Feb. 14, 2004	San Jose	Marco Sturm	Patrick Marleau, Brad Stuart	Marc Denis	4:43	1-2
Mar. 13, 2006	at St. Louis	Christian Backman	Keith Tkachuk, Jay McClement	Pascal Leclaire	3:49	2-3
Oct. 6, 2006	Vancouver	Daniel Sedin	Henrik Sedin	Pascal Leclaire	0:31	2-3
Dec. 29, 2006	at Minnesota	Wes Walz	Martin Skoula, Pavol Demitra	Ty Conklin	1:29	3-4
Dec. 10, 2007	Anaheim	Chris Pronger (PP)	Ryan Getzlaf, Mathieu Schneider	Pascal Leclaire	3:14	3-4
Feb. 5, 2008	Washington	Alex Ovechkin	Tom Poti, Shaone Morrisonn	Fredrik Norrena	2:28	3-4
Feb. 8, 2008	at San Jose Edmonton	Joe Thornton (PP)	Sandis Ozolinsh, Patrick Marleau	Fredrik Norrena Pascal Leclaire	1:49	1-2
Mar. 7, 2008	at NY Islanders	Andrew Cogliano	Robert Nilsson Mike Comrie		1:53 3:13	1-2 3-4
Nov. 3, 2008		Chris Campoli Martin St. Louis	Steven Stamkos, Richard Petiot	Fredrik Norrena Steve Mason	3:04	3- 4 1-2
Mar. 24, 2009 Apr. 5, 2009	at Tampa Bay Chicago	Kris Versteeg	Andrew Ladd	Steve Mason	3:10	0-1
Dec. 31, 2009	Nashville	David Legwand	Joel Ward	Mathieu Garon	0:28	1-2
Mar. 2, 2010	Vancouver	Christian Ehrhoff	Ryan Kesler, Alexandre Burrows	Steve Mason	1:33	3-4
Mar. 20, 2010	at Nashville	Cody Franson	Martin Erat, Colin Wilson	Steve Mason	1:54	0-1
Mar. 27, 2010	NY Islanders	Josh Bailey	John Tavares, Mark Streit	Mathieu Garon	2:58	3-4
Apr. 5, 2010	at St. Louis	Erik Johnson (PP)	Andy McDonald, David Perron	Mathieu Garon	3:59	1-2
Dec. 13, 2010	at Calgary	Jarome Iginla	Alex Tanguay, Cory Sarich	Mathieu Garon	3:49	2-3
Dec. 15, 2010	at Vancouver	Ryan Kesler (PP)	Daniel Sedin, Henrik Sedin	Mathieu Garon	3:30	2-3
Jan. 15, 2011	at Detroit	Johan Franzen	Henrik Zetterberg, Niklas Kronwall	Steve Mason	0:45	5-6
Mar. 9, 2011	St. Louis	Chris Stewart	Carlo Colaiacovo, Kevin Shattenkirk	Mathieu Garon	0:54	3-4
Mar. 31, 2011	at Washington	Jason Chimera	Brooks Laich, John Carlson	Steve Mason	2:30	3-4
Dec. 8, 2011	Nashville	Colin Wilson	Martin Erat	Curtis Sanford	1:45	3-4
Feb. 19, 2012	at NY Rangers	Derek Stepan	Michael Del Zotto, Marian Gaborik	Steve Mason	0:22	2-3
Feb. 7, 2013	Calgary	Alex Tanguay	Jarome Iginla, T.J. Brodie	Sergei Bobrovsky	1:07	3-4
Feb. 26, 2013	Dallas	Loui Eriksson	Derek Roy, Brenden Dillon	Sergei Bobrovsky	3:03	4-5
Mar. 1, 2013	at Chicago	Brent Seabrook	Jonathan Toews, Viktor Stalberg	Steve Mason	3:23	3-4
Nov. 12, 2013	at Washington	Alex Ovechkin	Marcus Johansson, John Carlson	Sergei Bobrovsky	1:34	3-4
Nov. 14, 2013	at Boston	Milan Lucic	Unassisted	Sergei Bobrovsky	4:11	2-3
Dec. 14, 2013	St. Louis	David Backes	Unassisted	Mike McKenna	0:22	3-4
Feb. 6, 2014	at Los Angeles	Robyn Regehr	Mike Richards, Jeff Carter	Sergei Bobrovsky	2:33	1-2
Apr. 1, 2014	Colorado	Gabriel Landeskog (PP)	Tyson Barrie, Nathan MacKinnon	Sergei Bobrovsky	4:27	2-3
Nov. 7, 2014	at Carolina	Elias Lindholm (PP)	Eric Staal, Victor Rask	Curtis McElhinney	4:22	2-3
Dec. 18, 2014	Washington	Eric Fehr	Mike Green	Sergei Bobrovsky	0:42	4-5
Apr. 6, 2015	at NY Rangers	Derek Stepan	Keith Yandle	Sergei Bobrovsky	4:10	3-4
Dec. 8, 2015	Los Angeles	Alec Martinez	Nick Shore, Dustin Brown	Curtis McElhinney	4:33	2-3
Dec. 12, 2015	NY Islanders	Kyle Okposo	Josh Bailey	Curtis McElhinney	2:16	2-3
Jan. 9, 2016	Carolina	Jordan Staal	Jaccob Slavin	Joonas Korpisalo	2:45	3-4
Feb. 16, 2016	at Boston	Loui Eriksson	Torey Krug, David Krejci	Joonas Korpisalo	0:33	1-2
Oct. 25, 2016	at Los Angeles	Alec Martinez	Tanner Pearson, Tyler Toffoli	Sergei Bobrovsky	1:14	2-3
Nov. 5, 2016	at St. Louis	Vladimir Tarasenko	Alexander Steen, Kevin Shattenkirk	Curtis McElhinney	4:17	1-2
Nov. 21, 2016	Colorado	Matt Duchene	Erik Johnson	Curtis McElhinney	1:49	2-3
Feb. 3, 2017	at Pittsburgh	Phil Kessel (PP)	Kris Letang, Justin Schultz	Sergei Bobrovsky	3:15	3-4
Feb. 28, 2017	at Montreal	Alex Galchenyuk (PP)	Shea Weber, Max Pacioretty	Sergei Bobrovsky	3:53	0-1
Mar. 30, 2017	at Carolina	Noah Hanifin	Jeff Skinner, Teuvo Teravainen	Joonas Korpisalo	2:16	1-2
Feb. 16, 2018	Philadelphia	Sean Couturier	Travis Konecny	Sergei Bobrovsky	1:52	1-2
Mar. 31, 2018	at Vancouver	Alexander Edler	Brandon Sutter	Joonas Korpisalo	1:21	4-5
Apr. 5, 2018	Pittsburgh	Phil Kessel	Unassisted	Sergei Bobrovsky	1:06	4-5
Nov. 4, 2018	at Anaheim	Cam Fowler	Adam Henrique, Jakob Silfverberg	Joonas Korpisalo	0:36	2-3
Dec. 15, 2018	Anaheim	Daniel Sprong	Adam Henrique	Sergei Bobrovsky	1:19	1-2
Mar. 16, 2019	at Boston	Brad Marchand	Patrice Bergeron	Joonas Korpisalo	3:30	1-2

SHOOTOUT RECORD BY SEASON

	HOME					ROAD				OVERALL			
Season	GP	W	L	PTS	GP	W	L	PTS	GP	W	L	PTS	
2005-06	3	3	0	6	8	5	3	13	11	8	3	19	
2006-07	4	1	3	5	6	4	2	10	10	5	5	15	
2007-08	6	2	4	8	5	1	4	6	11	3	8	14	
2008-09	5	3	2	8	8	3	5	11	13	6	7	19	
2009-10	8	2	6	10	4	0	4	4	12	2	10	14	
2010-11	9	5	4	14	4	0	4	4	13	5	8	18	
2011-12	3	1	2	4	6	3	3	9	9	4	5	13	
2012-13	5	2	3	7	4	3	1	7	9	5	4	14	
2013-14	2	0	2	2	5	5	0	10	7	5	2	12	
2014-15	5	4	1	9	6	5	1	11	11	9	2	20	
2015-16	7	5	2	12	3	1	2	4	10	6	4	16	
2016-17	1	1	0	2	3	1	2	4	4	2	2	6	
2017-18	6	5	1	11	4	1	3	5	10	6	4	16	
2018-19	1	0	1	1	2	2	0	4	3	2	1	5	
TOTALS	65	34	31	99	68	34	34	102	133	68	65	201	

SHOOTOUT RECORD BY TEAM

	HOI				RO					RALI	_	
Team	GP	W	L	PTS	GP	W	L	PTS	GP	W	L	PTS
Anaheim	2	2	0	4	3	2	1	5	5	4	1	9
Arizona	2	1	1	3	2	1	1	3	4	2	2	6
Boston	3	1	2	4	2	0	2	2	5	1	4	6
Buffalo	0	0	0	0	1	1	0	2	1	1	0	2
Calgary	3	1	2	4	4	3	1	7	7	4	3	11
Carolina	1	1	0	2	1	1	0	2	2	2	0	4
Chicago	5	1	4	6	3	1	2	4	8	2	6	10
Colorado	1	0	1	1	2	0	2	2	3	0	3	3
Dallas	5	2	3	7	2	1	1	3	7	3	4	10
Detroit	5	2	3	7	9	5	4	14	14	7	7	21
Edmonton	4	4	0	8	3	2	1	5	7	6	1	13
Florida	4	3	1	7	2	1	1	3	6	4	2	10
Los Angeles	3	1	2	4	0	0	0	0	3	1	2	4
Minnesota	3	2	1	5	4	3	1	7	7	5	2	12
Montreal	2	1	1	3	1	1	0	2	3	2	1	5
Nashville	4	2	2	6	5	1	4	6	9	3	6	12
New Jersey	0	0	0	0	3	2	1	5	3	2	1	5
NY Islanders	3	2	1	5	3	2	1	5	6	4	2	10
NY Rangers	1	0	1	1	3	2	1	5	4	2	2	6
Ottawa	0	0	0	0	1	1	0	2	1	1	0	2
Philadelphia	3	3	0	6	0	0	0	0	3	3	0	6
Pittsburgh	3	2	1	5	2	0	2	2	5	2	3	7
St. Louis	3	1	2	4	3	0	3	3	6	1	5	7
San Jose	2	0	2	2	0	0	0	0	2	0	2	2
Tampa Bay	0	0	0	0	2	0	2	2	2	0	2	2
Toronto	0	0	0	0	1	1	0	2	1	1	0	2
Vancouver	2	1	1	3	5	3	2	8	7	4	3	11
Vegas	0	0	0	0	0	0	0	0	0	0	0	0
Washington	1	1	0	2	1	0	1	1	2	1	1	3
Winnipeg	0	0	0	0	0	0	0	0	0	0	0	0
TOTALS	65	34	31	99	68	34	34	102	133	68	65	201

S-68

	SHOOTOUT	'WINS -
	Date	Opponent
	Oct. 28, 2005	Minnesota
	Nov. 30, 2005	at Minnesota
	Dec. 8, 2005	NY Islanders
	Jan. 20, 2006	St. Louis
	Feb. 1, 2006	at Calgary
	Feb. 2, 2006	at Edmonton
	Mar. 5, 2006	at Anaheim
	Mar. 25, 2006	at Detroit
	Nov. 3, 2006	Calgary
	Jan. 30, 2007	at Vancouver
	Mar. 2, 2007	at Dallas
	Mar. 14, 2007	at Anaheim
	Mar. 22, 2007	at Detroit
	Nov. 24, 2007	Detroit
	Jan. 12, 2008	Nashville
	Feb. 21, 2008	at Ottawa
	Nov. 7, 2008	Montreal
	Dec. 11, 2008	Nashville
	Jan. 18, 2009	at Vancouver
	Feb. 19, 2009	at Toronto
	Mar. 12, 2009	Pittsburgh
	Apr. 8, 2009	at Chicago
	Nov. 13, 2009	Anaheim
	Nov. 16, 2009	Edmonton
	Oct. 28, 2010	Edmonton
	Dec. 6, 2010	Dallas
	Dec. 27, 2010	Minnesota
	Jan. 14, 2011	Detroit
	Mar. 29, 2011	Florida
	Dec. 1, 2011	at Calgary
	Dec. 6, 2011	at Montreal
5	Dec. 13, 2011	Vancouver
	Mar. 18, 2012	at Calgary
_	Jan. 19, 2013	at Nashville
_	Mar 5 7017	Edmonton

Shootout Deciding Goal
Trevor Letowski
Jaroslav Balastik
David Vyborny
Rick Nash
Jaroslav Balastik
Jason Chimera
Rick Nash
Jaroslav Balastik
Manny Malholtra
Nikolai Zherdev
Jason Chimera
David Vyborny
Sergei Fedorov
Rick Nash
Nikolai Zherdev
Rick Nash
Kristian Huselius
Jakub Voracek
Jason Williams
Rick Nash
Kristian Huselius
Fedor Tyutin
Kristian Huselius
Jakub Voracek
Rick Nash
Kyle Wilson
Kyle Wilson
Antoine Vermette
Maksim Mayorov
Rick Nash
Rick Nash
Rick Nash

Cam Atkinson

Derek Brassard Artem Anisimov

Artem Anisimov

Matt Calvert

TOTALS	65 34	31	99	68	34	34	102	133	68	6
Goaltender	R	ound	9	Shoot	out So	core		Game	Scor	re
Dwayne Roloson	8	th			2-1			2	-1	
Manny Fernandez	3	rd			1-0			3	-2	
Rick DiPietro	1:	st			1-0			4	-3	
Curtis Sanford	2	nd			1-0			4	-3	
Miikka Kiprusoff	1:	st			2-0			2	-1	
Jussi Markkanen	8	th			4-3			2	-1	
Jean-Sebastien Giguere	3	rd			1-0			3	-2	
Chris Osgood	1:	st			1-0			5	-4	
Jamie McLennan	1	lth			4-3			5	-4	
Roberto Luongo	3	rd			2-1			3	-2	
Marty Turco	1:	st			1-0			3	-2	
Jean-Sebastien Giguere	5	th			1-0			5	-4	
Chris Osgood	6	th			3-2			2	-1	
Chris Osgood	2	nd			3-1			3	-2	
Chris Mason	1:	st			1-0			2	-1	
Ray Emery	1:	st			2-0			3	-2	
Jaroslav Halak	1:	st			2-0			4	-3	
Dan Ellis	3	rd			2-1			2	-1	
Roberto Luongo	1:	st			2-0			6	-5	
Justin Pogge	2	nd			2-1			4	-3	
Marc-Andre Fleury	3	rd			1-0			4	-3	
Nikolai Khabibulin	2	nd			1-0			4	-3	
Jean-Sebastien Giguere	1:	st			2-0			3	-2	
Nikolai Khabibulin	4	th			2-1			3	-2	
Devan Dubnyk	1:	st			2-0			3	-2	
Kari Lehtonen	3	rd			2-1			3	-2	
Jose Theodore	2	nd			3-1			4	-3	
Joey MacDonald	4	th			1-0			3	-2	
Scott Clemmensen	2	nd			1-0			_	-2	
Miikka Kiprusoff	3	rd			1-0			4	-3	
Carey Price	2	nd			1-0			3	-2	
Roberto Luongo	2	nd			3-1			2	-1	
Miikka Kiprusoff	4	th			1-0			2	-1	
Pekka Rinne	6	th			2-1				-2	
Devan Dubnyk	1:	st			2-0			4	-3	
Jimmy Howard	2	nd			2-1			3	-2	
Mike Smith	1:	st			2-0			1-	-0	
IDE / 216 / BLUEJA	CKETS.	СОМ								

Mar. 5, 2013

Mar. 10, 2013

Mar. 16, 2013

Edmonton

at Detroit

Phoenix

ALL-TIME STATISTICS

SHOOTOUT WINS continued

Date	Opponent	Shootout Deciding Goal	Goaltender	Round	Shootout Score	Game Score
Apr. 13, 2013	at Minnesota	Mark Letestu	Niklas Backstrom	1st	2-0	3-2
Oct. 5, 2013	at NY Islanders	Cam Atkinson	Evgeni Nabokov	4th	2-1	3-2
Dec. 27, 2013	at New Jersey	Cam Atkinson	Martin Brodeur	3rd	1-0	2-1
Jan. 6, 2014	at NY Rangers	Mark Letestu	Henrik Lundqvist	1st	2-0	4-3
Jan. 18, 2014	at Buffalo	Ryan Johansen	Ryan Miller	3rd	1-0	4-3
Mar. 15, 2014	at Minnesota	Ryan Johansen	Darcy Kuemper	4th	3-2	2-1
Dec. 4, 2014	at Florida	Ryan Johansen	Roberto Luongo	4th	1-0	4-3
Dec. 13, 2014	Pittsburgh	Ryan Johansen	Thomas Greiss	2nd	2-1	4-3
Dec. 16, 2014	at Detroit	Boone Jenner	Jimmy Howard	3rd	2-1	1-0
Dec. 20, 2014	Chicago	Jack Johnson	Corey Crawford	9th	2-1	3-2
Mar. 10, 2015	at Carolina	Ryan Johansen	Cam Ward	3rd	1-0	4-3
Mar. 13, 2015	Edmonton	Alexander Wennberg	Ben Scrivens	5th	1-0	5-4
Mar. 18, 2015	at Edmonton	Alexander Wennberg	Ben Scrivens	3rd	2-1	4-3
Apr. 2, 2015	NY Islanders	Mark Letestu	Jaroslav Halak	1st	2-0	4-3
Apr. 11, 2015	at NY Islanders	Cam Atkinson	Jaroslav Halak	4th	2-1	5-4
Dec. 19, 2015	Philadelphia	Brandon Dubinsky	Steve Mason	6th	2-1	3-2
Jan. 2, 2016	Washington	Ryan Johansen	Braden Holtby	3rd	2-1	5-4
Feb. 4, 2016	at Vancouver	Alexander Wennberg	Ryan Miller	3rd	1-0	2-1
Feb. 11, 2016	Anaheim	Cam Atkinson	Frederik Andersen	1st	2-0	4-3
Feb. 27, 2016	Florida	Brandon Dubinsky	Roberto Luongo	3rd	1-0	4-3
Mar. 22, 2016	Philadelphia	Boone Jenner	Steve Mason	5th	1-0	3-2
Dec. 3, 2016	at Arizona	Cam Atkinson	Mike Smith	1st	2-0	3-2
Dec. 20, 2016	Los Angeles	Sam Gagner	Peter Budaj	2nd	2-1	3-2
Oct. 30, 2017	Boston	Artemi Panarin	Tuukka Rask	2nd	2-0	4-3
Nov. 11, 2017	at Detroit	Jack Johnson	Jimmy Howard	9th	2-1	2-1
Nov. 28, 2017	Carolina	Cam Atkinson	Scott Darling	1st	2-0	3-2
Dec. 23, 2017	Philadelphia	Pierre-Luc Dubois	Brian Elliott	3rd	1-0	2-1
Jan. 7, 2018	Florida	Josh Anderson	James Reimer	7th	3-2	3-2
Jan. 18, 2018	Dallas	Artemi Panarin	Ben Bishop	2nd	1-0	2-1
Mar. 5, 2019	at New Jersey	Cam Atkinson	Cory Schneider	1st	2-0	2-1
Apr. 5, 2019	at NY Rangers	Artemi Panarin	Alexandar Georgiev	2nd	1-0	3-2

SHOOTOU	T LOSSES -	65				
Date	Opponent	Shootout Deciding Goal	Goaltender	Round	Shootout Score	Game Score
Dec. 20, 2005	at Detroit	Jason Williams	Pascal Leclaire	2nd	1-2	3-4
Jan. 7, 2006	at Colorado	Alex Tanguay	Pascal Leclaire	4th	1-2	2-3
Apr. 7, 2006	at Detroit	Tomas Holmstrom	Marc Denis	5th	0-1	5-6
Nov. 22, 2006	St. Louis	Bill Guerin	Pascal Leclaire	4th	0-1	3-4
Dec. 14, 2006	at Phoenix	Mike Comrie	Fredrik Norrena	3rd	0-1	4-5
Jan. 9, 2007	St. Louis	Lee Stempniak	Fredrik Norrena	3rd	2-3	3-4
Feb. 20, 2007	at St. Louis	Lee Stempniak	Fredrik Norrena	1st	0-2	4-5
Feb. 25, 2007	Nashville	Alexander Radulov	Ty Conklin	1st	0-1	3-4
Oct. 17, 2007	Dallas	Jussi Jokinen	Fredrik Norrena	2nd	0-1	2-3
Nov. 1, 2007	at Anaheim	Mathieu Schneider	Fredrik Norrena	2nd	0-1	1-2
Nov. 10, 2007	at Nashville	Martin Erat	Fredrik Norrena	2nd	0-1	3-4
Nov. 18, 2007	Detroit	Johan Franzen	Pascal Leclaire	5th	2-3	4-5
Dec. 3, 2007	Dallas	Niklas Hagman	Pascal Leclaire	5th	2-3	1-2
Feb. 10, 2008	Los Angeles	Patrick O'Sullivan	Pascal Leclaire	4th	1-2	2-3
Mar. 2, 2008	at Edmonton	Ales Hemsky	Pascal Leclaire	2nd	0-1	3-4
Mar. 30, 2008	at Chicago	Patrick Kane	Fredrik Norrena	1st	0-1	4-5
Nov. 1, 2008	Chicago	Jonathan Toews	Fredrik Norrena	1st	0-1	3-4
Nov. 15, 2008	at Minnesota	Marek Zidlicky	Steve Mason	2nd	0-2	2-3
Dec. 18, 2008	at Dallas	Brad Richards	Pascal Leclaire	1st	0-2	5-6
Jan. 21, 2009	at Calgary	Todd Bertuzzi	Steve Mason	3rd	0-1	4-5
Feb. 16, 2009	Dallas	James Neal	Steve Mason	2nd	0-1	2-3
Mar. 28, 2009	at St. Louis	David Perron	Steve Mason	4th	1-2	3-4
Apr. 4, 2009	at Nashville	Ville Koistinen	Steve Mason	3rd	0-1	4-5
Oct. 30, 2009	Pittsburgh	Sidney Crosby	Steve Mason	2nd	0-1	3-4
Nov. 4, 2009	San Jose	Dan Boyle	Steve Mason	2nd	0-1	2-3
Nov. 21, 2009	at Nashville	David Legwand	Steve Mason	2nd	1-2	3-4
Nov. 28, 2009	Calgary	Jamie Lundmark	Steve Mason	4th	2-3	3-4
Dec. 1, 2009	at Chicago	Brent Seabrook	Steve Mason	11th	1-2	3-4
Dec. 10, 2009	at Nashville	Steve Sullivan	Mathieu Garon	5th	2-3	3-4
Dec. 17, 2009	Phoenix	Robert Lang	Mathieu Garon	3rd	1-2	1-2
Dec. 29, 2009	at NY Islanders	Rob Schremp	Steve Mason	3rd	0-1	1-2
Feb. 14, 2010	Chicago	Troy Brouwer	Mathieu Garon	4th	1-2	4-5
Apr. 9, 2010	Detroit	Todd Bertuzzi	Steve Mason	4th	1-2	0-1
Dec. 1, 2010	Nashville	Steve Sullivan	Steve Mason	2nd	0-1	3-4
Jan. 18, 2011	at Tampa Bay	Ryan Malone	Mathieu Garon	4th	0-1	2-3
Feb. 16, 2011	Los Angeles	Jarrett Stoll	Mathieu Garon	2nd	0-1	3-4
Mar. 1, 2011	at Vancouver	Raffi Torres	Steve Mason	8th	2-3	1-2

SHOOTOUT LOSSES continued

Date	Opponent	Shootout Deciding Goal	Goaltender	Round	Shootout Score	Game Score
Mar. 7, 2011	at St. Louis	Alexander Steen	Steve Mason	4th	2-3	4-5
Mar. 15, 2011	Boston	Tyler Seguin	Steve Mason	1st	0-1	2-3
Mar. 22, 2011	at Colorado	Milan Hejduk	Steve Mason	1st	0-1	4-5
Apr. 1, 2011	Chicago	Viktor Stalberg	Mathieu Garon	3rd	0-1	3-4
Oct. 12, 2011	Colorado	Matt Duchene	Steve Mason	2nd	1-2	2-3
Nov. 17, 2011	at Boston	David Krejci	Curtis Sanford	3rd	1-2	1-2
Nov. 23, 2011	at New Jersey	Ilya Kovalchuk	Curtis Sanford	1st	0-2	1-2
Dec. 27, 2011	Calgary	Jarome Iginla	Steve Mason	1st	0-1	1-2
Jan. 21, 2012	at Detroit	Valtteri Filppula	Curtis Sanford	4th	0-1	2-3
Jan. 21, 2013	Detroit	Damien Brunner	Sergei Bobrovsky	4th	0-1	3-4
Mar. 12, 2013	Vancouver	Mason Raymond	Sergei Bobrovsky	3rd	0-1	1-2
Mar. 14, 2013	Chicago	Patrick Kane	Sergei Bobrovsky	2nd	1-2	1-2
Mar. 26, 2013	at Vancouver	Maxim Lapierre	Sergei Bobrovsky	3rd	0-1	0-1
Nov. 15, 2013	Montreal	David Desharnais	Curtis McElhinney	2nd	0-1	2-3
Mar. 13, 2014	San Jose	Joe Pavelski	Sergei Bobrovsky	2nd	0-1	3-4
Nov. 21, 2014	Boston	Alex Khokhlachev	Sergei Bobrovsky	7th	0-1	3-4
Feb. 22, 2015	at NY Rangers	Rick Nash	Curtis McElhinney	3rd	1-2	3-4
Dec. 4, 2015	Florida	Aleksander Barkov	Sergei Bobrovsky	4th	1-2	1-2
Jan. 23, 2016	at Boston	Ryan Spooner	Joonas Korpisalo	1st	0-2	2-3
Feb. 9, 2016	NY Islanders	Cal Clutterbuck	Joonas Korpisalo	4th	1-2	2-3
Feb. 23, 2016	at Detroit	Riley Sheahan	Curtis McElhinney	2nd	0-2	1-2
Nov. 26, 2016	at Florida	Aleksander Barkov	Sergei Bobrovsky	2nd	0-1	1-2
Mar. 23, 2017	at Washington	T.J. Oshie	Sergei Bobrovsky	1st	0-1	1-2
Nov. 4, 2017	at Tampa Bay	Steven Stamkos	Sergei Bobrovsky	3rd	0-1	4-5
Dec. 21, 2017	at Pittsburgh	Kris Letang	Sergei Bobrovsky	4th	1-2	2-3
Dec. 27, 2017	at Pittsburgh	Evgeni Malkin	Sergei Bobrovsky	1st	0-2	4-5
Jan. 30, 2018	Minnesota	Zach Parise	Sergei Bobrovsky	4th	1-2	2-3
Nov. 10, 2018	NY Rangers	Jimmy Vesey	Joonas Korpisalo	5th	2-3	4-5

ALL-TIME INDIVIDUAL SHOOTOUT STATISTICS

Player	Rd. 1	Rd. 2	Rd. 3	Rd. 4	Rd. 5	Rd. 6	Rd. 7	Rd. 8	Rd. 9	Rd. 10	Rd. 11	Total	S Pct.	GWG
J. Anderson								1-1				1-of-1	1.000	1
A. Anisimov	3-5	2-5	0-2									5-of-12	.417	2
C. Atkinson	9-28	2-5	1-3	3-3								15-of-39	.385	8
J. Balastik	5-8		1-1									6-of-9	.667	3
B. Berard							0-1					0-of-1	.000	0
O. Bjorkstrand	0-1	0-1	1-2	0-2	0-1							1-of-7	.143	0
D. Brassard		1-2	0-3	0-1		1-1						2-of-7	.286	1
G. Brule		0-1	0-1		0-1	0-1						0-of-4	.000	0
M. Calvert		1-4	0-2	0-3			0-1					1-of-10	.100	1
A. Carter							1-1					1-of-1	1.000	0
J. Carter	0-1		0-1									0-of-2	.000	0
J. Chimera	1-1	0-2		0-1	0-1			1-2			0-1	2-of-8	.250	2
K. Connauton						0-1						0-of-1	.000	0
D. Dorsett		0-1										0-of-1	.000	0
B. Dubinsky		1-4	1-2		0-1	1-1	0-1					3-of-9	.333	2
P. Dubois	0-1		2-2	0-1								2-of-4	.500	1
A. Duclair				0-1								0-of-1	.000	0
A. Eriksson										0-1		0-of-1	.000	0
S. Fedorov	0-1	0-2	0-2	0-1	1-2	1-1						2-of-9	.222	1
N. Filatov	0-1	1-3										1-of-4	.250	0
N. Foligno			0-3	0-1	0-1			0-1				0-of-6	.000	0
A. Foote			0-1									0-of-1	.000	0
D. Fritsche						0-1						0-of-1	.000	0
S. Gagner	0-1	2-3										2-of-4	.500	1
C. Glencross				1-1								1-of-1	1.000	0
R. Hainsey	0-1											0-of-1	.000	0
M. Hannikainen							0-1					0-of-1	.000	0
M. Hartigan			1-2									1-of-2	.500	0
J. Hrdina				0-1		0-1						0-of-2	.000	0
K. Huselius	4-14	0-1	3-8									7-of-23	.304	3
B. Jenner			1-2	0-3	1-1		0-1					2-of-7	.286	2
R. Johansen	1-5	5-14	3-6	2-3	0-1							11-of-29	.379	6
J. Johnson			0-3	0-1		1-1			2-2			3-of-7	.429	2
J. Jokinen	0-1		0-1							•••	•••	0-of-2	.000	0
Z. Konopka		0-1										0-of-1	.000	0
T. Kubalik		0-1										0-of-1	.000	0
M. Letestu	5-13	3-6	2-3									10-of-22	.455	3
T. Letowski	0-1			0-1			1-1	1-1				2-of-4	.500	1
	٠.	•••	•••	٠.	•••	•••			•••	•••	•••	20.7	.500	•

ALL-TIME STATISTICS

1-2 319-of-457

ALL-TIME INDIVIDUAL SHOOTOUT STATISTICS continued														
Player	Rd. 1	Rd. 2	Rd. 3	Rd. 4	Rd. 5	Rd. 6	Rd. 7	Rd. 8	Rd. 9	Rd. 10	Rd. 11	Total	S Pct.	GWG
J. Lindstrom	0-1											0-of-1	.000	0
D. MacKenzie							0-1					0-of-1	.000	0
M. Malhotra				0-1							1-1	1-of-2	.500	1
M. Mayorov	0-1	1-1										1-of-2	.500	1
S. Milano			0-1		0-1							0-of-2	.000	0
F. Modin	0-1	0-1	0-1									0-of-3	.000	0
J. Morin					1-1							1-of-1	1.000	0
R. Nash	8-20	13-33	4-13	1-1				•••				26-of-67	.388	9
J. Novotny	0-1	0-1	0-1									0-of-3	.000	0
S. Pahlsson								•••	0-1			0-of-1	.000	0
A. Panarin	1-1	7-12	•••	•••		•••						8-of-13	.615	3
M. Peca	1-2	0-1	0-1	•••	•••			•••	•••			1-of-4	.250	0
A. Picard			0-1									0-of-1	.000	0
G. Platt		0-1										0-of-1	.000	0
V. Prospal		0-1										0-of-1	.000	0
K. Russell										0-1		0-of-1	.000	0
B. Saad					0-1							0-of-1	.000	Ö
A. Stralman		0-1		 0-1								0-of-2	.000	0
A. Svitov	•••				•••	•••	•••	•••	0-1		•••	0-of-1	.000	0
R. Torres	•••		•••					0-1			•••	0-of-1	.000	0
F. Tyutin	•••	2-4	 1-4	1-1		0-2			•••	•••	•••	4-of-11	.364	1
R. Umberger	0-1			0-1	•••		0-1	0-1	•••	•••	•••	0-of-4	.000	0
S. Upshall		0-1	0-1		•••	•••			•••	•••	•••	0-01-4 0-of-2	.000	0
A. Vermette	0-1		0-1	 1-5	 1-3	•••	•••	•••	•••	•••	•••	2-of-11	.182	1
J. Voracek	0-1	0-1	2-8	1-3 1-1		•••	•••	•••	•••	•••	•••	3-of-12	.250	2
D. Vyborny	0-2 4-8	0-1	0-4	1-1	 1-3	•••	•••	•••	•••	•••	•••	6-of-19	.316	2
A. Wennberg	4-6 0-1	0-3 1-4	4-10	0-1	1-3	 0-2	•••	0-1	•••	•••	•••	6-of-20	.300	3
Z. Wernberg			4-10 0-1				•••		•••	•••	•••	0-01-20 0-of-1	.000	0
	 2.5	0-1	0-1 0-1	•••	•••	•••	•••	•••	•••	•••	•••			1
J. Williams K. Wilson	2-5	0-1 1-4	1-1	•••	•••	•••	•••	•••	•••	•••	•••	2-of-7	.286 .400	2
	•••				•••	•••	•••	•••	•••	•••	•••	2-of-5		0
J. Wisniewski	•••	•••	1-2	0-1	0.1	•••	•••	•••	•••	•••	•••	1-of-3	.333	0
T. Wright N. Zherdev	 2-5	 3-7	 2-4	1.2	0-1	•••	•••	•••	•••	•••	•••	0-of-1 8-of-19	.000	2
N. Znerdev Total	46-133	3-7 45-133	2-4 31-105	1-3 12-42		 4-11	 2-9	3-8	2-4	0-2	 1-2	8-01-19 153-of-470	.421 .326	68
lotai	40-133	45-155	31-103	12-42	6-20	4-11	2-9	3-0	2-4	0-2	1-2	155-01-470	.320	00
Goaltender	Rd. 1	Rd. 2	Rd. 3	Rd. 4	Rd. 5	Rd. 6	Rd. 7	Rd. 8	Rd. 9	Rd. 10	Rd. 11	Total	SV Pct.	RECORD
S. Bobrovsky	27-36	28-36	19-24	10-14	6-7	4-5	3-4	3-3	2-2			102-of-131	.779	23-13
T. Conklin	1-2	1-2	1-1									3-of-5	.600	1-1
M. Denis	3-4	4-4	3-3	1-2	1-2	1-1	0-1	1-1	•••			14-of-18	.778	3-1
A. Forsberg	0-1	1-1	1-1									2-of-3	.667	1-0
M. Garon	8-9	5-9	4-7	1-4	0-1							18-of-30	.600	3-6
J. Korpisalo	6-9	8-9	5-7	2-3	1-2	1-1						23-of-31	.742	6-3
P. Leclaire	11-16	13-16	9-12	1-6	0-3	1-1	 0-1	 1-1	 1-1	 1-1	 1-1	39-of-59	.661	8-8
S. Mason	23-31	16-31	14-19	4-8	1-2	2-2	2-2	1-2	1-1	1-1	0-1	65-of-100	.650	12-19
C. McElhinney	6-8	4-8	4-6	1-1								15-of-23	.652	5-3
F. Norrena	6-11	6-11	5-7	1-2	2-2	1-1						21-of-34	.618	3-8
M. Prusek	1-1	0-1	1-1	1-1	1-1	1-1	1-1	1-1				7-of-8	.875	1-0
C. Sanford	4-5	3-5	3-4	0-1					•••	•••	•••	10-of-15	.667	2-3
C. Jamoru	7-3	J-J	J-4	0.1								10 01-13	.007	2.5

68-65

.698

96-133

Total

89-133

69-92

22-42

12-20

11-12

6-9

RFCORI) DV C	MALCI	
RELUKI	JOIL)	

Year	Central	Pacific	Northwest	Vs. West	Northeast	Atlantic	Southeast / METRO*	Vs. East
2000-01	6-10-2-2	8-9-1-2	5-12-1-1	19-31-4-5	3-0-3-0	1-4-2-1	5-4-0-0	9-8-5-1
2001-02	5-9-3-3	6-14-0-0	4-14-1-1	15-37-4-4	2-5-1-0	4-0-3-1	1-5-0-0	7-10-4-1
2002-03	5-13-2-0	7-11-1-1	8-8-3-1	20-32-6-2	3-3-0-0	5-3-0-0	1-4-2-1	9-10-2-1
2003-04	9-13-0-2	5-10-4-1	6-11-2-1	20-34-6-4	0-4-1-0	2-2-1-0	3-5-0-0	5-11-2-0
2005-06	14-15-3	8-12-0	8-11-1	30-38-4	0-0-0	4-1-0	1-4-0	5-5-0
2006-07	11-17-4	10-9-1	8-10-2	29-36-7	3-2-0	1-4-0	0-0-0	4-6-0
2007-08	11-18-3	9-5-6	8-10-2	28-33-11	3-2-0	0-0-0	3-1-1	6-3-1
2008-09	10-10-4	6-12-2	12-6-2	28-28-8	5-0-0	3-3-1	5-0-1	13-3-2
2009-10	7-9-8	9-9-2	8-10-2	24-28-12	2-3-0	0-3-3	6-1-0	8-7-3
2010-11	8-11-5	8-11-1	7-9-4	23-31-10	3-2-1	4-2-0	4-0-2	11-4-3
2011-12	5-17-2	9-11-0	9-9-2	23-37-4	2-4-1	1-2-2	3-3-0	6-9-3
2012-13	9-6-3	8-6-1	7-5-3	24-17-7			•••	
2013-14	6-6-2	7-5-2		13-11-4		14-8-2	16-13-1*	30-21-3
2014-15	8-6-0	8-6-0		16-12-0		11-12-1	15-11-4*	26-23-5
2015-16	6-8-0	8-5-1		14-13-1		9-11-4	11-16-3*	20-27-7
2016-17	8-4-2	9-4-1		17-8-3		15-7-2	18-9-3*	33-16-5
2017-18	7-6-1	8-7-1		15-13-2	•••	16-7-1	14-10-4*	30-17-5
2018-19	9-5-0	7-7-2	•••	16-12-2		13-10-1	18-9-1 *	31-19-2
Total	144-183-51	140-153-30	90-115-29	374-451-110	26-25-7	103-79-25	124-95-23	253-199-55

RECORD BY MONTH

	- 1 - 1						
Year	October	November	December	January	February	March	April
2000-01	3-8-0-1	4-8-1-0	5-6-3-1	5-4-0-2	3-5-3-2	5-6-2-0	3-2-0-0
2001-02	1-7-4-0	6-6-1-1	3-9-1-0	4-9-1-0	1-3-1-2	5-8-0-2	2-5-0-0
2002-03	3-5-1-0	6-6-1-2	4-8-1-0	7-6-2-0	3-7-1-0	5-8-1-1	1-2-1-0
2003-04	3-6-0-1	4-6-3-0	2-9-1-2	6-6-3-0	4-7-1-1	5-10-0-0	1-1-0-0
2005-06	4-8-0	3-10-0	5-8-1	8-4-1	3-3-0	7-7-1	5-3-1
2006-07	3-5-1	3-10-1	9-5-2	6-6-1	3-7-2	8-6-0	1-3-0
2007-08	7-3-1	4-7-3	7-5-2	7-7-0	5-5-3	4-6-3	0-3-0
2008-09	4-6-0	6-4-3	7-6-1	7-5-1	7-4-1	9-4-2	1-2-2
2009-10	6-5-1	7-4-3	2-9-5	7-8-0	3-2-1	7-4-3	0-3-2
2010-11	6-4-0	8-4-0	6-7-3	3-6-2	8-3-1	3-7-6	0-4-1
2011-12	2-9-1	4-6-2	4-8-2	3-8-1	5-7-1	9-7-0	2-1-0
2012-13	0-0-0	0-0-0	0-0-0	2-5-1	3-7-2	10-2-4	9-3-0
2013-14	5-6-0	5-8-3	7-5-1	10-4-0	2-2-1	9-5-1	5-2-1
2014-15	4-6-0	2-9-2	10-1-1	5-8-0	5-7-1	11-4-0	5-0-1
2015-16	2-10-0	8-5-0	4-7-3	5-5-2	7-3-3	4-9-0	4-1-0
2016-17	3-3-1	9-2-3	14-0-0	7-7-0	6-4-2	10-4-2	1-4-0
2017-18	8-4-0	8-4-1	6-7-2	5-4-1	5-7-1	12-3-1	1-1-1
2018-19	6-5-0	9-3-2	8-5-1	5-6-0	8-5-0	9-6-1	2-1-0
Total	70-100-12	96-102-32	103-105-33	102-108-18	81-88-30	132-106-30	43-41-10

RECORD BY DAY OF THE WEEK

Year	Monday	Tuesday	Wednesday	Thursday	Friday	Saturday	Sunday
2000-01	2-4-0-0	4-2-1-1	4-8-3-3	4-4-2-0	5-5-0-0	5-10-2-1	4-6-1-1
2001-02	3-8-2-0	2-6-1-0	2-7-0-1	2-8-1-3	7-3-1-0	4-12-2-1	2-3-1-0
2002-03	1-8-1-0	2-7-1-1	4-4-2-0	9-5-0-0	3-6-2-0	8-9-2-1	2-3-0-1
2003-04	2-4-1-0	2-5-2-1	3-9-1-0	3-10-0-1	6-4-0-1	7-12-1-1	2-1-3-0
2005-06	3-2-1	3-5-1	7-7-0	4-5-0	7-11-1	7-8-1	4-5-0
2006-07	2-2-0	7-4-2	2-6-1	4-4-1	8-10-2	7-12-0	3-4-1
2007-08	1-2-2	4-6-1	7-6-1	6-4-1	7-4-2	6-9-1	3-5-4
2008-09	2-1-2	7-7-1	6-2-1	6-2-1	9-5-0	10-9-4	1-5-1
2009-10	6-4-1	4-8-3	2-4-1	7-7-3	3-1-2	7-10-4	3-1-1
2010-11	4-0-2	5-5-4	5-1-4	3-6-1	7-10-1	9-6-1	1-7-0
2011-12	1-4-0	8-9-1	1-2-2	5-8-2	5-4-0	7-12-1	2-7-1
2012-13	3-1-1	3-2-3	1-1-0	4-4-2	3-2-1	6-4-0	4-3-0
2013-14	6-3-0	8-6-2	2-1-0	7-5-3	6-8-1	11-6-1	3-3-0
2014-15	2-2-1	8-9-0	3-2-0	8-2-1	8-5-2	12-12-0	1-3-1
2015-16	2-6-0	7-8-4	3-1-0	5-7-0	6-7-1	11-7-3	0-4-0
2016-17	2-1-1	12-3-2	2-2-0	5-8-2	11-1-1	10-7-2	8-2-0
2017-18	6-3-0	11-5-1	3-1-1	8-5-2	8-6-1	7-8-2	2-2-0
2018-19	4-3-0	8-10-0	0-0-0	15-4-0	5-4-0	11-9-3	4-1-1
TOTAL	52-58-15	105-107-33	57-64-21	105-98-26	114-96-19	145-162-34	49-65-17

RECORD BY SEASON

14-4-1

12-0-2

17-1-0

12-2-0

10-1-2

25-2-0

22-2-1

14-0-1

274-28-26

10-2-2

7-4-1

17-3-1

16-1-0

13-4-1

16-0-5

12-3-0

16-2-1

196-54-31 470-82-57

2011-12

2012-13

2013-14

2014-15

2015-16

2016-17

2017-18

2018-19

Total

* Includes SO Goals

	HOME			R	OAD			OVERA	LL		
Year	1st Game	2nd Game	Total	1	st Game	2nd Game	Total	1st Gar	ne 2	2nd Game	Total
2000-01	3-1-0-1	0-3-1-2	3-4-1-3		3-9-1-2	2-10-2-0	5-19-3-2	6-10-1-	-3	2-13-3-2	8-23-4-5
2001-02	1-2-0-0	0-1-0-2	1-3-0-2		5-5-0-0	3-7-0-0	8-12-0-0	6-7-0-	0	3-8-0-2	9-15-0-2
2002-03	2-1-0-0	2-2-0-0	4-3-0-0		2-8-2-0	5-5-0-1	7-13-2-1	4-9-2-	0	7-7-0-1	11-16-2-1
2003-04	3-2-1-1	3-3-0-0	6-5-1-1		4-6-1-0	2-9-1-0	6-15-2-0	7-8-2-	1	5-12-1-0	12-20-3-1
2005-06	7-2-0	2-3-0	9-5-0		4-3-3	6-8-0	10-11-3	11-5-3		8-11-0	19-16-3
2006-07	4-5-1	4-2-1	8-7-2		6-5-0	3-10-1	9-15-1	10-10-		7-12-2	17-22-3
2007-08	4-0-0	3-1-0	7-1-0		3-5-0	1-4-3	4-9-3	7-5-0		4-5-3	11-10-3
2008-09	8-1-0	4-3-1	12-4-1		4-5-2	3-6-3	7-11-5	12-6-2		7-9-4	19-15-6
2009-10	5-1-2	0-0-0	5-1-2		2-2-0	4-4-4	6-6-4	7-3-2		4-4-4	11-7-6
2010-11	1-4-0	3-4-1	4-8-1		5-5-3	6-3-1	11-8-4	6-9-3		9-7-2	15-16-5
2011-12	2-4-0	1-3-1	3-7-1		3-7-0	2-8-1	5-15-1	5-11-0		3-11-2	8-22-2
2012-13	4-1-0	1-0-0	5-1-0		2-4-0	3-7-0	5-11-0	6-5-0		4-7-0	10-12-0
2013-14	4-3-0	3-4-1	7-7-1		3-5-2	7-2-0	10-7-2	7-8-2		10-6-1	17-14-3
2014-15	4-4-1	2-3-0	6-7-1		6-3-1	6-7-1	12-10-2	10-7-2		8-10-1	18-17-3
2015-16	4-3-1	3-1-1	7-4-2		5-5-0	4-8-1	9-13-1	9-8-1		7-9-2	16-17-3
2016-17	7-2-0	3-1-1	10-3-1		5-3-2	7-4-3	12-7-5	12-5-2		10-5-4	22-10-6
2017-18	7-2-0	4-2-0	11-6-0		3-5-0	4-6-1	7-11-1	10-7-0		8-8-1	18-15-1
2018-19	2-3-0	3-3-1	5-6-1		8-3-0	4-3-2	12-6-2	10-6-0		7-6-3	17-12-3
Total	72-41-8	41-39-13	113-80-21	7	3-88-19	72-111-25	145-199-44	145-129	-27 1	13-150-38	258-279-65
RECO	RD WH	EN									
	1 GOAL OR			SCORIN	G 3 GOALS	•		ALLOWING	G 1 GOAI	L OR LESS*	
Year	Home	Road	Total	Year	Home	Road	Total	Year	Home	Road	Total
2000-01	0-8-1-1	0-15-1-0	0-23-2-1	2000-01	8-4-2-0	2-2-0-0	10-6-2-0	2000-01	10-0-1-0	0 4-0-1-0	14-0-2-0
2001-02	0-10-0-2	0-20-0-0	0-30-0-2	2001-02	6-2-2-1	4-3-1-1	10-5-3-2	2001-02	6-0-0-2	5-1-0-0	11-1-0-2
2002-03	1-7-0-0	0-9-1-0	1-16-1-0	2002-03	5-1-1-1	1-2-1-0	6-3-2-1	2002-03	12-1-0-0	3-0-1-0	15-1-1-0
2003-04	0-7-1-1	0-13-1-1	0-20-2-2	2003-04	6-4-1-0	3-5-1-1	9-9-2-1	2003-04	9-2-1-0	4-2-1-0	13-4-2-0
2005-06	1-9-0	0-9-0	1-18-0	2005-06	4-2-0	5-6-1	9-8-1	2005-06	7-0-0	3-1-0	10-1-0
2006-07	0-9-0	0-15-0	0-24-0	2006-07	7-2-3	5-2-1	12-4-4	2006-07	8-0-0	6-3-0	14-3-0
2007-08	0-9-2	1-15-2	1-24-4	2007-08	6-1-2	4-1-2	10-2-4	2007-08	12-0-0	7-1-0	19-1-0
2008-09	1-4-1	1-10-1	2-14-2	2008-09	9-2-1	2-4-2	11-6-3	2008-09	11-0-1	9-0-0	20-0-1
2009-10	1-5-3	0-9-3	1-14-6	2009-10	7-3-4	3-7-3	10-10-7	2009-10	10-0-1	2-0-1	12-0-2
2010-11	0-7-0	0-9-1	0-16-1	2010-11	9-2-4	9-2-1	18-4-5	2010-11	9-0-0	5-0-0	14-0-0
2011-12	0-9-1	1-8-2	1-17-3	2011-12	4-4-1	3-3-0	7-7-1	2011-12	11-0-0	5-0-0	16-0-0
2012-13	1-3-2	0-7-1	1-10-3	2012-13	2-0-2	7-1-1	9-1-3	2012-13	10-0-0		12-1-1
2013-14	1-7-0	1-7-1	2-14-1	2013-14	3-4-2	5-2-1	8-6-3	2013-14	9-0-0	11-0-0	20-0-0
2014-15	0-8-0	1-5-0	1-13-0	2014-15	5-2-1	8-3-2	13-5-3	2014-15	5-0-0	8-0-0	13-0-0
2015-16	0-5-2	0-13-1	0-18-3	2015-16	3-5-1	3-1-0	6-6-1	2015-16	5-0-0	10-0-0	15-0-0
2016-17	2-4-0	0-4-5	2-8-5	2016-17	7-2-0	10-4-1	17-6-1	2016-17	17-0-0	8-0-1	25-0-1
2017-18	2-7-1	0-7-0	2-14-1	2017-18	5-0-0	2-5-0	7-7-0	2017-18	14-0-0		22-0-0
2018-19	1-8-1	0-6-1	1-14-2	2018-19	2-1-0	4-1-0	6-2-0	2018-19	10-0-0		20-0-0
Total	11-126-19	5-181-22	16-307-41	Total	98-41-29	80-54-20	178-95-49	Total	175-3-0	5 110-9-6	5 285-12-12
SCORING	2 GOALS OF	R LESS*		SCORIN	G 4 GOALS	OR MORE*		ALLOWING	G 2 GOAI	LS OR LESS*	
Year	Home	Road	Total	Year	Home	Road	Total	Year	Home	Road	Total
2000-01	4-11-2-3	2-22-5-2	6-33-7-5	2000-01	7-0-0-0	5-0-0-1	12-0-0-1	2000-01	17-2-2-1	7-3-5-0	24-5-7-1
2001-02	2-15-3-3	2-26-2-0	4-41-5-3	2001-02	6-1-0-0	2-0-0-0	8-1-0-0	2001-02	10-1-3-2		
2002-03	4-12-2-1	3-21-2-1	7-33-4-2	2002-03	11-1-2-0	5-5-0-0	16-6-2-0	2002-03	17-2-2-0		
2003-04	5-13-2-2	1-22-3-1	6-35-5-3	2003-04	6-1-1-0	4-0-0-0	10-1-1-0	2003-04	14-4-2-		
2005-06	2-15-0	2-18-2	4-33-2	2005-06	17-1-0	5-1-1	22-2-1	2005-06	12-1-0		21-4-0
2006-07	3-13-1	1-21-0	4-34-1	2006-07	8-4-0	9-0-2	17-4-2	2006-07	14-0-0		
2007-08	4-13-4	2-21-2	6-34-6	2007-08	10-0-1	8-0-1	18-0-2	2007-08	16-2-2		26-6-4
2008-09	5-11-2	4-14-2	9-25-4	2008-09	11-0-0	10-0-3	21-0-3	2008-09	17-1-1	11-2-1	28-3-2
2009-10	6-8-4	1-14-3	7-22-7	2009-10	7-1-1	8-2-0	15-3-1	2009-10	18-0-3		26-4-6
2010-11	2-15-1	1-13-4	3-28-5	2010-11	6-2-0	7-1-3	13-3-3	2010-11	13-3-0	12-0-1	25-3-1

RECORD IN BACK-TO-BACK GAMES

2011-12

2012-13

2013-14

2014-15

2015-16

2016-17

2017-18

2018-19

Total

3-17-2

5-5-2

1-11-2

2-17-0

2-12-5

9-8-1

7-11-2

2-14-1

3-19-4

0-10-1

7-14-2

2-12-1

4-21-2

0-8-6

6-12-1

4-13-2

68-221-45 43-301-48 111-522-93

6-36-6

5-15-3

8-25-4

4-29-1

6-33-7

9-16-7

13-23-3

6-27-3

2011-12

2012-13

2013-14

2014-15

2015-16

2016-17

2017-18

2018-19

Total

10-0-0

7-0-1

18-0-0

12-1-1

13-0-0

12-2-0

14-1-1

18-2-1

193-17-9

24-6-3

19-4-3

34-4-1 28-3-0

23-5-3

41-2-5

34-5-1

30-2-2

6-3-0

3-1-0

9-1-0

13-0-0

9-1-0

12-0-0

11-1-3

17-0-0

145-16-14

16-3-0

10-1-1

27-1-0

25-1-1

22-1-0

24-2-0

25-2-4

35-2-1

338-33-23

	ORD WH			ALLOWIN	NG 1ST GOAL			TDAII INA	G AFTER 1ST		* Includes SO Goals
			Total				Total				T. 4.1
Year	Home	Road	Total	Year	Home	Road	Total	Year	Home	Road	Total
2000-01	1-3-2-2	0-8-0-2	1-11-2-4	2000-01	6-8-3-1	3-17-1-0	9-25-4-1	2000-01	2-7-3-0	2-14-0-1	4-21-3-1
2001-02	2-6-2-1	0-6-1-0	2-12-3-1	2001-02	5-12-0-2	0-24-1-1	5-36-1-3	2001-02	2-13-0-0	0-17-1-0	2-30-1-0
2002-03	2-4-1-1	0-6-1-1	2-10-2-2	2002-03	8-11-3-2	4-19-1-0	12-30-4-2	2002-03	4-9-2-2	0-17-0-0	4-26-2-2
2003-04	2-3-1-1	1-6-1-0	3-9-2-1	2003-04	5-11-1-1	5-18-3-1	10-29-4-2	2003-04	3-8-1-1	4-12-1-0	7-20-2-1
2005-06	7-5-0	1-6-2	8-11-2	2005-06	10-12-0	6-17-3	16-29-3	2005-06	5-7-0	4-11-2	9-18-2
2006-07	2-6-1	2-6-0	4-12-1	2006-07	4-16-2	6-21-0	10-37-2	2006-07	2-11-1	1-17-0	3-28-1
2007-08	2-2-2	3-11-0	5-13-2	2007-08	5-11-2	4-19-4	9-30-6	2007-08	1-8-1	3-12-1	4-20-2
2008-09	6-4-1	3-7-1	9-11-2	2008-09	8-8-3	5-14-3	13-22-6	2008-09	2-7-1	3-6-1	5-13-2
2009-10	2-4-1	2-3-0	4-7-1	2009-10	7-9-4	5-14-4	12-23-8	2009-10	3-6-2	2-12-3	5-18-5
2010-11	4-5-1	4-3-3	8-8-4	2010-11	5-14-3	7-12-5	12-26-8	2010-11	3-11-2	5-11-4	8-22-6
2011-12	3-5-1	2-2-2	5-7-3	2011-12	3-13-1	3-20-2	6-33-3	2011-12	1-8-1	2-14-1	3-22-2
2012-13	2-3-0	2-3-0	4-6-0	2012-13	6-3-4	5-8-1	11-11-5	2012-13	0-2-1	4-7-0	4-9-1
2013-14	4-6-2	4-4-1	8-10-3	2013-14	4-10-1	5-12-0	9-22-1	2013-14	2-5-0	1-9-0	3-14-0
2014-15	6-2-0	5-5-1	11-7-1	2014-15	6-16-1	9-10-3	15-26-4	2014-15	5-12-1	2-9-1	7-21-2
2015-16	6-4-3	1-4-1	7-8-4	2015-16	7-11-4	5-19-1	12-30-5	2015-16	4-10-2	2-12-0	6-22-2
2016-17	2-4-1	4-3-1	6-7-2	2016-17	7-8-0	8-6-3	15-14-3	2016-17	1-6-0	4-6-2	5-12-2
2017-18	1-4-1	5-2-1	6-6-2	2017-18	8-8-1	7-12-0	15-20-1	2017-18	4-5-0	2-9-0	6-14-0
2017-10	5-3-0	6-3-1	11-6-1	2018-19	10-15-1	4-9-1	14-24-2	2018-19	5-12-0	3-10-0	8-22-0
Total	59-73-25	45-88-20	104-161-45	Total	215-197-40	91-282-38	206-467-79	Total	49-147-21	44-205-18	93-352-39
ALLOWII	NG 4 GOALS	OR MORE*		LEADING	AFTER 1ST F	PERIOD		LEADING	AFTER 2ND	PERIOD	
Year	Home	Road	Total	Year	Home	Road	Total	Year	Home	Road	Total
2000-01	1-10-0-0	2-13-0-1	3-23-0-1	2000-01	11-1-0-2	6-3-2-2	17-4-2-4	2000-01	15-2-1-0	7-0-2-1	22-2-3-1
2001-02	2-11-0-1	0-15-0-1	2-26-0-2	2001-02	6-3-3-0	5-0-0-1	11-3-3-1	2001-02	10-0-1-2	7-0-2-0	17-0-3-2
2001-02	1-8-2-1	1-21-0-0	2-29-2-1	2002-03	11-1-2-0	3-6-1-1	14-7-3-1	2002-03	16-1-3-1	7-0-2-0 7-1-2-1	23-2-5-2
2002-03	1-11-1-0	1-21-0-0	2-29-2-1	2003-04	8-1-2-0	1-1-0-0	9-2-2-0	2002-03	15-2-2-0	4-1-0-1	19-3-2-1
2005-04	4-12-0		6-28-2	2005-04	8-3-0		9-2-2-0 12-7-1	2005-04	8-1-0	7-1-0-1	15-2-0
		2-16-2				4-4-1					
2006-07	2-13-3	3-11-3	5-24-6	2006-07	10-0-1	6-1-2	16-1-3	2006-07	13-0-2	8-1-2	21-1-4
2007-08	2-10-3	1-7-3	3-17-6	2007-08	13-2-3	8-0-1	21-2-4	2007-08	14-1-1	10-2-0	24-3-1
2008-09	2-8-1	2-9-5	4-17-6	2008-09	12-3-0	8-3-2	20-6-2	2008-09	12-2-0	9-1-0	21-3-0
2009-10	0-8-5	2-16-3	2-24-8	2009-10	9-3-4	4-5-2	13-8-6	2009-10	13-3-4	11-4-0	24-7-4
2010-11	0-11-4	1-13-4	1-24-8	2010-11	10-2-1	7-2-0	17-4-1	2010-11	11-1-1	8-1-1	19-2-2
2011-12	0-12-1	0-21-0	0-33-1	2011-12	13-2-1	5-1-0	18-3-1	2011-12	15-3-2	8-3-0	23-6-2
2012-13	0-2-3	1-5-1	1-7-4	2012-13	5-1-1	3-1-0	8-2-1	2012-13	9-0-0	4-0-0	13-0-0
2013-14	1-8-2	0-10-1	1-18-3	2013-14	14-2-2	8-3-1	22-5-3	2013-14	13-0-3	16-2-1	29-2-4
2014-15	1-16-2	2-9-2	3-25-4	2014-15	10-2-1	12-2-0	22-4-1	2014-15	10-1-1	10-1-1	20-2-2
2015-16	2-12-1	2-15-0	4-27-1	2015-16	9-2-1	8-4-1	17-6-2	2015-16	10-2-2	12-0-0	22-2-2
2016-17	1-6-0	2-9-1	3-15-1	2016-17	15-3-1	13-5-0	28-8-1	2016-17	19-1-0	14-0-3	33-1-3
2017-18	3-6-1	2-13-3	5-19-4	2017-18	13-3-1	9-1-2	22-4-3	2017-18	18-0-1	12-3-2	30-3-3
2018-19	3-14-1	3-9-0	6-23-1	2018-19	12-2-0	17-2-0	29-4-0	2018-19	17-1-0	15-1-0	32-2-0
Total	26-178-32	27-229-31	53-407-63	Total	189-36-26	127-44-19	316-80-45	Total	238-21-27	169-22-19	407-43-46
SCORING	S 1ST GOAL			TIED AFT	ER 1ST PERIO	DD		TIED AFT	ER 2ND PERI	OD	
Year	Home	Road	Total	Year	Home	Road	Total	Year	Home	Road	Total
2000-01	13-7-1-2	6-7-4-3	19-14-5-5	2000-01	6-7-1-1	1-7-3-0	7-14-4-1	2000-01	3-1-1-2	2-6-3-1	5-7-4-3
2001-02	9-6-5-2	8-5-2-0	17-11-7-2	2001-02	6-2-2-4	3-12-2-0	9-14-4-4	2001-02	4-2-3-2	1-3-0-1	5-5-3-3
2002-03	12-3-2-0	5-9-2-1	17-12-4-1	2002-03	5-4-1-0	6-5-2-0	11-9-3-0	2002-03	3-4-0-1	1-4-1-0	4-8-1-1
2003-04	12-7-3-1	3-9-1-1	15-16-4-2	2003-04	6-9-1-1	3-14-3-2	9-23-4-3	2003-04	2-4-1-1	1-7-4-1	3-11-5-2
2005-06	13-6-0	6-8-1	19-14-1	2005-06	10-8-0	4-10-1	14-18-1	2005-06	9-6-0	2-1-1	11-7-1
2006-07	14-3-2	9-2-3	23-5-5	2006-07	6-8-2	8-5-1	14-13-3	2006-07	0-3-1	6-2-1	6-5-2
2007-08	15-3-5	10-3-1	25-6-6	2007-08	6-4-3	3-10-3	9-14-6	2007-08	4-2-4	1-4-3	5-6-7
2008-09	17-5-0	11-4-4	28-9-4	2008-09	11-3-2	5-9-4	16-12-6	2008-09	13-0-2	3-3-4	16-3-6
2009-10	13-3-5	7-9-2	20-12-7	2009-10	8-3-3	6-6-1	14-9-4	2009-10	4-0-2	0-3-4	4-3-6
2010-11	12-5-2	10-4-3	22-9-5	2010-11	4-6-2	5-3-4	9-9-6	2010-11	5-4-3	7-0-3	12-4-6
2011-12	14-8-2	9-5-2	23-13-4	2011-12	3-11-1	5-10-3	8-21-4	2011-12	2-5-1	2-4-2	4-9-3
2012-13	8-2-1	5-4-1	13-6-2	2012-13	9-2-3	3-4-2	12-6-5	2012-13	3-0-3	5-3-1	8-3-4
2012-13	18-5-3	16-5-3	34-10-6	2013-14	6-8-2	12-5-2	18-13-4	2012-13	8-7-1	4-0-2	12-7-3
2013-14	13-4-1	14-5-0	27-9-1	2014-15	4-6-0	9-4-2	13-10-2	2013-14	7-2-1	11-3-1	18-5-2
2014-13	11-6-2	11-4-1	22-10-3	2015-16	5-5-3	6-7-1	11-12-4	2014-13	4-4-2	2-4-2	6-8-4
2013-10	21-4-1	14-6-4	35-10-5	2016-17	12-3-0	5-1-5	17-4-5	2015-10	8-3-0	5-2-2	13-5-2
2010-17	18-4-2	12-6-4	30-10-6	2017-18	9-4-2	8-8-2	17-4-5 17-12-4	2017-18	6-3-0 6-2-1	3-2-2 4-1-0	13-3-2 10-3-1
2017-18	10-4-2	21-5-1	33-7-2	2018-19	5-3-2	6-6-2 5-2-2	10-5-4	2017-18	5-3-2	8-3-1	13-6-3
Total	245-85-45	177-100-44	422-103-8/	Total	121-90-30	97-122-45	218-218-91	Total	90-52-34	65-53-38	155-105-72

RECORD BY SEASON

RECC	ORD WH	EN										
TRAILIN	G AFTER 2ND	PERIOD		KILLING	ALL SHORTH	ANDED ATTE	EMPTS	SHOTS O	N GOAL ARE	TIED		
Year	Home	Road	Total	Year	Home	Road	Total	Year	Home	Road	Tot	tal
2000-01	1-12-2-1	0-18-0-1	1-30-2-2	2000-01	12-6-1-2	5-5-3-0	17-11-4-2	2000-01	1-0-0-0	0-1-0-0	1-1-	0-0
2001-02	0-16-1-0	0-26-1-0	0-42-2-0	2001-02	10-9-3-3	6-16-1-1	16-25-4-4	2001-02	1-0-0-0	0-1-0-0	1-1-	0-0
2002-03	1-9-2-0	1-23-0-0	2-32-2-0	2002-03	14-4-1-0	5-13-1-1	19-17-2-1	2002-03	1-1-2-0	0-1-0-0	1-2-	2-0
2003-04	0-12-1-1	3-19-0-0	3-31-1-1	2003-04	13-9-2-1	7-10-3-1	20-19-5-2	2003-04	0-1-1-0	0-2-0-0	0-3-	1-0
2005-06	6-11-0	3-23-3	9-34-3	2005-06	10-6-0	4-4-1	14-10-1	2005-06	1-0-0	0-0-0	1-0	-0
2006-07	5-16-1	1-20-0	6-36-1	2006-07	7-4-1	6-10-0	13-14-1	2006-07	1-2-0	1-1-0	2-3	-0
2007-08	2-11-2	3-16-2	5-27-4	2007-08	13-4-3	8-9-1	21-13-4	2007-08	1-0-0	0-2-0	1-2	-0
2008-09	0-11-1	4-14-3	4-25-4	2008-09	12-4-2	9-6-2	21-10-4	2008-09	1-1-0	0-0-0	1-1	-0
2009-10	3-9-3	1-16-2	4-25-5	2009-10	14-3-5	8-8-3	22-11-8	2009-10	2-1-2	1-1-0	3-2	2-2
2010-11	1-14-1	2-15-4	3-29-5	2010-11	13-6-4	8-3-4	21-9-8	2010-11	1-1-0	0-0-1	1-1	-1
2011-12	0-13-0	2-18-2	2-31-2	2011-12	14-8-1	8-5-3	22-13-4	2011-12	1-2-0	0-0-0	1-2	
2012-13	2-5-2	1-9-1	3-14-3	2012-13	12-2-4	2-5-2	14-7-6	2012-13	1-2-0	1-0-0	2-2	-0
2013-14	1-8-0	1-15-0	2-23-0	2013-14	16-7-0	12-6-3	28-13-3	2013-14	1-1-0	0-0-0	1-1	
2014-15	2-17-0	2-11-1	4-28-1	2014-15	10-9-2	12-6-2	22-15-4	2014-15	1-2-0	2-1-0	3-3	
2015-16	4-11-2	2-19-0	6-30-2	2015-16	8-11-3	9-6-2	17-17-5	2015-16	0-1-0	1-0-0	1-1	
2016-17	1-8-1	3-10-2	4-18-3	2016-17	22-5-1	10-7-5	32-12-6	2016-17	2-0-0	1-1-0	3-1	
2017-18	2-10-1	3-14-2	5-24-3	2017-18	20-7-1	11-6-1	31-13-2	2017-18	1-1-0	0-1-0	1-2	
2018-19	0-14-0	2-9-1	2-23-1	2018-19	17-12-2	18-9-1	35-21-3	2018-19	1-2-0	1-0-0	2-2	
Total	31-207-22	34-295-25	65-492-47	Total			385-250-83	Total	18-18-5	8-12-1	26-3	
iotai	31-207-22	34 275 25	03-472-47	iotai	237-110-42	140-134-41	303-230-03	Total	10-10-5	0-12-1	20-3	0-0
SCORING	G A POWER P	LAY GOAL		ALLOWII	NG A POWER	PLAY GOAL		TRAILING	S IN SHOTS O	N GOAL		
Year	Home	Road	Total	Year	Home	Road	Total	Year	Home	Road	Tot	
2000-01	18-5-2-1	4-7-2-2	22-12-4-3	2000-01	7-9-3-1	4-19-2-3	11-28-5-4	2000-01	12-10-2-1	5-18-5-3	17-28	
2001-02	11-6-2-0	2-12-3-0	13-18-5-0	2001-02	4-9-2-1	2-13-2-0	6-22-4-1	2001-02	7-10-5-1	8-23-2-1	15-33	
2002-03	16-5-2-1	7-14-0-0	23-19-2-1	2002-03	6-10-4-2	4-15-2-0	10-25-6-2	2002-03	13-10-3-2	7-22-3-1	20-32	
2003-04	12-8-3-1	6-7-2-2	18-15-5-3	2003-04	4-9-2-1	1-17-1-1	5-26-3-2	2003-04	6-9-2-2	7-23-2-2	13-32	
2005-06	17-8-0	7-14-2	24-22-2	2005-06	13-12-0	8-21-3	21-33-3	2005-06	13-12-0	12-23-4	25-3	5-4
2006-07	15-6-4	8-8-2	23-14-6	2006-07	11-15-3	9-13-3	20-28-6	2006-07	8-7-3	10-10-2	18-1	7-5
2007-08	11-5-4	8-9-3	19-14-7	2007-08	7-10-4	6-13-4	13-23-8	2007-08	6-6-3	9-9-1	15-1	5-4
2008-09	12-6-2	7-4-4	19-10-6	2008-09	13-9-1	7-12-5	20-21-6	2008-09	11-4-1	10-8-3	21-1	
2009-10	11-4-6	7-10-3	18-14-9	2009-10	6-9-4	4-15-3	10-24-7	2009-10	10-5-4	8-14-4	18-1	9-8
2010-11	7-7-2	9-6-4	16-13-6	2010-11	4-13-1	9-13-4	13-26-5	2010-11	6-6-2	9-9-4	15-1	5-6
2011-12	12-9-0	6-7-3	18-16-3	2011-12	3-13-2	4-20-1	7-33-3	2011-12	8-8-0	11-16-2	19-2	4-2
2012-13	7-1-3	5-2-0	12-3-3	2012-13	2-3-1	8-7-0	10-10-1	2012-13	7-1-5	8-8-2	15-	9-7
2013-14	15-6-1	10-4-1	25-10-2	2013-14	6-8-4	9-11-0	15-19-4	2013-14	12-8-2	12-11-1	24-1	9-3
2014-15	10-12-1	14-8-0	24-20-1	2014-15	9-11-0	11-9-1	20-20-1	2014-15	11-9-2	18-9-3	29-1	8-5
2015-16	10-6-1	11-8-0	21-14-1	2015-16	10-6-3	7-17-0	17-23-3	2015-16	11-6-5	11-13-1	22-1	9-6
2016-17	12-3-0	11-3-1	23-6-1	2016-17	6-7-0	12-5-2	18-12-2	2016-17	13-2-0	9-5-6	22-	7-6
2017-18	16-2-2	5-4-2	21-6-4	2017-18	6-5-2	8-12-3	14-17-5	2017-18	6-3-2	12-6-3	18-	9-5
2018-19	9-5-1	11-3-0	20-8-1	2018-19	5-5-0	7-5-1	12-10-1	2018-19	6-3-0	11-5-2	17-8	3-2
Total	223-104-39	138-130-36	359-234-75	Total	122-163-41	120-237-41	242-400-82	Total	166-119-47	177-232-5	57 343-3	51-104
SHIITO	UT ON POWEI	ΡΟΙ ΔΥ						RECORD	IN GAMES DE	CIDED BY		
Year	Home	Road	Total	LEADING	IN SHOTS O	N GOAI		Year	1-Goal		 3-Goals	4+
2000-01	1-10-2-2	5-17-3-1	6-27-5-3	Year	Home	Road	Total	2000-01	11-11-0-6	6-12	10-10	1-6
2001-02	3-12-3-4	6-17-0-1	9-29-3-5	2000-01	6-5-2-2	4-5-0-0	10-10-2-2	2001-02	10-11-0-5	9-17	1-9	2-10
2001-02	4-9-3-1	2-14-3-1	6-23-6-2					2001-02	11-15-0-3	7-10	7-4	4-13
2002-03	4-2-3-1	2-14-3-1	0-23-0-2	2001-02	6-8-0-3	0-5-1-0	6-13-1-3	2002 03	11 13 0 3	/ 10	/ -	4 13

Total	138-175-44	130-241-46	268-416-90
2018-19	13-12-1	14-11-2	27-23-3
2017-18	10-10-1	14-14-2	24-24-3
2016-17	16-9-1	11-9-6	27-18-7
2015-16	8-11-5	5-15-2	13-26-7
2014-15	9-8-1	9-7-3	18-15-4
2013-14	7-9-3	11-13-2	18-22-5
2012-13	7-4-2	5-10-2	12-14-4
2011-12	5-12-3	6-18-1	11-30-4
2010-11	10-12-3	8-10-4	18-22-7
2009-10	9-8-3	5-13-3	14-21-6
2008-09	13-7-1	9-14-3	22-21-4
2007-08	9-9-3	6-13-2	15-22-5
2006-07	3-13-0	7-15-1	10-28-1
2005-06	6-10-0	5-11-2	11-21-2
2003-04	5-10-1-1	2-20-2-0	7-30-3-1
2002-03	4-9-3-1	2-14-3-1	6-23-6-2
2001-02	3-12-3-4	6-17-0-1	9-29-3-5
2000-01	1-10-2-2	5-17-3-1	6-27-5-3

LEADING	IN SHOTS OF	N GOAL	
Year	Home	Road	Total
2000-01	6-5-2-2	4-5-0-0	10-10-2-2
2001-02	6-8-0-3	0-5-1-0	6-13-1-3
2002-03	6-3-0-0	2-5-0-0	8-8-0-0
2003-04	11-8-1-0	1-2-2-0	12-10-3-0
2005-06	9-6-0	0-2-0	9-8-0
2006-07	9-10-1	4-12-1	13-22-2
2007-08	13-8-4	5-11-4	18-19-8
2008-09	13-8-2	6-10-4	19-18-6
2009-10	8-6-3	3-8-2	11-14-5
2010-11	10-12-3	8-7-3	18-19-6
2011-12	8-11-3	1-9-2	9-20-5
2012-13	6-2-0	1-4-0	7-6-0
2013-14	9-6-2	9-6-2	18-12-4
2014-15	7-9-0	3-5-0	10-14-0
2015-16	7-10-1	4-10-1	11-20-2
2016-17	13-10-1	12-6-1	25-16-2
2017-18	19-8-1	7-11-1	26-19-2
2018-19	15-12-2	13-9-0	28-21-2
Total	175-142-31	83-127-24	258-269-55

RECORD	IN GAMES DE	CIDED BY		
Year	1-Goal	2-Goals	3-Goals	4+
2000-01	11-11-0-6	6-12	10-10	1-6
2001-02	10-11-0-5	9-17	1-9	2-10
2002-03	11-15-0-3	7-10	7-4	4-13
2003-04	14-18-0-4	6-13	4-7	1-7
2005-06	24-12-4	3-12	7-10	1-9
2006-07	18-11-7	6-10	5-15	4-6
2007-08	14-8-12	6-13	10-11	4-4
2008-09	20-6-10	12-10	4-12	5-3
2009-10	15-11-15	9-7	6-11	2-6
2010-11	19-10-13	7-6	6-11	2-8
2011-12	11-13-7	7-12	8-15	3-6
2012-13	14-7-7	5-5	2-3	3-2
2013-14	16-12-7	10-10	13-5	4-5
2014-15	23-8-5	11-11	4-11	4-5
2015-16	14-11-8	7-11	9-10	4-8
2016-17	23-9-8	11-8	9-5	7-2
2017-18	23-7-7	9-12	5-7	8-4
2018-19	17-6-4	5-9	18-10	7-6
Total	297-186-132	136-188	128-166	66-110

GAMES PL	AVED		ASSISTS			POWER PL	AV GOALS	
2000-01	Serge Aubin, Lyle Odelein	81	2000-01	Espen Knutsen	42	2000-01	Steve Heinze	14
2001-02	Grant Marshall	81	2001-02	Ray Whitney	40	2001-02	Mike Sillinger	8
2001 02	Jean-Luc Grand-Pierre	01	2002-03	Ray Whitney	52	2002-03	Geoff Sanderson	15
2002-03	Geoff Sanderson, Luke Richardson	82	2002-03	David Vyborny	31	2002-03	Rick Nash	19
2003-04	David Vyborny	82	2005-06	David Vyborny	43	2005-06	Rick Nash	11
2005-06	Trevor Letowski	81	2006-07	David Vyborny	48	2003 00	Bryan Berard	11
2005-00	David Vyborny, Jason Chimera,	82	2007-08	Nikolai Zherdev	35	2006-07	Rick Nash	9
2000-07	Manny Malhotra	82	2007-00	Rick Nash	39	2000-07	Rick Nash	10
2007-08	Nikolai Zherdev, Rostislav Klesla	82	2000-09	Kristian Huselius	40	2007-00	R.J. Umberger	9
2007-08	R.J. Umberger, Fedor Tyutin,	82	2010-11	Rick Nash	34	2009-10	Rick Nash	10
2006-09	Jan Hejda	02	2010-11	Vinny Prospal	39	2010-11	R.J. Umberger	8
2009-10	R.J. Umberger, Antoinne Vermette	ดว	2011-12	Vinny Prospal, Brandon Dubinsky		2010-11	Jeff Carter	8
2010-11	Sammy Pahlsson, R.J. Umberger,	02	2012-13	Fedor Tyutin	, 10	2011-12	Vinny Prospal	4
2010-11	Antoine Vermette	02	2013-14	James Wisniewski	44	2012-13	James Wisniewski	4
2011-12	Rick Nash, Vinny Prospal	82	2013-14	Ryan Johansen	45	2013-14	R.J. Umberger	8
2011-12	Vinny Prospal, R.J. Umberger	48	2014-15	Alexander Wennberg	32	2013-14	Nick Foligno	11
2012-13	Fedor Tyutin	40	2015-10	Alexander Wennberg	46	2014-13	Scott Hartnell	10
2013-14	Ryan Johansen, Mark Letestu	82	2010-17	Artemi Panarin	55	2015-10	Nick Foligno	11
2015-14	Jack Johnson	02	2017-10	Artemi Panarin	59	2010-17	Artemi Panarin, Seth Jones	7
2014-15	Ryan Johansen, David Savard	82	2010 19	Arternir anami	33	2017-10	Cam Atkinson	8
2014-15	Gregory Campbell, Boone Jenner,		DI HS/MINI	JS RATING (min. 40 games)		2010-19	Calli Atkilisoli	o
2013-10	Ryan Murray	02	2000-01	Jamie Pushor	7	CHOPTHAI	NDED GOALS	
2016-17	Brandon Saad, Jack Johnson,	82	2000-01	Jody Shelley	1	2000-01	Tyler Wright, Robert Kron,	1
2010-17	Boone Jenner, Cam Atkinson	02	2001-02	David Vyborny	12	2000-01	Jamie Pushor	'
2017-18	Oliver Bjorkstrand, Pierre-Luc Dubois	ດາ	2002-03	David Ling	-3	2001-02	Espen Knutsen	2
2017-16	Josh Anderson, Pierre-Luc Dubois		2005-04	Ron Hainsey	-3 13	2001-02	Mike Sillinger	2 3
2010-19	David Savard, Zach Werenski	, 02	2005-00	Anders Eriksson	12	2002-03	David Vyborny	4
	David Savard, Zach Werenski		2006-07			2003-04		
DOINTS			2007-08	Jan Hejda	20		David Vyborny, Adam Foote	2
POINTS	Geoff Sanderson	F.6		Jan Hejda	23 6	2006-07	Sergei Fedorov, Jason Chimera Rick Nash	2 4
2000-01		56	2009-10	Derek Dorsett		2007-08		
2001-02	Ray Whitney	61	2010-11	Derek MacKenzie	14	2008-09	Rick Nash	5
2002-03	Ray Whitney	76 57	2011-12 2012-13	Derek MacKenzie	4 15	2009-10	Rick Nash, Antoine Vermette	2
2003-04	Rick Nash			Dalton Prout		2010-11	R.J. Umberger	3
2005-06	David Vyborny	65	2013-14	Corey Tropp	11	2011-12	Derek MacKenzie, Rick Nash	2
2006-07	David Vyborny	64	2014-15	Nick Foligno	16	2012-13	Mark Letestu	2
2007-08	Rick Nash	69	2015-16	Matt Calvert, Brandon Saad	1	2013-14	Artem Anisimov, Derek MacKenzie	, 2
2008-09	Rick Nash	79 67	2016-17	David Savard	33	2014 15	Brandon Dubinsky	2
2009-10	Rick Nash	67	2017-18	Artemi Panarin	23 25	2014-15	Ryan Johansen	2
2010-11	Rick Nash	66	2018-19	Josh Anderson	25	2015-16	Cam Atkinson	2
2011-12	Rick Nash	59	DENIALTY	AINUITEC		2016-17	Matt Calvert	3
2012-13	Vinny Prospal	30	PENALTY N		140	2017 10	Cam Atkinson Matt Calvert	3
2013-14	Ryan Johansen	63	2000-01 2001-02	Tyler Wright	140	2017-18		2
2014-15	Nick Foligno	73		Jody Shelley	206	2018-19	Cam Atkinson	4
2015-16	Brandon Saad, Cam Atkinson	53 62	2002-03	Jody Shelley	249	CAME WIN	INING COALS	
2016-17	Cam Atkinson		2003-04	Jody Shelley	228		INING GOALS	-
2017-18 2018-19	Artemi Panarin	82	2005-06 2006-07	Jody Shelley	163	2000-01	Geoff Sanderson	7
2018-19	Artemi Panarin	87		Alexander Svitov	145	2001-02	Mike Sillinger	5 5
GOALS			2007-08	Jared Boll Jared Boll	226	2002-03	Andrew Cassels Rick Nash	7
2000-01	Geoff Sanderson	30	2008-09 2009-10	Jared Boll	180 149	2003-04 2005-06	David Vyborny	
2000-01	Ray Whitney	21	2009-10	Derek Dorsett	184	2003-00	Rick Nash	6 5
	, ,					2000-07	Rick Nash	
2002-03 2003-04	Geoff Sanderson Rick Nash	34 41	2011-12 2012-13	Jared Boll	235 100	2007-08	Raffi Torres	6 6
2005-04	Rick Nash	41 31	2012-13	Brandon Dubinsky	98	2008-09	Rick Nash	6
2005-00			2013-14	Jared Boll		2009-10	Rick Nash	
	Rick Nash	27		Scott Hartnell	109			7 3
2007-08	Rick Nash Rick Nash	38	2015-16 2016-17		112	2011-12	Derick Brassard, Ryan Johansen,	3
2008-09		40		Brandon Dubinsky Ian Cole +	91 76		Nikita Nikitin, R.J. Umberger,	
2009-10 2010-11	Rick Nash	33 32	2017-18 2018-19	Pierre-Luc Dubois	76	2012-13	Antoine Vermette Artem Anisimov	2
2010-11	Rick Nash Rick Nash	30	2010-19	Pleffe-Luc Dubois	64	2012-13		3 5
						2013-14	Boone Jenner, Ryan Johansen,	5
2012-13	Mark Letestu	13					Cam Atkinson, Nick Foligno	
2013-14 2014-15	Ryan Johansen	33 31				2014-15	Artem Anisimov Cam Atkinson	7
	Nick Foligno							7
2015-16	Brandon Saad	31				2015-16	Brandon Saad	7
2016-17 2017-18	Cam Atkinson Artemi Panarin	35 27				2016-17 2017-18	Cam Atkinson	9 5
2017-18	Cam Atkinson	41				2017-10	Josh Anderson, Cam Atkinson, Artemi Panarin	J
2010-19	Carri Atkirisuri	+ 1				2018-19	Cam Atkinson, Artemi Panarin	8
						2010 19	Carri Addinson, Arterili I arianii	J

LEADERS BY SEASON

CHOTC ON	CON		DOINTS DV	DEFENCEMAN		MULTI DOL	NT CAMES	
SHOTS ON		100		DEFENSEMAN	27		NT GAMES	11
2000-01	Geoff Sanderson	199	2000-01	Jamie Heward	27	2000-01	Geoff Sanderson	11
2001-02	Ray Whitney	210	2001-02	Deron Quint	25	2001-02	Ray Whitney	18
2002-03	Geoff Sanderson	286	2002-03	Jaroslav Spacek	45	2002-03	Ray Whitney	19
2003-04	Rick Nash	269	2003-04	Anders Eriksson	27	2003-04	Rick Nash	14
2005-06	Nikolai Zherdev	194	2005-06	Bryan Berard	32	2005-06	David Vyborny	19
2006-07	Rick Nash	228	2006-07	Ron Hainsey	34	2006-07	David Vyborny	19
2007-08	Rick Nash	329	2007-08	Ron Hainsey	32	2007-08	Rick Nash	16
2008-09	Rick Nash	263	2008-09	Fedor Tyutin	34	2008-09	Rick Nash	24
2009-10	Rick Nash	254	2009-10	Anton Stralman	34	2009-10	Kristian Huselius	18
2010-11	Rick Nash	305	2010-11	Fedor Tyutin	27	2010-11	Rick Nash	16
2011-12	Rick Nash	306	2011-12	Nikita Nikitin	32	2011-12	Rick Nash	14
2012-13	Jack Johnson, R.J. Umberger	96	2012-13	Fedor Tyutin	22	2012-13	Vinny Prospal, Mark Letestu	6
2013-14	Ryan Johansen	237	2013-14	James Wisniewski	51	2013-14	Ryan Johansen	16
2014-15	Cam Atkinson	212	2014-15	Jack Johnson	40	2014-15	Nick Foligno	17
2015-16	Brandon Saad	233	2015-16	Seth Jones	31*	2015-16	Boone Jenner	12
2016-17	Cam Atkinson	240	2016-17	Zach Werenski	47	2016-17	Cam Atkinson, Alex Wennberg	14
2017-18	Seth Jones	249	2017-18	Seth Jones	57	2017-18	Artemi Panarin	19
2018-19	Cam Atkinson	295	2018-19	Seth Jones	46	2018-19	Artemi Panarin	25
CHOOTING	DEDCEMTAGE		COMICBY	DEFENCEMAN		MUUTI CO		
	FERCENTAGE	177		DEFENSEMAN	11	MULTI-GO		_
2000-01	Espen Knutsen	17.7	2000-01	Jamie Heward	11	2000-01	Geoff Sanderson	5
2001-02	Mike Sillinger	13.3	2001-02	Rostislav Klesla	8	2001-02	Mike Sillinger	3
2002-03	Espen Knutsen	17.9	2002-03	Jaroslav Spacek	9	2002-03	Geoff Sanderson	6
2003-04	Rick Nash	15.2	2003-04	Anders Eriksson	7	2003-04	Rick Nash	6
2005-06	Rick Nash	18.2	2005-06	Bryan Berard	12	2005-06	Rick Nash	5
2006-07	Rick Nash	11.8	2006-07	Ron Hainsey, Rostislav Klesla	9	2006-07	Rick Nash	5 6
2007-08	Rick Nash	11.6	2007-08	Ron Hainsey	8	2007-08	Rick Nash	6
2008-09	Rick Nash	15.2	2008-09	Fedor Tyutin	9	2008-09	Rick Nash	6 5
2009-10	Antoine Vermette	17.3	2009-10	Kris Russell	7	2009-10	Rick Nash	5
2010-11	Kristian Huselius	14.9	2010-11	Fedor Tyutin	7	2010-11	Rick Nash	7
2011-12	Derick Brassard	11.2	2011-12	Nikita Nikitin	7	2011-12	Rick Nash	4
2012-13	Artem Anisimov	16.2	2012-13	Jack Johnson, James Wisniewski	5	2012-13	Cam Atkinson	2
2013-14	Nick Foligno	16.2	2013-14	James Wisniewski	7	2013-14	Ryan Johansen	4
2014-15	Nick Foligno	17.0	2014-15	David Savard	11	2014-15	Scott Hartnell, Nick Foligno	6
2015-16	Scott Hartnell	15.3	2015-16	Jack Johnson	6	2015-16	Brandon Saad	4
2016-17	Cam Atkinson	14.6	2016-17	Seth Jones	12	2016-17	Cam Atkinson	7
2017-18	Sonny Milano	20.3	2017-18	Seth Jones, Zach Werenski	16	2017-18	Cam Atkinson, Artemi Panarin	3
2018-19	Pierre-Luc Dubois	15.5	2018-19	Zach Werenski	11	2018-19	Cam Atkinson	8
FACE-OFF	WINNING PERCENTAGE		HAT TRICK	S		ICE TIME -	ALL PLAYERS	
2000-01	Kevyn Adams	57.4	2000-01	Geoff Sanderson, Tyler Wright,	1	2000-01	Deron Quint	24:05
2001-02	Miké Sillinger	57.0		Deron Quint		2001-02	Lyle Odelein	22:11
2002-03	Mike Sillinger	56.5	2001-02	Espen Knutsen	1	2002-03	Jaroslav Spacek	24:47
2003-04	Manny Malhotra	53.9	2002-03	Tyler Wright	2	2003-04	Jaroslav Spacek	23:26
2005-06	Manny Malhotra	56.3	2003-04	David Vyborny	1	2005-06	Adam Foote	24:33
2006-07	Manny Malhotra	55.1	2005-06	Rick Nash, Bryan Berard	1	2006-07	Adam Foote	24:44
2007-08	Manny Malhotra	59.0	2006-07	, ,	0	2007-08	Adam Foote	24:01
2008-09	Manny Malhotra	58.0	2007-08	Rick Nash	1	2008-09	Fedor Tyutin	23:30
2009-10	Antoine Vermette	54.2	2008-09	Rick Nash	2	2009-10	Fedor Tyutin	23:31
2010-11	Antoine Vermette	55.6	2009-10	R.J. Umberger	1	2010-11	Fedor Tyutin	22:41
2011-12	Mark Letestu	51.9	2010-11	Matt Calvert, Kristian Huselius,	1	2011-12	James Wisniewski	24:47
2012-13	Derek MacKenzie	59.4		Rick Nash		2012-13	Jack Johnson	25:58
2013-14	Brandon Dubinsky	52.9	2011-12	Jeff Carter	2	2013-14	Jack Johnson	24:40
2014-15	Mark Letestu	52.9	2012-13		0	2014-15	Jack Johnson	24:09
2015-16	Boone Jenner	53.1	2013-14		0	2015-16	Jack Johnson	24:10
2016-17	Brandon Dubinsky	51.7	2014-15	Scott Hartnell, Cam Atkinson,	1	2016-17	Seth Jones	23:24
2017-18	Boone Jenner	55.5		Nick Foligno		2017-18	Seth Jones	24:36
2018-19	Brandon Dubinsky	57.1	2015-16	Cam Atkinson, Nick Foligno,	1	2018-19	Seth Jones	25:49
	•			Brandon Saad				
			2016-17	Scott Hartnell	1			
			2017-18	Cam Atkinson, Pierre-Luc Dubois,	, 1			
				Artemi Panarin, Thomas Vanek				
			2018-19	Cam Atkinson	2			

LEADERS BY SEASON

	FORWARDS	40.40		GAINST AVERAGE		OTL/SOL	5	_
2000-01	Steve Heinze	18:49	2000-01	Ron Tugnutt	2.44	2005-06	Pascal Leclaire	3
2001-02	Mike Sillinger	20:51	2001-02	Ron Tugnutt	2.85	2006-07	Fredrik Norrena	3
2002-03	Ray Whitney	21:00	2002-03	Marc Denis	3.09	2007-08	Pascal Leclaire, Fredrik Norrena	6
2003-04	Todd Marchant	20:38	2003-04	Marc Denis	2.56	2008-09	Steve Mason	7
2005-06	Sergei Fedorov	21:05	2005-06	Pascal Leclaire	3.23	2009-10	Steve Mason	9
2006-07	David Vyborny	20:20	2006-07	Fredrik Norrena	2.78	2010-11	Steve Mason	7
2007-08	Rick Nash	20:29	2007-08	Pascal Leclaire	2.25	2011-12	Curtis Sanford	4
2008-09	Rick Nash Rick Nash	21:09	2008-09	Steve Mason	2.29	2012-13 2013-14	Sergei Bobrovsky	6
2009-10	R.J. Umberger	20:56	2009-10 2010-11	Mathieu Garon	2.81 2.72		Sergei Bobrovsky	5
2010-11 2011-12	Rick Nash	19:12 19:05	2010-11	Mathieu Garon Curtis Sanford	2.72	2014-15 2015-16	Sergei Bobrovsky Joonas Korpisalo	3 4
2011-12	R.J. Umberger	18:29	2011-12	Sergei Bobrovsky	2.00	2015-10	Sergei Bobrovsky	5
2012-13	Brandon Dubinsky	18:46	2012-13	Sergei Bobrovsky	2.38	2010-17	Sergei Bobrovsky	6
2013-14	Ryan Johansen	19:30	2013-14	Sergei Bobrovsky	2.69	2017-18	Joonas Korpisalo	3
2014-15	Brandon Dubinsky	18:45	2014-15	Joonas Korpisalo	2.60	2010-19	300Has Roi pisalo	,
2015-10	Nick Foligno	18:25	2015-10	Sergei Bobrovsky	2.06	LOSSES		
2017-18	Artemi Panarin	20:07	2017-18	Sergei Bobrovsky	2.42	2000-01	Ron Tugnutt	25
2017-10	Artemi Panarin	19:51	2017-10	Sergei Bobrovsky	2.58	2001-02	Ron Tugnutt	27
2010 17	Artemiranami	15.51	2010 17	Serger Bobiovsky	2.50	2001-02	Marc Denis	41
			SAVE PER	CENTAGE		2002-03	Marc Denis	36
GOAL	TENDERS		2000-01	Ron Tugnutt	.917	2005-06	Marc Denis	25
GAMES PI	LAYED		2001-02	Ron Tugnutt	.900	2006-07	Fredrik Norrena	23
2000-01	Ron Tugnutt	53	2002-03	Marc Denis	.903	2007-08	Fredrik Norrena	19
2001-02	Ron Tugnutt	44	2003-04	Marc Denis	.918	2008-09	Steve Mason	20
2002-03	Marc Denis	77	2005-06	Pascal Leclaire	.911	2009-10	Steve Mason	26
2002-03	Marc Denis	66	2005-00	Fredrik Norrena	.904	2010-11	Steve Mason	21
2005-06	Marc Denis	49	2007-08	Pascal Leclaire	.919	2011-12	Steve Mason	26
2006-07	Fredrik Norrena	55	2008-09	Steve Mason	.916	2012-13	Sergei Bobrovsky	11
2007-08	Pascal Leclaire	54	2009-10	Mathieu Garon	.903	2013-14	Sergei Bobrovsky	20
2008-09	Steve Mason	61	2010-11	Mathieu Garon, Steve Mason	.901	2014-15	Sergei Bobrovsky	17
2009-10	Steve Mason	58	2011-12	Curtis Sanford	.911	2015-16	Sergei Bobrovsky	19
2010-11	Steve Mason	54	2012-13	Sergei Bobrovsky	.932	2016-17	Sergei Bobrovsky	17
2011-12	Steve Mason	46	2013-14	Sergei Bobrovsky	.923	2017-18	Sergei Bobrovsky	22
2012-13	Sergei Bobrovsky	38	2014-15	Sergei Bobrovksy	.918	2018-19	Sergei Bobrovsky	24
2013-14	Sergei Bobrovsky	58	2015-16	Joonas Korpisalo	.920		,	
2014-15	Sergei Bobrovsky	51	2016-17	Sergei Bobrovsky	.931	DECISIONS	5	
2015-16	Sergei Bobrovsky	37	2017-18	Sergei Bobrovsky	.921	2000-01	Ron Tugnutt	52
2016-17	Sergei Bobrovsky	63	2018-19	Sergei Bobrovsky	.913	2001-02	Ron Tugnutt	42
2017-18	Sergei Bobrovsky	65		,		2002-03	Marc Denis	76
2018-19	Sergei Bobrovsky	62	WINS			2003-04	Marc Denis	64
	,		2000-01	Ron Tugnutt	22	2005-06	Marc Denis	47
MINUTES	PLAYED		2001-02	Ron Tugnutt	12	2006-07	Fredrik Norrena	50
2000-01	Ron Tugnutt	3,129	2002-03	Marc Denis	27	2007-08	Pascal Leclaire	47
2001-02	Ron Tugnutt	2,502	2003-04	Marc Denis	21	2008-09	Steve Mason	60
2002-03	Marc Denis	4,511	2005-06	Marc Denis	21	2009-10	Steve Mason	55
2003-04	Marc Denis	3,796	2006-07	Fredrik Norrena	24	2010-11	Steve Mason	52
2005-06	Marc Denis	2,786	2007-08	Pascal Leclaire	24	2011-12	Steve Mason	45
2006-07	Fredrik Norrena	2,952	2008-09	Steve Mason	33	2012-13	Sergei Bobrovsky	38
2007-08	Pascal Leclaire	2,986	2009-10	Steve Mason	20	2013-14	Sergei Bobrovsky	57
2008-09	Steve Mason	3,664	2010-11	Steve Mason	24	2014-15	Sergei Bobrovsky	50
2009-10	Steve Mason	3,201	2011-12	Steve Mason	16	2015-16	Sergei Bobrovsky	35
2010-11	Steve Mason	3,027	2012-13	Sergei Bobrovsky	21	2016-17	Sergei Bobrovsky	63
2011-12	Steve Mason	2,534	2013-14	Sergei Bobrovsky	32	2017-18	Sergei Bobrovsky	65
2012-13	Sergei Bobrovsky	2,219	2014-15	Sergei Bobrovsky	30	2018-19	Sergei Bobrovsky	62
2013-14	Sergei Bobrovsky	3,229	2015-16	Joonas Korpisalo	16			
2014-15	Sergei Bobrovsky	2,994	2016-17	Sergei Bobrovsky	41			
2015-16	Sergei Bobrovsky	2,116	2017-18	Sergei Bobrovsky	37			
2016-17	Sergei Bobrovsky	3,704	2018-19	Sergei Bobrovsky	37			
2017-18	Sergei Bobrovsky	3,912						
2018-19	Sergei Bobrovsky	3,557	TIES*	ъ т	_			
			2000-01	Ron Tugnutt	5			
			2001-02	Marc Denis	5			
			2002-03	Marc Denis	8			
			2003-04 *Not kept (Marc Denis	7			
1			not kept s	since 2003-04				

LEADERS BY SEASON

GOALTENDERS

SHUTOUTS	S		ASSISTS			PENALTY	MINUTES	
2000-01	Ron Tugnutt	4	2000-01	Ron Tugnutt	1	2000-01	Ron Tugnutt	2
2001-02	Ron Tugnutt	2	2001-02	Ron Tugnutt, Marc Denis	1		Marc Denis	2
2002-03	Marc Denis	5	2002-03		0	2001-02	Marc Denis	2
2003-04	Marc Denis	5	2003-04	Marc Denis	2	2002-03	Marc Denis	6
2005-06	Marc Denis	1	2005-06	Marc Denis, Pascal Leclaire	1	2003-04	Marc Denis	10
2006-07	Fredrik Norrena	3	2006-07		0	2005-06	Marc Denis, Pascal Leclaire	2
2007-08	Pascal Leclaire	9	2007-08	Pascal Leclaire	2	2006-07	Fredrik Norrena	6
2008-09	Steve Mason	10	2008-09	Pascal Leclaire	1	2007-08	Pascal Leclaire	2
2009-10	Steve Mason	5	2009-10	Steve Mason	2	2008-09	Steve Mason	2
2010-11	Mathieu Garon, Steve Mason	3	2010-11	Mathieu Garon, Steve Mason	1	2009-10	Steve Mason, Mathieu Garon	2
2011-12	Steve Mason, Curtis Sanford	1	2011-12	Steve Mason	2	2010-11	Mathieu Garon, Steve Mason	2
2012-13	Sergei Bobrovsky	4	2012-13		0	2011-12	Steve Mason	2
2013-14	Sergei Bobrovsky	5	2013-14	Sergei Bobrovsky	1	2012-13		0
2014-15	Sergei Bobrovsky	2		Curtis McElhinney	1	2013-14	Sergei Bobrovsky	2
2015-16	Sergei Bobrovsky	1	2014-15	Sergei Bobrovsky	2	2014-15	Sergei Bobrovsky	4
2016-17	Sergei Bobrovsky	7	2015-16	Sergei Bobrovsky	2	2015-16	Sergei Bobrovsky, Joonas Korpisalo	2
2017-18	Sergei Bobrovsky	5	2016-17		0	2016-17	Sergei Bobrovsky	8
2018-19	Sergei Bobrovsky	9	2017-18	Sergei Bobrovsky	3	2017-18		0
	- ,		2018-19		0	2018-19	Sergei Bobrovsky	2

TOP SINGLE SEASONS

TOP SING	JLE,	JEAJ
GAMES PLAYED		
1. Josh Anderson	82	2018-19
Pierre-Luc Dubois	82	2018-19
David Savard	82	2018-19
Zach Werenski	82	2018-19
Oliver Bjorkstrand	82	2017-18
Pierre-Luc Dubois	82	2017-18
Cam Atkinson	82	2016-17
Boone Jenner	82	2016-17
Jack Johnson	82	2016-17
Brandon Saad	82	2016-17
Gregory Campbell	82	2015-16
Boone Jenner	82	2015-16
Ryan Murray	82	2015-16
Ryan Johansen	82	2014-15
David Savard	82	2014-15
Mark Letestu	82	2013-14
Jack Johnson	82	2013-14
Ryan Johansen	82	2013-14
Rick Nash	82	2011-12
Vinny Prospal	82	2011-12
Samuel Pahlsson	82	2010-11
R.J. Umberger	82	2010-11
Antoine Vermette	82	2010-11
R.J. Umberger	82	2009-10
Antoine Vermette	82	2009-10
R.J. Umberger	82	2008-09
Fedor Tyutin	82	2008-09
Jan Hejda	82	2008-09
Nikolai Zherdev	82	2007-08
Rostislav Klesla	82	2007-08
David Vyborny	82	2006-07
Jason Chimera	82	2006-07
Manny Malhotra	82	2006-07
David Vyborny	82	2003-04
Geoff Sanderson	82	2002-03
Luke Richardson	82	2002-03

POI	NTS		
1.	Artemi Panarin	87	2018-19
2.	Artemi Panarin	82	2017-18
3.	Rick Nash	79	2008-09
4.	Ray Whitney	76	2002-03
5.	Nick Foligno	73	2014-15
6.	Ryan Johansen	71	2014-15
7.	Cam Atkinson	69	2018-19
	Rick Nash	69	2007-08
9.	Andrew Cassels	68	2002-03
10.	Rick Nash	67	2009-10
•	Geoff Sanderson	67	2002-03
GO	ALS		
1.	Cam Atkinson	41	2018-19
	Rick Nash	41	2003-04
3.	Rick Nash	40	2008-09
4.	Rick Nash	38	2007-08
5.	Cam Atkinson	35	2016-17
_			

34

33

33

42

2002-03

2013-14 2009-10

2010-11

2000-01

Geoff Sanderson

Ryan Johansen

Espen Knutsen

Rick Nash

Rick Nash

10.	Brandon Saad	31	2015-16
	Nick Foligno	31	2014-15
	Rick Nash	31	2005-06
ASS	SISTS		
1.	Artemi Panarin	59	2018-19
2.	Artemi Panarin	55	2017-18
3.	Ray Whitney	52	2002-03
4.	David Vyborny	48	2006-07
	Andrew Cassels	48	2002-03
6.	Alexander Wennberg	46	2016-17
7.	Ryan Johansen	45	2014-15
8.	James Wisniewski	44	2013-14
9.	David Vyborny	43	2005-06
10.	Nick Foligno	42	2014-15
	_		

	3	
	Marc Denis	2
2001-02	Marc Denis	2
2002-03	Marc Denis	6
2003-04	Marc Denis	10
2005-06	Marc Denis, Pascal Leclaire	2
2006-07	Fredrik Norrena	6
2007-08	Pascal Leclaire	2
2008-09	Steve Mason	2
2009-10	Steve Mason, Mathieu Garon	2
2010-11	Mathieu Garon, Steve Mason	2
2011-12	Steve Mason	2
2012-13		0
2013-14	Sergei Bobrovsky	2
2014-15	Sergei Bobrovsky	4
2015-16	Sergei Bobrovsky, Joonas Korpisalo	2
2016-17	Sergei Bobrovsky	8
2017-18		0
2018-19	Sergei Bobrovsky	2

PLUS/MINUS RATING (min. 50 games)

	•,		,
1.	David Savard	+33	2016-17
2	Josh Anderson	+25	2018-19
3.	Artemi Panarin	+23	2017-18
	Brandon Saad	+23	2016-17
	Jack Johnson	+23	2016-17
	Jan Hejda	+23	2008-09
7.	Alexander Wennberg	+22	2017-18
8.	Ryan Murray	+20	2018-19
	Jan Hejda	+20	2007-08
10.	David Savard	+19	2018-19
	Cam Atkinson	+19	2017-18

PENALTY MINUTES

1.	Jody Shelley	249	2002-03
2.	Derek Dorsett	235	2011-12
3.	Jody Shelley	228	2003-04
4.	Jared Boll	226	2007-08
5.	Jody Shelley	206	2001-02
6.	Derek Dorsett	184	2010-11
7.	Jared Boll	182	2010-11
8.	Jared Boll	180	2008-09
9.	Jody Shelley	163	2005-06
10	Derek Dorsett	150	2008-00

POWER PLAY GOALS

	VEIL I EAL GOALS		
1.	Rick Nash	19	2003-04
2.	Geoff Sanderson	15	2002-03
3.	Steve Heinze	14	2000-01
4.	Nick Foligno	11	2016-17
	Nick Foligno	11	2014-15
	Rick Nash	11	2005-06
	Bryan Berard	11	2005-06
8.	Cam Atkinson	10	2016-17
	Scott Hartnell	10	2015-16
	Rick Nash	10	2009-10
	Rick Nash	10	2007-08
	Nikolai Zherdev	10	2005-06

TOP SINGLE SEASONS

SHC	ORTHANDED GOALS			POI	NTS BY DEFENSEMAN		
1.	Rick Nash	5	2008-09	1.	Seth Jones	57	2017-18
2.	Cam Atkinson	4	2018-19	2.	James Wisniewski	51	2013-14
	Rick Nash	4	2007-08	3.	Zach Werenski	47	2016-17
	David Vyborny	4	2003-04	4.	Seth Jones	46	2018-19
	Cam Atkinson	3	2016-17	5.	Jaroslav Spacek	45	2002-03
	Matt Calvert	3	2016-17	6.	Zach Werenski	44	2018-19
	R.J. Umberger	3	2010-11	7.	Seth Jones	42	2016-17
	Mike Sillinger	3	2002-03	8.	Jack Johnson	40	2014-15
	22x, MR: Josh Anderson	2	2018-19	9.	Zach Werenski	37	2017-18
				10.	David Savard	36	2014-15
iΑΙ	ME-WINNING GOALS			GO	ALS BY DEFENSEMAN		
١.	Cam Atkinson	9	2016-17	1.	Seth Jones	16	2017-18
	Cam Atkinson	8	2018-19		Zach Werenski	16	2017-18
	Artemi Panarin	8	2018-19	3.	Seth Jones	12	2016-17
	Brandon Saad	7	2015-16		Bryan Berard	12	2005-06
	Cam Atkinson	7	2014-15	5.	Zach Werenski	11	2018-19
	Rick Nash	7	2010-11		Zach Werenski	11	2016-17
	Rick Nash	7	2003-04		David Savard	11	2014-15
	Geoff Sanderson	7	2000-01		Jamie Heward	11	2000-01
	Rick Nash	6	2009-10	9.	Seth Jones	9	2018-19
	Raffi Torres	6	2008-09		Kevin Connauton	9	2014-15
	Rick Nash	6	2007-08		Fedor Tyutin	9	2008-09
	David Vyborny	6	2005-06		Ron Hainsey	9	2006-07
					Rostislav Klesla	9	2006-07
HC	OTS ON GOAL				Jaroslav Spacek	9	2002-03
	Rick Nash	329	2007-08		•		
	Rick Nash	306	2011-12	HAT	TRICKS		
	Rick Nash	305	2010-11	1.	Cam Atkinson	2	2018-19
	Cam Atkinson	295	2018-19		Jeff Carter	2	2011-12
	Geoff Sanderson	286	2002-03		Rick Nash	2	2008-09
	Rick Nash	269	2003-04		Tyler Wright	2	2002-03
	Rick Nash	263	2008-09		R.J. Umberger	2	2009-10
	Rick Nash	254	2009-10	6.	Boone Jenner	1	2018-19
	Nikolai Zherdev	254	2007-08		Cam Atkinson	1	2017-18
0.	Seth Jones	249	2017-18		Pierre-Luc Dubois	1	2017-18
					Artemi Panarin	1	2017-18
	DOTING PERCENTAGE (m	ոin. 50 ga			Thomas Vanek	1	2017-18
	Sonny Milano	20.3	2017-18		Scott Hartnell	1	2016-17
	Raffi Torres	19.2	2009-10		Cam Atkinson	1	2015-16
	Rick Nash	18.2	2005-06		Nick Foligno	1	2015-16
	Espen Knutsen	17.7	2000-01		Brandon Saad	1	2015-16
	Andrew Cassels	17.7	2002-03		Nick Foligno	1	2014-15
ò.	Steve Heinze	17.6	2000-01		Cam Atkinson	1	2014-15
	Tyler Wright	17.6	2002-03		Scott Hartnell	1	2014-15
3.	Antoine Vermette	17.3	2009-10		Cam Atkinson	1	2011-12
	Nick Foligno	17.0	2014-15		R.J. Umberger	1	2011-12
0.	Nick Foligno	16.2	2013-14		Matt Calvert	1	2010-11
	Raffi Torres	16.2	2008-09		Kristian Huselius	1	2010-11
					Rick Nash	1	2010-11
	E-OFF WINNING PERCE	NTAGE			Nikita Filatov	1	2008-09
	n. 100 attempts)				Rick Nash	1	2007-08
	Derek MacKenzie	59.4	2012-13		Rick Nash	1	2005-06
2.	Manny Malhotra	59.0	2007-08		Bryan Berard	1	2005-06
3.	Brandon Dubinsky	58.3	2012-13		David Vyborny	1	2003-04
4.	Manny Malhotra	58.0	2008-09		Geoff Sanderson	1	2002-03
.	Kevyn Adams	57.4	2000-01		Ray Whitney	1	2002-03
j.	Brandon Dubinsky	57.1	2018-19		Espen Knutsen	1	2001-02
7.	Mike Sillinger	57.0	2001-02		Geoff Sanderson	1	2000-01
8.	Nick Foligno	56.6	2018-19		Tyler Wright	1	2000-01
9.	Geoff Platt	56.5	2006-07		Deron Quint	1	2000-01
	Mike Sillinger	56.5	2002-03				

	Cam Atkinson	24 19	2008-09
3.	Artemi Panarin	19	2017-18
	David Vyborny	19	2017-18
	David Vyborny David Vyborny	19	2005-06
	Ray Whitney	19	2002-03
8.	Kristian Huselius	18	2002-03
0.	Andrew Cassels	18	2003-10
	Ray Whitney	18	2002-03
	nay williney	10	2001-02
ΜU	LTI-GOAL GAMES		
1.	Cam Atkinson	8	2018-19
2.	Cam Atkinson	7	2016-17
	Rick Nash	7	2010-11
4.	Pierre-Luc Dubois	6	2018-19
	Nick Foligno	6	2014-15
	Scott Hartnell	6	2014-15
	Rick Nash	6	2008-09
	Rick Nash	6	2007-08
	Rick Nash	6	2003-04
	Geoff Sanderson	6	2002-03
ICE 1.	TIME - ALL PLAYERS (Jack Johnson	(mın. 40 ga 25:58	
1. 2.	Seth Jones		2012-13 2018-19
2. 3.	James Wisniewski	25:49	
		24:48	2011-12
4.	Jaroslav Spacek	24:47	2002-03
5.	Adam Foote Jack Johnson	24:44	2006-07
6.		24:41 24:36	2013-14
7.	Seth Jones		2017-18
8.	Adam Foote	24:34	2005-06
9.	Seth Jones	24:27	2015-16
10.	Jack Johnson	24:10	2015-16
ICE	TIME - FORWARDS (m	in. 40 gam	es)
1.	Rick Nash	21:10	2008-09
2.	Sergei Fedorov	21:06	2005-06
3.	Ray Whitney	21:00	2002-03
4.	Rick Nash	20:56	2009-10
5.	Mike Sillinger	20:51	2001-02
	David Vyborny		2005-06
b.		20:41	
6. 7.		20:41 20:39	
7.	Todd Marchant	20:39	2003-04
7. 8.	Todd Marchant Rick Nash	20:39 20:29	2003-04 2007-08
7.	Todd Marchant Rick Nash David Vyborny	20:39	2003-04
7. 8. 9.	Todd Marchant Rick Nash	20:39 20:29 20:23	2003-04 2007-08 2003-04
7. 8. 9. 10.	Todd Marchant Rick Nash David Vyborny David Vyborny	20:39 20:29 20:23 20:20	2003-04 2007-08 2003-04 2006-07
7. 8. 9. 10. HIT 1.	Todd Marchant Rick Nash David Vyborny David Vyborny S Brandon Dubinsky	20:39 20:29 20:23 20:20	2003-04 2007-08 2003-04 2006-07
7. 8. 9. 10. HIT 1. 2.	Todd Marchant Rick Nash David Vyborny David Vyborny S Brandon Dubinsky Derek MacKenzie	20:39 20:29 20:23 20:20 248 241	2003-04 2007-08 2003-04 2006-07 2016-17 2013-14
7. 8. 9. 10. HIT 1. 2. 3.	Todd Marchant Rick Nash David Vyborny David Vyborny S Brandon Dubinsky Derek MacKenzie Brandon Dubinsky	20:39 20:29 20:23 20:20 248 241 235	2003-04 2007-08 2003-04 2006-07 2016-17 2013-14 2015-16
7. 8. 9. 10. HIT 1. 2. 3. 4.	Todd Marchant Rick Nash David Vyborny David Vyborny S Brandon Dubinsky Derek MacKenzie Brandon Dubinsky Brandon Dubinsky	20:39 20:29 20:23 20:20 248 241 235 234	2003-04 2007-08 2003-04 2006-07 2016-17 2013-14 2015-16 2013-14
7. 8. 9. 10. HIT 1. 2. 3. 4. 5.	Todd Marchant Rick Nash David Vyborny David Vyborny S Brandon Dubinsky Derek MacKenzie Brandon Dubinsky Brandon Dubinsky Grant Marshall	20:39 20:29 20:23 20:20 248 241 235 234 220	2003-04 2007-08 2003-04 2006-07 2016-17 2013-14 2015-16 2013-14 2001-02
7. 8. 9. 10. HIT 1. 2. 3. 4. 5. 6.	Todd Marchant Rick Nash David Vyborny David Vyborny S Brandon Dubinsky Derek MacKenzie Brandon Dubinsky Brandon Dubinsky Grant Marshall Boone Jenner	20:39 20:29 20:23 20:20 248 241 235 234 220 216	2003-04 2007-08 2003-04 2006-07 2016-17 2013-14 2015-16 2013-14 2001-02 2016-17
7. 8. 9. 10. HIT 1. 2. 3. 4. 5. 6. 7.	Todd Marchant Rick Nash David Vyborny David Vyborny S Brandon Dubinsky Derek MacKenzie Brandon Dubinsky Brandon Dubinsky Grant Marshall Boone Jenner Josh Anderson	20:39 20:29 20:23 20:20 248 241 235 234 220 216 214	2003-04 2007-08 2003-04 2006-07 2016-17 2013-14 2015-16 2013-14 2001-02 2016-17 2018-19
7. 8. 9. 10. HIT 1. 2. 3. 4. 5. 6. 7. 8.	Todd Marchant Rick Nash David Vyborny David Vyborny S Brandon Dubinsky Derek MacKenzie Brandon Dubinsky Brandon Dubinsky Grant Marshall Boone Jenner Josh Anderson Boone Jenner	20:39 20:29 20:23 20:20 248 241 235 234 220 216 214 213	2003-04 2007-08 2003-04 2006-07 2016-17 2013-14 2015-16 2013-14 2001-02 2016-17 2018-19 2015-16
7. 8. 9. 10. HIT 1. 2. 3. 4. 5. 6. 7. 8. 9.	Todd Marchant Rick Nash David Vyborny David Vyborny S Brandon Dubinsky Derek MacKenzie Brandon Dubinsky Brandon Dubinsky Grant Marshall Boone Jenner Josh Anderson Boone Jenner Boone Jenner	20:39 20:29 20:23 20:20 248 241 235 234 220 216 214 213 212	2003-04 2007-08 2003-04 2006-07 2016-17 2013-14 2015-16 2013-14 2001-02 2016-17 2018-19 2015-16 2013-14
7. 8. 9. 10. HIT 1. 2. 3. 4. 5. 6. 7. 8.	Todd Marchant Rick Nash David Vyborny David Vyborny S Brandon Dubinsky Derek MacKenzie Brandon Dubinsky Brandon Dubinsky Grant Marshall Boone Jenner Josh Anderson Boone Jenner	20:39 20:29 20:23 20:20 248 241 235 234 220 216 214 213	2003-04 2007-08 2003-04 2006-07 2016-17 2013-14 2015-16 2013-14 2001-02 2016-17 2018-19 2015-16
7. 8. 9. 10. HIT 1. 2. 3. 4. 5. 6. 7. 8. 9. 10.	Todd Marchant Rick Nash David Vyborny David Vyborny S Brandon Dubinsky Derek MacKenzie Brandon Dubinsky Brandon Dubinsky Grant Marshall Boone Jenner Josh Anderson Boone Jenner Boone Jenner	20:39 20:29 20:23 20:20 248 241 235 234 220 216 214 213 212	2003-04 2007-08 2003-04 2006-07 2016-17 2013-14 2015-16 2013-14 2001-02 2016-17 2018-19 2015-16 2013-14
7. 8. 9. 10. HIT 1. 2. 3. 4. 5. 6. 7. 8. 9. 10.	Todd Marchant Rick Nash David Vyborny David Vyborny S Brandon Dubinsky Derek MacKenzie Brandon Dubinsky Brandon Dubinsky Grant Marshall Boone Jenner Josh Anderson Boone Jenner Boone Jenner Nick Foligno	20:39 20:29 20:23 20:20 248 241 235 234 220 216 214 213 212 210	2003-04 2007-08 2003-04 2006-07 2016-17 2013-14 2015-16 2013-14 2015-16 2013-14 2013-14
7. 8. 9. 10. HIT 1. 2. 3. 4. 5. 6. 7. 8. 9. 10.	Todd Marchant Rick Nash David Vyborny David Vyborny S Brandon Dubinsky Derek MacKenzie Brandon Dubinsky Brandon Dubinsky Grant Marshall Boone Jenner Josh Anderson Boone Jenner Nick Foligno CKED SHOTS Ryan Murray	20:39 20:29 20:23 20:20 248 241 235 234 220 216 214 213 212 210	2003-04 2007-08 2003-04 2006-07 2016-17 2013-14 2001-02 2016-17 2018-19 2015-16 2013-14 2013-14
7. 8. 9. 10. HIT 1. 2. 3. 4. 5. 6. 7. 8. 9. 10. BLC 1. 2.	Todd Marchant Rick Nash David Vyborny David Vyborny S Brandon Dubinsky Derek MacKenzie Brandon Dubinsky Brandon Dubinsky Grant Marshall Boone Jenner Josh Anderson Boone Jenner Nick Foligno DCKED SHOTS Ryan Murray Mike Commodore	20:39 20:29 20:23 20:20 248 241 235 234 220 216 214 213 212 210	2003-04 2007-08 2003-04 2006-07 2016-17 2013-14 2015-16 2013-14 2015-16 2013-14 2013-14
7. 8. 9. 10. HIT 1. 2. 3. 4. 5. 6. 7. 8. 9. 10. BLC 1. 2. 3.	Todd Marchant Rick Nash David Vyborny David Vyborny S Brandon Dubinsky Derek MacKenzie Brandon Dubinsky Brandon Dubinsky Grant Marshall Boone Jenner Josh Anderson Boone Jenner Nick Foligno DCKED SHOTS Ryan Murray Mike Commodore Jan Hejda	20:39 20:29 20:23 20:20 248 241 235 234 220 216 214 213 212 210	2003-04 2007-08 2003-04 2006-07 2016-17 2013-14 2001-02 2016-17 2018-19 2015-16 2013-14 2013-14
7. 8. 9. 10. HIT 1. 2. 3. 4. 5. 6. 7. 8. 9. 10. BLC 1. 2.	Todd Marchant Rick Nash David Vyborny David Vyborny S Brandon Dubinsky Derek MacKenzie Brandon Dubinsky Brandon Dubinsky Grant Marshall Boone Jenner Josh Anderson Boone Jenner Nick Foligno DCKED SHOTS Ryan Murray Mike Commodore Jan Hejda Jan Hejda	20:39 20:29 20:23 20:20 248 241 235 234 220 216 214 213 212 210	2003-04 2007-08 2003-04 2006-07 2016-17 2013-14 2015-16 2013-14 2015-16 2013-14 2013-14 2015-16 2013-14 2015-16 2008-09 2010-11 2008-09
7. 8. 9. 10. HIT 1. 2. 3. 4. 5. 6. 7. 8. 9. 10. BLC 1. 2. 3. 4. 5.	Todd Marchant Rick Nash David Vyborny David Vyborny S Brandon Dubinsky Derek MacKenzie Brandon Dubinsky Brandon Dubinsky Grant Marshall Boone Jenner Josh Anderson Boone Jenner Nick Foligno DCKED SHOTS Ryan Murray Mike Commodore Jan Hejda	20:39 20:29 20:23 20:20 248 241 235 234 220 216 214 213 212 210	2003-04 2007-08 2003-04 2006-07 2016-17 2013-14 2001-02 2016-17 2018-19 2015-16 2013-14 2013-14 2015-16 2008-09 2010-11 2008-09 2005-06
7. 8. 9. 10. HIT 1. 2. 3. 4. 5. 6. 7. 8. 9. 10. BLC 1. 2. 3. 4.	Todd Marchant Rick Nash David Vyborny David Vyborny S Brandon Dubinsky Derek MacKenzie Brandon Dubinsky Brandon Dubinsky Brandon Dubinsky Grant Marshall Boone Jenner Josh Anderson Boone Jenner Nick Foligno DCKED SHOTS Ryan Murray Mike Commodore Jan Hejda Jan Hejda Radoslav Suchy	20:39 20:29 20:23 20:20 248 241 235 234 220 216 214 213 212 210	2003-04 2007-08 2003-04 2006-07 2016-17 2013-14 2015-16 2013-14 2015-16 2013-14 2013-14 2015-16 2013-14 2015-16 2008-09 2010-11 2008-09
7. 8. 9. 10. HIT 1. 2. 3. 4. 5. 6. 7. 8. 9. 10. BLC 1. 2. 3. 4. 5. 6.	Todd Marchant Rick Nash David Vyborny David Vyborny S Brandon Dubinsky Derek MacKenzie Brandon Dubinsky Brandon Dubinsky Brandon Dubinsky Grant Marshall Boone Jenner Josh Anderson Boone Jenner Boone Jenner Nick Foligno DCKED SHOTS Ryan Murray Mike Commodore Jan Hejda Jan Hejda Radoslav Suchy David Savard	20:39 20:29 20:23 20:20 248 241 235 234 220 216 214 213 212 210	2003-04 2007-08 2003-04 2006-07 2016-17 2013-14 2015-16 2013-14 2015-16 2013-14 2013-14 2015-16 2013-14 2015-16 2008-09 2010-11 2008-09 2005-06 2017-18
7. 8. 9. 10. HIT 1. 2. 3. 4. 5. 6. 7. 8. 9. 10. BLC 1. 2. 3. 4. 5. 6. 7.	Todd Marchant Rick Nash David Vyborny David Vyborny S Brandon Dubinsky Derek MacKenzie Brandon Dubinsky Brandon Dubinsky Brandon Dubinsky Grant Marshall Boone Jenner Josh Anderson Boone Jenner Boone Jenner Nick Foligno DCKED SHOTS Ryan Murray Mike Commodore Jan Hejda Jan Hejda Radoslav Suchy David Savard Jack Johnson	20:39 20:29 20:23 20:20 248 241 235 234 220 216 214 213 212 210 171 162 158 157 155 143 135	2003-04 2007-08 2003-04 2006-07 2016-17 2013-14 2015-16 2013-14 2015-16 2013-14 2013-14 2015-16 2008-09 2010-11 2008-09 2005-06 2017-18 2017-18
7. 8. 9. 10. HIT 1. 2. 3. 4. 5. 6. 7. 8. 9. 10. BLC 1. 2. 3. 4. 5. 6. 7. 8.	Todd Marchant Rick Nash David Vyborny David Vyborny S Brandon Dubinsky Derek MacKenzie Brandon Dubinsky Brandon Dubinsky Brandon Dubinsky Grant Marshall Boone Jenner Josh Anderson Boone Jenner Boone Jenner Nick Foligno DCKED SHOTS Ryan Murray Mike Commodore Jan Hejda Jan Hejda Radoslav Suchy David Savard Jack Johnson Jack Johnson	20:39 20:29 20:23 20:20 248 241 235 234 220 216 214 213 212 210 171 162 158 157 155 143 135 134	2003-04 2007-08 2003-04 2006-07 2016-17 2013-14 2015-16 2013-14 2015-16 2013-14 2013-14 2015-16 2008-09 2010-11 2008-09 2010-11 2008-09 2017-18 2017-18 2017-18
7. 8. 9. 10. HIT 1. 2. 3. 4. 5. 6. 7. 8. 9. 10. BLC 1. 2. 3. 4. 5. 6. 7. 8.	Todd Marchant Rick Nash David Vyborny David Vyborny S Brandon Dubinsky Derek MacKenzie Brandon Dubinsky Brandon Dubinsky Grant Marshall Boone Jenner Josh Anderson Boone Jenner Nick Foligno CKED SHOTS Ryan Murray Mike Commodore Jan Hejda Jan Hejda Radoslav Suchy David Savard Jack Johnson Ron Hainsey	20:39 20:29 20:23 20:20 248 241 235 234 220 216 214 213 212 210 171 162 158 157 155 143 135 134 133	2003-04 2007-08 2003-04 2006-07 2016-17 2013-14 2015-16 2013-14 2015-16 2013-14 2013-14 2015-16 2008-09 2010-11 2008-09 2010-11 2008-09 2017-18 2017-18 2016-17 2006-07

MULTI-POINT GAMES

Rick Nash

Artemi Panarin

25

24

2018-19

2008-09

1.

2.

Mike Sillinger

56.5

2002-03

TOP SINGLE SEASON

5	Í
2017-18	

					IOI				JENJ		
TAK	(EAWAYS			PFN	NALTY MINUTES			MU	LTI-POINT GAMES	2000	
1.	Artemi Panarin	70	2017-18	1.	Jared Boll	226	2007-08	1.	Pierre-Luc Dubois	12	2017-18
1.	Rick Nash	70 70	2008-09	2.	Jody Shelley	206	2007-08	1.	Zach Werenski	12	2017-18
3.	Seth Jones	67	2017-18	2. 3.	Derek Dorsett	150	2001-02	3.	Nikolai Zherdev	7	2010-17
3. 4.	Rick Nash	62			Ole-Kristian Tollefsen		2006-09	3. 4.	Jakub Voracek		2003-04
			2011-12	4.		123		4.		6	
5.	Ryan Johansen	60	2014-15	5.	Serge Aubin	107	2000-01		Serge Aubin	6	2000-01
6.	Seth Jones	59	2018-19	6.	Rick Nash	78	2002-03				
7.	Freddy Modin	58	2006-07	7.	Duvie Westcott	77	2002-03	MU	LTI-GOAL GAMES		
8.	Rick Nash	56	2007-08	8.	Rostislav Klesla	74	2001-02	1.	Serge Aubin	3	2000-01
9.	David Vyborny	55	2005-06	9.	Mike Blunden	59	2009-10	2.	Sonny Milanao	2	2017-18
10.	Vinny Prospal	53	2011-12	10.	Nikolai Zherdev	54	2003-04		William Karlsson	2	2015-16
	, ,								Boone Jenner	2	2013-14
D/	OKIE SKATE	00		PO	WER PLAY GOALS				Cam Atkinson	2	2011-12
		13		1.	Jaroslav Balastik	7	2005-06		Ryan Johansen	2	2011-12
GAI	MES PLAYED			2.	Pierre-Luc Dubois	6	2017-18		Jaroslav Balastik	2	2005-06
1.	Pierre-Luc Dubois	82	2017-18		Rick Nash	6	2002-03		Jaroslav Balastik	-	2005 00
2.	William Karlsson	81	2015-16	4.	Nikolai Zherdev	5	2002-03	ICE	TIME – ALL PLAYERS (N	AIN 40 G	MAEC)
	Serge Aubin	81	2000-01	4.		5			-		2016-17
4.	Jakub Voracek	80	2008-09		David Vyborny	5	2000-01	1.	Zach Werenski	20:55	
5.	David Vyborny	79	2000-01					2.	Ryan Murray	19:52	2013-14
6.	Zach Werenski	78	2016-17	SH	ORTHANDED GOALS			3.	Rostislav Klesla	18:52	2001-02
0.		78		1.	Lukas Sedlak	1	2016-17	4.	Pierre-Luc Dubois	16:38	2017-18
0	Gilbert Brule		2006-07					5.	Serge Aubin	16:20	2000-01
8.	Jared Boll	75	2007-08	GA	ME-WINNING GOALS				_		
	Rostislav Klesla	75	2001-02	1.	Boone Jenner	5	2013-14	ICE	TIME - FORWARDS (MI	N. 40 GAN	ΛES)
10.	Rick Nash	74	2002-03	2.	Pierre-Luc Dubois	4	2017-18	1.	Pierre-Luc Dubois	16:38	2017-18
				3.	Sonny Milano	3	2017-18	2.	Serge Aubin	16:20	2000-01
POI	NTS			٥.							2000-01
1.	Pierre-Luc Dubois	48	2017-18		Ryan Johansen	3	2011-12	3.	Nikolai Zherdev	16:10	
2.	Zach Werenski	47	2016-17		Jared Boll	3	2007-08	4.	Alexander Wennberg	15:37	2014-15
3.	Rick Nash	39	2002-03					5.	David Vyborny	15:25	2000-01
				SH	OTS ON GOAL						
4.	Jakub Voracek	38	2008-09	1.	Zach Werenski	188	2016-17	G	DALTENDERS		
5.	Nikolai Zherdev	34	2003-04	2.	Pierre-Luc Dubois	165	2017-18				
6.	David Vyborny	32	2000-01	3.	Jaroslav Balastik	158	2005-06	GAI	MES PLAYED		
7.	Serge Aubin	30	2000-01	4.	Rick Nash	154	2002-03	1.	Marc Denis	77	2002-03
8.	Boone Jenner	29	2013-14			137		2.	Marc Denis	66	2003-04
9.	Derick Brassard	25	2008-09	5.	Nikolai Zherdev	137	2003-04	3.	Sergei Bobrovsky	65	2017-18
10.	Sonny Milano	22	2017-18						,		
10.	Jaroslav Balastik	22	2005-06		DOTING PERCENTAGE (_		4.	Sergei Bobrovsky	63	2016-17
	JaiOsiav Dalastik	22	2005-00	1.	Matt Calvert	22.0	2010-11	5.	Sergei Bobrovsky	62	2018-19
	A1.C			2.	Sonny Milano	20.3	2017-18	6.	Steve Mason	61	2008-09
GO				3.	Boone Jenner	12.6	2013-14	7.	Steve Mason	58	2009-10
1.	Pierre-Luc Dubois	20	2017-18	4.	Lukas Sedlak	12.3	2016-17		Sergei Bobrovsky	58	2013-14
2.	Rick Nash	17	2002-03	5.	Pierre-Luc Dubois	12.1	2017-18	9.	Fredrik Norrena	55	2006-07
3.	Boone Jenner	16	2013-14	٥.	riene Ede Dabois	.2	2017 10				
4.	Sonny Milano	14	2017-18	EAC	E-OFF WINNING PERC	ENTAGE		10.	Steve Mason	54	2010-11
5.	Nikolai Zherdev	13	2003-04			ENTAGE			Pascal Leclaire	54	2007-08
	Serge Aubin	13	2000-01		n. 100 attempts)	F.C. F	2006.07				
	David Vyborny	13	2000-01	1.	Geoff Platt	56.5	2006-07	MIN	IUTES PLAYED		
8.	Jaroslav Balastik	12	2005-06	2.	Lukas Sedlak	52.4	2016-17	1.	Marc Denis	4,511	2002-03
9.	Zach Werenski			3.	Serge Aubin	51.3	2000-01	2.	Sergei Bobrovsky	3,912	2017-18
9.		11	2016-17	4.	Dan Fritsche	48.9	2005-06	3.	Marc Denis	3,796	2003-04
	Matt Calvert	11	2010-11	5.	Michael Chaput	48.6	2014-15	4.	Sergei Bobrovsky	3,707	2016-17
					•			5.	Steve Mason	3,664	2008-09
	SISTS			PO	INTS BY DEFENSEMAN						2008-09
1.	Zach Werenski	36	2016-17	1.	Zach Werenski	47	2016-17	6.	Sergei Bobrovsky	3,557	
2.	Jakub Voracek	29	2008-09	2.	Ryan Murray	21	2013-14	7.	Sergei Bobrovsky	3,299	2013-14
3.	Pierre-Luc Dubois	28	2017-18		,			8.	Steve Mason	3,201	2009-10
4.	Rick Nash	22	2002-03	3.	Grant Clitsome	19	2010-11	9.	Ron Tugnutt	3,129	2000-01
5.	Nikolai Zherdev	21	2003-04	4.	Derrick Walser	17	2002-03	10.	Steve Mason	3,027	2010-11
				5.	Rostislav Klesla	16	2001-02			- / -	
6.	David Vyborny	19	2000-01					GO	ALS-AGAINST AVERAG	F	
7.	Ryan Murray	17	2013-14	GO	ALS BY DEFENSEMAN					_	
	Serge Aubin	17	2000-01	1.	Zach Werenski	11	2016-17		n. 20 games played)	2.00	2012 12
9.	Alexander Wennberg	16	2014-15	2.	Rostislav Klesla	8	2001-02	1.	Sergei Bobrovsky	2.00	2012-13
10.	Grant Clitsome	15	2010-11	2. 3.	Ryan Murray	4	2001-02	2.	Sergei Bobrovsky	2.06	2016-17
	Derick Brassard	15	2008-09	5.				3.	Pascal Leclaire	2.25	2007-08
		-			Grant Clitsome	4	2010-11	4.	Steve Mason	2.29	2008-09
DII	JS/MINUS RATING (MIN	40 GAN	AFS)		Derrick Walser	4	2002-03				2013-14
1.	Zach Werenski	. 40 GAN 17	2016-17					5.	Sergei Bobrovsky	2.38	
				HA.	T TRICKS			6.	Sergei Bobrovsky	2.42	2017-18
2.	Jakub Voracek	11	2008-09	1.	Pierre-Luc Dubois	1	2017-18	7.	Ron Tugnutt	2.44	2000-01
3.	Lukas Sedlak	10	2016-17		Cam Atkinson	1	2011-12	8.	Marc Denis	2.56	2003-04
4.	Pierre-Luc Dubois	8	2017-18		Matt Calvert	1	2010-11	9.	Sergei Bobrovsky	2.58	2018-19
5.	Markus Nutivaara	7	2016-17		Nikita Filatov	1	2008-09	10.	Joonas Korpisalo	2.60	2015-16
					MINICALIIIALUV		2000-03	10.	voorias korpisalo	∠.00	2013-10

2011-12

Curtis Sanford

2.60

TOP SINGLE SEASONS - GOALTENDERS continued

SAV	SAVE PERCENTAGE						
(mii	(min. 20 games played)						
1.	Sergei Bobrovsky	.932	2012-13				
2.	Sergei Bobrovsky	.931	2016-17				
3.	Sergei Bobrovsky	.923	2013-14				
4.	Sergei Bobrovsky	.921	2017-18				
5.	Joonas Korpisalo	.919	2015-16				
	Pascal Leclaire	.919	2007-08				
7.	Sergei Bobrovsky	.918	2014-15				
	Marc Denis	.918	2003-04				
9.	Ron Tugnutt	.917	2000-01				
10.	Steve Mason	.915	2008-09				

WII	NS		
1.	Sergei Bobrovsky	41	2016-17
2.	Sergei Bobrovsky	37	2018-19
	Sergei Bobrovsky	37	2017-18
4.	Steve Mason	33	2008-09
5.	Sergei Bobrovsky	32	2013-14
6.	Sergei Bobrovsky	30	2014-15
7.	Marc Denis	27	2002-03
8.	Steve Mason	24	2010-11
	Pascal Leclaire	24	2007-08
	Fredrik Norrena	24	2006-07

	10		
1.	Sergei Bobrovsky	41	2016-17
2.	Sergei Bobrovsky	37	2018-19
	Sergei Bobrovsky	37	2017-18
4.	Steve Mason	33	2008-09
5.	Sergei Bobrovsky	32	2013-14
6.	Sergei Bobrovsky	30	2014-15
7.	Marc Denis	27	2002-03
8.	Steve Mason	24	2010-11
	Pascal Leclaire	24	2007-08
	Fredrik Norrena	24	2006-07
109	SSES		
1.	Marc Denis	41	2002-03
2.	Marc Denis	36	2003-04
3.	Ron Tugnutt	27	2001-02
4.	Steve Mason	26	2011-12
	Steve Mason	26	2009-10
6.	Marc Denis	25	2005-06
	Ron Tugnutt	25	2000-01
8.	Sergei Bobrovsky	24	201819

24

23

2001-02

2006-07

	_		
TIE	S		
1.	Marc Denis	8	2002-03
2.	Marc Denis	7	2003-04
3.	Marc Denis	5	2001-02
	Ron Tugnutt	5	2000-01
5.	Marc Denis	4	2000-01
6.	Ron Tugnutt	3	2001-02
7.	Fred Brathwaite	1	2003-04
SH	UTOUTS		
1.	Steve Mason	10	2008-09
2.	Sergei Bobrovsky	9	2018-19
	Pascal Leclaire	9	2007-08
4.	Sergei Bobrovsky	7	2016-17
5.	Sergei Bobrovsky	5	2017-18

CAREER LEADERS

GAMES PLAYED				
Rick Nash	674			
Fedor Tyutin	553			
David Vyborny	543			
Cam Atkinson	527			
Jared Boll	518			
Rostislav Klesla	515			
Nick Foligno	490			
David Savard	489			
R.J. Umberger	445			
Jack Johnson	445			
	Rick Nash Fedor Tyutin David Vyborny Cam Atkinson Jared Boll Rostislav Klesla Nick Foligno David Savard R.J. Umberger			

POINTS		
1.	Rick Nash	547
2.	Cam Atkinson	342
3.	David Vyborny	317
4.	Nick Foligno	287
5.	R.J. Umberger	250
6.	Brandon Dubinsky	225
7.	Boone Jenner	199
8.	Ryan Johansen	193
9.	Fedor Tyutin	185
10.	Nikolai Zherdev	181

10.	Nikolai Zherdev	181
GOALS		
1.	Rick Nash	289
2.	Cam Atkinson	186
3.	Nick Foligno	125
4.	R.J. Umberger	120
5.	David Vyborny	113
6.	Boone Jenner	102
7.	Geoff Sanderson	88
8.	Ryan Johansen	79
9.	Nikolai Zherdev	76
10.	Brandon Dubinsky	72
	Matt Calvert	72

ASSIST	S		
1.	Rick Nash	258	
2.	David Vyborny	204	
3	Nick Foligno	162	
4.	Cam Atkinson	156	
5.	Brandon Dubinsky	153	
6.	Fedor Tyutin	146	
7	Alexander Wennberg	144	
8.	R.J. Umberger	130	
9.	Seth Jones	126	
10.	Jack Johnson	118	
PLUS/MINUS RATING (MIN. 100 GP)			

Marc Denis

10. Fredrik Norrena

PLUS/N	MINUS RATING (MIN. 100	GP)
1.	David Savard	46
2.	Artemi Panarin	37
3.	Josh Anderson	35
4.	Cam Atkinson	31
5.	Pierre-Luc Dubois	24
	Brandon Saad	24
7.	Markus Nutivaara	23
	Jan Hejda	23
9.	Oliver Bjorkstrand	22
	Nick Foligno	22
	Ryan Murray	22

PENA	LTY MINUTES	
1.	Jared Boll	1,195
2.	Jody Shelley	1,02
3.	Derek Dorsett	727
4.	Rick Nash	568
5.	Rostislav Klesla	508
6.	Brandon Dubinsky	448
7.	Tyler Wright	436
8.	Nick Foligno	376
9.	Jason Chimera	372
10.	Fedor Tyutin	351

PO 1. 2. 3. 4. 5.	WER PLAY GOALS Rick Nash R.J. Umberger Cam Atkinson David Vyborny Geoff Sanderson	83 40 38 36 34
SH ⁰ 1. 2. 3. 4. 5.	Rick Nash Cam Atkinson David Vyborny Matt Calvert R.J. Umberger Antoine Vermette Derek MacKenzie Brandon Dubinsky	14 12 7 6 5 5 5
GA 1. 2. 3. 4. 5.	ME-WINNING GOALS Rick Nash Cam Atkinson Nick Foligno Boone Jenner David Vyborny	44 38 20 19 17
5H 1. 2. 3. 4. 5.	OTS ON GOAL Rick Nash Cam Atkinson R.J. Umberger Boone Jenner Nick Foligno	2,278 1,577 1,107 1,003 974
SH (1. 2.	OOTING PERCENTAGE (Scott Hartnell Pierre-Luc Dubois	MIN. 200 SHOTS) 14.0 13.9

Mike Sillinger

Espen Knutsen

Artemi Panarin

13.7

13.3

13.1

3.

4.

CAREER LEADERS

HAT TRICKS DEFENSEMEN OVERTIME/SHOOTOUT LOSSES								
1.	Cam Atkinson	6				1.	Sergei Bobrovsky	27 (14/13)
2.	Rick Nash	5		PLAYED		1.	Steve Mason	27 (8/19)
3.	Tyler Wright	3	1.	Fedor Tyutin	553	3.	Pascal Leclaire	
4.	Scott Hartnell	2	2.	Rostislav Klesla	515	5.		12 (4/8)
	Nick Foligno	2	3.	David Savard	489	_	Mathieu Garon	12 (6/6)
	Jeff Carter	2	4. 5.	Jack Johnson	445 320	5.	Fredrik Norrena	11 (3/8)
	Geoff Sanderson	2	Э.	Ryan Murray	320	SHUTO	NITC	
	R.J. Umberger	2	POINT	c		1.	Sergei Bobrovsky	33
9.	Boone Jenner	1	1.	Fedor Tyutin	185	2.	Steve Mason	19
	Pierre-Luc Dubois	1	2.	Seth Jones	165	2. 3.	Marc Denis	12
	Artemi Panarin	1	3	Jack Johnson	154	3. 4.	Pascal Leclaire	10
	Thomas Vanek	1	4.	David Savard	149	 5.	Ron Tugnutt	6
	Brandon Saad	1	5.	Rostislav Klesla	133	٥.	non rugnutt	O
	Bryan Berard	1	٥.	Hostisiav raesia	133	GOALS	-AGAINST AVERAGE (M	IN. 70 GAMES)
	Matt Calvert	1	GOALS	;		1.	Sergei Bobrovsky	2.40
	Nikita Filatov	1	1.	Rostislav Klesla	41	2.	Ron Tugnutt	2.62
	Kristian Huselius	1	2.	David Savard	40	3.	Mathieu Garon	2.77
	Espen Knutsen	1	3.	Seth Jones	39	4.	Fredrik Norrena	2.79
	Deron Quint	1		Fedor Tyutin	39	5.	Pascal Leclaire	2.82
	David Vyborny	1	5.	Zach Werenski	38			
	Ray Whitney	1				SAVE P	ERCENTAGE (MIN. 70 G	AMES)
LUTC			ASSIST			1.	Sergei Bobrovsky	.921
HITS	Duan dan Dukindur	1 225	1.	Fedor Tyutin	146	2.	Ron Tugnutt	.910
1.	Brandon Dubinsky	1,225	2.	Seth Jones	126	3.	Curtis McElhinney	.909
2. 3.	Nick Foligno Boone Jenner	1,168	3.	Jack Johnson	118	4.	Joonas Korpisalo	.907
3. 4.	Jared Boll	1,106 970	4.	David Savard	109		Pascal Leclaire	.907
4. 5.	David Savard	893	5.	James Wisniewski	95			
5. 6.	Fedor Tyutin	790				SAVES		
7.	Derek MacKenzie	741		TY MINUTES		1.	Sergei Bobrovsky	10,193
8.	Jack Johnson	733	1.	Rostislav Klesla	508	2.	Marc Denis	7,251
9.	Rick Nash	674	2.	Fedor Tyutin	351	3.	Steve Mason	5,919
10.	Derek Dorsett	667	3.	Duvie Westcott	299	4.	Pascal Leclaire	3,161
	Delett Dollott		4.	Ole-Kristian Tollefsen	273 272	5.	Ron Tugnutt	2,477
BLOCK	CED SHOTS		5.	David Savard	2/2	CHOTC	AGAINST	
1.	Jack Johnson	765					Sergei Bobrovsky	11,067
2.	Fedor Tyutin	741				1. 2.	Marc Denis	8,016
3.	David Savard	706		ALTENDERS		3.	Steve Mason	6,553
4.	Rostislav Klesla	544	GAMES	PLAYED		3. 4.	Pascal Leclaire	3,485
5.	Ryan Murray	543	1.	Sergei Bobrovsky	373	 5.	Ron Tugnutt	2,723
6.	Jan Hejda	538	2.	Marc Denis	266	٥.	non ragnatt	2,723
7.	Seth Jones	451	3.	Steve Mason	232	ASSIST	'S	
8.	Boone Jenner	366	4.	Pascal Leclaire	125	1.	Sergei Bobrovsky	8
9.	Kris Russell	365	5.	Fredrik Norrena	100	2.	Steve Mason	5
10.	Adam Foote	337				3.	Marc Denis	4
				'ES PLAYED	24.004		Pascal Leclaire	4
TAKEA			1.	Sergei Bobrovsky	21,804	5.	Curtis McElhinney	2
1.	Rick Nash	363	2.	Marc Denis	15,259		Ron Tugnutt	2
2.	Cam Atkinson	260	3.	Steve Mason	13,137		•	
3.	Nick Foligno	253	4. 5.	Pascal Leclaire	6,898 5,631	PENAL	TY MINUTES	
4.	R.J. Umberger	221 203	5.	Ron Tugnutt	5,631	1.	Marc Denis	22
5. 6.	Boone Jenner Brandon Dubinsky	189	WINS			2.	Sergei Bobrovsky	18
7.	Alexander Wennberg	181	1.	Sergei Bobrovsky	213	3.	Steve Mason	8
7. 8.	Seth Jones	174	2.	Steve Mason	96	4.	Fredrik Norrena	6
9.	Matt Calvert	160	3.	Marc Denis	84		Pascal Leclaire	6
9. 10.	Ryan Johansen	154	3. 4.	Pascal Leclaire	45			
10.	rtyarraoriariaeri	131	5.	Joonas Korpisalo	41			
CONSE	CUTIVE GAMES PLAYED							
1.	R.J. Umberger	288	LOSSE	S				
	10/10/08-1/10/12		1.	Marc Denis	146			
2.	Jason Chimera	243	2.	Sergei Bobrovsky	130			
	10/9/05-4/5/08		3.	Steve Mason	99			
3.	Antoine Vermette	241	4.	Pascal Leclaire	55			
	3/7/09-2/21/12		5.	Ron Tugnutt	52			
4.	Ryan Johansen	202						
	2/24/13-10/22/15		TIES					
5.	David Vyborny	194	1.	Marc Denis	24			
	10/17/02-12/20/05		2.	Ron Tugnutt	8			
			3.	Fred Brathwaite	1			

CAREER LEADERS

TOP 50 SCORING LEADERS															
	Pos	Player	GP	TOI/GP	G	Α	Р	+/-	PIM	PP	SH	GWG	ОТ	S	S %
1.	R	Rick Nash	674	18:53	289	258	547	-71	568	83	14	44	6	2,278	12.7
2.	R	Cam Atkinson	527	17:32	186	156	342	31	136	38	12	38	5	1,577	11.8
3.	R	David Vyborny	543	17:50	113	204	317	-48	228	36	7	17	4	920	1 2.3
4.	L	Nick Foligno	490	17:38	125	162	287	22	376	30	0	20	3	974	12.8
5.	C	R.J. Umberger	445	18:21	120	130	250	-33	200	40	5	15	3	1107	10.8
6.	C	Brandon Dubinsky	430	17:06	72	153	225	0	448	11	5	11	1	764	9.4
7.	C	Boone Jenner	419	16:12	102	97	199	7	267	18	4	19	0	1,003	10.2
8.	C	Ryan Johansen	309	16:50	79	114	193	-16	144	18	2	10	2	710	11.1
9.	D	Fedor Tyutin	553	22:10	39	146	185	-22	351	11	1	3	1	792	4.9
10.	R	Nikolai Zherdev	283	17:28	76	105	181	-52	164	25	0	6	0	749	10.1
11.	C	Alexander Wennberg	358	16:38	35	144	179	10	69	8	1	8	1	429	8.2
12.	C	Derick Brassard	309	15:34	58	111	169	-42	184	19	0	8	1	568	10.2
13.	L	Artemi Panarin	160	20:00	55	114	169	37	49	13	0	13	5	419	13.1
14.	L	Geoff Sanderson	261	17:12	88	80	168	-25	126	34	2	12	1	795	11.1
15.	D	Seth Jones	269	24:35	39	126	165	8	94	9	0	11	7	668	5.8
16.	D	Jack Johnson	445	23:21	36	118	154	-19	198	14	0	7	1	730	4.9
17.	C	Antoine Vermette	241	18:55	61	91	152	-10	112	12	5	8	2	478	12.8
18.	L	Matt Calvert	416	14:06	72	77	149	-24	273	7	6	9	1	614	11.7
19.	D	David Savard	489	20:28	40	109	149	46	272	6	0	5	0	736	5.4
20.	L	Scott Hartnell	234	14:58	64	82	146	4	275	20	0	4	1	458	14.0
21.	C	Manny Malhotra	344	16:07	53	92	145	-6	203	6	1	10	0	542	9.8
22.	L	Kristian Huselius	189	18:23	58	84	142	-22	92	19	1	8	0	470	12.3
23.	L	Ray Whitney	151	20:38	45	95	140	-49	36	14	2	5	1	448	10.0
24.	L	Jason Chimera	331	15:17	62	74	136	-12	372	6	4	12	2	683	9.1
25.	R	Jakub Voracek	241	15:05	39	95	134	1	96	6	0	4	2	438	8.9
26.	D	Rostislav Klesla	515	20:34	41	92	133	-50	508	8	0	4	1	747	5.5
27.	D	Zach Werenski	237	22:08	38	90	128	13	48	9	0	5	2	563	6.7
28.	D	James Wisniewski	209	22:49	26	95	121	-24	147	16	0	5	1	454	5.7
29.	C	Sergei Fedorov	185	19:39	39	74	113	-11	150	15	3	5	1	399	9.8
30.	R	Josh Anderson	241	15:16	64	47	111	35	195	4	2	13	2	558	11.5
31.	C	Pierre-Luc Dubois	164	17:11	47	62	109	24	113	8	0	9	2	339	13.9
32.	C	Tyler Wright	309	16:23	57	51	108	-96	436	13	3	9	3	504	11.3
33.	C	Espen Knutsen	188	17:48	27	81	108	-51	99	10	2	2	0	203	13.3
34.	L	Brandon Saad	160	17:07	55	51	106	-24	22	7	0	11	0	443	1 2.4
35.	C	Mark Letestu	253	14:50	44	58	102	-4	36	12	4	4	1	398	11.1
36.	D	Ryan Murray	320	20:23	13	88	101	22	100	5	0	0	0	317	4.1
37.	R	Oliver Bjorkstrand	197	13:36	44	53	97	22	23	6	0	6	0	404	10.9
38.	C	Andrew Cassels	137	19:37	26	68	94	-28	56	11	1	5	1	204	12.7
39.	C	Mike Sillinger	155	20:01	38	48	86	-56	106	17	3	8	0	278	13.7
40.	L	Fredrik Modin	176	17:34	39	46	85	-6	110	10	0	7	1	409	9.5
41.	L	Vinny Prospal	130	17:23	28	57	85	-8	68	7	0	2	0	250	11.2
42.	C	Artem Anisimov	168	16:29	40	44	84	-14 12	40 127	4	2	10	2	318	12.6
43. 44.	D	Ron Hainsey Kris Russell	213 288	21:27	19	64	83 79	-13 -29	137	16	0	0 3	0	378 392	5.0
	D			16:49	18 16	61 56			124	3	0		1		4.6
45. 46.	D C	Jaroslav Spacek Derek MacKenzie	153 279	24:09	16 31	56 38	72 69	-45 10	139	8	2 5	4 3	3 0	303	5.3
46. 47.	D	Jan Hejda	302	10:27 21:22	31 11	38 56	69 67	19 23	155 163	1 1	0	3 1	0	274 279	11.3 3.9
47. 48.	R	Derek Dorsett	302 280	12:37	27	38	67 65	-32	727	2	1	2	0	279 403	3.9 6.7
48. 49.	r C	Dan Fritsche	206	12:37	27 29	38 34	63	-32 -14	91	6	2	8	0	302	9.6
49 . 50.	R	Jared Boll	518	7:48	29 27	3 4 35	62	-1 4 -49	1,195	1	0	5	0	363	9.0 7.4
50.	n	Jaieu Duli	210	7. 4 0	21	33	02	-49	1,195	ı	U	5	U	202	7.4

TOP 5 GOALTENDING LEADERS

Rank	Player	GP	W	L	T	OT	SA	GA	GAA	SV	SV%	SO	MIN
1.	Sergei Bobrovsky	374	213	130	0	27	11,067	874	2.40	10,193	.921	33	21,804:28
2.	Steve Mason	232	96	99	0	27	6,553	634	2.90	5,919	0.903	19	13,137:21
3.	Marc Denis	266	84	146	24	1	8,016	765	3.01	7,251	0.905	12	15,258:43
4.	Pascal Leclaire	125	45	55	0	12	3,485	324	2.82	3,161	0.907	10	6,898:11
5.	Joonas Kornisalo	90	41	31	0	9	2.585	241	2.89	2.344	0.907	1	5.002:57

STREAKS

IONGEST	WINNING	CTDEAK
LUNGESI	ONIINIAIIAG	JINEAN

1.	11/29/16-1/3/17	16
2.	3/4-3/22/18	10
3.	3/18-4/4/15	9
4.	1/6-1/23/14	8
5.	12/1-12/16/14	7

LONGEST POINT STREAK

1.	11/25/16-1/3/17 (17-0-1)	18
2.	3/18-4/11/15 (12-0-1)	13
3.	2/26-3/22/13 (8-0-4)	12
4.	3/4-3/22/18 (10-0-0)	10
5.	12/1-12/20/14 (8-0-1)	9

LONGEST WINLESS STREAK

1.	10/24-11/11/14 (0-8-1)	9
	12/10-12/26/09 (0-7-2)	9
	12/4-12/23/03 (0-6-1-2)	9
4.	10/9-10/22/15 (0-8-0)	8
	10/7-10/22/11 (0-7-1)	8
	11/10-11/24/06 (0-7-1)	8
	3/3-3/18/04 (0-8-0-0)	8
	11/17-12/3/00 (0-8-0-0)	8

LONGEST LOSING STREAK

1.	10/9-10/22/15	8
	3/3-3/18/04	8
	11/17-12/3/00	8
3.	11/11-11/25/05	7
4.	10/24-11/4/14	6
	11/10-11/20/06	6
	2/15-2/25/03	6
	10/20-11/1/01	6

LONGEST HOME WINNING STREAK

1.	2/24-3/22/18	8
	11/29/16-1/3/17	8
3.	10/21-11/18/16	7
4.	3/24-4/10/15	6
	12/26/07-1/15/08	6

LONGEST HOME POINT STREAK

LONGE	SI HOME POINT SINEA	n
1.	2/11-3/31/13 (9-0-3)	12
2.	2/24-3/22/18 (8-0-0)	8
	11/29/16-1/3/17 (8-0-0)	8
	10/21-11/21/16 (7-0-1)	8
5.	3/24-4/10/15 (6-0-0)	6
	1/30-3/13/14 (5-0-1)	6
	12/26/07-1/15/08 (6-0-0)	6
	1/20-2/12/03 (4-0-2-0)	6
	11/13-11/27/01 (4-0-1-1)	6
	1/15-2/10/01 (4-0-1-1)	6

LONGEST HOME WINLESS STREAK

1.	12/4-12/31/03 (0-6-1-1)	8
	10/4-11/9/01 (0-6-2-0)	8
3.	1/29-3/7/08 (0-4-3)	7
	1/26-2/28/02 (0-4-1-2)	7
5.	10/9-11/10/15 (0-6-0)	6
	3/9-3/27/11 (0-4-2)	6

LONGEST HOME LOSING STREAK

1.	10/9-11/10/15	6
	10/12-11/9/01	6
3.	2/24-3/7/15	5
	11/11-11/25/05	5
	12/19-12/31/03	5
	11/17-12/2/00	5

LONGEST ROAD WINNING STREAK

1.	12/1-12/31/16	8
	3/6-3/28/15	8
3.	3/4-3/29/18	6
	1/19-2/18/11	6
5.	3/24-4/6/19	5
	11/4-11/24/10	5

LONGEST ROAD POINT STREAK

-0		••
1.	11/20-12/31/16 (10-0-1)	11
2.	3/6-4/11/15 (9-0-1)	10
3.	1/15-2/18/11 (6-0-2)	8
4.	3/4-/4\\\-3/31/18 (6-0-1)	7
	3/7-4/8/09 (4-0-3)	7

LONGEST ROAD WINLESS STREAK

1.	10/9-12/20/03 (0-11-1-2)	14
2.	11/21-1/5/10 (0-9-4)	13
3.	1/10-2/23/04 (0-8-3-0)	11
4.	12/15-1/30/02 (0-9-1-0)	10
5.	10/12-11/20/05 (0-9-0)	9

LONGEST ROAD LOSING STREAK

1.	10/12-11/20/05	9
2.	2/18-3/24/03	8
3.	10/8-11/5/11	7
4.	1/23-2/18/13	6
	2/4-2/23/04	6

LONGEST SHUTOUT STREAK

Overall 199:19 12/23/08-1/2/09 Home 193:41 2/19-3/10/17 Road 166:06 12/1-1/9/06

LONGEST SCORELESS STREAK

Overall 219:46 12/1-12/10/01 Home 178:48 3/15-3/27/11 Road 207:07 3/26-4/5/01

MOST CONSECUTIVE OVERTIME GAMES

Overall 6 12/9-12/20/14 (2OTW, 3SOW, 1OTL) Home 4 11/27-12/12/15 (1OTW, 2OTL, 1SOL) 4 12/9-12/20/14 (1OTW, 2SOW, 1OTL) 4 2/26-3/7/13 (2OTW, 1SOW, 1OTL) Road 4 3/24-4/8/09 (1SOW, 1OTL, 2SOL)

MOST CONSECUTIVE GAMES WITHOUT BEING SHUT OUT

Overall 51 4/8/09-1/12/10 Home 45 3/20/07-3/26/08 Road 45 1/9/09-1/12/10

MOST CONSECUTIVE GAMES SCORING A POWER PLAY GOAL

Overall 8 10/10-10/27/02 (10 goals) Home 14 11/22/06-1/27/07 (22 goals) Road 6 1/12-2/9/19 (6 goals)

MOST CONSECUTIVE GAMES ALLOWING A POWER PLAY GOAL

Overall 10 2/18-3/9/07 (16 goals) Home 9 2/18-4/1/07 (14 goals allowed)

Road 9 3x, most recent, 1/18-3/3/07 (17 goals)

MOST CONSECUTIVE GAMES SCORING A SHORTHANDED GOAL

Overall	3	11/7/02-11/12/02 (3 goals)
Home	3	2x, most recent,
		3/9-3/15/19 (3 goals)
Road	3	12/26/02-1/3/03 (3 goals)

MOST CONSECUTIVE GAMES ALLOWING A SHORTHANDED GOAL

Overall	4	1/7-1/14/11 (4 goals)
Home	2	4x, most recent,
		1/11-1/14/11 (2 goals)
Road	2	9x, most recent, 3/20-3/27/18

(2 goals)

BEST RECORD (BY POINTS) AT EACH GAME

				AT EACH GAME					
GAME	MOST PTS	# TIMES	LAST TIME	RECORD	GAME	MOST PTS	# TIMES	LAST TIME	RECORD
1	2	8x	2018-19	1-0-0	42	62	1x	2016-17	29-9-4
2	4	2x	2014-15	2-0-0	43	64	1x	2016-17	30-9-4
3	5	1x	2006-07	2-0-1	44	64	1x	2016-17	30-10-4
4	6	5x	2018-19	3-1-0	45	66	1x	2016-17	31-10-4
5	8	2x	2017-18	4-1-0	46	68	1x	2016-17	32-10-4
6	10	2x	2017-18	5-1-0	47	68	1x	2016-17	32-11-4
7	10	2x	2017-18	5-2-0	48	68	1x	2016-17	32-12-4
8	10	3x	2017-18	5-3-0	49	70	1x	2016-17	33-12-4
9	12	3x	2017-18	6-3-0	50	71	1x	2016-17	33-12-5
10	14	1x	2017-18	7-3-0	51	71	1x	2016-17	33-13-5
11	15	1x	2007-08	7-3-1	52	73	1x	2016-17	34-13-5
12	16	3x	2017-18	8-4-0	53	73	1x	2016-17	34-14-5
13	18	2x	2017-18	9-4-0	54	75	1x	2016-17	35-14-5
14	19	1x	2017-18	9-4-1	55	75	1x	2016-17	35-15-5
15	20	1x	2016-17	9-4-2	56	77	1x	2016-17	36-15-5
16	22	1x	2016-17	10-4-2	57	79	1x	2016-17	37-15-5
17	23	1x	2016-17	10-4-3	58	79	1x	2016-17	37-16-5
18	24	1x	2010-11	12-6-0	59	81	1x	2016-17	38-16-5
19	26	1x	2010-11	13-6-0	60	83	1x	2016-17	39-16-5
20	28	1x	2010-11	14-6-0	61	84	1x	2016-17	39-16-6
21	28	2x	2016-17	12-5-4	62	86	1x	2016-17	40-16-6
22	30	1x	2016-17	13-5-4	63	86	1x	2016-17	40-17-6
23	32	1x	2016-17	14-5-4	64	88	1x	2016-17	41-17-6
24	34	1x	2016-17	15-5-4	65	90	1x	2016-17	42-17-6
25	36	1x	2016-17	16-5-4	66	92	1x	2016-17	43-17-6
26	38	1x	2016-17	17-5-4	67	92	1x	2016-17	43-18-6
27	40	1x	2016-17	18-5-4	68	94	1x	2016-17	44-18-6
28	42	1x	2016-17	19-5-4	69	96	1x	2016-17	45-18-6
29	44	1x	2016-17	20-5-4	70	98	1x	2016-17	46-18-6
30	46	1x	2016-17	21-5-4	71	100	1x	2016-17	47-18-6
31	48	1x	2016-17	22-5-4	72	100	1x	2016-17	47-19-6
32	50	1x	2016-17	23-5-4	73	101	1x	2016-17	47-19-7
33	52	1x	2016-17	24-5-4	74	103	1x	2016-17	48-19-7
34	54	1x	2016-17	25-5-4	75	105	1x	2016-17	49-19-7
35	56	1x	2016-17	26-5-4	76	106	1x	2016-17	49-19-8
36	58	1x	2016-17	27-5-4	77	106	1x	2016-17	49-20-8
37	58	1x	2016-17	27-6-4	78	106	1x	2016-17	49-21-8
38	58	1x	2016-17	27-7-4	79	106	1x	2016-17	49-22-8
39	60	1x	2016-17	28-7-4	80	106	1x	2016-17	49-23-8
40	60	1x	2016-17	28-8-4	81	106	1x	2016-17	49-24-8
41	62	1x	2016-17	29-8-4	82	108	1x	2016-17	50-24-8



BEST HOME RECORD (BY POINTS) AT EACH GAME

GAME	MOST PTS	# TIMES	LAST TIME	RECORD	GAME	MOST PTS	#TIMES	LAST TIME	RECORD
1	2	7x	2017-18	1-0-0	22	35	1x	2016-17	17-4-1
2	4	5x	2017-18	2-0-0	23	35	1x	2016-17	17-5-1
3	6	2x	2009-10	3-0-0	24	37	1x	2016-17	18-5-1
4	6	2x	2009-10	3-1-0	25	37	1x	2016-17	18-6-1
5	7	2x	2009-10	3-1-1	26	37	1x	2016-17	18-7-1
6	9	1x	2007-08	4-1-1	27	39	1x	2016-17	19-7-1
7	11	1x	2007-08	5-1-1	28	39	1x	2016-17	19-8-1
8	12	1x	2016-17	6-2-0	29	41	1x	2016-17	20-8-1
9	14	1x	2016-17	7-2-0	30	43	1x	2016-17	21-8-1
10	15	1x	2016-17	7-2-1	31	43	1x	2016-17	21-9-1
11	15	3x	2016-17	7-3-1	32	45	1x	2016-17	22-9-1
12	17	2x	2016-17	8-3-1	33	47	1x	2016-17	23-9-1
13	19	1x	2016-17	9-3-1	34	49	1x	2016-17	24-9-1
14	21	1x	2016-17	10-3-1	35	51	1x	2016-17	25-9-1
15	23	1x	2016-17	11-3-1	36	53	1x	2016-17	26-9-1
16	25	1x	2016-17	12-3-1	37	53	1x	2016-17	26-10-1
17	27	1x	2016-17	13-3-1	38	55	1x	2016-17	27-10-1
18	29	1x	2016-17	14-3-1	39	57	1x	2016-17	28-10-1
19	31	1x	2016-17	15-3-1	40	57	1x	2016-17	28-11-1
20	31	1x	2016-17	15-4-1	41	57	1x	2016-17	28-12-1
21	33	1x	2016-17	16-4-1					

BEST ROAD RECORD (BY POINTS) AT EACH GAME

GAME	MOST PTS	# TIMES	LAST TIME	RECORD	GAME	MOST PTS	#TIMES	LAST TIME	RECORD
1	2	10x	2018-19	1-0-0	22	31	1x	2016-17	14-5-3
2	4	3x	2018-19	2-0-0	23	31	1x	2016-17	14-6-3
3	6	1x	2010-11	3-0-0	24	31	1x	2016-17	14-7-3
4	6	3x	2018-19	3-1-0	25	33	1x	2016-17	15-7-3
5	8	2x	2018-19	4-1-0	26	34	1x	2016-17	15-7-4
6	10	1x	2010-11	5-1-0	27	36	1x	2016-17	16-7-4
7	12	1x	2010-11	6-1-0	28	38	1x	2016-17	17-7-4
8	14	1x	2010-11	7-1-0	29	39	1x	2016-17	17-7-5
9	16	1x	2010-11	8-1-0	30	39	2x	2018-19	19-10-1
10	16	1x	2010-11	8-2-0	31	41	2x	2018-19	20-10-1
11	16	1x	2010-11	8-3-0	32	41	2x	2018-19	21-10-1
12	17	1x	2016-17	7-2-3	33	43	1x	2016-17	19-9-5
13	19	1x	2016-17	8-2-3	34	45	1x	2016-17	20-9-5
14	21	1x	2016-17	9-2-3	35	47	1x	2016-17	21-9-5
15	23	1x	2016-17	10-2-3	36	48	1x	2016-17	21-9-6
16	25	1x	2016-17	11-2-3	37	49	1x	2016-17	21-9-7
17	27	1x	2016-17	12-2-3	38	49	1x	2016-17	21-10-7
18	27	1x	2016-17	12-3-3	39	49	1x	2016-17	21-11-7
19	27	1x	2016-17	12-4-3	40	50	1x	2018-19	24-14-2
20	29	1x	2016-17	13-4-3	41	52	1x	2018-19	25-14-2
21	29	1x	2016-17	13-5-3					

ATTENDANCE AT NATIONWIDE ARENA

LARGEST AT	TENDANCE (No.	of Games over 19,00	0 - 20)	MOST SELLO	OUTS VS. TEAMS		
Date	Attn.	Opponent	Score	Number	Opponent	M.R. Date	Score
1/21/13	19,206	vs. Detroit	3-4 SOL	24	Detroit	4/3/18	5-4 OTW
2/17/17	19,188	vs. Pittsburgh	2-1 OTW	20	Pittsburgh	3/9/19	4-1 W
4/9/16	19,177	vs. Chicago	5-4 OTW	17	Chicago	2/24/18	3-2 W
3/12/09	19,167	vs. Pittsburgh	4-3 SOW	9	Nashville	4/27/13	3-1 W
4/5/18	19,157	vs. Pittsburgh	4-5 OTL	9	Minnesota	10/3/09	2-1 W
3/9/19	19,146	vs. Pittsburgh	4-1 W	9	NY Rangers	11/10/18	4-5 SOL
2/11/17	19,143	vs. Detroit	2-1 W	9	St. Louis	2/2/19	2-4 L
12/4/10	19,143	vs. Pittsburgh	2-7 L	8	Colorado	2/10/06	1-4 L
10/30/09	19,136	vs. Pittsburgh	3-4 SOL	8	Edmonton	3/2/19	0-4 L
12/22/16	19,115	vs. Pittsburgh	7-1 W	7	Calgary	10/4/13	3-4 L

LARGEST MARGIN OF VICTORY/DEFEAT

LARGEST MARGIN OF VICTORY					LARGEST	MARGIN	OF DEFEAT		
Date	Margin	Opponent	Score	CBJ/OPP Goaltenders	Date	Margin	Opponent	Score	CBJ/OPP Goaltenders
11/4/16	10	vs. Montreal	10-0	Bobrovsky/Montoya	11/11/09	8	vs. Detroit	1-9	Mason, Garon/Howard
2/25/17	7	vs. NY Islanders	7-0	Korpisalo/Greiss, Berube	3/30/02	8	at San Jose	2-10	Denis, Tugnutt/Kiprusoff
11/10/10	7	vs. St. Louis	8-1	Mason/Conklin, Halak	2/4/02	8	vs. Boston	0-8	Denis/Grahame
12/22/16	6	vs. Pittsburgh	7-1	Bobrovsky/Murray, Fleury	11/19/13	7	at Edmonton	0-7	McElhinney, Bobrovsky/Dubnyk
2/6/15	6	vs. St. Louis	7-1	McElhinney/Elliott, Allen	11/5/11	7	at Philadelphia	2-9	Mason, York/Bryzgalov
11/25/13	6	at Toronto	6-0	Bobrovsky/Reimer, Bernier	1/22/04	7	at Chicago	0-7	Brathwaite/Anderson
3/7/09	6	at Detroit	8-2	Mason/Conklin, Osgood					

			S IN VICTORY	•			
	HOT DIFFERENCE				HOT DIFFERENCE		_
Date	Shot Diff.	Opponent	Score	Date	Shot Diff.	Opponent	Score
4/27/13	27 (47-20)	vs. Nashville	3-1 W	4/3/12	32 (54-22)	at Phoenix	0-2 L
12/3/16	26 (60-34)	at Arizona	3-2 SOW	2/14/18	29 (57-28)	at Toronto	3-6 L
10/28/05	25 (53-28)	vs. Minnesota	2-1 SOW	3/18/14	27 (47-20)	vs. Carolina	1-3 L
2/13/18	21 (51-30)	at NY Islanders	4-1 W	11/1/08	27 (51-24)	vs. Chicago	3-4 SOL
2/25/17	21 (45-24)	vs. NY Islanders	7-0 W	2/10/13	26 (40-14)	vs. Edmonton	1-3 L
12/6/13	21 (41-20)	vs. Minnesota	4-0 W				
LARGEST SI	HOT DIFFERENCE	AGAINST IN WIN		LARGEST SI	HOT DIFFERENCE	AGAINST IN LOSS	
Date	Shot Diff.	Opponent	Score	Date	Shot Diff.	Opponent	Score
12/4/14	-35 (20-55)	at Florida	4-3 SOW	3/26/16	-29 (19-48)	at Nashville	1-5 L
3/16/08	-29 (17-46)	vs. Detroit	4-3 W	12/31/05	-28 (15-43)	at Detroit	2-5 L
1/14/06	-29 (23-52)	at Florida	5-4 OTW	12/18/17	-27 (18-45)	at Boston	2-7 L
3/18/15	-27 (20-47)	at Edmonton	4-3 SOW	1/7/06	-27 (21-48)	at Colorado	2-3 SOL
3/15/19	-26 (20-46)	vs. Carolina	3-0 W	11/17/02	-27 (15-42)	at Dallas	2-3 OTL
3, 13, 13	20 (20 .0)	757 Cu. Cu					
MOST SHO				MOST SHO			
Date	Shots	Opponent	Score	Date	Shots	Opponent	Score
12/3/16	60	at Arizona	3-2 SOW	2/14/18	57	at Toronto	3-6 L
3/22/16	53	vs. Philadelphia	3-2 SOW	4/3/12	54	at Phoenix	0-2 L
10/28/05	53	vs. Minnesota	2-1 SOW	11/1/08	51	vs. Chicago	3-4 SOL
2/13/18	51	at NY Islanders	4-1 W	2/3/18	49	at NY Islanders	3-4 L
2/10/18	50	vs. New Jersey	6-1 W	11/29/11	48	at Vancouver	1-4 L
MOST SHO	TS ALLOWED IN W	IN		MOST SHO	TS ALLOWED IN L	oss	
Date	Shots	Opponent	Score	Date	Shots	Opponent	Score
12/4/14	55	at Florida	4-3 SOW	11/12/02	51	at Colorado	4-5 L
4/11/15	52	at NY Islanders	5-4 SOW	2/14/04	50	vs. San Jose	1-2 OTL
1/14/06	52	at Florida	5-4 OTW	3/26/16	48	at Nashville	1-5 L
11/19/10	50	at Anaheim	4-3 W	11/21/09	48	at Nashville	3-4 SOL
12/17/08	48	vs. San Jose	2-1 OTW	1/21/06	48	at Nashville	2-7 L
				1/7/06	48	at Colorado	2-3 SOL
FEWEST SH					OTS IN LOSS		
Date	Shots	Onnonent	Score	DATE	SHOTS	OPPONENT	SCORE

48	vs. San Jose	2-1 OTW	1/21/06	48	at Nashville	2-7 L
			1/7/06	48	at Colorado	2-3 SOL
S IN WIN			FEWEST SH	OTS IN LOSS		
Shots	Opponent	Score	DATE	SHOTS	OPPONENT	SCORE
13	at Los Angeles	2-0 W	4/1/03	10	at Philadelphia	0-4 L
14	at New Jersey	3-1 W	3/8/10	11	at Los Angeles	0-6 L
14	vs. Los Angeles	2-0 W	1/3/02	11	at St. Louis	2-4 L
15	at Phoenix	5-2 W	3/22/08	12	vs. Detroit	1-4 L
15	at Tampa Bay	2-0 W	2/15/13	13	at Los Angeles	1-2 L
	, ,		3/20/11	13	vs. New Jersey	0-3 L
FEWEST SHOTS ALLOWED IN WIN				OTS ALLOWED II	N LOSS	
	7S IN WIN Shots 13 14 14 15	TS IN WIN Shots Opponent 13 at Los Angeles 14 at New Jersey 14 vs. Los Angeles 15 at Phoenix 15 at Tampa Bay	TS IN WIN Shots Opponent Score 13 at Los Angeles 2-0 W 14 at New Jersey 3-1 W 14 vs. Los Angeles 2-0 W 15 at Phoenix 5-2 W 15 at Tampa Bay 2-0 W	1/7/06 FEWEST SH Shots Opponent Score 13 14 24 25 20 37 20 4/1/03 3/8/10 3/8/10 14 4 4 4 4 4 4 4 4 4 4 4 4 4 4 4 4 4	TS IN WIN FEWEST SHOTS IN LOSS Shots Opponent Score DATE SHOTS SHOTS	TS IN WIN FEWEST SHOTS IN LOSS Shots Opponent Score DATE SHOTS OPPONENT

FEWEST	SHOTS	ALLOWED	IN WIN
---------------	--------------	----------------	---------------

Date	Shots	Opponent	Score	Date	Shots	Opponent	Score
11/7/03	14	vs. Atlanta	4-2 W	2/21/09	13	vs. Anaheim	2-5 L
11/22/08	15	at Atlanta	2-0 W	2/10/13	14	vs. Edmonton	1-3 L
12/12/07	16	vs. Colorado	4-1 W	1/19/08	14	at Dallas	1-3 L
12/18/16	17 (5x)	at Vancouver	4-3 OTW	1/10/01	14	vs. Colorado	2-4 L
				11/16/05	16	vs. St. Louis	0-2 L

MAC	ST COALS OVE	D CT	DETCH										
	ST GOALS OVE	K 21	REICH		_								
2-GAM	E STRETCH			3-GAM	E STRETCH				4-GAN	ME STRETCH			
1.	11/1-11/4/16	13		1.	10/28-11/4			17	1.	3/27-4/3/18		21	
2.	3/27-3/29/18	12		2.	3/27-3/31/			16	2.	3/24-3/30/19		20	
	2/25-2/26/17	12		3.	2/25-3/1/0			15	3.	3/26-3/31/19		19	
	4/5-4/7/12	12			11/7-11/12			15		11/26-12/4/18	3	19	
_	1/11-1/13/03	12			1/10-1/13/			15		10/25-11/1/18	}	19	
6.	11/2-11/4/17	11			1/11-1/15/			15		3/19-3/27/15		19	
	11/4-11/5/16	11			3/3-3/7/09			15	7.	(20x) MR: 10/	9-10/18/18	18	
	2/6-2/7/15	11			3/25-3/28			15		(20%)	2 10, 10, 10		
	3/25-3/27/10	11			2/19-2/26			15					
	3/23-3/25/10	11		_	3/28-3/31			15					
	12/9-12/10/06	11		9.	(20x), MR:	: 3/29-4/3/18	8	14					
	2/6-2/8/06	11											
	1/8-1/11/06	11											
	11/7-11/9/02	11											
5-GAM	E STRETCH			6-GAM	E STRETCH	н			7-GAN	ME STRETCH			
1.	3/27-4/5/18	25		1.	3/27-4/7/1			27	1.	3/20-4/3/18		31	
2.	3/24-3/31/19	24		••	3/19-3/29			27	••	3/19-3/31/18		31	
۷.	11/4-11/12/16	24			11/1-11/12			27		10/28-11/12/1	16	31	
4		23			1/11-1/23/			- <i>.</i> 27	4.	11/15-11/29/1		30	
4.	11/26-12/6/18			5.		11/15-11/26				3/22-4/5/18	-	30	
	3/19-3/28/15	23			(,,	,,				3/8-3/20/18		30	
_	2/25-3/9/01	23								12/9-12/22/10	5	30	
7.	(12x), MR: 3/24-4/3/18	22								11/4-11/18/16		30	
										1/10-1/23/14		30	
									9.	10x, MR: 3/17	-3/29/18	29	
	E STRETCH				E STRETCH					ME STRETCH			
1.	3/19-4/3/18	36		1.	3/19-4/5/1			40	1.	3/15-4/3/18		43	
2.	3/20-4/5/18	35		2.	3/12-3/29/			39		3/12-3/31/18		43	
3.	3/15-3/29/18	34		3.	11/15-12/1			38	3.	11/15-12/6/18	3	42	
	3/12-3/27/18	34			3/17-4/3/1			38		3/19-4/7/18		42	
	3/8-3/22/18	34			3/15-3/31/			38		3/17-4/5/18		42	
	3/6-3/20/18	34			3/6-3/22/			38		3/9-3/29/18		42	
	12/5-12/22/16	34			3/4-3/20/1			38		3/8-3/27/18		42	
	3/19-4/4/15	34		7.	7x, MR: 3/	20-4/7/18		37		3/4-3/22/18		42	
9.	8x, MR: 3/17-3/31/18	33							_	3/19-4/8/15		42	
									8.	12/10-12/31/1		41	
				_						12/9-12/29/16)	41	
	T HOMESTANI)/KO/	AD TRIP	S									
3-GAM	E HOMESTAND		4-GAME HO	MESTANI	D	5	5-GA	ME HOMESTAND		6-GAM	E HOMEST	AND	
1.	11/12-11/18/16 (3-0-0)	6	1. 3/6-	3/12/18 (4	-0-0)		1.	3/12-3/22/13 (3-0-2			2/4-3/2/10		8
	3/31-4/4/15 (3-0-0)	6		20-12/29/1			2.	12/18-12/31/14 (3-1			12/8-12/20		7
	2/7-13/09 (3-0-0)	6		3/9/13 (4-0		8		3/7-3/18/08 (3-1-1)	7		1/31-2/13/	. ,	5
	1/11-15/08 (3-0-0)	6		20-10/27/1	- (,		4.	2/9-2/19/16 (2-1-2)	6		2/6-2/18/0	7 (2-4-0)	4
	1/19-27/07 (3-0-0)	6		-3/19/10 (3		6		12/3-12/12/07 (2-1-	•				
	1/24-28/06 (3-0-0)	6		07-11/16/09		6		10/21-10/28/05 (3-			E HOMEST		
_	10/11-16/03 (3-0-0)	6		5-111/2/08		6		11/21-11/29/01 (2-1	-1-1) 6	1.	2/9-2/25/1	7 (4-3-0)	8
8.	3x, 1/16-21/04 (2-0-0-1)	5		5-1/2/5/03	, , ,	6							
			11/5	5-11/14/00	(3-1-0-0)	6							
3-GAM	IE ROAD TRIP		4-GAME RO	AD TRIP			5-GA	ME ROAD TRIP		6-GAN	IE ROAD TR	IP	
1.	2/5-2/9/19 (3-0-0)	6		5-2/5/16 (3	-1-0)		1.	11/17-11/25/13 (3-2	:-0) 6		4/13-4/25		10
•	12/13-12/18/16 (3-0-0)	6		5-1/22/11 (6		2/15-2/23/08 (3-2-	•			1/9/09 (4-2-0	
	3/18-3/21/15 (3-0-0)	6		-1/13/03 (3		6		1/17-1/24/08 (3-2-0	-				
	11/17-11/20/10 (3-0-0)	6		22-10/28/1	,	5		11/28-12/9/06 (3-2	•				
4.	3/27-3/31/18 (2-0-1)	5		22-10/30/1			5.	1/22-2/3/17 (2-2-1)					
5.	9x, 11/3-11/6/15 (2-1-0)	4	1/3-	-1/9/15 (2-2	2-0)	4		2/14-2/22/15 (2-2-					
	, , ,		12/	31-1/6/14 (2-2-0)	4		,	•				
				29-12/6/11		4							
				3/10/01 (2		4							
2 6 4 14	E CALIFORNIA DOAD TO		2 6 4 4 5 1 1 1	CTERN C									
	E CALIFORNIA ROAD TRI		3-GAME WE	STERNC	ANADA								
1.	11/17-11/20/10 (3-0-0)	6	ROAD TRIP	12 12/10/1	c (2 0 0)	6							
2.	11/3-11/6/15 (2-1-0)	4		13-12/18/10 2 2/21/15 (1		6							
	4/17-4/21/13 (2-1-0)	4		3-3/21/15 (: 7 2/21/10 (:		6							
5.	1/8-1/11/04 (1-0-0-2) 11/1-11/4/18 (1-1-1)	4		7-3/31/18 (: ·2/5/16 (2-1		5 4							
J.	11/1-11/4/18 (1-1-1) 10/25-10/28/16 (1-1-1)	3 3		·2/5/16 (2-1 ·1/8/10 (2-1	,	4							
	2/3-2/7/14 (1-1-1)	3		2/6/06 (2-1		4							
	۱ ا-۱۱ (۱۰۱۱) خرا (۱۰۱۱)	J)-1/13/03 (2		4							
			1/ 10	, , (,	,	•							

SEASON OPENERS

	N OPENE	N3					
OVERALL (8	3-8-1-1)						
Year	Date	Opponent	Score	Year	Date	Opponent	Score
2000	10/7	vs. Chicago	L, 3-5	2010	10/8	vs. San Jose	L, 2-3
2001	10/4	vs. St. Louis	T, 3-3	2011	10/7	vs. Nashville	L, 2-3
2002	10/10	vs. Chicago	W, 2-1	2012	1/19	at Nashville	SOW, 3-2
2003	10/9	at Atlanta	L, 1-2	2013	10/4	vs. Calgary	L, 3-4
2005	10/5	at Washington	L, 2-3	2014	10/9	at Buffalo	W, 3-1
2006	10/6	vs. Vancouver	OTL, 2-3	2015	10/9	vs. NY Rangers	L, 2-4
2007	10/5	vs. Anaheim	W, 4-0	2016	10/13	vs. Boston	L, 2 -
2008	10/10	at Dallas	OTW, 5-4	2017	10/6	vs. NY Islanders	W, 5-0
2009	10/3	vs. Minnesota	W, 2-1	2018	10/4	at Detroit	OTW, 3-2
HOME (7-8-	1-2)						
Year	Date	Opponent	Score	Year	Date	Opponent	Score
2000	10/7	vs. Chicago	L, 3-5	2010	10/8	vs. San Jose	L, 2-3
2001	10/4	vs. St. Louis	T, 3-3	2011	10/7	vs. Nashville	L, 2-3
					1/21		
2002	10/10	vs. Chicago	W, 2-1	2012		vs. Detroit	SOL, 3-4
2003	10/11	vs. NY Rangers	W, 5-0	2013	10/4	vs. Calgary	L, 3-4
2005	10/7	vs. Calgary	L, 1-3	2014	10/11	vs. NY Rangers	W, 5-2
2006	10/6	vs. Vancouver	OTL, 2-3	2015	10/9	vs. NY Rangers	L, 2-4
2007	10/5	vs. Anaheim	W, 4-0	2016	10/13	vs. Boston	L, 3-6
2008	10/17	vs. Nashville	W, 5-3	2017	10/6	vs. NY Islanders	W, 5-0
2009	10/3	vs. Minnesota	W, 2-1	2018	10/5	vs. Carolina	L, 1-3
			,				,
ROAD (10-7		0	C	Vaan	Data	0	C
Year	Date	Opponent	Score	Year	Date	Opponent	Score
2000	10/12	at Calgary	W, 3-2	2010	10/9	at San Jose	OTW, 3-2
2001	10/6	at Philadelphia	T, 3-3	2011	10/8	at Minnesota	L, 2-4
2002	10/12	at New Jersey	L, 2-3	2012	1/19	at Nashville	SOW, 3-2
2003	10/9	at Atlanta	L, 1-2	2013	10/5	at NY Islanders	SOW, 3-2
2005	10/5	at Washington	L, 2-3	2014	10/9	at Buffalo	W, 3-1
2006	10/7	at Chicago	W, 5-4	2015	10/10	at NY Rangers	L, 2-5
2007	10/6	at Minnesota	L, 2-3	2016	10/22	at Dallas	W, 3-0
	10/10	at Dallas	•				
2008			OTW, 5-4	2017	10/7	at Chicago	L, 1-5
2009	10/5	at Vancouver	W, 5-3	2018	10/4	at Detroit	OTW, 3-2
CEACO	N FINALE	C					
OVERALL (1		3					
		Ommonant	Score	Veer	Data	Onnonent	Canno
Year	Date	Opponent		Year	Date	Opponent	Score
2001	4/8	vs. Chicago	OTW, 4-3	2011	4/9	vs. Buffalo	L, 4-5
2002	4/14	at Chicago	L, 0-2	2012	4/7	vs. NY Islanders	W, 7-3
2003	4/6	at Minnesota	L, 3-4	2013	4/27	vs. Nashville	W, 3-1
2004	4/3	at Detroit	W, 4-1	2014	4/12	at Florida	W, 3-2
2006	4/18	vs. Dallas	OTW, 5-4	2015	4/11	at NY Islanders	SOW, 5-4
2007	4/7	vs. Anaheim	L, 3-4	2016	4/9	vs. Chicago	OTW, 5-4
2008	4/6	vs. St. Louis	L, 1-4	2017	4/9	at Toronto	W, 3-2
						at Nashville	L, 2-4
2009	4/11	vs. Minnesota	L, 3-6	2018	4/7		
2010	4/9	vs. Detroit	SOL, 0-1	2019	4/6	at Ottawa	W, 6-2
HOME (8-7-	1-2)						
Year	Date	Opponent	Score	Year	Date	Opponent	Score
2001	4/8	vs. Chicago	OTW, 4-3	2011	4/9	vs. Buffalo	L, 4-5
2002	4/12	vs. Atlanta	OTW, 5-4	2012	4/7	vs. NY Islanders	W, 7-3
2003	4/4	vs. Detroit	T, 5-5	2013	4/27	vs. Nashville	W, 3-1
2003			L, 2-4	2013	4/8		
	4/2		1.7-4	2014	4/8	vs. Phoenix	OTW, 4-3
2004	4/2	vs. Colorado				D (()	14/ 4 2
2004 2006	4/18	vs. Dallas	OTW, 5-4	2015	4/10	vs. Buffalo	W, 4-2
2004 2006 2007				2015 2016		vs. Chicago	OTW, 5-4
2004 2006	4/18	vs. Dallas	OTW, 5-4	2015	4/10		
2004 2006 2007	4/18 4/7	vs. Dallas vs. Anaheim	OTW, 5-4 L, 3-4	2015 2016	4/10 4/9	vs. Chicago	OTW, 5-4
2004 2006 2007 2008	4/18 4/7 4/6	vs. Dallas vs. Anaheim vs. St. Louis	OTW, 5-4 L, 3-4 L, 1-4 L, 3-6	2015 2016 2017	4/10 4/9 4/6	vs. Chicago vs. Winnipeg	OTW, 5-4 L, 4-5
2004 2006 2007 2008 2009 2010	4/18 4/7 4/6 4/11 4/9	vs. Dallas vs. Anaheim vs. St. Louis vs. Minnesota	OTW, 5-4 L, 3-4 L, 1-4	2015 2016 2017 2018	4/10 4/9 4/6 4/5	vs. Chicago vs. Winnipeg vs. Pittsburgh	OTW, 5-4 L, 4-5 OTL, 4-5
2004 2006 2007 2008 2009 2010	4/18 4/7 4/6 4/11 4/9	vs. Dallas vs. Anaheim vs. St. Louis vs. Minnesota vs. Detroit	OTW, 5-4 L, 3-4 L, 1-4 L, 3-6 SOL, 0-1	2015 2016 2017 2018 2019	4/10 4/9 4/6 4/5 4/2	vs. Chicago vs. Winnipeg vs. Pittsburgh vs. Boston	OTW, 5-4 L, 4-5 OTL, 4-5 L, 2-6
2004 2006 2007 2008 2009 2010 ROAD (8-10 Year	4/18 4/7 4/6 4/11 4/9 -0-0)	vs. Dallas vs. Anaheim vs. St. Louis vs. Minnesota vs. Detroit	OTW, 5-4 L, 3-4 L, 1-4 L, 3-6 SOL, 0-1	2015 2016 2017 2018 2019	4/10 4/9 4/6 4/5 4/2	vs. Chicago vs. Winnipeg vs. Pittsburgh vs. Boston Opponent	OTW, 5-4 L, 4-5 OTL, 4-5 L, 2-6
2004 2006 2007 2008 2009 2010 ROAD (8-10 Year 2001	4/18 4/7 4/6 4/11 4/9 - 0-0) Date 4/6	vs. Dallas vs. Anaheim vs. St. Louis vs. Minnesota vs. Detroit Opponent at Minnesota	OTW, 5-4 L, 3-4 L, 1-4 L, 3-6 SOL, 0-1 Score L, 2-3	2015 2016 2017 2018 2019 Year 2011	4/10 4/9 4/6 4/5 4/2 Date 4/8	vs. Chicago vs. Winnipeg vs. Pittsburgh vs. Boston Opponent at Nashville	OTW, 5-4 L, 4-5 OTL, 4-5 L, 2-6 Score L, 1-4
2004 2006 2007 2008 2009 2010 ROAD (8-10 Year 2001 2002	4/18 4/7 4/6 4/11 4/9 0-0) Date 4/6 4/14	vs. Dallas vs. Anaheim vs. St. Louis vs. Minnesota vs. Detroit Opponent at Minnesota at Chicago	OTW, 5-4 L, 3-4 L, 1-4 L, 3-6 SOL, 0-1 Score L, 2-3 L, 0-2	2015 2016 2017 2018 2019 Year 2011 2012	4/10 4/9 4/6 4/5 4/2 Date 4/8 4/5	vs. Chicago vs. Winnipeg vs. Pittsburgh vs. Boston Opponent at Nashville at Colorado	OTW, 5-4 L, 4-5 OTL, 4-5 L, 2-6 Score L, 1-4 W, 5-2
2004 2006 2007 2008 2009 2010 ROAD (8-10 Year 2001 2002 2003	4/18 4/7 4/6 4/11 4/9 0-0) Date 4/6 4/14 4/6	vs. Dallas vs. Anaheim vs. St. Louis vs. Minnesota vs. Detroit Opponent at Minnesota at Chicago at Minnesota	OTW, 5-4 L, 3-4 L, 1-4 L, 3-6 SOL, 0-1 Score L, 2-3 L, 0-2 L, 3-4	2015 2016 2017 2018 2019 Year 2011 2012 2013	4/10 4/9 4/6 4/5 4/2 Date 4/8 4/5 4/25	vs. Chicago vs. Winnipeg vs. Pittsburgh vs. Boston Opponent at Nashville at Colorado at Dallas	OTW, 5-4 L, 4-5 OTL, 4-5 L, 2-6 Score L, 1-4 W, 5-2 W, 3-1
2004 2006 2007 2008 2009 2010 ROAD (8-10 Year 2001 2002	4/18 4/7 4/6 4/11 4/9 0-0) Date 4/6 4/14	vs. Dallas vs. Anaheim vs. St. Louis vs. Minnesota vs. Detroit Opponent at Minnesota at Chicago	OTW, 5-4 L, 3-4 L, 1-4 L, 3-6 SOL, 0-1 Score L, 2-3 L, 0-2	2015 2016 2017 2018 2019 Year 2011 2012	4/10 4/9 4/6 4/5 4/2 Date 4/8 4/5	vs. Chicago vs. Winnipeg vs. Pittsburgh vs. Boston Opponent at Nashville at Colorado	OTW, 5-4 L, 4-5 OTL, 4-5 L, 2-6 Score L, 1-4 W, 5-2
2004 2006 2007 2008 2009 2010 ROAD (8-10 Year 2001 2002 2003	4/18 4/7 4/6 4/11 4/9 0-0) Date 4/6 4/14 4/6	vs. Dallas vs. Anaheim vs. St. Louis vs. Minnesota vs. Detroit Opponent at Minnesota at Chicago at Minnesota	OTW, 5-4 L, 3-4 L, 1-4 L, 3-6 SOL, 0-1 Score L, 2-3 L, 0-2 L, 3-4	2015 2016 2017 2018 2019 Year 2011 2012 2013	4/10 4/9 4/6 4/5 4/2 Date 4/8 4/5 4/25	vs. Chicago vs. Winnipeg vs. Pittsburgh vs. Boston Opponent at Nashville at Colorado at Dallas	OTW, 5-4 L, 4-5 OTL, 4-5 L, 2-6 Score L, 1-4 W, 5-2 W, 3-1
2004 2006 2007 2008 2009 2010 ROAD (8-10 Year 2001 2002 2003 2004 2006	4/18 4/7 4/6 4/11 4/9 0-0) Date 4/6 4/14 4/6 4/3	vs. Dallas vs. Anaheim vs. St. Louis vs. Minnesota vs. Detroit Opponent at Minnesota at Chicago at Minnesota at Detroit	OTW, 5-4 L, 3-4 L, 1-4 L, 3-6 SOL, 0-1 Score L, 2-3 L, 0-2 L, 3-4 W, 4-1	2015 2016 2017 2018 2019 Year 2011 2012 2013 2014 2015	4/10 4/9 4/6 4/5 4/2 Date 4/8 4/5 4/25 4/12 4/11	vs. Chicago vs. Winnipeg vs. Pittsburgh vs. Boston Opponent at Nashville at Colorado at Dallas at Florida	OTW, 5-4 L, 4-5 OTL, 4-5 L, 2-6 Score L, 1-4 W, 5-2 W, 3-1 W, 3-2 SOW, 5-4
2004 2006 2007 2008 2009 2010 ROAD (8-10 Year 2001 2002 2003 2004 2006 2007	4/18 4/7 4/6 4/11 4/9 0-0) Date 4/6 4/14 4/6 4/3 4/16 4/3	vs. Dallas vs. Anaheim vs. St. Louis vs. Minnesota vs. Detroit Opponent at Minnesota at Chicago at Minnesota at Detroit at Chicago at Detroit	OTW, 5-4 L, 3-4 L, 1-4 L, 3-6 SOL, 0-1 Score L, 2-3 L, 0-2 L, 3-4 W, 4-1 L, 3-4 L, 0-3	2015 2016 2017 2018 2019 Year 2011 2012 2013 2014 2015 2016	4/10 4/9 4/6 4/5 4/2 Date 4/8 4/5 4/25 4/12 4/11 4/8	vs. Chicago vs. Winnipeg vs. Pittsburgh vs. Boston Opponent at Nashville at Colorado at Dallas at Florida at NY Islanders at Buffalo	OTW, 5-4 L, 4-5 OTL, 4-5 L, 2-6 Score L, 1-4 W, 5-2 W, 3-1 W, 3-2 SOW, 5-4 W, 4-1
2004 2006 2007 2008 2009 2010 ROAD (8-10 Year 2001 2002 2003 2004 2006 2007 2008	4/18 4/7 4/6 4/11 4/9 -0-0) Date 4/6 4/14 4/6 4/3 4/16 4/3 4/5	vs. Dallas vs. Anaheim vs. St. Louis vs. Minnesota vs. Detroit Opponent at Minnesota at Chicago at Minnesota at Detroit at Chicago at Detroit at St. Louis	OTW, 5-4 L, 3-4 L, 1-4 L, 3-6 SOL, 0-1 Score L, 2-3 L, 0-2 L, 3-4 W, 4-1 L, 3-4 L, 0-3 L, 0-3 L, 0-3	2015 2016 2017 2018 2019 Year 2011 2012 2013 2014 2015 2016 2017	4/10 4/9 4/6 4/5 4/2 Date 4/8 4/5 4/25 4/12 4/11 4/8 4/9	vs. Chicago vs. Winnipeg vs. Pittsburgh vs. Boston Opponent at Nashville at Colorado at Dallas at Florida at NY Islanders at Buffalo at Toronto	OTW, 5-4 L, 4-5 OTL, 4-5 L, 2-6 Score L, 1-4 W, 5-2 W, 3-1 W, 3-2 SOW, 5-4 W, 4-1 W, 3-2
2004 2006 2007 2008 2009 2010 ROAD (8-10 Year 2001 2002 2003 2004 2006 2007	4/18 4/7 4/6 4/11 4/9 0-0) Date 4/6 4/14 4/6 4/3 4/16 4/3	vs. Dallas vs. Anaheim vs. St. Louis vs. Minnesota vs. Detroit Opponent at Minnesota at Chicago at Minnesota at Detroit at Chicago at Detroit	OTW, 5-4 L, 3-4 L, 1-4 L, 3-6 SOL, 0-1 Score L, 2-3 L, 0-2 L, 3-4 W, 4-1 L, 3-4 L, 0-3	2015 2016 2017 2018 2019 Year 2011 2012 2013 2014 2015 2016	4/10 4/9 4/6 4/5 4/2 Date 4/8 4/5 4/25 4/12 4/11 4/8	vs. Chicago vs. Winnipeg vs. Pittsburgh vs. Boston Opponent at Nashville at Colorado at Dallas at Florida at NY Islanders at Buffalo	OTW, 5-4 L, 4-5 OTL, 4-5 L, 2-6 Score L, 1-4 W, 5-2 W, 3-1 W, 3-2 SOW, 5-4 W, 4-1

HOLIDAY GAMES

	DAY (2-4-1-0)	•		MARTINIIIT	HER KING JR. DA	V (6-1-0-1)	
Year	Date (2-4-1-0)	Opponent	Score	Year	Date	Opponent	Score
2000	10/9	vs. Los Angeles	L, 1-7	2001	1/15	vs Minnesota	W, 3-0
2000	10/8	vs. Philadelphia	T, 2-2	2001	1/13	vs. Dallas	L, 3-5
		•					
2002	10/14	vs. Phoenix	L, 2-4	2003	1/20	vs. Chicago	W, 5-1
2003	10/13	vs. Vancouver	W, 3-2	2006	1/16	vs. NY Rangers	W, 4-3
2006	10/9	vs. Phoenix	W, 5-1	2010	1/18	vs. St. Louis	W, 4-2
2011	10/10	vs. Vancouver	L, 2-3	2013	1/21	vs. Detroit	SOL, 3-4
2015	10/12	at Buffalo	L, 2-4	2015	1/19	at Minnesota	W, 3-1
				2018	1/15	vs. New Jersey	W, 4-1
HALLOWEE	N (2-2-0-0)						
Year	Date	Opponent	Score	GROUNDHO	G DAY (2-6-1-0)		
2000	10/31	vs. Los Angeles	W, 4-1	Year	Date	Opponent	Score
2007	10/31	at Los Angeles	W, 4-1	2004	2/2	at Phoenix	T, 3-3
2014	10/31	vs. Toronto	L, 1-4	2006	2/2	at Edmonton	SOW, 2-1
2015	10/31	vs. Winnipeg	L, 2-3	2007	2/2	at Calgary	L, 2-6
2015	10/31	vs. wiiiiipeg	L, Z 3	2008	2/2	vs. Minnesota	L, 1-4
THANKSCIV	/ING (0-1-0-0)			2010	2/2	at Colorado	L, 1-4 L, 1-5
		Ommonant	Canna				
Year	Date	Opponent	Score	2013	2/2	vs. Detroit	W, 4-2
2009	11/26	at Ottawa	L, 1-2	2016	2/2	at Edmonton	L, 1-5
				2015	2/2	at NY Islanders	L, 3-6
	OAY (8-6-1-0)			2018	2/2	vs. San Jose	L, 1-3
Year	Date	Opponent	Score	2019	2/2	vs. St. Louis	L, 2-4
2000	11/24	at Dallas	L, 0-3				
2001	11/23	vs. Chicago	T, 2-2	VALENTINE'	S DAY (2-4-1-2)		
2002	11/29	at NY Islanders	W, 4-2	Year	Date	Opponent	Score
2005	11/25	vs. Colorado	L, 0-5	2001	2/14	at Toronto	T, 2-2
2006	11/24	at Philadelphia	L, 2-3	2004	2/14	vs. San Jose	OTL, 1-2
2007	11/23	at Minnesota	W, 4-0	2007	2/14	vs. St. Louis	L, 2-4
2008	11/28	at Detroit	L, 3-5	2009	2/14	at Carolina	W, 5-1
2010	11/26	vs. Detroit	L, 1-2	2010	2/14	vs. Chicago	SOL, 4-5
2010	11/25	vs. Buffalo	•	2010	2/14	vs. St. Louis	
			W, 5-1				W, 2-1
2013	11/29	vs. Edmonton	W, 4-2	2015	2/14	at NY Islanders	L, 3-6
2014	11/28	vs. Vancouver	L, 0-5	2018	2/14	at Toronto	L, 3-6
2015	11/27	vs. Pittsburgh	OTW, 2-1	2019	2/14	vs. NY Islanders	L, 0-3
2016	11/25	at Tampa Bay	W, 5-3				
2017	11/24	vs. Ottawa	W, 5-2	PRESIDENTS	S' DAY (1-2-0-1)		
2018	11/23	vs. Toronto	W, 4-2	Year	Date	Opponent	Score
				2004	2/16	vs. Nashville	W, 4-2
BOXING DA	Y (4-6-0-0)			2009	2/16	vs. Dallas	SOL, 2-3
Year	Date	Opponent	Score	2013	2/18	at Anaheim	L, 2-3
2000	12/26	at St. Louis	L, 0-5	2019	2/19	at Montreal	L, 2-3
2002	12/26	at Detroit	L, 2-4	20.12	_, .,	at monte car	_, _ 3
2003	12/26	at Chicago	W, 4-1	ST PATRICK'	S DAY (1-6-1-0)		
2005	12/26	vs. Chicago	OTW, 4-3	Year	Date	Opponent	Score
2006	12/26	vs. Boston	OTW, 4-3 OTW, 5-4	2001	3/17	vs. NY Islanders	T, 3-3
			·				
2007	12/26	vs. Atlanta	W, 2-0	2003	3/17	at Atlanta	L, 2-3
2009	12/26	at Detroit	L, 1-2	2006	3/17	vs. Vancouver	L, 2-3
2010	12/26	at Chicago	L, 1-4	2007	3/17	at Los Angeles	L, 3-5
2011	12/26	at Chicago	L, 1-4	2011	3/17	vs. Detroit	L, 0-2
2015	12/26	at Tampa Bay	L, 2-5	2012	3/17	at Vancouver	L, 3-4
				2016	3/17	vs. Detroit	L, 1-3
NEW YEAR'	S EVE (9-6-0-1)			2018	3/17	vs. Ottawa	W, 2-1
Year	Date	Opponent	Score				
2000	12/31	vs. New Jersey	L, 3-6	APRIL FOOL	S' DAY (2-4-0-2)		
2001	12/31	vs. Anaheim	W, 3-1	Year	Date	Opponent	Score
2002	12/31	vs. Pittsburgh	W, 5-2	2001	4/1	vs. St. Louis	W, 2-1
2003	12/31	vs. San Jose	L, 0-1	2002	4/1	at Dallas	L, 1-3
2005	12/31	at Detroit	L, 2-5	2003	4/1	at Philadelphia	L, 0-4
2005	12/31	vs. Chicago	L, 2-3 W, 3-1	2006	4/1	vs. Chicago	W, 5-2
			•				
2007	12/31	vs. Edmonton	W, 4-2	2007	4/1	vs. Detroit	L, 1-4
2008	12/31	at Anaheim	W, 2-0	2010	4/1	at Detroit	L, 2-3
2009	12/31	vs. Nashville	OTL, 1-2	2011	4/1	vs. Chicago	SOL, 3-4
2010	12/31	vs. Ottawa	OTW, 4-3	2014	4/1	vs. Colorado	OTL, 2-3
2011	12/31	vs. Washington	L, 2-4				
2013	12/31	at Colorado	L, 3-5				
2014	12/31	vs. Minnesota	W, 3-1				
2016	12/31	at Minnesota	W, 4-2				
2017	12/31	vs. Tampa Bay	L, 0-5				
2018	12/31	vs. Ottawa	W, 6-3				
			•				

SINGLE GAME **GOALS**

MOST GOALS SCORED

Overall 11/4/16 vs. Montreal (10-0 W) 10 11/4/16 vs. Montreal (10-0 W) Home 10 3/7/09 at Detroit (8-2 W) R Road

MOST GOALS AGAINST

3/30/02 at San Jose (2-10 L) Overall 10 12/4/18 vs. Calgary (6-9 L) Home 11/11/09 vs Detroit (1-9 L) Road 3/30/02 at San Jose (2-10 L)

MOST GOALS, BOTH TEAMS

Overall 12/14/18 vs. Calgary (6-9 L) 15 Home 15 12/14/18 vs. Calgary (6-9 L) Road 1/22/17 at Ottawa (7-6 OTW) 1/13/03 at Edmonton (5-8 L) 3/9/01 at Florida (7-6 W)

LARGEST MARGIN OF VICTORY

Overall 11/4/16 vs. Montreal (10-0 W) 10 11/4/16 vs. Montreal (10-0 W) Home 11/25/13 at Toronto (6-0 W) Road 6 3/7/09 at Detroit (8-2 W)

LARGEST MARGIN OF DEFEAT

R

11/11/09 vs Detroit (1-9 L) Overall 3/30/02 at San Jose (2-10 L) 2/4/02 vs. Boston (0-8 L) Home 8 11/11/09 vs Detroit (1-9 L) 2/4/02 vs. Boston (0-8 L)

3/30/02 at San Jose (2-10 L)

MOST CONSECUTIVE GOALS

11/4/16 vs. Montreal (10-0 W) Overall 10 11/4/16 vs. Montreal (10-0 W) Home 3/27/18 at Edmonton (7-3 W) Road 7

MOST CONSECUTIVE GOALS AGAINST

Overall 11/5/11 at Philadelphia (2-9 L) 8 2/4/02 vs. Boston (0-8 L) 2/4/02 vs. Boston (0-8 L) Home 8 11/5/11 at Philadelphia (2-9 L) Road 8

SHOTS

MOST SHOTS

Overall 60 12/3/16 at Arizona (3-2 SOW) Home 53 10/28/05 vs. Minnesota (2-1 SOW) 49 shots in regulation 3/22/16 vs. Philadelphia (3-2 SOW) 45 shots in regulation 12/3/16 at Arizona (3-2 SOW) Road 50 in regulation

MOST SHOTS AGAINST

Overall 55 12/4/14 at Florida (4-3 SOW) 2/14/04 vs. San Jose (1-2 OTL) Home 45 in regulation 55 12/4/14 at Florida (4-3 SOW) Road 51 in regulation

MOST SHOTS, BOTH TEAMS

Overall 12/3/16 at Arizona (3-2 SOW). CBJ-60, ARI-34 1/7/18 vs. Florida (3-2 SOW), Home CBJ-48, FLA-44 94 Road 12/3/16 at Arizona (3-2 SOW), CBJ-60, ARI-34

FEWEST SHOTS

Road

Overall 10 4/1/03 at Philadelphia (0-4 L) Home 12 3/22/08 vs. Detroit (1-4 L) 4/1/03 at Philadelphia (0-4 L) Road

FEWEST SHOTS AGAINST

Overall 13 2/21/09 vs. Anaheim (2-5 L) 2/21/09 vs. Anaheim (2-5 L) Home 13 1/19/08 at Dallas (1-3 L) Road

FEWEST SHOTS, BOTH TEAMS

12/12/07 vs. Colorado (4-1 W), Overall CBJ-16, COL-16 Home 12/12/07 vs. Colorado (4-1 W), CBJ-16, COL-16 2/15/13 at Los Angeles (1-2 L), Road

CBJ-13, LA-22

PENALTIES

Overall

Overall

MOST PENALTY MINUTES 2/21/03 at San Jose (0-6 L), 70

16 pen. 1/11/06 vs. Pittsburgh (6-1 W), Home 21 pen. 2/21/03 at San Jose (0-6 L), Road 16 pen.

MOST PENALTIES

Overall

1/11/06 vs. Pittsburgh (6-1 W), Home 21 1/11/06 vs. Pittsburgh (6-1 W), 68 PIM 16 2/21/03 at San Jose (0-6 L), Road

FEWEST PENALTY MINUTES

Overall 0 (10x) 4/6/19 at Ottawa (6-2 W) - most recent Home 0(4x)2/18/18 vs. Pittsburgh (2-5 L), 0 pen. - most recent Road 0 (6x) 4/6/19 at Ottawa (6-2 W) - most recent

MOST PENALTY MINUTES AGAINST

8 pen.

86 11/9/02 vs. NY Rangers (6-3 W), 17 pen. 11/9/02 vs. NY Rangers (6-3 W), Home 17 pen. 4/14/02 at Chicago (0-2 L), Road 48

MOST PENALTY MINUTES, BOTH TEAMS

152 1/11/06 vs. Pittsburgh (6-1 W), Overall CBJ-68, PIT-84 11/9/02 vs. NY Rangers (6-3 W), CBJ-66, NYR-86 Home 152 1/11/06 vs. Pittsburgh (6-1 W), CBJ-68, PIT-84 11/9/02 vs. NY Rangers (6-3 W), CBJ-66, NYR-86 Road 108 2/21/03 at San Jose (0-6 L),

CBJ-70, SJS-38

Overall 21

70 PIM

MOST PENALTIES AGAINST

21

1/11/06 vs. Pittsburgh (6-1 W), 84 PIM 21 1/11/06 vs. Pittsburgh (6-1 W), Home 68 PIM Road 15 10/21/06 at Pittsburgh (3-5 L), 41 PIM 2/23/03 at Vancouver (2-7), 47 PIM

MOST PENALTIES, BOTH TEAMS

Overall 1/11/06 vs. Pittsburgh (6-1 W), CBJ-21, PIT-21 Home 42 1/11/06 vs. Pittsburgh (6-1 W), CBJ-21, PIT-21 Road 33 2/6/06 at Vancouver (4-7 L), CBJ-19, VAN-14

FEWEST PENALTY MINUTES AGAINST

Overall 0 (9x) 4/6/19 at Ottawa (6-2 W) - most recent Home 0(3x)4/6/17 vs. Winnipeg (4-5 L) - most recent 0(5x)4/6/19 at Ottawa Road (6-2 W) - most recent

FEWEST PENALTY MINUTES, BOTH TEAMS

4/6/19 at Ottawa (6-2 W) Overall CBJ-0, OTT-0 11/19/18 at Toronto (2-4 L) CBJ-0, TOR-0 4 (7x) 3/2/19 vs. Edmonton (0-4 L) Home CBJ-2, EDM-2 - most recent 0 4/6/19 at Ottawa (6-2 W) Road CBJ-0, OTT-0

> 11/19/18 at Toronto (2-4 L) CBJ-0, TOR-0

ECORD BOOK

SINGLE GAME continued **SPECIAL TEAMS**

MOST POWER PLAY GOALS

Overall 5 12/10/06 vs. Ottawa (6-2 W), 11 att. Home 5 12/10/06 vs. Ottawa (6-2 W), 11 att. Road 4 12/22/11 at Nashville

(5-6 L), 6 att.

MOST POWER PLAY ATTEMPTS

1/24/04 vs. Chicago Overall 13 (4-3 W), 2 PPG 12/19/03 vs. Calgary (1-2 L), 0 PPG 1/24/04 vs. Chicago Home 13 (4-3 W), 2 PPG 12/19/03 vs. Calgary (1-2 L), 0 PPG

10/21/06 at Pittsburgh Road (3-5 L), 2 PPG

MOST POWER PLAY GOALS AGAINST

Overall 5 1/6/07 at San Jose (2-5 L), 9 att. 2/6/06 at Vancouver (2-5 L), 11 att. 11/13/03 at Ottawa (3-6 L), 12 att.

Home 11/12/16 vs. St. Louis (8-4 W), 5 att. 10/23/01 vs. Los Angeles (1-7 L), 4 att.

Road 1/6/07 at San Jose (2-5 L), 9 att. 2/6/06 at Vancouver (4-7 L), 11 att. 11/13/03 at Ottawa

MOST POWER PLAY ATTEMPTS AGAINST

(2-5 L), 5 PPG

(3-6 L), 12 att.

Overall 12 10/26/05 vs. Nashville (3-2 OTW), 2 PPG 11/13/03 at Ottawa (2-5 L), 5 PPG 10/26/05 vs. Nashville Home (3-2 OTW), 2 PPG Road 11/13/03 at Ottawa 12

HIGHEST POWER PLAY EFFICIENCY (multiple attempts)

Overall 2-of-2 1/10/19 vs. Nashville (4-3 OTW)

12/18/16 at Vancouver

(4-3 OTW) 10/21/16 vs. Chicago

(3-2 W)

1/17/12 vs. Edmonton

(4-2 W)

3/14/04 at Minnesota

(2-3 L)

10/6/01 at Philadelphia

(3-3 T)

2-of-2 1/10/19 vs. Nashville Home

(4-3 OTW)

10/21/16 vs. Chicago

(3-2 W)

1/17/12 vs. Edmonton

(4-2 W)

2-of-2 12/18/16 at Vancouver Road

(4-3 OTW)

3/14/04 at Minnesota

(2-3 L)

10/6/01 at Philadelphia

(3-3 T)

LOWEST POWER PLAY EFFICIENCY

Overall 0-of-13 12/19/03 vs. Calgary (1-2 L) Home 0-of-13 12/19/03 vs. Calgary (1-2 L) Road 0-of-9 12/23/06 at NY Islanders

(0-4 L)

10/5/05 at Washington

(2-3 L)

HIGHEST PENALTY KILLING EFFICIENCY

9-of-9 3/12/11 at Carolina Overall

(3-2 W)

11/23/07 at Minnesota

(4-0 W)

10/9/06 vs. Phoenix

(5-1 W)

10/12/02 at New Jersey

(2-3 L)

9-of-9 10/9/06 vs. Phoenix Home

(5-1 W)

9-of-9 3/12/11 at Carolina Road

(3-2 W)

11/23/07 at Minnesota

(4-0 W)

10/12/02 at New Jersey

(2-3 L)

LOWEST PENALTY KILLING EFFICIENCY

Overall 0-of-4 10/23/01 vs. Los Angeles (1-7 L)

Home 0-of-4 10/23/01 vs. Los Angeles

(1-7 L)

12/31/13 at Colorado (3-5 L) Road 0-of-3

12/9/10 at St. Louis (1-4 L)

3/30/02 at San Jose

(2-10 L)

MOST SHORTHANDED GOALS SCORED

Overall 3/19/17 at New Jersey (4-1 W) 3/22/11 at Colorado (4-5 SOL) 2/24/07 at NY Rangers (3-2 W)

50x, most recent -Home

3/15/19 vs. Carolina (3-0 W)

3/19/17 at New Jersey (4-1 W) Road 2 3/22/11 at Colorado (4-5 SOL) 2/24/07 at NY Rangers (3-2 W)

MOST SHORTHANDED GOALS AGAINST

Overall 12x, most recent -11/3/18 at Los Angeles (1-4 L)

7x, most recent -

3/13/16 vs. Tampa Bay (0-4 L)

Road 2 5x, most recent -

Home

11/3/18 at Los Angeles (1-4 L)

COMEBACK WINS/LOSSES

LARGEST DEFICIT OVERCOME IN A WIN

3 5x, most recent -4/3/18 vs. Detroit (5-4 OTW)

LARGEST DEFICIT OVERCOME IN A TIE

3 2x, most recent -3/1/03 vs. Edmonton (3-3)

LARGEST DEFICIT OVERCOME **IN AN OT/SO LOSS**

3 5x, most recent -3/31/18 at Vancouver (5-4 OTL)

LARGEST LEAD LOST IN A LOSS

5x, most recent -3 1/7/17 vs. NY Rangers (4-5)

LARGEST LEAD LOST IN AN OT/SO LOSS

3 3/9/11 vs. St. Louis (3-4 OTL)

SINGLE PERIOD GOALS

MOST GOALS SCORED

Overall 5 12/31/18 vs. Ottawa in 3rd per. (6-3 W) 11/4/16 vs. Montreal in 1st per. (10-0 W) 3/15/03 vs. Minnesota in 1st per. (5-0 W)

Home 5 12/31/18 vs. Ottawa in 3rd per. (6-3 W) 11/4/16 vs. Montreal in 1st per. (10-0 W) 3/15/03 vs. Minnesota in 1st per. (5-0 W)

Road 4 14x, most recent -10/17/17 at Winnipeg in 1st per. (5-2 W)

MOST GOALS AGAINST

Overall 6 12/17/05 at Nashville in 2nd per. (3-7 L) Home 5 12/4/18 vs. Calgary in 2nd per. (6-9 L) 3/25/12 vs. Edmonton in 2nd per. (3-6 L) 12/16/06 vs. Chicago in 1st per. (4-6 L) 10/23/01 vs. Los Angeles

in 1st per. (1-7 L)

Road 6 12/17/05 at Nashville
in 2nd per. (3-7 L)

MOST GOALS, BOTH TEAMS

Overall 7 12/4/18 vs. Calgary in 2nd per. (6-9 L); CGY, 5-2 3/29/13 at Calgary in 2nd per. (6-4 W); CBJ, 4-3 12/17/05 at Nashville in 2nd per. (3-7 L); NSH, 6-1 1/13/03 at Edmonton in 2nd per. (5-8 L); EDM, 4-3 12/14/02 at Detroit in 1st per. (4-6 L); DET, 4-3

Home 7 12/4/18 vs. Calgary in 2nd per. (6-9 L); CGY, 5-2 Road 7 3/29/13 at Calgary

7 3/29/13 at Calgary in 2nd per. (6-4 W); CBJ, 4-3 12/17/05 at Nashville in 2nd per. (3-7 L); NSH, 6-1 1/13/03 at Edmonton in 2nd per. (5-8 L); EDM, 4-3 12/14/02 at Detroit in 1st per. (4-6 L); DET, 4-3

FASTEST GOAL START OF GAME

Overall :10 2x, most recent - Cam Atkinson 3/28/13 at Edmonton (4-6 L) Home :10 Rick Nash - 1/11/06

vs. Pittsburgh (6-1 W)
Road :10 Cam Atkinson - 3/28/13
at Edmonton (4-6 L)

FASTEST GOAL AGAINST START OF GAME

Overall :08 2x, most recent - Antti Laaksonen 2/10/06 vs. Colorado (1-4 L) Home :08 2x, most recent - Antti Laaksonen

2/10/06 vs. Colorado (1-4 L)

Road :21 Chris Stewart 12/19/09 at Colorado (2-5 L)

FASTEST GOAL START OF PERIOD

Overall :10 2x, most recent - Cam Atkinson 2/28/13 at Edmonton, 1st per. (4-6 L)

Home :10 Rick Nash - 1/11/06 vs. Pittsburgh, 1st per. (6-1 W)

Road

Road :10 Cam Atkinson - 2/28/13 at Edmonton, 1st per. (4-6 L)

FASTEST GOAL AGAINST START OF PERIOD

Overall :08 2x, most recent - Antti Laaksonen 2/10/06 vs. Colorado, 1st per. (1-4 L)

Home :08 2x, most recent - Antti Laaksonen 2/10/06 vs. Colorado, 1st per. (1-4 L)

> :11 J.P. Dumont – 11/18/06 at Nashville, 2nd per. (2-4 L) Peter Schaefer – 1/6/01 at Vancouver, 3rd per. (3-4 L)

FASTEST GOAL START OF OVERTIME

Overall :10 Seth Jones -12/6/18 at Philadelphia (4-3 OTW)

Home :29 Jaroslav Spacek -4/12/02 vs. Atlanta (5-4 OTW)

Road :10 Seth Jones -12/6/18 at Philadelphia (4-3 OTW)

FASTEST GOAL AGAINST START OF OVERTIME

Overall :22 2x, most recent - David Backes 12/14/13 vs. St. Louis (3-4 OTL)

Home :22 David Backes -12/14/13 vs. St. Louis (3-4 OTL)

Road :22 Derek Stepan -2/19/12 at NY Rangers (2-3 OTL)

FASTEST 2 GOALS - CBJ PLAYER

:31 Cam Atkinson (16:42 & 17:13 of 2nd per.), 10/27/18 vs. Buffalo (5-4 OTW)

FASTEST 3 GOALS - CBJ PLAYER

3:18 Jeff Carter (12:56, 14:35 & 16:14 of 1st per.), 12/22/11 at Nashville (5-6 L)

FASTEST 2 GOALS - CBJ TEAM

:08 Vinny Prospal & Mark Letestu (5:37 & 5:45 of 2nd per.), 2/11/13 vs. San Jose (6-2 W)
Nikita Filatov & Jakub Voracek (14:18 & 14:26 of 1st per.), 10/17/08 vs. Nashville (5-3 W)

FASTEST 3 GOALS - CBJ TEAM

0:51 Scott Hartnell, Brandon Saad & Boone Jenner (2:44, 3:01 & 3:35 of 3rd per), 12/22/16 vs. Pittsburgh (8-1 W)

FASTEST 2 GOALS - OPPOSING PLAYER

:19 Ryan Smyth (2:33 & 2:52 of 1st per.), 11/27/02 at Edmonton (1-3 L)

FASTEST 3 GOALS - OPPOSING PLAYER

10:17 Joe Sakic (6:04, 11:24 & 16:21 of 1st per.), 3/13/03 vs. Colorado (1-5 L)

FASTEST 2 GOALS - OPPOSING TEAM

:05 Tomas Holmstrom & Pavel Datsyuk (10:44 & 10:49 of 2nd per.), 11/24/07 vs. Detroit (3-2 SOW)

FASTEST 3 GOALS - OPPOSING TEAM

1:15 Steven Stamkos, Brayden Point & Brayden Point (19:31 of 2nd, 0:12 and 0:46 of 3rd per.), 2/18/19 vs. Tampa Bay (1-5 L)

FASTEST 2 GOALS - BOTH TEAMS

:02 Nick Foligno-CBJ & Mikael Granlund-MIN (19:44 & 19:46 of 3rd per.), 1/5/16 vs. Minnesota (2-4 L)

FASTEST 3 GOALS - BOTH TEAMS

:22 Bryan Berard-CBJ, Paul Kariya-NSH Darcy Hordichuk-NSH (13:13, 13;27 & 13:35 of 3rd per.), 1/21/06 at Nashville

FASTEST 4 GOALS - BOTH TEAMS

1:54 Shea Weber-NSH, R.J. Umberger-CBJ
David Legwand-NSH & Matt Halischuk-NSH
(8:21, 9:29, 9:46 & 10:15 of 1st per.)
3/23/13 at Nashville

SINGLE PERIOD continued PENALTY MINUTES

MOST PENALTY MINUTES

Overall 52 3/26/09 vs. Calgary in 2nd per. (5-0 W); 11 pen.

Home 52 3/26/09 vs. Calgary in 2nd per. (5-0 W); 11 pen.

Road 45 2/21/03 at San Jose in 3rd per. (0-6 L); 9 pen.

MOST PENALTY MINUTES AGAINST

Overall 74 11/9/02 vs. NY Rangers in 3rd per. (6-3 W); 14 pen.

Home 74 11/9/02 vs. NY Rangers in 3rd per. (6-3 W); 14 pen.

Road 44 4/14/02 at Chicago in 2nd per. (0-2 L); 6 pen.

MOST PENALTY MINUTES, BOTH TEAMS

Overall 122 11/9/02 vs. NY Rangers in 3rd per. (6-3 W); CBJ-48, NYR-74

Home 122 11/9/02 vs. NY Rangers in 3rd per. (6-3 W); CBJ-48, NYR-74

Road 88 4/14/02 at Chicago in 2nd per. (0-2 L); CBJ-44, CHI-44

MOST PENALTIES

Overall 13 2/6/06 at Vancouver in 3rd per. (7-4 L); 40 PIM

Home 11 3/26/09 vs. Calgary in 2nd per. (5-0 W); 52 PIM

Road 13 2/6/06 at Vancouver in 3rd per. (7-4 L); 40 PIM

MOST PENALTIES AGAINST

Overall 14 11/9/02 vs. NY Rangers in 3rd per. (6-3 W): 74 PIM

Home 14 11/9/02 vs. NY Rangers in 3rd per. (6-3 W); 74 PIM

Road 10 2/6/06 at Vancouver in 3rd per. (4-7 L); 26 PIM

MOST PENALTIES, BOTH TEAMS

Overall 24 3/26/09 vs. Calgary in 2nd per. (5-0 W); CBJ-11, CGY-13

Home 24 3/26/09 vs. Calgary in 2nd per.

(5-0 W); CBJ-11, CGY-13

Road 23 2/6/06 at Vancouver in 3rd per. (4-7 L); CBJ-13, VAN-10

SHOTS

MOST SHOTS

Overall 26 2/13/18 at NY Islanders in 1st per. (4-1 W) 2/3/18 at NY Islanders in 1st per. (3-4 L)

Home 25 4/27/13 vs. Nashville in 3rd per. (3-1 W)

Road 26 2/13/18 at NY Islanders in 1st per. (4-1 W) 2/3/18 at NY Islanders in 1st per. (3-4 L)

MOST SHOTS AGAINST

Overall 27 3/26/16 at Nashville in 1st per. (1-5 L)

Home 23 11/1/02 vs. Dallas in 1st per. (4-2 W)

Road 27 3/26/16 at Nashville in 1st per. (1-5 L)

MOST SHOTS, BOTH TEAMS

Overall 38 2/3/18 at NY Islanders in 1st per. (3-4 L); CBJ-26, NYI-12

Home 36 4/7/12 vs. NY Islanders in 2nd per. (7-3 W); CBJ-15, NYI-21

Road 38 2/3/18 at NY Islanders in 1st per. (3-4 L); CBJ-26, NYI-12

FEWEST SHOTS

Overall 0 11/5/15 at Los Angeles in 2nd per. (3-2 W)

Home 1 3/31/13 vs. Anaheim in 3rd per. (2-1 W) 10/12/11 vs. Colorado in 3rd per. (2-3 L) 12/12/07 vs. Colorado in 2nd per. (4-1 W) 11/25/01 vs. Calgary in 3rd per. (4-3 W)

Road 0 11/5/15 at Los Angeles in 2nd per. (3-2 W)

FEWEST SHOTS AGAINST

Overall 0 3/18/14 vs. Carolina, in 3rd per. (1-3 L) 10/21/07 vs. Vancouver in 2nd per. (1-4 L) 12/27/03 vs. Dallas

in 3rd per. (3-4 L)

Home 0 3/18/14 vs. Carolina,
in 3rd per. (1-3 L)
10/21/07 vs. Vancouver
in 2nd per. (1-4 L)
12/27/03 vs. Dallas

Road 1 2/22/15 at NY Rangers in 3rd per. (3-4 SOL) 2/2/08 at Minnesota

in 3rd per. (3-4 L)

in 3rd per. (1-4 L)

FEWEST SHOTS, BOTH TEAMS

Overall 4 12/27/03 vs. Dallas in 3rd per. (3-4 L); CBJ, 4-0

Home 4 12/27/03 vs. Dallas in 3rd per. (3-4 L); CBJ, 4-0

Road 5 12/6/08 at Los Angeles in 1st per. (0-3 L); LA, 3-2

MOST SHOTS IN OVERTIME

10 12/3/16 at Arizona (3-2 SOW)

MOST SHOTS AGAINST IN OVERTIME

11 1/11/04 at Anaheim (2-2 T)

MOST SHOTS IN OVERTIME, BOTH TEAMS

17 12/3/16 at Arizona (3-2 SOW); CBJ-10, ARI-7

SINGLE GAME

MOST GOALS

4 Geoff Sanderson – 3/29/03 at Calgary (6-4 W)

MOST GOALS - DEFENSEMAN

Bryan Berard – 1/8/06

 at Phoenix (5-2 W)

 Deron Quint – 3/9/01

 at Florida (7-6 W)

MOST GOALS - ROOKIE

Pierre-Luc Dubois – 3/29/18 at Calgary (5-1 W) Cam Atkinson – 4/5/12 at Colorado (5-2 W) Matt Calvert – 2/25/11 vs. Phoenix (5-3 W) Nikita Filatov – 1/10/09 vs. Minnesota (4-2 W)

MOST POWER PLAY GOALS

Bryan Berard – 1/8/06 at Phoenix (5-2 W)

MOST ASSISTS

5 Artemi Panarin – 12/8/17 at New Jersey (5-3 W) Espen Knutsen – 3/24/01 vs. Calgary (6-4 W)

MOST ASSISTS - DEFENSEMAN

3 18x, most recent – Zach Werenski – 3/12/19 vs. Boston (7-4 W)

MOST ASSISTS - ROOKIE

3 William Karlsson - 2/25/16 vs. New Jersey (6-1 W) Jakub Voracek – 1/10/09 vs. Minnesota (4-2 W) Derrick Walser – 1/11/03 at Calgary (7-2 W)

MOST POINTS

Artemi Panarin – 12/8/17 at New Jersey (5-4 W); 0g, 5a David Vyborny – 2/28/04 vs. Colorado (5-4 W); 1g, 4a Geoff Sanderson – 3/29/03 at Calgary (6-4 W); 4g, 1a Andrew Cassels – 3/29/03 at Calgary (6-4 W); 1g, 4a Espen Knutsen – 3/24/01 vs. Calgary (6-4 W); 5a

MOST POINTS - DEFENSEMAN

4 Zach Werenski – 3/12/19 vs. Boston (7-4 W) Seth Jones – 3/31/18 at Vancouver (5-4 OTL); 1g, 3a Deron Quint – 3/9/01 at Florida (7-6 W); 3g, 1a

MOST POINTS - ROOKIE

4 Matt Calvert – 2/25/11 vs. Phoenix (5-3 W): 3g, 1a Nikolai Zherdev – 3/21/04 at Vancouver (5-4 W); 2g, 2a

MOST SHOTS

Zach Werenski - 12/5/17 vs. New Jersey (1-4 L); 0g Brandon Dubinsky - 2/19/16 vs. Buffalo (4-0 L); 0q Rick Nash - 1/17/08 at Phoenix (4-3 W); 2g Rick Nash - 10/31/07 at Los Angeles (4-1 W); 1g Jason Chimera – 4/7/07 at Anaheim (4-3 L); 1g Sergei Fedorov – 11/25/06 vs. Minnesota (5-3 W); 2q Fredrik Modin – 11/24/06 at Philadelphia (3-2 L); 0g Rick Nash - 4/7/06 at Detroit (6-5 SOL); 3g Ray Whitney – 11/12/02 at Colorado (5-4 L); 0g Ray Whitney - 1/14/02 at NY Rangers (2-2 T); 1g

MOST SHOTS - DEFENSEMAN

10 Zach Werenski – 12/5/17 vs. New Jersey (1-4 L); 0g

MOST SHOTS - ROOKIE

9 Rick Nash – 3/22/03 vs. Atlanta (3-2 L); 1g

MOST PENALTY MINUTES

31 Duvie Westcott – 4/13/06 vs. St. Louis (4-1 W)

MOST PENALTY MINUTES - DEFENSEMAN

31 Duvie Westcott – 4/13/06 vs. St. Louis (4-1 W)

MOST PENALTY MINUTES - ROOKIE

25 Jody Shelley – 1/10/02 at Chicago (2-1 L)

HIGHEST PLUS/MINUS

+6 Alexander Wennberg – 3/27/18 at Edmonton (7-3 W)

HIGHEST PLUS/MINUS - DEFENSEMAN

+5 David Savard – 11/15/18 vs. Florida (7-3 W) Jack Johnson & David Savard – 2/25/17 vs. NY Islanders (7-0 W) Fedor Tyutin – 10/11/14 vs. NY Rangers (5-2 W)

HIGHEST PLUS/MINUS - ROOKIE

+4 Dean Kukan - 4/6/16 at Toronto (5-1 W)
Dean Kukan - 4/2/16 at Carolina (5-1 W)
Dalton Prout - 3/29/13 at Calgary (6-4 W)

LOWEST PLUS/MINUS

-5 Brandon Dubinsky – 10/13/16 vs. Boston (6-3 L) Espen Knutsen – 2/23/03 at Vancouver (7-2 L) Lyle Odelein – 2/4/02 vs. Boston (8-0 L) Deron Quint – 2/4/02 vs. Boston (8-0 L)

MOST ICE TIME - FORWARD (regulation game)

27:19 Ray Whitney – 10/14/02 vs. Phoenix (3-2 L)

MOST ICE TIME – DEFENSEMAN (regulation game)

34:59 Jack Johnson – 2/2/13 vs. Detroit (4-2 W)

MOST ICE TIME - FORWARD (overtime game)

27:43 David Vyborny – 12/8/05 vs. NY Islanders (4-3 SOW)

MOST ICE TIME – DEFENSEMAN (overtime game)

33:18 Deron Quint – 11/21/01 vs. Detroit (1-0 OTL)

MOST FACE-OFFS WON

24 Jeff Carter – 10/7/11 vs. Nashville (2-3 L)

MOST SAVES BY A GOALTENDER

52 Sergei Bobrovsky – 12/4/14 at Florida (4-3 SOW); 55 shots



GEOFF SANDERSON

SINGLE PERIOD

MOST GOALS

3 Jeff Carter - 12/22/11 at Nashville, 1st per. (5-6 L) Geoff Sanderson - 3/29/03 at Calgary, 2nd per. (6-4 W) Deron Quint - 3/9/01 at Florida, 2nd per. (7-6 W)

MOST ASSISTS

13x, most recent - Artemi Panarin 3/30/19 at Nashville, 1st per. (5-2 W)

MOST POINTS

37x, most recent - Artemi Panarin, 3 3/30/19 at Nashville, 1st per. (5-2 W)

MOST SHOTS

Cam Atkinson -11/8/14 vs. Tampa Bay, 3rd per. (4-7 L); 0g Ray Whitney 11/12/02 at Colorado, 3rd per. (5-4 L); 0g

MOST PENALTY MINUTES

Duvie Westcott - 4/13/06 vs. St. Louis, 2nd per. (4-1 W)

MOST SAVES BY A GOALTENDER

Joonas Korpisalo – 3/26/16 at Nashville 1st per. (1-5 L); 27 shots



DUVIE WESTCOTT

PLAYER MAKING CBJ DEBUT **MOST POINTS**

Artemi Panarin, 10/6/17 vs. NY Islanders, (0-3-3)

MOST GOALS

20x, Pierre-Luc Dubois*, 10/6/17 vs. NY Islanders (1-0-1), most recent

MOST POWER PLAY GOALS

Brandon Saad, 10/9/15 vs. NY Rangers (1-0-1) Nathan Horton, 1/2/14 at Phoenix (1-0-1) Nick Foliano, 1/19/13 at Nashville (1-0-1) Mark Letestu, 11/10/11 vs. Chicago (1-0-1)

SCORED GAME-WINNING GOAL

Nathan Horton, 1/2/14 at Phoenix (1-0-1) Marian Gaborik, 4/4/13 at Nashville (1-1-2) Craig MacDonald, 12/31/08 at Anaheim (1-0-1)

MOST ASSISTS

Artemi Panarin, 10/6/17 vs. NY Islanders, (0-3-3)

MOST SHOTS ON GOAL

Jeff Carter, 10/7/11 vs. Nashville Scottie Upshall, 3/1/11 at Vancouver

MOST PENALTY MINUTES

Tom Sestito*, 4/6/08 vs. St. Louis

MOST ICE TIME - FWD (regulation game)

22:25 Sergei Fedorov, 11/16/05 vs. St. Louis

MOST ICE TIME - DEF (regulation game)

27:21 James Wisniewski, 10/25/11 vs. Detroit

MOST ICE TIME - FORWARD (overtime game)

24:01 R.J. Umberger, 10/10/08 at Dallas

MOST ICE TIME - DEFENSEMAN

(overtime game)

27:21 Mike Commodore, 10/10/08 at Dallas

HIGHEST PLUS/MINUS RATING

Artemi Panarin, 10/6/17 vs. NY Islanders Christian Backman, 10/10/08 at Dallas Jakub Voracek*, 10/10/08 at Dallas Jeremy Reich*, 1/21/04 vs. St. Louis

MOST SHOTS AGAINST - GOALTENDER

Marc Denis, 10/9/00 vs. Los Angeles (1-7 L)

MOST SAVES - GOALTENDER

Curtis McElhinney, 10/20/13 vs. Vancouver (3-1 W)

EARNED WIN - GOALTENDER

Curtis McElhinney, 10/20/13 vs. Vancouver (37 Saves, 3-1 W) Sergei Bobrovsky, 1/19/13 at Nashville (32 Saves, W) Steve Mason*, 11/5/08 vs. Edmonton (22 Saves, 5-4 W) Brian Boucher, 3/3/07 at Phoenix (32 Saves, W)

CBJ PLAYER MAKING NHL DEBUT

MOST POINTS

Tomas Kubalik, 3/31/11 at Washington (0-2-2) Grant Clitsome, 3/2/10 vs. Vancouver (0-2-2) Jakub Voracek, 10/10/08 at Dallas (1-1-2)

MOST GOALS

Pierre-Luc Dubois, 10/6/17 vs. NY Islanders (1-0-1) Nikita Filatov, 10/17/08 vs. Nashville (1-0-1) Jakub Voracek, 10/10/08 at Dallas (1-1-2) Rick Nash, 10/10/02 vs. Chicago (1-0-1) David Vyborny, 10/7/00 vs. Chicago (1-0-1)

MOST ASSISTS

Tomas Kubalik, 3/31/11 at Washington (0-2-2) Grant Clitsome, 3/2/10 vs. Vancouver (0-2-2)

MOST SHOTS ON GOAL

Zach Werenski, 10/13/16 vs. Boston Kris Russell, 10/5/07 vs. Anaheim

MOST PENALTY MINUTES

Tom Sestito, 4/6/08 vs. St. Louis

MOST ICE TIME - FORWARD

18:52 David Vyborny, 10/7/00 vs. Chicago

MOST ICE TIME - DEFENSEMAN

20:57 Zach Werenski, 10/13/16 vs. Boston

HIGHEST PLUS/MINUS RATING

Jakub Voracek, 10/10/08 at Dallas Jeremy Reich, 1/21/04 vs. St. Louis

MOST SHOTS - GOALTENDER

Pascal Leclaire, 2/20/04 at Phoenix (2-3 L)

MOST SAVES - GOALTENDER

Pascal Leclaire, 2/20/04 at Phoenix (2-3 L)

EARNED WIN - GOALTENDER

Steve Mason, 11/5/08 vs. Edmonton (22 Saves, 5-4 W)

TEENAGERS TO MAKE NHL DEBUT WITH CBJ

				Age During CBJ/							
	Player	DOB	First NHL Game	NHL Debut	G	Α	PTS	+/-	PIM	SH	TOI
1.	Dan Fritsche	7/13/85	10/9/03 at Atlanta	18 yrs., 88 days	0	0	0	1	2	1	5:53
2.	Rick Nash	6/16/84	10/10/02 vs. Chicago	18 yrs., 116 days	1	0	1	1	0	2	11:20
3.	Nikita Filatov	5/25/90	10/17/08 vs. Nashville	18 yrs., 145 days	1	0	1	0	0	1	9:10
4.	Rostislav Klesla	3/21/82	10/7/00 vs. Chicago	18 yrs., 200 days	0	0	0	-1	2	3	15:59
5.	Gilbert Brule	1/1/87	10/5/05 at Washington	18 yrs., 277 days	0	1	1	1	0	1	12:42
6.	Nikolai Zherdev	11/5/84	12/2/03 vs. Anaheim	19 yrs., 27 days	0	0	0	0	0	1	10:59
7.	Jakub Voracek	8/15/89	10/10/08 at Dallas	19 yrs., 56 days	1	1	2	2	0	1	9:09
8.	Ryan Johansen	7/31/92	10/7/11 vs. Nashville	19 yrs., 68 days	0	0	0	0	0	0	8:46
9.	Zach Werenski	7/19/97	10/13/16 vs. Boston	19 yrs., 87 days	0	1	1	-1	0	5	20:57
10.	Pierre-Luc Dubois	6/24/98	10/6/17 vs. NY Islanders	19 yrs., 104 days	1	0	1	+1	0	3	14:07
11.	Alexandre Texier	9/13/99	4/4/19 at NY Rangers	19 yrs., 204 days	0	0	0	0	0	3	11:49
12.	Maksim Mayorov	3/26/89	1/3/09 at St. Louis	19 yrs., 283 days	0	0	0	0	0	0	3:38
13.	Marko Dano	11/30/94	10/9/14 at Buffalo	19 yrs., 313 days	0	0	0	0	0	4	14:33
14.	Sonny Milano	5/12/96	3/31/16 at NY Islanders	19 yrs., 324 days	0	0	0	0	0	1	13:26

STREAKS

CONSECU	TIVE CA	MEC DI	VAED
COMPECO	TIVE OF	INIES LI	-AIED

CONDECONIVE COMMEDIA						
Games	Player	Date				
288	R.J. Umberger	10/10/08-1/10/12				
243	Jason Chimera	10/9/05-4/5/08				
241	Antoine Vermette	3/7/09-2/21/12				
202	Ryan Johansen	2/24/13-10/22/15				
194	David Vyborny	10/17/02-12/20/05				
175	Boone Jenner	3/21/15-4/9/17				
173	Samuel Pahlsson	11/21/09-12/10/11				
168	Cam Atkinson	10/22/15-10/28/17				
164	Pierre-Luc Dubois	10/6/17-current				
161	Jan Hejda	10/25/07-10/13/09				
	288 243 241 202 194 175 173 168 164	288 R.J. Umberger 243 Jason Chimera 241 Antoine Vermette 202 Ryan Johansen 194 David Vyborny 175 Boone Jenner 173 Samuel Pahlsson 168 Cam Atkinson 164 Pierre-Luc Dubois				

CONSECUTIVE GAMES WITH A POINT

CONSE	CONSECUTIVE GAMES WITH A POINT								
Rank	Games	Points	Player	Date					
1.	13	8-8-16	Ryan Johansen	12/18/14-1/17/15					
2.	12	13-7-20	Cam Atkinson	11/10-12/6/18					
3.	10	5-8-13	Ryan Johansen	10/9-10/31/14					
	10	3-10-13	R.J. Umberger	11/10-12/1/10					
5.	9	8-5-13	Cam Atkinson	3/19-4/5/18					
	9	7-7-14	Cam Atkinson	12/5-12/23/16					
	9	4-8-12	Ryan Johansen	3/15-4/2/15					
	9	4-7-11	Ryan Johansen	11/29-12/16/13					
	9	5-7-12	Rick Nash	1/8-2/1/11					
	9	9-7-16	Rick Nash	12/30/05-1/16/06					
	9	4-10-14	Andrew Cassels	11/1-11/17/02					

CONSECUTIVE GAMES WITH A GOAL

Rank	Games	Goals	Player
1.	7	9	Cam Atkinson
		8	Geoff Sanderson
2.	6	7	Oliver Bjorkstrand
		7	Rick Nash
3.	5	6	Ryan Johansen
	5	5	Rick Nash
	5	5	Nikolai Zherdev
	5	5	Rick Nash
	5	6	Rick Nash
	5	6	Rick Nash
	5	5	Ray Whitney
10.	4		Numerous Players

Date
11/24-12/6/18
11/5-11/17/02
3/24-4/2/19
12/30/05-1/11/06
12/31/14-1/9/15
11/12-11/22/08
12/1-12/10/07
11/14-11/23/07
10/17-10/25/07
11/26-12/6/03
11/10-11/19/01

CONSECUTIVE GAMES WITH AN ASSIST						
Rank	Games	Assists	Player	Date		
1.	8	8	R.J. Umberger	11/10-11/26/10		
2.	6	7	Ryan Johansen	3/19-3/31/15		
	6	6	Nick Foligno	10/9-10/23/14		
	6	6	Sergei Fedorov	10/31-11/10/07		
	6	6	Bryan Berard	10/26-11/4/05		
	6	7	Ray Whitney	1/4-1/13/03		

CONSECUTIVE GAMES PENALIZED

Scott Lachance 10/10-10/27/02 (16 PIM)

MOST POINTS IN TWO CONSECUTIVE GAMES

7 Artemi Panarin
3/31/18 at Vancouver (4a),
4/3/18 vs. Detroit (1g, 2a)
Seth Jones
3/31/18 at Vancouver (1g, 3a),
4/3/18 vs. Detroit (3a)
David Vyborny
2/27/04 at Chicago (1g, 1a),
2/28/04 vs. Colorado (1g, 4a)

MOST POINTS OVER THREE CONSECUTIVE GAMES

9 Artemi Panarin 3/31-4/5/18 (1-8-9) Artemi Panarin 3/29-4/3/18 (1-8-9) David Vyborny 2/25-2/28/04 (3-6-9)

MOST CONSECUTIVE GAMES WITH EVEN OR PLUS RATING

27 Jody Shelley - 10/14-12/19/02 (+4)

MOST CONSECUTIVE GAMES WITH A SHOT ON GOAL

56 Rick Nash – 10/24/09-3/2/10 (191 shots)

7.

CONSECUTIVE GAMES PLAYED - GOALTENDER

21 Marc Denis – 11/27/02-1/10/03

CONSECUTIVE GAMES STARTED - GOALTENDER

21 Marc Denis – 11/27/02-1/10/03

CONSECUTIVE WINS - GOALTENDER

16 Sergei Bobrovsky – 11/29/16-1/3/17

CONSECUTIVE POINT STREAK - GOALTENDER

7 Sergei Bobrovsky – 11/25/16-1/3/17 (16-0-1)

LONGEST SHUTOUT STREAK

199:28 Steve Mason - 12/23/08-1/2/09

MOST CONSECUTIVE GAMES WITH SV% ABOVE .900

Numerous Players

10 Sergei Bobrovsky – 3/3-3/22/13 Steve Mason – 12/11/08-1/2/09

MOST CONSECUTIVE GAMES WITH 30 OR MORE SAVES

Sergei Bobrovsky – 3/16-3/28/17 (189 saves) Sergei Bobrovsky – 12/11-12/20/14 (172 saves) Marc Denis – 1/5-1/20/06 (174 saves) Marc Denis - 11/9-11/17/02 (190 saves)

MOST CONSECUTIVE STARTS ALLOWING THREE GOALS OR LESS

0 Sergei Bobrovsky – 11/15/16-1/3/17

TOP SCORING MONTHS

	Goals	
October	9	Rick Nash (2007)
November	10 (2x)	Cam Atkinson (2018)
December	9	Cam Atkinson (2016)
January	9 (2x)	Ryan Johansen (2015)
February	8 (2x)	Matt Calvert (2011)
March	11	Scott Hartnell (2015)
April	7	Mark Hartigan (2006)
•		J , ,

Best Month Overall

11	Scott Hartnell (Mar. 2015)
10	Rick Nash (Mar. 2009)
10	Rick Nash (Nov. 2010)
10	Cam Atkinson (Nov. 2018)
9 (7x)	Cam Atkinson (Mar. 2018)

Assists

10	Artemi Panarin (2018)
11	Andrew Cassels (2002)
13	Artemi Panarin (2017)
12 (3x)	Nick Foligno (2015)
11	R.J. Umberger (2011)
17	Artemi Panarin (2018)
10	Brandon Dubinsky (2013)

17	Artemi Panarin (Mar. 2018)
13	Espen Knutsen (Mar. 2001)
13	Artemi Panarin (Dec. 2017)

12 (4x) Nick Foligno (Jan. 2015)

Points

17	Rick Nash (9-8-17, 2009)
16 (3x)	Pierre-Luc Dubois (8-8-16, 2018)
18 (2x)	Artemi Panarin (5-13-18, 2017)
17	Kristian Huselius (5-12-17, 2010)
14 (3x)	Artemi Panarin (5-9-14, 2019)
25	Artemi Panarin (8-17-25, 2018)
11 (2x)	Brandon Dubinsky (1-10-11, 2013)

25	Artemi Panarin (8-17-25, Mar. 2018)
18	David Vyborny (6-12-18, Dec. 2006)
18	Artemi Panarin (5-13-18, Dec. 2017)
18	Cam Atkinson (9-9-18, Mar. 2018)
17 (5x)	Cam Atkinson (9-8-17, Dec. 2016)

TOP SCORING MONTHS - DEFENSE

	Goals	
October	3 (4x)	Zach Werenski (2017)
November	4	Zach Werenski (2017)
December	5 (2x)	Zach Werenski (2018)
January	6	Bryan Berard (2006)
February	4 (2x)	J. Spacek/A. Eriksson (2004)
March	7	Seth Jones (2018)
April	2 (3x)	F. Tyutin & J. Wisniewski (2013)

Best Month Overall

7	Seth Jones (Mar. 2018)
6	Bryan Berard (Jan. 2006)
5 (4x)	Zach Werenski (Dec. 2018)

Assists

8	James Wisniewski (2013)
9	Fedor Tyutin (2009)
10	Ron Hainsey (2006)
10 (2x)	R. Murray & J. Wisniewski (2014)
7 (3x)	Zach Werenski (2019)
8 (5x)	Zach Werenski (2019)
6	James Wisneiwski (2014)

10	Ron Hainsey (Dec. 2006)
10	Ryan Murray (Jan. 2014)
10	James Wisniewski (Jan. 2014)
9	Fedor Tyutin (Nov. 2009)

Seth Jones (Jan. 2018)

9 (3x)	James Wisniewski (1-8-9, 2013)
11	Anton Stralman (3-8-11, 2009)
13	Ron Hainsey (3-10-13, 2006)
13 (2x)	James Wisniewski (3-10-13, 2014)
10	Anders Eriksson (4-6-10, 2004)
14	Seth Jones (7-7-14, 2018)
7	James Wisniewski (1-6-7, 2014)

14	Seth Jones (7-7-14, Mar. 2018)
13	Bryan Berard (6-7-13, Jan. 2006)
13	Ron Hainsey (3-10-13, Dec. 2006)
13	James Wisniewski (3-10-13, Jan. 2014)
11 (4x)	Seth Jones (4-7-11, Dec. 2017)

TOP SCORING MONTHS - ROOKIES

	Goals						
October	5	Sonny Milano (2017)					
November	4 (2x)	Derick Brassard (2008)					
December	6	Jaroslav Balastik (2005)					
January	4 (3x)	Jakub Voracek (2009)					
February	8	Matt Calvert (2011)					
March	5 (2x)	Pierre-Luc Dubois (2018)					
April	5	Cam Atkinson (2012)					

Best Month Overall

8	Matt Calvert (Feb. 2011)
6	Jaroslav Balastik (Dec. 2005)
5 (4x)	Pierre-Luc Dubois (Mar. 2018

Assists

5	Derick Brassard (2008)
7	Zach Werenski (2016)
8	Pierre-Luc Dubois (2017)
10	Ryan Murray (2014)
7	Grant Clitsome (2011)
9 (2x)	Pierre-Luc Dubois (2017)
4 (2x)	Marko Dano (2015)

10	Ryan Murray (Jan. 2014)
9	Nikolai Zherdev (Mar. 2004)
9	Pierre-Luc Dubois (Mar. 2018)
8	Zach Werenski (Mar. 2017)
8	Pierre-Luc Dubois (Dec. 2017)

Points

.953

.956

.950

.944

.931

.967

9	Derick Brassard (4-5-9, 2008)
10 (2x)	Zach Werenski (3-7-10, 2016)
12	Pierre-Luc Dubois (4-8-12, 2017)
10 (2x)	Ryan Murray (0-10-10, 2014)
11	Matt Calvert (8-3-11, 2011)
14 (2x)	Pierre-Luc Dubois (5-9-14, 2018)
4 (2x)	Marko Dano (0-4-4, 2015)

14		Nikolai Zherdev (5-9-14, Mar. 2004)
14		Pierre-Luc Dubois (5-9-14, Mar. 2018)
12		Pierre-Luc Dubois (4-8-12, Dec. 2017)
11		Matt Calvert (8-3-11, Feb. 2011)
10 (бх)	Zach Werenski (2-8-10, Mar. 2017)

SV% (Min. 5 GP, 3 GP in April)

Pascal Leclaire (2007)

Mathieu Garon (2010)

Steve Mason (2008)

Ron Tugnutt (2001)

Sergei Bobrovsky (2014)

Sergei Bobrovsky (2017)

TOP GOALTENDING MONTHS

	Wins	
October	7	Sergei Bobrovsky (2017)
November	9	Sergei Bobrovsky (2016)
December	12	Sergei Bobrovsky (2016)
January	8	Sergei Bobrovsky (2014)
February	8	Sergei Bobrovsky (2019)
March	10	Sergei Bobrovsky (2015)
April	9	Sergei Bobrovsky (2013)

Best Month Overall

Ian	
12	Sergei Bobrovsky (Dec. 2016)
10	Sergei Bobrovsky (Mar. 2015)
9 (7x)	Sergei Bobrovsky (Mar. 2019)

Shutouts

Best Month Overall

Pascal Leclaire (Oct. 2007) Sergei Bobrovsky (Mar. 2017) Sergei Bobrovsky (Mar. 2019)

GAA (Min. 5 GP, 3 GP in April)

1.25	Pascal Leclaire (2007)
1.20	Mathieu Garon (2010)
1.41	Steve Mason (2008)
1.56	Ron Tugnutt (2001)
2.09	Sergei Bobrovsky (2019)
1.09	Sergei Bobrovsky (2017)
1.68	Joonas Korpisalo (2016)
1.09	Sergei Bobrovsky (Mar. 2017)
1 20	, , ,
1.20	Mathieu Garon (Nov. 2010)

Pascal Leclair (Oct. 2007)

Steve Mason (Dec. 2008)

Sergei Bobrovsky (Mar. 2013)

.945 (2x) Joonas Korpisalo (2016)								
.967	Sergei Bobrovsky (Mar. 2017)							
.956	Mathieu Garon (Nov. 2010)							
.953	Pascal Leclaire (Oct. 2007)							
.950	Steve Mason (Dec. 2008)							
.950	Sergei Bobrovsky (Mar. 2013)							

1.25

1.41

1.49

2017-18 FINAL STATS

General Manager: Jarmo Kekalainen			Head	Coach: J	ohn Tor	torella	Captain: Nick Foligno									
PLAYER	POS		GP	TOI	G	Α	PTS	+/-	· PII	M P	P	SH	GW	ОТ	S	S %
Artemi Panarin	L		81	20:07	27	55	82	23	26	5	7	0	5	1	228	11.8
Seth Jones	D		78	24:36	16	41	57	10	30) :	7	0	4	1	249	6.4
Thomas Vanek	L	VAN	61	13:58	17	24	41	-12	. 28	3 4	1	0	1	0	121	14.0
		CBJ	19	14:28	7	8	15	9	8	()	0	0	0	47	14.9
		TOT	80	14:05	24	32	56	-3	36	5 4	1	0	1	0	168	14.3
Pierre-Luc Dubois *	C		82	16:38	20	28	48	8	49) (5	0	4	1	165	12.1
Cam Atkinson	R		65	18:54	24	22	46	19	14	1 :	3	1	5	1	231	10.4
Oliver Bjorkstrand	R		82	14:17	11	29	40	4	9	1	3	0	2	0	163	6.7
Zach Werenski	D		77	22:34	16	21	37	8	16	5 :	3	0	3	1	207	7.7
Alexander Wennberg	C		66	18:07	8	27	35	22	12	2	3	0	2	1	74	10.8
Nick Foligno	L		72	18:21	15	18	33	1	50		2	0	1	0	137	10.9
Boone Jenner	C		75	16:27	13	19	32	1	39		2	0	2	0	187	7.0
Josh Anderson	R		63	18:02	19	11	30	-1	42	2	l	0	5	2	188	10.1
Matt Calvert	L		69	13:22	9	15	24	-10			-	2	0	0	108	8.3
Mark Letestu	C	EDM	60	13:04	8	11	19	-17			3	2	1	0	95	8.4
		CBJ	20	12:09	1	3	4	0	0)	0	0	0	16	6.3
		TOT	80	12:50	9	14	23	-17	' 10) :	3	2	1	0	111	8.1
Markus Nutivaara	D		61	16:01	7	16	23	13	14		-	0	1	0	79	8.9
Sonny Milano *	L		55	11:38	14	8	22	-8	10)	0	3	1	69	20.3
Ian Cole	D	PIT	47	17:37	3	10	13	3	52)	0	0	0	63	4.8
		CBJ	20	18:08	2	5	7	11	24)	0	0	0	21	9.5
		TOT	67	17:46	5	15	20	14)	0	0	0	84	6.0
Brandon Dubinsky	C		62	15:20	6	10	16	-2	33)	1	0	0	89	6.7
David Savard	D		81	19:22	4	12	16	2	32)	0	0	0	145	2.8
Ryan Murray	D		44	18:26	1	11	12	4	8)	0	0	0	34	2.9
Jack Johnson	D		77	19:32	3	8	11	-6	22)	0	1	0	88	3.4
Lukas Sedlak	C		53	9:24	4	4	8	-3	21)	0	0	0	50	8.0
Markus Hannikainen			33	8:22	3	3	6	-1	6)	0	0	0	31	9.7
Tyler Motte +	C		31	9:56	3	2	5	-3	2)	0	0	0	42	7.1
Scott Harrington	D	WCH	32	13:17	2	3	5	0	8)	0	1	0	28	7.1
Taylor Chorney	D	WSH	24	12:59	1	3	4	8	8)	0	0	0	14	7.1
		CBJ	1	16:41	0	0	0	2	0)	0	0	0	0	0.0
Dean Kukan *	ь.	TOT	25	13:08	1 0	3 4	4 4	10)	0	0 0	0 0	14	7.1
Jordan Schroeder	D L		11 21	12:21 7:28	1	1	2	2 -4	2)	0	0	0	12 20	0.0 5.0
Gabriel Carlsson *	D		14	7:28 11:19	0	2	2	-4 0	4)	0	0	0	20 18	0.0
Jussi Jokinen +	LW		14	10:00	0	1	1	-2	4)	0	0	0	18	0.0
Zac Dalpe	C		12	7:26	0	0	0	-2 -3	13)	0	0	0	18	0.0
Nathan Gerbe	C		2	8:36	0	0	0	-5 -1	0)	0	0	0	1	0.0
Eric Robinson *	L		1	11:21	0	0	0	1	0)	0	0	0	2	0.0
Alex Broadhurst *	C		2	10:02	0	0	0	0	2)	0	0	0	1	0.0
Alex bloadiluist	_		4	10.02	U	U	U	U	2	,	,	U	U	U	1	0.0
GOALTENDERS		GP	MIN	W	L	OT	SO	GA	SA	SV	GAA	S			PTS	PIM
Sergei Bobrovsky		653,9	912 37	22	6	5	158	1,993	1,835	2.42	.921		3	3	0	
Joonas Korpisalo		18	1,049	8	8	1	0	58	564	506	3.32	3.	397	0	0	0

+Traded Player * Rookie

2017-18 SEASON NOTES

- Completed their 17th season in the National Hockey League with a 45-30-7 record (97 pts.), finishing fourth in the Metropolitan Division, seventh in the Eastern Conference and 14th overall in the NHL. The season marked the then second-best regular season in club history after 2016-17's 50-24-8 (108 pts.) campaign.
- The club qualified for the Stanley Cup Playoffs in consecutive seasons for the first time in franchise history. It also marked the second-straight season the Jackets were eliminated by the eventual Cup champion, after falling to Washington in six contests in the Eastern Conference Quarterfinals.
- The Jackets posted a 26-12-3 record (55 pts.) at Nationwide Arena, scoring 118 goals (2.88 per game) and allowing 98 (2.39 per game) in 41 games. CBJ tied the franchise record for the longest home winning streak by winning eight in a row from Feb. 24-Mar. 22 (8, Nov. 29, 2016-Jan. 3, 2017).
- The Blue Jackets posted a 19-18-4 record (42 pts.) on the road, scoring 124 goals (3.02 per game) and allowing 132 (3.22 per game) in 41 contests. The club won a season-best six consecutive road games from Mar. 4-29.
- Columbus scored 236 goals in 82 games to average 2.88 goals per game during the season (17th in NHL) and allowed 226 goals in 82 games to average 2.76 goals-against per game (ninth-T in NHL).
- The team converted 39-of-227 power play opportunities (17.2 percent), which ranked 25th in the NHL. The Blue Jackets successfully killed off 163-of-214 opponent power plays (76.2 percent), which ranked 26th-T in the league.
- The club led the NHL in overtime and shootout games and wins, finishing 9-3 in games decided by overtime and 15-3-4 including shootouts.
- Left wing Artemi Panarin led the team and ranked fifth among NHL left wings in scoring with 27-55-82 in 81 games. He set new single-season club records in assists and points, surpassing Ray Whitney's 52 helpers recorded in 2002-03 and Rick Nash's 79 points registered in 2008-09.
- Goaltender Sergei Bobrovsky finished the campaign with a 37-22-6 record, 2.42 GAA, .921 SV% and five shutouts in 65 games to rank second in the league in minutes played (3,912), fourth-T in shutouts, fifth in wins and seventh in GAA and SV%.
- Seth Jones was among the NHL's top defensemen, finishing fourth in the Norris Trophy voting and was named to the NHL's Second All-Star Team as he racked up career highs with 16-41-57 in 78 games. He set single-season club records for goals (tied with Werenski) and points as he finished fourth-T among NHL blueliners in goals and 10th-T in points.
- · Defenseman Zach Werenski made his NHL All-Star Game debut and tallied 16-21-37 in 77 games to share the club record for goals by a defenseman with Jones.
- Center Pierre-Luc Dubois made his NHL debut and put together one of the best rookie campaigns in Blue Jackets history with 20-28-48 in 82 games, setting CBJ rookie records in goals, points and games played.

RECORD BOO

2017-18 RESULTS

GM	DATE	OPPONENT	RESULT	RECORD		CBJ GOAL SCORERS	GWG	PP	PK	SF-SA	W/L GOALIE	ATTN
1 2	10/6 10/7	NYI at CHI	W L	01-00-00 01-01-00	5-0 1-5	22,13,27,8p,18 22	Milano Saad	1-2 0-2	1-1 1-2	37-29 33-29	Bobrovsky/Greiss Crawford/Korpisalo	18,595+ 21,264
3	10/10	at CAR	W*	02-01-00	2-1	22,22	Milano	0-2	3-3	27-38	Bobrovsky/Darling	7,892
4	10/13	NYR	W	03-01-00	3-1	3,9,45	Panarin	0-3	4-4	43-38	Bobrovsky/Lundqvist	15,342
5 6	10/14 10/17	at MIN at WPG	W* W	04-01-00 05-01-00	5-4 5-2	8,58,13,77,10 13,71,7,45,8	Wennberg Johnson	0-3 0-3	1-3 1-1	35-21 39-26	Bobrovsky/Dubnyk Korpisalo/Mason	19,064 15,321
7	10/17	TBL	L VV	05-01-00	0-2	13,71,7,43,0	Sergachev	0-3	2-2	43-21		13,155
8	10/21	LAK	Ĺ	05-03-00	4-6	71p,28,11,22	Kopitar	1-3	2-2	36-32	Quick/Bobrovsky	15,329
9	10/25	BUF	W	06-03-00	5-1	28p,3,71,11,77	Jones	1-2	1-1	38-35	Bobrovsky/Johnson	14,383
10 11	10/27 10/28	WPG at STL	W* I	07-03-00 07-04-00	2-1 1-4	13,77 11	Anderson Upshall	0-4 0-2	6-6 3-3	37-30 37-42	Bobrovsky/Mason Allen/Korpisalo	14,224 17,834
12	10/28	BOS	W**	08-04-00	4-3	58,38,64	Panarin	0-2	2-4	32-30	Bobrovsky/Rask	13,396
13	11/2	at FLA	W	09-04-00	7-3	77,77,37,28p,28,64,38p	Bjorkstrand	2-4	1-1	40-34	Bobrovsky/Reimer	9,311
14	11/4	at TBL	O**	09-04-01	4-5 2.5	3,8,37,17	Stamkos	0-4	2-3	34-36	Vasilevskiy/Bobrovsky	19,092
15 16	11/6 11/7	at NYR NSH	L L	09-05-01 09-06-01	3-5 1-3	9,77,28 18	Buchnevich Jarnkrok	0-1 0-4	2-5 4-4	25-26 36-29	Lundqvist/Bobrovsky Rinne/Korpisalo	17,348 14,996
17	11/10	CAR	Ĺ	09-07-01	1-3	17	Staal	0-2	1-1	26-29	Ward/Bobrovsky	16,049
18	11/11	at DET	W**	10-07-01	2-1	9	Johnson	0-2	0-0	32-33	Bobrovsky/Howard	19,515
19 20	11/14 11/17	at MTL NYR	W* W	11-07-01 12-07-01	2-1 2-0	77,8 8,9p	Werenski Werenski	0-2 1-3	2-2 3-3	25-29 42-36	Bobrovsky/Lindgren Bobrovsky/Lundgvist	21,302 17,093
21	11/20	at BUF	W	13-07-01	3-2	18,9,38	Jenner	0-1	3-3	29-32	Bobrovsky/Lehner	16,551
22	11/22	CGY	W*	14-07-01	1-0	77	Anderson	0-2	1-1	41-22	Bobrovsky/Smith	16,290
23	11/24	OTT	W	15-07-01	5-2	13,65,13,71,64	Atkinson	0-2	3-3	32-26	Bobrovsky/Anderson	17,084
24 25	11/27 11/28	at MTL CAR	L W**	15-08-01 16-08-01	1-3 3-2	18 77,8	Drouin Atkinson	0-5 0-1	2-3 1-1	38-28 38-31	Price/Bobrovsky Korpisalo/Darling	21,302 13,947
26	12/1	ANA	W	17-08-01	3-2 4-2	17,9p,77,71	Anderson	1-7	4-4	31-27	Korpisalo/Gibson	16,206
27	12/2	at WSH	L	17-09-01	3-4	9,11s,8	Kuznetsov	0-0	1-2	35-23	Holtby/Bobrovsky	18,506
28	12/5	NJD	L	17-10-01	1-4	71	Hall	0-6	1-1	42-36	Schneider/Bobrovsky	14,282
29 30	12/8 12/9	at NJD ARI	W W	18-10-01 19-10-01	5-3 1-0	18,45,4,10p,8 77	Wennberg Anderson	1-2 0-2	4-4 4-4	28-24 34-35	Bobrovsky/Schneider Bobrovsky/Raanta	16,514 17,785
31	12/12	EDM	L	19-10-01	2-7	28,7	Benning	0-2	2-4	29-38	Brossoit/Bobrovsky	14,767
32	12/14	NYI	W	20-11-01	6-4	8,65,18p,3,71,77	Foligno	1-2	3-4	35-25	Bobrovsky/Greiss	15,696
33	12/16	at CAR	L	20-12-01	1-2	10	Hanifin	0-4	2-2	36-24	Darling/Bobrovsky	11,357
34 35	12/18 12/20	at BOS TOR	L W	20-13-01 21-13-01	2-7 4-2	77,3p 45,3,18p,10	McAvoy Dubois	1-5 1-2	2-4 1-1	18-45 37-41	Rask/Bobrovsky Korpisalo/McElhinney	17,565 17,708
36	12/21	at PIT	O**	21-13-01	2-3	18,9p	Letang	1-4	3-5	32-41	Murray/Bobrovsky	18,625
37	12/23	PHI	W**	22-13-02	2-1	3p	Dubois	1-3	3-3	36-31	Bobrovsky/Elliott	17,812
38	12/27	at PIT	0**	22-13-03	4-5	22,38,9,9	Malkin	0-3	2-4	33-37	Murray/Bobrovsky	18,652
39 40	12/29 12/31	at OTT TBL	L L	22-14-03 22-15-03	4-5 0-5	22,77,22,8p	Ryan Johnson	1-5 0-4	1-1 4-5	25-28 21-35	Condon/Bobrovsky Vasilevskiy/Korpisalo	17,031 18,878+
41	1/2	at DAL	W	23-15-03	2-1	28,28	Bjorkstrand	0-1	0-0	26-22	Bobrovsky/Bishop	17,235
42	1/4	at COL	L	23-16-03	0-2		Rantanen	0-3	2-3	34-32	Bernier/Bobrovsky	13,763
43	1/7	FLA	W** W*	24-16-03	3-2	71p,18p	Anderson	2-4	2-3	48-44	Bobrovsky/Reimer	16,535
44 45	1/8 1/11	at TOR at BUF	vv* L	25-16-03 25-17-03	3-2 1-3	71,18,9 9p	Panarin Okposo	0-3 1-1	1-2 0-0	33-37 45-29	Bobrovsky/Andersen Ullmark/Bobrovsky	18,933 18,071
46	1/12	VAN	Ĺ	25-18-03	2-5	3p,11	Gaunce	1-2	1-3	29-29	Markstrom/Bobrovsky	16,705
47	1/18	DAL	W**	26-18-03	2-1	14	Panarin	0-2	4-4	26-36	Korpisalo/Bishop	17,574
48 49	1/23 1/25	at VGK at ARI	L W	26-19-03 27-19-03	3-6 2-1	65,77,11 10p,13	Neal Atkinson	0-3 1-1	1-3 0-1	32-38 27-39	Fleury/Bobrovsky Bobrovsky/Raanta	18,231 12,281
50	1/30	MIN	O**	27-19-03	2-1	58,9p	Parise	1-3	1-2	30-43	Dubnyk/Bobrovsky	17,734
51	2/2	SJS	L	27-20-04	1-3	38	Labanc	0-1	1-3	29-28	Jones/Bobrovsky	16,867
52	2/3	at NYI	L	27-21-04	3-4	77p,13,71	Nelson	1-3	1-2	49-38	Halak/Korpisalo	13,597
53 54	2/6 2/9	WSH at WSH	L L	27-22-04 27-23-04	2-3 2-4	58,17 18,9	Backstrom Beagle	0-3 0-3	0-1 3-4	39-25 37-17	Holtby/Bobrovsky Holtby/Bobrovsky	16,419 18,506
55	2/10	NJD	W	28-23-04	6-1	18,9,77,28,71,11p	Panarin	1-5	1-1	50-35	Bobrovsky/Kinkaid	18,510+
56	2/13	at NYI	W	29-23-04	4-1	28p,18p,17,13	Dubois	2-4	2-3	51-30	Bobrovsky/Halak	10,232
57	2/14	at TOR	L	29-24-04	3-6	71,71,7	Marner	0-2	3-3	57-28	Andersen/Korpisalo	18,890
58 59	2/16 2/18	PHI PIT	O* L	29-24-05 29-25-05	1-2 2-5	13 9,10	Couturier Sheahan	0-0 0-2	1-1 0-0	36-25 37-23	Neuvirth/Bobrovsky Jarry/Bobrovsky	17,364 19,100+
60	2/20	at NJD	W	30-25-05	2-1	38,4	Harrington	0-3	2-2	19-31	Bobrovsky/Kinkaid	14,024
61	2/22	at PHI	L	30-26-05	1-2	9	Patrick	0-2	4-5	20-20	Mrazek/Bobrovsky	19,727
62	2/24	CHI	W	31-26-05	3-2	13p,18,77	Anderson	1-1	3-3	29-33	Bobrovsky/Forsberg	18,792+
63 64	2/26 3/1	WSH at LAK	W L	32-26-05 32-27-05	5-1 2-5	9p,22,55,3p,13s 13,3	Milano Pearson	2-4 0-3	2-3 1-2	35-26 32-34	Bobrovsky/Holtby Quick/Korpisalo	17,386 18,230
65	3/2	at ANA	Ĺ	32-28-05	2-4	22,8	Manson	0-4	2-2	36-35	Gibson/Bobrovsky	16,447
66	3/4	at SJS	W	33-28-05	4-2	71,22,9,9	Panarin	0-2	4-4	28-35	Bobrovsky/Jones	17,211
67	3/6	VGK	W	34-28-05	4-1	9,8,23,18	Werenski	0-2	2-2	21-38	Korpisalo/Fleury	17,402
68 69	3/8 3/9	COL DET	W* W	35-28-05 36-28-05	5-4 3-2	38,26,8p,26,3 11s,3,3	Jones Jones	1-5 0-2	2-3 2-2	44-27 36-24	Korpisalo/Varlamov Bobrovsky/Correau	15,236 17,284
70	3/12	MTL	W	37-28-05	5-2	71,10p,3p,38,23	Jones	2-3	2-2	25-40	Bobrovsky/Lindgren	15,864
71	3/15	at PHI	W	38-28-05	5-3	28,38,13,13,13	Atkinson	0-1	2-3	29-30	Bobrovsky/Mrazek	19,354
72 73	3/17 3/19	OTT at BOS	W W*	39-28-05 40-28-05	2-1 5-4	38,65p	Nutivaara	1-2 0-2	1-1 2-4	35-24	Bobrovsky/Condon	17,612 17,565
73 74	3/19 3/20	at BOS at NYR	W*	40-28-05 41-28-05	5-4 5-3	38,22,26,9,13 10,9,65,9,9	Atkinson Panarin	0-2 0-2	3-4 2-4	25-38 31-32	Korpisalo/Rask Bobrovsky/Lundqvist	17,565 17,194
75	3/22	FLA	W	42-28-05	4-0	13,22,3,26	Atkinson	1-3	4-4	33-33	Bobrovsky/Luongo	16,919
76	3/24	STL	L	42-29-05	1-2	13	Tarasenko	0-3	2-2	34-28	Allen/Bobrovsky	19,080+
77 70	3/27	at EDM	W	43-29-05	7-3 5-1	26,9,26,38,13,26,65	Jenner	0-3	2-3	27-25	Bobrovsky/Talbot	18,347
78 79	3/29 3/31	at CGY at VAN	W O*	44-29-05 44-29-06	5-1 4-5	37,18,18,65,18p 3p,18p,8,13	Dubois Edler	1-3 2-3	2-2 1-1	28-38 30-29	Bobrovsky/Gillies Demko/Korpisalo	18,967 18,865
80	4/3	DET	W*	45-29-06	5-4	13p,13p,22,9p,18	Dubois	3-5	1-3	41-27	Bobrovsky/Howard	18,477+
81	4/5	PIT	0*	45-29-07	4-5	8,11,33p,13	Kessel	1-3	1-3	30-43	Murray/Bobrovsky	19,158+
82	4/7	at NSH	L	45-30-07	2-4	77,17s	Forsberg	0-1	3-5	31-27	Rinne/Korpisalo	17,594

2016-17 FINAL STATS

General Manager: Jarmo Kekalainen Head Coach: John Tortorella Captain: Nick Foligno																
PLAYER	POS		GP	TOI	G	Α	PTS		-/-	PIM	PP	SH	GW	(OT S	S %
Cam Atkinson	R		82	18:05	35	27	62		13	22	10	3	9		3 240	14.6
Alexander Wennber	g C		80	18:22	13	46	59		9	21	2	0	5		0 109	11.9
Brandon Saad	L		82	17:01	24	29	53		23	8	1	0	4		0 210	11.4
Nick Foligno	L		79	18:25	26	25	51		-4	55	11	0	5		1 185	14.1
Sam Gagner	C		81	13:42	18	32	50		10	22	8	0	1		0 178	10.1
Zach Werenski *	D		78	20:54	11	36	47		17	14	4	0	1		1 188	5.9
Seth Jones	D		75	23:24	12	30	42		6	24	1	0	3		3 152	7.9
Brandon Dubinsky	C		80	17:53	12	29	41		16	91	1	1	5		1 115	10.4
Scott Hartnell	L		78	12:03	13	24	37		14	63	2	0	1		0 104	12.5
Boone Jenner	C		82	16:03	18	16	34		14	52	0	2	4		0 211	8.5
Josh Anderson	R		78	12:01	17	12	29		12	89	0	0	3		0 119	14.3
William Karlsson	C		81	13:23	6	19	25		10	10	1	0	3		0 96	6.3
David Savard	D		74	21:50	6	17	23		33	44	0	0	0		0 135	4.4
Jack Johnson	D		82	21:49	5	18	23		23	32	1	0	1		0 116	4.3
Lauri Korpikoski	L	DAL	60	13:01	8	12	20		5	10	0	0	0		0 104	7.7
		CBJ	9	8:14	0	0	0		0	0	0	0	0		0 4	0
		TOT	69	12:24	8	12	20		5	10	0	0	0		0 108	7.4
Matt Calvert	LW		65	13:20	10	5	15		-4	48	0	3	1		0 92	10.9
Kyle Quincey	D	NJD	53	18:38	4	8	12		4	39	0	0	0		0 61	6.6
		CBJ	20	15:55	2	1	3		0	12	0	0	0		0 18	11.1
		TOT	73	17:53	6	9	15		4	51	0	0	0		0 79	7.6
Lukas Sedlak *	C		62	9:43	7	6	13		10	25	0	1	0		0 57	12.3
Oliver Bjorkstrand *	RW		26	14:05	6	7	13		4	6	0	0	2		0 55	10.9
Ryan Murray	D		60	18:19	2	9	11		3	24	0	0	0		0 52	3.8
Markus Nutivaara *	D		66	13:12	2	5	7		7	6	0	0	0		0 66	3
Scott Harrington	D		22	13:00	1	2	3		3	10	0	0	0		0 16	6.3
Dalton Prout +	D		15	13:03	0	3	3		4	14	0	0	0		0 6	0
Markus Hannikainer			10	9:07	1	1	2		0	6	0	0	0		0 8	12.5
Gabriel Carlsson *	D		2	17:07	0	1	1		-2	0	0	0	0		0 3	0
Sonny Milano *	L		4	11:41	0	0	0		-3	0	0	0	0		0 2	0
TJ Tynan *	C		3	7:29	0	0	0		-1	0	0	0	0		0 3	0
TOTALS			82		247	400	647	2	17	698	42	10	48		9 2,540	9.7
GOALTENDERS		GP	MIN	W	L	ОТ	so	GA	SA	sv	GAA	SV		Α	PTS	PIM
Sergei Bobrovsky		63	3,707	41	17	5	7	127	1,854	1,727	2.06	.93		0	0	8
Joonas Korpisalo		14	791	7	5	1	1	38	401	363	2.88	.90	5	0	0	0
Curtis McElhinney +		7	376	2	1	2	0	15	198	183	2.39	.92	4	0	0	0
Anton Forsberg *		1	59	0	1	0	0	4	27	23	4.10	.85		0	0	0
TOTALS		82	4,932	50	24	8	8	184	2,480	2,296	2.24	.92	6	0	0	8

+Traded Player * Rookie

2016-17 SEASON NOTES

- Completed their 16th season in the National Hockey League with a 50-24-8 record (108 pts.), finishing third in the Metropolitan Division, third in the Eastern Conference and fourth in the NHL. Columbus established franchise records in both wins and points, surpassing the previous record of 43-32-7 (93 points) in 2013-14.
- The Jackets posted a 28-12-1 record (57 pts.) at Nationwide Arena, scoring 129 goals (3.15 per game) and allowing 87 (2.12 per game) in 41 games. They set club records for wins and points at home, surpassing the previous best of 25-13-3 (53 points) in 2008-09.
- The Blue Jackets posted a 22-12-7 record (51 pts.) on the road, scoring 118 goals (2.88 per game) and allowing 106 (2.59 per game) in 41 contests. The 51 points set a new franchise record for a single season (2014-15; 23-15-3).
- · Columbus scored 247 goals in 82 games to average 3.01 goals per game this season (sixth in NHL) and allowed 193 goals in 82 games to average 2.35 goals-against per game (second in NHL). The 247 goals set a new club record, surpassing the 227 goals scored in 2014-15.
- The team converted 42-of-211 power play opportunities (19.9 percent), which ranked 12th in the NHL. The Blue Jackets successfully killed off 184-of-223 opponent power plays (82.5 percent), which ranked ninth-T in the league.
- The Jackets set franchise records for the longest overall win and point streaks, home win streak and road win (tied) and point streaks during the campaign. The club posted the second-longest win streak in NHL history (Pittsburgh, 17-straight wins from Mar. 9-Apr. 10, 1993) with 16-straight victories from Nov. 29-Jan. 3 and earned points in 18-straight games from Nov. 25-Jan. 3 (17-0-1).
- The Blue Jackets were well represented at the NHL end-of-year awards show in Vegas. Head Coach John Tortorella captured his second career Jack Adams Trophy (best coach), goaltender Sergei Bobrovsky earned his second career Vezina Trophy (best goaltender) and was a finalist for the Hart Trophy (MVP) and captain Nick Foligno became the first player in NHL history to win the Mark Messier Leadership Award and King Clancy Memorial Trophy in the same season. Defenseman Zach Werenski was also a finalist for the Calder Trophy (best first year player).
- · Bobrovsky led the NHL in goals-against average (2.06) and save percentage (.931) and finshed third in wins (41) and shutouts (tied, seven) while finishing with a 41-18-5 record on the campaign.
- Werenski finished third in the Calder Memorial Trophy voting after setting club rookie records in assists and points with 11-36-47 and 12 multi-point outings in 78 games.
- · Right wing Cam Atkinson led the team in goals and points and ranked eighth-T in the NHL in goals with 35-27-62 in 82 games. He set the franchise record with nine game-winning goals.
- Center Alexander Wennberg set career highs and finished 15th-T in the NHL in the assists with 13-46-59 in 80 contests.

RECURU BUU

2016-17 RESULTS

GM	DATE	OPPONENT	RESULT	RECORD	SCORE	CBJ GOAL SCORERS	GWG	PP	PK	SF-SA	W/L GOALIE	ATTN
1	10/13	BOS	L	00-01-00	3-6	10,13p,3	Marchand	1-3	2-2	31-37	Rask/Bobrovsky	18,144+
2	10/15	SJS	L	00-02-00	2-3	8p,34	Marleau	1-2	4-5	28-38	Jones/Bobrovsky	16,546
3 4	10/21 10/22	CHI at DAL	W W	01-02-00 02-02-00	3-2 3-0	8p,71p,25 34,43,11	Karlsson Anderson	2-2 0-2	4-4 5-5	28-34 26-32	Bobrovsky/Crawford Bobrovsky/Lehtonen	15,789 18,532
5	10/25	at LAK	OTL	02-02-00	2-3	20,13p	Martinez	1-1	1-1	21-30	Budaj/Bobrovsky	18,230
6	10/27	at SJS	L	02-03-01	1-3	43	Hertl	0-3	0-2	25-29	Jones/Bobrovsky	17,229
7	10/28	at ANA	W	03-03-01	4-0	89,20,20,89p	Gagner	1-5	4-4	37-35	Bobrovsky/Gibson	15,841
8 9	11/1 11/4	DAL MTL	OTW W	04-03-01 05-03-01	3-2 10-0	71,89p,3	Jones Atkinson	1-2 4-5	4-4 1-1	28-38 40-30	Bobrovsky/Niemi Bobrovsky/Montoya	10,141 14,436
10	11/4	at STL	OTL	05-03-01	10-0	13p,3,58,13p,71p,43p,71,34,43,34 34	Tarasenko	0-3	4-4	21-30	Hutton/McElhinney	18,245
11	11/9	ANA	OTW	06-03-02	3-2	38,20,8	Werenski	0-3	3-3	18-32	Bobrovsky/Gibson	10,250
12	11/10	at BOS	L	06-04-02	2-5	71,89	Czarnik	0-3	2-2	17-32	Rask/Bobrovsky	17,565
13 14	11/12 11/15	STL WSH	W OTW	07-04-02 08-04-02	8-4 2-1	89,71,10,89,17,65,25,8p 8,13	Dubinsky Atkinson	1-2 0-3	1-5 2-2	30-37 27-22	Bobrovsky/Hutton Bobrovsky/Grubauer	15,788 11,738
15	11/13	NYR	W	09-04-02	4-2	25,89,11s,38	Calvert	0-3	2-2 2-2	24-27		14,541
16	11/20	at WSH	W	10-04-02	3-2	71p,17,10p	Wennberg	2-3	0-1	23-21	Bobrovsky/Holtby	18,506
17	11/21	COL	OTL	10-04-03	2-3	13,13	Duchene	0-1	1-1	42-27	,	10,063
18	11/23	CGY	L W	10-05-03	0-2	- 10.71= 24.20.12=	Brouwer	0-4 1-2	2-3	34-20	Johnson/Bobrovsky	13,140
19 20	11/25 11/26	at TBL at FLA	SOL	11-05-03 11-05-04	5-3 1-2	10,71p,34,20,13s 20	Saad Barkov	0-2	1-1 2-2	38-28 37-23	Bobrovsky/Bishop Luongo/Bobrovsky	19,092 13,573
21	11/29	TBL	W	12-05-04	5-1	25,10,34,43,89	Wennberg	0-1	1-1	38-27		10,366
22	12/1	at COL	W	13-05-04	3-2	20,71,38	Jenner	0-4	2-3	37-20	Bobrovsky/Varlamov	12,141
23	12/3	at ARI	SOW	14-05-04	3-2	38,10	Atkinson	0-5	4-5	60-34	McElhinney/Smith	11,287
24 25	12/5 12/9	ARI at DET	W W	15-05-04 16-05-04	4-1 4-1	89p,71p,89,8 13s,17,45,89	Foligno Dubinsky	2-6 0-0	0-1 2-3	34-18 25-33	Bobrovsky/Domingue Bobrovsky/Mrazek	11,091 20,027
26	12/9	NYI	W	17-05-04	6-2	7p,13,34,20,45,3	Anderson	1-4	3-3	39-30	Bobrovsky/Halak	16,928
27	12/13	at EDM	W	18-05-04	3-1	89p,13p,11	Atkinson	2-5	4-4	31-34	Bobrovsky/Talbot	18,347
28	12/16	at CGY	W	19-05-04	4-1	38,20,89p,11s	Saad	1-3	4-5	29-23	Bobrovsky/Johnson	18,045
29	12/18	at VAN	OTW	20-05-04	4-3	13p,20p,20,3	Jones	2-2	3-4	25-17	Bobrovsky/Miller	18,113
30 31	12/20 12/22	LAK PIT	SOW W	21-05-04 22-05-04	3-2 7-1	13,13 13p,25,43,43,20,38,43	Gagner Karlsson	0-2 1-4	1-2 3-3	27-46 28-26	McElhinney/Budaj Bobrovsky/Murray	16,568 19,115+
32	12/23	MTL	W	23-05-04	2-1	89p,20	Saad	1-4	2-2	24-37	Bobrovsky/Montoya	18,147+
33	12/27	BOS	W	24-05-04	4-3	43,3,11,71p	Foligno	1-3	3-3	22-40	Bobrovsky/Rask	19,005+
34	12/29	at WPG	W	25-05-04	5-3	20,71p,10,10p,45	Wennberg	2-4	2-4	35-34	Bobrovsky/Hutchinson	
35 36	12/31	at MIN EDM	W W	26-05-04 27-05-04	4-2 3-1	13,7,13,3	Atkinson Karlsson	0-2 2-4	2-3 3-3	25-31 35-22	Bobrovsky/Dubnyk	19,307
37	1/3 1/5	at WSH	L VV	27-03-04	0-5	13p,25p,71 -	Winnik	0-5	3-3 4-4	29-27	Bobrovsky/Talbot Holtby/Bobrovsky	17,169 18,506
38	1/7	NYR	Ĺ	27-07-04	4-5	65,13p,43,45	Grabner	1-3	1-2	37-34	Lundqvist/McElhinney	
39	1/8	PHI	OTW	28-07-04	2-1	58,71	Foligno	0-2	1-1	25-26	Bobrovsky/Mason	17,962
40	1/10	at CAR	L	28-08-04	3-5	13,34,20	Staal	0-4	2-2	27-28	Ward/Forsberg	9,351
41 42	1/13 1/14	at TBL at FLA	W L	29-08-04 29-09-04	3-1 3-4	34,71p,38s 43p,13,38	Foligno Jagr	1-4 1-3	3-3 3-3	31-32 33-32	Korpisalo/Vasilevskiy Reimer/Korpisalo	19,092 14,795
43	1/17	CAR	w	30-09-04	4-1	38,17,17,45	Dubinsky	0-4	2-2	36-25	Bobrovsky/Ward	14,724
44	1/19	OTT	L	30-10-04	0-2	-	Turris	0-3	4-4	42-28	Condon/Bobrovsky	15,823
45	1/21	CAR	W	31-10-04	3-2	33,43,43	Hartnell	0-2	5-6	20-37	Bobrovsky/Leighton	19,033+
46 47	1/22 1/24	at OTT at NYI	OTW L	32-10-04 32-11-04	7-6 2-4	71p,54,8p,45,11,13,13 71,13	Atkinson Nelson	2-4 0-0	2-3 1-1	29-34 23-29	Korpisalo/Condon Greiss/Bobrovsky	16,702 11,419
48	1/24	at NSH	Ĺ	32-11-04	3-4	20,8,27	Smith	0-0	2-3	33-32	Rinne/Bobrovsky	17,113
49	1/31	at NYR	W	33-12-04	6-4	3,20,10,3,71,11	Foligno	0-0	1-1	26-37	Korpisalo/Raanta	18,006
50	2/3	at PIT	OTL	33-12-05	3-4	17,10,13	Kessel	0-0	0-1	31-33	Murray/Bobrovsky	18,649
51 52	2/4 2/7	NJD at DET	L OTW	33-13-05 34-13-05	1-5 3-2	11s 17,13,3	Josefson Jones	0-2 0-2	1-2 1-2	32-30 27-26	Schneider/Bobrovsky Bobrovsky/Mrazek	18,566+ 20,027
53	2/9	VAN	L	34-13-05	0-3	-	D. Sedin	0-2	1-2	33-24	Miller/Bobrovsky	13,979
54	2/11	DET	W	35-14-05	2-1	38,13	Atkinson	0-2	3-4	39-36	Bobrovsky/Mrazek	19,143+
55	2/13	NYR	L	35-15-05	2-3	17,71	Vesey	0-4	5-5	32-23	Raanta/Bobrovsky	14,378
56	2/15	TOR	W OTW	36-15-05	5-2	34,38,28,71p,11	Bjorkstrand	1-4	2-2 1-1	35-33		14,548
57 58	2/17 2/19	PIT NSH	L	37-15-05 37-16-05	2-1 3-4	27,17 20,28,8	Dubinsky Ekholm	0-3 0-1	0-0	39-39 38-32	Bobrovsky/Murray Saros/Bobrovsky	19,188+ 17,894
59	2/25	NYI	W	38-16-05	7-0	7,38,71,34,34,71,58	Johnson	0-2	0-0	45-24	Korpisalo/Greiss	18,183+
60	2/26	at NYR	W	39-16-05	5-2	10,13p,10,13,34	Wennberg	1-2	2-2	26-30		18,006
61	2/28	at MTL	OTL	39-16-06	0-1	20	Galchenyk	0-2	3-4	26-30	Price/Bobrovsky	21,288
62 63	3/2 3/4	MIN at OTT	W L	40-16-06 40-17-06	1-0 2-3	20 20,89p	Saad Smith	0-4 1-4	4-4 1-1	40-38 27-27	Bobrovsky/Dubnyk Anderson/Korpisalo	15,987 17,516
64	3/5	at NJD	W	41-17-06	3-0	38,28,89	Jenner	0-1	3-3	22-20		14,054
65	3/7	NJD	W	42-17-06	2-0	28,13	Bjorkstrand	0-2	1-1	25-33	Bobrovsky/Kinkaid	15,947
66	3/10	BUF	W	43-17-06	4-3	58,71p,89p,38	Jenner	2-3	1-1	39-32	Bobrovsky/Lehner	17,530
67 68	3/11 3/13	at BUF at PHI	L W	43-18-06 44-18-06	3-5 5-3	58,71,28 89,13,8,17p,13	Kane Dubinsky	0-3 1-2	3-5 7-8	36-31 29-26	Lehner/Korpisalo Bobrovsky/Mason	18,744 19,447
69	3/13	FLA	W	45-18-06	2-1	8,34	Anderson	0-3	7-6 2-2	34-34	Bobrovsky/Reimer	14,921
70	3/18	at NYI	OTW*	46-18-06	3-2	28,34,13	Atkinson	0-0	1-1	38-22	Korpisalo/Greiss	14,007
71	3/19	at NJD	W	47-18-06	4-1	45s,38s,17,38	Jenner	0-1	2-3	27-36	Bobrovsky/Schneider	14,254
72 73	3/22 3/23	TOR at WSH	L SOI	47-19-06 47-19-07	2-5 1-2	58,20 3	Nylander Oshie	0-1 0-2	2-3 3-3	34-32 30-45	Andersen/Korpisalo Holtby/Bobrovsky	16,106 18,506
73 74	3/23 3/25	at wsh PHI	SOL W	47-19-07 48-19-07	1-2 1-0	10	Wennberg	0-2 0-2	3-3 3-3	30-45 21-36	Bobrovsky/Mason	18,506 19,052+
7 5	3/28	BUF	W	49-19-07	3-1	26,13,20	Atkinson	0-3	1-2	29-42	Bobrovsky/Nilsson	14,533
76	3/30	at CAR	OTL	49-19-08	1-2	7	Hanifin	0-1	2-2	24-31	Ward/Korpisalo	11,881
77 70	3/31	at CHI	L	49-20-08	1-3	71	Hossa	0-4	2-3	33-24	Crawford/Bobrovsky	22,112
78 79	4/2 4/4	WSH at PIT	L L	49-21-08 49-22-08	2-3 1-4	7,26 17s	Niskanen Horngvist	0-2 0-1	2-2 3-3	37-30 39-27	Holtby/Bobrovsky Murray/Bobrovsky	18,247+ 18,632
80	4/6	WPG	Ĺ	49-23-08	4-5	71,20,20,38	Little	0-0	1-3	39-32	Comrie/Korpisalo	16,447
81	4/8	at PHI	L	49-24-08	2-4	3p,38	Voracek	1-2	2-3	22-24	Mason/Bobrovsky	19,789
82	4/9	at TOR	W	50-24-08	3-2	11, 34, 13s	Atkinson	0-2	4-4	32-32	Korpisalo/McElhinney	19,369

General Manager: Jarm	no Kekalaine	n Head (Coach: To	odd Rich	ards / Jol	nn Tortore	lla Ca p	tain: Nick	Foligno						
PLAYER PO	os	GP	TOI	G	Α	PTS	+	/- P	IM	PP	SH	GW	(OT S	S %
Cam Atkinson	R	81	17:47	27	26	53	-	8	22	4	2	3		1 226	11.9
Brandon Saad	L	78	17:13	31	22	53		1	14	6	0	7		0 233	13.3
Scott Hartnell	L	79	15:35	23	26	49		1 1	12	10	0	1		1 150	15.3
Boone Jenner	C	82	16:24	30	19	49		15	77	9	1	3		0 225	13.3
Brandon Dubinsky	C	75	18:45	17	31	48		16	71	5	0	3		0 158	10.8
Alexander Wennberg	C	69	15:51	8	32	40	-	1	2	1	0	1		0 97	8.2
Nick Foligno	L	72	16:53	12	25	37		14	53	0	0	2		0 149	8.1
Seth Jones	D NSH	40	19:38	1	10	11	-	5	10	0	0	0		0 74	1.4
	CBJ	41	24:27	2	18	20	-	9	12	1	0	0		0 83	2.4
	TOT	81	22:04	3	28	31		14	22	1	0	0		0 157	1.9
Ryan Johansen +	C	38	17:20	6	20	26	-	4	25	1	0	0		0 88	6.8
David Savard [D	65	23:10	4	21	25	-	7	45	1	0	0		0 122	3.3
Ryan Murray [D	82	22:50	4	21	25	-	10	40	1	0	0		0 90	4.4
Matt Calvert	L	73	15:07	11	13	24		1 .	51	1	0	1		0 114	9.6
William Karlsson *	C	81	14:28	9	11	20	-	9	6	0	0	1		0 108	8.3
Jack Johnson [D	60	24:10	6	8	14	-	16	25	3	0	2		0 86	7.0
Gregory Campbell	C	82	10:33	3	8	11	-	6	78	0	0	2		0 58	5.2
Dalton Prout	D	64	16:10	3	6	9	-	6 1	02	0	0	0		0 69	4.3
Kerby Rychel *	L	32	9:30	2	7	9		5	15	0	0	0		0 32	6.3
Kevin Connauton +	D	27	15:35	1	7	8	1	0	21	0	0	0		0 44	2.3
Oliver Bjorkstrand *	R	12	15:58	4	4	8		5	0	0	0	1		0 25	16.0
Rene Bourque	R	49	10:26	3	5	8	-	9	38	0	0	0		0 77	3.9
Cody Goloubef [D	43	15:07	1	7	8	-	3	20	0	0	0		0 40	2.5
David Clarkson	R	23	9:13	2	2	4	-	8	23	0	0	1		0 24	8.3
Justin Falk	D	24	14:13	0	4	4		2	17	0	0	0		0 16	0.0
Josh Anderson *	R	12	10:41	1	3	4	()	2	0	0	0		0 11	9.1
	R	30	6:39	1	2	3	-	3	51	0	0	0		0 11	9.1
Fedor Tyutin [D	61	17:35	1	2	3	-	6	28	0	0	0		0 25	4.0
Andrew Bodnarchuk + I	D	16	14:32	0	2	2	-	6	8	0	0	0		0 5	0.0
	C	8	8:59	1	1	2		3	5	0	0	0		0 10	10.0
,	L	3	13:22	0	1	1		1	0	0	0	0		0 2	0.0
	D	1	7:32	0	0	0)	4	0	0	0		0 2	0.0
	D	1	14:09	0	0	0		2	0	0	0	0		0 0	0.0
	D	8	17:21	0	0	0		9	0	0	0	0		0 3	0.0
Markus Hannikainen *	L	4	7:08	0	0	0		2	0	0	0	0		0 3	0.0
TOTALS		82		213	354	567	-1	33 9	59	44	3	28		2 2,386	8.9
GOALTENDERS	GP	MIN	W	L	ОТ	SO	GA	SA	SV	GAA	SV		Α	PTS	PIM
Joonas Korpisalo *	31	1,803	16	11	4	0	78	969	891	2.60	.92		0	0	2
Sergei Bobrovsky	37	2,116	15	19	1	1	97	1,049	952	2.75	.90		2	2	2
Curtis McElhinney	18	835	2	7	3	0	46	417	371	3.30	.89	90	1	1	0
Anton Forsberg *	4	178	1	3	0	0	9	97	88	3.03	.90		0	0	0
TOTALS	82	4,932	34	40	8	1	230	2,532	2,302	2.80	.90)9	3	3	4

+Traded Player * Rookie

2015-16 SEASON NOTES

- Completed their 15th season in the National Hockey League with a 34-40-8 record (76 pts.), finishing eighth in the Metropolitan Division, 15th in the Eastern Conference, 27th in the NHL.
- The Jackets posted a 18-17-6 record (42 pts.) at Nationwide Arena, scoring 115 goals (2.80 per game) and allowing 126 (3.07 per game) in 41 games.
- The Blue Jackets posted a 16-23-2 record (34 pts.) on the road, scoring 98 goals (2.39 per game) and allowing 122 (2.97 per game) in 41 contests.
- Columbus scored 213 goals in 82 games to average 2.60 goals per game this season (18th-T in NHL) and allowed 248 goals in 82 games to average 3.02 goals-against per game (29th in NHL).
- The team converted 43-of-248 power play opportunities (17.3 percent), which ranked 21st in the NHL. The Blue Jackets successfully killed off 226-of-279 opponent power plays (81.0 percent), which ranked 19th in the league.
- Columbus posted 2.145 hits (26.2 per game) and 1.260 blocked shots (15.4 per game), which were the eighth-highest in the league in each category.
- John Tortorella was named head coach after Todd Richards was relieved of his duties on Oct. 21 and led the club to an 34-33-8 record. He became the 26th coach in league history to reach 1,000 games as a head coach in a 6-3 win over New Jersey on Mar. 19.
- Left wing Brandon Saad led the Blue Jackets in goals, game-winners and points (tied) after recording 31-22-53 and seven game-winners in 78 outings in his first season with the club and made his NHL All-Star Game debut at Bridgestone Arena in Nashville.
- Left wing/center Boone Jenner joined Saad as the first teammates in CBJ history to notch 30 goals in the same campaign after tallying career highs with 30-19-49 in 82 contests.
- Right wing Cam Atkinson netted 20 goals for the third-straight season and tied for the team lead in scoring, finishing with 27-26-53 in 81 games.
- · Defenseman Seth Jones was acquired in a trade from Nashville on Jan. 6 and registered 2-18-20 in 41 games with Columbus.
- Rookie goaltender Joonas Korpisalo led the club in wins, goals-against average (2.60) and save percentage (.920) with a 16-11-4 record in 31 games and finished third among NHL rookie netminders in wins and save percentage (tied) and fourth in games played, shots-against and saves.

RECURU BUU

2015-16 RESULTS

GM	DATE	OPPONENT	RESULT	RECORD	SCORE	CBJ GOAL SCORERS	GWG	PP	PK	SF-SA	W/L GOALIE	ATTN
1	10/9	NYR	L	00-01-00	2-4	13,20p	Hayes	1-5	2-2	33-25	Lundqvist/Bobrovsky	19,027+
2	10/10	at NYR	L	00-02-00	2-5	19,38p	Moore	1-5	1-2	39-29	Lundqvist/Bobrovsky	18,006
3 4	10/12	at BUF OTT	L L	00-03-00 00-04-00	2-4 3-7	20p,43p	Eichel	2-3 1-4	4-7 2-3	24-33 41-27	Johnson/Bobrovsky	18,075
5	10/14 10/16	TOR	L	00-04-00	3-7 3-6	20p,38,17 38,71,43p	Zibanejad Lupul	1-4	2-3 1-1	27-34	Anderson/Bobrovsky Reimer/Bobrovsky	13,803 13,885
6	10/17	at CHI	Ĺ	00-06-00	1-4	7	Teravainen	0-2	3-5	23-30		21,563
7	10/20	NYI	L	00-07-00	0-4	-	Kulemin	0-6	1-1	37-29	Halak/McElhinney	14,295
8 9	10/22	at MIN	L W	00-08-00	2-3 4-3	41,17p	Vanek Dubinsky	1-2 1-5	1-2 5-6	29-23 36-34	Dubnyk/Bobrovsky	18,650
9 10	10/24 10/27	at COL at NJD	W	01-08-00 02-08-00	4-3 3-1	38,38p,27,17 38,13,43	Atkinson	1-5 0-3	3-6 3-4	30-34 14-24	Bobrovsky/Varlamov Bobrovsky/Schneider	18,007 12,847
11	10/30	at WSH	Ĺ	02-09-00	1-2	11	Oshie	0-3	2-2	30-28	Holtby/Bobrovsky	18,506
12	10/31	WPG	L	02-10-00	2-3	20,43	Wheeler	0-5	2-3	21-27	Pavelec/Bobrovsky	12,860
13	11/3	at SJS	W	03-10-00	5-2	20p,43,38,27,11	Jenner	1-2 1-4	4-4	24-43	Bobrovsky/Jones	15,491
14 15	11/5 11/6	at LAK at ANA	W L	04-10-00 04-11-00	3-2 2-4	13p,17,9 43,43	Campbell Manson	0-2	3-4 2-3	25-33 36-34	Bobrovsky/Quick Andersen/McElhinney	18,230 17174
16	11/10	VAN	Ĺ	04-12-00	3-5	38p,7p,13s	Sutter	2-3	3-3	45-30	Markstrom/Bobrovsky	
17	11/13	at PIT	W	05-12-00	2-1	43,20p	Saad	1-4	6-6	28-29	Bobrovsky/Fleury	18,610
18	11/14	ARI	W W	06-12-00	5-2	25,19p,38p,25,20	Jenner	2-4 0-4	5-5 2-2	21-29	Bobrovsky/Smith	13,702
19 20	11/17 11/19	STL at OTT	VV L	07-12-00 07-13-00	3-1 0-3	29,20,20	Saad Karlsson	0-4 0-3	2-2 4-5	38-20 25-29	Bobrovsky/Elliott Anderson/McElhinney	12,161 16,925
21	11/20	NSH	W	08-13-00	4-0	9,19,38,43	Campbell	0-1	3-3	18-39	Bobrovsky/Rinne	13,584
22	11/22	SJS	L	08-14-00	3-5	19,38,13	Dillon	0-3	4-5	31-29	Stalock/Bobrovsky	13,397
23	11/25	at NJD	W	09-14-00	2-1	25,11	Calvert	0-2	5-5	25-28		13,567
24 25	11/27 11/28	PIT at STL	OTW L	10-14-00 10-15-00	2-1 1-3	19,13 19	Atkinson Upshall	0-4 0-1	3-4 2-3	43-25 24-32	Bobrovsky/Fleury Allen/Bobrovsky	18,205+ 19,227
26	12/1	at MTL	Ĺ	10-15-00	1-2	71	Pacioretty	0-1	3-4	23-26	Condon/Bobrovsky	21,288
27	12/4	FLA	SOL	10-16-01	1-2	39	Barkov	0-4	2-2	23-32	Montoya/Bobrovsky	14,062
28	12/5	at PHI	W	11-16-01	4-1	71,7,71,43p	Johnson	1-3	2-2	34-28	Bobrovsky/Mason	18,202
29 30	12/8 12/10	LAK at WPG	OTL L	11-16-02 11-17-02	2-3 4-6	43p,11 38,43p,13,13	Martinez Perreault	1-2 1-4	3-3 2-3	23-41 29-35	Quick/McElhinney Hellebuyck/McElhinney	15,633
31	12/10	NYI	OTL	11-17-02	2-3	20,13	Okposo	0-0	2-3 2-3	30-19	Halak/McElhinney	12,342
32	12/14	TBL	L	11-18-03	1-2	17	Boyle	0-2	2-2	26-29	Bishop/Korpisalo	12,494
33	12/15	at DAL	L	11-19-03	1-5	43p	Goligoski	1-2	3-3	35-34	Lehtonen/Korpisalo	18,232
34	12/17	at ARI	W SOW	12-19-03	7-5	20,11,41,13,71,23,17	Clarkson	0-1	2-3 2-2	21-32	McElhinney/Dominique	
35 36	12/19 12/21	PHI at PIT	L	13-19-03 13-20-03	3-2 2-5	20,27p 41,38	Dubinsky Kessel	1-6 0-3	2-2 2-4	37-32 24-35	Korpisalo/Mason Murray/Korpisalo	14,030 18,602
37	12/26	at TBL	Ĺ	13-21-03	2-5	18,43	Stamkos	0-3	5-8	32-25	Bishop/Korpisalo	19,092
38	12/27	at FLA	L	13-22-03	2-3	20,13p	Barkov	1-4	6-6	17-32	Luongo/McElhinney	16,902
39	12/29	DAL	W	14-22-03	6-3	38,4,11,20,43,18	Saad	0-2	3-3	33-43	McElhinney/Niemi	15,836
40 41	1/2 1/5	WSH MIN	SOW L	15-22-03 15-23-03	5-4 2-4	7p,20,7p,20 13,71	Johansen Parise	2-3 0-1	4-6 2-2	29-33 31-33	Forsberg/Holtby Dubnyk/Forsberg	17,170 12,411
42	1/8	at CAR	Ĺ	15-24-03	1-4	17p	Lindholm	1-5	3-4	36-29	Ward/Forsberg	14,241
43	1/9	CAR	OTL	15-24-04	3-4	13s,41,34	J. Staal	0-2	3-4	24-30	Ward/Korpisalo	16,532
44	1/12	at NYI	L	15-25-04	2-5	25,58	Nelson	0-6	7-8	20-33	Greiss/Forsberg	13,115
45 46	1/13 1/16	at TOR COL	W W	16-25-04 17-25-04	3-1 2-1	38,41,17p 17,7	Wennberg Johnson	1-2 0-3	3-3 3-3	22-42 21-30	Korpisalo/Reimer Korpisalo/Pickard	18,903 17,776
47	1/19	WSH	Ľ	17-26-04	3-6	21,38p,27	Backstrom	1-3	0-2	35-28	Holtby/Bobrovsky	12,291
48	1/21	CGY	L	17-27-04	2-4	43,17	Gaudreau	0-1	0-0	29-27	Ramo/Korpisalo	12,492
49	1/23	at BOS	SOL	17-27-05	2-3	47,21	Spooner	0-4	5-5	33-34		17,565
50 51	1/25 1/26	MTL at MTL	W W	18-27-05 19-27-05	5-2 5-2	13,13,20,20,13 38p,43p,17,13,20	Saad Dubinsky	0-2 2-3	2-3 5-6	25-34 26-30	Korpisalo/Condon Korpisalo/Scrivens	11,927 21,288
52	2/2	at EDM	Ë	19-28-05	1-5	11	McDavid	0-5	1-3	37-35	Talbot/Korpisalo	16,839
53	2/4	at VAN	SOW	20-28-05	2-1	43p	Wennberg	1-3	2-3	28-38	Korpisalo/Miller	18,199
54	2/5	at CGY	W	21-28-05	2-1	25,25	Karlsson	0-0	1-1	18-31	Korpisalo/Ramo	19,289
55 56	2/9 2/11	NYI ANA	SOL SOW	21-28-06 22-28-06	2-3 4-3	13,17 25,20,17p	Clutterbuck Atkinson	0-1 1-4	1-2 2-2	31-46 34-27	Halak/Korpisalo Korpisalo/Andersen	14,303 12,117
57	2/13	OTT	W	23-28-06	4-2	38,13,20,38	Saad	0-2	2-3	40-35	Korpisalo/Anderson	16,164
58	2/16	BOS	OTL	23-28-07	1-2	41	Eriksson	0-3	4-4	29-30	Rask/Korpisalo	13,140
59	2/19	BUF	L	23-29-07	0-4	- 20 25 42- 20 47	McGinn	0-6	4-5	38-35	Lehner/Korpisalo	14,923
60 61	2/22 2/23	at BOS at DET	W SOL	24-29-07 24-29-08	6-4 1-2	38p,38,25,43p,20,47 38	Saad Sheahan	2-3 0-3	2-2 1-1	35-30 29-28	Korpisalo/Gustavsson Mrazek/McElhinney	17,565 20,027
62	2/25	NJD	W	25-29-08	6-1	71,71,20,71,17p,18	Foligno	1-2	4-4	24-26	Korpisalo/Schneider	12,590
63	2/27	FLA	SOW	26-29-08	4-3	43,3p,20	Dubinsky	1-4	5-6	25-31	Korpisalo/Luongo	15,400
64	2/29	at NYR	L	26-30-08	1-2	13	Stepan	0-1	1-1	27-23	Raanta/Korpisalo	18,006
65 66	3/4 3/5	EDM at PHI	W L	27-30-08 27-31-08	6-3 0-6	13,58,51,38p,43,58	Jenner Raffl	1-3 0-2	2-3 4-4	27-36 19-36	Korpisalo/Brossoit Mason/McElhinney	15,010 19,645
67	3/8	DET	W	28-31-08	5-3	58p,23,38,13p,13	Atkinson	2-5	4-5	32-35	Korpisalo/Howard	14,426
68	3/11	PIT	L	28-32-08	2-3	9,13	Hagelin	0-2	2-3	27-31	Fleury/Bobrovsky	18,205+
69	3/13	TBL	L	28-33-08	0-4	-	Stamkos	0-5	3-3	37-37	Bishop/Bobrovsky	14,701
70 71	3/17 3/19	DET NJD	L W	28-34-08 29-34-08	1-3 6-3	41p	Zetterberg Bjorkstrand	1-3 1-4	3-3 2-4	28-22 34-30	Howard/Bobrovsky Bobrovsky/Danis	14,415 14,447
71 72	3/19	at NJD	L VV	29-34-08	1-2	13p,3,38,28,25,28 40	Smith-Pelly	0-3	3-3	28-22	Wedgewood/Korpisalo	
73	3/22	PHI	sow	30-35-08	3-2	38s,13	Jenner	0-4	4-5	53-33	Bobrovsky/Mason	16,230
74	3/24	CAR	L	30-36-08	2-3	11,38	Lindholm	0-3	1-1	44-24	Lack/Bobrovsky	16,031
75 76	3/26	at NSH	L	30-37-08 30-38-08	1-5 1-4	38 13	Ekholm	0-1 0-3	2-3 4-5	19-48 22-40	Rinne/Korpisalo Holtby/Bobrovsky	17,113
76 77	3/28 3/31	at WSH at NYI	L L	30-38-08 30-39-08	1-4 3-4	13 17,20p,38,27	Wilson Lee	0-3 1-3	4-5 1-2	22-40 24-27	Greiss/Bobrovsky	18,506 13,857
78	4/2	at CAR	W	31-39-08	5-1	20,20,20,38p,28	Saad	1-4	2-2	27-27	Korpisalo/Lack	11,542
79	4/4	NYR	L	31-40-08	2-4	71,71	Zuccarello	0-4	1-1	29-30	Lundqvist/Korpisalo	15,951
80 81	4/6 4/8	at TOR at BUF	W W	32-40-08 33-40-08	5-1 4-1	20,17,28,11,17 11p,71,47,20	Dubinsky Foligno	0-2 1-2	2-2 3-4	32-27 30-35	Bobrovsky/Sparks Korpisalo/Kasdorf	18,837 19,070
82	4/8 4/9	CHI	OTW	34-40-08	4-1 5-4	43,11,20,41,43p	Hartnell	1-2	3-4 4-5	25-26	Bobrovsky/Crawford	19,070 19,177+
		-				P	-	•	-		. ,	

PLAYER POS	General Manager: Jarmo K	ekalainen	Head C	oach: To	odd Rich	ards Ca	aptain: N	one								
Institution	PLAYER POS		GP	TOI	G	Α	PT9	5	+/-	PIM	PP	SH	GW	0.	r s	S %
Scott Hartnell W	Nick Foligno LW		79	18:49	31	42	73		16	50	11	0	3	1	182	17.0
Cambriding	Ryan Johansen C		82	19:30	26	45	71		-6	40	7	2	0	0	202	12.9
Backshorson D																
Branch Dubinsky C													7	0	212	
David Savard D													-	-		
James Wisniewski																
Mark Calvert LW 56 16-59 13 10 22 7 -6 8 0 0 0 2 1 88 8.0 0 0 3 1 0 93 14.0 Mark Calvert LW 56 15-59 13 10 0 23 1 128 0 0 0 3 0 93 14.0 Mark Dano* C 33 13:15 8 133 21 112 14 0 0 0 1 1 0 84 95.0 Mark Calvert																
Mark Calvert																
Mark Dano* C																
New Part																
CBJ 54 16:49 9 10 19 1 29 0 0 4 1 86 10.5		DAI														
Alexander Wennberg	Neviii comidatori - B															
Bonne Pener C									5		0	0	4	1		
Pedar Tyutin D	Alexander Wennberg * C		68	15:37	4	16	20		-19	22	1	0	0	0	85	4.7
David Clarkson RW	Boone Jenner C		31	18:16	9	8	17		-5	12	2	0	2	0	83	10.8
Rene Bourque				19:55	3						0	0	0	0		
Rene Bourque Ruy MTL 13 12:20 0 2 2 2 -9 66 0 0 0 0 0 0 18 0.0 Rene Bourque Ruy MTL 13 12:20 2 2 2 -9 66 0 0 0 0 0 0 18 0.0 ANA 30 12:07 2 2 6 8 8 -4 12 1 0 0 1 0 1 1 23 17.4 CBB 8 14:59 4 0 0 4 -2 4 1 1 0 0 1 1 1 23 17.4 Mark Letestu C GB 8 14:59 4 0 0 4 -2 4 1 1 0 0 1 1 1 85 7.1 Cody Goloubef * D 54 13:20 7 66 13 -9 0 0 1 1 1 0 0 23 17.4 Cody Goloubef * D 36 15:33 0 9 9 9 12 19 9 0 0 0 1 1 1 0 0 23 00.0 Jack Skille RW 45 12:31 6 2 8 18:31 6 0 0 0 0 0 0 0 0 0 23 00.0 Jack Skille RW 5 45 12:31 6 2 8 18:31 6 0 0 0 0 0 0 0 0 0 23 00.0 Jack Skille RW 6 6 18 8 14:5 7 8 8 1-14 76 0 0 0 0 0 0 0 22 4.5 Dalton Prout D 6 63 18:24 0 8 8 8 1-14 85 0 0 0 0 0 0 0 22 4.5 Dalton Prout D 6 63 18:24 0 8 8 8 1-14 85 0 0 0 0 0 0 0 22 4.5 Dalton Prout D 7 68 11:5 744 0 0 0 0 0 15 0 0 0 0 0 0 0 28 00.0 Jeremy Morin LW 6 11 15 744 0 0 0 0 0 15 0 0 0 0 0 0 0 28 00.0 Jeremy Morin D 7 43 10:11 2 4 6 6 1 1 13 0 0 0 0 0 0 0 28 00.0 Jeremy Borlin RW 72 77:16 1 4 5 5 6 -3 4 1 100 0 0 0 0 0 0 28 00.0 Jeremy Borlin RW 72 77:16 1 4 5 5 -13 10:09 0 0 0 0 0 0 0 23 3.6 Richael Chaput * C 8 33 10:11 1 4 5 5 -13 10:09 0 0 0 0 0 0 0 22 3 43 Rian Gibbons C 8 25 13:49 0 5 5 5 2 8 8 0 0 0 0 0 0 0 22 3 43 Rian Gibbons C 8 25 13:49 0 0 5 5 5 2 8 8 0 0 0 0 0 0 0 0 22 3 3.6 Rill Rarlsson * C 8 25 13:49 0 0 5 5 5 2 8 8 0 0 0 0 0 0 0 0 22 3 43 Rian Gibbons C 8 8 17:13 1 0 0 0 0 0 0 0 0 0 0 0 0 0 0 0 0 0 0	David Clarkson RW															
Rene Bourque RW MTL 13 12-20 0 2 2 -9 6 0 0 0 0 0 18 0.0																
Mark Letestu C	D D DW															
Mark Letestu	Rene Bourque RW															
Mark Letestu C																
Mark Letestu													-	-		
Cody Goloubef* D	Mark Letestu C	101														
Jack Skille												-	-			
Dardan Prout	Jack Skille RW		45	12:31	6	2	8		-18	16	0	0	0	0	95	6.3
Jeremy Morin	Corey Tropp RW		61	8:45	1	7	8		-14	76	0	0	0	0	22	4.5
CBJ 28 11:31 2				18:24		8										
Tim Erixon + D	Jeremy Morin LW															
Time Frixon + D																
Jared Boll RW	Time Enimen I	101														
Michael Chaput																
Brian Gibbons C																
William Karlsson * C ANA 18 12:08 2 1 3 1 2 0 0 1 0 24 8.3 Jordan Leopold + Leopold + Darbar D STL																
CBJ 3		ANA									0	0	1	0		
Jordan Leopold +		CBJ	3	12:46	1	1	2		2	0	0	0	0	0	5	20.0
CBJ 18 17:14 1 2 3 -7 9 1 0 0 0 0 21 4.8				12:13										0	29	
Ryan Murray D	Jordan Leopold + D															
Ryan Murray D																
Kerby Rychel * LW 5 10:41 0 3 3 3 2 0 0 0 4 0.0 Justin Falk D MIN 13 10:41 0 0 0 -6 7 0 0 0 0 10 0.0 CBJ 5 15:13 1 1 2 -3 7 0 0 0 8 12.5 Sean Collins * C 8 10:20 0 2 2 0 2 0 0 0 0 18 5.6 Sean Collins * C 8 10:20 0 2 2 0 0 0 0 18 5.6 Sean Collins * C 8 10:20 0 2 2 0 0 0 0 0 0 0 0 0 0 0 0 0 0 0 0 0 0	Duran Museum	101														
Justin Falk																
CBJ 5 15:13 1 1 2 -3 7 0 0 0 0 0 8 12.5		MIN														
Sean Collins *	Sustain runk															
Adam Cracknell + RW 17 9:56 0 1 1 -8 2 0 0 0 17 0.0 Josh Anderson * RW 6 13:27 0 1 1 -1 2 0 0 0 0 10 0.0 Frédéric St-Denis D 4 13:17 0 1 1 -1 0						1					0	0	0	0		
Josh Anderson * RW	Sean Collins * C		8	10:20	0	2	2		0	2	0	0	0	0	4	0.0
Frédéric St-Denis D 4 13:17 0 1 1 -1 0 0 0 0 0 2 0.0 Dana Tyrell C 3 6:56 0 0 0 -1 0 0 0 0 0 1 0.0 Luke Adam C 3 6:26 0 0 0 0 4 0 <				9:56	0	1	1		-8			0				0.0
Dana Tyrell C 3 6:56 0 0 0 -1 0 0 0 0 1 0.0 Luke Adam C 3 6:26 0 0 0 0 4 0							-									
Luke Adam C 3 6:26 0 0 0 0 4 0 <t< td=""><td></td><td></td><td></td><td></td><td></td><td></td><td>-</td><td></td><td></td><td></td><td></td><td></td><td></td><td></td><td></td><td></td></t<>							-									
Ryan Craig C 2 7:16 0 0 0 0 0 0 0 0 0 0 0 0 0 0 0 0 0 0 0 2 0.0 TOTALS 82 227 395 622 -93 962 53 5 33 5 2,366 9.6 GOALTENDERS GP MIN W L OT SO GA SN GV GA SV% A PTS PIM Sergei Bobrovsky 51 2,994 30 17 3 2 134 1,632 1,498 2.68 .918 2 2 4 Curtis McElhinney 32 1,710 12 14 2 0 82 949 867 2.88 .913 0 0 0 Anton Forsberg 5 256 0 4 0 0 20 149 129 4.69 </td <td>,</td> <td></td>	,															
GOALTENDERS GP MIN W L OT SO GA SA SV GAA SV% A PTS PIM Sergei Bobrovsky 51 2,994 30 17 3 2 134 1,632 1,498 2.68 .918 2 2 4 Curtis McElhinney 32 1,710 12 14 2 0 82 949 867 2.88 .913 0 0 0 Anton Forsberg 5 256 0 4 0 0 20 149 129 4.69 .866 0 0 0																
GOALTENDERS GP MIN W L OT SO GA SA SV GAA SV% A PTS PIM Sergei Bobrovsky 51 2,994 30 17 3 2 134 1,632 1,498 2.68 .918 2 2 4 Curtis McElhinney 32 1,710 12 14 2 0 82 949 867 2.88 .913 0 0 0 Anton Forsberg 5 256 0 4 0 0 20 149 129 4.69 .866 0 0 0	, ,			7.10				•								
Sergei Bobrovsky 51 2,994 30 17 3 2 134 1,632 1,498 2.68 .918 2 2 4 Curtis McElhinney 32 1,710 12 14 2 0 82 949 867 2.88 .913 0 0 0 Anton Forsberg 5 256 0 4 0 0 20 149 129 4.69 .866 0 0 0	IOIALS		02		221	393	622	E	-93	702	33	Э	33	5	2,300	9.0
Sergei Bobrovsky 51 2,994 30 17 3 2 134 1,632 1,498 2.68 .918 2 2 4 Curtis McElhinney 32 1,710 12 14 2 0 82 949 867 2.88 .913 0 0 0 Anton Forsberg 5 256 0 4 0 0 20 149 129 4.69 .866 0 0 0	GOALTENDERS	GP	MIN	w	L	ОТ	SO	GA	SA	SV	GΔΔ		SV%	Α	PTS	ΡΙΜ
Curtis McElhinney 32 1,710 12 14 2 0 82 949 867 2.88 .913 0 0 0 Anton Forsberg 5 256 0 4 0 0 20 149 129 4.69 .866 0 0 0																
Anton Forsberg 5 256 0 4 0 0 20 149 129 4.69 .866 0 0 0																
TOTALS 82 4,960 42 35 5 2 236 2,730 2,494 2.85 .914 2 2 4	Anton Forsberg	5	256	0	4	0	0	20	149	129	4.69		.866	0	0	0
	TOTALS	82	4,960	42	35	5	2	236	2,730	2,494	4 2.85		.914	2	2	4

+Traded Player * Rookie

2014-15 SEASON NOTES

- Completed their 14th season in the National Hockey League with a 42-35-5 record (93 pts.), finishing fifth in the Metropolitan Division, 11th in the Eastern Conference, 23rd in the NHL.
- The Blue Jackets posted a 19-20-2 record (40 pts.) at Nationwide Arena, scoring 112 goals (2.73 per game) and allowing 132 (3.22 per game) in 41 games.
- The Blue Jackets posted a 23-15-3 record (49 pts.) on the road, scoring 115 goals (2.80 per game) and allowing 116 (2.83 per game) in 41 games and setting a club record for road wins and points in a season for the second consecutive campaign (21-17-3, 43 pts. in 2013-14).
- The Blue Jackets scored 227 goals in 82 games to average 2.77 goals per game this season (12th-T in NHL) and setting a franchise record (226 in 2013-14) for the second consecutive season.
- Columbus converted 53-of-244 power play opportunities (21.7 percent), which ranked fifth in the NHL and was the best percentage in club history.
- The club led the NHL with a franchise-record 508 man-games lost due to injury.
- The Jackets went 15-1-1 in the final 17 games and set club records with a nine-game win streak from Mar. 18-Apr. 4 and a 13-game regulation unbeaten streak (12-0-1) from Mar. 18 through the end of the campaign.
- The Blue Jackets and the city of Columbus hosted the 2015 NHL All-Star Weekend from Jan. 22-25.
- Left wing Nick Foligno became the fourth player in Blue Jackets history to reach the 30-goal plateau and was one of four players to hit the 70-point mark after posting career-high 31-42-73, 50 penalty minutes and a +16 plus/minus rating in 79 games.
- Center Ryan Johansen joined Foligno as the first teammates in CBJ history to post 70 points in the same season as he collected 26-45-71 in 82 games.

RECURU BUU

2014-15 RESULTS

GM 1	DATE 10/9	OPPONENT at BUF	RESULT W	RECORD 01-00-00	SCORE 3-1	CBJ GOAL SCORERS 10,13p,42	GWG Atkinson	PP 1-4	PK 1-1	SF-SA 40-22	W/L GOALIE Bobrovsky/Enroth	ATTN 18,215
2	10/11	NYR	W	02-00-00	5-2	42,71,13,56,13	Atkinson	0-4	3-3	24-26	Bobrovsky/Talbot	18,922+
3	10/14	DAL	L	02-01-00	2-4	19,19p	Seguin	1-4	1-1	35-35	Lehtonen/Bobrovsky	15,995
4	10/17	CGY	W	03-01-00	3-2	10,19p,11	Calvert	1-5	4-4	26-31	Bobrovsky/Ramo	15,987
5 6	10/18 10/23	at OTT at SJS	L W	03-02-00 04-02-00	2-3 5-4	71,58 19,55s,19,71p,55	Hoffman Letestu	0-3 1-5	2-2 4-5	40-35 28-37	Lehner/Bobrovsky Bobrovsky/Niemi	18,994 17,562
7	10/24	at ANA	Ľ	04-03-00	1-4	43p	Vatanen	1-4	2-4	17-34	Gibson/Bobrovsky	15,778
8	10/26	at LAK	L	04-04-00	2-5	20p,55	King	1-3	3-4	24-27	Quick/Bobrovsky	18,230
9	10/28	OTT	L	04-05-00	2-5	58p,13	Karlsson	1-6	2-4	38-34	Lehner/McElhinney	14,749
10 11	10/31 11/1	TOR at NJD	L L	04-06-00 04-07-00	1-4 2-3	13p 10,71p	Clarkson Larsson	1-4 1-4	1-2 4-6	29-27 34-29	Bernier/McElhinney Schneider/Forsberg	14,479 13,542
12	11/4	CAR	Ĺ	04-08-00	2-4	71p,71	Faulk	1-3	6-6	19-37	Ward/McElhinney	15,638
13	11/7	at CAR	OTL	04-08-01	2-3	43,43	Lindholm	0-4	6-7	31-35	Ward/McElhinney	11,540
14	11/8	TBL	Ļ	04-09-01	4-7	43p,43p,19,71p	Callahan	3-5	1-3	32-38	Nabokov/McElhinney	14,892
15 16	11/11 11/14	at WSH at PHI	L W	04-10-01 05-10-01	2-4 4-3	13,58 21p,71p,71,21p	Ovechkin Wisniewski	0-4 3-4	4-5 1-3	26-32 38-27	Holtby/McElhinney McElhinney/Mason	18,506 19,789
17	11/14	SJS	W	06-10-01	2-1	58,13p	Atkinson	1-3	3-3	28-37	Bobrovsky/Niemi	15,769
18	11/18	DET	Ĺ	06-11-01	0-5	-	Tatar	0-3	3-5	28-40	Howard/Bobrovsky	15,438
19	11/21	BOS	SOL	06-11-02	3-4	19,71,7	Khoklachev	0-2	1-1	28-41	Svedberg/Bobrovsky	15,030
20 21	11/22 11/25	at PHI WPG	L L	06-12-02 06-13-02	2-4 2-4	38p,11 3p,19	Simmonds Ladd	1-3 1-5	3-4 2-4	22-37 34-32	Mason/Bobrovsky Hutchinson/Bobrovsky	19,846
22	11/23	VAN	Ĺ	06-13-02	0-5	3p,19 20	Higgins	0-3	2-4	31-30	Miller/Bobrovsky	14,121
23	11/29	at NSH	Ĺ	06-15-02	1-2	19p	Wilson	1-4	4-4	22-42	Rinne/McElhinney	16,548
24	12/1	FLA	W	07-15-02	2-1	11,38	Jenner	0-2	2-3	23-25	Bobrovsky/Montoya	12,309
25	12/4	at FLA	SOW	08-15-02	4-3	71,13,38	Johansen	0-1	4-5	20-55	Bobrovsky/Luongo	7,788
26 27	12/6 12/9	at TBL PHI	W OTW	09-15-02 10-15-02	3-1 3-2	38,58p,10 38p,43p,4	Savard Connauton	1-4 2-4	2-2 3-4	20-34 24-21	Bobrovsky/Bishop Bobrovsky/Mason	17,467 14,196
28	12/11	at WSH	OTW	11-15-02	3-2	71,4,71p	Foligno	1-3	5- 4 5-6	23-41	Bobrovsky/Holtby	18,506
29	12/13	PIT	SOW	12-15-02	4-3	71p,38,7	Johansen	1-5	4-4	27-36	Bobrovsky/Greiss	18,663+
30	12/16	at DET	SOW	13-15-02	1-0	-	Jenner	0-3	1-1	29-30	Bobrovsky/Howard	20,027
31	12/18	WSH	OTL	13-15-03	4-5	7p,71p,71,39	Fehr	2-4	3-3	26-36	Holtby/Bobrovsky	13,722
32 33	12/20 12/22	CHI NSH	SOW L	14-15-03 14-16-03	3-2 1-5	10,4 41p	Johnson Smith	0-2 1-2	4-4 4-4	19-41 31-35	Bobrovsky/Crawford Rinne/Bobrovsky	18,164+ 14,573
34	12/27	BOS	w	15-16-03	6-2	43,43,4,71p,11,9	Connauton	1-2	3-3	30-28	McElhinney/Svedberg	16,795
35	12/31	MIN	W	16-16-03	3-1	4,58p,19	Savard	1-2	3-4	26-29	Bobrovsky/Kuemper	18,040
36	1/3	at ARI	L	16-17-03	3-6	51,21p,19	Hanzal	1-3	1-4	26-34	Smith/Bobrovsky	13,159
37 38	1/4 1/6	at COL at DAL	W W	17-17-03 18-17-03	4-3 4-2	17,17,19,58 21,19p,4,55	Savard Connauton	0-3 1-5	4-4 5-5	27-29 20-26	McElhinney/Varlamov Bobrovsky/Lindback	14,780 17,123
39	1/9	at TOR	L	18-17-03	2-5	19,19p,4,55	Kessel	1-2	2-4	20-20	Bernier/Bobrovsky	18,965
40	1/10	NYI	Ĺ	18-19-03	2-5	7p,71	Lee	1-3	6-6	18-40	Johnson/Bobrovsky	16,589
41	1/14	MTL	Ļ	18-20-03	2-3	4,19p	Pacioretty	1-1	4-7	16-31	Price/Bobrovsky	14,964
42	1/16	NYR at BOS	L W	18-21-03	1-2 3-1	43	Kreider	0-3 1-3	1-1 2-2	36-26 31-35	Lundqvist/Bobrovsky	16,104
43 44	1/17 1/19	at MIN	W	19-21-03 20-21-03	3-1 3-1	19p,11,11 17,21p,43	Calvert Wisniewski	1-3 1-2	2-2 3-4	23-26	McElhinney/Rask Bobrovsky/Dubnyk	17,565 19,064
45	1/21	at WPG	Ë	20-22-03	0-4	-	Wheeler	0-4	3-3	29-29	Hutchinson/Bobrovsky	
46	1/27	WSH	W	21-22-03	4-3	55,19,51,13	Atkinson	0-5	3-3	30-28	McElhinney/Holtby	16,514
47	1/29	at FLA	L	21-23-03	2-3	7,41	Bergenheim	0-2	3-3	33-31	Luongo/McElhinney	7,917
48 49	1/31 2/3	at TBL ARI	L L	21-24-03 21-25-03	1-3 1-4	19 21p	Paquette Ekman-Larsson	0-3 1-3	4-4 1-3	35-34 31-29	Bishop/McElhinney Smith/Forsberg	18,477 14,108
50	2/6	STL	W	22-25-03	7-1	71,13,19s,26,71,11,43	Atkinson	0-0	3-4	33-33	McElhinney/Elliott	16,321
51	2/7	at OTT	W	23-25-03	4-1	13,71,43,55	Foligno	0-1	3-3	33-35	McElhinney/Lehner	16,891
52	2/9	LAK	L	23-26-03	3-4	10,43,58	Brown	0-1	1-1	26-44	Quick/McElhinney	14,703
53 54	2/13 2/14	PHI at NYI	OTW L	24-26-03 24-27-03	4-3 3-6	17,40,13,42 17,13,71	Anisimov Nielsen	0-1 0-4	2-3 4-4	33-25 37-46	McElhinney/Emery Halak/Forsberg	16,403 15,678
55	2/17	at PHI	W	25-27-03	5-0 5-2	21p,19,11,17,11	Calvert	1-1	2-2	25-44	McElhinney/Emery	19,082
56	2/19	at PIT	W	26-27-03	2-1	43,17s	Dubinsky	0-4	2-2	30-30	McElhinney/Fleury	18,597
57	2/21	at MTL	L	26-28-03	1-3	71	Pacioretty	0-4	2-3	32-24	Price/McElhinney	21,286
58 59	2/22 2/24	at NYR BUF	SOL	26-28-04 26-29-04	3-4 2-4	56,42,58 11,4	Nash Pysyk	0-3 0-4	4-4 2-3	30-37 47-31	Talbot/McElhinney Neuvirth/Forsberg	18,006 13,671
60	2/24	MTL	Ĺ	26-30-04	2-5	17,56	Pacioretty	0-2	2-3	27-27	Price/McElhinney	12,357
61	2/28	NJD	L	26-31-04	0-2	-	Greene	0-3	4-4	33-19	Schneider/McElhinney	
62	3/1	at PIT	Ļ	26-32-04	3-5	21p,19s,71	Pouliot	1-3	3-6	25-41	Fleury/McElhinney	18,581
63 64	3/3	WSH	L W	26-33-04	3-5	58,43,43p	Ovechkin	1-2 0-2	1-2	30-33	Holtby/Bobrovsky Bobrovsky/Schneider	12,915 16,213
65	3/6 3/7	at NJD COL	L VV	27-33-04 27-34-04	3-2 0-4	44,17,56 -	Dano Iginla	0-2	4-5 4-6	24-23 44-33		16,599
66	3/10	at CAR	SOW	28-34-04	4-3	32p,43p,43p,19	Johansen	3-5	2-4	32-32	Bobrovsky/Ward	10,418
67	3/12	at DET	W	29-34-04	3-1	51,43,13p	Hartnell	1-3	5-6	26-42	Bobrovsky/Howard	20,027
68	3/13	EDM	SOW	30-34-04	5-4	56,13p,42,43	Wennberg	1-4	2-5	31-35	Bobrovsky/Scrivens	14,317
69 70	3/15 3/18	CAR at EDM	L SOW	30-35-04 31-35-04	2-3 4-3	71p,43 58, 19, 55	Malone Wennberg	1-4 0-1	5-6 5-6	24-27 20-47	Khudobin/Bobrovsky McElhinney/Scrivens	15,258 16,839
70 71	3/19	at VAN	W	32-35-04	6-2	32,56,13p,56,43,41	Atkinson	1-1	2-2	33-40	Bobrovsky/Lack	18,668
72	3/21	at CGY	OTW	33-35-04	3-2	32,42,32	Bourque	0-0	4-5	26-40	Bobrovský/Ramo	19,289
73	3/24	ANA	W	34-35-04	5-3	43p,19,43,71,43	Foligno	1-3	4-5	27-40	Bobrovsky/Gibson	14,044
74 75	3/27 3/28	at CHI at STL	W W	35-35-04 36-35-04	5-2 4-2	19,13,4,13s,13	Connauton Jenner	0-1 1-2	5-5 5-6	27-33 17-31	Bobrovsky/Crawford Bobrovsky/Elliott	22,187 19,431
75 76	3/28 3/31	at STL NJD	otw	36-35-04 37-35-04	4-2 3-2	20,7p,38,13 71p,17,7	Jenner Johnson	1-2 1-4	5-6 1-2	17-31 31-26		14,524
70 77	4/2	NYI	SOW	38-35-04	4-3	17,7,19	Letestu	0-2	2-2	39-28	Bobrovsky/Halak	15,361
78	4/4	PIT	W	39-35-04	5-3	71,11,71,43,71	Hartnell	0-3	3-3	35-36	Bobrovsky/Fleury	18,513+
79 90	4/6	at NYR	OTL	39-35-05	3-4	11,56,17	Stepan	0-3	3-3	32-42		18,006
80 81	4/8 4/10	TOR BUF	W W	40-35-05 41-35-05	5-0 4-2	42,38,43,27p,9 71,11,13,38	Anisimov Atkinson	1-2 0-1	4-4 2-3	33-35 40-25	Bobrovsky/Reimer Bobrovsky/Lindback	15,631 17,855
82	4/11	at NYI	SOW	42-35-05	5-4	13p,17,41,43	Atkinson	1-3	3-3	37-52	McElhinney/Halak	16,170
											*	

2013-14 FINAL STATS

General Manager:	Jarmo K	ekalainer	n Head (oach: To	odd Rich	nards Ca	aptain: No	ne								
PLAYER	POS		GP	TOI	G	Α	PTS	-	+/-	PIM	PP	SH	GW	01	r s	S %
Ryan Johansen	C		82	17:38	33	30	63		3	43	7	0	5	2	237	13.9
James Wisniewski	D		75	22:37	7	44	51		0	61	3	0	1	0	166	4.2
Brandon Dubinsky	C		76	18:46	16	34	50		5	98	4	2	2	0	189	8.5
Cam Atkinson	R		79	15:47	21	19	40		-4	18	4	1	5	0	216	9.7
Artem Anisimov	C		81	16:35	22	17	39		-2	20	3	2	5	0		13.6
Nick Foligno	Ĺ		70	16:03	18	21	39		5	96	3	0	5	0	111	16.2
R.J. Umberger	L		74	16:10	18	16	34		-3	26	8	1	3	0	136	13.2
Mark Letestu	C		82	14:41	12	22	34		1	20	5	1	1	0	122	9.8
Jack Johnson	D		82	24:40	5	28	33		-7	48	4	0	0	0	147	3.4
Boone Jenner *	C		72	14:04	16	13	29		6	45	4	0	5	0	127	12.6
Fedor Tyutin	D		69	21:24	4	22	26		6	44	1	0	0	0	87	4.6
Matt Calvert	L		56	16:06	9	15	24		-1	53	2	0	1	0	90	10.0
Ryan Murray *	D		66	19:52	4	17	21		4	10	3	0	0	0	62	6.5
Nathan Horton	R		36	15:27	5	14	19		-3	24	2	0	2	0	48	10.4
Derek MacKenzie	C		71	11:15	9	9	18		0	47	0	2	0	0	70	12.9
Blake Comeau	Ĺ		61	12:03	5	11	16		-2	36	0	0	0	0	107	4.7
David Savard	D		70	17:49	5	10	15		2	28	1	0	1	0	63	7.9
Nikita Nikitin	D		66	17:06	2	13	15		9	20	0	0	1	1	95	2.1
Marian Gaborik +	R		22	16:24	6	8	14		0	6	0	0	0	0	47	12.8
Corey Tropp	R	BUF	9	10:29	0	1	1		-8	0	0	0	0	0	7	0.0
		CBJ	44	8:37	2	8	10		11	37	0	0	0	0	28	7.1
		TOT	53	8:56	2	9	11		3	37	0	0	0	0	35	5.7
Dalton Prout	D		49	17:12	2	4	6		-7	37	0	0	0	0	56	3.6
Jack Skille	R		16	8:39	4	0	4		2	6	0	0	1	0	23	17.4
Jared Boll	R		28	7:37	1	1	2		-6	62	0	0	0	0	12	8.3
Nick Schultz	D	EDM	60	16:58	0	4	4		-11	24	0	0	0	0	27	0.0
		CBJ	9	11:54	0	1	1		-2	4	0	0	0	0	8	0.0
		TOT	69	16:19	0	5	5		-13	28	0	0	0	0	35	0.0
Matt Frattin	R		4	12:21	0	1	1		2	0	0	0	0	0	1	0.0
Michael Chaput *	C		17	8:53	0	1	1		0	2	0	0	0	0	6	0.0
Sean Collins *	C		6	8:10	0	1	1		1	0	0	0	0	0	6	0.0
Tim Erixon	D		2	14:20	0	0	0		2	2	0	0	0	0	1	0.0
Cody Goloubef *	D		5	9:49	0	0	0		0	2	0	0	0	0	4	0.0
Ryan Craig	C		6	7:01	0	0	0		-3	0	0	0	0	0	4	0.0
Cody Bass	C		1	2:43	0	0	0		0	5	0	0	0	0	0	0.0
TOTALS			82		226	380	606		19	900	54	9	38	3	2,341	9.7
GOALTENDERS		GP	MIN	w	L	ОТ	so	GA	SA	sv	GAA	S	V %	Α	PTS	PIM
Sergei Bobrovsky		58	3,299	32	20	5	5	131	1,699	1,568	2.38	.9	923	1	1	2
Curtis McElhinney		28	1,423	10	11	1	2	64	703	639	2.70	.9	909	1	1	0
Mike McKenna		4	219	1	1	1	0	11	114	103	3.01	.9	904	0	0	0
TOTALS		82	4,941	43	32	7	7	206	2,516	2,310	2.50	.9	918	2	2	2

+Traded Player * Rookie

2013-14 SEASON NOTES

- Completed their 13th season in the National Hockey League with a 43-32-7 record (93 pts.), finishing fourth in the Metropolitan Division, seventh in the Eastern Conference, 14th in the NHL and qualifying for the Stanley Cup Playoffs for the second time in franchise history (2008-09).
- The Blue Jackets posted a 22-15-4 record (48 pts.) at Nationwide Arena, scoring 128 goals (3.12 per game) and allowing 103 (2.51 per game) in 41 games.
- The Blue Jackets posted a 21-17-3 record (45 pts.) on the road, scoring 98 goals (2.51 per game) and allowing 111 (2.71 per game) in 41 games and setting a club record for road wins and points in a season (17-16-8, 42 pts. in 2010-11).
- The Blue Jackets scored 226 goals in 82 games to average 2.76 goals per game this season (12th in NHL) and setting a franchise record (220 in 2008-09).
- Columbus converted 54-of-280 power play opportunities (19.3 percent), which ranked 11th in the NHL and was the best percentage in club history (56-of-308/18.2 pct. in 2009-10).
- · Goaltender Sergei Bobrovsky went 32-20-5 with a 2.38 goals-against average, .923 save percentage and five shutouts in 58 games in 2013-14, setting career highs in wins and shutouts.
- Center Ryan Johansen became the third player in Blue Jackets history to reach the 30-goal plateau (Rick Nash, Geoff Sanderson) as he collected 33-30-63 with 43 PIM and a +3 plus/minus rating in 82 games this season. He led the club in goals (ranked 11th-T in the NHL and tied for the 5th-highest total in CBJ history), points, shots on goal (237), face-off wins (692), first goals (8), multi-point games (16) and game-winning goals (5, tied) and ranked second with seven power play goals.
- · Defenseman James Wisniewski registered 7-44-51 with 61 PIM and an even plus/minus rating in 75 games to set a new franchise record for points and assists by a
- Center Boone Jenner tallied 16-13-29, 45 PIM and was +5 in 72 games this season, scoring the second-most goals by a rookie in Blue Jackets history.

RECURU BUU

2013-14 RESULTS

Mart													
100	GM	DATE	OPPONENT	RESULT	RECORD	SCORE	CBJ GOAL SCORERS	GWG	PP	PK	SF-SA	W/L GOALIE	ATTN
3	1	10/4	CGY					Glencross	1-3			MacDonald/Bobrovsky	18,151+
1912													
1015													
19/17 at MIII													
1979													
9 10/22 NID W 0-65-00 4-1 (75)13,1-10 Nissoum 1-3 3-4 2-25 Boberosky/Schemel 1,379 (15) 11 10/25 TOR W 0-50-50 4-1 (75)13,1-10 Nissoum 1-3 3-3 0-2 Boberosky/Schemel 1,379 (15) 11 11 11 11 11 11 11 11 11 11 11 11 11													
10 10 10 10 10 10 10 10			VAN		03-05-00	3-1	10,18,19	Umberger		2-3		McElhinney/Lack	14,168
11 10,777							• • • •						
17								•					
13								,					
14 11/5							24,19						
11							- 18n						
119												,	
18						5-2	•						
19	17	11/12	at WSH	OTL	06-10-01	3-4	17s,40,13	Ovechkin	0-3	3-3	27-34	Holtby/Bobrovsky	18,506
11/17							•						
11179							•						
11/20							19p,18p,51p,24						
11/12 24 11/25 24 27 27 27 27 27 27 27				_			71.6						
11/25							•						
25 11/27							•						
27					09-13-03	0-4	-						
28	26	11/29	EDM	W	10-13-03	4-2	19,42p,71p,5	Foligno	2-5	6-7	28-27	Bobrovsky/Bryzgalov	14,360
29													
12/9													
1210													
1212													
33 12/14 STL													
1216												, ,	,
196													,
12/23		12/19			14-17-04	4-5	13s,5,71,14	Giroux				Mason/McElhinney	19,852
18													
1987 1972 1977 1978 1979 1977 1979													
12/31 at COL L 17-19-04 3-5 19.38,71 Landeskog 0-3 38.23 Varlamov/McElhinnéy 61.77													
1/2												,	
14													
14													
45													
46	44	1/10			20-20-04	3-0		Jenner				Bobrovsky/Khudobin	16,008
47													
48													
49													
1/25 Bur													
51 1/25 BUF													
1/27													
54 1/30 WSH W 27-23-04 5-2 245,191,71,913 Dubinsky 0-7 7-7 29-32 Bobrovsky/holtby 16,047 55 2/1 FLA W 28-23-04 4-2 19,185,71,71p Foligino 2-5 2-2 33-36 Bobrovsky/hadersen 14,044 57 2/6 at LAK OTL 29-23-05 1-2 7p Regehr 1-5 6-6 25-20 Quick/bobrovsky 18,118 58 2/7 at SJS L 29-24-05 2-3 19,38 Wingels 0-4 0-5 21-47 Niemi/Bobrovsky 15,562 59 2/27 at NID L 29-25-05 2-5 42,10 Henrique 0-3 1-3 19-35 Schneider/Bobrovsky 15,661 60 3/1 FLA W 31-25-05 2-1 47,42 Anisimov 0-1 2-2 33-29 Bobrovsky/Riemer 19,577 62 3/4 DAL W 3	52			L			24,18	Staal	0-0				
55 2/1 FLA W 28-23-04 4-1 38,197,155 Johansen 0-1 3-33 30-36 Bobrovsky/Thomas 16,762 56 2/3 at ANA W 29-23-05 1-2 7p Regehr 1-5 6-6 25-20 Quick/Bobrovsky 18,118 57 2/6 at LAK OTL 29-23-05 1-2 7p Regehr 1-5 6-6 25-20 Quick/Bobrovsky 17,562 59 2/77 at SIJS L 29-24-05 2-3 19,38 Wingels 0-4 0-5 21-47 Niemi/Bobrovsky 17,562 60 3/1 FLA W 30-25-05 6-3 18p,13p,58p,42s,71,11 Anisimov 3-4 4-4 37-20 Bobrovsky/Reimer 15,441 61 3/3 at TOR W 31-25-05 2-1 47,42 Anisimov 0-1 2-2 33-29 Bobrovsky/Reimer 19,571 62 3/4 DAL W 32-2													
56 2/3 at ANA W 29-23-04 4-2 19,18p,71,71p Foligno 2-5 2-2 33-36 Bobrovsky/Andersen 14,044 57 2/6 at LAK OTL 29-23-05 1-2 7p Regehr 1-5 6-6 25-20 Quick/Bobrovsky 18,118 58 2/7 at NJD L 29-24-05 2-3 19,38 Wingels 0-4 0-5 21-47 Niemi/Bobrovsky 17,562 59 2/27 at NJD L 29-25-05 2-5 42,10 Henrique 0-3 1-3 19-35 Schneider/Bobrovsky 15,185 60 3/1 FLA AM 30-25-05 6-3 18p,13p,58p,42s,71,11 Anisimov 0-1 2-2 33-29 Bobrovsky/Clemmensen 19,576 61 3/3 at CHI L 32-25-05 4-2 38,18,242,942 Anisimov 0-1 2-2 33-29 Bobrovsky/Clemmensen 19,571,179 49 Shaw 0-4 3-4 <td></td>													
57 2/6 at LAK OTL 29-23-05 1-2 7p Regehr 1-5 6-6 25-20 Quick/Bobrovsky 18,118 58 2/7 at SJS L 29-24-05 2-3 19,38 Wingels 0-4 0-5 21-47 Niemi/Bobrovsky 17,562 59 2/27 at NJD L 29-25-05 2-5 42,10 Henrique 0-3 1-3 19-35 Schneider/Bobrovsky 15,185 60 3/1 FLA W 30-25-05 6-3 18p,13p,58p,42s,71,11 Anisimov 3-4 4-4 37-20 Bobrovsky/Climenensen 15,441 61 3/3 at CPI DAL W 32-25-05 4-2 38,18,42p,42 Anisimov 0-1 2-2 33 20-33 Bobrovsky/Climenensen 15,661 63 3/6 at CHI L 32-26-05 1-6 19 Shaw 0-4 3-4 23-33 Coravford/Bobrovsky/Climenensen 15,414 64													
58 2/7 at SJS L 29-24-05 2-3 19,38 Wingels 0-4 0-5 21-47 Niemi/Bobrovsky 17,562 60 3/1 FLA W 30-25-05 6-3 18p,13p,58p,42s,71,11 Anisimov 3-4 4-4 37-20 Bobrovsky/Clemmensen 15,441 61 3/3 at TOR W 31-25-05 2-1 47,42 Anisimov 0-1 2-2 33-29 Bobrovsky/Clemmensen 19,577 62 3/4 DAL W 32-25-05 4-2 38,18,42p,42 Anisimov 1-2 2-3 33-29 Bobrovsky/Rimer 19,577 64 3/8 at NSH W 33-26-05 1-6 19 Shaw 0-4 3-4 23-33 Crawford/Bobrovsky 21,179 65 3/11 DET W 34-26-05 4-1 41,38,17,24 Jenner 0-3 4-4 37-40 Bobrovsky/Rimen 17,113 66 3/13 5,15 5OL													
59 2/27 at NJD L 29-25-05 2-5 42,10 Henrique 0-3 1-3 19-35 Schneider/Bobróvsky 15,185 60 3/1 FLA W 30-25-05 6-3 18p,13p,58p,42s,71,11 Anisimov 3-4 4-4 37-20 Bobrovsky/Clemmensen 15,481 61 3/3 at TOR W 31-25-05 2-1 47,42 Anisimov 0-1 2-2 33-29 Bobrovsky/Relmer 19,577 62 3/4 DAL W 32-25-05 4-2 38,18,42p,42 Anisimov 1-2 2-3 20-33 Bobrovsky/Relmer 19,577 64 3/8 at CHI L 32-26-05 1-6 19 Shaw 0-4 3-4 23-33 Crawford/Bobrovsky 21,179 64 3/8 at NSH W 33-26-05 1-1 42 Anisimov 0-5 0-1 36-28 Bobrovsky/Rinne 17,113 65 3/11 DET W													
60 3/1 FLA W 30-25-05 6-3 18p,13p,58p,42s,71,11 Anisimov 3-4 4-4 37-20 Bobrovsky/Clemmensen 15,441 61 3/3 at TOR W 31-25-05 2-1 47,42 Anisimov 0-1 2-2 33-29 Bobrovsky/Reimer 19,577 62 3/4 DAL W 32-25-05 4-2 38,18,42p,42 Anisimov 0-1 2-2 33-29 Bobrovsky/Reimer 19,577 63 3/6 at CHI L 32-26-05 1-6 19 Shaw 0-4 3-4 23-33 Crawford/Bobrovsky 21,179 64 3/8 at NSH W 33-26-05 1-0 42 Anisimov 0-5 0-1 36-28 Bobrovsky/Rinne 17,113 66 3/11 DET W 34-26-05 4-1 71,38,17,24 Jenner 0-3 4-4 37-40 Bobrovsky/Mrazek 14,330 66 3/13 SJS SOL 34-26-06 3-3 19,18s,21 Pavelski 0-3 2-3 38-27 Stalock/Bobrovsky 13,851 67 3/15 at MIN SOW 35-26-06 1-1 47 Johansen 0-0 1-1 29-33 Bobrovsky/Kuemper 19,042 68 3/18 CAR L 35-27-06 1-3 38 Loktionov 0-3 4-5 47-20 Khudobin/Robrovsky 15,938 69 3/20 at MTL W 36-27-06 3-2 24s,17,19 Johansen 0-8 2-3 40-27 Bobrovsky/Price 21,273 70 3/21 NYR L 36-28-06 1-3 71 Brassard 0-3 4-4 26-32 Lundqvist/Bobrovsky 15,038 71 3/23 at NYI L 36-29-06 0-2 1 (Clutterbuck 0-6 3-4 41-32 Nabokov/Bobrovsky 15,003 73 3/28 PIT L 37-30-06 1-2 11p Bennett 1-4 4-4 36-31 Fleury/McElhinney 18,908+ 73 3/28 PIT L 37-30-06 1-2 11p Bennett 1-4 4-4 36-31 Fleury/McElhinney/Howard 15,103 73 4/4 CHI L 39-31-07 3-4 24,1942 Smith 1-3 1-2 2-3 33 1 Bobrovsky/Mason 19,981 77 4/4 CHI L 39-31-07 3-4 24,1942 Smith 1-3 1-2 2-3 3-31 Bobrovsky/Mason 19,981 77 4/4 CHI L 39-31-07 3-4 24,1942 Smith 1-3 1-2 2-3 3-3 Bobrovsky/Mason 19,981 77 4/4 PMX 40-31-07 4-0 38p,7p,55,27p Jenner 3-6 2-2 3-3 3-2 2-3 3-2 Bobrovsky/McElhinney 18,695 80 4/9 at DAL W 42-31-07 3-1 8,42,55p Anisimov 1-3 3-2 2-3 3-2 2-3 3-2 2-3 3-2 2-3 3-2 3-2													
62 3/4 DAL W 32-25-05 4-2 38,18,42p,42 Anisimov 1-2 2-3 20-33 Bobrovsky/Ellis 15,661 63 3/6 at CHI L 32-26-05 1-6 19 Shaw 0-4 3-4 23-33 Crawford/Bobrovsky 21,179 64 3/8 at NSH W 33-26-05 1-0 42 Anisimov 0-5 0-1 36-28 Bobrovsky/Rinne 17,113 65 3/11 DET W 34-26-05 4-1 71,38,17,24 Jenner 0-3 4-4 37-40 Bobrovsky/Mrazek 14,330 66 3/13 SJS SOL 34-26-06 3-3 19,18s,21 Pavelski 0-3 2-3 38-27 Stalock/Bobrovsky 13,851 67 3/15 at MIN SOW 35-26-06 1-1 47 Johansen 0-0 1-1 29-33 Bobrovsky/Kuemper 19,042 68 3/18 CAR L 35-27-06 1-3 38 Loktionov 0-3 4-5 47-20 Khudobin/Bobrovsky 15,938 69 3/20 at MTL W 36-27-06 3-2 24s,17,19 Johansen 0-8 2-3 40-27 Bobrovsky/Price 21,273 70 3/21 NYR L 36-29-06 0-2 - Clutterbuck 0-6 3-4 41-32 Nabokov/Bobrovsky 15,008 72 3/25 DET W 37-29-06 4-2 19p,17p,13,19 Atkinson 2-4 2-2 28-33 McElhinney/Howard 15,103 73 3/28 PIT L 37-30-06 1-2 11p Bennett 1-4 4-4 36-31 Fleury/McElhinney 18,008 74 13/29 at CAR OTW 38-30-06 3-2 11,42,19p Johansen 1-1 2-3 32-27 McElhinney/Howard 15,103 77 14/4 COL OTL 38-30-07 2-3 13,14 Landeskog 0-2 0-1 26-28 Varlamov/Bobrovsky 16,550 76 4/3 at PHI W 39-30-07 2-0 21p,17 Wisniewski 1-4 4-4 27-37 Bobrovsky/Mason 19,811 77 4/4 CHI L 39-31-07 4-0 38p,7p,55,27p Jenner 3-6 2-2 33-31 Bobrovsky/Rabokov 15,667 79 4/8 PHX OTW 41-31-07 4-3 38,55,14,19 Johansen 0-1 2-2 30-32 Bobrovsky/Rabokov 15,667 79 4/8 PHX OTW 41-31-07 4-3 38,55,14,19 Johansen 0-1 2-2 30-32 Bobrovsky/Rabokov 15,667 81 Alpha Alpha Alpha Alpha Alpha Alpha Benert 1-4 4-4 4-4 27-37 Bobrovsky/Rabokov 15,667 81 Alpha Alpha Alpha Alpha Benert 1-3 2-3 38-22 Goulevskis/McElhinney 18,695+ 81 Alpha Alpha Benert 1-3 2-3 38-22 Goulevskis/McElhinney 18,668 81 Alpha Benert 1-3 2-3 38-22 Goulevskis/McElhinney 18,686		3/1		W	30-25-05	6-3	18p,13p,58p,42s,71,11			4-4	37-20		
63 3/6 at CHI L 32-26-05 1-6 19 Shaw 0-4 3-4 23-33 Crawford/Bobrovsky 21,179 64 3/8 at NSH W 33-26-05 1-0 42 Anisimov 0-5 0-1 36-28 Bobrovsky/Rinne 17,113 65 3/11 DET W 34-26-05 4-1 71,38,17,24 Jenner 0-3 4-4 37-40 Bobrovsky/Mrazek 14,330 66 3/13 SJS SOL 34-26-06 3-3 19,185,21 Pavelski 0-3 2-3 38-27 Stalock/Bobrovsky 13,851 67 3/15 at MIN SOW 35-26-06 1-1 47 Johansen 0-0 1-1 29-33 Bobrovsky/Kuemper 19,042 68 3/18 CAR L 35-27-06 1-3 38 Loktionov 0-3 4-5 47-20 Khudobin/Bobrovsky 15,938 69 3/20 at MTL W 36-27-06 3-2 245,17,19 Johansen 0-8 2-3 40-27 Bobrovsky/Price 21,273 70 3/21 NYR L 36-28-06 1-3 71 Brassard 0-3 4-4 26-32 Lundqvist/Bobrovsky 18,513+ 71 3/23 at NYI L 36-29-06 0-2 - Clutterbuck 0-6 3-4 41-32 Nabokov/Bobrovsky 15,008 72 3/25 DET W 37-29-06 4-2 19p,17p,13,19 Atkinson 2-4 2-2 28-33 McElhinney/Howard 15,103 73 3/28 PIT L 37-30-06 1-2 11p Bennett 1-4 4-4 46-31 Fleury/McElhinney 18,908+ 74 3/29 at CAR OTW 38-30-06 3-2 11,42,19p Johansen 1-1 2-3 32-27 McElhinney/Khudobin 16,714 75 4/1 COL OTL 38-30-07 2-3 13,14 Landeskog 0-2 0-1 26-28 Varlamov/Bobrovsky 16,550 77 4/4 CHI L 39-31-07 3-4 24,19,42p Smith 1-3 1-2 27-38 Bobrovsky/Mason 19,981 77 4/4 CHI L 39-31-07 3-4 24,19,42p Smith 1-3 1-2 27-38 Bobrovsky/Mason 19,981 78 4/6 NYI W 40-31-07 4-3 38,57p,55,27p Jenner 3-6 2-2 30-32 Bobrovsky/Nabokov 15,667 79 4/8 PHX OTW 41-31-07 4-3 38,551,41,9 Johansen 0-1 2-2 30-32 Bobrovsky/Nabokov 15,667 80 4/9 at DAL W 42-31-07 3-1 8,42,55p Anisimov 1-3 3-3 38-22 Gudlevskis/McElbinney 18,686							•						
64 3/8 at NSH W 33-26-05 1-0 42 Anisimov 0-5 0-1 36-28 Bobrovsky/Rinne 17,113 65 3/11 DET W 34-26-05 4-1 71,38,17,24 Jenner 0-3 4-4 37-40 Bobrovsky/Mrazek 14,330 66 3/13 SJS SOL 34-26-06 3-3 19,18s,21 Pavelski 0-3 2-3 38-27 Stalock/Bobrovsky 13,851 67 3/15 at MIN SOW 35-26-06 1-1 47 Johansen 0-0 1-1 29-33 Bobrovsky/Kemper 19,042 68 3/18 CAR L 35-27-06 1-3 38 Loktionov 0-3 4-5 47-20 Khudobin/Bobrovsky 15,938 69 3/20 at MTL W 36-27-06 3-2 24s,17,19 Johansen 0-8 2-3 40-27 Bobrovsky/Price 21,273 70 3/21 NYR L 36-28-06 1-3 71 Brassard 0-3 4-4 26-32 Lundqvist/Bobrovsky 15,008 71 3/23 at NYI L 36-29-06 0-2 - Clutterbuck 0-6 3-4 41-32 Nabokov/Bobrovsky 15,008 72 3/25 DET W 37-29-06 4-2 19p,17p,13,19 Atkinson 2-4 2-2 28-33 McElhinney/Howard 15,103 73 3/28 PIT L 37-30-06 1-2 11p Bennett 1-4 4-4 36-31 Fleury/McElhinney 18,908+74 3/29 at CAR OTW 38-30-07 2-3 13,14 Landeskog 0-2 0-1 26-28 Varlamov/Bobrovsky 16,550 76 4/3 at PHI W 39-30-07 2-0 21p,17 Wisniewski 1-4 4-4 27-37 Bobrovsky/Nason 19,981 77 4/4 CHI L 39-31-07 3-4 24,199 Smith 1-3 1-2 27-38 Raanta/Bobrovsky 18,695+78 4/6 NYI W 40-31-07 4-0 38p,7p,55,27p Jenner 3-6 2-2 33-31 Bobrovsky/Nabokov 15,667 79 4/8 PHX OTW 41-31-07 4-3 38,55,14,19 Johansen 0-1 2-2 30-32 Gudlevskis/McElhinney 18,686 81 4/11 at TBL L 42-32-07 2-3 38p,58 Brewer 1-3 2-3 38-22 Gudlevskis/McElhinney 18,686													
65 3/11 DET W 34-26-05 4-1 71,38,17,24 Jenner 0-3 4-4 37-40 Bobrovský/Mrazek 14,330 66 3/13 SJS SOL 34-26-06 3-3 19,18s,21 Pavelski 0-3 2-3 38-27 Stalock/Bobrovsky 13,851 67 3/15 at MIN SOW 35-26-06 1-1 47 Johansen 0-0 1-1 29-33 Bobrovsky/Kuemper 19,042 68 3/18 CAR L 35-27-06 1-3 38 Loktionov 0-3 4-5 47-20 Khudobin/Bobrovsky 15,938 69 3/20 at MTL W 36-27-06 3-2 24s,17,19 Johansen 0-8 2-3 40-27 Bobrovsky/Price 21,273 70 3/21 NYR L 36-28-06 1-3 71 Brassard 0-3 4-4 26-32 Lundqvist/Bobrovsky 18,513+ 71 3/23 at NYI L 36-29-06 0-2 - Clutterbuck 0-6 3-4 41-32 Nabokov/Bobrovsky 15,003 72 3/25 DET W 37-29-06 4-2 19p,17p,13,19 Atkinson 2-4 2-2 28-33 McElhinney/Howard 15,103 73 3/28 PIT L 37-30-06 1-2 11p Bennett 1-4 4-4 36-31 Fleury/McElhinney 18,908+ 74 3/29 at CAR OTW 38-30-06 3-2 11,42,19p Johansen 1-1 2-3 32-27 McElhinney/Khudobin 16,714 75 4/1 COL OTL 38-30-07 2-3 13,14 Landeskog 0-2 0-1 26-28 Varlamov/Bobrovsky 16,550 76 4/3 at PHI W 39-30-07 2-0 21p,17 Wisniewski 1-4 4-4 27-37 Bobrovsky/Mason 19,981 77 4/4 CHI L 39-31-07 3-4 24,19,42p Smith 1-3 1-2 27-38 Raanta/Bobrovsky 18,695+ 78 4/6 NYI W 40-31-07 4-0 38p,7p,55,27p Jenner 3-6 2-2 33-31 Bobrovsky/Nabokov 15,667 79 4/8 PHX OTW 41-31-07 4-3 38,55,14,19 Johansen 0-1 2-2 30-32 Bobrovsky/Nabokov 15,667 80 4/9 at DAL W 42-31-07 3-1 8,42,55p Anisimov 1-3 3-4 25-34 Bobrovsky/Nabokov 16,555 Brewer 1-3 2-3 38-22 Gudlevskis/McElhinney 18,686													
66 3/13 SJS SOL 34-26-06 3-3 19,18s,21 Pavelski 0-3 2-3 38-27 Stalock/Bobrovsky 13,851 67 3/15 at MIN SOW 35-26-06 1-1 47 Johansen 0-0 1-1 29-33 Bobrovsky/Kuemper 19,042 68 3/18 CAR L 35-27-06 1-3 38 Loktionov 0-3 4-5 47-20 Khudobin/Bobrovsky 15,938 69 3/20 at MTL W 36-27-06 3-2 24s,17,19 Johansen 0-8 2-3 40-27 Bobrovsky/Frice 21,273 70 3/21 NYR L 36-28-06 1-3 71 Brassard 0-3 4-4 26-32 Lundqvist/Bobrovsky 18,513+71 3/23 at NYI L 36-28-06 0-2 - Clutterbuck 0-6 3-4 41-32 Nabokov/Bobrovsky 15,008 72 3/25 DET W 37-29-06 4-2 19p,17p,13,19 Atkinson 2-4 2-2 28-33 McElhinney/Howard 15,103 73 3/28 PIT L 37-30-06 1-2 11p Bennett 1-4 4-4 36-31 Fleury/McElhinney 18,908+74 3/29 at CAR OTW 38-30-06 3-2 11,42,19p Johansen 1-1 2-3 32-27 McElhinney/Khudobin 16,714 75 4/1 COL OTL 38-30-07 2-3 13,14 Landeskog 0-2 0-1 26-28 Varlamov/Bobrovsky 16,550 76 4/3 at PHI W 39-30-07 2-0 21p,17 Wisniewski 1-4 4-4 27-37 Bobrovsky/Mason 19,981 77 4/4 CHI L 39-31-07 3-4 24,19,42p Smith 1-3 1-2 27-38 Raanta/Bobrovsky 18,695+78 4/6 NYI W 40-31-07 4-0 38p,7p,55,27p Jenner 3-6 2-2 33-31 Bobrovsky/Nabokov 15,667 79 4/8 PHX OTW 41-31-07 4-3 38,55,14,19 Johansen 0-1 2-2 30-32 Gudlevskis/McElhinney 18,686 81 4/11 at TBL L 42-32-07 2-3 38p,58 Brewer 1-3 2-3 38-22 Gudlevskis/McElhinney 18,686													
67 3/15 at MIN SOW 35-26-06 1-1 47 Johansen 0-0 1-1 29-33 Bobrovsky/Kuemper 19,042 68 3/18 CAR L 35-27-06 1-3 38 Loktionov 0-3 4-5 47-20 Khudobin/Bobrovsky 15,938 69 3/20 at MTL W 36-27-06 3-2 24s,17,19 Johansen 0-8 2-3 40-27 Bobrovsky/Price 21,273 70 3/21 NYR L 36-28-06 1-3 71 Brassard 0-3 4-4 26-32 Lundqvist/Bobrovsky 18,513+71 3/23 at NYI L 36-29-06 0-2 - Clutterbuck 0-6 3-4 41-32 Nabokov/Bobrovsky 15,008 72 3/25 DET W 37-29-06 4-2 19p,17p,13,19 Atkinson 2-4 2-2 28-33 McElhinney/Howard 15,103 73 3/28 PIT L 37-30-06 1-2 11p Bennett 1-4 4-4 36-31 Fleury/McElhinney 18,908+74 3/29 at CAR OTW 38-30-06 3-2 11,42,19p Johansen 1-1 2-3 32-27 McElhinney/Khudobin 16,714 11,42,19p Johansen 1-1 2-3 32-27 McElhinney/Khudobin 16,714 11,42,19p Johansen 1-1 2-3 32-27 McElhinney/Bobrovsky 16,550 76 4/3 at PHI W 39-30-07 2-3 13,14 Landeskog 0-2 0-1 26-28 Varlamov/Bobrovsky 16,550 76 4/3 at PHI W 39-30-07 2-0 21p,17 Wisniewski 1-4 4-4 27-37 Bobrovsky/Mason 19,981 77 4/4 CHI L 39-31-07 3-4 24,19,42p Smith 1-3 1-2 27-38 Raanta/Bobrovsky 18,695+78 4/6 NYI W 40-31-07 4-0 38p,7p,55,27p Jenner 3-6 2-2 33-31 Bobrovsky/Mabokov 15,667 79 4/8 PHX OTW 41-31-07 4-3 38,55,14,19 Johansen 0-1 2-2 30-32 Bobrovsky/Greiss 16,289 80 4/9 at DAL W 42-31-07 3-1 8,42,55p Anisimov 1-3 3-4 25-3 4Bobrovsky/McElhinney 18,686													
68 3/18 CAR L 35-27-06 1-3 38 Loktionov 0-3 4-5 47-20 Khudobin/Bobrovsky 15,938 69 3/20 at MTL W 36-27-06 3-2 24s,17,19 Johansen 0-8 2-3 40-27 Bobrovsky/Price 21,273 70 3/21 NYR L 36-28-06 1-3 71 Brassard 0-3 4-4 26-32 Lundqvist/Bobrovsky 18,513+ 71 3/23 at NYI L 36-29-06 0-2 - Clutterbuck 0-6 3-4 41-32 Nabokov/Bobrovsky 15,008 72 3/25 DET W 37-29-06 4-2 19p,17p,13,19 Atkinson 2-4 2-2 28-33 McElhinney/Howard 15,103 73 3/28 PIT L 37-30-06 1-2 11p Bennett 1-4 4-4 36-31 Fleury/McElhinney 18,908+ 74 3/29 at CAR OTW 38-30-06 3-2 11,42,19p Johansen 1-1 2-3 32-27 McElhinney/Khudobin 16,714 75 4/1 COL OTL 38-30-07 2-3 13,14 Landeskog 0-2 0-1 26-28 Varlamov/Bobrovsky 16,550 76 4/3 at PHI W 39-30-07 2-0 21p,17 Wisniewski 1-4 4-4 27-37 Bobrovsky/Mason 19,981 77 4/4 CHI L 39-31-07 3-4 24,19,42p Smith 1-3 1-2 27-38 Raanta/Bobrovsky 18,695+ 78 4/6 NYI W 40-31-07 4-0 38p,7p,55,27p Jenner 3-6 2-2 33-31 Bobrovsky/Nabokov 15,667 79 4/8 PHX OTW 41-31-07 4-3 38,55,14,19 Johansen 0-1 2-2 30-32 Gudlevskis/McElhinney 18,686 81 4/11 at TBL L 42-32-07 2-3 38p,58 Brewer 1-3 2-3 38-22 Gudlevskis/McElhinney 18,686													
69 3/20 at MTL W 36-27-06 3-2 24s,17,19 Johansen 0-8 2-3 40-27 Bobrovsky/Price 21,273 70 3/21 NYR L 36-28-06 1-3 71 Brassard 0-3 4-4 26-32 Lundqvist/Bobrovsky 18,513+ 71 3/23 at NYI L 36-29-06 0-2 - Clutterbuck 0-6 3-4 41-32 Nabokov/Bobrovsky 15,008 72 3/25 DET W 37-29-06 4-2 19p,17p,13,19 Atkinson 2-4 2-2 28-33 McElhinney/Howard 15,103 73 3/28 PIT L 37-30-06 1-2 11p Bennett 1-4 4-4 36-31 Fleury/McElhinney 18,908+ 74 3/29 at CAR OTW 38-30-06 3-2 11,42,19p Johansen 1-1 2-3 32-27 McElhinney/Khudobin 16,714 75 4/1 COL OTL 38-30-07 2-3 13,14 Landeskog 0-2 0-1 26-28 Varlamov/Bobrovsky 16,550 76 4/3 at PHI W 39-30-07 2-0 21p,17 Wisniewski 1-4 4-4 27-37 Bobrovsky/Mason 19,981 77 4/4 CHI L 39-31-07 3-4 24,19,42p Smith 1-3 1-2 27-38 Raanta/Bobrovsky 18,695+ 78 4/6 NYI W 40-31-07 4-0 38p,7p,55,27p Jenner 3-6 2-2 33-31 Bobrovsky/Nabokov 15,667 79 4/8 PHX OTW 41-31-07 4-3 38,55,14,19 Johansen 0-1 2-2 30-32 Bobrovsky/Thomas 16,125 81 4/11 at TBL L 42-32-07 2-3 38p,58 Brewer 1-3 2-3 38-22 Gudlevskis/McElhinney 18,686													
71 3/23 at NYI L 36-29-06 0-2 - Clutterbuck 0-6 3-4 41-32 Nabokov/Bobrovsky 15,008 72 3/25 DET W 37-29-06 4-2 19p,17p,13,19 Atkinson 2-4 2-2 28-33 McElhinney/Howard 15,103 73 3/28 PIT L 37-30-06 1-2 11p Bennett 1-4 4-4 36-31 Fleury/McElhinney 18,908+ 74 3/29 at CAR OTW 38-30-06 3-2 11,42,19p Johansen 1-1 2-3 32-27 McElhinney/Khudobin 16,714 75 4/1 COL OTL 38-30-07 2-3 13,14 Landeskog 0-2 0-1 26-28 Varlamov/Bobrovsky 16,550 76 4/3 at PHI W 39-30-07 2-0 21p,17 Wisniewski 1-4 4-4 27-37 Bobrovsky/Mason 19,981 77 4/4 CHI L 39-31-07 3-4 24,19,42p Smith 1-3 1-2 27-38 Raanta/Bobrovsky 18,695+ 78 4/6 NYI W 40-31-07 4-0 38p,7p,55,27p Jenner 3-6 2-2 33-31 Bobrovsky/Nabokov 15,667 79 4/8 PHX OTW 41-31-07 4-3 38,55,14,19 Johansen 0-1 2-2 30-32 Bobrovsky/Greiss 16,289 80 4/9 at DAL W 42-31-07 3-1 8,42,55p Anisimov 1-3 3-4 25-34 Bobrovsky/McElhinney 18,686													
72 3/25 DET W 37-29-06 4-2 19p,17p,13,19 Atkinson 2-4 2-2 28-33 McElhinney/Howard 15,103 73 3/28 PIT L 37-30-06 1-2 11p Bennett 1-4 4-4 36-31 Fleury/McElhinney 18,908+ 74 3/29 at CAR OTW 38-30-06 3-2 11,42,19p Johansen 1-1 2-3 32-27 McElhinney/Khudobin 16,714 75 4/1 COL OTL 38-30-07 2-3 13,14 Landeskog 0-2 0-1 26-28 Varlamov/Bobrovsky 16,550 76 4/3 at PHI W 39-30-07 2-0 21p,17 Wisniewski 1-4 4-4 27-37 Bobrovsky/Mason 19,981 77 4/4 CHI L 39-31-07 3-4 24,19,42p Smith 1-3 1-2 27-38 Raanta/Bobrovsky 18,695+ 78 4/6 NYI W 40-31-07 4-0 38p,7p,55,27p Jenner 3-6 2-2 33-31 Bobrovsky/Mabokov 15,667 79 4/8 PHX OTW 41-31-07 4-3 38,55,14,19 Johansen 0-1 2-2 30-32 Bobrovsky/Greiss 16,289 80 4/9 at DAL W 42-31-07 3-1 8,42,55p Anisimov 1-3 3-4 25-34 Bobrovsky/McElhinney 18,686							71						
73 3/28 PIT L 37-30-06 1-2 11p Bennett 1-4 4-4 36-31 Fleury/McElhinney 18,908+ 74 3/29 at CAR OTW 38-30-06 3-2 11,42,19p Johansen 1-1 2-3 32-27 McElhinney/Khudobin 16,714 75 4/1 COL OTL 38-30-07 2-3 13,14 Landeskog 0-2 0-1 26-28 Varlamov/Bobrovsky 16,550 76 4/3 at PHI W 39-30-07 2-0 21p,17 Wisniewski 1-4 4-4 27-37 Bobrovsky/Mason 19,981 77 4/4 CHI L 39-31-07 3-4 24,19,42p Smith 1-3 1-2 27-38 Raanta/Bobrovsky 18,695+ 78 4/6 NYI W 40-31-07 4-0 38p,7p,55,27p Jenner 3-6 2-2 33-31 Bobrovsky/Nabokov 15,667 79 4/8 PHX OTW 41-31-07 4-3 38,55,14,19 Johansen 0-1 2-2 30-32 Bobrovsky/Greiss 16,289 80 4/9 at DAL W 42-31-07 3-1 8,42,55p Anisimov 1-3 3-4 25-34 Bobrovsky/Thomas 16,125 81 4/11 at TBL L 42-32-07 2-3 38p,58 Brewer 1-3 2-3 38-22 Gudlevskis/McElhinney 18,686							-						
74 3/29 at CAR OTW 38-30-06 3-2 11,42,19p Johansen 1-1 2-3 32-27 McElhinney/Khudobin 16,714 75 4/1 COL OTL 38-30-07 2-3 13,14 Landeskog 0-2 0-1 26-28 Varlamov/Bobrovsky 16,550 76 4/3 at PHI W 39-30-07 2-0 21p,17 Wisniewski 1-4 4-4 27-37 Bobrovsky/Mason 19,981 77 4/4 CHI L 39-31-07 3-4 24,19,42p Smith 1-3 1-2 27-38 Raanta/Bobrovsky 18,695+ 78 4/6 NYI W 40-31-07 4-0 38p,7p,55,27p Jenner 3-6 2-2 33-31 Bobrovsky/Nabokov 15,667 79 4/8 PHX OTW 41-31-07 4-3 38,55,14,19 Johansen 0-1 2-2 30-32 Bobrovsky/Thomas 16,125 80 4/9 at DAL W <td></td> <td></td> <td></td> <td></td> <td></td> <td></td> <td>• • • • •</td> <td></td> <td></td> <td></td> <td></td> <td></td> <td></td>							• • • • •						
75 4/1 COL OTL 38-30-07 2-3 13,14 Landeskog 0-2 0-1 26-28 Varlamov/Bobrovsky 16,550 76 4/3 at PHI W 39-30-07 2-0 21p,17 Wisniewski 1-4 4-4 27-37 Bobrovsky/Mason 19,981 77 4/4 CHI L 39-31-07 3-4 24,19,42p Smith 1-3 1-2 27-38 Raanta/Bobrovsky 18,695+ 78 4/6 NYI W 40-31-07 4-0 38p,7p,55,27p Jenner 3-6 2-2 33-31 Bobrovsky/Nabokov 15,667 79 4/8 PHX OTW 41-31-07 4-3 38,55,14,19 Johansen 0-1 2-2 30-32 Bobrovsky/Greiss 16,289 80 4/9 at DAL W 42-31-07 3-1 8,42,55p Anisimov 1-3 3-4 25-34 Bobrovsky/Thomas 16,125 81 4/11 at TBL L 42-32-07 2-3 38p,58 Brewer 1-3 2-3 38-22 Gudlevskis/McElhinney 18,686													
76 4/3 at PHI W 39-30-07 2-0 21p,17 Wisniewski 1-4 4-4 27-37 Bobrovsky/Mason 19,981 77 4/4 CHI L 39-31-07 3-4 24,19,42p Smith 1-3 1-2 27-38 Raanta/Bobrovsky 18,695+ 78 4/6 NYI W 40-31-07 4-0 38p,7p,55,27p Jenner 3-6 2-2 33-31 Bobrovsky/Nabokov 15,667 79 4/8 PHX OTW 41-31-07 4-3 38,55,14,19 Johansen 0-1 2-2 30-32 Bobrovsky/Greiss 16,289 80 4/9 at DAL W 42-31-07 3-1 8,42,55p Anisimov 1-3 3-4 25-34 Bobrovsky/Thomas 16,125 81 4/11 at TBL L 42-32-07 2-3 38p,58 Brewer 1-3 2-3 38-22 Gudlevskis/McElhinney 18,686													
77 4/4 CHI L 39-31-07 3-4 24,19,42p Smith 1-3 1-2 27-38 Raanta/Bóbrovsky 18,695+ 78 4/6 NYI W 40-31-07 4-0 38p,7p,55,27p Jenner 3-6 2-2 33-31 Bobrovsky/Nabokov 15,667 79 4/8 PHX OTW 41-31-07 4-3 38,55,14,19 Johansen 0-1 2-2 30-32 Bobrovsky/Greiss 16,289 80 4/9 at DAL W 42-31-07 3-1 8,42,55p Anisimov 1-3 3-4 25-34 Bobrovsky/Thomas 16,125 81 4/11 at TBL L 42-32-07 2-3 38p,58 Brewer 1-3 2-3 38-22 Gudlevskis/McElhinney 18,686													
78													
80 4/9 at DAL W 42-31-07 3-1 8,42,55p Anisimov 1-3 3-4 25-34 Bobrovsky/Thomas 16,125 81 4/11 at TBL L 42-32-07 2-3 38p,58 Brewer 1-3 2-3 38-22 Gudlevskis/McElhinney 18,686		4/6	NYI		40-31-07		38p,7p,55,27p	Jenner	3-6	2-2	33-31	Bobrovsky/Nabokov	15,667
81 4/11 at TBL L 42-32-07 2-3 38p,58 Brewer 1-3 2-3 38-22 Gudlevskis/McElhinney 18,686													
ου 1 /12 αι ΓLM νν 45-52-0/ 5-2 13,35μ,15μ JUNANSEN 2-5 4-4 36-35 DODFOVSKY/LUONGO 14,241													
	UZ	7/12	aticA	VV	7J*JZ*U/	3-2	12,226,136	Jonansen	2-3		20-23	DODIOV3Ky/LUOHYO	17,241

PLAYERS	POS		GP	TOI		G	Α	P	+/-	PIM	PP	SH	GW	S	S %
Vinny Prospal	LW		48	16:31		12	18	30	+3	32	4	0	2	85	14.1
Mark Letestu	C		46	16:30		13	14	27	+7	10	3	2	2	92	14.1
Marian Gaborik	RW	NYR	35	18:40)	9	10	19	-8	8	1	0	4	113	8.0
		CBJ	12	18:05	;	3	5	8	5	6	0	0	1	38	7.9
		TOT	47	18:31		12	15	27	-3	14	1	0	5	151	7.9
Fedor Tyutin	D		48	24:05	;	4	18	22	+9	28	0	0	1	56	7.1
Brandon Dubinsky	C		29	18:24		2	18	20	+2	76	1	0	0	50	4.0
Nick Foligno	LW		45	16:31		6	13	19	+6	28	1	0	2	69	8.7
Jack Johnson	D		44	25:58	;	5	14	19	-5	12	3	0	1	96	5.2
Artem Anisimov	C		35	16:24		11	7	18	-6	12	1	0	3	68	16.2
Cam Atkinson	RW		35	15:35		9	9	18	+9	4	1	0	1	91	9.9
R.J. Umberger	C		48	18:29)	8	10	18	+3	16	2	0	0	96	8.3
Derick Brassard +	C		34	16:31		7	11	18	-2	16	1	0	1	63	11.1
Matt Calvert	LW		42	14:10		9	7	16	-9	32	0	1	2	63	14.3
James Wisniewski	D		30	22:49)	5	9	14	-1	15	4	0	0	62	8.1
Blake Comeau	LW	CGY	33	12:17		4	3	7	-9	14	0	1	1	44	9.1
		CBJ	9	11:41		2	3	5	+5	6	0	0	0	4	50.0
		TOT	42	12:09)	6	6	12	-4	20	0	1	1	48	12.5
Ryan Johansen	C		40	16:05	;	5	7	12	-7	12	0	0	2	84	6.0
Derek Dorsett +	RW		24	15:59)	3	6	9	-11	53	0	0	0	38	7.9
Nikita Nikitin	D		38	21:11		3	6	9	+2	17	1	0	0	60	5.0
Derek MacKenzie	C		43	10:20)	3	5	8	+1	36	0	0	0	33	9.1
Dalton Prout *	D		28	18:31		1	6	7	+15	25	0	0	0	16	6.3
Jared Boll	RW		43	8:04		2	4	6	+1	100	0	0	0	19	10.5
Tim Erixon *	D		31	15:41		0	5	5	+4	14	0	0	0	21	0.0
Adrian Aucoin	D		36	16:20)	0	4	4	-8	16	0	0	0	26	0.0
Colton Gillies	C		27	8:17		1	1	2	+1	17	0	0	0	17	5.9
Cody Goloubef *	D		11	14:48	;	1	0	1	-3	0	0	0	1	14	7.1
John Moore +	D		17	14:30)	0	1	1	-5	2	0	0	0	14	0.0
Jonathan Marchessaul	t* C		2	10:56	i	0	0	0	-1	0	0	0	0	0	0.0
Sean Collins *	C		5	12:29)	0	0	0	-2	6	0	0	0	0	0.0
Nick Holden *	D		2	8:34		0	0	0	+1	0	0	0	0	2	0.0
David Savard	D		4	13:12		0	0	0	-3	0	0	0	0	1	0.0
Nick Drazenovic *	C		8	9:55		0	0	0	-2	4	0	0	0	5	0.0
TOTALS			48			115	201	316	9	595	22	3	19	1,283	8.9
GOALTENDERS		GP	MIN	W	L	ОТ	so	GA	SA	SV	GAA	SV%	Α	PTS	PIM
Sergei Bobrovsky		38	2,219	21	11	6	4	74	1,084	1,010	2.00	.932	0	0	0
Steve Mason +		13	712	3	6	1	0	35	346	311	2.95	.899	0	0	0
Michael Leighton	PHI CBJ	1 -	59 -	0	1 -	0	0	5	26	21	5.08	.808	0	0	0
TOTALS	CDJ	48	2,949	24	17	7	4	115	1,436	1,321	2.40	.920	0	0	0

+Traded Player * Rookie

2012-13 SEASON NOTES

- Completed 12th NHL season with a record of 24-17-7 (55 pts.), finishing fourth-T in the Central Division, eighth-T in the Western Conference and 15th-T in the NHL.
- · Club missed out on its second Stanley Cup Playoffs berth on a tie-breaker to Minnesota (22 regulation/OT wins vs. 19).
- After posting a 5-12-2 mark (12 pts.) through their first 19 games, the Jackets went 19-5-5 (43 pts.) in 29 games from Feb. 26 through the end of the season.
- The Blue Jackets went 14-5-5 at home, including a club-record 12 consecutive games without a regulation loss (9-0-3) from Feb. 11-Mar. 31.
- Columbus ranked 25th in the NHL in scoring (2.40 G per game) and ninth-T in goals-against (2.40 GA per game).
- The Jackets ranked fifth-T in the NHL in faceoffs efficiency, winning 52 percent (1,457-of-2,802).
- Goaltender Sergei Bobrovsky posted a 21-11-6 record with a 2.00 goals-against average (club record), .932 save percentage (club record) and four shutouts in 38 games this season en route to winning the Vezina Trophy and earning First Team NHL All-Star honors.
- Left wing Vinny Prospal tallied 12-18-30 with 32 PIM and a +3 plus/minus rating in 48 games to lead the club in scoring in his 16th NHL season.
- Center Mark Letestu tallied 13-14-27 with 10 PIM and was +7 in 46 games, matching his career highs in assists and points.
- Defenseman Fedor Tyutin tallied 4-18-22, 28 PIM and was +9 in 48 games to give him 31-110-141 in 356 games as a Blue Jacket, which are the most points in club history by a defenseman (Rostislav Klesla, 41-92-133 in 515 GP from 2000-11).
- · Defenseman Jack Johnson led the club and ranked fifth in the NHL in time on ice, averaging 25:58 per game in 44 outings.
- Center Brandon Dubinsky led the club in points per game (0.69) and assists (tied) after tallying 2-18-20 in 29 games.
- Defenseman Dalton Prout led the club and ranked second among rookie defensemen with a +15 plus/minus rating in 28 games played.

2012-13 RESULTS

					te u						200	
GM	DATE	OPPONENT	RESULT	RECORD	SCORE	CBJ GOAL SCORERS	GWG	PP	PK	SF-SA	W/L GOALIE	ATTN
1	1/19	at NSH	SOW	01-00-00	3-2	71p, 42	Brassard	1-2	0-1	28-34	Bobrovsky/Rinne	17,113
2	1/21	DET	SOL	01-00-01	3-4	13,21p,22p	Brunner	2-7	7-7	33-42	Howard/Bobrovsky	19,206+
3	1/23	at PHX	Ĺ	01-01-01	1-5	51	Ekman-Larsson	0-3	4-5	26-42	LaBarbera/Mason	8,355
4	1/24	at COL	L	01-02-01	0-4	-	Parenteau	0-6	3-3	33-28	Varlamov/Bobrovsky	14,325
5	1/26	CHI	L	01-03-01	2-3	10.42	Toews	0-5	3-3	26-24	Crawford/Mason	18,381+
6	1/28	DAL	W	02-03-01	2-1	15,22	Prospal	0-7	3-4	27-25	Bobrovsky/Lehtonen	10,475
7	1/29	at MIN	L	02-04-01	2-3	10,7p	Bouchard	1-4	2-2	19-26	Backstrom/Mason	17,584
8	1/31	STL	L	02-05-01	1-4	16p	Berglund	1-4	3-5	25-25	Elliott/Bobrovsky	11,155
9	2/02	DET	W	03-05-01	4-2	21p,42,42,10s	Anisimov	1-3	5-5	28-34	Mason/Howard ´	17,612
10	2/05	LAK	L	03-06-01	2-4	24,16	Voynov	0-3	2-3	20-31	Quick/Mason	11,019
11	2/07	CGY	OTL	03-06-02	3-4	11,10p,22	Tanguay	1-4	3-4	29-30	Irving/Bobrovsky	10,484
12	2/10	EDM	L	03-07-02	1-3	18	Paajarvi	0-7	4-4	40-14	Dubnyk/Bobrovsky	14,364
13	2/11	SJS	W	04-07-02	6-2	17,21p,48,6,22p,10	Goloubef	2-4	2-3	36-27	Mason/Mason	10,837
14	2/15	at LAK	L	04-08-02	1-2	71	Richards	0-4	4-5	13-22	Bernier/Bobrovsky	18,118
15	2/16	at PHX	L	04-09-02	3-5	40,11,24	Hanzal	0-3	6-7	20-35	Smith/Mason	15,425
16	2/18	at ANA	L	04-10-02	2-3	22.16	Perry	0-3	1-3	27-29	Hiller/Bobrovsky	14,713
17	2/21	at DET	W	05-10-02	3-2	18p,15,22	Prospal	1-3	4-4	24-30	Bobrovsky/Howard	20,066
18	2/23	at STL	L	05-11-02	1-2	11s	Perron	0-4	2-2	20-23	Halak/Bobrovsky	19,457
19	2/24	at CHI	L	05-12-02	0-1	-	Shaw	0-5	3-3	28-27	Crawford/Mason	21,580
20	2/26	DAL	OTL	05-12-03	4-5	6.15.13.18	Eriksson	0-1	1-1	20-39	Bachman/Bobrovsky	11,523
21	3/01	at CHI	OTL	05-12-04	3-4	22,42,19	Seabrook	0-1	2-2	22-35	Emery/Mason	21,828
22	3/03	COL	OTW	06-12-04	2-1	22p,42p	Anisimov	2-5	2-2	34-19	Bobrovsky/Varlamov	13,778
23	3/05	EDM	SOW	07-12-04	4-3	24,22p,7	Anisimov	1-4	3-3	38-29	Bobrovsky/Dubnyk	14,952
24	3/07	VAN	OTS	08-12-04	2-1	18,11	Calvert	0-3	1-1	27-35	Bobrovsky/Schneider	13,632
25	3/09	DET	W	09-12-04	3-0	13,7p,71	Atkinson	1-6	3-3	24-30	Bobrovsky/Howard	17,957
26	3/10	at DET	SOW	10-12-04	3-2	16,18	Calvert	0-5	5-6	21-23	Bobrovsky/Howard	20,066
27	3/12	VAN	SOL	10-12-05	1-2	10	Raymond	0-2	2-2	27-38	Luongo/Bobrovsky	14,852
28	3/14	CHI	SOL	10-12-06	1-2	7p	Kane	1-2	1-1	30-40	Crawford/Bobrovsky	15,009
29	3/16	PHX	SOW	11-12-06	1-0	-	Anisimov	0-2	2-2	23-39	Bobrovsky/Smith	14,231
30	3/19	NSH	W	12-12-06	4-3	51,10,6p,16	Brassard	1-3	1-1	31-35	Bobrovsky/Rinne	13,364
31	3/22	CGY	W	13-12-06	5-1	40,71,71,42,9	Foligno	0-4	2-2	28-25	Bobrovsky/Kiprusoff	13,853
32	3/23	at NSH	L	13-13-06	2-5	18p,42	Legwand	1-3	0-2	23-24	Rinne/Bobrovsky	17,113
33	3/26	at VAN	SOL	13-13-07	0-1	-	Lapierre	0-2	3-3	17-34	Schneider/Bobrovsky	18,910
34	3/28	at EDM	Ĺ	13-14-07	4-6	13,11,42,13	Hemsky	0-2	2-2	30-25	Dubnyk/Bobrovsky	16,839
35	3/29	at CGY	W	14-14-07	6-4	10s,22,11,16,19,18	Johansen	0-1	3-4	25-33	Mason/Kiprusoff	19,289
36	3/31	ANA	OTW	15-14-07	2-1	16,10	Letestu	0-1	2-2	18-30	Bobrovsky/Hiller	13,185
37	4/04	at NSH	W	16-14-07	3-1	21p,10,11	Gaborik	1-2	2-2	38-39	Bobrovsky/Rinne	17,113
38	4/05	at STL	L	16-15-07	1-3	42	Backes	0-2	3-4	27-19	Allen/Bobrovsky	19,224
39	4/07	MIN	L	16-16-07	0-3	-	Suter	0-4	1-3	24-24	Backstrom/Bobrovsky	15,909
40	4/09	SJS	W	17-16-07	4-0	11,21,19,10	Calvert	0-2	1-1	30-30	Bobrovsky/Niemi	17,771
41	4/12	STL	W	18-16-07	4-1	13,42,19,10	Anisimov	0-1	5-5	19-32	Bobrovsky/Allen	17,007
42	4/13	at MIN	SOW	19-16-07	3-2	22,51	Letestu	0-2	3-4	22-41	Bobrovsky/Backstrom	19,187
43	4/15	at COL	OTW	20-16-07	4-3	55,14,18,71	Foligno	0-1	2-3	30-32	Bobrovsky/Giguere	13,694
44	4/17	at ANA	OTW	21-16-07	3-2	14,11,51	Tyutin	0-3	2-3	28-28	Bobrovsky/Fasth	15,074
45	4/18	at LAK	L	21-17-07	1-2	47	Clifford	0-2	1-2	21-23	Quick/Bobrovsky	18,118
46	4/21	at SJS	w	22-17-07	4-3	 55,22,55p,19	Johansen	1-2	1-2	22-35	Bobrovsky/Niemi	17,562
47	4/25	at DAL	W	23-17-07	3-1	13,55p,13p	Letestu	2-4	2-3	35-32	Bobrovsky/Lehtonen	16,918
48	4/27	NSH	W	24-17-07	3-1	17p,7,13	Johnson	1-2	0-0	47-20	Bobrovsky/Mason	19,002+
	1, 2,	11311	•••	_ 1 1, 0,	٥.	61.113	5571115011		0 0	1, 20	2021013119/11103011	. 2,002

⁺ Home Sellout

2011-12 FINAL STATS

General Manager: So	ott How	son H	ead Coad	: h: Scott A	Arniel / Todo	d Richards	Captain:	Rick Nash						
PLAYERS		POS	GP	TOI	G	Α	Р	+/-	PIM	PP	SH	GW	S	S %
Rick Nash		RW	82	19:05	30	29	59	-19	40	6	2	2	306	9.8
Vinny Prospal		LW	82	17:53	16	39	55	-11	36	3	0	0	165	9.7
Derick Brassard		C	74	16:20	14	27	41	-20	42	5	0	3	125	11.2
		LW	7 4 77		20	20	40	-20 -10	27	5	0	3	200	
R.J. Umberger	ι Δ			18:11										10.0
Jack Johnson	LA	D	61	22:30		16	24	-12	24	5	0	4	120	6.7
	CBJ		21	27:25	4	10	14	5	15	0	0	1	56	7.1
And to And to	TOT	_	82	23:46		26	38	-7	39	5	0	5	176	6.8
Nikita Nikitin	STL	D	7	12:21	0	0	0	-5	4	0	0	0	10	0.0
	CBJ		54	23:34		25	32	-5	14	3	0	3	93	7.5
	TOT	_	61	23:11	7	25	32	-10	18	3	0	3	103	6.8
James Wisniewski		D	48	24:47	6	21	27	-13	37	2	0	2	99	6.1
Antoine Vermette +		C	60	17:14	8	19	27	-17	12	2	1	3	106	7.5
Fedor Tyutin		D	66	24:08	5	21	26	-21	49	1	0	0	124	4.0
Jeff Carter		C	39	19:37	15	10	25	-11	14	8	0	1	130	11.5
Mark Letestu	PIT	C	11	12:50	0	1	1	-6	2	0	0	0	9	0.0
	CBJ		51	16:15	11	13	24	-3	6	4	0	0	105	10.5
	TOT		62	15:38	11	14	25	-9	8	4	0	0	114	9.6
Ryan Johansen *		C	67	12:44	9	12	21	-2	24	3	0	3	99	9.1
Derek Dorsett		RW	77	14:41	12	8	20	-11	235	2	1	1	137	8.8
Aaron Johnson		D	56	16:30	3	13	16	-12	26	1	0	0	63	4.8
Cam Atkinson *		RW	27	15:23	7	7	14	1	14	1	0	0	66	10.6
Derek MacKenzie		C	66	10:30	7	7	14	4	40	1	2	2	61	11.5
Grant Clitsome		D	51	17:01	4	10	14	-6	24	1	0	1	74	5.4
Samuel Pahlsson +		C	61	15:02	2	9	11	-6	22	0	1	0	63	3.2
David Savard *		D	31	16:34	2	8	10	0	16	1	0	0	34	5.9
Colton Gillies	MIN	Ċ	37	9:09	0	2	2	-5	10	0	Ō	0	24	0.0
	CBJ		38	10:59	2	4	6	-4	25	Ō	Ō	0	24	8.3
	TOT		75	10:05	2	6	8	-9	35	Ō	Ō	0	48	4.2
John Moore *		D	67	15:49	2	5	7	-23	8	Ō	Ō	0	64	3.1
Marc Methot		Ď	46	20:03	1	6	7	-11	24	Ō	Ō	0	42	2.4
Darryl Boyce	TOR	Ċ	17	10:03	1	1	2	-3	16	Ō	Ō	1	12	8.3
,,	CBJ	_	20	9:54	0	3	3	-5	19	Ō	Ō	0	13	0.0
	TOT		37	9:58	1	4	5	-8	35	Ō	Ō	1	25	4.0
Brett Lebda		D	30	16:28	1	3	4	-1	14	Ö	Ö	0	36	2.8
Jared Boll		RW	54	8:07	2	1	3	-8	126	Ö	Ö	Ö	35	5.7
Matt Calvert		LW	13	9:07	0	3	3	-5	16	Ö	Ö	Ö	4	0.0
Kris Russell +		D	12	17:34	2	1	3	-1	13	Õ	Ö	Õ	20	10.0
Ryan Russell *		LW	41	11:40	2	0	2	-7	2	Õ	Ö	Õ	39	5.1
Maksim Mayorov *		LW	10	10:39	1	1	2	-3	2	0	0	0	9	11.1
Tomas Kubalik *		RW	8	13:17	1	1	2	-3	6	0	0	0	8	12.5
Alexandre Giroux		LW	9	12:11	1	0	1	-2	8	0	0	0	18	5.6
Radek Martinek		D	7	19:26	1	0	i	-3	0	0	0	0	10	10.0
Cody Bass		Č	14	9:05	0	1	i	0	32	0	0	0	13	0.0
Dalton Prout *		D	5	11:47	0	0	0	1	0	0	0	0	2	0.0
Andrew Joudrey		Č	1	9:16	0	0	0	Ö	0	0	0	0	1	0.0
Kristian Huselius		LW	2	16:12	0	0	0	-2	2	0	0	0	2	0.0
Dane Byers *		LW	8	8:05	0	0	0	0	29	0	0	0	8	0.0
Cody Goloubef *		D	1	6:00	0	0	0	1	0	0	0	0	0	0.0
TOTALS		D	82	0.00	1 98	337	535	Ī	1,035	49	7	25	2,454	8.1
IOIALS			02		170	331	333		-	77		23		0.1
GOALTENDERS		GP	MIN	W	L 01		GA	SA	SV	GAA	SV%	Α	PTS	PIM
Steve Mason		46	2,534	16	26 3	1	143	1,355	1,212	3.39	.894	2	2	2
Curtis Sanford		36	1,983	10	18 4	1	86	971	885	2.60	.911	0	0	0
Allen York *		11	417	3	2 0	0	16	199	183	2.30	.920	0	0	0
Shawn Hunwick *		1	3	0	0 0	0	0	0	0	0.00	.000	0	0	0
TOTALS		82	4,937	29	46 7	2	245	2,525	2,280	2.98	.903	2	2	2

+Traded Player * Rookie

2011-12 SEASON NOTES

- · Completed their 11th season in the National Hockey League with a 29-46-7 record (65 pts.), finishing fifth in the Central Division, 15th in the Western Conference and 30th in the NHL.
- After going 13-32-6 over the first 51 games of the season, the club improved to 16-14-1 over the final 31 games.
- Todd Richards was named interim head coach after Scott Arniel was relieved of his duties on Jan. 9 and led the club to an 18-21-2 record, including a 14-0-0 mark when taking a lead into the third period.
- · Left wing Rick Nash tallied 30-29-59 in 82 games, leading the club in goals for the eighth-straight season and points for the fifth-straight season. He is one of only four players to record 30 goals in each of the past five seasons (Iginla, Kovalchuk, Ovechkin) and became the first Blue Jacket to play in 600 games with the club on Oct. 22
- Left wing R.J. Umberger registered 20-20-40 in 77 games to rank second on the club in goals and played the 500th game of his NHL career on Dec. 2 at Edmonton. He had his franchise record streak of 288-consecutive games played come to an end when he missed five games from Jan. 13-21 due to injury. The streak began on Oct.
- Right wing Derek Dorsett collected 12-8-20 and 235 penalty minutes in 77 games to become one of only three players since 1996 to lead the NHL in penalty minutes and score 10 or more goals.

RECORD BOOM

2011-12 RESULTS

1907 N.954	GM	DATE	OPPONENT	RESULT	RECORD	SCORE	CBJ GOAL SCORERS	GWG	PP	PK	SF-SA	W/L GOALIE	ATTN
1988													
1912 COL SOL COL SOL COL COL				L			•						
1915	3	10/10	VAN	L	00-03-00	2-3	13,22	Burrows	0-5	3-4	25-25	Schneider/Mason	9,187
10.18													
7 1 1021 a B B T L 0.0 66-01 3-5 1.6 p Datsyuk 1-4 2-5 3-4 3 Howard/Maxon 2.0.064 8 1 1027 a C T 0.0 67-01 3-4 3.10 A 3.10 A													
19/12 20 20 20 20 20 20 20													
9 10/25 DET W 01-07-01 4-1 18,19p-6,248													
10 19/27 at BUF L													
10 10 10 10 10 10 10 10													
133 TOR L 0.21 101 1.4 19													
14	12	10/30	ANA	W	02-09-01	3-1	61p,19,51	Johansen	1-3	3-3	21-20	Mason/Ellis	16,022
15 11/10													
16							•						
171 171													
18							•						
19													
11/21													
11/25 SUF W 06-13-03 5-1 1/6/p.3/18/6 Nach 1-5 3-3 34-29 Sanford.Frontomb 16/705	20		CGY	W	05-13-02	4-1		Vermette	1-3	1-2	30-28		
11/27													
24 11/29													
25													
26													
12/6													
12/8 NSH OTL 08-16-04 3-4 7.50,15 OTL 08-16-04 3-4 7.50,15 OTL 08-16-04 3-4 3-4 3-5 3-29 Rask/Sanford 13,852 12/13 LAK L 09-17-04 2-1 70,61x Nash 1-3 4-4 3-2 2-3-2 Mason/Luongo 15,808 3-2 Rask/Sanford 15,808													
12/10 BOS													
12/15										3-6		Rask/Sanford	
121/17				SOW	09-17-04		7p,61x	Nash			30-32	Mason/Luongo	15,808
12/18 at STI													
12/22 at NSH L 09-21-04 5-6 77/p19p/p.19p Ent													
12/26 at CH L 09-22-04 1-4 21 Stalberg 0-2 2-3 38-22 Crawford/Mason 21,645 36 12/27 CCV SOL 09-22-05 4-1 61,50,61,51 Vermette 0-2 3-3 32-37 Mason/Lehtonen 16,555 38 12/31 WSH L 10-23-05 2-4 4.26 Wideman 0-1 0-1 37-26 Vokoum/Mason 18,199+ 0-1 0				_									
12 12 12 12 13 12 13 13													
12/29													
18													
17			WSH	L	10-23-05	2-4		Wideman		0-1	37-26	Vokoun/Mason	
41 1/8					10-24-05		22	Thornton				Greiss/Sanford	
42 1/10 at CHI L 11-26-05 2-5 18,50 Salesagn 0-5 4-4 34-25 Crawford/Sanford 21,229 43 1/13 PHX W 12-26-05 4-3 33,012,516 Mardeau 0-2 4-5 26-33 Greis/Sanford 16,582 45 1/17 EDM W 13-27-05 4-2 19,16p,24,15p Mardeau 0-2 4-5 26-33 Greis/Sanford 16,582 46 1/19 NSH L 13-28-05 0-3 - Erit pull - 31-2 38-25 Rinfor/Mason 11,233 47 1/21 at DET 50 13-29-06 1-4 61 15-29-06 1-4 61 15-29-06 1-4 61 15-29-06 1-4 61 15-29-06 1-4 61 15-29-06 1-4 61 15-29-07 1-4 1-4 1-4 1-1 1-30-06 6-2 1-4 1-1 2-3 30-43 Niemi/Mason </td <td></td>													
113													
14							•						
1/17													
1/19													
47 1/21 at DET SOL 13-28-06 2-3 25,6p Filippula 1-3 3-4 19-31 Howard/Sanford 20,066 48 1/23 at NSH L 13-29-06 1-4 61 Fisher 0-2 3-5 26-29 Rinne/Mason 14-310 49 1/24 at TBL L 13-30-06 2-4 23.19 St. Louis 0-2 3-4 24-31 Garon/Sanford 16,859 50 1/31 at S.S L 13-31-06 0-2 1-3 0-2 3-3 3-4 3-3 3-4 Nimi/Mason 16,859 51 2/1 at LAK L 13-20-6 3-2 16,70-16 Brassard 1-4 4-5 21-33 Quick/Sanford 18,18 52 2/1 At MIN W 15-35-06 2-4 220,61p Robidas 2-3 3-3 28-35 Lebtonen/Sanford 18,958 55 2/11 At MIN W 16-34-06							-						
49	47	1/21	at DET	SOL	13-28-06	2-3	25,6p	Filppula	1-3	3-4	19-31	Howard/Sanford	20,066
Solution													
Standard							23,19						
52 2/3 at ANA OTW 14-32-06 3-2 16,7p,16 Brassard 1-4 4-5 21-35 Sanford/Hiller 13,388 53 2/7 MIN W 15-32-06 3-1 58,50p,7 Vermette 1-7 2-2 37-29 Sanford/Hiller 13,388 54 2/9 DAL L 15-33-06 2-4 22p,6fp Robidas 2-3 3-3 28-35 Lehtonen/Sanford 15,949 55 2/11 at MIN W 16-34-06 3-5 51p,510p Ryan 2-5 1-4 27-35 Hiller/Mason 14,935 56 2/12 ANA L 16-34-06 2-1 21p,15 Dorsett 1-4 1-1 33-32 Mason/Backstrom 14,958 57 2/14 STL W 17-34-06 2-1 21p,15 Dorsett 1-4 1-1 3-3 Mason/Backstrom 14,025 58 2/18 CHI L 18-36-07							15.0						
53 2/7 MIN W 15-32-06 3-1 \$8,50p,7 Vermette 1-7 2-2 37-29 Sanford/Backstrom 11,237 54 2/9 DAL L 15-33-06 2-4 22p,61p Robidas 2-3 3-3 28-35 Lehtonen/Sanford 15,943 55 2/11 ANA L 16-34-06 3-5 51p,550p Ryan 2-5 1-4 27-35 Hilller/Mason 14,033 57 2/14 STL W 17-34-06 2-1 21p,15 Dorsett 1-4 1-1 33-32 Mason/Halak 12,425 58 2/18 CHI L 17-33-06 1-6 16 16 Stablerg 0-1 2-2 34-28 Crawford/Mason 18,202 60 2/21 31S W 18-35-07 6-3 18,7p,61,7p,58p,7 Carter 3-7 3-4 35-41 Mason/Greiss 14,625 61 2/24 COL L 18-35-							•						
54 2/9 DAL L 15-33-06 2-4 22p,61p Robidas 2-3 3-3 28-35 Lehtonen/Sanford 15,948 55 2/11 at MIN W 16-33-06 3-1 18,18p,21 Umberger 1-4 1-1 19-35 Mason/Backstrom 18,958 56 2/12 ANA L 16-34-06 3-5 51p,5,50p Ryan 2-5 1-4 27-35 Hiller/Mason 14,033 57 2/14 STL W 17-34-06 2-1 21p,15 Dorsett 1-4 1-1 33-32 Mason/Halak 12,425 58 2/18 CHI L 17-35-07 2-3 16p.61 Stalberg 0-1 2-2 23-42 Mason/Halak 12,425 60 2/21 SJS W 18-35-07 2-3 16p,61 Stalberg 0-1 1-1 28-22 23-35 Lundqvist/Mason 18,602 61 2/24 COL L 18-35													
55 2/11 at MIN W 16-33-06 3-1 18,18p,21 Umberger 1-4 1-1 19-35 Mason/Backstrom 18,958 56 2/12 ANA L 16-34-06 3-5 51p,5,50p Ryan 2-5 1-4 27-35 Hiller/Mason 14,033 57 2/14 STL W 17-34-06 2-1 21p,15 Dorsett 1-4 1-1 33-32 Mason/Halak 12,425 58 2/18 CHI L 17-35-06 1-6 16 Stepan 1-4 2-2 34-28 Crawford/Mason 18,635-07 16-3 18,7p,61,7p,58p,7 Carter 3-7 3-4 35-41 Mason/Greiss 14,625 61 2/24 COL L 18-36-07 0-5 - Jones 0-4 1-1 28-25 Varlamov/Mason 16,925 61 2/24 COL L 18-38-07 2-5 61p,24s Zetterberg 1-5 5-6 30-25 Macon/Sanfo													
57 2/14 STL W 17-34-06 2-1 21p,15 Dorsett 1-4 1-1 33-32 Mason/Halak 12,425 58 2/18 CHI L 17-35-06 1-6 16 Stalberg 0-1 2-2 34-28 Crawford/Mason 18,663+ 59 2/19 at NYR OTL 17-35-07 2-3 16p,61 Stepan 1-4 2-2 23-35 Lundqvist/Mason 18,663+ 60 2/21 SJS W 18-35-07 6-3 18,7p,61,7p,58p,7 Carter 3-7 3-4 35-41 Mason/Greiss 14,625 61 2/24 COL L 18-36-07 0-5 - Jones 0-4 1-1 28-25 Varlamov/Mason 16,925 62 2/26 at PIT L 18-38-07 2-5 6ip,24s Zetterberg 1-5 5-6 30-25 MacDonald/Sanford 18,602 64 3/1 at COL W 19-38-07	55	2/11	at MIN	W	16-33-06	3-1		Umberger	1-4	1-1	19-35	Mason/Backstrom	18,958
58 2/18 CHI L 17-35-06 1-6 16 Stalberg 0-1 2-2 34-28 Crawford/Mason 18,663+ 59 2/19 at NYR OTL 17-35-07 2-3 16p,61 Stepan 1-4 2-2 23-35 Lundqvist/Mason 18,206 60 2/21 SJS W 18-35-07 6-3 18,7p,61,7p,58p,7 Carter 3-7 3-4 35-41 Mason/Greiss 14,625 61 2/24 COL L 18-36-07 0-5 - Jones 0-4 1-1 28-25 Varlamov/Mason 16,925 62 2/26 at PIT L 18-37-07 2-5 61p,24s Zetterberg 1-5 5-6 30-25 MacDonald/Sanford 14,333 64 3/1 at COL W 19-38-07 2-0 6p,51 Nikitin 1-2 2-2 28-33 Mason/Macon/Smith 13,733 at PHX W 20-38-07 5-2 61s,61,6,16,9													
59 2/19 at NYR OTL 17-35-07 2-3 16p,61 Stepan 1-4 2-2 23-35 Lundqvist/Mason 18,206 60 2/21 SJS W 18-35-07 6-3 18,7p,61,7p,58p,7 Carter 3-7 3-4 35-41 Mason/Greiss 14,625 61 2/24 COL L 18-36-07 0-5 - Jones 0-4 1-1 28-25 Varlamov/Mason 16,925 62 2/26 at PIT L 18-37-07 2-4 61p,24s Zetterberg 1-5 5-6 30-25 MacDonald/Sanford 18,303 64 3/1 at COL W 19-38-07 2-5 61p,24s Zetterberg 1-5 5-6 30-25 MacDonald/Sanford 14,333 65 3/3 at PHX W 20-38-07 5-2 61p,616,616,9 Nikitin 0-4 3-4 26-32 Mason/Yarlamov 13,579 67 3/8 LAK W													
60													
61													
62 2/26 at PIT L 18-37-07 2-4 61s,22 Letang 0-2 3-5 24-40 Thiessen/Sanford 18,602 63 2/28 DET L 18-38-07 2-5 61p,24s Zetterberg 1-5 5-6 30-25 MacDonald/Sanford 14,333 65 3/3 at PHX W 20-38-07 5-2 61s,61,616,9 Nikitin 0-4 3-4 26-32 Mason/Smith 13,579 66 3/6 PHX W 21-38-07 3-2 18,724 MacKenzie 0-3 5-5 32-40 Mason/LaBarbera 10,915 67 3/8 LAK W 22-38-07 3-1 17,7,17 J. Johnson 0-5 1-1 36-30 Mason/Bernier 14,306 68 3/10 at STL L 22-39-07 1-4 13 Stewart 0-4 4-6 22-29 Elliott/Sanford 19,150 69 3/11 STL L 22-34-07							10,7p,01,7p,30p,7						
Company							61s.22						
65 3/3 at PHX W 20-38-07 5-2 61s,61,616,9 Nikitin 0-4 3-4 26-32 Mason/Smith 13,579 66 3/6 PHX W 21-38-07 3-2 18,7,24 MacKenzie 0-3 5-5 32-40 Mason/LaBarbera 10,915 67 3/8 LAK W 22-38-07 3-1 17,7,17 J. Johnson 0-5 1-1 36-30 Mason/Bernier 14,306 68 3/10 at STL L 22-39-07 1-4 13 Stewart 0-4 4-6 22-29 Elliott/Sanford 19,150 69 3/11 STL L 22-40-07 1-2 17 Perron 0-8 4-4 34-26 Halak/Sanford 14,969 70 3/14 at EDM L 22-41-07 0-3 - Nugent-Hopkins 0-4 3-4 22-27 Dubnyk/Sanford 16,839 71 3/17 at VAN L 22-42-07 3-4 22,7,21 D. Sedin 0-2 1-3 36-38 Schneider/Mason 18,890 72 3/18 at CGY SOW 23-42-07 2-1 6,13x Atkinson 0-2 4-4 18-31 Mason/Kiprusoff 19,289 73 3/20 CHI L 23-43-07 1-5 61 Sharp 0-2 0-2 25-27 Crawford/Mason 15,311 74 3/23 CAR W 24-43-07 5-1 22,18p,18,18,17 Umberger 1-3 5-5 26-40 Mason/Ward 15,085 75 3/26 at DET L 24-44-07 3-6 17,61,16p Eager 1-6 3-4 32-38 Dubnyk/Mason 12,295 76 3/26 at DET W 25-45-07 4-2 22,15,16,18 Brassard 0-3 2-4 31-31 York/Conklin 12,432 78 3/30 FLA W 26-45-07 4-1 18,6p,6,18 Nikitin 1-5 3-3 29-31 York/Theodore 17,994 80 4/3 at PHX L 27-46-07 0-2 - Gordon 0-7 1-1 54-22 Smith/York 13,263 81 4/5 at COL W 28-46-07 5-2 13,61,61p,13,13 Nash 1-3 2-3 28-37 Mason/Varlamov 15,610													
66 3/6 PHX W 21-38-07 3-2 18,7,24 MacKenzie 0-3 5-5 32-40 Mason/LaBarbera 10,915 67 3/8 LAK W 22-38-07 3-1 17,7,17 J. Johnson 0-5 1-1 36-30 Mason/Bernier 14,306 68 3/10 at STL L 22-39-07 1-4 13 Stewart 0-4 4-6 22-29 Elliott/Sanford 19,150 69 3/11 STL L 22-40-07 1-2 17 Perron 0-8 4-4 34-26 Halak/Sanford 14,969 70 3/14 at EDM L 22-41-07 0-3 - Nugent-Hopkins 0-4 3-4 22-27 Dubnyk/Sanford 16,839 71 3/17 at VAN L 22-42-07 3-4 22,7,21 D. Sedin 0-2 1-3 36-38 Schneider/Mason 18,890 72 3/18 at CGY SOW 23-42-07 2-1 6,13x Atkinson 0-2 4-4 18-31 Mason/Kiprusoff 19,289 73 3/20 CHI L 23-43-07 1-5 61 Sharp 0-2 0-2 25-27 Crawford/Mason 15,311 74 3/23 CAR W 24-43-07 5-1 22,18p,18,18,17 Umberger 1-3 5-5 26-40 Mason/Ward 15,085 75 3/25 EDM L 24-44-07 3-6 17,61,16p Eager 1-6 3-4 32-38 Dubnyk/Mason 12,295 76 3/26 at DET L 24-45-07 2-7 17,61 Holmstrom 0-4 4-6 26-39 Conklin/Mason 20,066 77 3/28 DET W 25-45-07 4-2 22,15,16,18 Brassard 0-3 2-4 31-31 York/Conklin 12,432 78 3/31 at STL W 27-45-07 5-2 2,15,16,18 Brassard 0-3 2-4 31-31 York/Conklin 12,432 79 3/31 at STL W 27-45-07 5-2 13,61,61p,13,13 Nash 1-3 2-3 28-37 Mason/Varlamov 15,610	64	3/1	at COL	W	19-38-07	2-0	6p,51	Nikitin	1-2	2-2	28-33	Mason/Varlamov	13,236
67 3/8 LAK W 22-38-07 3-1 17,7,17 J. Johnson 0-5 1-1 36-30 Mason/Bernier 14,306 68 3/10 at STL L 22-39-07 1-4 13 Stewart 0-4 4-6 22-29 Elliott/Sanford 19,150 69 3/11 STL L 22-40-07 1-2 17 Perron 0-8 4-4 34-26 Halak/Sanford 14,969 70 3/14 at EDM L 22-41-07 0-3 - Nugent-Hopkins 0-4 3-4 22-27 Dubnyk/Sanford 16,839 71 3/17 at VAN L 22-42-07 3-4 22,7,21 D. Sedin 0-2 1-3 36-38 Schneider/Mason 18,890 72 3/18 at CGY SOW 23-42-07 2-1 6,13x Atkinson 0-2 4-4 18-31 Mason/Kiprusoff 19,289 73 3/20 CHI L 23-43-07 1-5 61 Sharp 0-2 0-2 25-27 Crawford/Mason 15,311 74 3/23 CAR W 24-43-07 5-1 22,18p,18,18,17 Umberger 1-3 5-5 26-40 Mason/Ward 15,085 75 3/25 EDM L 24-44-07 3-6 17,61,16p Eager 1-6 3-4 32-38 Dubnyk/Mason 12,295 76 3/26 at DET L 24-45-07 2-7 17,61 Holmstrom 0-4 4-6 26-39 Conklin/Mason 20,066 77 3/28 DET W 25-45-07 4-2 22,15,16,18 Brassard 0-3 2-4 31-31 York/Conklin 12,432 78 3/30 FLA W 26-45-07 4-1 18,6p,6,18 Nikitin 1-5 3-3 29-31 York/Theodore 17,994 80 4/3 at PHX L 27-46-07 0-2 - Gordon 0-7 1-1 54-22 Smith/York 13,263 81 4/5 at COL W 28-46-07 5-2 13,61,61p,13,13 Nash 1-3 2-3 28-37 Mason/Varlamov 15,610													
68 3/10 at STL L 22-39-07 1-4 13 Stewart 0-4 4-6 22-29 Elliott/Sanford 19,150 69 3/11 STL L 22-40-07 1-2 17 Perron 0-8 4-4 34-26 Halak/Sanford 14,969 70 3/14 at EDM L 22-41-07 0-3 - Nugent-Hopkins 0-4 3-4 22-27 Dubnyk/Sanford 16,839 71 3/17 at VAN L 22-42-07 3-4 22,721 D. Sedin 0-2 1-3 36-38 Schneider/Mason 18,890 72 3/18 at CGY SOW 23-42-07 2-1 6,13x Atkinson 0-2 4-4 18-31 Mason/Kiprusoff 19,289 73 3/20 CHI L 23-43-07 1-5 61 Sharp 0-2 0-2 25-27 Crawford/Mason 15,311 74 3/23 CAR W 24-43-07 5-1 22,18p,18,18,17 Umberger 1-3 5-5 26-40 Mason/Ward 15,085 75 3/25 EDM L 24-44-07 3-6 17,61,16p Eager 1-6 3-4 32-38 Dubnyk/Mason 12,295 76 3/26 at DET L 24-45-07 2-7 17,61 Holmstrom 0-4 4-6 26-39 Conklin/Mason 20,066 77 3/28 DET W 25-45-07 4-2 22,15,16,18 Brassard 0-3 2-4 31-31 York/Conklin 12,432 78 3/31 at STL W 26-45-07 4-1 18,6p,6,18 Nikitin 1-5 3-3 29-31 York/Theodore 17,994 80 4/3 at PHX L 27-46-07 0-2 - Gordon 0-7 1-1 54-22 Smith/York 13,263 81 4/5 at COL W 28-46-07 5-2 13,61,6p,13,13 Nash 1-3 2-3 28-37 Mason/Varlamov 15,610													
69 3/11 STL L 22-40-07 1-2 17 Perron 0-8 4-4 34-26 Halak/Sanford 14,969 70 3/14 at EDM L 22-41-07 0-3 - Nugent-Hopkins 0-4 3-4 22-27 Dubnyk/Sanford 16,839 71 3/17 at VAN L 22-42-07 3-4 22,721 D. Sedin 0-2 1-3 36-38 Schneider/Mason 18,890 72 3/18 at CGY SOW 23-42-07 2-1 6,13x Atkinson 0-2 4-4 18-31 Mason/Kiprusoff 19,289 73 3/20 CHI L 23-43-07 1-5 61 Sharp 0-2 0-2 25-27 Crawford/Mason 15,311 74 3/23 CAR W 24-43-07 5-1 22,18p,18,18,17 Umberger 1-3 5-5 26-40 Mason/Ward 15,085 75 3/25 EDM L 24-44-07 3-6 17,61,16p Eager 1-6 3-4 32-38 Dubnyk/Mason 12,295 76 3/26 at DET L 24-45-07 2-7 17,61 Holmstrom 0-4 4-6 26-39 Conklin/Mason 20,066 77 3/28 DET W 25-45-07 4-2 22,15,16,18 Brassard 0-3 2-4 31-31 York/Conklin 12,432 78 3/30 FLA W 26-45-07 4-1 18,6p,6,18 Nikitin 1-5 3-3 29-31 York/Theodore 17,994 79 3/31 at STL W 27-45-07 5-2 40,18,18p,15p,22 Umberger 2-8 5-5 33-36 York/Halak 19,150 80 4/3 at PHX L 27-46-07 0-2 - Gordon 0-7 1-1 54-22 Smith/York 13,263 81 4/5 at COL W 28-46-07 5-2 13,61,61p,13,13 Nash 1-3 2-3 28-37 Mason/Varlamov 15,610													
70 3/14 at EDM L 22-41-07 0-3 - Nugent-Hopkins 0-4 3-4 22-27 Dubnyk/Sanford 16,839 71 3/17 at VAN L 22-42-07 3-4 22,7,21 D. Sedin 0-2 1-3 36-38 Schneider/Mason 18,890 72 3/18 at CGY SOW 23-42-07 2-1 6,13x Atkinson 0-2 4-4 18-31 Mason/Kiprusoff 19,289 73 3/20 CHI L 23-43-07 1-5 61 Sharp 0-2 0-2 25-27 Crawford/Mason 15,311 74 3/23 CAR W 24-43-07 5-1 22,18p,18,18,17 Umberger 1-3 5-5 26-40 Mason/Ward 15,085 75 3/25 EDM L 24-44-07 3-6 17,61,16p Eager 1-6 3-4 32-38 Dubnyk/Mason 12,295 76 3/26 at DET L 24-45-07 2-7 17,61 Holmstrom 0-4 4-6 26-39 Conklin/Mason 20,066 77 3/28 DET W 25-45-07 4-2 22,15,16,18 Brassard 0-3 2-4 31-31 York/Conklin 12,432 78 3/30 FLA W 26-45-07 4-1 18,6p,6,18 Nikitin 1-5 3-3 29-31 York/Theodore 17,994 79 3/31 at STL W 27-45-07 5-2 40,18,18p,15p,22 Umberger 2-8 5-5 33-36 York/Halak 19,150 80 4/3 at PHX L 27-46-07 0-2 - Gordon 0-7 1-1 54-22 Smith/York 13,263 81 4/5 at COL W 28-46-07 5-2 13,61,6p,13,13 Nash 1-3 2-3 28-37 Mason/Varlamov 15,610													
71 3/17 at VAN L 22-42-07 3-4 22,7,21 D. Sedin 0-2 1-3 36-38 Schneider/Mason 18,890 72 3/18 at CGY SOW 23-42-07 2-1 6,13x Atkinson 0-2 4-4 18-31 Mason/Kiprusoff 19,289 73 3/20 CHI L 23-43-07 1-5 61 Sharp 0-2 0-2 25-27 Crawford/Mason 15,311 74 3/23 CAR W 24-43-07 5-1 22,18p,18,18,17 Umberger 1-3 5-5 26-40 Mason/Ward 15,085 75 3/25 EDM L 24-44-07 3-6 17,61,16p Eager 1-6 3-4 32-38 Dubnyk/Mason 12,295 76 3/26 at DET L 24-45-07 2-7 17,61 Holmstrom 0-4 4-6 26-39 Conklin/Mason 20,066 77 3/28 DET W 25-45-07													
72 3/18 at CGY SOW 23-42-07 2-1 6,13x Atkinson 0-2 4-4 18-31 Mason/Kiprusoff 19,289 73 3/20 CHI L 23-43-07 1-5 61 Sharp 0-2 0-2 25-27 Crawford/Mason 15,311 74 3/23 CAR W 24-43-07 5-1 22,18p,18,18,17 Umberger 1-3 5-5 26-40 Mason/Ward 15,085 75 3/25 EDM L 24-44-07 3-6 17,61,16p Eager 1-6 3-4 32-38 Dubnyk/Mason 12,295 76 3/26 at DET L 24-44-07 2-7 17,61 Holmstrom 0-4 4-6 26-39 Conklin/Mason 20,066 77 3/28 DET W 25-45-07 4-2 22,15,16,18 Brassard 0-3 2-4 31-31 York/Conklin 12,432 78 3/30 FLA W 26-45-07							22.7.21						
73 3/20 CHI L 23-43-07 1-5 61 Sharp 0-2 0-2 25-27 Crawford/Mason 15,311 74 3/23 CAR W 24-43-07 5-1 22,18p,18,18,17 Umberger 1-3 5-5 26-40 Mason/Ward 15,085 75 3/25 EDM L 24-44-07 3-6 17,61,16p Eager 1-6 3-4 32-38 Dubnyk/Mason 12,295 76 3/26 at DET L 24-45-07 2-7 17,61 Holmstrom 0-4 4-6 26-39 Conklin/Mason 20,066 77 3/28 DET W 25-45-07 4-2 22,15,16,18 Brassard 0-3 2-4 31-31 York/Conklin 12,432 78 3/30 FLA W 26-45-07 4-1 18,6p,6,18 Nikitin 1-5 3-3 29-31 York/Theodore 17,994 79 3/31 at STL W 27-45-07 5-2 40,18,18p,15p,22 Umberger 2-8 5-5 33-36 York/Halak 19,150 80 4/3 at PHX L 27-46-07 0-2 - Gordon 0-7 1-1 54-22 Smith/York 13,263 81 4/5 at COL W 28-46-07 5-2 13,61,61p,13,13 Nash 1-3 2-3 28-37 Mason/Varlamov 15,610													
75 3/25 EDM L 24-44-07 3-6 17,61,16p Eager 1-6 3-4 32-38 Dubnyk/Mason 12,295 76 3/26 at DET L 24-45-07 2-7 17,61 Holmstrom 0-4 4-6 26-39 Conklin/Mason 20,066 77 3/28 DET W 25-45-07 4-2 22,15,16,18 Brassard 0-3 2-4 31-31 York/Conklin 12,432 78 3/30 FLA W 26-45-07 4-1 18,6p,6,18 Nikitin 1-5 3-3 29-31 York/Theodore 17,994 79 3/31 at STL W 27-45-07 5-2 40,18,18p,15p,22 Umberger 2-8 5-5 33-36 York/Halak 19,150 80 4/3 at PHX L 27-46-07 0-2 - Gordon 0-7 1-1 54-22 Smith/York 13,263 81 4/5 at COL W 28-46-07 5-2 13,61,61p,13,13 Nash 1-3 2-3 28-37 Mason/Varlamov 15,610	73	3/20	CHI	L	23-43-07	1-5	61		0-2		25-27	Crawford/Mason	15,311
76 3/26 at DET L 24-45-07 2-7 17,61 Holmstrom 0-4 4-6 26-39 Conklin/Mason 20,066 77 3/28 DET W 25-45-07 4-2 22,15,16,18 Brassard 0-3 2-4 31-31 York/Conklin 12,432 78 3/30 FLA W 26-45-07 4-1 18,6p,6,18 Nikitin 1-5 3-3 29-31 York/Theodore 17,994 79 3/31 at STL W 27-45-07 5-2 40,18,18p,15p,22 Umberger 2-8 5-5 33-36 York/Halak 19,150 80 4/3 at PHX L 27-46-07 0-2 - Gordon 0-7 1-1 54-22 Smith/York 13,263 81 4/5 at COL W 28-46-07 5-2 13,61,61p,13,13 Nash 1-3 2-3 28-37 Mason/Varlamov 15,610													
77 3/28 DET W 25-45-07 4-2 22,15,16,18 Brassard 0-3 2-4 31-31 York/Conklin 12,432 78 3/30 FLA W 26-45-07 4-1 18,6p,6,18 Nikitin 1-5 3-3 29-31 York/Theodore 17,994 79 3/31 at STL W 27-45-07 5-2 40,18,18p,15p,22 Umberger 2-8 5-5 33-36 York/Halak 19,150 80 4/3 at PHX L 27-46-07 0-2 - Gordon 0-7 1-1 54-22 Smith/York 13,263 81 4/5 at COL W 28-46-07 5-2 13,61,61p,13,13 Nash 1-3 2-3 28-37 Mason/Varlamov 15,610													
78 3/30 FLA W 26-45-07 4-1 18,6p,6,18 Nikitin 1-5 3-3 29-31 York/Theodore 17,994 79 3/31 at STL W 27-45-07 5-2 40,18,18p,15p,22 Umberger 2-8 5-5 33-36 York/Halak 19,150 80 4/3 at PHX L 27-46-07 0-2 - Gordon 0-7 1-1 54-22 Smith/York 13,263 81 4/5 at COL W 28-46-07 5-2 13,61,61p,13,13 Nash 1-3 2-3 28-37 Mason/Varlamov 15,610							•						
79 3/31 at STL W 27-45-07 5-2 40,18,18p,15p,22 Umberger 2-8 5-5 33-36 York/Halak 19,150 80 4/3 at PHX L 27-46-07 0-2 - Gordon 0-7 1-1 54-22 Smith/York 13,263 81 4/5 at COL W 28-46-07 5-2 13,61,61p,13,13 Nash 1-3 2-3 28-37 Mason/Varlamov 15,610													
80 4/3 at PHX L 27-46-07 0-2 - Gordon 0-7 1-1 54-22 Smith/York 13,263 81 4/5 at COL W 28-46-07 5-2 13,61,61p,13,13 Nash 1-3 2-3 28-37 Mason/Varlamov 15,610													
81 4/5 at COL W 28-46-07 5-2 13,61,61p,13,13 Nash 1-3 2-3 28-37 Mason/Varlamov 15,610							-						
82 4/7 NYI W 29-46-07 7-3 61,13,18,21p,13p,7,22 Wisniewski 2-3 2-2 37-38 Mason/Montoya 17,652	81	4/5	at COL	W	28-46-07	5-2		Nash	1-3	2-3	28-37	Mason/Varlamov	15,610
	82	4/7	NYI	W	29-46-07	7-3	61,13,18,21p,13p,7,22	Wisniewski	2-3	2-2	37-38	Mason/Montoya	17,652

2010-II FINAL STATS

General Manager: S	cott How	son H	ead Coad	h: Scott A	Arniel	Capta	in: Rick N	ash							
PLAYERS	POS		GP	TOI		G	Α	Р	+/-	PIM	PP	SH	GW	S	S %
Rick Nash	LW		75	18:55		32	34	66	2	34	6	0	7	305	10.5
R.J. Umberger	LW		82	19:12		25	32	57	3	38	8	3	3	220	11.4
Antoine Vermette	C		82	18:48		19	28	47	0	60	3	1	3	183	10.4
Derick Brassard	C		74	17:01		17	30	47	-11	55	6	0	3	183	9.3
Jakub Voracek	RW		80	16:58		14	32	46	-3	26	2	0	2	183	7.7
Fedor Tyutin	D		80	22:41		7	20	27	-12	32	1	0	0	128	5.5
Kristian Huselius	LW		39	16:22		14	9	23	-17	10	6	0	1	94	14.9
Derek MacKenzie	C		63	10:50		9	14	23	14	22	0	1	1	76	11.8
Kris Russell	D		73	17:31		5	18	23	-9	37	1	0	0	88	5.7
Matt Calvert *	LW		42	11:05		11	9	20	3	12	3	0	1	50	22.0
Samuel Pahlsson	C		82	15:20		7	13	20	-13	30	0	1	1	108	6.5
Jan Hejda	D		77	21:07		5	15	20	-6	28	0	0	0	79	6.3
Grant Clitsome *	D		31	21:16		4	15	19	2	16	2	0	0	50	8.0
Anton Stralman	D		51	19:44		1	17	18	-11	22	1	0	1	80	1.3
Derek Dorsett	RW		76	13:12		4	13	17	-15	184	0	0	0	112	3.6
Chris Clark	RW		53	14:38		5	10	15	-3	38	2	0	0	83	6.0
Marc Methot	D		74	19:53		0	15	15	2	58	0	0	0	58	0.0
Jared Boll	RW		73	7:40		7	5	12	-2	182	0	0	2	66	10.6
Kyle Wilson *	C		32	10:38		4	7	11	-3	12	0	0	0	38	10.5
Rostislav Klesla +	D		45	19:18		3	7	10	10	26	0	0	0	45	6.7
Andrew Murray	C		29	11:22		4	4	8	2	4	0	0	1	48	8.3
Scottie Upshall	RW	PHX	61	13:26		16	11	27	5	42	2	0	2	144	11.1
		CBJ	21	15:45		6	1	7	-12	10	0	0	0	47	12.8
		TOT	82	14:02		22	12	34	-7	52	2	0	2	191	11.5
Nikita Filatov	LW		23	12:19		0	7	7	3	8	0	0	0	31	0.0
Mike Commodore	D		20	18:33		2	4	6	-8	44	0	0	2	32	6.3
Ethan Moreau	LW		37	12:28		1	5	6	-9	24	0	0	1	56	1.8
Sami Lepisto	D	PHX	51	16:38		4	7	11	7	37	0	0	0	31	12.9
		CBJ	19	20:01		0	5	5	3	18	0	0	0	25	0.0
		TOT	70	17:33		4	12	16	10	55	0	0	0	56	7.1
Tom Sestito *+	LW		9	9:31		2	2	4	-4	40	1	0	0	7	28.6
Tomas Kubalik *	RW		4	14:45		0	2	2	-3	0	0	0	0	5	0.0
Maksim Mayorov *	LW		5	8:42		1	0	1	0	0	0	0	0	3	33.3
Craig Rivet	D	BUF	23	13:02		1	2	3	-5	12	0	0	0	20	5.0
		CBJ	14	17:21		1	0	1	-7	23	0	0	0	13	7.7
	TOT		37	14:40		2	2	4	-12	35	0	0	0	33	6.1
Nick Holden *	D		5	17:11		0	0	0	0	0	0	0	0	6	0.0
Mike Blunden	RW		1	10:31		0	0	0	-1	0	0	0	0	2	0.0
Nate Guenin +	D		3	14:47		0	0	0	-3	2	0	0	0	2	0.0
John Moore *	D		2	11:28		0	0	0	0	0	0	0	0	0	0.0
TOTALS			82			210	373	583		1,127	42	6	29	2,506	11.9
GOALTENDERS		GP	MIN	W	L	ОТ	SO	GA	SA	sv	GAA	SV%	Α	PTS	PIM
Steve Mason		54	3,027	24	21	7	3	153	1,541	1,388	3.03	.901	1	1	2
Mathieu Garon		36	1,938	10	14	6	3	88	887	799	2.72	.901	1	1	2
David LeNeveu		1	20	0	0	0	0	2	12	10	6.00	.833	0	0	0
TOTALS		82	4,985	34	35	13	6	243	2,440	2,197	2.92	.900	2	2	4

+Traded Player * Rookie

2010-11 SEASON NOTES

- Completed 10th NHL season with a 34-35-13 record (81 pts.), finishing fifth in the Central Division, 13th in the Western Conference and 24th in the NHL.
- Opened the season playing two games against the San Jose Sharks at Ericsson Globe Arena in Stockholm, Sweden as a part of NHL Premiere.
- · Columbus had the best start in franchise history, posting a 14-6-0 mark in the first 20 games (previous best was a 12-6-2 record in 2009-10).
- The 14-8-0 record in October and November marked the highest winning percentage (.636) for the first two months of the season in club history (previous best was 13-9-4, .591 winning percentage in 2009-10)
- Left wing Rick Nash collected 32-34-66 in 75 games to lead the club in goals for the seventh-straight season and points for the fourth-straight season. He ranked sixth in the NHL in shots, 12th-T in game-winning goals and 14th-T in goals. He was selected to play in his fifth-consecutive All-Star Game and recorded a goal and an assist for Team Staal in an 11-10 loss.
- · Left wing R.J. Umberger, center Samuel Pahlsson and center Antoine Vermette were the only Blue Jackets to play in all 82 games. Umberger set career highs in points, while setting franchise records with assists in eight-straight games from Nov. 10-26 (8a) and points in 10-straight games from Nov. 10-Dec. 1 (3g, 10a).
- Left wing Matt Calvert became the second Blue Jackets rookie to register a hat trick with three goals on Feb. 25 vs. Phoenix.

KELUKU BUU

2010-11 RESULTS

GM	DATE	OPPONENT	RESULT	RECORD	SCORE	CBJ GOAL SCORERS	GWG	PP	PK	SF-SA	W/L GOALIE	ATTN
1	10/8	SJS	L	00-01-00	2-3	20p,18	Couture	1-7	4-6	32-28	Niemi/Mason	11,324
2	10/9	at SJS	OTW	01-01-00	3-2	61,20p,19	Moreau	1-4	6-8	25-35	Mason/Nittymaki	9,537
3 4	10/15	CHI at MIN	L W	01-02-00	2-5 3-2	18s,20	Sharp	0-4 0-4	2-2 4-5	32-40 25-23	Turco/Mason	18,305+
5	10/16 10/20	ANA	W	02-02-00 03-02-00	3-2 3-1	15,24,18s 24,61,61	Umberger Nash	0-4	4-5 5-5	23-23 22-32	Garon/Backstrom Mason/Hiller	17,336 9,802
6	10/22	CGY	Ë	03-03-00	2-6	15,35	Bourque	0-4	6-6	22-23	Karlsson/Mason	10,784
7	10/23	at CHI	W	04-03-00	3-2	16,18p,50	Vermette	1-4	2-3	40-32	Mason/Crawford	21,265
8 9	10/25	PHI EDM	W SOW	05-03-00 06-03-00	2-1	25,16p	Brassard	1-4 0-7	2-2 4-5	25-29 41-27	Garon/Boucher	11,727 9,128
10	10/28 10/30	at COL	L	06-03-00	3-2 1-5	26,25,61x 16p	Nash Stewart	1-3	4-5 5-6	34-31	Mason/Dubnyk Budaj/Mason	9,128 13,017
11	11/2	MTL	w	07-04-00	3-0	61,16p,25	Nash	1-3	3-3	24-29	Garon/Price	10,466
12	11/4	at ATL	W	08-04-00	3-0	16,93,18	Brassard	0-1	2-2	42-25	Garon/Pavelec	8,461
13	11/6	MIN	L	08-05-00	2-3	61,25	Clutterbuck	0-4 0-4	2-4	37-24	Theodore/Garon	13,457
14 15	11/10 11/12	STL COL	W L	09-05-00 09-06-00	8-1 1-5	93,40,61,93,71,18,71,50 50	Boll Mauldin	0-4	3-3 2-2	35-30 29-29	Mason/Halak Budaj/Mason	10,265 13,594
16	11/17	at LAK	w	10-06-00	5-3	17,97,40,61,61	Nash	0-4	2-3	26-36	Mason/Quick	18,118
17	11/19	at ANA	W	11-06-00	4-3	61,71p,93,22	Commodore	1-3	3-4	29-50	Mason/Hiller	13,667
18	11/20	at SJS	W	12-06-00	3-0	61p,61,61	Nash	1-4	5-5	27-35	Garon/Nittymaki	17,562
19 20	11/22 11/24	NSH at NYI	W OTW	13-06-00 14-06-00	2-0 4-3	22,61 50p,71,18,93	Commodore Voracek	0-5 1-4	4-4 2-2	30-27 38-24	Mason/Rinne Garon/DiPietro	10,095 8,652
21	11/24	DET	L	14-07-00	1-2	50p,71,10,95	Filppula	0-5	2-3	35-32	Howard/Mason	18,391+
22	11/28	at DET	L	14-08-00	2-4	16,18p	Filppula	1-7	5-5	29-42	Howard/Mason	18,860
23	12/1	NSH	SOL	14-08-01	3-4	50,10,50	Sullivan	0-4	5-5	31-29	Rinne/Mason	9,892
24	12/3	at BUF	L L	14-09-01	0-5 2-7	- 26 71m	Hecht	0-6 1-5	3-6 1-4	19-37	Miller/Garon	18,529
25 26	12/4 12/6	PIT DAL	SOW	14-10-01 15-10-01	2-7 3-2	26,71p 10,61p,25x	Martin Wilson	1-3 1-3	1-4 4-4	23-35 29-18	Fleury/Mason Garon/Lehtonen	19,143+ 10,932
27	12/9	at STL	L	15-11-01	1-4	35	McClement	0-8	0-3	28-24	Halak/Garon	19,150
28	12/11	NYR	W	16-11-01	3-1	50p,61,61	Nash	1-2	4-5	23-33	Mason/Lundqvist	15,780
29	12/13	at CGY	OTL	16-11-02	2-3	50s,61p	lginla	1-1	3-3	24-25	Kiprusoff/Garon	19,289
30 31	12/15 12/16	at VAN at EDM	OTL L	16-11-03 16-12-03	2-3 3-6	16,23p 20,20p,20	Kesler Eberle	1-3 1-3	4-5 3-4	30-30 40-36	Luongo/Garon Khabibulin/Mason	18,860 16,839
32	12/18	DAL	Ĺ	16-13-03	1-2	51	Richards	0-5	5- 4 5-6	36-23	Lehtonen/Garon	13,973
33	12/21	CGY	w	17-13-03	3-1	93,40,97	Boll	0-3	3-4	37-30	Garon/Karlsson	12,443
34	12/23	VAN	L	17-14-03	3-7	18,18,23	D. Sedin	0-1	4-5	27-30	Schneider/Garon	12,159
35	12/26	at CHI	L	17-15-03	1-4	16p	Sharp	1-4	3-5	27-25	Turco/Garon	21,492
36 37	12/27 12/30	MIN at TOR	SOW W	18-15-03 19-15-03	4-3 3-2	16,51,17,25x 20,20,18p	Wilson Umberger	0-0 1-2	7-7 0-1	22-40 32-22	Mason/Theodore Mason/Gustavsson	14,454 19,148
38	12/31	OTT	OTW	20-15-03	4-3	18,26,61,93	Voracek	0-4	3-3	23-38	Mason/Elliott	17,652
39	1/2	at NSH	L	20-16-03	1-4	18	Spaling	0-3	2-3	20-26	Rinne/Mason	14,593
40	1/4	at PHX	L	20-17-03	2-4	18,93p	Doan	1-2	4-4	28-33	Bryzgalov/Garon	8,222
41 42	1/7 1/8	at ANA at LAK	L L	20-18-03 20-19-03	0-6 4-6	- 11,61,51,61	Selanne Smyth	0-3 0-3	1-4 2-4	27-29 34-36	Hiller/Mason Quick/Garon	12,815 18,118
43	1/11	PHX	Ĺ	20-19-03	3-4	40,97,20p	Morris	1-5	4-4	40-28	Bryzgalov/Garon	11,109
44	1/14	DET	sow	21-20-03	3-2	93,14p,50x	Vermette	1-5	3-3	32-28	Mason/MacDonald	18,684+
45	1/15	at DET	OTL	21-20-04	5-6	16,14,11,18p,61	Franzen	1-2	1-1	30-34	MacDonald/Mason	20,066
46 47	1/18 1/19	at TBL	SOL OTW	21-20-05 22-20-05	2-3 3-2	18,16	Malone	0-4	3-4 4-4	30-22 38-31	Garon/Roloson Mason/Vokoun	13,291
48	1/19	at FLA at STL	W	23-20-05	5-2 5-2	51,50,18p 50,40,17,61p,51	Umberger Murray	1-3 1-5	2-3	30-21	Mason/Halak	11,629 19,150
49	1/25	ANA	Ĺ	23-21-05	2-3	61p,16p	Blake	2-5	1-3	37-22	Hiller/Mason	11,700
50	2/1	CHI	L	23-22-05	4-7	15,16,26,11	Toews	0-5	3-4	33-27	Turco/Mason	12,568
51	2/4	at DET	W	24-22-05	3-0	50,40,17	Vermette	0-3	6-6	24-34	Mason/Howard	20,066
52 53	2/5 2/8	EDM at PIT	W W	25-22-05 26-22-05	4-3 4-1	18,20,18,20 61,26,93,50	Huselius Pahlsson	0-3 0-2	5-5 1-2	34-26 25-33	Mason/Khabibulin Mason/Fleury	18,370+ 18,147
54	2/9	SJS	Ë	26-23-05	2-3	20p,14p	Marleau	2-4	3-3	44-32	Niemi/Mason	11,906
55	2/11	COL	W	27-23-05	3-1	61,16,24	Brassard	0-2	1-1	32-32	Garon/Budaj	16,408
56	2/13	at DAL	W	28-23-05	2-1	11,61	Nash	0-2	5-6	39-30	Mason/Lehtonen	16,377
57 58	2/16 2/18	LAK at CHI	SOL W	28-23-06 29-23-06	3-4 4-3	93,61,10 11,50p,24,6p	Stoll Stralman	0-2 2-4	3-3 3-3	24-29 36-40	Quick/Garon Mason/Crawford	12,442 21,708
59	2/10	NSH	w	30-23-06	4-0	61,11p,50,61p	Nash	2-5	2-2	30-20	Mason/Rinne	12,475
60	2/25	PHX	W	31-23-06	5-3	18p,93p,11p,11,11	Calvert	3-9	5-5	34-28	Mason/Bryzgalov	16,771
61	2/27	at NSH	L	31-24-06	2-3	11p,10p	Legwand	2-5	1-2	27-28	Rinne/Garon	16,340
62 63	3/1 3/3	at VAN at EDM	SOL L	31-24-07 31-25-07	1-2 2-4	8 35,8	Torres Eberle	0-4 0-5	3-3 4-5	31-26 28-38	Luongo/Mason Dubnyk/Mason	18,860 16,839
64	3/4	at CGY	Ĺ	31-25-07	3-4	52,50,35	Glencross	0-3	5-7	40-28	Kiprusoff/Mason	19,289
65	3/7	at STL	SOL	31-26-08	4-5	93,11,51p,24	Steen	1-3	0-2	28-36	Bishop/Mason	19,150
66	3/9	STL	OTL	31-26-09	3-4	93,18p,24	Stewart	1-4	2-2	22-26	Halak/Garon	11,508
67 69	3/11	LAK at CAR	L W	31-27-09	2-4	9,16	Kopitar MacKenzie	0-3	4-5 9-9	34-22	Bernier/Mason Mason/Ward	15,605
68 69	3/12 3/15	at CAR BOS	SOL	32-27-09 32-27-10	3-2 2-3	26s,24,24 14,9	Seguin	0-5 0-6	9-9 1-1	28-31 36-29	Rask/Mason	18,680 12,282
70	3/17	DET	L	32-28-10	0-2	-	Miller	0-6	3-4	37-27	MacDonald/Mason	14,444
71	3/19	at MIN	OTW	33-28-10	5-4	61,10,35,61,50	Vermette	0-0	1-1	33-36	Garon/Backstrom	18,305
72	3/20	NJD	L	33-29-10	0-3	-	Clarkson	0-1	4-4	13-31	Brodeur/Mason	13,043
73 74	3/22 3/24	at COL at PHX	SOL L	33-29-11 33-30-11	4-5 0-3	61,24s,18s,18 -	Hejduk Rozsival	0-2 0-2	3-4 3-4	33-32 28-23	Elliott/Mason Bryzgalov/Garon	12,301 11,172
7 4 75	3/24	VAN	Ĺ	33-30-11	1-4	18	H. Sedin	0-2	2-4	40-24	Schneider/Garon	14,469
76	3/29	FLA	SOW	34-31-11	3-2	9,50,43x	Mayorov	0-3	2-3	32-31	Mason/Clemmensen	11,670
77	3/31	at WSH	OTL	34-31-12	3-4	50,51,9	Chimera	0-2	1-1	23-33	Neuvirth/Mason	18,398
78 79	4/1 4/3	CHI STL	SOL	34-31-13 34-32-13	3-4 1-6	43,16p,26	Stalberg Porter	1-7 1-2	3-4 1-2	34-29	Crawford/Garon Halak/Garon	16,217
79 80	4/3 4/5	at DAL	L L	34-32-13 34-33-13	1-6 0-3	18p -	Ott	1-2 0-2	1-2 4-5	24-33 23-30	Lehtonen/Garon	13,538 16,012
81	4/8	at NSH	L	34-34-13	1-4	16	Halischuk	0-1	3-3	45-25	Rinne/Mason	17,113
82	4/9	BUF	L	34-35-13	4-5	15,40,20,20p	Gaustad	1-4	2-4	36-30	Enroth/Mason	18,717+

General Manager: S	cott How	son H	ead Coad	: h: Ken Hi	tchco	ock / Clau	de Noel	Captain:	Rick Nash						
PLAYERS	POS		GP	TOI		G	Α	Р	+/-	PIM	PP	SH	GW	S	S %
Rick Nash	LW		76	20:56		33	34	67	-2	58	10	2	6	254	13.0
Antoine Vermette	C		82	20:08		27	38	65	2	32	6	2	1	156	17.3
Kristian Huselius	LW		74	18:23		23	40	63	-4	36	8	1	5	162	14.2
R.J. Umberger	LW		82	19:10		23	32	55	-16	40	8	1	4	221	10.4
Jakub Voracek	RW		81	15:37		16	34	50	-7	26	4	0	1	154	10.4
Derick Brassard	C		79	14:56		9	27	36	-17	48	4	0	0	125	7.2
Anton Stralman	D		73	20:29		6	28	34	-17	37	4	0	0	121	5.0
Fedor Tyutin	D		80	23:31		6	26	32	-7	49	3	0	2	149	4.0
Raffi Torres +	LW		60	13:34		19	12	31	-8	32	7	0	3	99	19.2
Kris Russell	D		70	18:35		7	15	22	3	32	0	0	1	108	6.5
Jason Chimera +	LW		39	14:46		8	9	17	-7	47	1	0	1	92	8.7
Samuel Pahlsson	C		79	16:16		3	13	16	-9	32	0	0	0	93	3.2
Derek Dorsett	RW		51	10:53		4	10	14	6	105	0	0	0	57	7.0
Jan Hejda	D		62	20:38		3	10	13	-14	36	1	0	0	63	4.8
Mike Commodore	D		57	19:00		2	9	11	-9	62	0	0	1	54	3.7
Mathieu Roy +	D		31	18:19		0	10	10	-2	17	0	0	0	32	0.0
Rostislav Klesla	D		26	20:06		2	6	8	-7	26	0	0	1	24	8.3
Marc Methot	D		60	19:31		2	6	8	-8	51	0	0	0	42	4.8
Andrew Murray	C		46	10:21		5	2	7	-6	6	0	0	0	73	6.8
Jared Boll	RW		68	7:12		4	3	7	-8	149	0	0	0	56	7.1
Fredrik Modin +	LW		24	14:40		2	4	6	-6	12	0	0	2	35	5.7
Chris Clark	RW	WSH	38	11:39		4	11	15	-4	27	0	0	1	59	6.8
		CBJ	36	12:06		3	2	5	-8	21	0	0	0	46	6.5
		TOT	74	11:52		7	13	20	-12	48	0	0	1	105	6.7
Mike Blunden *	RW		40	8:06		2	2	4	3	59	0	0	0	40	5.0
Derek MacKenzie	C		18	8:41		1	3	4	3	0	0	0	0	14	7.1
Grant Clitsome *	D		11	14:44		1	2	3	0	6	0	0	0	7	14.3
Milan Jurcina +	D	WSH	27	17:26		0	4	4	0	14	0	0	0	32	0.0
		CBJ	17	18:01		1	2	3	2	10	0	0	1	17	5.9
		TOT	44	17:40		1	6	7	2	24	0	0	1	49	2.0
Nikita Filatov *	LW		13	8:06		2	0	2	0	8	0	0	1	11	18.2
Tomas Kana *	C		6	8:40		0	2	2	2	2	0	0	0	4	0.0
Chad Kolarik *	C		2	6:29		0	0	0	-1	0	0	0	0	2	0.0
Alexandre Picard +	LW		9	7:13		0	0	0	-3	10	0	0	0	12	0.0
Tom Sestito *	LW		3	5:33		0	0	0	0	7	0	0	0	0	0.0
Trevor Frischmon	C		3	6:06		0	0	0	0	4	0	0	0	1	0.0
Nathan Paetsch	D	BUF	11	9:39		1	1	2	2	6	0	0	0	9	11.1
		CBJ	10	11:14		0	0	0	-5	6	0	0	0	8	0.0
		TOT	21	10:24		1	1	2	-3	12	0	0	0	17	5.9
Maksim Mayorov *	LW		4	7:40		0	0	0	-1	0	0	0	0	4	0.0
Greg Moore *	C		4	5:54		0	0	0	0	0	0	0	0	2	0.0
TOTALS			82			214	381	595		1,066	56	6	30	2,338	9.2
GOALTENDERS		GP	MIN	w	L	ОТ	so	GA	SA	sv	GAA	SV%	Α	PTS	PIM
Steve Mason		58	3,201	20	26	9	5	163	1,653	1,490	3.05	.901	2	2	2
Mathieu Garon		35	1,771	12	9	6	2	83	858	775	2.81	.903	0	0	2
TOTALS		82	4,972	32	35	15	7	246	2,511	2,265	2.97	.902	2	2	4

+Traded Player * Rookie

2009-10 SEASON NOTES

- Completed ninth NHL season with a 32-35-15 record (79 pts.), finishing fifth in the Central Division, 14th in the Western Conference and 27th in the NHL.
- Began the season with a 12-6-2 mark but went 2-11-5 from Dec. 1 through Jan. 5 before rebounding to go 17-15-6 over the final 38 games of the campaign.
- Scored 214 goals in 82 games, averaging 2.61 goals per game, which was the third-highest total in franchise history. The club scored a club-record 56 power play goals (on 308 attempts), converting 18.2 percent of its chances with the man advantage.
- The Blue Jackets had a club-record five players record 50 or more points Rick Nash (67), Antoine Vermette (65), Kristian Huselius (63), R.J. Umberger (55) and Jakub Voracek (50).
- Left wing Rick Nash tallied 33-34-67 in 76 games to lead the club in goals for the sixth-straight season and points for the third straight year. He also helped Canada capture the gold medal at the 2010 Olympic Games held in Vancouver, British Columbia.
- Center Antoine Vermette and left wing R.J. Umberger were the only Jackets to play in all 82 games and each set career highs for points in a season. Vermette tallied 27-38-65 to surpass the 24-29-53 he collected in 81 games with Ottawa in 2007-08. Umberger notched 23-32-55, which topped his previous career best of 13-37-50 in 74 games with Philadelphia in 2007-08.
- At 20 years, 8 months at season's end, right wing Jakub Voracek became the second-youngest player in Blue Jackets history to record 50 points in a season as he tallied 16-34-50 in 80 games. The only CBJ player who hit the 50-point mark at a younger age was Rick Nash with 41-16-57 in 80 games in 2003-04 (19 years, 10 months).

RECORD BOO

2009-10 RESULTS

GM	DATE	OPPONENT	RESULT	RECORD	SCORE	CBJ GOAL SCORERS	GWG	PP	PK	SF-SA	W/L GOALIE	ATTN.
1	10/3	MIN	W	01-00-00	2-1	18s, 97	Klesla	0-3	3-4	39-33	Mason/Backstrom	18,159+
2	10/5	at VAN	W	02-00-00	5-3	50,20,97,28,14p	Filatov	1-3	3-3	24-43	Mason/Luongo	18,810
3	10/8	at SJS	L	02-01-00	3-6	61, 25, 14xp	Heatley	1-3	4-4	27-28	Nabokov/Mason	17,562
4 5	10/10 10/13	at PHX CGY	W W	03-01-00 04-01-00	2-0 2-1	61,18 6p,20	Nash Huselius	0-2 1-4	7-7 1-1	19-36 33-23	Garon/Bryzgalov Mason/Kiprusoff	17,532 13,280
6	10/13	LAK	W	05-01-00	4-1	25,14p,61s,93p	Torres	2-6	5-5	24-28	Mason/Quick	15,250
7	10/20	at CGY	Ĺ	05-02-00	3-6	61s, 16p, 93p	Phaneuf	2-7	5-5	30-22	Kiprusoff/Mason	19,289
8	10/22	at EDM	L	05-03-00	4-6	20,14p,20,25	Visnovsky	1-4	4-7	32-32	Khabibulin/Garon	16,839
9	10/24	at ANA	W	06-03-00	6-4	50,61,93,93,51,61	Tyutin	0-2	2-2	37-36	Mason/Giguere	14,468
10	10/25	at LAK	L	06-04-00	2-6	50,20p	Stoll	1-4	2-4	27-25	Quick/Mason	15,820
11	10/28	PHX	L	06-05-00	1-4	16p	Vandermeer	1-6	3-6	32-23	LaBarbera/Mason	13,184
12	10/30	PIT	SOL	06-05-01	3-4	61p,61,15	Crosby	1-7	5-5	32-32	Johnson/Mason	19,136+
13 14	11/1 11/4	at WSH SJS	OTW SOL	07-05-01 07-05-02	5-4 2-3	61,18p,14,14,18p 25, 61p	Umberger Boyle	2-6 1-1	4-5 1-2	32-36 28-38	Mason/Theodore Nabokov/Mason	18,277 13,401
15	11/5	at ATL	W	08-05-02	4-3	93,16,14,14	Torres	0-2	6-8	21-35	Garon/Pavelec	10,878
16	11/7	CAR	W	09-05-02	3-2	28,40,61	Nash	0-3	5-5	26-26	Mason/Leighton	14,850
17	11/11	DET	L	09-06-02	1-9	61	Datsyuk	0-2	2-4	26-39	Howard/Mason	15,304
18	11/13	ANA	SOW	10-06-02	3-2	61,20,20x	Huselius	1-4	5-5	29-34	Garon/Giguere	15,577
19	11/16	EDM	SOW	11-06-02	3-2	6p,50p,93x	Voracek	2-4	3-5	32-25	Garon/Khabibuli	13,030
20	11/19	at DAL	W	12-06-02	4-1	61p,20s,20p,14p	Huselius	3-7	4-4	28-26	Mason/Turco	16,155
21 22	11/21 11/23	at NSH at NYR	SOL	12-06-03 12-07-03	3-4 4-7	18,18,6p	Legwand	1-3 0-1	6-8 3-4	29-48 30-33	Rinne/Pekka Lundgvist/Garon	13,790 18,200
23	11/23	at MTL	L L	12-07-03	4-7 3-5	24,40,20,93 50,6p,50p	Avery Bergeron	3-6	3-4 4-8	36-29	Price/Garon	21,273
24	11/24	at OTT	Ĺ	12-00-03	1-2	20p	Foligno	1-6	3-4	33-36	Elliot/Mason	19,244
25	11/28	CGY	SOL	12-09-04	4-3	61p,3,40	Lundmark	1-2	2-3	32-32	McElhinny/Mason	17,772
26	11/30	STL	W	13-09-04	5-2	10,18,18,50,18	Umberger	0-5	3-4	27-29	Mason/Mason	12,391
27	12/1	at CHI	SOL	13-09-05	3-5	50,26,10	Seabrook	0-3	2-4	23-26	Huet/Mason	20,363
28	12/3	TOR	L	13-10-05	3-6	20p,25,8p	Kessel	2-5	3-3	36-25	MacDonald/Mason	13,825
29	12/5	COL	L	13-11-05	2-3	25,93	Stewart	0-3	5-5	31-19	Budaj/Mason	14,909
30	12/9	FLA	W	14-11-05 14-11-06	3-0	25,16,26	Chimera	0-2	3-3	32-32	Mason/Vokoun	12,800
31 32	12/10 12/12	at NSH ANA	SOL L	14-11-06	3-4 1-3	10,14p,61 18	Sullivan Ryan	1-2 0-4	3-3 1-2	31-39 36-25	Rinne/Garon Hiller/Mason	14,601 14,461
33	12/12	NSH	Ĺ	14-12-06	3-5	50p,93p,18	Sullivan	2-8	4-4	31-32	Ellis/Mason	12,856
34	12/15	at MIN	Ĺ	14-14-06	1-2	61	Zidlicky	0-1	1-1	22-23	Backstrom/Mason	18,086
35	12/17	PHX	SOL	14-14-07	1-2	61p	Lang	1-6	2-2	39-27	LaBarbera/Garon	13,363
36	12/19	at COL	L	14-15-07	2-5	18p,25p	Wolski	2-3	3-5	30-31	Anderson/Mason	11,782
37	12/21	at PHX	L	14-16-07	2-5	16,50	Doan	0-2	6-7	27-23	Bryzgalov/Garon	9,348
38	12/23	at DAL	L	14-17-07	1-3	61	Neal	0-4	4-4	34-28	Auld/Mason	16,532
39	12/26	at DET	L OTW	14-18-07	1-2 1-0	50	Bertuzzi	0-4 0-3	4-5 4-4	29-27	Howard/Garon	20,066
40 41	12/28 12/29	DET at NYI	SOL	15-18-07 15-18-08	1-0 1-2	33 18	Modin Schremp	0-3 0-3	4-4 4-4	40-34 42-25	Mason/Howard Roloson/Mason	18,421+ 12,192
42	12/29	NSH	OTL	15-18-09	1-2	14	Legwand	0-3 0-1	2-2	32-29	Ellis/Garon	18,221+
43	1/2	COL	L	15-19-09	2-3	20p,16	Galiardi	1-3	4-5	28-37	Anderson/Mason	17,371
44	1/5	at VAN	Ĺ	15-20-09	3-7	18,20,10	H. Sedin	0-5	2-3	32-24	Luongo/Mason	18,810
45	1/7	at EDM	W	16-20-09	4-2	18,50,20p,8	Huselius	1-3	4-4	29-26	Garon/Dubnyk	16,839
46	1/8	at CGY	W	17-20-09	3-2	14,18,50	Vermette	0-2	3-3	22-22	Garon/McElhinney	19,289
47	1/10	DAL	W	18-20-09	2-0	14,50	Torres	1-5	5-5	41-26	Garon/Turco	14,501
48 49	1/12 1/14	at STL at CHI	L L	18-21-09 18-22-09	1-4 0-3	51p	Steen	1-5 0-2	2-3 2-2	27-23 24-36	Mason/Garon Huet/Garon	17.900 21,884
50	1/14	CHI	Ĺ	18-23-09	5-6	20,61,10,61,14	Campbell Toews	0-2	1-3	26-31	Huet/Garon	18,738+
51	1/18	STL	w	19-23-09	4-2	14,14,61p,11	Nash	1-4	3-4	30-32	Garon/Mason	14,505
52	1/19	at PHI	L	19-24-09	3-5	18p,18,61p	Pronger	2-3	4-5	28-37	Emery/Garon	19,126
53	1/21	at BOS	W	20-24-09	3-2	11,50,18p	Umberger	1-4	2-2	25-34	Mason/Rask	17,565
54	1/23	at MIN	L	20-25-09	2-4	61,50	Belanger	0-2	5-5	24-28	Backstrom/Mason	18,173
55	1/26	NSH	W	21-25-09	3-2	16,20p,33	Modin	1-4	4-4	17-31	Mason/Rinne	13,775
56	1/28	LAK	L	21-26-09	1-4	50	Kopitar	0-3	2-3	30-18	Mason/Quick	13,709
57 58	1/30 2/2	at STL at COL	W L	22-26-09 22-27-09	3-2 1-5	15,51p,10 50s	Russell Yip	1-5 0-4	2-4 1-1	19-27 21-26	Garon/Mason Garon/Anderson	19,150 11,213
59	2/4	DAL	W	23-27-09	2-1	6,18	Umberger	0-0	3-3	26-23	Mason/Turco	14,028
60	2/6	BUF	W	24-27-09	4-0	23,61p,6,14p	Jurcina	2-6	5-5	25-28	Mason/Lalime	18,576+
61	2/10	SJS	W	25-27-09	3-0	61,93,50	Nash	0-4	3-3	21-40	Mason/Greiss	15,234
62	2/12	VAN	L	25-28-09	3-4	61,40,14	Samuelsson	0-2	4-5	35-35	Raycroft/Mason	16,564
63	2/14	CHI	SOL	25-28-10	4-5	20,14,61p,51	Brouwer	1-6	4-5	26-37	Niemi/Garon	17,673
64	3/2	VAN	OTL	25-28-11	3-4	17,50,15	Ehrhoff	0-6	3-4	30-31	Raycroft/Mason	14,513
65	3/6	at SJS	L	25-29-11	1-2	17	Pavelski	0-4	7-8	22-44	Nabokov/Mason	17,562
66 67	3/8 3/9	at LAK at ANA	L W	25-30-11 26-30-11	0-6 5-2	- 15,93p,51,50p,16p	Simmonds Tyutin	0-4 3-6	3-6 7-7	35-11 29-38	Mason/Quick Garon/Hiller	17,524 13,700
68	3/11	ATL	W	27-30-11	2-1	18p,20	Huselius	1-4	2-2	21-29	Garon/Hedberg	13,459
69	3/13	STL	Ë	27-31-11	1-5	93	Backes	0-6	2-4	25-36	Mason/Mason	16,453
70	3/15	EDM	W	28-31-11	5-3	93,11,3,20,50	Huselius	0-2	4-4	29-32	Mason/Dubnyk	13,603
71	3/19	MIN	W	29-31-11	4-2	20,10,61,61	Nash	0-3	5-5	32-20	Garon/Harding	16,419
72	3/20	at NSH	OTL	29-31-12	0-1	-	Franson	0-3	3-3	33-31	Rinne/Mason	16,363
73	3/23	at NJD	L	29-32-12	3-6	50,93,20	Zajec	0-3	3-6	22-30	Brodeur/Mason	14,202
74 75	3/25	CHI	W	30-32-12	8-3	22,20,20,93ps,50,17,50p,12		1-2	4-5	32-41	Mason/Huet	14,573
75 76	3/27 3/28	NYI at CHI	OTL W	30-32-13 31-32-13	3-4 4-2	18p,61,44 17,93,22,93	Bailey Commodore	1-4 0-4	0-0 4-4	37-28 20-35	Roloson/Garon Mason/Niemi	16,972 22,043
76 77	3/28 3/30	TBL	W	32-32-13	4-2 3-2	61,51,61p	Nash	1-6	4-4 3-4	20-33 25-18	Mason/Niittymaki	22,043 15,760
78	4/1	at DET	L	32-33-13	2-3	17,18p	Bertuzzi	1-2	2-3	22-32	Howard/Mason	19,259
79	4/3	WSH	Ĺ	32-34-13	2-3	50s,50	Green	0-3	5-6	36-27	Theodore/Mason	16,957
80	4/5	at STL	OTL	32-34-14	1-2	16p	Johnson	1-6	5-6	28-34	Mason/Garon	17,601
81	4/7	at DET	L	32-35-14	3-4	18,26,12	Cleary	0-1	3-5	24-35	Howard/Mason	20,066
82	4/9	DET	SOL	32-35-15	0-1	-	Bertuzzi	0-4	4-4	22-45	Howard/Mason	18,512+

2008-09 FINAL STATS

General Manager:	Scott Ho	wson F	lead Coac	: h: Ken Hit	chcock	Captain: Ri	ck Nash							
Player	POS		GP	TOI	G	Α	Р	+/-	PIM	PP	SH	GW	S	S %
Rick Nash	LW		78	21:09	40	39	79	11	52	6	5	5	263	15.2
Kristian Huselius	LW		74	19:31	21	35	56	1	44	5	0	2	212	9.9
Jason Williams	C	ATL	41	16:04	7	11	18	-9	8	4	0	2	79	8.9
		CBJ	39	15:37	12	17	29	5	16	3	0	2	74	16.2
		TOT	80	15:51	19	28	47	-4	24	7	0	4	153	12.4
R.J. Umberger	C		82	18:46	26	20	46	-10	53	9	0	2	234	11.1
Antoine Vermette	C	OTT	62	18:03	9	19	28	-12	42	2	0	0	141	6.4
		CBJ	17	19:29	7	6	13	5	8	1	1	1	33	21.2
		TOT	79	18:21	16	25	41	-7	50	3	1	1	174	9.2
Jakub Voracek *	RW		80	12:39	9	29	38	11	44	0	0	1	101	8.9
Manny Malhotra	C		77	18:00	11	24	35	9	28	0	0	3	116	9.5
Fedor Tyutin	D		82	23:30	9	25	34	1	81	5	1	0	167	5.4
Derick Brassard *	C		31	14:25	10	15	25	12	17	3	0	1	59	16.9
Fredrik Modin	LW		50	16:52	9	16	25	2	28	2	0	0	113	8.0
Mike Commodore	D		81	22:53	5	19	24	11	100	0	0	0	103	4.9
Jason Chimera	LW		49	16:14	8	14	22	8	41	1	0	1	115	7.0
Michael Peca	C		71	14:06	4	18	22	-6	58	0	0	2	74	5.4
Jan Hejda	D		82	22:22	3	18	21	23	38	0	0	1	66	4.5
Kris Russell	D		66	16:07	2	19	21	-10	28	1	0	1	86	2.3
Raffi Torres	LW		51	12:05	12		20	-4	23	2	0	6	74	16.2
Marc Methot	D		66	17:57	4	13	17	7	55	0	0	0	58	6.9
Jared Boll	RW		75	8:53	4	10	14	-6	180	1	0	0	73	5.5
Andrew Murray	C		67	11:16	8	3	11	-6	10	1	0	3	89	9.0
Rostislav Klesla	D		34	20:58	1	8	9	2	38	0	0	0	30	3.3
Jiri Novotny	C		42	13:20	4	3	7	4	14	0	1	0	56	7.1
Christian Backman	D		56	15:39	2	5	7	5	32	1	0	1	54	3.7
Derek Dorsett *	RW		52	8:53	4	1	5	-1	150	0	0	1	59	6.8
Nikita Filatov *	LW		8	8:07	4	0	4	3	0	0	0	1	10	40.0
Chris Gratton	C	TB	18	10:47	0	2	2	-3	10	0	0	0	16	0.0
Cilis diatton	C	CBJ	6	9:45	0	1	1	2	2	0	0	0	4	0.0
		TOT	24	10:32	0	3	3	-1	12	0	0	0	20	0.0
Craig MacDonald	С	101	8	10:32	1	1	2	1	0	0	0	1	6	16.7
Ole-Kristian Tollefse			19	10:39	0	1	1	-4	37	0	0	0	12	0.0
Alexandre Picard	LW		15	6:53	0	1	1	- 4 -1	26	0	0	0	10	
	Lvv D					1					0	0		0.0
Aaron Rome *			8	15:28	0		1	1	0	0			7	0.0
Clay Wilson *+	D		5	9:26	0	1	1	-2	0	0	0	0	9	0.0
Derek MacKenzie	C		1	7:15	0	0	0	-1	2	0	0	0	1	0.0
Maksim Mayorov *	RW		3	5:44	0	0	0	0	0	0	0	0	1	0.0
Michael York	LW		1	13:15	0	0	0	0	0	0	0	0	1	0.0
TOTALS			82		220	371	591		1,205	41	8	35	2,370	9.3
GOALTENDERS		GP	MIN	w	L	OT SO	GA	SA	sv	GAA	SV%	Α	PTS	PIM
Steve Mason *		61	3,664	33	20	7 10	140	1,658	1,518	2.29	.915	0	0	2
Pascal Leclaire +		12	674	4	6	1 0	43	324	281	3.83	.867	1	1	0
Fredrik Norrena		8	323	1	3	2 0	17	133	116	3.16	.872	0	0	0
Dan LaCosta *		3	156	2	0	0 1	4	80	76	1.54	.950	0	0	0
We do Dubidousia		3	169	1	2	0 0	10	77	67	3.56	.870	0	0	0
Wade Dubielewicz		,			_	0	10			3.50	.070	U	0	

+Traded Player * Rookie

2008-09 SEASON NOTES

- Completed their eighth NHL season with a 41-31-10 record (92 pts.), finishing fourth in the Central Division, seventh in the Western Conference and 16th in the NHL, setting franchise records for wins and points in a season.
- After beginning the season 3-6-0 through Oct. 27, went 38-25-10 and posted winning months in five consecutive months Nov.: 6-4-3; Dec.: 7-6-1; Jan.: 7-5-1; Feb.: 7-4-1
- Compiled franchise-best records at home (25-13-3, 53 pts.) and on the road (16-18-7, 39 pts.).
- Went 13-3-2 vs. Eastern Conference teams, which was the best record among all Western Conference clubs.
- · Left wing Rick Nash tallied 40-39-79 in 78 games, leading the club in goals for the fifth-straight season and points for the second year in a row and setting a club record with 24 multi-point games. He collected two hat tricks - Jan. 27 vs. Detroit and Mar. 7 at Detroit in which he became the first player to score three unassisted goals since 1948 (Montreal's Maurice Richard). He notched 1-2-3 at the All-Star Game on Jan. 25 and won the NHL Foundation Player Award for his efforts in the community.
- Goaltender Steve Mason went 33-20-7 with a 2.29 GAA, .916 SV% and 10 SO in 61 games to earn the Calder Memorial Trophy as the NHL's top rookie, Second Team NHL All-Star and All-Rookie Team honors. His 10 shutouts led the NHL, set a franchise record and were the most by a rookie since 1969-70 (Chicago's Tony Esposito, NHL record 15).
- Right wing Jakub Voracek tallied 9-29-38 (one point shy of club rookie points record), +11 in 80 games and ranked second among NHL rookies in assists, eighth-T in plus/ minus and 10th in points, while center Derick Brassard was leading all NHL rookies in scoring with 10-15-25 and was +12 in 31 games when he suffered a season-ending injury at Dallas on Dec. 18.

RECURU BUU

2008-09 RESULTS

GM	DATE	OPPONENT	RESULT	RECORD	SCORE	CBJ GOAL SCORERS	GWG	PP	PK	SF-SA	W/L GOALIE	ATTN.
1	10/10	at DAL	OTW	01-00-00	5-4	93,20,17,16,61	Nash	0-3	6-7	27-31	Leclaire/Turco	18,532
2	10/11	at PHX	L	01-01-00	1-3	16p	Mueller	1-4	5-7	29-30	Bryzgalov/Leclaire	17,125
3 4	10/14 10/17	at SJS NSH	L W	01-02-00 02-02-00	2-5 5-3	20p,5p 61,28,93,61p,25p	Marleau Nash	2-6 2-4	1-2 5-5	33-25 28-30	Nabokov/Leclaire Leclaire/Ellis	17,496 17,930
5	10/17	at NSH	L	02-02-00	3-6	25,3,61	Erat	0-4	4-4	26-30	Ellis/Norrena	13,259
6	10/21	VAN	W	03-03-00	4-2	25,20p,15,61	Dorsett	1-4	3-4	32-25	Leclaire/Luongo	12,057
7	10/24	NYR	L	03-04-00	1-3	93	Dubinsky	0-6	6-7	26-32	Lundqvist/Leclaire	14,724
8	10/25	at MIN	L	03-05-00	1-2	97	Nolan	0-2	4-4	26-23	Backstrom/Norrena	18,568
9 10	10/27 10/30	ANA at COL	L W	03-06-00 04-06-00	2-3 4-2	12s,16	Selanne	0-6 0-0	4-5 2-4	32-24 32-17	Giguere/Norrena	10,494 14,945
11	11/1	CHI	SOL	04-06-00	4-2 3-4	16,25,17,8 18p,51s,20	Murray Toews	1-10	2- 4 2-4	51-24	Norrena/Raycroft Huet/Norrena	14,680
12	11/3	at NYI	OTL	04-06-02	3-4	3,18p,18	Campoli	1-7	2-2	34-29	MacDonald/Norrena	10,184
13	11/5	EDM	W	05-06-02	5-4	20p,16,18,33,27	Malhotra	1-6	4-5	38-26	Mason/Roloson	11,228
14	11/7	MTL	W	06-06-02	4-3	18,3,33,20x	Huselius	0-8	5-7	28-37	Mason/Halak	14,603
15	11/8	CGY	W	07-06-02	3-1	25,16,27	Brassard	0-7	5-6	28-23	Mason/McElhinney	14,088
16 17	11/12 11/14	PHX at BUF	L W	07-07-02 08-07-02	2-5 6-1	61p,16 18,19,16,27,18,61	Porter Peca	1-4 0-2	5-5 7-8	33-30 25-37	Bryzgalov/Mason Leclaire/Lalime	11,350 18,690
18	11/14	at MIN	SOL	08-07-02	2-3	20,61	Zidlicky	0-2	2-3	26-30	Backstrom/Mason	18,568
19	11/18	EDM	L	08-08-03	2-7	20,61p	Pouliot	1-7	1-3	39-19	Roloson/Leclaire	12,689
20	11/22	at ATL	W	09-08-03	2-0	61,18	Nash	0-3	2-2	31-15	Mason/Pavelec	15,561
21	11/26	PHX	L	09-09-03	2-3	20,25	Tikhonov	0-8	5-6	40-25	Tellqvist/Mason	14,569
22 23	11/28 11/29	at DET WSH	L W	09-10-03 10-10-03	3-5 3-0	91,51,51 14.61.61s	Hossa	0-6 0-3	3-5 5-5	16-35 31-26	Osgood/Leclaire Mason/Johnson	20,066
23 24	11/29	VAN	W	11-10-03	3-0 3-2	14,61,615 33p,17,20	Torres Huselius	0-3 1-8	3-3 2-4	29-32	Mason/Schneider	17,448 13,299
25	12/4	at SJS	Ľ	11-11-03	2-3	61,33	Thornton	0-2	4-6	31-22	Nabokov/Mason	17,496
26	12/6	at LAK	Ē	11-12-03	0-3	-	Simmonds	0-4	2-2	23-18	LaBarbera/Mason	15,235
27	12/7	at ANA	L	11-13-03	3-5	16p,10,33	Ryan	1-6	3-3	32-34	Giguere/Mason	16,914
28	12/11	NSH	SOW	12-13-03	2-1	22, 93x	Voracek	0-4	3-3	36-26	Mason/Ellis	13,484
29	12/13	NYI	W	13-13-03	3-1	33p,25,17	Chimera	1-2	3-3	35-25	Mason/MacDonald	15,443
30 31	12/14 12/17	at CHI SJS	L OTW	13-14-03 14-14-03	1-3 2-1	33 19,18	Havlat Umberger	0-1 0-3	2-3 5-5	32-31 32-48	Huet/Mason Mason/Nabokov	21,379 13,884
32	12/17	at DAL	SOL	14-14-03	5-6	61,16p,18,20,61	Richards	1-4	2-4	28-17	Turco/Leclaire	16,281
33	12/20	at PHX	L	14-15-04	0-2	-	Reinprecht	0-2	3-3	33-24	Bryzgalov/Mason	16,125
34	12/23	LAK	L	14-16-04	0-3	-	lvanans	0-5	3-3	24-42	Quick/Mason	15,145
35	12/27	PHI	W	15-16-04	3-0	8,17p,27	Hejda	1-6	3-3	33-20	Mason/Niittymaki	18,402+
36	12/29	at LAK	W	16-16-04	2-0	10p,61	Russell	1-3	4-4	25-24	Mason/Quick	18,118
37 38	12/31 1/2	at ANA at COL	W W	17-16-04 18-16-04	2-0 6-1	11,19 20,61ps,20,22,93,18p	MacDonald Nash	0-4 1-4	5-5 6-6	29-27 30-24	Mason/Giguere Mason/Budaj	16,758 14,482
39	1/2	at STL	L	18-17-04	2-5	22,33	Tkachuk	0-5	5-9	22-27	Legace/Mason	19,150
40	1/6	at DET	Ĺ	18-18-04	0-3	-	Datsyuk	0-3	2-4	23-40	Conklin/Mason	19,717
41	1/9	at WSH	W	19-18-04	3-0	18,51p,40p	Umberger	2-7	6-6	23-45	Mason/Theodore	18,277
42	1/10	MIN	W	20-18-04	4-2	28,15,28,28	Filatov	0-2	2-3	32-23	Mason/Harding	16,605
43	1/13	COL	W	21-18-04	4-3	93,18p,20,19	Peca	1-4	3-4	27-26	Mason/Raycroft	15,343
44 45	1/16 1/18	NJD at VAN	L SOW	21-19-04 22-19-04	1-2 6-5	27 27,29p,61,22,14,29x	Madden Williams	0-3 1-2	0-1 3-4	27-28 28-30	Weekes/Mason Mason/Luongo	17,738 18,630
46	1/10	at EDM	L	22-19-04	3-4	40,3,29	Hemsky	0-2	1-2	23-22	Roloson/Mason	16,839
47	1/21	at CGY	SOL	22-20-05	4-5	18,18p,93,61s	Bertuzzi	1-5	5-6	33-31	Kiprusoff/Mason	19,289
48	1/27	DET	OTW	23-20-05	3-2	61s,61p,61	Nash	1-3	1-2	23-23	Mason/Osgood	16,348
49	1/30	ОТТ	W	24-20-05	1-0	93	Voracek	0-6	5-5	25-18	Mason/Auld	17,080
50	1/31	DAL	L	24-21-05	3-7	20,51p,40	Neal	1-4	3-3	38-31	Turco/Dubielewicz	18,049
51 52	2/3 2/6	STL at PIT	L L	24-22-05 24-23-05	2-4 1-4	18p,51 51p	Boyes Sykora	1-5 1-5	4-4 0-1	35-22 34-25	Mason/Mason Fleury/Dubielewicz	13,560 17,050
53	2/7	SJS	OTW	25-23-05	2-3	29,61,5	Backman	0-1	4-5	20-30	LaCosta/Nabokov	18,144+
54	2/10	COL	W	26-23-05	3-0	17,29,33	Murray	0-2	3-3	30-31	LaCosta/Budaj	14,506
55	2/13	DET	W	27-23-05	3-2	14,25,29	Williams	0-4	4-4	25-34	Mason/Osgood	18,802+
56	2/14	at CAR	W	28-23-05	5-1	22,20p,18p,27,20	Huselius	2-4	3-3	20-27	Mason/Ward	18,680
57	2/16	DAL	SOL	28-23-06	2-3	18p,18	Neal	1-6	3-3	43-22	Turco/Mason	15,006
58 59	2/18 2/19	STL at TOR	W SOW	29-23-06 30-23-06	4-3 4-3	51p,27,61,17 61,18,20,61x	Murray Nash	1-3 0-2	4-5 4-5	21-24 34-35	Mason/Mason Mason/Pogge	14,305 19,179
60	2/19	ANA	L	30-23-06	4-3 2-5	61p,20p	Perry	2-8	4-3 1-2	28-13	Giguere/Mason	18,628+
61	2/24	at CGY	Ĺ	30-25-06	1-4	18	Phaneuf	0-4	1-2	29-28	Kiprusoff/Mason	19,289
62	2/26	at EDM	W	31-25-06	1-0	14	Torres	0-4	2-2	32-19	Mason/Roloson	16,839
63	3/1	at VAN	L	31-26-06	1-3	61	Kesler	0-5	4-5	20-30	Luongo/Mason	18,630
64	3/3	LAK	W	32-26-06	5-4	93,14p,27,12,27	Malhotra	1-1	2-3	25-26	Mason/Quick	15,049
65	3/5	at NSH	L	32-27-06	2-4	29,61	Sullivan Williams	0-3	2-2	33-23	Rinne/Mason	13,064
66 67	3/7 3/10	at DET BOS	W W	33-27-06 34-27-06	8-2 2-0	14,18,29,61s,61,18,17,61 14p,61	Torres	1-2 1-3	6-6 3-3	28-46 34-35	Mason/Osgood Mason/Thomas	20,066 16,675
68	3/10	PIT	SOW	35-27-06	4-3	20,29,50,20x	Huselius	0-6	3-3 3-4	28-41	Mason/Fleury	19,167+
69	3/13	at CHI	W	36-27-06	5-3	50,20,50p,14,61s	Torres	1-2	4-6	22-30	Dubielewicz/Huet	22,176
70	3/15	DET	L	36-28-06	0-4	-	Hossa	0-4	4-5	23-30	Osgood/Mason	18,685+
71	3/18	CHI	OTW	37-28-06	4-3	18,15,61,50	Vermette	0-5	6-7	28-27	Mason/Huet	15,190
72	3/21	at FLA	W	38-28-06	3-1	14,14,50	Torres	0-1	3-3	27-23	Mason/Vokoun	17,032
73 74	3/24 3/26	at TBL CGY	OTL W	38-28-07	1-2 5-0	8 27 20n 14 18 20n	St. Louis Malhotra	0-3 2-5	0-1 7-7	34-17 36-33	McKenna/Mason	14,454 16,327
74 75	3/26 3/28	at STL	SOL	39-28-07 39-28-08	3-4	27,29p,14,18,29p 50s,20,61	Perron	2-5 0-3	7-7 5-5	36-33 27-28	Mason/Kiprusoff Mason/Mason	19,250
76	3/29	STL	L	39-29-08	2-5	51p,61	Perron	1-4	5-6	28-27	Mason/Mason	17,095
77	3/31	NSH	w	40-29-08	2-1	18,14	Torres	0-2	2-2	33-22	Mason/Rinne	14,495
78	4/4	at NSH	SOL	40-29-09	4-5	61,12,61p,29	Koistinen	1-3	6-7	23-33	Rinne/Mason	16,750
79	4/5	CHI	OTL	40-29-10	0-1	-	Versteeg	0-3	3-3	20-25	Khabibulin/Mason	15,957
80 81	4/8 4/10	at CHI at STL	SOW L	41-29-10 41-30-10	4-3 1-3	50,29,61,51x 12	Tyutin Tkachuk	0-1 0-0	2-3 4-6	22-27 17-25	Mason/Khabibulin Mason/Mason	21,536 19,250
82	4/10 4/11	MIN	L	41-30-10	1-3 3-6	61,40,15	Gaborik	0-0	4-6 5-6	28-28	Harding/Mason	19,230
- *			_									,

2007-08 FINAL STATS

General Manager: S	cott Ho	wson F	lead Coac	h: Ken H	litchco	ock Ca p	otain: Ada	m Foote /	Rick Nash						
PLAYER	POS		GP	TOI		G	Α	P	+/-	PIM	PP	SH	GW	S	S %
Rick Nash	LW		80	20:2	9	38	31	69	2	95	10	4	6	329	11.6
Nikolai Zherdev	RW		82	19:2	2	26	35	61	-9	34	7	0	3	254	10.2
Michael Peca	C		65	18:3	4	8	26	34	-1	64	3	0	3	86	9.3
Ron Hainsey	D		78	22:3	3	8	24	32	-7	25	8	0	0	161	5.0
Jason Chimera	LW		81	17:2	9	14	17	31	-5	98	1	1	3	198	7.1
Manny Malhotra	C		71	16:2	7	11	18	29	-3	34	2	0	2	112	9.8
Sergei Fedorov +	C		50	17:2	7	9	19	28	-3	30	5	0	1	94	9.6
David Vyborny	RW		66	15:2	9	7	19	26	-8	34	2	0	0	106	6.6
Dan Fritsche	C		69	12:2	0	10	12	22	2	22	1	1	4	109	9.2
Jiri Novotny	C		65	17:4	3	8	14	22	-10	24	1	0	0	91	8.8
Rostislav Klesla	D		82	23:1	2	6	12	18	7	60	3	0	1	130	4.6
Adam Foote +	D		63	24:0	1	1	14	15	3	95	0	1	0	57	1.8
Dick Tarnstrom	D	EDM	29	19:3	5	1	4	5	-6	40	0	0	0	22	4.5
		CBJ	19	19:0	3	2	7	9	-5	12	1	0	0	22	9.1
		TOT	48	19:2	2	3	11	14	-11	52	1	0	0	44	6.8
Jan Hejda	D		81	21:0	7	0	13	13	20	61	0	0	0	71	0.0
Fredrik Modin	LW		23	16:5	0	6	6	12	1	20	2	0	1	41	14.6
Curtis Glencross *+	LW		36	12:0	7	6	6	12	3	25	1	0	1	63	9.5
Andrew Murray *	C		39	11:4	2	6	4	10	0	12	0	0	0	45	13.3
Jared Boll *	RW		75	8:00)	5	5	10	-4	226	0	0	3	63	7.9
Kris Russell *	D		67	14:4	7	2	8	10	-12	14	1	0	1	90	2.2
Gilbert Brule	C		61	9:53	}	1	8	9	-4	24	0	0	1	74	1.4
Kris Beech	C		16	12:5	9	5	4	9	3	2	2	0	0	24	20.8
Joakim Lindstrom *	C		25	9:26	,	3	4	7	0	14	2	0	1	25	12.0
Ole-Kristian Tollefsen			51	12:1	8	2	2	4	-3	111	0	1	0	21	9.5
Duvie Westcott	D		23	16:2		1	3	4	-10	30	1	0	0	27	3.7
Derek MacKenzie	C		17	7:46		2	0	2	-2	8	0	0	0	19	10.5
Aaron Rome *	D		17	18:1	0	1	1	2	-4	33	0	0	0	15	6.7
Clay Wilson *	D		7	16:5	5	1	1	2	3	2	0	0	0	12	8.3
Derick Brassard *	C		17	9:03	}	1	1	2	-4	6	0	0	0	13	7.7
Jody Shelley +	LW		31	4:20)	0	0	0	-2	44	0	0	0	10	0.0
Tom Sestito *	LW		1	4:36)	0	0	0	0	17	0	0	0	0	0.0
Adam Pineault *	RW		3	11:0	2	0	0	0	-2	0	0	0	0	5	0.0
Alexandre Picard	LW		3	6:46)	0	0	0	0	2	0	0	0	1	0.0
Marc Methot *	D		9	14:1	3	0	0	0	-1	8	0	0	0	9	0.0
Zenon Konopka	C		3	7:54	ļ	0	0	0	0	15	0	0	0	4	0.0
TOTALS			82			190	314	504		1,301	53	8	31	2,381	8.0
										•				·	
GOALTENDERS		GP	MIN	W	L	ОТ	SO	GA	SA	SV	GAA	SV%	Α	PTS	PIM
Dan LaCosta *		1	13	0	0	0	0	0	5	5	0.00	1.000	0	0	0
Pascal Leclaire		54	2,986	24	17	6	9	112	1,379	1,267	2.25	.919	2	2	2
Fredrik Norrena +		37	1,960	10	19	6	2	89	856	767	2.73	.896	1	1	0
TOTALS		82	4,959	34	36	12	11	201	2,240	2,039	2.43	.910	3	3	2

+Traded Player * Rookie

2007-08 SEASON NOTES

- Completed their seventh season in the NHL with a 34-36-12 record (80 pts.), finishing fourth in the Central Division, 13th in the Western Conference and 25th in the NHL and hitting the 80-point mark for the first time in franchise history.
- Got off to the best start in franchise history with an 8-3-2 record through its first 11 games and had a winning record every day from Oct. 23 through Apr. 2.
- Ranked eighth in the NHL in goals-against average, allowing 2.56 per game, which was the lowest in franchise history, and had the ninth-ranked penalty killing unit in the league at 83.3 percent.
- Posted a 23-18-9 record in games outside the Central Division, but were just 11-18-3 against divisional opponents.
- Left wing Rick Nash tallied 38-31-69 in 80 games, became the first player in club history to record three 30-goal seasons and led the club in goals for the fourth-straight year. He played in his third All-Star Game at Atlanta's Philips Arena on Jan. 27, set an ASG record when he scored just: 12 into the game and became the 15th player to record a hat trick in ASG history.
- Goaltender Pascal Leclaire went 24-17-6 with a 2.25 GAA, .919 SV% and nine SO in 54 games, ranking second in the NHL in shutouts, seventh in goals-against average and 11th in save percentage.
- · Left wing Jason Chimera set a franchise record by playing in 243 consecutive games from Oct. 9, 2005 to Apr. 5, 2008 (previous record was 194 by David Vyborny).
- Right wing David Vyborny tallied 7-19-26 in 66 games and concluded his CBJ career with 113-204-317 in 543 games, becoming the first player to appear in 500 games as a Blue Jacket.

RECURIU BUUI

2007-08 RESULTS

GM	DATE	OPPONENT	RESULT	RECORD		CBJ GOAL SCORERS	GWG	PP	PK	SF-SA	W/L GOALIE	ATTN.
1	10/5	ANA	W	01-00-00	4-0	61,91p,61p,6p	Nash	3-11	7-7	37-28	Leclaire/Bryzgalov	17,852
2 3	10/6 10/10	at MIN PHX	L W	01-01-00 02-01-00	2-3 3-0	6p,52s 27,25,40	Burns Malhotra	1-1 0-3	4-4 6-6	21-31 33-32	Backstrom/Norrena Leclaire/Aebischer	18,568 11,944
4	10/14	at COL	Ľ	02-02-00	1-5	97	Hejduk	0-5	5-7	25-26	Budaj/Leclaire	16,153
5	10/17	DAL	SOL	02-02-01	2-3	61,12p	Jokinen	1-5	3-3	35-30	Smith/Norrena	11,820
6	10/19	at BUF	W	03-02-01	3-0	19,61p,13	Peca	1-6	5-5	29-21	Leclaire/Miller	18,690
7 8	10/21 10/23	VAN at CHI	L W	03-03-01 04-03-01	1-4 7-4	61p 61,12,12,91p,61,13,55a	Bieksa Nash	1-10 1-4	5-6 6-6	36-19 26-28	Sanford/Leclaire Norrena/Khabibulin	12,667 10,884
9	10/25	STL	W	05-03-01	3-0	40,61p,12	Boll	1-3	2-2	28-36	Leclaire/Toivonen	12,786
10	10/27	SJS	W	06-03-01	2-1	49,91p	Fedorov	1-7	5-5	18-17	Leclaire/Nabokov	13,234
11	10/31	at LAK	W	07-03-01	4-1	25,17,25,61s	Brule	0-5	5-6	36-34	Leclaire/LaBarbera	11,491
12 13	11/1 11/4	at ANA STL	SOL W	07-03-02 08-03-02	1-2 3-0	13p 27,61,25	Schneider Malhotra	1-6 0-4	6-6 4-4	20-34 25-21	Giguere/Norrena Leclaire/Toivonen	17,174 13,254
14	11/7	at CHI	Ľ	08-04-02	2-5	97,13	Seabrook	0-6	2-2	26-35	Lalime/Norrena	9,717
15	11/9	at DET	L	08-05-02	1-4	61p	Holmstrom	1-7	4-6	16-36	Hasek/Leclaire	18,654
16	11/10	at NSH	SOL	08-05-03	3-4	11,27p,13	Erat	1-7	7-9	39-29	Mason/Norrena	15,947
17 18	11/12 11/14	NSH CHI	L W	08-06-03 09-06-03	1-4 4-2	9 61,91,49,25	Erat Fritsche	0-1 0-1	3-3 3-3	30-31 21-18	Mason/Leclaire Leclaire/Lalime	12,554 13,622
19	11/16	at STL	L	09-00-03	2-3	11,61	Mayers	0-6	3-3	30-23	Legace/Norrena	19,150
20	11/18	DET	SOL	09-07-04	4-5	10p,91p,61p,13	Franzen	3-5	2-4	40-35	Osgood/Leclaire	15,503
21	11/21	FLA	L	09-08-04	2-5	11p,61	Olesz	1-6	3-6	36-29	Vokoun/Leclaire	13,326
22 23	11/23 11/24	at MIN DET	W SOW	10-08-04 11-08-04	4-0 3-2	19p,9p,49s,61 27,12,61x	Peca Nash	2-5 0-4	9-9 2-3	29-32 28-25	Leclaire/Backstrom Leclaire/Osgood	18,568 17,513
23	11/24	at EDM	L	11-08-04	1-3	6p	Cogliano	1-7	3-3	37-20	Roloson/Norrena	16,839
25	11/29	at VAN	Ĺ	11-10-04	0-2	-	Ohlund	0-5	4-4	26-21	Luongo/Norrena	18,630
26	12/01	at CGY	OTW	12-10-04	4-3	13,11,24p,11	Glencross	1-3	4-5	26-36	Norrena/Kiprusoff	19,289
27	12/03	DAL	SOL	12-10-05	1-2	13	Hagman	0-5	5-5	26-34	Turco/Leclaire	12,233
28 29	12/05 12/08	COL MIN	W L	13-10-05 13-11-05	5-4 1-2	61,61,38p,13,49 13	Fritsche Rolston	1-3 0-1	2-3 4-4	31-36 32-26	Norrena/Budaj Backstrom/Leclaire	12,851 15,666
30	12/10	ANA	OTL	13-11-06	3-4	97p,24,13p	Pronger	2-9	3-6	35-28	Giguere/Leclaire	11,984
31	12/12	COL	W	14-11-06	4-1	27,40,24,91	Boll	0-2	3-3	16-16	Norrena/Theodore	13,150
32	12/15	at BOS	L	14-12-06	0-2	-	Reich	0-5	2-3	32-18	Auld/Norrena	14,058
33 34	12/18 12/21	CGY LAK	L W	14-13-06 15-13-06	1-3 2-1	11 12,13	Tanguay Zherdev	0-6 0-2	5-6 6-7	37-23 35-34	Kiprusoff/Leclaire Norrena/LaBarbera	13,181 14,034
35	12/21	NSH	L VV	15-13-06	1-3	49	Dumont	0-2	3-4	31-32	Mason/Norrena	15,481
36	12/26	ATL	w	16-14-06	2-0	49p,40	Fritsche	1-4	2-2	28-21	Leclaire/Lehtonen	15,726
37	12/27	at NSH	L	16-15-06	3-4	24p,9p,12	Koistinen	2-6	5-6	39-32	Mason/Norrena	14,331
38	12/29	CAR	W	17-15-06	4-1	13,97p,13,24	Klesla	1-6	3-4	23-24	Leclaire/Ward	17,453
39 40	12/31 01/02	EDM at ANA	W L	18-15-06 18-16-06	4-2 1-2	12,61s,61p,61 51	Nash Pronger	1-3 0-5	4-4 4-5	33-28 27-34	Leclaire/Roloson Giguere/Leclaire	16,774 17,174
41	01/03	at LAK	W	19-16-06	4-3	91,38,19,19	Peca	0-3	5-5	28-33	Norrena/LaBarbera	14,173
42	01/05	at SJS	L	19-17-06	2-3	51,91p	Rissmiller	1-3	1-1	23-19	Nabokov/Norrena	17,496
43	01/08	at STL	L	19-18-06	1-6	61	McDonald	0-2	2-3	18-31	Legace/Norrena	14,818
44 45	01/11 01/12	STL NSH	W SOW	20-18-06 21-18-06	6-4 2-1	61,6p,25,13,49,13p 97, 13x	Fritsche Zherdev	2-5 0-1	5-6 3-3	37-30 29-27	Leclaire/Toivonen Leclaire/Mason	15,233 16,230
46	01/12	VAN	W	22-18-06	3-2	6p,13p,25	Chimera	2-7	2-3	21-27	Leclaire/Luongo	13,555
47	01/17	at PHX	W	23-18-06	4-3	61,97p,13,61	Nash	1-2	5-7	32-35	Leclaire/Tellqvist	11,114
48	01/19	at DAL	L	23-19-06	1-3	13p	Barnes	1-3	3-3	30-14	Smith/Norrena	17,811
49 50	01/20 01/22	at COL at DAL	L W	23-20-06 24-20-06	1-3 4-2	33 2,51,2p,61p	Guite Russell	0-2 2-6	3-3 6-6	27-27 30-33	Theodore/Leclaire Leclaire/Smith	17,197 17,087
51	01/24	at CHI	W	25-20-06	1-0	40	Boll	0-5	6-6	27-30	Leclaire/Khabibulin	16,094
52	01/29	PHX	L	25-21-06	2-4	33,25	Mueller	0-2	2-3	24-28	Bryzgalov/Leclaire	15,127
53	01/31	at NSH	L	25-22-06	2-4	13p,49	Fiddler	1-3	6-7	33-31	Mason/Leclaire	13,745
54 55	02/02 02/05	MIN WSH	L OTL	25-23-06 25-23-07	1-4 3-4	16 61s,25,61	Rolston Ovechkin	0-4 0-4	3-3 3-3	34-20 31-37	Backstrom/Norrena Johnson/Norrena	18,529+ 14,450
56	02/03	at PHX	W	26-23-07	2-1	25s,13p	Zherdev	1-4	6-7	33-27	Norrena/Bryzgalov	13,918
57	02/08	at SJS	OTL	26-23-08	1-2	25	Thornton	0-2	3-4	32-22	Nabokov/Norrena	17,210
58	02/10	LAK	SOL	26-23-09	2-3	6p,61p	O'Sullivan	2-4	2-3	33-34	Cloutier/Leclaire	15,823
59 60	02/13 02/15	CHI at DET	L W	26-24-09 27-24-09	2-7 5-1	23p,33p 61p,33,13,33,6p	Byfuglien Modin	2-6 2-5	3-5 3-4	26-31 23-21	Khabibulin/Norrena Leclaire/Osgood	14,918 20,066
61	02/13	at STL	L	27-25-09	1-5	61s	Perron	0-4	4-7	19-28	Legace/Leclaire	19,150
62	02/19	at TOR	L	27-26-09	1-3	13	Antropov	0-4	4-5	27-25	Toskala/Leclaire	19,347
63	02/21	at OTT	SOW	28-26-09	3-2	61,91,61x	Nash	0-1	3-4	24-29	Leclaire/Emery	19,612
64 65	02/23	at MTL	W	29-26-09 29-27-09	3-0	61,51,27	Nash Roenick	0-3	6-6	22-31 19-32	Leclaire/Price Nabokov/Leclaire	21,273
65 66	02/27 02/29	SJS at VAN	L OTW	30-27-09 30-27-09	2-4 3-2	9,9 51,61,25	Chimera	0-2 0-3	3-5 4-4	33-23	Leclaire/Luongo	16,029 18,630
67	03/02	at EDM	SOL	30-27-10	3-4	61,25,23	Hemsky	0-4	5-6	38-29	Garon/Leclaire	16,839
68	03/04	at CGY	L	30-28-10	0-1	-	Conroy	0-6	4-4	39-19	Kiprusoff/Leclaire	19,289
69 70	03/07	EDM	OTL	30-28-11	1-2	49	Cogliano	0-4	1-2	31-17	Garon/Leclaire	14,933
70 71	03/09 03/14	TBL CHI	W L	31-28-11 31-29-11	5-3 3-6	9,26,19,25p,12 33p,49,61	Chimera Kane	1-4 1-5	7-7 1-3	25-27 32-25	Leclaire/Smith Lalime/Norrena	14,796 15,699
72	03/16	DET	W	32-29-11	4-3	27,55,27,13	Zherdev	0-2	4-6	17-46	Norrena/Hasek	18,188+
73	03/18	CGY	W	33-29-11	3-0	61,27,27	Nash	0-3	2-2	38-18	Norrena/Kiprusoff	14,270
74 75	03/19	at DET	L	33-30-11	1-3	27p	Zetterberg	1-7	4-5 2.5	23-27	Osgood/Norrena	19,061
75 76	03/22 03/25	DET at NSH	L L	33-31-11 33-32-11	1-4 0-3	61	Zetterberg Hlavac	0-5 0-6	3-5 3-4	12-21 36-24	Hasek/Norrena Ellis/Norrena	17,681 16,330
70 77	03/25	CHI	W	34-32-11	4-0	38p,4,9,19	Lindstrom	1-6	3-4	36-17	Norrena/Khabibulin	14,454
78	03/28	NSH	L	34-33-11	0-2	-	Hlavac	0-2	3-3	43-25	Ellis/Norrena	15,495
79	03/30	at CHI	SOL	34-33-12	4-5	51,19p,13,26	Kane	1-5	4-7	35-33	Khabibulin/Norrena	20,885
80 81	04/03 04/05	at DET at STL	L L	34-34-12 34-35-12	2-3 0-3	6p, 44 -	Zetterberg Boyes	1-6 0-2	6-7 2-4	22-39 25-25	Hasek/Leclaire Legace/Leclaire	19,435 19,150
82	04/06	STL	Ĺ	34-36-12	1-4	19p	Boyes	1-5	4-5	36-19	Toivonen/Norrena	17,739
							•					

2006-07 FINAL STATS

General Manager: [PLAYER	POS		GP	TOI		G	A	P	+/-	PIM	PP	SH	GW	s	S %
	RW		82	20:20		16	48	64	+/- 6	60		эп 0	2 GW	3 158	10.1
David Vyborny Rick Nash	LW		75	19:11		27	30	57	-8	73	6 9	1	5	228	11.8
	LW		75 79	19:11		22		42	-o -3	73 50	6	0	4	220	10.0
Fredrik Modin	C		79 73	19:56		18	20 24	42 42	-3 -7	50 56	7		2		
Sergei Fedorov												2		163	11.0
Jason Chimera	LW		82	15:22		15 9	21	36	2	91	2	2	2 0	151	9.9
Ron Hainsey	D		80	22:53		-	25	34	-19	69 26	7	0	-	136	6.6
Nikolai Zherdev	RW		71 50	16:13		10	22	32	-19	26	3	0	2	164	6.1
Dan Fritsche	C		59	14:02		12	15	27	3	35	5	1	4	81	14.8
Anson Carter +	RW		54	14:49		10	17	27	-1	16	3	0	1	62	16.1
Manny Malhotra	C		82	14:48		9	16	25	-8	76	2	0	3	109	8.3
Anders Eriksson	D		79	20:12		0	23	23	12	46	0	0	0	78	0.0
Rostislav Klesla	D		75	22:54		9	13	22	-13	105	2	0	0	159	5.7
Gilbert Brule *	C		78	10:38		9	10	19	-21	28	3	0	0	98	9.2
Alexander Svitov	C		76	13:46		7	11	18	-10	145	1	0	2	83	8.4
Adam Foote	D		59	24:44		3	9	12	-17	71	2	0	0	78	3.8
Duvie Westcott	D		23	22:08		4	6	10	-13	18	2	0	1	34	11.8
Aaron Johnson	D		61	12:43		3	7	10	-9	38	0	0	0	52	5.8
Geoff Platt *	C		26	10:03		4	5	9	1	10	0	0	0	40	10.0
Ole-Kristian Tollefsen	* D		70	14:13		2	3	5	2	123	1	0	0	39	5.1
Marc Methot *	D		20	14:37		0	4	4	5	12	0	0	0	11	0.0
Mark Hartigan +	C		6	13:50		1	2	3	2	2	1	0	0	11	9.1
Bryan Berard	D		11	18:57		0	3	3	-4	8	0	0	0	22	0.0
Derrick Walser	D		9	12:13		2	0	2	-1	0	2	0	0	10	20.0
Jody Shelley	LW		72	4:51		1	1	2	-6	125	0	0	0	32	3.1
Jaroslav Balastik	LW		8	8:10		1	1	2	-3	4	1	0	0	6	16.7
Joakim Lindstrom *	C		9	8:27		1	0	1	-3	4	0	0	0	9	11.1
Joe Motzko +	RW		7	6:26		1	0	1	0	0	0	0	0	10	10.0
Curtis Glencross *	LW	ANA	2	10:43		1	0	1	-1	2	0	0	0	5	20.0
		CBJ	7	8:42		0	0	0	-4	0	0	0	0	3	0.0
		TOT	9	9:09		1	0	1	-5	2	0	0	0	8	12.5
Alexandre Picard *	LW		23	7:49		0	1	1	-3	6	0	0	0	20	0.0
Zenon Konopka	C		6	5:00		0	0	0	-2	20	0	0	0	2	0.0
Steven Goertzen	RW		7	5:21		0	0	0	0	10	0	0	0	1	0.0
Filip Novak *	D		6	9:55		0	0	0	1	2	0	0	0	3	0.0
Darcy Campbell *	D		1	5:41		0	0	0	0	0	0	0	0	0	0.0
TOTALS	_		82		1	196	337	533	-	1,337	65	6	28	2,273	8.6
GOALTENDERS		GP	MIN	w	L	ОТ	SO	GA	SA	SV	GAA	SV%	Α	PTS	PIM
Tomas Popperle *		2	45	0	0	0	0	1	14	13	1.35	.928	0	0	0
Fredrik Norrena		55	2,952	24	23	3	3	137	1,420	1,283	2.78	.903	0	0	6
Pascal Leclaire		24	1,315	6	15	2	1	65	629	564	2.97	.897	0	0	2
Ty Conklin +		11	491	2	3	2	0	27	210	183	3.30	.871	0	0	0
Brian Boucher	CHI		827	1	10	3	1	45	389	344	3.26	.884	0	0	0
טוומוו טטעכווכו	CBJ		142	1	1	0	0	9	67	58	3.80	.866	0	0	0
	TOT		969	2	11	3	1	54	456	402	3.34	.882	0	0	0
TOTALS	101	82	969 4,945	∠ 33	42	ა 7	4	2 39	450 2,340	2,101	3.3 4 2.90	.898	0	0	8
IVIALS		02	7,243	JJ	74	,	7	237	2,340	2,101	2.90	.070	U	U	0

+Traded Player * Rookie

2006-07 SEASON NOTES

- · Completed their sixth season in the National Hockey League with a 33-42-7 record (73 pts.), finishing fourth in the Central Division, 11th in the Western Conference and 24th in the NHL.
- Posted a 27-26-5 record from Dec. 2 through the end of the season and set franchise records for road wins (15) and road points (33) in a season.
- · Accumulated 1,357 penalty minutes in 82 games, averaging 16.5 PIM per game, which was the third-highest total in the NHL and the third-highest in club history (1,505/18.4 PIM in 2002-03; 1,396/17.0 in 2005-06).
- From Jan. 1, 2004 through the end of the 2006-07 season, Columbus was the best team in the NHL in games decided in overtime or a shootout. The Jackets went 29-16 and earned 74 of a possible 90 points (.822) during that time. Tampa Bay ranked second with a 29-18 mark and 76 of a possible 94 points (.809).
- Left wing Rick Nash tallied 27-30-57 with 73 PIM in 75 games to lead the club in goals for the third-straight season and become the franchise's all-time leader in that category with 116 in 283 games. He played in his second-consecutive All-Star Game on Jan. 24 at Dallas and tallied 2-2-4 to lead the Western Conference to a 12-9 win.
- · Right wing David Vyborny led the club in scoring for the second-straight season with 16-48-64 in 82 games, setting career highs for assists. He became the second player in franchise history to record back-to-back 40-assist seasons (Ray Whitney, 2001-03) and was the club's all-time leader in points (291), games played (477), assists (185), shorthanded goals (7) and multi-point games (64).
- Goaltender Fredrik Norrena went 24-23-3 with a 2.78 GAA. .904 SV% and three shutouts in 55 games to become the first netminder in franchise history to finish a season with a record over .500. He made 21 saves on Dec. 2 at Edmonton and 41 saves on Dec. 5 at Colorado to post back-to-back shutouts.

RECURIU BUUY

2006-07 RESULTS

1 1906	GM	DATE	OPPONENT	RESULT	RECORD	SCORE	CBJ GOAL SCORERS	GWG	PP	PK	SF-SA	W/L GOALIE	ATTN.
1909 PRK W 02-0-0-01 5-1 [1].6.6.13.77.00 Nath 0-20 -0-0 2-2 -0-0 2-2 -0-0 1-2 -0-0 1-2 -0-0													
10 14							• • • • • • • •						
19.00 ToR							-						
19/23	5	10/20	TOR	L	02-02-01	2-4		Peca	0-7	3-4	25-27	Raycroft/Leclaire	17,303
19/27							17p,33,13p						
19/26							- 12 22						
110							-						,
11 11 11 11 11 11 11 1							91,33p,9						
13 11/9													,
14 11/10 EBM L 05 08 00 1 4 77p													,
15 11/1/2													
11 11 11 11 11 11 11 1							-						
18							25,61,61,33						
19 11/20 NSH							- 01p 40						
11/12							• *						
11/25													
11/28							•						
12/1							77,33,91,13,91p						
12/2 at EDM W 07-16-02 4-0 16,17p.7749 5 wirov 13 6-6 23-21 Norrena/Roloson 16,839 17 12/9 at COL W 08-16-02 5-1 35,091,27,791 12/9 Fedorov 1-4 7-8 24-25 Norrena/Rolason 16,839 12/9 12							- 6n						
12/9													
28							-, ,						
12/12 at DAL W 11-16-02 3-1 9,49,25 Cristiche 0-6 7-8 23-26 Norrean/Turco 17,411													
12/14 at PHX SOL 11-16-03 4-5 77,619159 Commie 0-5 7-9 25-29 TellquistNinerna 11,301 12/16 CHI L L 11-17-03 4-6 61,95,331,916 Smollinski 2-5 1-7 36-24 Khabblulin/Normera 17,288 32 12/18 DET L 12-18-03 0-5 Cleary 0-6 4-4 20-36 Normena/Gogood 17046 August 12/12 August													
1216													
34 12/20 at DET L 12-18-03 0-5 Cleary 0-6 4-6 27-25 Hasek/Norena 20,066 35 12/23 at NYI L 13-18-03 3-2 44,77p.61 Nash 1-6 5-6 42-26 DiPletro/Norena 11,797 Nash 1-6 12-25 Nash 1-6 2-25 Nash 1-6 2-25 Nash N													
12/22 VAN W 13-18-03 3-2 44/7p.61 Nash 1-6 4-5 22-33 NormenAluongo 15,861							25s,61,91p,91						
1							- 11 77n 61						,
12/28							44,77β,01 -						
18				OTW			25,91s,9,91p,9						
19												3	
13													
41							91p,27,10 -						
14 19 STI							97,97,33,27						
1/12													
1/13							49,44,27p						
46							6p						
AB						5-4			0-1			Conklin/Khabibulin	
49							-						
1/27 MIN W 20-25-05 3-2 97/p49p.77 Carter 2-7 8-9 22-37 Norrena/Fernandez 18,136+1													
1/30													
53 2/2 at CGY L 21-27-05 2-6 97.25 Giordano 0-6 6-10 22-24 Kiprusoff/Conklin 19.289 54 2/6 PHX L 21-28-05 0-3 - Reinprecht 0-4 5-5 28-27 Joseph/Norrena 13,825 55 2/8 CGY W 22-28-05 2-1 9,33 Modin 0-5 3-4 31-25 Norrena/McLennan 15,739 56 2/11 CHI L 22-29-05 4-5 6p,77p,16,9 Bondra 2-4 3-4 28-28 Khabibulin/Leclaire 11,054 57 2/14 STL L L.23-05-05 3-0 33,1791p Modin 0-5 3-4 31-25 Norrena/McLenlant 16,045 58 2/16 SJS W 23-31-06 4-5 9p.25,6p,61 Stempniak 2-4 5-8 31-35 Legace/Norrena 11,104 61 2/22 EDM L 24-32-06 <td>51</td> <td></td> <td></td> <td>SOW</td> <td></td> <td>3-2</td> <td></td> <td></td> <td></td> <td></td> <td></td> <td></td> <td></td>	51			SOW		3-2							
54 2/6 PHX L 21-28-05 0-3 - Reinprecht 0-4 5-5 28-27 Joseph/Norrena 13,825 55 2/8 CGY W 22-28-05 2-1 9,33 Modin 0-5 3-4 31-25 Norrena/McLennan 15,739 56 2/11 CHI L 22-90-05 4-5 6p,77p,16,9 Bondra 2-4 3-4 28-28 Khabibbilin/Leclaire 17,054 57 2/14 STL L 22-30-05 2-4 61,16 Backes 0-3 3-3 22-17 Legace/Leclaire 14,295 59 2/18 MTL L 23-31-05 2-3 13,17 Bouillon 0-4 4-4 33-28 Halak/Leclaire 16,116 60 2/20 at STL SOU 23-31-06 4-5 9p,25,6p,61 Stempniak 2-4 5-8 31-35 Legace/Norrena 11,104 61 2/22 EDM L 23-32-06								<u> </u>					
55 2/8							97,25						
56 2/11 CHI L 22-9-05 4-5 6p,77p,16,9 Bondra 2-4 3-4 28-28 Khabibulin/Leclaire 17,054 57 2/14 STL L 22-30-05 2-4 61,16 Backes 0-3 3-3 22-17 Legace/Leclaire 14,295 58 2/16 SJS W 23-30-05 3-0 33,17,91p Modin 0-5 3-4 31-25 Norrena/Nabakov 16,045 59 2/18 MTL L 23-31-05 2-3 13,17 Bouillon 0-4 4-4 33-28 Holroff 0-5 5-7 28-28 Roloson/Norrena 15,641 61 2/22 EDM L 23-32-06 0-4 - Horcoff 0-5 5-7 28-28 Roloson/Norrena 15,641 62 2/24 at NYR W 24-32-06 3-2 91,255,61s Nash 0-2 4-5 25-42 Morena/Corkonkin 16,200 63							9.33						
58 2/16 SJS W 23-30-05 3-0 33,1791p Modin 0-5 3-4 31-25 Norrena/Nabakov 16,045 59 2/18 MTL L 23-31-05 2-3 13,17 Bouillon 0-4 4-4 33-28 Halak/Leclaire 16,116 60 2/20 at STL SOL 23-31-06 4-5 9p.25,6p.61 Stempniak 2-4 5-8 31-35 Legace/Norrena 11,104 61 2/22 EDM L 23-32-06 3-2 91,255,61s Nash 0-2 4-5 25-42 Norrena/Norrena 15,541 62 2/24 at NYR W 24-32-07 3-4 33p,45,6 Radulov 1-4 3-4 19-29 Mason/Conkin 16,220 64 2/27 at COL L 24-33-07 3-3 27,91,25x Chimera 0-1 2-3 22-23 Budaj/Norrena 17,127 65 3/2 at DAL SOW 25-33-					22-29-05							Khabibulin/Leclaire	17,054
59 2/18 MTL L 23-31-05 2-3 13,17 Bouillon 0-4 4-4 33-28 Halak/Leclaire 16,116 60 2/20 at STL SOL 23-31-06 4-5 9p,25,6p,61 Stempniak 2-4 5-8 31-35 Legace/Norrena 11,104 61 2/22 EDM L 23-32-06 0-4 - Horcoff 0-5 5-7 28-28 Roloson/Norrena 15,541 62 2/24 at NYR W 24-32-06 3-2 91,25s,61s Nash 0-2 4-5 25-42 Norrena/Lundqvist 18,200 64 2/27 at COL L 24-32-07 3-4 33p,45,6 Radulov 1-4 3-4 19-29 Mason/Conkin 16,220 64 2/27 at COL L 24-32-07 3-3 27,91,25x Chimera 0-1 -2 32-23 Budaj/Norrena 17,127 66 3/3 at DAL MY CY-33-07													
60 2/20 at STL SOL 23-31-06 4-5 9p,25,6p,61 Stempniak 2-4 5-8 31-35 Legace/Norrena 11,104 61 2/22 EDM L 23-32-06 0-4 - Horcoff 0-5 5-7 28-28 Roloson/Norrena 15,541 62 2/24 at NYR W 24-32-06 3-2 91,25s,61s Nash 0-2 4-5 25-42 Norrena/Lundqvist 18,200 63 2/25 NSH SOL 24-32-07 3-4 33p,45,6 Radulov 1-4 3-4 19-29 Mason/Conkin 16,220 64 2/27 at COL L 24-33-07 2-3 61,61 Rycroft 0-4 1-2 23-23 Budaj/Norrena 17,127 66 3/3 at PHX W 26-33-07 4-3 61,25,33p,61 Nash 1-6 5-7 27-35 Boucher/Joseph 16,207 67 3/7 LAK OTW 27-33-07													
61 2/22 EDM L 23-32-06 0-4 - Horcoff 0-5 5-7 28-28 Roloson/Norrena 15,541 62 2/24 at NYR W 24-32-06 3-2 91,255,61s Nash 0-2 4-5 25-42 Norrena/Lundqvist 18,200 63 2/25 NSH SQL 24-32-07 3-4 33p,45,6 Radulov 1-4 3-4 19-29 Mason/Conkln 16,220 64 2/27 at CQL L 24-33-07 2-3 61,61 Rycroft 0-4 1-2 23-23 Budaj/Norrena 17,127 65 3/2 at DAL SQW 25-33-07 3-2 27,91,25x Chimera 0-1 2-3 24-24 Norrena/Furco 17,147 66 3/3 at PHX W 26-33-07 4-3 61,25,33p,61 Nash 1-6 5-7 27-35 Boucher/Joseph 16,207 67 3/7 LAK OTW 27-33-07 3-2 47,99p Vyborny 1-4 4-5 30-29 Norrena/Garon 15,154 68 3/9 DAL L 27-34-07 0-3 - Zubov 0-3 3-5 30-31 Turco/Norrena 17,284 69 3/10 at NSH L 27-35-07 1-2 17 Legwand 0-4 4-4 29-33 Vokoun/Norrena 17,113 70 3/14 at ANA SQW 28-35-07 5-4 33p,13,13,61,9x Vyborny 1-7 5-5 27-38 Norrena/Giguer 17,114 71 3/16 at SJS L 28-36-07 0-3 - Thornton 0-4 6-6 35-24 Toskala/Norrena 17,496 72 3/17 at LAK L 28-37-07 3-5 47,61,47 Blake 0-7 8-10 34-20 Garon/Norrena 17,197 73 3/20 CHI W 29-37-07 5-2 17,333,323p,55p Modin 2-7 4-5 30-24 Norrena/Khabibulin 15,195 74 3/22 at DET SQW 30-37-07 2-1 55,91x Fedorov 0-6 5-5 30-36 Norrena/Sacashihua 16,007 76 3/27 at STL W 31-37-07 4-1 23p,27,33,47 Malhotra 1-3 7-8 26-26 Norrena/Sacashihua 16,007 76 3/27 at STL W 31-37-07 4-1 6p,33,33,61p Modin 2-7 4-5 30-24 Norrena/Khabibulin 15,195 77 3/29 ANA L 32-38-07 2-5 4,91 Get 24 Glader 0-6 6-6 35-23 Blasek/Norrena 17,350 81 Hasek/Norrena 12,350 4/3 at DET L 32-40-07 1-4 61 Holmstrom 0-6 2-3 32-25 Lalime/Boucher 14,111 79 4/1 DET L 32-40-07 1-4 61 Holmstrom 0-6 2-3 32-25 Hasek/Norrena 12,350 81 Hasek/Norrena 12,350 81 Hasek/Norrena 12,066 81 4/5 DAL OTW 33-41-07 2-1 27,61 Nash 0-3 6-6 28-20 Norrena/Smith 15,997							•						
63							-						15,541
64 2/27 at COL L 24-33-07 2-3 61,61 Rycroft 0-4 1-2 23-23 Budaj/Norrena 17,127 65 3/2 at DAL SOW 25-33-07 3-2 27,91,25x Chimera 0-1 2-3 24-24 Norrena/Turco 17,147 66 3/3 at PHX W 26-33-07 4-3 61,25,33p,61 Nash 1-6 5-7 27-35 Boucher/Joseph 16,207 67 3/7 LAK OTW 27-33-07 3-2 47,9,9p Vyborny 1-4 4-5 30-29 Norrena/Garon 15,154 68 3/9 DAL L 27-34-07 0-3 - Zubov 0-3 3-5 30-31 Turco/Norrena 17,284 69 3/10 at NSH L 27-35-07 1-2 17 Legwand 0-4 4-4 29-33 Vokoun/Norrena 17,113 70 3/14 at ANA SOW 28-35-07 5-4 33p,13,13,61,9x Vyborny 1-7 5-5 27-38 Norrena/Giguere 17,174 13/16 at SJS L 28-36-07 0-3 - Thornton 0-4 6-6 35-24 Toskala/Norrena 17,496 72 3/17 at LAK L 28-37-07 3-5 47,61,47 Blake 0-7 8-10 34-20 Garon/Norrena 17,197 73 3/20 CHI W 29-37-07 5-2 17,33,33,23p,55p Modin 2-7 4-5 30-24 Norrena/Khabibulin 15,195 74 3/22 at DET SOW 30-37-07 2-1 55,91x Fedorov 0-6 5-5 30-36 Norrena/Sgood 20,066 75 3/25 STL W 31-37-07 4-1 23p,27,33,47 Malhotra 1-3 7-8 26-26 Norrena/Rhabibulin 16,007 76 3/27 at STL W 32-37-07 4-1 6p,33,33,61p Modin 2-7 4-5 30-24 Norrena/Khabibulin 15,195 77 3/29 ANA L 32-38-07 2-5 44,91 Getzlaf 0-4 3-6 2-3 32-25 Lalime/Boucher 14,111 79 4/1 DET L 32-40-07 1-4 61 Holmstrom 0-6 6-6 35-23 Hasek/Norrena 17,350 81 4/5 DAL OTW 33-41-07 2-1 27,61 Nash 0-3 6-6 28-20 Norrena/Smith 15,997													
65 3/2 at DAL SOW 25-33-07 3-2 27,91,25x Chimera 0-1 2-3 24-24 Norréna/Turco 17,147 66 3/3 at PHX W 26-33-07 4-3 61,25,33p,61 Nash 1-6 5-7 27-35 Boucher/Joseph 16,207 67 3/7 LAK OTW 27-33-07 3-2 47,99p Vyborny 1-4 4-5 30-29 Norrena/Garon 15,154 68 3/9 DAL L 27-34-07 0-3 - Zubov 0-3 3-5 30-31 Turco/Norrena 17,284 69 3/10 at NSH L 27-35-07 1-2 17 Legwand 0-4 4-4 29-33 Vokoun/Norrena 17,113 70 3/14 at ANA SOW 28-35-07 5-4 33p,13,13,61,9x Vyborny 1-7 5-5 27-38 Norrena/Giguere 17,174 71 3/16 at SJS L 28-36-07 0-3 - Thornton 0-4 6-6 35-24 Toskala/Norrena 17,496 72 3/17 at LAK L 28-37-07 3-5 47,61,47 Blake 0-7 8-10 34-20 Garon/Norrena 17,197 73 3/20 CHI W 29-37-07 5-2 17,33,33,23p,55p Modin 2-7 4-5 30-24 Norrena/Khabibulin 15,195 74 3/22 at DET SOW 30-37-07 2-1 55,91x Fedorov 0-6 5-5 30-36 Norrena/Sogood 20,066 75 3/25 STL W 31-37-07 4-1 23p,27,33,47 Malhotra 1-3 7-8 26-26 Norrena/Bacashihua 16,007 76 3/27 at STL W 32-37-07 4-1 23p,27,33,47 Malhotra 1-3 7-8 26-26 Norrena/Bacashihua 16,007 78 3/29 ANA L 32-38-07 2-5 44,91 Getzlaf 0-4 3-6 25-31 Giguere/Norrena 15,340 78 3/30 at CHI L 32-39-07 1-3 25p Havlat 1-6 2-2 32-25 Lalime/Boucher 14,111 9 4/1 DET L 32-40-07 1-4 61 Holmstrom 0-6 2-3 32-25 Hasek/Norrena 17,397 80 4/3 at DET L 32-40-07 1-4 61 Holmstrom 0-6 2-3 32-25 Hasek/Norrena 17,597 80 4/5 DAL OTW 33-41-07 2-1 27,61 Nash 0-3 6-6 28-20 Norrena/Smith 15,997													
66 3/3 at PHX W 26-33-07 4-3 61,25,33p,61 Nash 1-6 5-7 27-35 Boucher/Joseph 16,207 67 3/7 LAK OTW 27-33-07 3-2 47,9,9p Vyborny 1-4 4-5 30-29 Norrena/Garon 15,154 68 3/9 DAL L 27-34-07 0-3 - Zubov 0-3 3-5 30-31 Turco/Norrena 17,284 69 3/10 at NSH L 27-35-07 1-2 17 Legwand 0-4 4-4 29-33 Vokoun/Norrena 17,113 70 3/14 at ANA SOW 28-35-07 5-4 33p,13,13,61,9x Vyborny 1-7 5-5 27-38 Norrena/Giguere 17,174 71 3/16 at SJS L 28-36-07 0-3 - Thornton 0-4 6-6 35-24 Toskala/Norrena 17,496 72 3/17 at LAK L 28-37-07													
68 3/9 DAL L 27-34-07 0-3 - Zubov 0-3 3-5 30-31 Turco/Norrena 17,284 69 3/10 at NSH L 27-35-07 1-2 17 Legwand 0-4 4-4 29-33 Vokoun/Norrena 17,113 70 3/14 at ANA SOW 28-35-07 5-4 33p,13,13,61,9x Vyborny 1-7 5-5 27-38 Norrena/Giguere 17,174 71 3/16 at SJS L 28-36-07 0-3 - Thornton 0-4 6-6 35-24 Toskala/Norrena 17,496 72 3/17 at LAK L 28-37-07 3-5 47,61,47 Blake 0-7 8-10 34-20 Garon/Norrena 17,197 73 3/20 CHI W 29-37-07 5-2 17,33,33,23p,55p Modin 2-7 4-5 30-24 Norrena/Khabibulin 15,195 74 3/22 at DET SOW 30-37-07 2-1 55,91x Fedorov 0-6 5-5 30-36 Norrena/Osgood 20,066 75 3/25 STL W 31-37-07 4-1 23p,27,33,47 Malhotra 1-3 7-8 26-26 Norrena/Bacashihua 16,007 76 3/27 at STL W 32-37-07 4-1 6p,33,33,61p Modin 2-7 4-5 30-24 Norrena/Khabibulin 15,195 77 3/29 ANA L 32-38-07 2-5 44,91 Getzlaf 0-4 3-6 25-31 Giguere/Norrena 15,340 78 3/30 at CHI L 32-39-07 1-3 25p Havlat 1-6 2-2 32-25 Lalime/Boucher 14,111 79 4/1 DET L 32-40-07 1-4 61 Holmstrom 0-6 6-6 35-23 Hasek/Norrena 17,350 80 4/3 at DET L 32-41-07 0-3 - Calder 0-6 6-6 35-23 Hasek/Norrena 20,066 81 4/5 DAL OTW 33-41-07 2-1 27,61 Nash 0-3 6-6 28-20 Norrena/Smith 15,997								Nash					
69 3/10 at NSH L 27-35-07 1-2 17 Legwand 0-4 4-4 29-33 Vokoun/Norrena 17,113 70 3/14 at ANA SOW 28-35-07 5-4 33p,13,13,61,9x Vyborny 1-7 5-5 27-38 Norrena/Giguere 17,174 71 3/16 at SJS L 28-36-07 0-3 - Thornton 0-4 6-6 35-24 Toskala/Norrena 17,496 72 3/17 at LAK L 28-37-07 3-5 47,61,47 Blake 0-7 8-10 34-20 Garon/Norrena 17,197 73 3/20 CHI W 29-37-07 5-2 17,33,33,23p,55p Modin 2-7 4-5 30-24 Norrena/Khabibulin 15,195 74 3/22 at DET SOW 30-37-07 2-1 55,91x Fedorov 0-6 5-5 30-36 Norrena/Osgood 20,066 75 3/25 STL W 31-37-07 4-1 23p,27,33,47 Malhotra 1-3 7-8 26-26 Norrena/Bacashihua 16,007 76 3/27 at STL W 32-37-07 4-1 6p,33,33,61p Modin 2-7 4-5 30-24 Norrena/Khabibulin 15,195 77 3/29 ANA L 32-38-07 2-5 44,91 Getzlaf 0-4 3-6 25-31 Giguere/Norrena 15,340 78 3/30 at CHI L 32-39-07 1-3 25p Havlat 1-6 2-2 32-25 Lalime/Boucher 14,111 79 4/1 DET L 32-40-07 1-4 61 Holmstrom 0-6 2-3 32-25 Hasek/Norrena 20,066 81 4/5 DAL OTW 33-41-07 2-1 27,61 Nash 0-3 6-6 28-20 Norrena/Smith 15,997							•						
70 3/14 at ANA SOW 28-35-07 5-4 33p,13,13,61,9x Vyborny 1-7 5-5 27-38 Norrena/Giguere 17,174 71 3/16 at SJS L 28-36-07 0-3 - Thornton 0-4 6-6 35-24 Toskala/Norrena 17,496 72 3/17 at LAK L 28-37-07 3-5 47,61,47 Blake 0-7 8-10 34-20 Garon/Norrena 17,197 73 3/20 CHI W 29-37-07 5-2 17,33,33,23p,55p Modin 2-7 4-5 30-24 Norrena/Khabibulin 15,195 74 3/22 at DET SOW 30-37-07 2-1 55,91x Fedorov 0-6 5-5 30-36 Norrena/Osgood 20,066 75 3/25 STL W 31-37-07 4-1 23p,27,33,47 Malhotra 1-3 7-8 26-26 Norrena/Bacashihua 16,007 76 3/27 at STL W 32-37-07 4-1 6p,33,33,61p Modin 2-7 4-5 30-24 Norrena/Khabibulin 15,195 77 3/29 ANA L 32-38-07 2-5 44,91 Getzlaf 0-4 3-6 25-31 Giguere/Norrena 15,340 78 3/30 at CHI L 32-39-07 1-3 25p Havlat 1-6 2-2 32-25 Lalime/Boucher 14,111 79 4/1 DET L 32-40-07 1-4 61 Holmstrom 0-6 2-3 32-25 Hasek/Norrena 20,066 81 4/5 DAL OTW 33-41-07 2-1 27,61 Nash 0-3 6-6 28-20 Norrena/Smith 15,997													
71 3/16 at SJS L 28-36-07 0-3 - Thornton 0-4 6-6 35-24 Toskala/Norrena 17,496 72 3/17 at LAK L 28-37-07 3-5 47,61,47 Blake 0-7 8-10 34-20 Garon/Norrena 17,197 73 3/20 CHI W 29-37-07 5-2 17,33,33,23p,55p Modin 2-7 4-5 30-24 Norrena/Khabibluin 15,195 74 3/22 at DET SOW 30-37-07 2-1 25,91x Fedorov 0-6 5-5 30-36 Norrena/Osgood 20,066 75 3/25 STL W 31-37-07 4-1 23p,27,33,47 Malhotra 1-3 7-8 26-26 Norrena/Bacashihua 16,007 76 3/27 at STL W 32-37-07 4-1 6p,33,33,61p Modin 2-7 4-5 30-24 Norrena/Khabibulin 15,195 77 3/29 ANA L 32-38-07 2-5 44,91 Getzlaf 0-4 3-6 25-31 Giguere/Norrena 15,340 78 3/30 at CHI L 32-39-07 1-3 25p Havlat 1-6 2-2 32-25 Lalime/Boucher 14,111 79 4/1 DET L 32-40-07 1-4 61 Holmstrom 0-6 2-3 32-25 Hasek/Norrena 17,350 80 4/3 at DET L 32-41-07 0-3 - Calder 0-6 6-6 35-23 Hasek/Norrena 20,066 81 4/5 DAL OTW 33-41-07 2-1 27,61 Nash 0-3 6-6 28-20 Norrena/Smith 15,997													
73 3/20 CHI W 29-37-07 5-2 17,33,33,23p,55p Modin 2-7 4-5 30-24 Norrena/Khabibulin 15,195 74 3/22 at DET SOW 30-37-07 2-1 55,91x Fedorov 0-6 5-5 30-36 Norrena/Osgood 20,066 75 3/25 STL W 31-37-07 4-1 23p,27,33,47 Malhotra 1-3 7-8 26-26 Norrena/Bacashihua 16,007 76 3/27 at STL W 32-37-07 4-1 6p,33,33,61p Modin 2-7 4-5 30-24 Norrena/Khabibulin 15,195 77 3/29 ANA L 32-38-07 2-5 44,91 Getzlaf 0-4 3-6 25-31 Giguere/Norrena 15,340 78 3/30 at CHI L 32-39-07 1-3 25p Havlat 1-6 2-2 32-25 Lalime/Boucher 14,111 79 4/1 DET L 32-40-07 1-4 61 Holmstrom 0-6 2-3 32-25 Hasek/Norrena 17,350 80 4/3 at DET L 32-41-07 0-3 - Calder 0-6 6-6 35-23 Hasek/Norrena 20,066 81 4/5 DAL OTW 33-41-07 2-1 27,61 Nash 0-3 6-6 28-20 Norrena/Smith 15,997							-						
74 3/22 at DET SOW 30-37-07 2-1 55,91x Fedorov 0-6 5-5 30-36 Norrena/Osgood 20,066 75 3/25 STL W 31-37-07 4-1 23p,27,33,47 Malhotra 1-3 7-8 26-26 Norrena/Bacashihua 16,007 76 3/27 at STL W 32-37-07 4-1 6p,33,33,61p Modin 2-7 4-5 30-24 Norrena/Khabibulin 15,195 77 3/29 ANA L 32-38-07 2-5 44,91 Getzlaf 0-4 3-6 25-31 Giguere/Norrena 15,340 78 3/30 at CHI L 32-39-07 1-3 25p Havlat 1-6 2-2 32-25 Lalime/Boucher 14,111 79 4/1 DET L 32-40-07 1-4 61 Holmstrom 0-6 2-3 32-25 Hasek/Norrena 17,350 80 4/3 at DET L 32-41-07<													
75 3/25 STL W 31-37-07 4-1 23p,27,33,47 Malhotra 1-3 7-8 26-26 Norrena/Bacashihua 16,007 76 3/27 at STL W 32-37-07 4-1 6p,33,33,61p Modin 2-7 4-5 30-24 Norrena/Khabibulin 15,195 77 3/29 ANA L 32-38-07 2-5 44,91 Getzlaf 0-4 3-6 25-31 Giguere/Norrena 15,340 78 3/30 at CHI L 32-39-07 1-3 25p Havlat 1-6 2-2 32-25 Lalime/Boucher 14,111 79 4/1 DET L 32-40-07 1-4 61 Holmstrom 0-6 2-3 32-25 Hasek/Norrena 17,350 80 4/3 at DET L 32-41-07 0-3 - Calder 0-6 6-6 35-23 Hasek/Norrena 20,066 81 4/5 DAL OTW 33-41-07 2-1 27,61 Nash 0-3 6-6 28-20 Norrena/Smith 15,997													
76 3/27 at STL W 32-37-07 4-1 6p,33,33,61p Modin 2-7 4-5 30-24 Norrena/Khabibulin 15,195 77 3/29 ANA L 32-38-07 2-5 44,91 Getzlaf 0-4 3-6 25-31 Giguere/Norrena 15,340 78 3/30 at CHI L 32-39-07 1-3 25p Havlat 1-6 2-2 32-25 Lalime/Boucher 14,111 79 4/1 DET L 32-40-07 1-4 61 Holmstrom 0-6 2-3 32-25 Hasek/Norrena 17,350 80 4/3 at DET L 32-41-07 0-3 - Calder 0-6 6-6 35-23 Hasek/Norrena 20,066 81 4/5 DAL OTW 33-41-07 2-1 27,61 Nash 0-3 6-6 28-20 Norrena/Smith 15,997							•						
78 3/30 at CHI L 32-39-07 1-3 25p Havlat 1-6 2-2 32-25 Lalime/Boucher 14,111 79 4/1 DET L 32-40-07 1-4 61 Holmstrom 0-6 2-3 32-25 Hasek/Norrena 17,350 80 4/3 at DET L 32-41-07 0-3 - Calder 0-6 6-6 35-23 Hasek/Norrena 20,066 81 4/5 DAL OTW 33-41-07 2-1 27,61 Nash 0-3 6-6 28-20 Norrena/Smith 15,997	76	3/27	at STL		32-37-07			Modin	2-7	4-5	30-24	Norrena/Khabibulin	15,195
79 4/1 DET L 32-40-07 1-4 61 Holmstrom 0-6 2-3 32-25 Hasek/Norrena 17,350 80 4/3 at DET L 32-41-07 0-3 - Calder 0-6 6-6 35-23 Hasek/Norrena 20,066 81 4/5 DAL OTW 33-41-07 2-1 27,61 Nash 0-3 6-6 28-20 Norrena/Smith 15,997													
80 4/3 at DET L 32-41-07 0-3 - Calder 0-6 6-6 35-23 Hasek/Norrena 20,066 81 4/5 DAL OTW 33-41-07 2-1 27,61 Nash 0-3 6-6 28-20 Norrena/Smith 15,997							•						
81 4/5 DAL OTW 33-41-07 2-1 27,61 Nash 0-3 6-6 28-20 Norrena/Smith 15,997							-						
82 4/7 ANA L 33-42-07 3-4 61,17,25 Getzlaf 0-4 1-3 45-25 Bryzgalov/Norrena 17,391	81	4/5	DAL	OTW	33-41-07	2-1		Nash	0-3	6-6	28-20	Norrena/Smith	15,997
	82	4/7	ANA	L	33-42-07	3-4	61,17,25	Getzlaf	0-4	1-3	45-25	Bryzgalov/Norrena	17,391

2005-06 FINAL STATS

General Manager	Doug M	acLean	Head Coa	ı ch: Gerai	rd Gallant	Captain:	Adam Foot	e						
PLAYER	POS		GP	TOI	G	Α	Р	+/-	PIM	PP	SH	GW	S	S %
David Vyborny	RW		80	20:41	22		65	-9	50	5	2	6	145	15.2
Rick Nash	LW		54	18:15	31	23	54	5	51	11	0	4	170	18.2
Nikolai Zherdev	RW		73	17:35	27	27	54	-13	50	10	0	0	194	13.9
Sergei Fedorov	C	CBJ	62	21:05	12	31	43	-1	64	3	1	2	142	8.5
3		TOT	67	21:01	12	32	44	-2	66	3	1	2	160	7.5
Jan Hrdina	C		75	16:57	10	23	33	-8	78	4	1	0	78	12.8
Bryan Berard	D		44	22:39	12	20	32	-29	32	11	0	2	126	9.5
Manny Malhotra	C		58	16:21	10	21	31	1	41	1	1	0	102	9.8
Jason Chimera	LW		80	12:40	17	13	30	-10	95	1	1	5	127	13.4
Trevor Letowski	RW		81	16:32	10	18	28	-2	36	1	1	1	135	7.4
Duvie Westcott	D		78	22:34	6	22	28	1	133	1	1	0	113	5.3
Jaroslav Balastik *	LW		66	12:50	12	10	22	-1	26	7	0	2	158	7.6
Adam Foote	D		65	24:33	6	16	22	-16	89	2	2	1	67	9.0
Rostislav Klesla	D		51	21:26	6	13	19	-4	75	2	0	1	84	7.1
Ron Hainsey	D		55	17:47	2	15	17	13	43	1	0	0	81	2.5
Dan Fritsche *	C		59	10:16	6	7	13	-14	22	0	0	0	93	6.5
Mark Hartigan	C		33	11:38	9	3	12	-1	22	3	0	1	54	16.7
Jody Shelley	LW		80	5:58	3	7	10	-4	163	0	0	1	39	7.7
Todd Marchant	C		18	20:05	3	6	9	-1	20	0	0	0	42	7.1
Aaron Johnson	D		26	14:11	2	6	8	9	23	1	0	1	28	7.1
Radoslav Suchy	D		79	19:55	1	7	8	-8	30	0	0	0	33	3.0
Luke Richardson	D		44	15:15	1	6	7	-18	30	0	0	0	24	4.2
Michael Rupp	RW	CBJ	39	9:03	4	2	6	-3	58	0	0	0	38	10.5
		TOT	40	9:00	4	2	6	-3	58	0	0	0	39	10.3
Geoff Platt *	C		15	11:12	0	5	5	-4	16	0	0	0	29	0.0
Gilbert Brule *	C		7	13:11	2	2	4	-2	0	0	0	0	11	18.2
Tyler Wright +	C		18	15:22	0	4	4	-3	20	0	0	0	26	0.0
Jamie Pushor	D		4	18:12	1	2	3	1	0	0	0	0	2	50.0
Cale Hulse +	D		27	15:04	0	3	3	-9	43	0	0	0	27	0.0
Francois Beauchemi	n *+ D		11	17:16	0	2	2	-6	11	0	0	0	16	0.0
Peter Sarno	C		1	10:42	0	0	0	0	0	0	0	0	0	0.0
Joe Motzko *	RW		2	10:35	0	0	0	-2	0	0	0	0	3	0.0
Geoff Sanderson +	LW		2	10:53	0	0	0	-1	0	0	0	0	7	0.0
Joakim Lindstrom *			3	5:11	0	0	0	0	0	0	0	0	4	0.0
Cam Severson	LW		4	3:05	0	0	0	0	5	0	0	0	2	0.0
Ole-Kristian Tollefse			5	16:18	0	0	0	-2	2	0	0	0	3	0.0
Andy Delmore	D		7	15:23	0	0	0	-1	2	0	0	0	7	0.0
Ben Simon	C		13	5:38	0	0	0	-4	4	0	0	0	7	0.0
Alexandre Picard *	LW		17	9:08	0	0	0	-2	14	0	0	0	10	0.0
Steven Goertzen *	RW		39	8:31	0	0	0	-17	44	0	0	0	23	0.0
TOTALS			82		21	5 357	572		1,392	64	10	27	2,250	9.6
GOALTENDERS		GP	MIN	W	L	от ѕо	GA	SA	sv	GAA	SV%	Α	PTS	PIM
Martin Prusek		9	373	3	3	0 0	20	165	145	3.21	.879	0	0	0
Pascal Leclaire *		33	1,804	11	15	3 0	97	1,084	987	3.23	.910	1	1	2
Marc Denis		49	2,786	21	25	1 1	151	1,505	1,354	3.25	.900	1	1	2
TOTALS		82	4,963	35	43	4 1	268	2,754	2,486	3.24	.903	2	2	4

+Traded Player * Rookie

2005-06 SEASON NOTES

- Completed their fifth season in the National Hockey League with a 35-43-4 record (74 pts.), finishing third in the Central Division, 13th in the Western Conference and 25th in the NHL.
- Set franchise records for wins, home wins (23), road wins (12) and points in a season.
- Club won a franchise record six consecutive games from Mar. 24-Apr. 3 (3-2 vs. Calgary on Mar. 24; 5-4 at Detroit on Mar. 25; 4-1 vs. San Jose on Mar. 28; 4-2 at St. Louis on Mar. 31; 5-2 vs. Chicago on Apr. 1; 3-1 at Nashville on Mar. 3).
- Scored 10 shorthanded goals, which ranked 14th-T in the NHL. The club scored six goals at home (10th-T in NHL) and four on the road (16th-T in NHL). The 10 goals are the second-most in club history (12 in 2002-03), while the six scored at home are a new club record (4 in 2002-03).
- Were 14-4 in games decided in overtime (6-1) or a shootout (8-3), leading the NHL in winning percentage (.777) and ranking second in OT/SO wins (Dallas, 15). The club was 8-0 at home, the only team in NHL without a OT/SO loss at home, while the six wins in overtime tied the club record set in 2003-04.
- The Blue Jackets were the best team in the NHL in games decided in overtime or shootouts since Jan. 1, 2004, posting a record of 20-0-9 and a winning percentage of .845.
- Completed the first half of 2005-06 with a record of 12-27-2 (26 pts.) and were 8-11-0 at home and 4-16-2 on the road. Over the second half of the season, the club posted a 23-16-2 mark (48 pts.) and was 15-7-0 at home and 8-9-2 on the road. In the second half, Columbus ranked eighth in the NHL and fifth-T in the Western Conference in wins (Detroit 30) and 14th and eighth, respectively, in points (Detroit 65).
- The Blue Jackets ranked third in the NHL by earning 21 points in games in which they trailed after two periods (9 wins, 3 SO losses), trailing only Dallas (27, 12-3) and Edmonton (22, 9-4). The club won nine games when trailing after two periods this season, which is more than in the club's first four seasons combined (six).
- Left wing Rick Nash tallied 31 goals and led the club in goals for the second-straight season, despite missing 28 games due to injury. He improved his plus/minus rating by 40 from 2003-04 (-35 to 5). He had 1-1-2 vs. Chicago on Apr. 15 to become the first player since 2000-01 (Mario Lemieux, 35 goals in 43 games), and just the fifth in the last 10 years, to record 30 goals in a season when playing in fewer than 60 games. Collected his first career hat trick at Detroit on Apr. 7.

RECORD BOO

2005-06 RESULTS

GM	DATE	OPPONENT	RESULT	RECORD	SCORE	CBJ GOAL SCORERS	W/T GOAL	PP	PK	SF-SA	W/L GOALIE	ATTN.
1	10/5	at WSH	L	00-01-00	2-3	49,49	Zubrus	0-9	6-8	37-19	Kolzig/Leclaire	16,325
2	10/7	CGY	L	00-02-00	1-3	10p	Langkow	1-5	8-8	20-38	Kiprusoff/Denis	18,136+
3 4	10/9 10/12	at CHI at SJS	W L	01-02-00 01-03-00	3-2 1-4	25,4p,45 21	Shelley Primeau	1-4 0-6	7-8 8-8	27-32 27-36	Denis/Khabibulin Nabokov/Denis	11,062 17,496
5	10/14	at ANA	Ĺ	01-04-00	3-4	38,4p,38p	Carney	2-9	5-6	19-36	Giguere/Leclaire	12,930
6	10/16	at LAK	L W	01-05-00	1-3	13	Cammalleri	0-7	7-9	20-31	LaBarbera/Denis	17,156
7 8	10/21 10/22	SJS DET	VV L	02-05-00 02-06-00	4-1 0-6	9,25p,52,25 -	Chimera Williams	1-7 0-7	6-7 4-5	25-26 17-36	Denis/Toskala Legace/Denis	15,388 18,136+
9	10/24	DET	L	02-07-00	2-6	4p,10	Datsyuk	1-8	6-9	33-37	Legace/Denis	16,098
10	10/26	NSH	WTO	03-07-00	3-2	10,42p,52s	Foote	1-6	10-12	34-24	Prusek/Vokoun	15,110
11 12	10/28 10/29	MIN at MIN	SOW L	04-07-00 04-08-00	2-1 1-3	52,10x 9p	Letowski Burns	0-5 1-9	3-3 7-8	53-28 16-24	Prusek/Fernandez Fernandez/Prusek	15,669 18,568
13	11/1	at EDM	Ĺ	04-09-00	1-5	97p	Hemsky	1-4	4-6	24-35	Markkanen/Denis	16,839
14	11/3	at CGY	L	04-10-00	1-2	9 12.0m 12	Nilson	0-4 1-6	7-7	17-31 24-26	Kiprusoff/Denis	19,289
15 16	11/4 11/9	at VAN STL	L W	04-11-00 05-11-00	3-5 3-1	13,9p,13 9,9,26	Carter Vyborny	0-3	4-6 8-9	24-26	Auld/Denis Denis/Lalime	18,630 16,058
17	11/11	EDM	L	05-12-00	1-3	26	Pisani	0-5	1-1	30-21	Markkanen/Denis	18,136+
18	11/13	LAK	L L	05-13-00	2-8	26,25	Frolov	0-4	6-8 5-5	29-28	Garon/Prusek	16,174
19 20	11/16 11/18	STL at DAL	L	05-14-00 05-15-00	0-2 3-6	- 4p,4p,15	Stempniak Lehtinen	0-5 2-7	5-5 5-8	36-16 18-29	Sanford/Denis Turco/Prusek	15,802 18,532
21	11/20	at PHX	L	05-16-00	1-5	17	Nagy	0-6	7-9	24-33	Leneveu/Denis	13,953
22	11/23	NSH	L	05-17-00	2-4	13,27p	Legwand	1-6	7-8	37-41	Mason/Leclaire	15,833
23 24	11/25 11/26	COL at STL	L W	05-18-00 06-18-00	0-5 4-3	- 27,22,17,47p	Svatos Johnson	0-1 1-3	2-4 4-5	35-34 19-34	Aebischer/Leclaire Prusek/Sanford	18,136+ 15,002
25	11/30	at MIN	SOW	07-18-00	3-2	10,15,40x	Balastik	0-4	3-4	31-34	Leclaire/Roloson	18,568
26	12/1	at STL	L	07-19-00	1-4	40p	Wideman	1-8	8-11	26-44	Lalime/Leclaire	12,307
27 28	12/8 12/9	NYI at ATL	SOW L	08-19-00 08-20-00	4-3 2-5	13p,52p,91p,9x 40p,13	Vyborny Petrovicky	3-7 1-5	8-10 5-6	27-40 28-31	Leclaire/DiPietro Garnett/Leclaire	15,728 14,260
29	12/11	NJD	OTW	09-20-00	3-2	13,13p,4	Berard	1-5	7-7	39-30	Denis/Brodeur	17,157+
30	12/13	PHI	Ļ	09-21-00	1-3	38p	Forsberg	1-8	5-5	24-31	Esche/Denis	16,263
31 32	12/15 12/17	at CAR at NSH	L L	09-22-00 09-23-00	1-2 3-7	20 61p,38s,9	Brind'Amour Sullivan	0-4 1-4	6-7 8-9	26-32 26-32	Gerber/Leclaire Vokoun/Denis	11,069 16,020
33	12/17	at DET	SOL	09-23-00	3-4	61,15p,13	Williams	1-5	7-7	33-38	Osgood/Leclaire	20,066
34	12/21	DAL	L	09-24-01	3-5	40,61,20	Barnes	0-8	6-7	26-35	Hedberg/Leclaire	16,859
35 36	12/23 12/26	NSH CHI	L OTW	09-25-01 10-25-01	4-5 4-3	40p,15,40p,25s 97p,52s,13,40	Hall Balastik	2-10 1-8	4-7 7-8	39-22 32-45	Vokoun/Denis Denis/Khabibulin	16,330 17,441
37	12/28	ANA	W	11-25-01	1-0	25	Chimera	0-10	4-4	42-40	Denis/Giguere	17,387+
38	12/30	at CHI	W	12-25-01	3-2	49,13,61	Nash	0-3	4-5	21-43	Denis/Anderson	13,229
39 40	12/31 1/5	at DET at SJS	L L	12-26-01 12-27-01	2-5 3-6	61,25 61p,20,61p	Samuelsson Stevenson	0-5 2-4	4-6 3-5	15-43 31-39	Osgood/Denis Toskala/Denis	20,066 15,275
41	1/3	at COL	SOL	12-27-01	2-3	91,61	Tanguay	0-2	5-7	21-48	Aebischer/Leclaire	18,007
42	1/8	at PHX	W	13-27-02	5-2	97,61,4p,4p,4p	Berard	3-4	8-9	15-34	Denis/Joseph	14,436
43 44	1/11 1/13	PIT at TBL	W L	14-27-02 14-28-02	6-1 2-4	61,9,13p,40p,40,91	Vyborny St. Louis	2-6 1-3	8-8 6-6	32-29 24-39	Leclaire/Sabourin Burke/Denis	18,136 20,425
45	1/13	at FLA	OTW	15-28-02	5-4	13p,9 61,9,91,25,9p	Vyborny	1-8	6-7	23-52	Leclaire/Luongo	17,991
46	1/16	NYR	W	16-28-02	4-3	25,9p,45,61	Nash	1-3	1-1	32-36	Denis/Weekes	16,355
47 48	1/18 1/20	DET STL	L SOW	16-29-02 17-29-02	0-4 4-3	- 13p,9s,38,61x	Holmstrom Nash	0-7 1-4	5-7 7-7	26-41 35-44	Osgood/Leclaire Denis/Sanford	17,089 17,268
49	1/20	at NSH	L	17-29-02	2-7	10s,4p	Perrault	1-4	4-7	29-48	Vokoun/Leclaire	15,416
50	1/24	VAN	W	18-30-02	6-5	25,38p,13p,4p,38p,10	Letowski	4-9	4-6	43-33	Denis/Auld	16,192
51 52	1/27 1/28	MIN NSH	W W	19-30-02 20-30-02	4-3 4-3	6,4p,61,91 9,61p,15s,9	Fedorov Vyborny	1-9 1-3	4-6 6-9	25-28 24-27	Leclaire/Roloson Denis/Vokoun	17,153 18,136
53	2/1	at CGY	SOW	21-30-02	2-1	13p,40x	Balastik	1-5	2-2	20-37	Denis/Kiprusoff	19,289
54	2/2	at EDM	SOW	22-30-02	2-1	13,25x	Chimera	0-4	6-6	19-28	Denis/Markkanen	16,839
55 56	2/6 2/8	at VAN LAK	L W	22-31-02 23-31-02	4-7 7-4	61,13p,97,61p 10,10,40p,25,9p,91,25	Sedin Vyborny	2-9 2-5	6-11 3-3	33-38 36-27	Auld/Denis Denis/Garon	18,630 16,162
57	2/0	COL	L VV	23-31-02	7-4 1-4	38	Svatos	0-2	3-3 1-3	29-27	Budaj/Denis	18,136+
58	2/11	at NSH	Ļ	23-33-02	2-5	61,13	Upshall	0-4	4-6	25-36	Vokoun/Denis	17,113
59 60	3/2 3/4	at COL at LAK	L L	23-34-02 23-35-02	0-1 2-3	- 13,13	Clark Cammalleri	0-6 0-6	6-7 6-7	24-40 26-35	Aebischer/Leclaire Garon/Denis	18,007 17,238
61	3/5	at ANA	SOW	24-35-02	3-2	40p,13p,61x	Nash	2-9	5-6	34-45	Leclaire/Giguere	16,124
62	3/7	CHI	L	24-36-02	1-3	27	Sharp	0-4	4-4	28-44	Anderson/Denis	16,137
63 64	3/9 3/11	PHX EDM	W OTW	25-36-02 26-36-02	5-4 4-3	61p,38,13,20,25 10,91,13,97	Chimera Klesla	1-7 0-6	4-5 4-6	30-33 31-27	Leclaire/Joseph Denis/Roloson	17,066 18,136+
65	3/11	at STL	OTL	26-36-02	4-3 2-3	61,25	Backman	0-6	5-7	30-31	Lalime/Leclaire	12,130+
66	3/15	at CHI	L	26-37-03	2-3	45,61p	Calder	1-5	3-3	35-29	Khabibulin/Denis	10,130
67 68	3/17 3/19	VAN ANA	L L	26-38-03 26-39-03	2-3 3-4	6p,27 13p,49,61	Morrison Lupul	1-6 1-9	3-5 5-6	24-33 28-29	Auld/Leclaire Giguere/Denis	16,163 16,519
69	3/19	PHX	Ĺ	26-40-03	3- 4 2-5	52p,91	Doan	1-4	3-0 4-5	33-36	Joseph/Leclaire	15,581
70	3/24	CGY	W	27-40-03	3-2	27,13,25	Chimera	0-7	7-8	28-28	Denis/Kiprusoff	17,041
71 72	3/25	at DET	SOW	28-40-03	5-4	97,9,61,27,40x	Balastik	0-2	3-3	27-44	Leclaire/Osgood	20,006
72 73	3/28 3/31	SJS at STL	W W	29-40-03 30-40-03	4-1 4-2	61,61p,42,27 40,25,61,61p	Nash Nash	1-2 1-4	5-5 6-6	23-29 20-30	Denis/Toskala Leclaire/Lalime	16,094 14,101
74	4/1	CHI	W	31-40-03	5-2	13,42,40,42p,9s	Balastik	1-7	6-7	24-29	Denis/Anderson	17,394
75 76	4/3	at NSH	W	32-40-03	3-1	27s,25,42	Chimera	0-8	9-10	28-37	Leclaire/Mason	12,073
76 77	4/7 4/8	at DET DET	SOL L	32-40-04 32-41-04	5-6 2-4	61p,42,49,61,61 38,27	Holmstrom Williams	1-3 0-2	2-3 4-4	23-36 29-30	Legace/Denis Osgood/Leclaire	20,066 18,136+
78	4/11	at DAL	L	32-42-04	2-3	15,91	Svoboda	0-4	5-7	17-26	Turco/Denis	18,543
79	4/13	STL	W	33-42-04	4-1	91p,42,47,27	Hartigan	1-7	5-5	31-27	Leclaire/Bacashihua	16,262
80 81	4/15 4/16	CHI at CHI	W L	34-42-04 34-43-04	5-2 3-4	49,42,9,9,61 9,61p,91s	Vyborny Calder	0-4 1-5	2-2 9-11	29-36 16-41	Denis/Khabibulin Anderson/Leclaire	16,555 10,733
82	4/18	DAL	W	35-43-04	5-4	9,10,5,42p,91p	Fedorov	2-5	4-5	31-36	Denis/Hedberg	17,103

2003-04 FINAL STATS

General Manager: I	Doug Ma	acLean	Head Co	ach: Dou	g MacLe	ean / Gera	d Gallant	Captair	: Luke Rich	nardson					
PLAYER	POS		GP	TOI	G	Α	PTS	+/-	. PII	и рг	, s	H GW	•	iT S	S %
Rick Nash	LW		80	17:37	41	16	57	-35) 7		2 269	15.2
David Vyborny	RW		82	20:22	22	31	53	-26				4 2		0 158	13.9
Nikolai Zherdev *	LW		57	16:10	13	21	34	-11) 1		0 137	9.5
Todd Marchant	C		77	20:38	9	25	34	-17	-			D 2		0 163	5.5
Trevor Letowski	RW		73	16:19	15	17	32	-12) 1		0 105	11.9
Geoff Sanderson +	LW		67	16:20	13	16	29	-12 -9) 1		0 120	6.8
Anders Eriksson	D		66	20:42	7	20	27	- 9 -6) 1		1 84	8.3
Andrew Cassels	C		58	19:17	6	20	26	-0 -24				0		1 91	6.6
Manny Malhotra	C	CBJ	56	14:47	12	13	26 25	-24 -5) 2		0 103	11.7
Mailing Mailiotra	C	TOT	65	13:48	12	13	25 25	-5 -7) 2		0 103	11.7
Dutan Halatanan	_							-				-			
Brian Holzinger	C	CBJ	13	15:17	1	0	1	-4 21				0 0		0 14	7.1
Leads Coul	_	TOT	74	16:33	7	15	22	-31				1 1		0 96	7.3
Jaroslav Spacek	D		58	23:26	5	17	22	-13				1 2		0 108	4.6
Tyler Wright	C		68	14:34	9	9	18	-19				3		0 109	8.3
Darryl Sydor	D		49	21:54	2	13	15	-19				0		0 80	2.5
Rostislav Klesla	D		47	18:19	2	11	13	-16) 1		0 74	2.7
Alexander Svitov	C	CBJ	29	12:39	2	6	8	-8		-		0		0 36	5.6
		TOT	40	11:43	2	9	11	-8				0 0		0 52	3.8
Lasse Pirjeta +	C		57	10:46	2	8	10	-6	20			0 0		0 78	2.6
Derrick Walser	D		27	18:23	1	8	9	-6				0		0 35	2.9
Aaron Johnson *	D		29	15:01	2	6	8	-2) 1		0 33	6.1
Duvie Westcott	D		34	21:10	0	7	7	-15				0 0		0 43	0.0
Jody Shelley	LW		76	7:14	3	3	6	-10) 22	8 1	(0 0		0 62	4.8
Luke Richardson	D		64	20:07	1	5	6	-11	48	3 0	() 1		0 34	2.9
Mark Hartigan *	C		9	16:18	1	3	4	-2	6	1	(0 0		0 15	6.7
Espen Knutsen	C		14	15:27	0	4	4	-5	2	0	(0 0		0 11	0.0
Scott Lachance	D		77	18:58	0	4	4	-23	3 44	1 0	(0 0		0 35	0.0
David Ling	RW		50	7:45	1	2	3	-3		3 0	(0 0		0 45	2.2
Tim Jackman *	RW		19	9:55	1	2	3	-7	16	5 0	(0 0		0 18	5.6
Kent McDonell *	RW		29	10:17	1	2	3	-7	36	5 0	(0 0		0 23	4.3
Andrej Nedorost	LW		9	13:02	2	0	2	0	6	0	(0 0		0 16	12.5
Brad Moran *	C		2	10:03	1	1	2	-1	2	0	(0 0		0 4	25
Todd Rohloff +	D		24	19:14	0	2	2	-12	2 8	0		0 0		0 16	0.0
Donald MacLean	C		4	11:41	1	0	1	-1	0	0		0 0		0 10	10
Dan Fritsche *	C		19	8:24	1	0	1	-5	12	2 0		0 0		0 19	5.3
Jeremy Reich *	C		9	7:38	0	1	1	-3	20) 0	(0 0		0 3	0.0
Darrel Scoville	D		8	19:14	0	1	1	-4	6	0	(0 0		0 5	0.0
Zenith Komarniski *	D		2	14:48	0	0	0	0	0	0	(0		0 1	0.0
Mike Pandolfo *	LW		3	8:18	0	0	0	-2	0	0		0		0 3	0.0
Greg Mauldin *	C		6	8:47	Ö	0	0	-2	4			0		0 6	0.0
Joe Motzko *	RW		2	7:15	Ö	0	0	0	0			0		0 1	0.0
Jamie Pushor +	D		7	13:12	Ö	Ö	Ö	-2	-	-		0		0 6	0.0
J-L Grand-Pierre +	RW		16	7:25	0	0	0	-3				0		0 15	0.0
TOTALS	1111		82	7.23	198	331	529	J	1,20			5 28		4 2,535	7.8
GOALTENDERS		GP	MIN	w	L	ОТ	so	GA	SA	SV	GAA	SV%	Α	PTS	PIM
Marc Denis		66	3,796	21	36	7	5	162	1,970	1,808	2.56	.918	2	2	10
Fred Brathwaite		21	1,050	4	11	1	0	59	574	515	3.37	.897	0	0	2
Pascal Leclaire *		2	119	0	2	0	0	7	69	62	3.52	.898	0	0	0
TOTALS		89	4,965	25	49	8	5	228	2,619	2,385	2.76	.911	2	2	12

+Traded Player * Rookie

2003-04 SEASON NOTES

- Posted a 25-45-8-4 record (62 pts.) in their fourth NHL season, finishing fourth in the Central Division, 14th in the Western Conference and 27th in the NHL.
- Gerard Gallant took over as interim head coach on Jan. 1 and led the club to a 16-24-4-1 record, including a season-high and club record-tying four consecutive wins from Mar. 21-27.
- The Blue Jackets successfully killed off 287-of-337 opponent power plays for an 85.2 percent penalty killing percentage, which ranked ninth in the NHL and was the second-highest in club history. Columbus killed off 134-of-152 at home (88.2 pct./4th in NHL) and 153-of-185 on the road (82.7 pct./17th in NHL). The club finished the season by killing off 68-of-73 (93.2 pct.) over the final 17 games.
- The Blue Jackets dressed 12 different players who were born in the 1980s with those players accounting for 43.5 percent of the club's goals (77-of-177). Columbus dressed all four of its first round draft picks D Rostislav Klesla (2000), G Pascal Leclaire (2001), LW Rick Nash (2002) and RW Nikolai Zherdev (2003) for the first time vs. San Jose on Dec. 31 and all four played in their first game together at Phoenix on Feb. 20.
- Left wing Rick Nash won the Rocket Richard trophy as the NHL's leading goal scorer (41 tied with Atlanta's Ilya Kovalchuk and Calgary's Jarome Iginla), becoming the youngest player in NHL history to lead the league in goal scoring. The 19-year-old finished the season with 41-16-57 in 80 games and also led the NHL with a team-record 19 power play goals. He was the first teenager to play in the All-Star Game since Quebec's Owen Nolan (19 years, 340 days) and Pittsburgh's Jaromir Jagr (19 years, 337 days) in 1992.
- Right wing Nikolai Zherdev made his Blue Jackets debut on Dec. 2 and went on to tally 13-21-34 and 54 PIM in 57 games. He ranked in the top 10 among NHL rookies in points per game (3rd, 0.60), assists (5th), points (T-6th), power play goals (sixth-T), shots (sixth-T, 137) and goals (ninth-T) and had 1-1-2 in the YoungStars Game as part of the NHL's All-Star Weekend.
- Right wing David Vyborny led the club with four shorthanded goals, which tied for fourth in the NHL and established a new club record (Mike Sillinger 3, 2002-03). He set career marks to finish second on the club in goals and points with 22-31-53 in 82 games. He led the club in assists and was the only player to compete in every game, extending his consecutive games played streak to 162. He notched his first career hat trick on Nov. 7 vs. Atlanta, tied a team record with five points (1-4-5) on Feb. 28 vs. Colorado and was named the NHL Player of Week (Feb. 23-29).

RECORD BOO

2003-04 RESULTS

GM	DATE	OPPONENT	RESULT	RECORD	SCORE	CBJ GOAL SCORERS	W/T GOAL	PP	PK	SF-SA	W-L GOALIE	ATTN.
1	10/9	at ATL	L	0-1-0-0	1-2	38	Tamer	0-6	7-8	27-27	Nurminen/Denis	17,918
2	10/11	NYR	W	1-1-0-0	5-0	10,9p,20,61p,5p	Letowski	3-11	3-3	36-25	Denis/Markkanen	18,136+
3 4	10/13 10/16	VAN CHI	W W	2-1-0-0 3-1-0-0	3-2 2-1	9p,26,61 61p,26p	Nash Marchant	1-4 2-7	4-4 3-3	26-29 36-31	Denis/Cloutier Denis/Thibault	16,580 16,158
5	10/18	at NSH	L VV	3-1-0-0	2-1	32,9p	G. Johnson	1-5	3-3 4-4	28-33	Vokoun/Brathwaite	10,138
6	10/22	at DET	Ĺ	3-3-0-0	1-4	61	Datsyuk	0-5	1-2	19-28	Legace/Denis	20,066
7	10/23	TBL	Ļ	3-4-0-0	0-1	-	Lecavalier	0-4	2-2	20-28	Grahame/Denis	16,542
8 9	10/25 10/28	DAL at VAN	L L	3-5-0-0 3-6-0-0	2-3 3-6	61p,38 9,5,61	Dimaio Chubarov	1-8 0-5	1-1 1-2	27-34 19-28	Turco/Denis Hedberg/Brathwaite	18,136+ 18,630
10	10/28	at EDM	OTL	3-6-0-1	3-4	61,9s,61p	Isbister	1-4	5-5	22-41	Salo/Denis	15,946
11	11/1	at CGY	L	3-7-0-1	0-3	-	Leopold	0-5	2-3	15-34	McLennan/Denis	14,539
12	11/7	ATL	W	4-7-0-1	4-2	9,8,9,9s	Vyborny	0-6	4-5	23-14	Denis/Dafoe	16,827
13 14	11/9 11/11	CGY at MTL	W T	5-7-0-1 5-7-1-1	4-3 1-1	45p,45,25p,8p 61p	Sanderson Nash	3-8 1-3	5-5 5-5	28-45 36-31	Denis/Sabourin Denis/Garon	17,957 18,765
15	11/11	at OTT	Ĺ	5-8-1-1	2-5	10p,9s	Hossa	1-9	7-12	17-35	Lalime/Brathwaite	15,297
16	11/14	BOS	Ĺ	5-9-1-1	0-4	-	McGillis	0-3	1-2	24-27	Potvin/Denis	18,136+
17	11/16	PHX	Ţ	5-9-2-1	2-2	61p,25	Cassels	1-4	3-4	27-31	Denis/Burke	16,631
18 19	11/19 11/20	at DET DET	L W	5-10-2-1 6-10-2-1	1-5 3-0	8p 61,25,49	Hull Nash	1-3 0-3	4-5 3-3	38-42 24-25	Legace/Denis Denis/Legace	20,066 18,136+
20	11/20	NYI	W	7-10-2-1	2-1	61,26	Marchant	0-5 0-5	5-5 6-6	29-25	Brathwaite/DiPietro	16,130+
21	11/25	EDM	Ť	7-10-3-1	3-3	27,8p,10p	Dvorak	2-5	4-4	34-34	Denis/Conklin	16,465
22	11/26	at NSH	L	7-11-3-1	2-4	61,27	Orszagh	0-3	7-8	28-33	Vokoun/Denis	10,185
23	11/29	WSH	L W	7-12-3-1	3-5	61,28,61p	Bondra	1-4	1-2	28-24	Kolzig/Denis	17,158
24 25	12/2 12/4	ANA NSH	VV L	8-12-3-1 8-13-3-1	2-1 2-4	9p,61p 13,61	Nash G. Johnson	2-6 0-3	3-3 4-4	32-31 39-24	Denis/Gerber Vokoun/Denis	16,525 16,166
26	12/6	at COL	Ĺ	8-14-3-1	1-5	61	Sakic	0-6	1-4	36-38	Sauve/Denis	18,007
27	12/10	PHI	T	8-14-4-1	1-1	27	Kapanen	0-2	5-5	20-41	Brathwaite/Boucher	17,063
28	12/12	STL	OTL	8-14-4-2	2-3	25,61p	Weight	1-6	1-2	32-33	Johnson/Brathwaite	17,892
29 30	12/13 12/16	at PIT at STL	L OTL	8-15-4-2 8-15-4-3	3-5 1-2	23p,13,10 25p	Holzinger Tkachuk	1-4 1-4	3-5 3-4	26-25 27-37	Caron/Brathwaite Osgood/Denis	11,989 16,091
31	12/10	CGY	L	8-16-4-3	1-2	61	Lombardi	0-13	6-6	34-21	Kiprusoff/Denis	16,561
32	12/20	at MIN	Ĺ	8-17-4-3	2-5	8,10	Zyuzin	0-5	1-1	29-35	Roloson/Denis	18,568
33	12/23	PHX	L	8-18-4-3	1-2	61	Tanabe	0-5	1-2	28-26	Burke/Brathwaite	16,993
34 35	12/26 12/27	at CHI DAL	W L	9-18-4-3 9-19-4-3	4-1 3-4	9,27,61,9 13,61,20	Malhotra Matvichuk	0-2 0-3	2-2 2-3	33-31 24-18	Brathwaite/Leighton Turco/Denis	13,517 17,419
36	12/27	STL	Ĺ	9-19-4-3	2-3	8p,26p	R. Johnson	0-3 2-6	2-3 4-5	25-34	Johnson/Denis	17,419
37	12/31	SJS	Ĺ	9-21-4-3	0-1	-	McCauley	0-4	3-3	26-29	Nabokov/Denis	18,136+
38	1/2	at TBL	W	10-21-4-3	2-0	44,27	Klesla	0-1	1-1	15-37	Denis/Grahame	13,609
39 40	1/3 1/6	at FLA at COL	L L	10-22-4-3 10-23-4-3	0-1 0-6	-	Weiss Blake	0-4 0-7	3-3 1-2	42-34 35-36	Luongo/Denis Aebischer/Brathwaite	15,874 18,007
41	1/8	at SJS	OTW	11-23-4-3	3-2	- 28,42p,61p	Nash	2-6	3-3	25-36	Denis/Nabokov	14,549
42	1/10	at LAK	T	11-23-5-3	2-2	2p,26	Klatt	1-3	0-2	33-32	Denis/Cechmanek	18,118
43	1/11	at ANA	Ţ	11-23-6-3	2-2	13,61	Nash	0-5	7-7	37-43	Gerber/Denis	15,559
44 45	1/15	at STL	L OTW	11-24-6-3	3-5	13p,26,8	Boguniecki	1-5 1-6	2-4	26-26	Divis/Denis	17,709
45 46	1/16 1/18	LAK EDM	T	12-24-6-3 12-24-7-3	3-2 4-4	8,61p,61 9,28,13p,61p	Nash Brewer	2-7	1-1 3-4	31-24 38-30	Denis/Cechmanek Denis/Conklin	17,238 18,136+
47	1/21	STL	W	13-24-7-3	3-1	26p,27,27	Malhotra	1-6	5-5	30-28	Denis/Osgood	16,242
48	1/22	at CHI	L	13-25-7-3	0-7	-	Moen	0-2	4-5	30-39	Anderson/Brathwaite	11,347
49 50	1/24	CHI	W	14-25-7-3	4-3	61p,27,61p,28	Wright	2-13	4-5	34-23	Denis/Anderson	18,136+
50 51	1/27 1/29	NJD NSH	L L	14-26-7-3 14-27-7-3	3-4 4-6	61p,28,41 8p,10,10p,28p	Gionta Walker	1-5 3-6	2-3 3-6	31-39 31-31	Brodeur/Denis Vokoun/Brathwaite	18,136+ 16,335
52	1/31	MIN	OTW	15-27-7-3	2-1	9p,2	Eriksson	1-3	5-5	29-32	Denis/Roloson	18,136+
53	2/2	at PHX	Ţ	15-27-8-3	3-3	2,9s,2	Eriksson	0-4	6-6	29-32	Denis/Boucher	12,291
54	2/4 2/11	at DAL LAK	L OTW	15-28-8-3	0-1 3-2	- 2m 470	Arnott	0-4 1-6	4-4	18-29 34-32	Turco/Denis Denis/Cechmanek	18,012 16,221
55 56	2/11	at TOR	L	16-28-8-3 16-29-8-3	3-2 1-4	3p,47,9 26	Vyborny Roberts	0-3	1-1 3-5	34-32 19-28	Belfour/Denis	19,356
57	2/14	SJS	OTL	16-29-8-4	1-2	8	Sturm	0-4	4-4	24-50	Nabokov/Denis	18,136+
58	2/16	NSH	W	17-29-8-4	4-2	27,27p,3s,17	Spacek	1-5	4-4	23-34	Denis/Vokoun	17,340
59	2/18 2/20	at ANA	L	17-30-8-4	1-3 2-3	8 10,3	Prospal Langkow	0-5 0-6	5-5 5-6	20-34	Giguere/Denis Pelletier/Leclaire	12,898 14,327
60 61	2/20	at PHX at LAK	L L	17-31-8-4 17-32-8-4	2-3 3-4	45,61,61	Langkow	0-6	5-6	28-31 21-42	Huet/Denis	18,118
62	2/23	at SJS	Ĺ	17-33-8-4	2-4	44,2	Cheechoo	0-3	4-5	26-38	Nabokov/Leclaire	14,886
63	2/25	CHI	L	17-34-8-4	3-4	9,2,28p	Calder	1-5	4-4	42-28	Anderson/Denis	17,220
64	2/27	at CHI	W OTW	18-34-8-4	4-3	46,9p,8,22	Richardson	1-5	4-6	29-36	Brathwaite/Leighton	12,477
65 66	2/28 3/2	COL at CAR	OTW W	19-34-8-4 20-34-8-4	5-4 3-0	9p,8,13p,27,3p 61p,10,27	Spacek Nash	3-7 1-4	4-5 4-4	44-36 17-25	Denis/Sauve Denis/Weekes	18,136+ 9,839
67	3/3	at DAL	Ë	20-35-8-4	2-4	61p,61p	Guerin	2-3	3-3	17-36	Tugnutt/Denis	18,008
68	3/6	VAN	L	20-36-8-4	0-4	-	Ohlund	0-6	2-2	32-24	Hedberg/Denis	18,136+
69	3/8	CAR	L	20-37-8-4	1-4	61p	Cole	1-5	3-4	28-38	Irbe/Brathwaite	16,411
70 71	3/11 3/13	DET at STL	L L	20-38-8-4 20-39-8-4	2-4 3-5	10,13 16,10,10	Hull Tkachuk	0-5 0-3	4-4 3-5	33-35 22-32	Joseph/Denis Osgood/Denis	18,136+ 19,661
72	3/14	at MIN	Ĺ	20-40-8-4	2-3	9p,10p	Daigle	2-2	6-6	21-30	Fernandez/Denis	18,568
73	3/16	at EDM	L	20-41-8-4	2-3	16,25	Moreau	0-4	3-3	23-27	Conklin/Denis	16,839
74 75	3/18	at CGY	L	20-42-8-4	0-2	- 10 61 12 26 - 12	Lombardi	0-7	4-4	23-35	Kiprusof/Denis	17,479
75 76	3/21 3/24	at VAN MIN	W W	21-42-8-4 22-42-8-4	5-4 2-0	19,61,13,26p,13 47,61	Zherdev A. Johnson	1-3 0-2	6-6 8-8	23-31 23-20	Denis/Hedberg Denis/Roloson	18,630 17,732
70 77	3/24	ANA	W	23-42-8-4	3-1	9,28,13	Wright	0-2	6-6 4-5	29-44	Brathwaite/Gerber	18,136+
78	3/27	at NSH	OTW	24-42-8-4	3-2	61,13p,28	Wright	1-5	7-7	32-37	Denis/Vokoun	17,113
79	3/29	at BUF	L	24-43-8-4	0-6	-	Kalinin	0-5	3-3	23-39	Biron/Brathwaite	15,263
80 81	3/31 4/2	DET COL	L L	24-44-8-4 24-45-8-4	2-3 2-4	10,36 13p,3	Lang Svatos	0-7 1-5	1-1 3-4	32-30 39-40	Legace/Denis Aebischer/Denis	18,136+ 18,136+
82	4/2	at DET	W	25-45-8-4	4-1	2p,61,10,9	Nash	1-2	3-4 4-4	17-33	Denis/Legace	20,066
						*					_	

2002-03 FINAL STATS

General Manager: Doug MacLean Head Coach: Dave King / Doug MacLean Captain: Ray Whitney																	
PLAYER	POS		GP	TOI	G	Α	PT9	+	'- I	PIM F	P	SH	GW		GΤ	S	S %
Ray Whitney	LW		81	21:00	24	52	76	-2	6	22	8	2	2		1	235	10.2
Andrew Cassels	C		79	19:51	20	48	68	-4	ļ	30	9	1	5		0	113	17.7
Geoff Sanderson	LW		82	18:43	34	33	67	-4	ļ	34 1	5	2	2		0	286	11.9
David Vyborny	RW		79	16:20	20	26	46	1.	2	16	4	1	4		0	125	16.0
Jaroslav Spacek	D		81	24:47	9	36	45	-2	3	70	5	0	1		0	166	5.4
Mike Sillinger	C		75	19:08	18	25	43	-2	1	52	9	3	3		0	128	14.1
Rick Nash *	LW		74	13:56	17	22	39	-2	7	78	5	0	2		0	154	11.0
Tyler Wright	C		70	16:07	19	11	30	-2	5	113	3	2	3		0	108	17.6
Grant Marshall +	RW		66	13:56	8	20	28	-8	3	71	3	0	2		0	96	8.3
Lasse Pirjeta	LW		51	11:28	11	10	21	-4	ļ	12	2	0	2		0	80	13.8
Derrick Walser *	D		53	14:51	4	13	17	-9)	34	3	0	2		0	86	4.7
Rostislav Klesla	D		72	18:45	2	14	16	-2	2	71	0	0	0		0	89	2.2
Sean Pronger	C		78	11:31	7	6	13	-2	6	72	1	0	0		0	67	10.4
Luke Richardson	D		82	23:31	0	13	13	-1	6	73	0	0	0		0	56	0.0
Espen Knutsen	C		31	16:44	5	4	9	-1	5	20	3	0	1		0	28	17.9
Matt Davidson *	RW		34	11:48	4	5	9	-1	2	18	0	0	0		0	28	14.3
Hannes Hyvonen	RW		36	10:02	4	5	9	-1	1	22	0	0	0		0	48	8.3
Duvie Westcott *	D		39	18:40	0	7	7	-3	3	77	0	0	0		0	27	0.0
David Ling	RW		35	7:56	3	2	5	-6	5	86	0	0	0		0	37	8.1
Jody Shelley	LW		68	6:07	1	4	5	-1	5	249	0	0	0		0	39	2.6
Tomi Kallio	RW		12	14:52	1	2	3	-7	7	8	0	0	0		0	20	5.0
Darren Van Impe	D		14	18:28	1	1	2	-6	5	10	0	1	0		1	11	9.1
J-L Grand-Pierre	D		41	13:38	1	0	1	-6	5	64	0	0	0		0	32	3.1
Andrej Nedorost *	C		12	9:15	0	1	1	-6	5	4	0	0	0		0	10	0.0
Jamie Allison	D		48	11:56	0	1	1	-1	5	99	0	0	0		0	23	0.0
Scott Lachance	D		61	20:00	0	1	1	-2	0	46	0	0	0		0	35	0.0
Mathieu Darche	LW		1	6:57	0	0	0	-		0	0	0	0		0	0	0.0
Darrel Scoville	D		2	14:30	0	0	0	C	1	4	0	0	0		0	1	0.0
Kent McDonell *	RW		3	8:40	0	0	0	-		0	0	0	0		0	4	0.0
Blake Bellefeuille *	C		3	7:00	0	0	0	C	1	0	0	0	0		0	0	0.0
Kevin Dineen	RW		4	10:40	0	0	0	C	1	12	0	0	0		0	7	0.0
Paul Manning *	D		8	13:02	0	0	0	C	1	2	0	0	0		0	4	0.0
TOTALS			82		213	362	575	;	1,	,498 7	1	12	29		2	2,143	9.9
GOALTENDERS		GP	MIN	W	L	ОТ	SO	GA	SA	sv	GAA	SV%		Α		PTS	PIM
Marc Denis		77	4,511	27	41	8	5	232	2,404	2,172	3.09	.903		0		0	6
Jean-Francois Labbe		11	451	2	4	0	0	27	233	206	3.59	.884		0		0	2
TOTALS		82	4,984	29	45	8	5	263	2,641	2,378	3.17	.900)	0		0	8

+Traded Player * Rookie

2002-03 SEASON NOTES

- Posted 29-42-8-3 record (69 pts.) in their third NHL season, finishing fifth in the Central Division, 15th in the Western Conference and 28th in the NHL under head coaches Dave King and Doug MacLean. The club went 14-20-4-2 under King and 15-22-4-1 with MacLean.
- Set franchise record with 29 wins, surpassing inaugural season total of 28, while the club's 69 points represented a 12-point improvement from 2001-02 and fell just two shy of the club record of 71 set in 2000-01.
- Established franchise record for home wins and points in a season after registering 20-14-5-2 record (47 pts.) at Nationwide Arena. The Jackets set a franchise record regulation unbeaten streak at home from Jan. 20-Feb. 12 (4-0-2-0) and also had a five-game streak from Oct. 27-Nov. 9 (4-0-0-1). The club averaged 17,744 fans per game, including 23 sellouts.
- Won three consecutive road games for the first time in franchise history (2-1 at Minnesota on Jan. 8, 3-2 at Vancouver on Jan. 10 and 7-2 at Calgary on Jan. 11).
- Despite being the last team in the NHL to record a overtime win in 2002-03 (2-1 at Montreal on Feb. 13), Columbus finished the campaign with a 5-1-2 record in its last eight overtime contests and 4-3-8 overall.
- · Netted a franchise record 71 power play goals and finished fourth in the NHL in penalty killing on home ice with a 86.5% success rate. The club also set a record with 12 shorthanded goals, tying for second best in the League. Mike Sillinger led the club with three shorthanded tallies and finished tied for second in the NHL with six shorthanded points.
- · Goaltender Marc Denis set the NHL record for minutes played with 4,511 in 77 games, surpassing the mark of 4,433 set by New Jersey's Martin Brodeur in 1995-96. He also led the NHL in appearances, shots faced (2,404) and saves (2,172). His 77 games are tied for second on the all-time list, trailing only St. Louis' Grant Fuhr who appeared in 79 during the 1995-96 campaign. He had consecutive games started streaks of 21 (Nov. 27-Jan. 10), 20 (Oct. 10-Nov. 22), 16 (Jan. 13-Feb. 19) and 15 (Feb. 23-Mar. 24). He failed to start in consecutive games just once this season (Mar. 25 at Los Angeles and Mar. 28 at Edmonton).
- Left wing Ray Whitney became the second Blue Jacket to appear in the NHL All-Star Game. He tallied 24-52-76 in 81 games to set club records for points, assists and multi-point games (19) in a season. Whitney tied for first in the NHL with 34 power play assists.
- Left wing Geoff Sanderson topped the 30-goal mark for the sixth time in his NHL career and second time with the Blue Jackets. He established a team record with 34 goals.
- Defenseman Jaroslav Spacek shattered the club record for points by a defenseman by collecting 9-36-45 in 81 games.
- Center Tyler Wright became the first Jacket to net multiple hat tricks in a season, notching three-goal games on Oct. 27 vs. Los Angeles and Mar. 20 vs. Toronto.

RECURU BUU

2002-03 RESULTS

GM	DATE	OPPONENT	RESULT	RECORD	SCORE	CBJ GOAL SCORERS	W/T GOAL	PP	PK	SF-SA	W-L GOALIE	ATTN.
1	10/10	CHI	W	1-0-0-0	2-1	61,16p	Sillinger	1-6	6-7	33-32	Denis/Thibault	18,136+
2 3	10/12 10/14	at NJD PHX	L L	1-1-0-0 1-2-0-0	2-3 2-4	19p,34	Elias Wilson	1-6 1-11	9-9 6-9	20-23 32-36	Brodeur/Denis Boucher/Denis	17,098 18,136+
4	10/14	at STL	Ĺ	1-2-0-0	2-4 1-7	21p,3 3p	Boguniecki	1-11	6-10	23-33	Divis/Denis	14,708
5	10/19	FLA	W	2-3-0-0	4-1	29p,9,25p,8	Vyborny	2-4	6-6	22-27	Denis/Luongo	17,424
6 7	10/23 10/25	TBL SJS	T L	2-3-1-0 2-4-1-0	2-2 4-5	8,8p 29p,14p,14,24	Andreychuk Damphousse	1-8 2-4	5-6 5-6	26-27 24-38	Hodson/Labbe Kiprusoff/Denis	17,306 16,802
8	10/23	LAK	W	3-4-1-0	4-3 5-1	8,28,24,28s,28p	Wright	2- 4 1-6	3-0 4-4	33-25	Denis/Storr	17,106
9	10/29	at CHI	L	3-5-1-0	2-3	3,21	Arnason	0-3	4-4	22-22	Thibault/Denis	10,203
10 11	11/1 11/3	DAL BUF	W W	4-5-1-0 5-5-1-0	4-2 3-2	14,16p,25p,28 28,25p,23p	Cassels Walser	2-8 2-7	7-7 5-5	28-40 26-32	Denis/Tugnutt Denis/Biron	17,203 18,136+
12	11/5	WSH	OTL	5-5-1-0 5-5-1-1	3-2 3-4	8p,28p,14p	Bondra	2-7 3-7	2-3	29-37	Charpentier/Denis	16,532
13	11/7	at STL	W	6-5-1-1	5-2	8,23p,25p,14,25s	Cassels	2-6	5-5	31-28	Denis/Brathwaite	17,278
14 15	11/9 11/12	NYR at COL	W	7-5-1-1 7-6-1-1	6-3 4-5	61,24,61,8,19,28s	Sanderson	0-4 2-4	6-6 6-7	25-34 35-51	Denis/Blackburn	18,136+ 18,007
16	11/12	ANA	L L	7-0-1-1 7-7-1-1	4-3 2-3	16s,8p,8p,3 8p,28	Reinprecht Rucchin	2- 4 1-4	2-3	28-44	Roy/Denis Giguere/Denis	17,398
17	11/16	at NSH	T	7-7-2-1	1-1	8	Legwand	0-1	3-3	25-34	Denis/Dunham	14,730
18	11/17	at DAL	OTL W	7-7-2-2 8-7-2-2	2-3 3-2	8,14	Turgeon	0-1 2-6	4-4 6-6	15-42 20-28	Turco/Denis	18,532
19 20	11/20 11/22	STL at BUF	VV L	8-7-2-2 8-8-2-2	3-2 4-5	16p,29p,9 14s,23,9,20	Vyborny Patrick	2-6 0-6	6-6	20-28	Denis/Barrasso Miller/Denis	18,136 15,711
21	11/23	at OTT	L	8-9-2-2	2-5	9,41	Hossa	0-2	3-3	39-30	Prusek/Labbe	15,684
22 23	11/27 11/29	EDM at NYI	L W	8-10-2-2 9-10-2-2	1-3 4-2	61 14,25,14,61	Smyth Whitney	0-3 0-4	2-3 5-6	16-19 28-31	Salo/Denis Denis/Osgood	17,745 14,625
23 24	11/29	CAR	VV L	9-10-2-2 9-11-2-2	4-2 2-4	14,25,14,61 41,9p	Cole	0-4 1-4	3-6 4-5	28-31 27-42	Irbe/Denis	18,136
25	12/3	at NYR	L	9-12-2-2	3-5	9,41,25p	Lindros	1-4	4-4	31-35	Blackburn/Denis	17,802
26	12/6	at SJS	L	9-13-2-2	2-3	8s,8p	Damphousse	1-7	3-4	30-23	Nabokov/Denis	17,496
27 28	12/7 12/9	at LAK at PHX	W T	10-13-2-2 10-13-3-2	4-2 3-3	61p,14,23p,28 8,61,3	Walser Radivojevic	2-7 0-4	6-6 6-7	25-30 22-41	Denis/Potvin Denis/Boucher	18,118 9,639
29	12/12	NJD	Ŵ	11-13-3-2	4-2	25p,14p,9,28	Vyborny	2-5	3-3	29-42	Denis/Brodeur	18,136+
30	12/14	at DET	L	11-14-3-2	4-6	20,8,28,45	Fedorov	0-5	1-1	22-34	Joseph/Denis	20,058
31 32	12/19 12/20	CGY at CHI	W L	12-14-3-2 12-15-3-2	3-0 1-3	20,17,20p 19	Pirjeta Sullivan	1-4 0-6	6-6 4-4	27-29 29-30	Denis/Turek Thibault/Denis	17,230 14,389
33	12/23	DET	Ĺ	12-16-3-2	0-1	-	Draper	0-5	4-4	33-28	Joseph/Denis	18,136+
34	12/26	at DET	L	12-17-3-2	2-4	16s,16	Woolley	0-6	4-4	26-35	Joseph/Denis	20,058
35 36	12/28 12/29	STL at STL	L L	12-18-3-2 12-19-3-3	1-6 2-5	8 8s,8	Mellanby Rucinsky	0-4 0-5	2-3 2-4	27-32 26-38	Johnson/Denis Johnson/Denis	18,136+ 19,794
37	12/31	PIT	W	13-19-3-2	5-2	16,9p,25p,8p,25	Cassels	3-8	5-6	34-32	Denis/Hedberg	18,136+
38	1/3	at WSH	T	13-19-4-2	2-2	14s,9	Gonchar	0-7	3-4	28-32	Denis/Charpentier	14,602
39 40	1/4 1/6	PHX NSH	W L	14-19-4-2 14-20-4-2	2-0 1-5	16,19 16	Sillinger Legwand	0-4 0-4	3-3 4-6	25-23 22-34	Denis/Pelletier Vokoun/Denis	18,136+ 17,082
41	1/8	at MIN	W	15-20-4-2	2-1	8,29	Marshall	0-4	4-4	26-19	Denis/Roloson	18,568
42	1/10	at VAN	W	16-20-4-2	3-2	8,61p,28	Wright	1-4	4-5	24-29	Denis/Cloutier	18,422
43 44	1/11 1/13	at CGY at EDM	W L	17-20-4-2 17-21-4-2	7-2 5-8	19,25p,29,61p,9,20,20 61,16,14p,24,9	Marshall Laraque	2-6 1-2	6-7 1-2	25-30 16-40	Labbe/Turek Salo/Denis	14,827 16,057
45	1/15	ANA	Ĺ	17-21-4-2	3-4	29,25,16	Valicevic	0-8	2-2	30-32	Giguere/Denis	17,385
46	1/18	at BOS	L	17-23-4-2	2-7	25,3p	Girard	1-4	3-6	24-45	Shields/Denis	16,630
47 48	1/20 1/22	CHI at DAL	W L	18-23-4-2 18-24-4-2	5-1 2-4	19,9,61p,14,29 43,16p	Vyborny Young	1-5 1-4	3-3 6-6	26-38 19-26	Denis/Thibault Tugnutt/Denis	17,483 18,532
49	1/23	at COL	Ĺ	18-25-4-2	0-5		Morris	0-4	4-7	18-37	Roy/Denis	18,007
50	1/25	NYI	W	19-25-4-2	4-1	25p,20p,16p,28	Pirjeta	3-4	1-2	26-30	Denis/Snow	18,136+
51 52	1/28 1/30	COL NSH	T W	19-25-5-2 20-25-5-2	2-2 2-1	20,29 28,21	Tanguay Knutsen	0-3 0-3	4-4 4-5	19-36 19-34	Denis/Roy Denis/Vokoun	18,136+ 17,256
53	2/5	VAN	T	20-25-6-2	4-4	9,28,16p,27s	Jokela	1-7	5-6	28-40	Denis/Skudra	17,236
54	2/8	at NSH	L	20-26-6-2	2-3	21p,9p	Legwand	2-6	5-6	17-39	Vokoun/Denis	15,186
55 56	2/12 2/13	SJS at MTL	W OTW	21-26-6-2 22-26-6-2	1-0 2-1	61 8p,3p	Nash Spacek	0-4 2-4	4-4 5-5	28-38 26-39	Denis/Kiprusoff Denis/Theodore	17,822 20,123
57	2/15	CHI	L	22-20-6-2	1-7	16s	Dempsey	0-5	4-5	31-31	Passmore/Denis	18,136+
58	2/18	at PHX	L	22-28-6-2	2-5	9p,16p	Amonte	2-7	7-8	16-35	Boucher/Denis	12,667
59 60	2/19 2/21	at ANA at SJS	L L	22-29-6-2 22-30-6-2	0-2 0-6	-	Kariya Cheechoo	0-4 0-6	4-4 4-6	26-23 29-37	Giguere/Denis Nabokov/Labbe	11,641 17,347
61	2/23	at VAN	Ĺ	22-31-6-2	2-7	21p,8p	Bertuzzi	2-8	5-7	26-33	Cloutier/Denis	18,514
62	2/25	at NSH	L	22-32-6-2	0-5		Hulse	0-3	1-3	19-27	Vokoun/Denis	10,412
63 64	2/27 3/1	LAK EDM	W T	23-32-6-2 23-32-7-2	3-1 3-3	14p,14,14 61,9,14	Whitney Whitney	1-3 0-4	3-3 0-2	29-34 27-27	Denis/Storr Denis/Markkanen	18,136+ 18,136+
65	3/3	DET	Ĺ	23-32-7-2	2-3	14p,44	Shanahan	1-8	3-4	31-23	Legace/Denis	18,136+
66	3/6	VAN	OTW	24-33-7-2	5-4	14p,3p,14,8p,61	Nash	3-7	3-4	36-31	Denis/Auld	17,128
67 68	3/8 3/10	CGY at CAR	OTL L	24-33-7-3 24-34-7-3	2-3 5-6	19,44 9s,25,14p,9,8	lginla Defauw	0-6 1-3	4-5 3-5	28-29 40-24	Turek/Denis Weekes/Labbe	18,136+ 13,066
69	3/11	DAL	Ĺ	24-35-7-3	0-2	-	Dahlen	0-3	3-3	25-36	Tugnutt/Denis	17,130
70	3/13	COL	L	24-36-7-3	1-5	43	Sakic	0-4	7-7	21-31	Roy/Denis	17,256
71 72	3/15 3/17	MIN at ATL	W L	25-36-7-3 25-37-7-3	5-0 2-3	25,16p,43,25,14 20,8p	Cassels Heatley	1-3 1-7	5-5 8-8	32-24 29-31	Denis/Fernandez Nurminen/Denis	18,136+ 9,212
73	3/1/	TOR	OTW	26-37-7-3	4-3	28,61p,28p,28	Wright	2-9	4-5	32-32	Denis/Kidd	18,136+
74	3/22	ATL	L	26-38-7-3	2-3	61,20	Bartecko	0-3	2-3	38-26	Hnilicka/Denis	18,136+
75 76	3/24 3/25	at ANA at LAK	L OTW	26-39-7-3 27-39-7-3	0-5 2-1	- 3p,25	Leclerc Cassels	0-2 1-9	4-6 7-8	29-26 23-34	Giguere/Denis Labbe/Huet	15,507 17,493
76 77	3/23	at EDM	L	27-39-7-3	0-4	- -	Isbister	0-6	7-6 4-4	26-36	Markkanen/Labbe	16,839
78	3/29	at CGY	W	28-40-7-3	6-4	25,41,8p,8,8p,8	Sanderson	2-5	4-4	26-39	Denis/Turek	16,007
79 80	4/1 4/2	at PHI MIN	L W	28-41-7-3 29-41-7-3	0-4 3-0	- 16p,8p,61p	Johnsson Sillinger	0-3 3-7	7-7 8-8	10-29 24-27	Cechmanek/Denis Denis/Roloson	19,544 18,136+
81	4/4	DET	T	29-41-7-3	5-5	9,25,28,14,20	Datsyuk	0-4	o-o 5-6	35-35	Denis/Legace	18,136
82	4/6	at MIN	L	29-42-8-3	3-4	8,8p,9	Gaborik	1-4	2-3	20-23	Roloson/Denis	18,568

2001-02 FINAL STATS

General Manager:	Doug M	acLean	Head Co	ach: Dav	e King	Captain	: Lyle Odel	ein								
PLAYER	POS		GP	TOI	G	Α	PTS	+/	- Р	IM	PP	SH	GW	G	iT S	S %
Ray Whitney	LW		67	20:13	21	40	61	-2	2	12	6	0	3		0 210	10.0
Mike Sillinger	C		80	20:51	20	23	43	-3	5	54	8	0	5	(0 150	13.3
Espen Knusten	C		77	20:14	11	31	42	-2	3 4	47	5	2	1	(0 102	10.8
Grant Marshall	RW		81	15:27	15	18	33	-2) ;	36	6	0	4		1 152	9.9
David Vyborny	RW		75	15:27	13	18	31	-14	4	6	6	0	2	(0 103	12.6
Deron Quint	D		75	22:00	7	18	25	-3	4 :	26	3	0	1	(0 169	4.1
Tyler Wright	C		77	17:12	13	11	24	-4) 1	00	4	0	1		1 120	10.8
Jaroslav Spacek	D	CBJ	14	23:35	2	3	5	-9		24	1	1	1		0 29	6.9
		TOT	74	17:46	5	13	18	-4		53	1	1	2	(0 93	5.4
Lyle Odelein +	D		65	22:11	2	14	16	-2	3	89	0	0	0	(0 76	2.6
Geoff Sanderson	LW		42	16:49	11	5	16	-1:	5	12	5	0	2		0 112	9.8
Serge Aubin	LW		71	15:29	8	8	16	-2) :	32	1	0	1		0 86	9.3
Rostislav Klesla *	D		75	18:52	8	8	16	-6		74	1	0	0		1 102	7.8
Robert Kron	RW		59	15:58	4	11	15	-1-	4	4	1	0	0		0 92	4.3
Brett Harkins	C		25	12:38	2	12	14	-5		8	2	0	0		0 9	22.2
Kevin Dineen	RW		59	10:07	5	8	13	-6		52	0	0	0		0 73	6.8
Mattias Timander	D		78	19:51	4	7	11	-34	4 .	44	1	0	0	(0 68	5.9
Blake Sloan	RW		60	10:55	2	7	9	-18	3 .	46	0	0	0	(0 49	4.1
J-L Grand-Pierre	D		81	15:20	2	6	8	-2		90	0	0	0	(0 62	3.2
Jamie Pushor +	D		61	17:07	0	6	6	-10		54	0	0	0	(0 46	0.0
Jody Shelley *	LW		52	6:31	3	3	6	1	2	.06	0	0	0	(0 35	8.6
Radim Bicanek	D		60	13:31	1	5	6	-1:		34	0	0	0		0 43	2.3
Chris Nielsen	RW		23	10:46	2	3	5	-3		4	0	0	1		0 28	7.1
Sean Pronger	C		26	11:25	3	1	4	-4		4	0	0	0		0 25	12.0
Matt Davidson *	RW		17	14:33	1	2	3	-1		10	0	0	0		0 18	5.6
Jamie Heward	D		28	14:04	1	2	3	-9		7	0	0	0		0 38	2.6
Mathieu Darche *	LW		14	9:49	1	1	2	-5		6	0	0	0		0 15	6.7
Andrej Nedorost *	C		7	12:55	0	2	2	-3		2	0	0	0		0 12	0.0
Jamie Allison	D	CBJ	7	11:23	0	0	0	-4		28	0	0	0		0 2	0.0
	_	TOT	44	8:19	0	2	2	-7		52	0	0	0		0 16	0.0
Derrick Walser *	D		2	16:18	1	0	1	-2		0	0	0	0		0 2	50.0
Martin Spanhel *	LW		4	11:11	1	0	1	-2		2	0	0	0		0 6	16.7
Blake Bellefeuille *	C		2	8:21	0	1	1	1		0	0	0	0		0 2	0.0
Brad Moran *	C		3	7:38	0	0	0	0		0	0	0	0		0 2	0.0
Duvie Westcott *	D		4	15:07	0	0	0	-2		2	0	0	0		0 3	0.0
David Ling	RW		5	9:47	0	0	0	-1		7	0	0	0		0 5	0.0
TOTALS			82		164	274	438		1,	258	50	3	25		3 2,23	3 7.34
GOALTENDERS		GP	MIN	W	L	ОТ	SO	GA	SA	sv	GAA	SV		Α	PTS	PIM
Ron Tugnutt		44	2,502	12	27	3	2	119	1,195	1,076	2.85	.90	00	1	1	0
Jean-Francois Labbe	<u> </u>	3	117	1	1	0	0	6	68	62	3.07	.9		0	0	0
Marc Denis		42	2,335	9	24	5	1	121	1,197	1,076	3.11	.89		1	1	2
TOTALS		82	4,979	22	52	8	9	255	2,460	2,214	3.07	.90	00	1	1	2

+Traded Player * Rookie

2001-02 SEASON NOTES

- · Completed second season in the National Hockey League with a 22-47-8-5 record (57 pts.), finishing fifth in the Central Division, 15th in the Western Conference and 29th in the NHL under Head Coach Dave King.
- The Blue Jackets sold out all 41 regular season home games at Nationwide Arena (18,136 capacity) during the 2001-02 season, attracting 743,576 fans and averaging 18,136 per game.
- The Jackets went 7-10-4-1 against Eastern Conference opponents in 2001-02. Columbus was especially hard on the Atlantic Division with a 4-0-3-1 mark, including a 3-0-1-0 record vs. teams in metro New York.
- · Center Espen Knutsen collected the Jackets' lone hat trick of the season and fourth in franchise history when he scored three goals in a 6-2 win over San Jose on Jan. 24 at Nationwide Arena.
- Knutsen also became the first player to represent the Blue Jackets at the NHL All-Star Game as he was named a replacement for Dallas' Jere Lehtinen. Knutsen netted a goal and garnered two assists while becoming the first Norwegian-born player to participate in the NHL's mid-season classic.
- Left wing Ray Whitney paced the Jackets offense and set a club record by tallying 61 points. Whitney also set team records in shots on goal (210), multi-point games (18), consecutive games with a goal (5), shots in a game (10) and ice time by a forward in a game (26:43).
- Rookie defenseman Rostislav Klesla had an impressive first season in the NHL. He led all Blue Jackets and ranked fourth in the NHL with 175 blocked shots. Klesla also led all rookie defensemen with eight goals in route to being named to the All-Rookie Team.

KELUKU BU

2001-02 RESULTS

GM	DATE	OPPONENT	RESULT	RECORD	SCORE	CBJ GOAL SCORERS	W/T GOAL	PP	PK	SF-SA	W-L GOALIE	ATTN.
1	10/4	STL	T	0-0-1-0	3-3	8,4,44	Klesla	0-5	3-5	31-43	Tugnutt/Johnson	18,136+
2 3	10/6 10/8	at PHI PHI	T T	0-0-2-0 0-0-3-0	3-3 2-2	29p,28,29p 7,10	Williams Hlavac	2-2 0-6	4-5 6-6	18-40 30-32	Tugnutt/Cechmanek Denis/Boucher	19,459 18,136+
4	10/12	MTL	Ĺ	0-1-3-0	1-3	34	Simpson	0-7	1-1	29-18	Theodore/Tugnutt	18,136+
5	10/14	at CHI	Ţ	0-1-4-0	2-2	29p,28p	Daze	2-8	5-5	23-30	Denis/Thibault	10,216
6 7	10/16 10/19	at DET at BUF	L W	0-2-4-0 1-2-4-0	3-4 3-1	44p,28,7 10,8,28	Fedorov Sanderson	1-3 0-4	2-2 4-4	22-35 17-30	Hasek/Denis Tugnutt/Biron	20,058 18,690
8	10/19	COL	L	1-3-4-0	0-5	-	Tanguay	0-4	2-3	24-20	Roy/Tugnutt	18,136+
9	10/23	LAK	L	1-4-4-0	1-7	20	Murray	0-7	0-4	31-30	Potvin/Tugnutt	18,136+
10	10/25	EDM	L	1-5-4-0	2-5	8,37p	Smith	1-7	3-3	30-31	Conklin/Denis	18,136+
11 12	10/27 10/30	at SJS at VAN	L L	1-6-4-0 1-7-4-0	0-2 1-3	- 16p	Ragnarsson Druken	0-5 1-7	2-4 6-8	16-21 23-36	Nabokov/Tugnutt Cloutier/Tugnutt	17,496 14,615
13	11/1	at CGY	Ĺ	1-8-4-0	1-2	6	Clark	0-6	4-4	27-25	Turek/Tugnutt	12,501
14	11/2	at EDM	W	2-8-4-0	2-1	41,29	Marshall	0-2	4-4	17-32	Denis/Salo	15,944
15	11/6	VAN	L	2-9-4-0	2-3	21s,12 -	Morrison	0-7	1-3	28-25	Cloutier/Denis	18,136+
16 17	11/9 11/10	EDM at BOS	L W	2-10-4-0 3-10-4-0	0-3 5-1	- 27,16,19,14,11	Smyth Sillinger	0-5 0-4	3-4 6-7	23-22 18-37	Salo/Tugnutt Denis/Dafoe	18,136+ 14,945
18	11/13	STL	OTW	4-10-4-0	3-2	29,9,14p	Whitney	1-4	2-2	29-27	Denis/Johnson	18,136+
19	11/16	ANA	W	5-10-4-0	3-2	14,10,29p	Marshall	1-4	8-8	34-27	Denis/Giguere	18,136+
20 21	11/17 11/19	at NSH at CAR	L L	5-11-4-0 5-12-4-0	2-3 2-5	9p,14 14,18p	Johnson Brind'Amour	1-8 1-4	5-5 6-6	29-30 18-38	Dunham/Tugnutt Irbe/Denis	14,243 12,479
22	11/19	DET	OTL	5-12-4-0 5-12-4-1	2-3 0-1	14,10p -	Robitaille	0-4	2-3	38-33	Legace/Tugnutt	18,136+
23	11/23	CHI	T	5-12-5-1	2-2	16,29	Marshall	0-3	3-3	23-31	Denis/Thibault	18,136+
24	11/25	CGY	W	6-12-5-1	4-3	14,10p,18,16	Sillinger	1-2	3-4	16-32	Tugnutt/Vernon	18,136+
25 26	11/27	PHX STL	W	7-12-5-1	3-0	22,16,21p 9	Nielsen	1-6 0-6	3-3	25-26	Tugnutt/Burke	18,136+
26 27	11/29 12/1	at STL	L L	7-13-5-1 7-14-5-1	1-3 3-4	22,10,28p	Demitra Mellanby	0-6 1-6	1-1 3-3	15-24 22-37	Johnson/Tugnutt Johnson/Denis	18,136+ 17,838
28	12/5	at FLA	Ĺ	7-15-5-1	0-2	-	Adams	0-4	2-2	23-29	Luongo/Tugnutt	13,419
29	12/6	at TBL	L	7-16-5-1	0-1	-	Modin	0-1	3-3	27-24	Khabibulin/Denis	12,209
30 31	12/8 12/10	COL NJD	L W	7-17-5-1 8-17-5-1	0-2 3-1	- 21.9.44	Vrbata	0-1 0-0	2-2 1-1	26-27 23-30	Roy/Tugnutt Denis/Brodeur	18,136+ 18,136+
32	12/10	at COL	L VV	8-17-5-1 8-18-5-1	3-1 1-5	21,9,44 16	Vyborny Podein	0-0	2-3	20-43	Roy/Denis	18,007
33	12/14	at ANA	W	9-18-5-1	3-2	28,37,14	Whitney	0-2	4-4	20-37	Denis/Shields	9,629
34	12/15	at LAK	L	9-19-5-1	2-3	14,45	Deadmarsh	0-3	3-5	20-25	Potvin/Tugnutt	16,224
35 36	12/17 12/22	at PHX DAL	L L	9-20-5-1 9-21-5-1	1-4 2-4	9 10,21	Berezin Matvichuk	0-7 0-1	2-2 3-3	25-28 29-30	Burke/Denis Belfour/Tugnutt	9,945 18,136+
37	12/22	at DET	Ĺ	9-21-5-1	1-5	16	Robitaille	0-1	1-4	28-33	Legace/Denis	20,058
38	12/29	BUF	Ť	9-22-6-1	2-2	16p,14p	Barnes	2-5	3-3	27-32	Tugnutt/Biron	18,136+
39	12/31	ANA	W	10-22-6-1	3-1	14p,29,11	Marshall	1-4	4-5	35-28	Tugnutt/Giguere	18,136+
40 41	1/3 1/6	at STL NSH	L W	10-23-6-1 11-23-6-1	2-4 4-3	14p,29 10,44,16p,10	MacInnis Aubin	1-3 1-2	4-5 2-3	11-30 30-22	Johnson/Tugnutt Tugnutt/Dunham	19,244 18,136+
42	1/9	at WSH	L	11-23-6-1	3-6	9,34,28	Gonchar	0-4	2-3	22-39	Kolzig/Denis	15,095
43	1/10	at CHI	L	11-25-6-1	1-2	9p	Dubinsky	1-3	3-3	21-25	Passmore/Tugnutt	11,945
44	1/12	CHI	W	12-25-6-1	5-4	16p,7p,44,16,29p	Marshall	3-9	3-5	29-36	Tugnutt/Thibault	18,136+
45 46	1/14 1/16	at NYR NYR	T W	12-25-7-1 13-25-7-1	2-2 2-0	14p,28p 28,29	Wright Wright	2-8 0-4	2-3 3-3	42-30 24-31	Denis/Richter Denis/Blackburn	18,200 18,136+
47	1/18	MIN	Ľ	13-26-7-1	1-3	21p	Kuba	1-5	5-7	26-27	Fernandez/Tugnutt	18,136+
48	1/19	at NSH	L	13-27-7-1	1-2	37	Skrastins	0-5	2-2	19-36	Dunham/Denis	14,671
49	1/21	DAL	L	13-28-7-1	3-5	45,27,42p	Morrow	1-5	3-4	31-34	Turco/Denis	18,136+
50 51	1/24 1/26	SJS PHX	W L	14-28-7-1 14-29-7-1	6-2 2-3	21p,16p,21p,28,21,16p 14,11	Knutsen Doan	4-9 0-4	5-5 1-1	30-22 33-24	Tugnutt/Nabokov Esche/Tugnutt	18,136+ 18,136+
52	1/28	at DAL	Ĺ	14-30-7-1	2-4	7p,29	Dimaio	1-3	4-4	24-31	Belfour/Denis	18,532
53	1/30	at ANA	L	14-31-7-1	1-3	16p	McDonald	1-2	2-2	26-31	Giguere/Tugnutt	9,498
54 55	2/4 2/6	BOS OTT	L L	14-32-7-1 14-33-7-1	0-8 4-6	- 14,29,21p,4	Samsonov Hull	0-3 1-5	1-1 3-4	30-25 28-30	Grahame/Denis Lalime/Tugnutt	18,136+ 18,136+
56	2/8	at DET	W	15-33-7-1	3-2	14,7,9	Vyborny	0-3	3-4	25-35	Denis/Legace	20,058
57	2/9	NSH	OTL	15-33-7-2	0-1	-	Arkhipov	0-5	5-5	25-24	Vokoun/Denis	18,136+
58	2/12	MIN	Ţ	15-33-8-2	3-3	44,8p,7p	Zholtok	2-6	3-5	30-34	Denis/Fernandez	18,136+
59 60	2/26 2/28	LAK PIT	L OTL	15-34-8-2 15-34-8-3	1-5 3-4	18 44,18,16	Chartrand Rozsival	0-3 0-4	2-4 1-1	21-34 25-33	Potvin/Denis Aubin/Tugnutt	18,136+ 18,136+
61	3/2	at LAK	W	16-34-8-3	2-0	16,29	Sillinger	0-3	5-5	13-30	Tugnutt/Potvin	18,118
62	3/3	at PHX	L	16-35-8-3	1-2	42p	Briere	1-4	2-2	25-23	Burke/Tugnutt	11,564
63	3/6	at COL	L	16-36-8-3	1-4	9p	Reinprecht	1-7	2-3	33-23	Aebischer/Tugnutt	18,007
64 65	3/8 3/10	NYI at MIN	W L	17-36-8-3 17-37-8-3	4-2 0-5	8,28,8p,37	Sanderson Gaborik	1-3 0-5	4-4 7-8	17-41 14-25	Tugnutt/Osgood Roloson/Tugnutt	18,136+ 18,568
66	3/10	at PIT	W	18-37-8-3	4-2	14,14,16p,16	Sillinger	1-3	3-5	19-36	Labbe/Hedberg	13,422
67	3/14	VAN	L	18-38-8-3	1-5	44	Hlavac	0-2	1-1	27-36	Cloutier/Labbe	18,136+
68	3/16	CGY	W	19-38-8-3	3-1	8p,16,14	Sillinger	1-6	2-2	20-43	Tugnutt/Turek	18,136+
69 70	3/20 3/21	at MIN DET	W OTL	20-38-8-3 20-38-8-4	3-1 2-3	9p,14,8p 14,3s	Whitney Fedorov	2-5 0-4	5-5 5-5	22-25 22-21	Tugnutt/Fernandez Hasek/Denis	18.064 18,136+
71	3/23	WSH	L	20-39-8-4	2-5	8p,45	Dahlen	1-5	2-2	29-27	Kolzig/Tugnutt	18,136+
72	3/25	at CGY	L	20-40-8-4	1-6	9	Conroy	0-6	3-4	33-34	Vernon/Denis	15,211
73	3/26	at EDM	L	20-41-8-4	1-3	9p	Cleary	1-4	3-3	28-28	Markkanen/Tugnutt	16,839
74 75	3/28 3/30	at VAN at SJS	OTL L	20-41-8-5 20-42-8-5	3-4 2-10	11,8,21 8,32	Cassels Damphousse	0-3 0-3	5-5 0-3	20-39 34-31	Cloutier/Denis Kiprusoff/Denis	17,849 17,496
75 76	3/30 4/1	at DAL	Ĺ	20-42-6-5	1-3	28	Arnott	0-3 0-2	1-3	18-21	Turco/Denis	18,532
77	4/4	NSH	W	21-43-8-5	2-1	12,7	Quint	0-4	7-7	23-21	Tugnutt/Vokoun	18,136+
78	4/6	at MTL	L	21-44-8-5	1-4	16	Perreault	0-3	3-4	20-24	Theodore/Denis	21,213
79 80	4/8 4/10	at TOR SJS	L L	21-45-8-5 21-46-8-5	1-4 3-5	21s 14p,9p,12	Lumme Marleau	0-3 2-5	5-5 2-4	30-34 29-33	Schwab/Tugnutt Nabokov/Denis	19,307 18,136+
81	4/10	ATL	OTW	22-46-8-5	5-3 5-4	14р,9р,12 28р,23,11,29р,3р	Spacek	2-5 3-4	3-3	31-31	Denis/Hnilicka	18,136+
82	4/14	at CHI	L	22-47-8-5	0-2	-	Daze	0-3	3-3	28-32	Thibault/Denis	18,099

2000-01 FINAL STATS

PLAYER	POS		GP	TOI	G	Α	PTS	+	·/- I	PIM	PP	SH	GW	GT	S	S %
Geoff Sanderson	LW		68	16:37	30	26	56		4	46	9	0	7	0	199	15.1
Espen Knutsen	C		66	15:58	11	42	53		3	30	2	0	0	0	62	17.7
Steve Heinze +	RW		65	18:49	22	20	42		19	38	14	0	3	0	125	17.6
Ray Whitney	LW	CBJ	3	20:16	0	3	3		1	2	0	0	0	0	3	0.0
,		TOT	46	17:51	10	24	34		17	30	5	0	0	0	120	8.3
Tyler Wright	C		76	17:40	16	16	32			140	4	1	2	1	141	11.3
David Vyborny *	RW		79	15:25	13	19	32		9	22	5	0	1	0	125	10.4
Serge Aubin *	C		81	16:20	13	17	30			107	0	0	2	1	110	11.8
Jamie Heward	D		69	14:21	11	16	27		3	33	9	0	1	0	108	10.2
Deron Quint	D		57	24:05	7	16	23		19	16	3	0	0	0	148	4.7
Bruce Gardiner	RW		73	14:36	7	15	22		1	78	0	0	1	0	60	11.7
Kevyn Adams +	C		66	15:19	8	12	20		4	52	0	0	1	0	84	9.5
Robert Kron	RW		59	17:07	8	11	19		4	10	0	1	1	0	134	6.0
Alexander Selivanov	LW		59	14:05	8	11	19		т 11	38	5	0	2	0	104	7.7
Lyle Odelein	D		81	21:31	3	14	17			118	1	0	0	0	104	2.9
Petteri Nummelin	D		61	17:13	4	12	16		11	10	2	0	0	0	99	4.0
Kevin Dineen	RW		66	10:37	8	7	15			126	0	0	3	0	74	10.8
Jamie Pushor	D		75	20:48	3	10	13		7	94	0	1	0	0	64	4.7
Mattias Timander	D		75 76	21:02	2	9	11		, 8	9 4 24	0	0	1	0	68	2.9
Chris Nielsen *			70 29		4	5	9		4	4	0	0	1	1	36	
Frantisek Kucera +	C D		48	10:30 17:42		5 5	9 7		1 5	12	0	0	0	0	50 51	11.1 3.9
Mike Maneluk	RW		4 8 39	17:42 11:44	2 5	5 1	6		ว 11	33	2	0	2	0	31	3.9 16.1
	RW	CDI				-						-				
Blake Sloan	KVV	CBJ TOT	14	13:19	1	0	1 5		2	13	0	0	0	0	16	6.3
II. C I D'	_	101	47	10:56	3	2			4	17	0	0	1	0	45	6.7
J-L Grand-Pierre	D		64	12:50	1	4	5		6	73	0	0	0	0	33	3.0
Jan Caloun	RW		11	12:39	0	3	3		8	2	0	0	0	0	14	0.0
Steve Maltais	LW		26	11:57	0	3	3		9	12	0	0	0	0	30	0.0
Rostislav Klesla *	D		8	18:24	2	0	2		1	6	0	0	0	0	10	20.0
Radim Bicanek	D		9	17:07	0	2	2		1	6	0	0	0	0	11	0.0
Bill Bowler *	C		9	9:44	0	2	2		3	8	0	0	0	0	3	0.0
Krzysztof Oliwa +	LW		10	5:17	0	2	2		1	34	0	0	0	0	5	0.0
Martin Spanhel *	LW		6	12:29	1	0	1		1	2	0	0	0	0	8	12.5
Ron Tugnutt	G		53	59:02	0	1	1		0	2	0	0	0	0	0	0.0
Ted Drury	C		1	14:44	0	0	0		3	0	0	0	0	0	3	0.0
Jody Shelley *	LW		1	1:33	0	0	0		0	10	0	0	0	0	0	0.0
Sean Selmser *	LW		1	11:03	0	0	0		0	5	0	0	0	0	2	0.0
Michael Gaul	D		2	13:17	0	0	0		0	4	0	0	0	0	3	0.0
Kevin Dahl	D		4	10:33	0	0	0		1	2	0	0	0	0	3	0.0
Matt Davidson *	RW		5	7:14	0	0	0		2	0	0	0	0	0	2	0.0
Mathieu Darche *	LW		9	10:07	0	0	0		4	0	0	0	0	0	9	0.0
TOTALS			82		190	303	493		1	,230	56	3	28	3	2,082	9.1
GOALTENDERS		GP	MIN	w	L	ОТ	so	GA	SA	sv	GAA	. SI	/ %	Α	PTS	PIM
Ron Tugnutt		53	3,129	22	25	5	4	127	1,528	1,401	2.44	.9	17	1	1	2
Marc Denis		32	1,830	6	20	4	0	99	940	841	3.25		95	0	0	2
TOTALS +Traded Player * Rook	do.	82	4,988	28	45	9	4	226	2,475	2,249	2.80	.9	14	1	1	4

2000-01 SEASON NOTES

- · Posted a 28-39-9-6 record (71 pts.), under Head Coach Dave King, to become just the third expansion team to surpass 70 points, excluding the original expansion class of 1967-68 when the league doubled from six to 12 teams.
- The Blue Jackets were a .500 team over the final 55 games, going 21-21-8-5. Beginning with a 3-0 win over Minnesota on Jan. 15, the Blue Jackets earned at least a point in 24 of their last 37 games to post a 15-13-5-4 record (.527 winning percentage).
- With consecutive wins over San Jose (Nov. 9, 5-2), Phoenix (Nov. 11, 2-1), Dallas (Nov. 14, 3-2) and at Nashville (Nov. 16, 5-1), the Blue Jackets tied the NHL record for consecutive wins by an expansion team.
- The Blue Jackets went 4-0-2-2 in a stretch of eight games from Jan. 15 to Feb. 6 to register the second-best point-earned streak in NHL expansion history. Only Florida's nine-game streak was better as the Panthers went 5-0-4 from Jan. 15-30, 1994.
- · Goaltender Ron Tugnutt went 22-25-5 with a 2.44 GAA and .917 SV% in 53 games and set an NHL record for the most wins by a goaltender on an expansion team. In addition, his four shutouts ranked fifth all-time among goaltenders on an expansion team and were the most by a netminder on a first-year club since 1967-68.
- Despite missing the season's final 13 games due to a knee injury, left wing Geoff Sanderson became just the third player to score 30 goals with his expansion team since 1991-92. He tallied 30-26-56 in 68 games, including the first hat trick in Blue Jackets history vs. Nashville on Feb.10, 2001.
- Center Espen Knutsen set a club record for points and assists in a game with five assists vs. Calgary on Mar. 24 and set a club record by collecting a point in sevenstraight games from Feb. 17 to Mar. 1 (3-7-10).
- Right wing David Vyborny became the first player in NHL history to score on more than one penalty shot as a rookie when he beat Chicago's Rob Tallas on Oct. 15 and Nashville's Tomas Vokoun at home on Mar. 19. He was also the only player in the NHL to score twice on penalty shots during the 2000-01 season.

RECURIU BUUI

2000-01 RESULTS

GM	DATE	OPPONENT	RESULT	RECORD	SCORE	CBJ GOAL SCORERS	W/T GOAL	PP	PK	SF-SA	W-L GOALIE	ATTN.
1 2	10/7 10/9	CHI LAK	L L	0-1-0-0 0-2-0-0	3-5 1-7	25,9,57	Von Arx Schneider	0-6 1-6	3-4 5-7	21-25 28-39	Thibault/Tugnutt Storr/Denis	18,136+
3	10/9	at CGY	W	1-2-0-0	3-2	28p 44,42,42	Adams	0-5	5-7 5-6	26-39 27-21	Tugnutt/Vernon	18,136+ 15,706
4	10/14	at COL	L	1-3-0-0	1-3	9p	Klemm	1-2	6-8	15-33	Roy/Denis	18,007
5	10/15	at CHI	L	1-4-0-0	1-2	9ps	Amonte	0-2 0-4	6-7 5-7	16-31	Tallas/Tugnutt	11,780
6 7	10/18 10/21	COL at PIT	L L	1-5-0-0 1-6-0-0	1-5 2-5	28 8,9p	Forsberg Lang	0-4 1-8	5-7 4-7	21-41 37-36	Aebischer/Denis Aubin/Tugnutt	16,576 14,239
8	10/22	DET	OTL	1-6-0-1	1-2	57	Maltby	0-4	3-3	47-36	Osgood/Tugnutt	18,136+
9	10/25	SJS	L	1-7-0-1	1-3	44	Marleau	0-11	5-5	36-22	Nabokov/Tugnutt	15,211
10 11	10/27 10/28	WSH at DET	W L	2-7-0-1 2-8-0-1	3-1 1-4	11,6p,57 5	Heward Lapointe	1-9 0-4	6-7 4-5	19-33 15-36	Denis/Kolzig Osgood/Tugnutt	16,128 19,995
12	10/28	LAK	W	3-8-0-1	4-1	10,8,6p,10	Sanderson	1-4	4-3 5-6	31-46	Tugnutt/Storr	15,025
13	11/1	at DAL	L	3-9-0-1	0-4	-	Donato	0-1	2-2	14-29	Belfour/Denis	17,001
14	11/4	at OTT	Ţ	3-9-1-1	2-2	8p,42	McEachern	1-2	5-5	18-27	Tugnutt/Hurme	16,401
15 16	11/5 11/9	EDM SJS	L W	3-10-1-1 4-10-1-1	2-4 5-2	11,8 8p,10,11,28,34	Smyth Dineen	0-6 1-5	5-8 3-4	29-30 31-31	Salo/Tugnutt Tugnutt/Shields	16,041 15,310
17	11/11	PHX	W	5-10-1-1	2-1	9,57p	Heinze	1-4	2-2	35-25	Tugnutt/Burke	18,136+
18	11/14	DAL	W	6-10-1-1	3-2	3,57p,57p	Heinze	2-4	3-3	30-28	Tugnutt/Belfour	15,732
19	11/16	at NSH	W	7-10-1-1	5-1	8,11,42,21,28	Dineen	0-3 0-4	3-3 3-3	27-31	Tugnutt/Vokoun	14,143
20 21	11/17 11/19	FLA VAN	L L	7-11-1-1 7-12-1-1	0-3 1-6	- 5s	Barrie Naslund	0-4	3-3 3-4	30-21 29-39	Kidd/Tugnutt Essensa/Denis	17,615 16,362
22	11/22	at COL	Ĺ	7-13-1-1	2-5	4,21	Nieminen	0-4	2-2	27-26	Roy/Tugnutt	18,007
23	11/24	at DAL	L	7-14-1-1	0-3	-	Langenbrunne		3-4	23-25	Belfour/Denis	17,001
24 25	11/25 11/29	DAL PHI	L L	7-15-1-1 7-16-1-1	2-4 3-4	3,18 28,10,33p	Lehtinen Recchi	0-3 1-2	5-7 2-2	21-24 26-31	Turco/Tugnutt Boucher/Tugnutt	18,136+ 17,011
26	12/2	ATL	Ĺ	7-10-1-1 7-17-1-1	3- 4 1-2	26,10,55p 8	Guolla	0-2	3-3	29-26	Hnilicka/Denis	17,011
27	12/3	at CHI	L	7-18-1-1	0-5	-	Herperger	0-7	2-3	29-23	Thibault/Denis	12,065
28	12/6	ANA	W	8-18-1-1	5-2	8,57p,29p,6p,57p	Selivanov	4-8	3-3	22-38	Denis/Hebert	15,648
29 30	12/8 12/10	BOS at PHX	OTW T	9-18-1-1 9-18-2-1	3-2 1-1	33,28,8 57p	Sanderson Lumme	0-2 1-6	3-4 4-4	34-28 30-40	Denis/Skudra Denis/Burke	18,136+ 12,668
31	12/13	at ANA	OTL	9-18-2-2	4-5	29p,21p,8,28	Havelid	2-3	3-5	22-30	Hebert/Denis	11,630
32	12/14	at SJS	L	9-19-2-2	1-2	8	Matteau	0-5	3-4	21-29	Nabokov/Tugnutt	17,387
33	12/16	at VAN	L	9-20-2-2	3-4	25,22,6p	Bertuzzi	1-6	2-3	27-26	Potvin/Tugnutt	15,297
34 35	12/18 12/21	at MTL OTT	W T	10-20-2-2 10-20-3-2	2-0 3-3	22,42 8,6p,10	Nielsen Aubin	0-4 1-9	6-6 3-6	16-27 34-26	Tugnutt/Hackett Tugnutt/Hurme	18,449 18,136+
36	12/23	at NYI	w	11-20-3-2	7-5	21p,11,8p,57p,10,8,10	Sanderson	3-5	1-3	28-27	Tugnutt/Vanbiesbrouc	
37	12/26	at STL	L	11-21-3-2	0-5	-	Young	0-5	4-6	24-31	Johnson/Tugnutt	18,875
38	12/27	at NJD	T	11-21-4-2	2-2	21,42	Arnott	0-2	3-5	21-44	Denis/Brodeur	16,003
39 40	12/29 12/31	CAR NJD	W L	12-21-4-2 12-22-4-2	3-1 3-6	4p,15p,15 10,29,9	Maneluk Nemchinov	2-9 0-6	4-4 2-4	23-32 18-31	Denis/Irbe Brodeur/Denis	18,136+ 18,136+
41	1/3	EDM	W	13-22-4-2	5-2	57,9,11,15p,10	Dineen	1-2	2-2	23-32	Denis/Salo	15,217
42	1/6	at VAN	L	13-23-4-2	3-4	57,8,22	Schaefer	0-3	2-3	25-17	Potvin/Denis	18,011
43 44	1/7 1/10	at EDM COL	L L	13-24-4-2 13-25-4-2	2-4 2-4	21,6 8p,25	Smyth Deadmarsh	0-4 1-2	2-3 2-4	19-23 21-14	Salo/Denis Roy/Denis	14,186 18,136+
44	1/10	CHI	Ĺ	13-25-4-2	1-3	ομ,23 57	McAmmond	0-2	2-4 4-4	24-26	Thibault/Tugnutt	18,136+
46	1/15	MIN	W	14-26-4-2	3-0	8p,28,8	Sanderson	1-5	3-3	30-31	Tugnutt/Fernandez	17,154
47	1/17	at MIN	OTL	14-26-4-3	2-3	29,8	O'Donnell	0-4	4-5	26-33	Fernandez/Tugnutt	18,064
48 49	1/21 1/23	TBL at BUF	W W	15-26-4-3 16-26-4-3	3-1 2-1	8p,9,10 10,10	Vyborny Aubin	1-5 0-2	5-5 2-2	30-27 18-23	Tugnutt/Weekes Tugnutt/Hasek	17,652 17,803
50	1/27	ANA	W	17-26-4-3	2-1	8,8p	Sanderson	1-5	5-5	21-28	Tugnutt/Giguere	18,136+
51	1/31	DET	OTL	17-26-4-4	2-3	21,57p	Yzerman	1-4	6-7	28-30	Osgood/Tugnutt	18,136+
52 52	2/1	at STL	T	17-26-5-4	2-2	28,8 57p 19	Turgeon	0-2	4-4	16-30	Denis/Turek	19,560
53 54	2/6 2/8	STL at NSH	Ĺ	17-26-6-4 17-27-6-4	2-2 1-3	57p,18 25	Young Johnson	1-6 0-6	3-3 3-5	26-41 29-36	Tugnutt/Johnson Dunham/Denis	18,136+ 16,411
55	2/10	NSH	W	18-27-6-4	3-2	8p,8,8	Sanderson	1-3	4-4	28-27	Tugnutt/Dunham	18,136+
56	2/12	NYR	L	18-28-6-4	3-4	29p,42,57	Hlavac	2-4	5-5	40-24	Richter/Tugnutt	18,136+
57 58	2/14 2/16	at TOR at DET	T L	18-28-7-4 18-29-7-4	2-2 2-4	18,28 7p,57p	Wright Kozlov	0-4 2-4	5-6 4-5	24-29 18-39	Tugnutt/Healy Osgood/Denis	19,310 19,995
59	2/10	PIT	OTL	18-29-7-5	2-3	18,11	Kovalev	0-4	4-4	34-27	Aubin/Tugnutt	18,136+
60	2/20	at SJS	OTL	18-29-7-6	2-3	57p,18	Sturm	1-2	6-7	22-43	Nabokov/Tugnutt	17,496
61	2/21	at PHX	L	18-30-7-6	2-3	5,18	Letowski	0-6	1-2	33-33	Burke/Denis Potvin/Tugnutt	16,210
62 63	2/24 2/25	at LAK at ANA	L W	18-31-7-6 19-31-7-6	1-3 5-2	21 21,8,57p,21,42	Smolinski Heinze	0-5 1-3	2-2 2-3	17-32 19-25	Tugnutt/Giguere	18,118 12,308
64	2/28	PHX	W	20-31-7-6	5-2	57p,9,10,7,37	Aubin	1-9	4-5	34-27	Denis/Burke	18,136+
65	3/1	at NSH	W	21-31-7-6	5-2	8,57,8,57,33	Sanderson	0-3	5-7	33-29	Tugnutt/Dunham	14,186
66 67	3/7 3/9	at CAR at FLA	L OTW	21-32-7-6 22-32-7-6	1-2 7-6	29 8p,7,9,7,7,25,18s	Brind'Amour Kron	0-2 1-9	1-2 5-5	17-26 34-29	Irbe/Tugnutt Tugnutt/Kidd	9,067 13,358
68	3/9	at TBL	L	22-32-7-6	1-4	ορ, <i>τ</i> , <i>σ</i> , <i>τ</i> , <i>τ</i> ,2 <i>σ</i> ,163	St. Louis	0-7	3-3 4-7	22-33	Weekes/Denis	17,111
69	3/14	CGY	W	23-33-7-6	3-0	37,28p,6p	Timander	2-6	3-3	23-30	Tugnutt/Brathwaite	18,136+
70	3/16	at ATL	W	24-33-7-6	3-0	28,28p,28s	Wright	1-6	7-7	27-34	Tugnutt/Maracle	14,131
71 72	3/17 3/19	NYI NSH	T L	24-33-8-6 24-34-8-6	3-3 1-2	20,11,18 9ps	Muckalt Ronning	0-10 1-5	4-5 6-7	32-25 19-26	Denis/Terreri Vokoun/Tugnutt	18,136+ 18,136+
72	3/19	VAN	T	24-34-6-6	1-2 1-1	22	Nielsen	0-6	1-2	33-34	Tugnutt/Cloutier	18,136+
74	3/24	CGY	W	25-34-9-6	6-4	6p,9p,6,7p,29p,25	Selivanov	4-8	4-4	23-29	Tugnutt/Vernon	18,136+
75 76	3/26	at EDM	L	25-35-9-6	2-4	9p,4	Cleary	1-1	3-5	21-29	Salo/Denis	16,563
76 77	3/27 3/29	at CGY at LAK	L L	25-36-9-6 25-37-9-6	0-3 0-3	-	lginla Palffy	0-2 0-3	2-3 3-3	19-29 27-31	Brathwaite/Tugnutt Potvin/Denis	16,455 15,582
77 78	4/1	STL	W	26-37-9-6	2-1	33p,25	Gardiner	1-8	3-4	17-30	Tugnutt/Turek	18,136+
79	4/3	DET	W	27-37-9-6	2-1	29p,15	Maneluk	1-5	2-2	25-36	Tugnutt/Osgood	18,136+
80	4/5 4/6	at STL	L	27-38-9-6 27-39-9-6	1-4	6p	Young Hendrickson	1-3	6-7	27-40 19-32	Turek/Denis	18,381
81 82	4/6 4/8	at MIN CHI	L OTW	27-39-9-6 28-39-9-6	2-3 4-3	15,28p 27,6p,7p,28	Wright	1-6 2-8	3-3 3-5	19-32 28-32	McLennan/Tugnutt Tugnutt/Passmore	18,568 18,136+
	., 0	-	2			.1-51. 51=0		_ ~				,

STANLEY CUP PLAYOFFS



2019 PLAYOFFS STATS

PLAYER STATI	STICS												
PLAYERS	Pos	GP	G	Α	P	+/-	PIM	PP	SH	GW	S	S %	TOI/G
Artemi Panarin	C	10	5	6	11	0	0	1	0	0	27	18.5	21:44
Matt Duchene	C	10	5	5	10	4	0	3	0	2	18	27.8	16:48
Seth Jones	D	10	3	6	9	0	0	1	0	1	27	11.1	28:32
Cam Atkinson	R	10	2	6	8	2	4	0	0	0	33	6.1	18:30
Zach Werenski	D	10	1	5	6	3	9	1	0	1	15	6.7	26:37
Pierre-Luc Dubois	C	10	2	3	5	-5	14	0	0	0	20	10	17:29
Oliver Bjorkstrand	R	10	2	3	5	-1	0	1	0	2	26	7.7	15:07
Scott Harrington	D	10	0	4	4	4	2	0	0	0	7	0	13:36
Alexandre Texier *	C	8	2	1	3	-2	2	1	0	0	8	25	11:25
Riley Nash	C	7	1	2	3	2	4	0	0	0	9	11.1	13:32
Boone Jenner	C	10	1	2	3	1	2	0	0	0	32	3.1	17:14
Josh Anderson	R	10	1	2	3	-5	22	0	1	0	23	4.3	16:59
Nick Foligno	L	10	1	2	3	2	4	0	0	0	16	6.3	18:36
David Savard	D	10	1	2	3	-1	4	0	0	0	13	7.7	23:42
Ryan Dzingel	C	9	1	0	1	3	2	0	0	0	11	9.1	11:21
Dean Kukan	D	10	1	0	1	-2	2	0	0	0	13	7.7	15:10
Brandon Dubinsky	C	10	1	0	1	0	6	0	0	0	11	9.1	13:07
Adam Clendening	D	7	0	1	1	1	2	0	0	0	9	0	8:46
Markus Hannikainen	L	1	0	0	0	-1	0	0	0	0	0	0	4:00
Vladislav Gavrikov *	D	2	0	0	0	-2	0	0	0	0	1	0	15:35
Markus Nutivaara	D	2	0	0	0	1	0	0	0	0	1	0	21:36
Alexander Wennberg	C	4	0	0	0	0	0	0	0	0	0	0	10:29
		10	30	50	80	4	79	8	1	6	320	9.4	
GOALTENDERS		GP	w	L	SA	GA	GAA	sv	SV%	so	Α	PIM	TOI
Sergei Bobrovsky		10	6	4	333	25	2.41	308	.925	0	0	0	622:56
TOTALS		10	6	4	333	25	2.41	308	.925	0	0	0	622:56

GAME-BY-GAME

Gm	Date	Opponent	Dec	Record	Score	CBJ Goals	GWG	PP	PK	SF-SA	Goaltenders	ATT
1	4/10/19	at Tampa Bay	W	1-0	4-3	71, 58, 77, 3p	Jones	1-2	3-3	26-29	Bobrovsky/Vasilevskiy	19,092
2	4/12/19	at Tampa Bay	W	2-0	5-1	13, 8p, 95p, 20, 9	Werenski	2-4	2-2	27-24	Bobrovsky/Vasilevskiy	19,092
3	4/14/19	Tampa Bay	W	3-0	3-1	95, 28p, 13	Bjorkstrand	1-2	0-0	30-31	Bobrovsky/Vasilevskiy	19,224+
4	4/16/19	Tampa Bay	W	4-0	7-3	42p, 18, 3, 28, 9, 42, 95	Bjorkstrand	1-2	0-1	25-33	Bobrovsky/Vasilevskiy	19,328+
5	4/25/19	at Boston	L	4-1	2-3 (OT)	17, 18	Coyle	0-4	4-4	22-37	Rask/Bobrovsky	17,565
6	4/27/19	at Boston	W	5-1	3-2 (2OT)	9p, 9, 95p	Duchene	2-4	3-4	41-31	Bobrovsky/Rask	17,565
7	4/30/19	Boston	W	6-1	2-1	38, 95p	Duchene	1-3	2-2	34-37	Bobrovsky/Rask	19,337+
8	5/2/19	Boston	L	6-2	1-4	9	Bergeron	0-4	4-6	40-46	Rask/Bobrovsky	19,431+
9	5/4/19	at Boston	L	6-3	3-4	3, 19, 14	Pastrnak	0-2	2-2	36-36	Rask/Bobrovsky	17,565
10	5/6/19	Boston	L	6-4	0-3		Krejci	0-4	1-1	39-29	Rask/Bobrovsky	19,219+

+Home Sellout

TEAM TOTALS

Scoring by Period	1st	2nd	3rd	OT	TOTAL	Shots by Period	1st	2nd	3rd	OT	TOTAL
Tampa Bay	4	2	2	0	8	Tampa Bay	31	40	46	0	117
Columbus	4	6	9	0	19	Columbus	36	40	32	0	108
Boston	4	4	8	1	17	Boston	66	52	84	14	216
Columbus	2	3	5	1	11	Columbus	56	81	59	16	212
Opponents	8	6	10	1	25	Opponents	97	92	130	14	333
Columbus	6	9	14	1	30	Columbus	92	121	91	16	320

Power Pl	ays
----------	-----

Power Plays		Penalty Killin	ıg
Tampa Bay	1-of-6	Tampa Bay	5-of-10
Columbus	5-of-10	Columbus	5-of-6
Boston	3-of-19	Boston	18-of-21
Columbus	3-of-21	Columbus	16-of-19
Opponents	4-of-25	Opponents	23-of-31

Penalty Minutes

Tampa Bay	17-56
Columbus	11-35
Boston Columbus	21-42 19-48
Opponents	38-98
Columbus	30-93

				-
DI.	$\Delta \mathbf{v}$			ICS
	$\overline{}$	 		

PLAYERS	Pos	GP	G	Α	P	+/-	PIM	PP	SH	GW	S	S %	TOI/G
Artemi Panarin	LW	6	2	5	7	-4	6	0	0	1	14	14.3	25:59
Seth Jones	D	6	1	4	5	-3	4	1	0	0	13	7.7	30:37
Matt Calvert	LW	6	3	1	4	4	4	0	1	1	15	20.0	17:16
Cam Atkinson	RW	6	2	2	4	-3	2	1	0	0	25	8.0	26:36
Pierre-Luc Dubois *	C	6	2	2	4	0	6	0	0	0	15	13.3	23:09
Nick Foligno	LW	6	2	1	3	-4	4	0	0	0	8	25.0	20:49
Boone Jenner	C	6	1	2	3	-3	4	0	0	0	24	4.2	19:45
Josh Anderson	RW	6	1	2	3	3	21	0	0	0	9	11.1	15:46
Oliver Bjorkstrand	RW	6	1	2	3	0	0	0	0	0	3	33.3	11:03
Zach Werenski	D	6	1	2	3	0	2	1	0	0	18	5.6	24:11
lan Cole	D	6	0	3	3	-1	2	0	0	0	10	0.0	19:23
Alexander Wennberg	C	3	1	1	2	-1	0	0	0	0	4	25.0	17:23
Thomas Vanek	LW	6	1	1	2	-1	2	1	0	0	13	7.7	15:07
Ryan Murray	D	6	0	1	1	3	2	0	0	0	3	0.0	21:32
Sonny Milano *	LW	3	0	0	0	0	0	0	0	0	0	0.0	6:45
Mark Letestu	C	6	0	0	0	-1	0	0	0	0	2	0.0	9:02
David Savard	D	6	0	0	0	0	0	0	0	0	7	0.0	19:48
Markus Nutivaara	D	6	0	0	0	2	0	0	0	0	9	0.0	17:42
Brandon Dubinsky	C	6	0	0	0	1	6	0	0	0	4	0.0	12:23
TOTALS		6	18	29	47	-8	65	4	1	2	196	9.2	
GOALTENDERS		GP	w	L	SA	GA	GAA	SV	SV%	so	Α	PIM	TOI
Sergei Bobrovsky		6	2	4	221	22	3.18	199	.900	0	0	0	415:27
TOTALS		6	2	4	221	22	3.18	199	.900	0	0	0	415:27

GAME-BY-GAME

Gm	Date	Opponent	Dec	Record	Score	CBJ Goals	GWG	PP	PK	SF-SA	Goaltenders	ATT
1	4/12/18	at Washington	W	1-0	4-3 (OT)	10,26p,3p,9	Panarin	2-4	4-6	27-30	Bobrovsky/Grubauer	18,506
2	4/15/18	at Washington	W	2-0	5-4 (OT)	13,77,13p,8p,11	Calvert	2-4	4-7	30-58	Bobrovsky/Grubauer	18,506
3	4/17/18	Washington	L	2-1	2-3 (2OT)	18,9	Eller	0-4	3-4	35-45	Holtby/Bobrovsky	19,337+
4	4/19/18	Washington	L	2-2	1-4	38	Oshie	0-3	2-3	24-33	Holtby/Bobrovsky	19,395+
5	4/21/18	at Washington	L	2-3	3-4 (OT)	11s,11,28	Backstrom	0-5	3-4	42-29	Holtby/Bobrovsky	18,506
6	4/23/18	Washington	L	2-4	3-6	71,18,71	Smith-Pelly	0-4	2-3	38-28	Holtby/Bobrovsky	18,667+

+Home Sellout

TEAM TOTALS

Scoring by Period	1st	2nd	3rd	ОТ	TOTAL
Washington	7	8	7	2	24
Columbus	2	7	7	2	18
Shots by Period	1st	2nd	3rd	ОТ	TOTAL
Washington	68	80	47	28	223
Columbus	46	64	66	20	196

Power PlaysPenalty KillingPenalty MinutesWashington9-of-27Washington20-of-24Washington26-52Columbus4-of-24Columbus18-of-27Columbus28-67

2017 PLAYOFFS STATS

P	LAY	ER	ST	ATI	ST	ICS
DI.	AVEDO					D

PLAYERS	Pos	GP	G	Α	P	+/-	PIM	PP	SH	GW	S	S %	TOI/G
Boone Jenner	C	5	2	1	3	-2	14	1	0	1	16	12.5	17:48
Cam Atkinson	RW	5	2	1	3	-3	0	0	0	0	14	14.3	19:34
William Karlsson	C	5	2	1	3	4	0	0	0	0	12	16.7	16:05
Brandon Saad	LW	5	1	2	3	-5	0	0	0	0	10	10	15:58
Markus Nutivaara *	D	2	1	1	2	3	0	0	0	0	7	14.3	11:55
Matt Calvert	LW	4	1	1	2	4	4	0	0	0	9	11.1	14:13
Brandon Dubinsky	C	5	1	1	2	-2	6	0	0	0	8	12.5	17:56
Josh Anderson	RW	5	1	1	2	2	2	0	0	0	11	9.1	13:43
Jack Johnson	D	5	1	1	2	-3	0	0	0	0	15	6.7	25:52
Nick Foligno	LW	4	0	2	2	-3	6	0	0	0	12	0	20:24
Seth Jones	D	5	0	2	2	-4	0	0	0	0	12	0	26:03
Sam Gagner	C	5	0	2	2	-3	2	0	0	0	12	0	12:39
Zach Werenski *	D	3	1	0	1	-2	0	1	0	0	14	7.1	23:29
Kyle Quincey	D	2	0	1	1	-1	2	0	0	0	1	0	19:01
Oliver Bjorkstrand *	RW	5	0	1	1	-2	0	0	0	0	10	0	12:51
David Savard	D	5	0	1	1	-4	4	0	0	0	10	0	24:53
Alexander Wennberg	C	5	0	1	1	-3	2	0	0	0	10	0	19:26
Gabriel Carlsson *	D	5	0	0	0	1	0	0	0	0	2	0	10:57
Scott Hartnell	LW	4	0	0	0	-2	0	0	0	0	4	0	10:39
Sonny Milano *	LW	1	0	0	0	0	0	0	0	0	0	0	6:47
Lukas Sedlak *	C	2	0	0	0	-1	0	0	0	0	2	0	8:16
Scott Harrington	D	3	0	0	0	0	10	0	0	0	3	0	12:27
TOTALS		5	13	20	33	-26	52	2	0	1	194	6.7	
GOALTENDERS		GP	w	L	SA	GA	GAA	sv	SV%	SO	Α	PIM	TOI
Sergei Bobrovsky		5	1	4	170	20	3.88	150	.882	0	0	0	309:16
TOTALS		5	1	4	170	20	3.88	150	.882	0	0	0	309:16

GAME-BY-GAME

Gm	Date	Opponent	Dec	Record	Score	CBJ Goals	GWG	PP	PK	SF-SA	Goaltenders	ATT
1	4/12/17	at Pittsburgh	L	0-1	1-3	11	Kessel	0-2	2-3	32-29	Fleury/Bobrovsky	18,563
2	4/14/17	at Pittsburgh	L	0-2	1-4	20	Guentzel	0-2	2-2	40-32	Fleury/Bobrovsky	18,622
3	4/16/17	Pittsburgh	L	0-3	4-5 (OT)	13,13,8p,17	Guentzel	1-2	2-3	37-47	Fleury/Bobrovsky	19,092+
4	4/18/17	Pittsburgh	W	1-3	5-4	7,34,65,25,38	Jenner	0-3	2-3	34-31	Bobrovsky/Fleury	19,093+
5	4/20/17	at Pittsburgh	L	1-4	2-5	25,38p	Rust	1-3	2-4	51-32	Fleury/Bobrovsky	18,585

+Home Sellout

TEAM TOTALS

Scoring by Period	1st	2nd	3rd	OT	TOTAL
Pittsburgh	3	10	7	1	21
Columbus	5	4	4	0	13
Shots by Period	1st	2nd	3rd	ОТ	TOTAL
Pittsburgh	39	70	55	7	171
Columbus	71	58	58	7	194

Power Plays		Penalty Killir	ng	Penalty Mini	Penalty Minutes			
Pittsburgh	5-of-15	Pittsburgh	10-of-12	Pittsburgh	13-26			
Columbus	2-of-12	Columbus	10-of-15	Columbus	19-54			

-				~ =							
	ш	ST	ш	Δ		К	ы	Y	Δ,		μ
١.				\neg		4 1	_		$\overline{}$	_	

,													
PLAYERS	Pos	GP	G	Α	Р	+/-	PIM	PP	SH	GW	S	S %	TOI/G
Jack Johnson	D	6	3	4	7	-1	4	1	0	0	14	21.4	29:20
Ryan Johansen	C	6	2	4	6	-2	4	2	0	0	18	11.1	19:02
Brandon Dubinsky	C	6	1	5	6	-1	6	0	0	0	23	4.3	20:42
Boone Jenner *	C	6	3	2	5	-4	4	2	0	0	16	18.8	17:14
Matt Calvert	LW	6	2	2	4	2	4	0	1	1	13	15.4	17:35
David Savard	D	6	0	4	4	2	4	0	0	0	8	0.0	23:19
Artem Anisimov	C	6	1	2	3	-2	4	1	0	0	16	6.3	17:28
Cam Atkinson	RW	6	1	2	3	1	0	0	0	0	13	7.7	16:45
Nick Foligno	LW	4	2	0	2	0	4	0	0	1	3	66.7	14:56
Mark Letestu	C	6	1	1	2	-2	0	1	0	0	16	6.3	16:51
Fedor Tyutin	D	4	1	1	2	0	4	0	1	0	1	100	14:55
James Wisniewski	D	6	0	2	2	-7	10	0	0	0	12	0.0	24:45
Derek MacKenzie	C	6	1	0	1	-1	2	0	1	0	6	16.7	13:48
Ryan Murray *	D	5	0	1	1	-1	0	0	0	0	9	0.0	22:43
Jack Skille	RW	6	0	1	1	-2	0	0	0	0	8	0.0	11:00
R.J. Umberger	C	4	0	1	1	-2	2	0	0	0	3	0.0	12:47
Nikita Nikitin	D	5	0	0	0	0	0	0	0	0	8	0.0	16:20
Blake Comeau	LW	6	0	0	0	-2	10	0	0	0	7	0.0	11:50
Dalton Prout	D	2	0	0	0	0	2	0	0	0	1	0.0	13:11
Nick Schultz	D	2	0	0	0	-1	0	0	0	0	0	0.0	9:44
Jared Boll	RW	2	0	0	0	0	0	0	0	0	0	0.0	6:34
Corey Tropp	RW	2	0	0	0	0	0	0	0	0	1	0.0	6:10
TOTALS		6	18	32	50	-23	64	7	3	2	196	10.9	
GOALTENDERS		GP	w	L	SA	GA	GAA	SV	SV%	SO	Α	PIM	TOI
Sergei Bobrovsky		6	2	4	218	20	3.17	198	.908	0	0	0	377:36
TOTALS		6	2	4	218	20	3.17	198	.908	0	0	0	377:36

GAME-BY-GAME

Gm	Date	Opponent	Dec	Record	Score	CBJ Goals	GWG	PP	PK	SF-SA	Goaltenders	ATT
1	4/16/14	at Pittsburgh	L	0-1	3-4	7,55p,24s	Sutter	1-4	1-3	34-32	Fleury/Bobrovsky	18,646
2	4/19/14	at Pittsburgh	W	1-1	4-3 (20T)	19p,11s,7p,11	Calvert	2-6	7-8	45-42	Bobrovsky/Fleury	18,619
3	4/21/14	Pittsburgh	L	1-2	3-4	38,7,13	Jokinen	0-4	6-6	20-41	Fleury/Bobrovsky	19,148+
4	4/23/14	Pittsburgh	W	2-2	4-3 (OT)	38p,19p,17,71	Foligno	2-6	3-4	46-25	Bobrovsky/Fleury	18,970+
5	4/26/14	at Pittsburgh	L	2-3	1-3	38p	Jokinen	1-2	3-4	24-51	Fleury/Bobrovsky	18,618
6	4/28/14	Pittsburgh	L	2-4	3-4	51s,42p,71	Malkin	1-5	3-4	27-28	Fleury/Bobrovsky	19,189+

+Home Sellout

TEAM TOTALS

1st	2nd	3rd	OT	TOTAL
9	6	6	0	21
7	3	6	2	18
1st	2nd	3rd	ОТ	TOTAL
05	62	50	12	219
65	02	25	13	213
	9 7 1st	9 6 7 3	9 6 6 7 3 6 1st 2nd 3rd	9 6 6 0 7 3 6 2

Power PlaysPenalty KillingPenalty MinutesPittsburgh6-of-29Pittsburgh20-of-27Pittsburgh28-58Columbus7-of-27Columbus23-of-29Columbus32-64

2009 PLAYOFFS STATS

PLAYER STAT	ISTICS												
PLAYERS	Pos	GP	G	Α	P	+/-	PIM	PP	SH	GW	S	S %	TOI/G
R.J. Umberger	C	4	3	0	3	0	0	2	0	0	9	33.3	16:21
Rick Nash	LW	4	1	2	3	-4	2	0	0	0	13	7.7	20:51
Kristian Huselius	LW	4	1	1	2	-4	4	1	0	0	11	9.1	17:52
Kris Russell	D	4	1	1	2	0	2	0	0	0	5	20.0	16:40
Raffi Torres	LW	4	0	2	2	-3	2	0	0	0	4	0.0	12:03
Fredrik Modin	LW	4	1	0	1	-2	0	0	0	0	4	25.0	13:06
Aaron Rome *	D	1	0	1	1	2	0	0	0	0	2	0.0	15:24
Jakub Voracek *	R	4	0	1	1	0	8	0	0	0	12	0.0	12:06
Jason Williams	C	4	0	1	1	-2	2	0	0	0	5	0.0	14:11
Rostislav Klesla	D	4	0	1	1	0	0	0	0	0	3	0.0	21:21
Jason Chimera	LW	4	0	1	1	0	2	0	0	0	11	0.0	13:21
Antoine Vermette	C	4	0	0	0	-4	10	0	0	0	6	0.0	16:46
Derek Dorsett *	RW	3	0	0	0	-1	2	0	0	0	7	0.0	9:11
Jared Boll	RW	1	0	0	0	-2	0	0	0	0	1	0.0	5:17
Marc Methot	D	4	0	0	0	-3	2	0	0	0	1	0.0	16:15
Jan Hejda	D	3	0	0	0	-5	2	0	0	0	1	0.0	16:53
Manny Malhotra	C	4	0	0	0	-2	0	0	0	0	4	0.0	17:53
Mike Commodore	D	4	0	0	0	-7	18	0	0	0	4	0.0	21:32
Fedor Tyutin	D	4	0	0	0	0	0	0	0	0	3	0.0	23:15
Michael Peca	C	4	0	0	0	1	2	0	0	0	4	0.0	12:39
TOTALS		4	7	11	18	-36	58	3	0	0	110	6.3	
GOALTENDERS		GP	w	L	SA	GA	GAA	sv	SV%	so	Α	PIM	TOI
Steve Mason *		4	0	4	139	17	4.27	122	.878	0	1	0	239:20
TOTALS		4	0	4	139	17	4.27	122	.878	0	1	0	239:20

GAME-BY-GAME

Gm	Date	Opponent	Dec	Record	Score	CBJ Goals	GWG	PP	PK	SF-SA	Goaltenders	ATT
1	4/16/09	at Detroit	L	0-1	1-4	18	Ericsson	0-5	3-4	21-34	Osgood/Mason	20,066
2	4/18/09	at Detroit	L	0-2	0-4	-	Rafalski	0-2	7-10	25-39	Osgood/Mason	20,066
3	4/21/09	Detroit	L	0-3	1-4	18	Cleary	1-4	2-2	32-26	Osgood/Mason	19,219+
4	4/23/09	Detroit	L	0-4	5-6	20,61,18,10,33	Franzen	2-2	3-6	32-41	Osgood/Mason	18,889+

+Home Sellout

TEAM TOTALS

1st	2nd	3rd	ОТ	TOTAL
6	8	4	-	18
1	5	1	-	7
1st	2nd	3rd	ОТ	TOTAL
1st 52	2nd 51	3rd 37	OT -	TOTAL 140
				6 8 4 -

Power Plays		Penalty Killi	ng	Penalty Min	utes
Detroit	7-of-22	Detroit	10-of-13	Detroit	15-32
Columbus	3-of-13	Columbus	15-of-22	Columbus	26-60

* Rookie

ALL-TIME PLAYOFFS STATS

OVERAL								
Games Player		. .		86 Power Play Goal	. .	24	Overtime Losses, Home:	2
Wins:		s. s, Hom	•	44 Shorthanded Go		5	Overtime Losses, Road:	2
Wins, Home:		s, Road		42 Overtime Games		9	Shutouts For:	0
Wins, Road:		s, noac s Agair		109 Overtime Wins:	S.	5	Shutouts Against:	2
Losses:		-	ist. ist, Home:	55 Overtime Wins,	Lama.	3 1	Silutouts Against:	2
Losses, Home		-	ist, nome: ist, Road:	54 Overtime Wins,		4		
Losses, Road:		ilty Mir		328 Overtime Losses		4		
ATTENIC	ANCE	•						
ATTEND Year		tal Atta	endance	Avorago	Capacity		% of Capacity	Sellouts
2008-09	2	38,1		Average 19,054	18,144	•	105.0 pct.	2
2013-14	3	57,3		19,102	18,144		105.3 pct.	3
2016-17	2	38,1		19,093	18,144		105.2 pct.	2
2017-18	3	57,3		19,133	18,144		105.5 pct.	3
2018-19	5	96,5		19,308	18,144		106.4 pct.	5
TOTALS	15	287,5		19,169	18,144		105.7 pct.	15
INDIVID	NIAL LEADEDC DV	C F A 4	CON					
GAMES PLAY	OUAL LEADERS BY	SEA:	ON POWER PLAY	COMIS		2017-18	Seth Jones	5
2008-09	16 players tied	4	2008-09	R.J. Umberger	2	2017-18	Seth Jones	5 9
2013-14	13 players tied	6	2013-14	Ryan Johansen, Boone Jenner		2010-19	Setti Jones	9
2015-14	14 players tied	5	2015-14	Boone Jenner, Zach Werenski	1	GOALS BY D	EFENSEMAN	
2010-17	17 players tied	6	2010-17	Thomas Vanek, Zach Werenski	-	2008-09	Kris Russell	1
2017-10	14 players tied	10	2017 10	Cam Atkinson, Seth Jones	, '	2013-14	Jack Johnson	3
2010 17	14 players tied	10	2018-19	Matt Duchene	3	2016-17	Zach Werenski, Jack Johns	
POINTS			2010 17	Mate Buchene	,	2010 17	Markus Nutivaara	301.,
2008-09	Rick Nash, R.J. Umberger	3	SHORTHAND	ED GOALS		2017-18	Zach Werenski, Seth Jone	s 1
2013-14	Jack Johnson	7	2008-09		0	2018-19	Seth Jones	3
2016-17	Cam Atkinson, Boone Jenner,	3	2013-14	Matt Calvert, Fedor Tyutin,	1			
	William Karlsson, Brandon Saad			Derek MacKenzie	1	HAT TRICKS		
2017-18	Artemi Panarin	7	2016-17		0	2008-09		0
2018-19	Artemi Panarin	11	2017-18	Matt Calvert	1	2013-14		0
			2018-19	Josh Anderson	1	2016-17		0
GOALS						2017-18		0
2008-09	R.J. Umberger	3	GAME-WINN	ING GOALS		2018-19		0
2013-14	Jack Johnson, Boone Jenner	3	2008-09		0			
2016-17	Cam Atkinson, Boone Jenner,	2	2013-14	Matt Calvert, Nick Foligno	1	MULTI-POIN		
	William Karlsson		2016-17	Boone Jenner	1	2008-09	Kristian Huselius, Rick Nas	sh 1
2017-18	Matt Calvert	3	2017-18	Matt Calvert, Artemi Panarin	1		Kris Russell, Raffi Torres	
2018-19	Matt Duchene, Artemi Panarin	5	2018-19	Oliver Bjorkstrand, Matt Duche	ene 2	2013-14	Jack Johnson, Brandon Du Ryan Johansen	ubinsky, 2
ASSISTS			SHOTS ON G			2016-17	Seven Players	1
2008-09	Rick Nash, Raffi Torres	2	2008-09	Rick Nash	13	2017-18	Artemi Panarin	3
2013-14	Brandon Dubinsky	5	2013-14	Brandon Dubinsky	23	2018-19	Seth Jones	3
2016-17	Nick Foligno, Sam Gagner,	2	2016-17	Boone Jenner	16			
2017.10	Seth Jones, Brandon Saad	_	2017-18	Cam Atkinson	25	MULTI-GOA	L GAMES	
2017-18	Artemi Panarin	5	2018-19	Cam Atkinson	33	2008-09		0
2018-19	Cam Atkinson, Seth Jones, Artemi Panarin	6	SHOOTING P	EDCENTAGE		2013-14 2016-17	Matt Calvert Cam Atkinson	1 1
	Artemi Panann		2008-09	R.J. Umberger	33.3	2010-17	Cam Atkinson, Matt Calve	
PLUS/MINUS	RATING		2013-14	Jack Johnson	21.4	2017 10	Nick Foligno	, !
2008-09	Aaron Rome	2	2016-17	William Karlsson	16.7	2018-19	Artemi Panarin, Alexandre	- Texier 1
2013-14	Matt Calvert, David Savard	2	2017-18	Oliver Bjorkstrand	33.3	2010 15	, a term ranami, raexamara	e rexier .
2016-17	Matt Calvert, William Karlsson	4	2018-19	Matt Duchene	27.8	ICE TIME - A	LL PLAYERS	
2017-18	Matt Calvert	4				2008-09	Fedor Tyutin	23:15
2018-19	Matt Duchene, Scott Harrington		FACE-OFF WI	NNING PERCENTAGE		2013-14	Jack Johnson	29:20
	,		2008-09	Manny Malhotra	58.1	2016-17	Seth Jones	26:03
PENALTY MIN	NUTES		2013-14	Mark Letestu	57.4	2017-18	Seth Jones	30:37
2008-09	Mike Commodore	18	2016-17	William Karlsson	53.5	2018-19	Seth Jones	28:32
2013-14	James Wisniewski, Blake Comeau	ı 10	2017-18	Brandon Dubinsky	63.0			
	Blake Comeau	10	2018-19	Brandon Dubinsky	56.5	ICE TIME - F	ORWARDS	
2017-18	Josh Anderson	21				2008-09	Rick Nash	20:51
2018-19	Josh Anderson	22	POINTS BY D			2013-14	Brandon Dubinsky	20:42
)			2008-09	Kris Russell	2	2016-17	Nick Foligno	20:24
•			2013-14	Jack Johnson	7	2017-18	Cam Atkinson	26:36
)			2016-17	Markus Nutivaara, Jack Johnso	on 2	2018-19	Artemi Panarin	21:44
				Seth Jones				

PLAYOFFS LEADERS

INDIVI	DUAL LEADERS	DY SEA	SOIN					
	YED BY GOALTENDER		WINS			ASSISTS		
2008-09	Steve Mason	4	2008-09		0	2008-09	Steve Mason	1
2013-14	Sergei Bobrovsky	6	2013-14	Sergei Bobrovsky	2	2013-14		0
2016-17	Sergei Bobrovsky	5	2016-17	Sergei Bobrovsky	1	2016-17		0
2010-17	Sergei Bobrovsky	6	2010-17	,	2	2010-17		0
				Sergei Bobrovsky				
2018-19	Sergei Bobrovsky	10	2018-19	Sergei Bobrovsky	6	2018-19		0
MINUTES P	LAYED BY GOALTENDER		LOSSES			PENALTY M	INUTES	
2008-09	Steve Mason	239	2008-09	Steve Mason	4	2008-09		0
2013-14	Sergei Bobrovsky	378	2013-14	Sergei Bobrovsky	4	2013-14		0
2016-17	Sergei Bobrovsky	309	2016-17	Sergei Bobrovsky	4	2016-17		0
2017-18	Sergei Bobrovsky	415	2017-18	Sergei Bobrovsky	4	2017-18		0
2018-19	Sergei Bobrovsky	623	2018-19	Sergei Bobrovsky	4	2018-19		0
	,			,				
	AINST AVERAGE		DECISIONS					
2008-09	Steve Mason	4.27	2008-09	Steve Mason	4			
2013-14	Sergei Bobrovsky	3.17	2013-14	Sergei Bobrovsky	6			
2016-17	Sergei Bobrovsky	3.88	2016-17	Sergei Bobrovsky	5			
2017-18	Sergei Bobrovsky	3.18	2017-18	Sergei Bobrovsky	6			
2018-19	Sergei Bobrovsky	2.41	2018-19	Sergei Bobrovsky	10			
SAVE PERCI	ENTAGE		SHUTOUTS	•				
2008-09	Steve Mason	.878	2008-09		0			
2008-09								
	Sergei Bobrovsky	.908	2013-14		0			
2016-17	Sergei Bobrovsky	.882	2016-17		0			
2017-18	Sergei Bobrovsky	.900	2017-18		0			
2018-19	Sergei Bobrovsky	.925	2018-19		0			
	R LEADERS							
GAMES PLA			PENALTY N			SHOTS ON		
1.	Cam Atkinson	27	1.	Josh Anderson	45	1.	Boone Jenner	88
	Brandon Dubinsky	27	2.	Brandon Dubinsky	24	2.	Cam Atkinson	85
	•							
	Boone Jenner	27		Boone Jenner	24	3.	Seth Jones	52
	Boone Jenner David Savard	27 27	4.	Boone Jenner Pierre-Luc Dubois	24 20	3. 4.	Seth Jones Zach Werenski	52 47
5.			4. 5.					
	David Savard	27		Pierre-Luc Dubois	20	4. 5.	Zach Werenski Brandon Dubinsky	47 46
5. POINTS	David Savard Nick Foligno	27	5.	Pierre-Luc Dubois Mike Commodore Nick Foligno	20 18	4. 5. SHOOTING	Zach Werenski Brandon Dubinsky PERCENTAGE (10 OR MORI	47 46 E SHOTS)
	David Savard	27	5. POWER PL	Pierre-Luc Dubois Mike Commodore Nick Foligno	20 18	4. 5. SHOOTING 1.	Zach Werenski Brandon Dubinsky PERCENTAGE (10 OR MORI Matt Duchene	47 46 E SHOTS) 27.8
POINTS	David Savard Nick Foligno	27 24	5.	Pierre-Luc Dubois Mike Commodore Nick Foligno AY GOALS Matt Duchene	20 18 18	4. 5. SHOOTING 1. 2.	Zach Werenski Brandon Dubinsky PERCENTAGE (10 OR MORI Matt Duchene R.J. Umberger	47 46 E SHOTS) 27.8 25.0
POINTS	David Savard Nick Foligno Cam Atkinson	27 24 18	5. POWER PL	Pierre-Luc Dubois Mike Commodore Nick Foligno	20 18 18 3 3	4. 5. SHOOTING 1. 2. 3.	Zach Werenski Brandon Dubinsky PERCENTAGE (10 OR MORI Matt Duchene	47 46 E SHOTS) 27.8
POINTS 1.	David Savard Nick Foligno Cam Atkinson Artemi Panarin	27 24 18 18	5. POWER PL	Pierre-Luc Dubois Mike Commodore Nick Foligno AY GOALS Matt Duchene	20 18 18	4. 5. SHOOTING 1. 2.	Zach Werenski Brandon Dubinsky PERCENTAGE (10 OR MORI Matt Duchene R.J. Umberger	47 46 E SHOTS) 27.8 25.0
POINTS 1. 3.	David Savard Nick Foligno Cam Atkinson Artemi Panarin Seth Jones Boone Jenner	27 24 18 18 16	5. POWER PL	Pierre-Luc Dubois Mike Commodore Nick Foligno AY GOALS Matt Duchene Boone Jenner	20 18 18 3 3	4. 5. SHOOTING 1. 2. 3.	Zach Werenski Brandon Dubinsky PERCENTAGE (10 OR MORI Matt Duchene R.J. Umberger Artemi Panarin	47 46 E SHOTS) 27.8 25.0 17.1
POINTS 1. 3. 4.	David Savard Nick Foligno Cam Atkinson Artemi Panarin Seth Jones	27 24 18 18 16 14	5. POWER PL 1.	Pierre-Luc Dubois Mike Commodore Nick Foligno AY GOALS Matt Duchene Boone Jenner Zach Werenski	20 18 18 3 3 3	4. 5. SHOOTING 1. 2. 3. 4.	Zach Werenski Brandon Dubinsky PERCENTAGE (10 OR MORI Matt Duchene R.J. Umberger Artemi Panarin William Karlsson	47 46 E SHOTS) 27.8 25.0 17.1 16.7
POINTS 1. 3. 4.	David Savard Nick Foligno Cam Atkinson Artemi Panarin Seth Jones Boone Jenner	27 24 18 18 16 14	5. POWER PL 1.	Pierre-Luc Dubois Mike Commodore Nick Foligno AY GOALS Matt Duchene Boone Jenner Zach Werenski Ryan Johansen	20 18 18 3 3 3 2	4. 5. SHOOTING 1. 2. 3. 4. 5.	Zach Werenski Brandon Dubinsky PERCENTAGE (10 OR MORI Matt Duchene R.J. Umberger Artemi Panarin William Karlsson	47 46 E SHOTS) 27.8 25.0 17.1 16.7 16.2
POINTS 1. 3. 4. 5.	David Savard Nick Foligno Cam Atkinson Artemi Panarin Seth Jones Boone Jenner	27 24 18 18 16 14	5. POWER PL 1.	Pierre-Luc Dubois Mike Commodore Nick Foligno AY GOALS Matt Duchene Boone Jenner Zach Werenski Ryan Johansen Seth Jones	20 18 18 3 3 3 2 2	4. 5. SHOOTING 1. 2. 3. 4. 5.	Zach Werenski Brandon Dubinsky PERCENTAGE (10 OR MORE Matt Duchene R.J. Umberger Artemi Panarin William Karlsson Matt Calvert VINNING PERCENTAGE (30 Manny Malhotra	47 46 E SHOTS) 27.8 25.0 17.1 16.7 16.2 OR MORE) 58.1
POINTS 1. 3. 4. 5. GOALS	David Savard Nick Foligno Cam Atkinson Artemi Panarin Seth Jones Boone Jenner 4 players	27 24 18 18 16 14 10	5.POWER PL1.4.	Pierre-Luc Dubois Mike Commodore Nick Foligno AY GOALS Matt Duchene Boone Jenner Zach Werenski Ryan Johansen Seth Jones	20 18 18 3 3 3 2 2	4. 5. SHOOTING 1. 2. 3. 4. 5. FACE-OFF V	Zach Werenski Brandon Dubinsky PERCENTAGE (10 OR MORI Matt Duchene R.J. Umberger Artemi Panarin William Karlsson Matt Calvert	47 46 E SHOTS) 27.8 25.0 17.1 16.7 16.2 OR MORE)
POINTS 1. 3. 4. 5. GOALS	David Savard Nick Foligno Cam Atkinson Artemi Panarin Seth Jones Boone Jenner 4 players Cam Atkinson	27 24 18 18 16 14 10	5.POWER PL1.4.	Pierre-Luc Dubois Mike Commodore Nick Foligno AY GOALS Matt Duchene Boone Jenner Zach Werenski Ryan Johansen Seth Jones R.J. Umberger	20 18 18 3 3 3 2 2	4. 5. SHOOTING 1. 2. 3. 4. 5. FACE-OFF V 1.	Zach Werenski Brandon Dubinsky PERCENTAGE (10 OR MORE Matt Duchene R.J. Umberger Artemi Panarin William Karlsson Matt Calvert VINNING PERCENTAGE (30 Manny Malhotra	47 46 E SHOTS) 27.8 25.0 17.1 16.7 16.2 OR MORE) 58.1
POINTS 1. 3. 4. 5. GOALS 1.	David Savard Nick Foligno Cam Atkinson Artemi Panarin Seth Jones Boone Jenner 4 players Cam Atkinson Boone Jenner	27 24 18 18 16 14 10	5. POWER PL 1. 4. SHORTHAI	Pierre-Luc Dubois Mike Commodore Nick Foligno AY GOALS Matt Duchene Boone Jenner Zach Werenski Ryan Johansen Seth Jones R.J. Umberger	20 18 18 3 3 3 2 2 2	4. 5. SHOOTING 1. 2. 3. 4. 5. FACE-OFF V 1. 2.	Zach Werenski Brandon Dubinsky PERCENTAGE (10 OR MORE Matt Duchene R.J. Umberger Artemi Panarin William Karlsson Matt Calvert VINNING PERCENTAGE (30 Manny Malhotra Derek MacKenzie	47 46 E SHOTS) 27.8 25.0 17.1 16.7 16.2 OR MORE) 58.1 57.6
POINTS 1. 3. 4. 5. GOALS	David Savard Nick Foligno Cam Atkinson Artemi Panarin Seth Jones Boone Jenner 4 players Cam Atkinson Boone Jenner Artemi Panarin	27 24 18 18 16 14 10	5. POWER PL 1. 4. SHORTHAI 1.	Pierre-Luc Dubois Mike Commodore Nick Foligno AY GOALS Matt Duchene Boone Jenner Zach Werenski Ryan Johansen Seth Jones R.J. Umberger NDED GOALS Matt Calvert	20 18 18 3 3 3 2 2 2	4. 5. SHOOTING 1. 2. 3. 4. 5. FACE-OFF V 1. 2. 3.	Zach Werenski Brandon Dubinsky PERCENTAGE (10 OR MORI Matt Duchene R.J. Umberger Artemi Panarin William Karlsson Matt Calvert VINNING PERCENTAGE (30 Manny Malhotra Derek MacKenzie Brandon Dubinsky	47 46 E SHOTS) 27.8 25.0 17.1 16.7 16.2 OR MORE) 58.1 57.6 54.2
POINTS 1. 3. 4. 5. GOALS 1.	David Savard Nick Foligno Cam Atkinson Artemi Panarin Seth Jones Boone Jenner 4 players Cam Atkinson Boone Jenner Artemi Panarin Matt Calvert	27 24 18 18 16 14 10	5. POWER PL 1. 4. SHORTHAI 1.	Pierre-Luc Dubois Mike Commodore Nick Foligno AY GOALS Matt Duchene Boone Jenner Zach Werenski Ryan Johansen Seth Jones R.J. Umberger NDED GOALS Matt Calvert Josh Anderson	20 18 18 3 3 3 2 2 2 2	4. 5. SHOOTING 1. 2. 3. 4. 5. FACE-OFF V 1. 2. 3. 4.	Zach Werenski Brandon Dubinsky PERCENTAGE (10 OR MORI Matt Duchene R.J. Umberger Artemi Panarin William Karlsson Matt Calvert VINNING PERCENTAGE (30 Manny Malhotra Derek MacKenzie Brandon Dubinsky William Karlsson	47 46 27.8 25.0 17.1 16.7 16.2 OR MORE) 58.1 57.6 54.2 53.5
POINTS 1. 3. 4. 5. GOALS 1. 4. 5.	David Savard Nick Foligno Cam Atkinson Artemi Panarin Seth Jones Boone Jenner 4 players Cam Atkinson Boone Jenner Artemi Panarin Matt Calvert Matt Duchene	27 24 18 18 16 14 10	5. POWER PL 1. 4. SHORTHAI 1. 2.	Pierre-Luc Dubois Mike Commodore Nick Foligno AY GOALS Matt Duchene Boone Jenner Zach Werenski Ryan Johansen Seth Jones R.J. Umberger NDED GOALS Matt Calvert Josh Anderson Derek MacKenzie Fedor Tyutin	20 18 18 3 3 3 2 2 2 2	4. 5. SHOOTING 1. 2. 3. 4. 5. FACE-OFF V 1. 2. 3. 4. 5.	Zach Werenski Brandon Dubinsky PERCENTAGE (10 OR MORE Matt Duchene R.J. Umberger Artemi Panarin William Karlsson Matt Calvert VINNING PERCENTAGE (30 Manny Malhotra Derek MacKenzie Brandon Dubinsky William Karlsson Mark Letestu DEFENSEMAN	47 46 27.8 25.0 17.1 16.7 16.2 OR MORE) 58.1 57.6 54.2 53.5 52.8
POINTS 1. 3. 4. 5. GOALS 1. 4. 5.	David Savard Nick Foligno Cam Atkinson Artemi Panarin Seth Jones Boone Jenner 4 players Cam Atkinson Boone Jenner Artemi Panarin Matt Calvert Matt Duchene Nick Foligno	27 24 18 18 16 14 10	5. POWER PL 1. 4. SHORTHAI 1. 2.	Pierre-Luc Dubois Mike Commodore Nick Foligno AY GOALS Matt Duchene Boone Jenner Zach Werenski Ryan Johansen Seth Jones R.J. Umberger NDED GOALS Matt Calvert Josh Anderson Derek MacKenzie Fedor Tyutin	20 18 18 3 3 3 2 2 2 2 1 1	4. 5. SHOOTING 1. 2. 3. 4. 5. FACE-OFF V 1. 2. 3. 4. 5. POINTS BY 1.	Zach Werenski Brandon Dubinsky PERCENTAGE (10 OR MORE Matt Duchene R.J. Umberger Artemi Panarin William Karlsson Matt Calvert VINNING PERCENTAGE (30 Manny Malhotra Derek MacKenzie Brandon Dubinsky William Karlsson Mark Letestu DEFENSEMAN Seth Jones	47 46 27.8 25.0 17.1 16.7 16.2 OR MORE) 58.1 57.6 54.2 53.5 52.8
POINTS 1. 3. 4. 5. GOALS 1. 4. 5. ASSISTS 1.	David Savard Nick Foligno Cam Atkinson Artemi Panarin Seth Jones Boone Jenner 4 players Cam Atkinson Boone Jenner Artemi Panarin Matt Calvert Matt Duchene Nick Foligno	27 24 18 18 16 14 10 7 7 7 6 5 5	5. POWER PL 1. 4. SHORTHAI 1. 2.	Pierre-Luc Dubois Mike Commodore Nick Foligno AY GOALS Matt Duchene Boone Jenner Zach Werenski Ryan Johansen Seth Jones R.J. Umberger NDED GOALS Matt Calvert Josh Anderson Derek MacKenzie Fedor Tyutin INING GOALS Oliver Bjorkstrand	20 18 18 3 3 3 2 2 2 2 1 1 1	4. 5. SHOOTING 1. 2. 3. 4. 5. FACE-OFF V 1. 2. 3. 4. 5. POINTS BY 1. 2.	Zach Werenski Brandon Dubinsky PERCENTAGE (10 OR MORE Matt Duchene R.J. Umberger Artemi Panarin William Karlsson Matt Calvert VINNING PERCENTAGE (30 Manny Malhotra Derek MacKenzie Brandon Dubinsky William Karlsson Mark Letestu DEFENSEMAN Seth Jones Zach Werenski	47 46 27.8 25.0 17.1 16.7 16.2 OR MORE) 58.1 57.6 54.2 53.5 52.8
POINTS 1. 3. 4. 5. GOALS 1. 4. 5.	David Savard Nick Foligno Cam Atkinson Artemi Panarin Seth Jones Boone Jenner 4 players Cam Atkinson Boone Jenner Artemi Panarin Matt Calvert Matt Duchene Nick Foligno Seth Jones Cam Atkinson	27 24 18 18 16 14 10 7 7 7 6 5 5	5. POWER PL 1. 4. SHORTHAI 1. 2.	Pierre-Luc Dubois Mike Commodore Nick Foligno AY GOALS Matt Duchene Boone Jenner Zach Werenski Ryan Johansen Seth Jones R.J. Umberger NDED GOALS Matt Calvert Josh Anderson Derek MacKenzie Fedor Tyutin INING GOALS Oliver Bjorkstrand Matt Calvert	20 18 18 3 3 3 2 2 2 2 1 1 1	4. 5. SHOOTING 1. 2. 3. 4. 5. FACE-OFF V 1. 2. 3. 4. 5. POINTS BY 1. 2. 3.	Zach Werenski Brandon Dubinsky PERCENTAGE (10 OR MORE Matt Duchene R.J. Umberger Artemi Panarin William Karlsson Matt Calvert VINNING PERCENTAGE (30 Manny Malhotra Derek MacKenzie Brandon Dubinsky William Karlsson Mark Letestu DEFENSEMAN Seth Jones Zach Werenski Jack Johnson	47 46 27.8 25.0 17.1 16.7 16.2 OR MORE) 58.1 57.6 54.2 53.5 52.8
POINTS 1. 3. 4. 5. GOALS 1. 4. 5. ASSISTS 1. 2.	David Savard Nick Foligno Cam Atkinson Artemi Panarin Seth Jones Boone Jenner 4 players Cam Atkinson Boone Jenner Artemi Panarin Matt Calvert Matt Duchene Nick Foligno Seth Jones Cam Atkinson Artemi Panarin	27 24 18 18 16 14 10 7 7 7 6 5 5	5. POWER PL 1. 4. SHORTHAI 1. 2. GAME-WIN 1.	Pierre-Luc Dubois Mike Commodore Nick Foligno AY GOALS Matt Duchene Boone Jenner Zach Werenski Ryan Johansen Seth Jones R.J. Umberger NDED GOALS Matt Calvert Josh Anderson Derek MacKenzie Fedor Tyutin INING GOALS Oliver Bjorkstrand Matt Calvert Matt Duchene	20 18 18 3 3 3 2 2 2 2 1 1 1 1	4. 5. SHOOTING 1. 2. 3. 4. 5. FACE-OFF V 1. 2. 3. 4. 5. POINTS BY 1. 2. 3. 4.	Zach Werenski Brandon Dubinsky PERCENTAGE (10 OR MORE Matt Duchene R.J. Umberger Artemi Panarin William Karlsson Matt Calvert VINNING PERCENTAGE (30 Manny Malhotra Derek MacKenzie Brandon Dubinsky William Karlsson Mark Letestu DEFENSEMAN Seth Jones Zach Werenski Jack Johnson David Savard	47 46 27.8 25.0 17.1 16.7 16.2 OR MORE) 58.1 57.6 54.2 53.5 52.8
POINTS 1. 3. 4. 5. GOALS 1. 4. 5. ASSISTS 1.	David Savard Nick Foligno Cam Atkinson Artemi Panarin Seth Jones Boone Jenner 4 players Cam Atkinson Boone Jenner Artemi Panarin Matt Calvert Matt Duchene Nick Foligno Seth Jones Cam Atkinson Artemi Panarin Boone Jenner	27 24 18 18 16 14 10 7 7 7 6 5 5 5	5. POWER PL 1. 4. SHORTHAI 1. 2.	Pierre-Luc Dubois Mike Commodore Nick Foligno AY GOALS Matt Duchene Boone Jenner Zach Werenski Ryan Johansen Seth Jones R.J. Umberger NDED GOALS Matt Calvert Josh Anderson Derek MacKenzie Fedor Tyutin INING GOALS Oliver Bjorkstrand Matt Calvert	20 18 18 3 3 3 2 2 2 2 1 1 1	4. 5. SHOOTING 1. 2. 3. 4. 5. FACE-OFF V 1. 2. 3. 4. 5. POINTS BY 1. 2. 3.	Zach Werenski Brandon Dubinsky PERCENTAGE (10 OR MORE Matt Duchene R.J. Umberger Artemi Panarin William Karlsson Matt Calvert VINNING PERCENTAGE (30 Manny Malhotra Derek MacKenzie Brandon Dubinsky William Karlsson Mark Letestu DEFENSEMAN Seth Jones Zach Werenski Jack Johnson	47 46 27.8 25.0 17.1 16.7 16.2 OR MORE) 58.1 57.6 54.2 53.5 52.8
POINTS 1. 3. 4. 5. GOALS 1. 4. 5. ASSISTS 1. 2.	David Savard Nick Foligno Cam Atkinson Artemi Panarin Seth Jones Boone Jenner 4 players Cam Atkinson Boone Jenner Artemi Panarin Matt Calvert Matt Duchene Nick Foligno Seth Jones Cam Atkinson Artemi Panarin Boone Jenner David Savard	27 24 18 18 16 14 10 7 7 7 6 5 5 5	5. POWER PL 1. 4. SHORTHAN 1. 2. GAME-WIN 1.	Pierre-Luc Dubois Mike Commodore Nick Foligno AY GOALS Matt Duchene Boone Jenner Zach Werenski Ryan Johansen Seth Jones R.J. Umberger NDED GOALS Matt Calvert Josh Anderson Derek MacKenzie Fedor Tyutin INING GOALS Oliver Bjorkstrand Matt Calvert Matt Duchene 5 players	20 18 18 3 3 3 2 2 2 2 1 1 1 1	4. 5. SHOOTING 1. 2. 3. 4. 5. FACE-OFF V 1. 2. 3. 4. 5. POINTS BY 1. 2. 3. 4. 5.	Zach Werenski Brandon Dubinsky PERCENTAGE (10 OR MORI Matt Duchene R.J. Umberger Artemi Panarin William Karlsson Matt Calvert VINNING PERCENTAGE (30 Manny Malhotra Derek MacKenzie Brandon Dubinsky William Karlsson Mark Letestu DEFENSEMAN Seth Jones Zach Werenski Jack Johnson David Savard Scott Harrington	47 46 27.8 25.0 17.1 16.7 16.2 OR MORE) 58.1 57.6 54.2 53.5 52.8
POINTS 1. 3. 4. 5. GOALS 1. 4. 5. ASSISTS 1. 2.	David Savard Nick Foligno Cam Atkinson Artemi Panarin Seth Jones Boone Jenner 4 players Cam Atkinson Boone Jenner Artemi Panarin Matt Calvert Matt Duchene Nick Foligno Seth Jones Cam Atkinson Artemi Panarin Boone Jenner	27 24 18 18 16 14 10 7 7 7 6 5 5 5	5. POWER PL 1. 4. SHORTHAI 1. 2. GAME-WIN 1.	Pierre-Luc Dubois Mike Commodore Nick Foligno AY GOALS Matt Duchene Boone Jenner Zach Werenski Ryan Johansen Seth Jones R.J. Umberger NDED GOALS Matt Calvert Josh Anderson Derek MacKenzie Fedor Tyutin INING GOALS Oliver Bjorkstrand Matt Calvert Matt Duchene 5 players GOALS	20 18 18 3 3 3 2 2 2 2 1 1 1 1	4. 5. SHOOTING 1. 2. 3. 4. 5. FACE-OFF V 1. 2. 3. 4. 5. POINTS BY 1. 2. 3. 4. 5.	Zach Werenski Brandon Dubinsky PERCENTAGE (10 OR MORI Matt Duchene R.J. Umberger Artemi Panarin William Karlsson Matt Calvert VINNING PERCENTAGE (30 Manny Malhotra Derek MacKenzie Brandon Dubinsky William Karlsson Mark Letestu DEFENSEMAN Seth Jones Zach Werenski Jack Johnson David Savard Scott Harrington	47 46 27.8 25.0 17.1 16.7 16.2 OR MORE) 58.1 57.6 54.2 53.5 52.8
POINTS 1. 3. 4. 5. GOALS 1. 4. 5. ASSISTS 1. 2.	David Savard Nick Foligno Cam Atkinson Artemi Panarin Seth Jones Boone Jenner 4 players Cam Atkinson Boone Jenner Artemi Panarin Matt Calvert Matt Duchene Nick Foligno Seth Jones Cam Atkinson Artemi Panarin Boone Jenner David Savard	27 24 18 18 16 14 10 7 7 7 6 5 5 5	5. POWER PL 1. 4. SHORTHAN 1. 2. GAME-WIN 1.	Pierre-Luc Dubois Mike Commodore Nick Foligno AY GOALS Matt Duchene Boone Jenner Zach Werenski Ryan Johansen Seth Jones R.J. Umberger NDED GOALS Matt Calvert Josh Anderson Derek MacKenzie Fedor Tyutin INING GOALS Oliver Bjorkstrand Matt Calvert Matt Duchene 5 players	20 18 18 3 3 3 2 2 2 2 1 1 1 1	4. 5. SHOOTING 1. 2. 3. 4. 5. FACE-OFF V 1. 2. 3. 4. 5. POINTS BY 1. 2. 3. 4. 5.	Zach Werenski Brandon Dubinsky PERCENTAGE (10 OR MORI Matt Duchene R.J. Umberger Artemi Panarin William Karlsson Matt Calvert VINNING PERCENTAGE (30 Manny Malhotra Derek MacKenzie Brandon Dubinsky William Karlsson Mark Letestu DEFENSEMAN Seth Jones Zach Werenski Jack Johnson David Savard Scott Harrington	47 46 27.8 25.0 17.1 16.7 16.2 OR MORE) 58.1 57.6 54.2 53.5 52.8
POINTS 1. 3. 4. 5. GOALS 1. 4. 5. ASSISTS 1. 2.	David Savard Nick Foligno Cam Atkinson Artemi Panarin Seth Jones Boone Jenner 4 players Cam Atkinson Boone Jenner Artemi Panarin Matt Calvert Matt Duchene Nick Foligno Seth Jones Cam Atkinson Artemi Panarin Boone Jenner David Savard Zach Werenski	27 24 18 18 16 14 10 7 7 7 6 5 5 5	5. POWER PL 1. 4. SHORTHAI 1. 2. GAME-WIN 1. 4. OVERTIME	Pierre-Luc Dubois Mike Commodore Nick Foligno AY GOALS Matt Duchene Boone Jenner Zach Werenski Ryan Johansen Seth Jones R.J. Umberger NDED GOALS Matt Calvert Josh Anderson Derek MacKenzie Fedor Tyutin INING GOALS Oliver Bjorkstrand Matt Calvert Matt Duchene 5 players GOALS Matt Calvert Matt Duchene 10 Matt Calvert Matt Duchene 11 Matt Calvert Matt Duchene 12 Matt Calvert Matt Duchene	20 18 18 3 3 3 2 2 2 2 1 1 1 1	4. 5. SHOOTING 1. 2. 3. 4. 5. FACE-OFF V 1. 2. 3. 4. 5. POINTS BY 1. 2. 3. 4. 5.	Zach Werenski Brandon Dubinsky PERCENTAGE (10 OR MORI Matt Duchene R.J. Umberger Artemi Panarin William Karlsson Matt Calvert VINNING PERCENTAGE (30 Manny Malhotra Derek MacKenzie Brandon Dubinsky William Karlsson Mark Letestu DEFENSEMAN Seth Jones Zach Werenski Jack Johnson David Savard Scott Harrington	47 46 27.8 25.0 17.1 16.7 16.2 OR MORE) 58.1 57.6 54.2 53.5 52.8
POINTS 1. 3. 4. 5. GOALS 1. 4. 5. ASSISTS 1. 2. 4.	David Savard Nick Foligno Cam Atkinson Artemi Panarin Seth Jones Boone Jenner 4 players Cam Atkinson Boone Jenner Artemi Panarin Matt Calvert Matt Duchene Nick Foligno Seth Jones Cam Atkinson Artemi Panarin Boone Jenner David Savard Zach Werenski	27 24 18 18 16 14 10 7 7 7 6 5 5 5	5. POWER PL 1. 4. SHORTHAI 1. 2. GAME-WIN 1. 4. OVERTIME 1.	Pierre-Luc Dubois Mike Commodore Nick Foligno AY GOALS Matt Duchene Boone Jenner Zach Werenski Ryan Johansen Seth Jones R.J. Umberger NDED GOALS Matt Calvert Josh Anderson Derek MacKenzie Fedor Tyutin INING GOALS Oliver Bjorkstrand Matt Calvert Matt Duchene 5 players GOALS Matt Calvert	20 18 18 3 3 3 2 2 2 2 1 1 1 1 2 2 2	4. 5. SHOOTING 1. 2. 3. 4. 5. FACE-OFF V 1. 2. 3. 4. 5. POINTS BY 1. 2. 3. 4. 5.	Zach Werenski Brandon Dubinsky PERCENTAGE (10 OR MORE Matt Duchene R.J. Umberger Artemi Panarin William Karlsson Matt Calvert VINNING PERCENTAGE (30 Manny Malhotra Derek MacKenzie Brandon Dubinsky William Karlsson Mark Letestu DEFENSEMAN Seth Jones Zach Werenski Jack Johnson David Savard Scott Harrington DEFENSEMAN Jack Johnson	47 46 27.8 25.0 17.1 16.7 16.2 OR MORE) 58.1 57.6 54.2 53.5 52.8
POINTS 1. 3. 4. 5. GOALS 1. 4. 5. ASSISTS 1. 2. 4.	David Savard Nick Foligno Cam Atkinson Artemi Panarin Seth Jones Boone Jenner 4 players Cam Atkinson Boone Jenner Artemi Panarin Matt Calvert Matt Duchene Nick Foligno Seth Jones Cam Atkinson Artemi Panarin Boone Jenner David Savard Zach Werenski	27 24 18 18 16 14 10 7 7 7 6 5 5 5	5. POWER PL 1. 4. SHORTHAI 1. 2. GAME-WIN 1. 4. OVERTIME 1.	Pierre-Luc Dubois Mike Commodore Nick Foligno AY GOALS Matt Duchene Boone Jenner Zach Werenski Ryan Johansen Seth Jones R.J. Umberger NDED GOALS Matt Calvert Josh Anderson Derek MacKenzie Fedor Tyutin INING GOALS Oliver Bjorkstrand Matt Calvert Matt Duchene 5 players GOALS Matt Calvert Matt Duchene 10 Matt Calvert Matt Duchene 11 Matt Calvert Matt Duchene 12 Matt Calvert Matt Duchene	20 18 18 3 3 3 2 2 2 2 1 1 1 1 2 2 2 1	4. 5. SHOOTING 1. 2. 3. 4. 5. FACE-OFF V 1. 2. 3. 4. 5. POINTS BY 1. 2. 3. 4. 5.	Zach Werenski Brandon Dubinsky PERCENTAGE (10 OR MORI Matt Duchene R.J. Umberger Artemi Panarin William Karlsson Matt Calvert VINNING PERCENTAGE (30 Manny Malhotra Derek MacKenzie Brandon Dubinsky William Karlsson Mark Letestu DEFENSEMAN Seth Jones Zach Werenski Jack Johnson David Savard Scott Harrington DEFENSEMAN Jack Johnson Seth Jones Zach Werenski Jack Johnson David Savard Scott Harrington	47 46 27.8 25.0 17.1 16.7 16.2 OR MORE) 58.1 57.6 54.2 53.5 52.8
POINTS 1. 3. 4. 5. GOALS 1. 4. 5. ASSISTS 1. 2. 4.	David Savard Nick Foligno Cam Atkinson Artemi Panarin Seth Jones Boone Jenner 4 players Cam Atkinson Boone Jenner Artemi Panarin Matt Calvert Matt Duchene Nick Foligno Seth Jones Cam Atkinson Artemi Panarin Boone Jenner David Savard Zach Werenski SERATING Matt Calvert	27 24 18 18 16 14 10 7 7 7 6 5 5 5	5. POWER PL 1. 4. SHORTHAI 1. 2. GAME-WIN 1. 4. OVERTIME 1.	Pierre-Luc Dubois Mike Commodore Nick Foligno AY GOALS Matt Duchene Boone Jenner Zach Werenski Ryan Johansen Seth Jones R.J. Umberger NDED GOALS Matt Calvert Josh Anderson Derek MacKenzie Fedor Tyutin INING GOALS Oliver Bjorkstrand Matt Calvert Matt Duchene 5 players GOALS Matt Calvert Matt Duchene Nick Foligno	20 18 18 3 3 3 2 2 2 2 1 1 1 2 2 2 1	4. 5. SHOOTING 1. 2. 3. 4. 5. FACE-OFF V 1. 2. 3. 4. 5. POINTS BY 1. 2. 3. 4. 5. GOALS BY I 1. 3.	Zach Werenski Brandon Dubinsky PERCENTAGE (10 OR MORE Matt Duchene R.J. Umberger Artemi Panarin William Karlsson Matt Calvert VINNING PERCENTAGE (30 Manny Malhotra Derek MacKenzie Brandon Dubinsky William Karlsson Mark Letestu DEFENSEMAN Seth Jones Zach Werenski Jack Johnson David Savard Scott Harrington DEFENSEMAN Jack Johnson Seth Jones	47 46 27.8 25.0 17.1 16.7 16.2 OR MORE) 58.1 57.6 54.2 53.5 52.8

Scott Harrington William Karlsson

PLAYOFFS LEADERS

CAREER LEADERS

ICE TIME	- ALL PLAYERS		GAMES	PLAYED BY GOALTENDER		WINS		
1.	Seth Jones	28:32	1.	Sergei Bobrovsky	27	1.	Sergei Bobrovsky	11
2.	Jack Johnson	27:46	2.	Steve Mason	4			
3.	Zach Werenski	25:21				LOSSES		
4.	James Wisniewski	24:45	MINUTE	S PLAYED BY GOALTENDER		1.	Sergei Bobrovsky	16
5.	Artemi Panarin	23:20	1.	Sergei Bobrovsky	1,725	2.	Steve Mason	4
			2.	Steve Mason	239			
ICE TIME	- FORWARDS					DECISIONS		
1.	Artemi Panarin	23:20	GOALS-	AGAINST AVERAGE		1.	Sergei Bobrovsky	27
2.	Rick Nash	20:52	1.	Sergei Bobrovsky	3.03	2.	Steve Mason	4
3.	Cam Atkinson	20:07	2.	Steve Mason	4.26			
4.	Pierre-Luc Dubois	19:36				ASSISTS		
5.	Ryan Johansen	19:03	SAVE PE	RCENTAGE		1.	Steve Mason	1
			1.	Sergei Bobrovsky	.908			
			2.	Steve Mason	.878			

OVERTIME RESULTS

Date	Opponent	Game-Winning Goal	Assist(s)	Goaltender	Time (OT)	Result
Apr. 19, 2014	at Pittsburgh	Matt Calvert	Cam Atkinson, Brandon Dubinsky	Marc-Andre Fleury	1:10 (2nd)	4-3 W
Apr. 23, 2014	Pittsburgh	Nick Foligno	R.J. Umberger, James Wisniewski	Marc-Andre Fleury	2:49 (1st)	4-3 W
Apr. 16, 2017	Pittsburgh	Jake Guentzel	Sidney Crosby	Sergei Bobrovsky	13:10 (1st)	4-5 L
Apr. 12, 2018	at Washington	Artemi Panarin	lan Cole, Pierre-Luc Dubois	Philipp Grubauer	6:02 (1st)	4-3 W
Apr. 15, 2018	at Washington	Matt Calvert	Zach Werenski, Josh Anderson	Braden Holtby	12:22 (1st)	5-4 W
Apr. 17, 2018	Washington	Lars Eller	Brett Connolly, Devante Smith-Pelley	Sergei Bobrovsky	9:00 (2nd)	2-3 L
Apr. 21, 2018	at Washington	Nicklas Backstrom	Dmitry orlov, Chandler Stephenson	Sergei Bobrovsky	11:53 (1st)	3-4 L
Apr. 25, 2019	at Boston	Charlie Coyle	Marcus Johansson, Danton Heinen	Sergei Bobrovsky	5:15 (1st)	2-3 L
Apr. 27, 2019	at Boston	Matt Duchene (PP)	Artemi Panarin, Cam Atkinson	Tuukka Rask	3:42 (2nd)	3-2 W
Losses in italics						

STREAKS

LONGEST WINNING

Overall	4	4/10/19-4/16/19
Home	2	4/14/19-4/16/19
Road	2 (2x)	4/12/18-4/15/18 &
		4/10/19-4/12/19

LONGEST LOSING

Overall	5	4/16/09-4/16/14
		4/26/14-4/16/14
Home	3 (2x)	4/17/18-current
Road	4	4/26/14-4/20/17

LONGEST SHUTOUT STREAK

Overall	103:16	4/16-4/21/09
Home	61:50	4/23-4/28/14
Road	91:40	4/19-4/26/14

LONGEST SCORELESS STREAK

Overall	144:27	4/16-4/21/09
Home	56:07	4/21/09
Road	99:46	4/26/14-4/12/17

MOST CONSECUTIVE GAMES WITHOUT BEING SHUTOUT

Overall:	19	4/21/09-current
Home:	10	4/21/09-current
Road:	9	4/16/14-current

MOST CONSECUTIVE GAMES SCORING A POWER PLAY GOAL

Overall:	4 (2x)	4/21/09-4/19/14 (6g) &
		4/10/19-4/16/19 (4g)
Home:	3	4/23/14-4/16/17 (4g)
Road:	3 (2x)	4/20/17-4/15/18 (5g)

MOST CONSECUTIVE GAMES ALLOWING A POWER PLAY GOAL

Overall:	9	4/16/17-current (13g allowed)
Home:	7	4/23/14-current (7g allowed)
Road:	6	4/16/09-4/12/17 (9g allowed)

MOST CONSECUTIVE GAMES SCORING A SHORTHANDED GOAL

Overall:	2	4/16/14-4/19/14
Home:	1	4/28/14
Road:	2	4/16/14-4/19/14

MOST CONSECUTIVE GAMES ALLOWING A SHORTHANDED GOAL

Overall:	1 (5x)	4/25/19
Home:	1 (4x)	4/25/19
Road:	1	4/19/14

PLAYOFFS TEAM RECORDS

SINGLE GAME RECORDS GOALS

MOST GOALS SCORED

Overall	7	4/16/19 vs. Tampa Bay (7-3 W)
Home	7	4/16/19 vs. Tampa Bay (7-3 W)
Road	5	4/15/18 at Washington (5-4 OTW)
		4/12/19 at Tampa Ray (5-1 W)

MOST GOALS AGAINST

Overall	6	4/23/09 vs. Detroit (5-6 L)
		4/23/18 vs. Washington (3-6 L)
Home	6	4/23/09 vs. Detroit (5-6 L)
		4/23/18 vs. Washington (3-6 L)
Road	5	4/20/17 at Pittsburgh (2-5 L)

MOST GOALS BOTH TEAMS

Overall	11	4/23/09 vs. Detroit (5-6 L)
Home	11	4/23/09 vs. Detroit (5-6 L)
Road	9	4/15/18 at Washington (5-4 OTW)

LARGEST MARGIN OF VICTORY

Overall	4	4/12/19 at Tampa Bay (5-1 W)
		4/16/19 vs. Tampa Bay (7-3 W)
Home	4	4/16/19 vs. Tampa Bay (7-3 W)
Road	4	4/12/19 at Tampa Bay (5-1 W)

LARGEST MARGIN OF DEFEAT

Overall	4	4/18/09 at Detroit (0-4 L)
Home	3 (3x)	4/23/18 vs. Washington (3-6 L
Road	4	4/18/09 at Detroit (0-4 L)

MOST CONSECUTIVE GOALS

Overall	4 (3x)	4/16/19 vs. Tampa Bay (7-3 W)
Home	4	4/23/14 vs. Pittsburgh (4-3 OTW)
		4/16/19 vs. Tampa Bay (7-3 W)
Road	4	4/10/19 at Tampa Bay (4-3 W)

MOST CONSECUTIVE GOALS AGAINST

Overall	4 (3x)	4/15/18 at Washington (5-4 OTW)
Home	4	4/28/14 vs. Pittsburgh (3-4 L)
Road	4	4/18/09 at Detroit (0-4 L)
		4/15/18 at Washington (5-4 OTW)

SHOTS

MOST SHOTS

Overall	51	4/20/17 at Pittsburgh (2-5 L)
Home	46	4/23/14 vs. Pittsburgh (4-3 OTW)
Road	51	4/20/17 at Pittsburgh (2-5 L)

MOST SHOTS AGAINST

Overall	58	4/15/18 at Washington (5-4 OTW)
Home	47	4/16/17 vs. Pittsburgh (4-5 OTL)
Road	58	4/15/18 at Washington (5-4 OTW)

MOST SHOTS, BOTH TEAMS

Overall	88	4/15/18 at Washington (5-4 OTW);
		CBJ-30, WSH-58
Home	86	5/2/19 vs. Boston (1-4 L)
		CBJ-40, BOS-46
Road	88	4/15/18 at Washington (5-4 OTW);
		CBJ-30, WSH-58

FEWEST SHOTS

Overall	20	4/21/14 vs. Pittsburgh (3-4 L)
Home	20	4/21/14 vs. Pittsburgh (3-4 L)
Road	21	4/16/09 at Detroit (1-4 L)

FEWEST SHOTS AGAINST

Overall	24	4/12/19 at Tampa Bay (5-1 W)
Home	25	4/23/14 vs. Pittsburgh (4-3 OTW)
Road	24	4/12/19 at Tampa Bay (5-1 W)

FEWEST SHOTS, BOTH TEAMS

Overall	51	4/12/19 at Tampa Bay (5-1 W)
		CBJ-27, TBL-24
Home	55	4/28/14 vs. Pittsburgh (3-4 L);
		CBJ-27, PIT-28
Road	51	4/12/19 at Tampa Bay (5-1 W)
		CBJ-27, TBL-24

PENALTIES

MOST PENALTY MINUTES

Overall	34	4/18/09 at Detroit (0-4 L); 13 pen
Home	22	5/2/19 vs. Boston (1-4 L); 7 pen.
Road	34	4/18/09 at Detroit (0-4 L); 13 pen

MOST PENALTY MINUTES AGAINST

Overall	38	4/12/19 at Tampa Bay
		(5-1 W); 8 pen.
Home	14	4/23/14 vs. Pittsburgh
		(4-3 OTW); 6 pen.
Road	38	4/12/19 at Tampa Bay
		(5-1 W); 8 pen.

MOST PENALTY MINUTES, BOTH TEAMS

Overall	59	4/12/19 at Tampa Bay (5-1 W)
		CBJ-21, TBL-38
Home	30	5/2/19 vs. Boston (1-4 L)
		CBJ-22, BOS-8
Road	59	4/12/19 at Tampa Bay (5-1 W)
		CBJ-21, TBL-38

MOST PENALTIES

Overall	13	4/18/09 at Detroit (0-4 L), 34 PIM
Home	7	4/23/09 vs. Detroit (5-6 L), 14 PIN
		5/2/19 vs. Boston (1-4 L), 22 PIM
Road	13	4/18/09 at Detroit (0-4 L), 34 PIM

MOST PENALTIES AGAINST

Overall	8	4/12/19 at Tampa Bay (5-1 W)
		38 PIM
Home	6	4/23/14 vs. Pittsburgh (4-3 OTW)
		14 PIM
Road	8	4/12/19 at Tampa Bay (5-1 W)
		38 PIM

MOST PENALTIES, BOTH TEAMS

Overall	17	4/18/09 at Detroit (0-4 L);
		CBJ-13, DET-4
Home	11 (2x)	5/2/19 vs. Boston (1-4 L)
		CBJ-7, BOS-4
Road	17	4/18/09 at Detroit (0-4 L);
		CRI-13 DFT-4

FEWEST PENALTY MINUTES

Overall	2 (2x)	5/6/19 vs. Boston (0-3 L); 1 pen.
Home	2 (2x)	5/6/19 vs. Boston (0-3 L); 1pen.
Road	4 (2x)	5/4/19 at Boston (3-4 L); 2 pen.

FEWEST PENALTY MINUTES AGAINST

Overall	4 (4x)	5/4/19 at Boston (3-4 L); 2 pen.
Home	4 (2x)	4/16/19 vs. Tampa Bay (7-3 W); 2 pen.
Road	4 (2x)	5/4/19 at Boston (3-4 L); 2 pen.

FEWEST PENALTY MINUTES, BOTH TEAMS

Overall	8	5/4/19 at Boston (3-4 L) CBJ-4, BOS-4
Home	10	4/16/17 vs. Pittsburgh (4-5 OTL);
Road	8	CBJ-6, PIT-4 5/4/19 at Boston (3-4 L);
		CBJ-4, BOS-4

FEWEST PENALTIES

Overall	1 (2x)	5/6/19 vs. Boston (0-3 L); 2 PIM
Home	1 (2x)	5/6/19 vs. Boston (0-3 L); 2 PIM
Road	2 (2x)	5/4/19 at Boston (3-4 L); 4 PIM

FEWEST PENALTIES AGAINST

Overall	2 (4x)	5/4/19 at Boston (3-4 L); 4 PIM
Home	2 (2x)	4/16/19 vs. Tampa Bay (7-3 W); 4 PIM
Road	2 (2x)	5/4/19 at Boston (3-4 L); 4 PIM

FEWEST PENALTIES, BOTH TEAMS

ILVVLJII	LIVALI	ILS, DOTTI ILANIS
Overall	3	4/16/19 vs. Tampa Bay (7-3 W)
		CBJ-1, TBL-2
Home	3	4/16/19 vs. Tampa Bay (7-3 W)
		CBJ-1, TBL-2
Road	4	5/4/19 at Boston (3-4 L)
		CBJ-2, BOS-2

SINGLE GAME RECORDS (CONT.) POWER PLAY

MOST POWER PLAY GOALS

Overall	2 (7x)	4/27/19 at Boston (3-2 2OTW) 4 att.
Home	2 (2x)	4/23/14 vs. Pittsburgh (4-3 OTW); 6 att.

Road 2 (5x) 4/27/19 at Boston (3-2 2OTW) 4 att.

MOST POWER PLAY ATTEMPTS

Overall	6 (2x)	4/23/14 vs. Pittsburgh (4-3 OTW);
		2 PPG
Home	6	4/23/14 vs. Pittsburgh (4-3 OTW);
		2 PPG
Road	6	4/19/14 at Pittsburgh (4-3 OTW);
		2 PPG

MOST POWER PLAY GOALS AGAINST

Overall	3 (3x)	4/15/18 at Washington (5-4 OTW);
		7 att

		, 411
Home	3	4/23/09 vs. Detroit (5-6 L); 6 att.
Road	3 (2x)	4/15/18 at Washington (5-4 OTW);

7 att.

MOST POWER PLAY ATTEMPTS AGAINST

Overall	10	4/18/09 at Detroit (0-4 L); 3 PPG
Home	6 (3x)	5/2/19 vs. Boston (1-4 L); 2 PPG
Road	10	4/18/09 at Detroit (0-4 L); 3 PPG

HIGHEST POWER PLAY EFFICIENCY (MULTIPLE ATTEMPTS)

Overall	2-of-2	4/23/09 vs. Detroit (5-6 L)
Home	2-of-2	4/23/09 vs. Detroit (5-6 L)
Road	2-of-4 (4	x) 4/27/19 at Boston (3-2 2OTW)

LOWEST POWER PLAY EFFICIENCY

0-of-5	4/16/09 at Detroit (1-4 L)
	4/21/18 at Washington (3-4 OTL)
0-of-4 (5	x) 5/6/19 vs. Boston (0-3 L)
0-of-5	4/16/09 at Detroit (1-4 L)
	4/21/18 at Washington (3-4 OTL)

HIGHEST PENALTY KILLING EFFICIENCY

Overall	6-of-6	4/21/14 vs. Pittsburgh (3-4 L)
Home	6-of-6	4/21/14 vs. Pittsburgh (3-4 L)
Road	4-of-4	4/25/19 at Boston (2-3 OTL)

LOWEST PENALTY KILLING EFFICIENCY

Overall	1-of-3	4/16/14 at Pittsburgh (3-4 L)
Home	3-of-6	4/23/09 vs. Detroit (5-6 L)
Road	1-of-3	4/16/14 at Pittsburgh (3-4 L)

MOST SHORTHANDED GOALS SCORED

Overall	1 (5x)	4/10/19 at Tampa Bay (4-3 W)
Home	1	4/28/14 vs. Pittsburgh (3-4 L)
Road	1 (4x)	4/10/19 at Tampa Bay (4-3 W)

MOST SHORTHANDED GOALS AGAINST

Overall	1 (6x)	4/25/19 at Boston (2-3 OTL)
Home	1 (3x)	4/23/18 vs. Washington (3-6 L)
Road	1(3x)	4/25/19 at Boston (2-3 OTL)

SINGLE PERIOD RECORDS **GOALS**

MOST GOALS SCORED

Overall	4	4/23/09 vs. Detroit,
		2nd per. (5-6 L)
Home	4	4/23/09 vs. Detroit,
		2nd per. (5-6 L)
Road	3 (3x)	5/4/19 at Boston,
		3rd per (3-41)

MOST GOALS AGAINST

Overall	3 (9x)	5/4/19 at Boston,
		3rd per. (3-4 L)
Home	3 (4x)	4/23/18 vs. Washington,
		3rd per. (3-6 L)
Road	3 (5x)	5/4/19 at Boston,
		3rd per. (3-4 L)

MOST GOALS, BOTH TEAMS

		,	
0	verall	6 (2x)	5/4/19 at Boston,
			3rd per. (3-4 L); CBJ, 3-3
Н	ome	6	4/23/09 vs. Detroit,
			2nd per. (5-6 L); DET, 4-2
R	oad	6	5/4/19 at Boston,
			3rd per. (3-4 L); CBJ 3-3

FASTEST GOALS

FASTEST GOAL START OF GAME

Overall	0:11	Cam Atkinson - 4/16/17
		vs. Pittsburgh (4-5 OTL)
Home	0:11	Cam Atkinson - 4/16/17
		vs. Pittsburgh (4-5 OTL)
Road	5:07	Ryan Johansen - 4/19/14 at Pittsburgh (4-3 OTW)

FASTEST GOAL START OF PERIOD

Overall	0:11	Cam Atkinson - 4/16/17
		vs. Pittsburgh, in 1st per. (4-5 OTL)
Home	0:11	Cam Atkinson - 4/16/17
		vs. Pittsburgh, in 1st per. (4-5 OTL)
Road	0:43	Derek MacKenzie – 4/16/14
		at Pittsburgh, in 2nd per. (3-4 L)

FASTEST GOAL START OF OVERTIME

IASILSI	COALSI	AILT OF OVERTIME
Overall	2:49	Nick Foligno - 4/23/14
		vs. Pittsburgh (4-3 OTW)
Home	2:49	Nick Foligno - 4/23/14
		vs. Pittsburgh (4-3 OTW)
Road	6:02	Artemi Panarin - 4/12/18
		at Washington (4-3 OTW)

FASTEST GOAL AGAINST START OF GAME

Overall	1:07	Tomas Holmstrom - 4/21/09
		vs. Detroit (1-4 L)
Home	1:07	Tomas Holmstrom - 4/21/09
		vs. Detroit (1-4 L)
Road	2:12	Jay Beagle - 4/15/18
		at Washington (5-4 OTW)

FASTEST GOAL AGAINST START OF PERIOD

MOST PENALTY MINUTES, BOTH TEAMS

Overall	0:34	Brandon Sutter - 4/28/14
		vs. Pittsburgh, in 2nd per. (3-4 L)
Home	0:34	Brandon Sutter - 4/28/14
		vs. Pittsburgh, in 2nd per. (3-4 L)
Road	1:07	Bryan Rust - 4/20/17
		at Pittsburgh, in 2nd per. (2-5 L)

4/12/19 at Tampa Bay,

3rd per. (5-1 W); 7 pen.

4/12/19 at Tampa Bay, 3rd per. (5-1 W); 7 pen.

5/2/19 vs. Boston, 3rd per. (1-4 L); 3 pen.

FASTEST GOAL AGAINST START OF OVERTIME

	/10:-0:		
(Overall	5:15	Charlie Coyle - 4/25/19
			at Boston (2-3 OTL)
H	Home	13:10	Jake Guentzel - 4/16/17
			vs. Pittsburgh (4-5 OTL)
F	Road	5:15	Charlie Coyle - 4/25/19
			at Boston (2-3 OTL)

PENALTIES

MOST PENALTY MINUTES

27

8

27

Overall	26	4/18/09 at Detroit,
		3rd per. (0-4 L); 9 pen.
Home	12	5/2/19 vs. Boston
		3rd per. (1-4 L); 2 pen.
Road	26	4/18/09 at Detroit,
		3rd per. (0-4 L); 9 pen.

41

14

41

Overall

Home

Road

Overall	9	4/18/09 at Detroit,
		3rd per. (0-4 L); 26 PIM
Home	4	4/23/09 vs. Detroit,
		1st per. (5-6 L); 8 PIM
Road	9	4/18/09 at Detroit,
		3rd per (0-41): 26 PIM

MOST PENALTIES AGAINST

		10/11/10/
Overall	4 (2x)	4/12/19 at Tampa Bay,
		3rd per. (5-1 W); 27 PIM
Home	3 (5x)	5/6/19 vs. Boston,
		2nd per 6 PIM (0-3 L)
Road	4 (2x)	4/12/19 at Tampa Bay,
		3rd per. (5-1 W); 27 PIM

MOST PENALTY MINUTES AGAINST MOST PENALTIES

4/12/19 at Tampa Bay,

3rd per. (5-1 W); 4 pen.

4/23/14 vs. Pittsburgh, 2nd per. (4-3 OTW), 4 pen.

4/12/19 at Tampa Bay, 3rd per. (5-1 W); 4 pen.

OST PI	ENALTIES		MOST PI	ENALTIES	, BOTH TEAMS
verall	9	4/18/09 at Detroit,	Overall	12	4/18/09 at Detroit,
		3rd per. (0-4 L); 26 PIM			3rd per. (0-4 L); CBJ-9, DET-3
ome	4	4/23/09 vs. Detroit,	Home	6 (2x)	4/23/14 vs. Pittsburgh,
		1st per. (5-6 L); 8 PIM			1st per. (4-3 W); CBJ-3, PIT-3
oad	9	4/18/09 at Detroit,	Road	12	4/18/09 at Detroit,
		3rd per. (0-4 L); 26 PIM			3rd per. (0-4 L); CBJ-9, DET-3

Overall

Home

Road

PLAYOFFS TEAM RECORDS

SINGLE PERIOD RECORDS (CONT.) SHOTS

MOST SHOTS

Overall 19 4/20/17 at Pittsburgh, 3rd per. (2-5 L)

Home 18 4/23/14 vs. Pittsburgh, 2nd per. (4-3 OTW)

Road 19 4/20/17 at Pittsburgh, 3rd per. (2-5 L)

MOST SHOTS AGAINST

Overall 21 (3x) 5/2/19 vs. Boston, 3rd per. (1-4 L) Home 21 5/2/19 vs. Boston, 3rd per. (1-4 L) Road 21 (2x) 4/15/18 at Washington, 3rd per. (5-4 OTW)

MOST SHOTS, BOTH TEAMS

Overall 34 5/2/19 vs. Boston, 3rd per. (1-4 L); BOS- 21, CBJ- 13 Home 34 5/2/19 vs. Boston, 3rd per. (1-4 L); BOS-21, CBJ-13

MOST SHOTS, BOTH TEAMS (CONT.)

Road 29 4/26/14 at Pittsburgh, 2nd per. (1-3 L); PIT-21, CBJ-8

FEWEST SHOTS

Overall 2 4/16/09 at Detroit, 3rd per. (1-4 L) Home 5 (2x) 4/16/19 vs. Tampa Bay, 3rd per. (7-3 W) Road 2 4/16/09 at Detroit, 3rd per. (1-4 L)

FEWEST SHOTS AGAINST

Overall 1 4/21/18 at Washington, 3rd per. (3-4 L)

Home 3 4/14/19 vs. Tampa Bay, 1st per. (3-1 W)

Road 1 4/21/17 at Washington, 3rd per. (3-4 L)

FEWEST SHOTS, BOTH TEAMS

Overall 10 4/16/09 at Detroit, 3rd per. (1-4 L); DET, 8-2 Home 13 4/17/18 vs. Washington, 1OT (2-3 2OTL); CBJ 7-6 Road 10 4/16/09 at Detroit, 3rd per. (1-4 L); DET, 8-2

MOST SHOTS IN OVERTIME

15 4/27/19 at Boston (2OT)

MOST SHOTS AGAINST IN OVERTIME

10 4/27/19 at Boston (2OT)

MOST SHOTS IN OVERTIME, BOTH TEAMS

25 4/27/19 at Boston (2OT)

INDIVIDUAL PLAYER RECORDS SINGLE GAME

MOST GOALS

2 (7x) Artemi Panarin – 4/27/19 at Boston (3-2 2OTW) Alexandre Texier - 4/16/19 vs. Tampa Bay (7-3 W) Nick Foligno – 4/23/18 vs. Washington (3-6 L) Matt Calvert – 4/21/18 at Washington (3-4 OTL) Cam Atkinson – 4/15/18 at Washington (5-4 OTW) Cam Atkinson – 4/16/17 vs. Pittsburgh (4-5 OTL) Matt Calvert – 4/19/14 at Pittsburgh (4-3 OTW)

MOST GOALS - DEFENSEMAN

Multiple Players

MOST GOALS - ROOKIE

2 Alexandre Texier – 4/16/19 vs. Tampa Bay (7-3 W)

MOST POWER PLAY GOALS

Multiple Players

MOST ASSISTS

3 Matt Duchene – 4/12/19 at Tampa Bay (5-1 W)

MOST ASSISTS - DEFENSEMAN

2 (8x) Seth Jones -4/27/19 at Boston (3-2 2OTW)

MOST ASSISTS - ROOKIE

2 Pierre-Luc Dubois – 4/12/18 at Washington (4-3 OTW)

MOST POINTS

4 Matt Duchene (1-3-4) 4/12/19 at Tampa Bay (5-1 W)

MOST POINTS - DEFENSEMAN

Zach Werenski (1-2-3)4/15/18 at Washington (5-4 OTW)

MOST POINTS - ROOKIE

2 (3x) Alexandre Texier – 4/16/19 vs. Tampa Bay (7-3 W); 2g
Pierre-Luc Dubois – 4/12/18 at Washington (4-3 OTW); 2a
Markus Nutivaara – 4/18/17 vs. Pittsburgh (5-4 W); 1g, 1a

MOST SHOTS

9 Brandon Dubinsky – 4/19/14 at Pittsburgh (4-3 OTW); 0q

MOST SHOTS - DEFENSEMAN

7 (3x) Seth Jones – 5/6/19 vs. Boston (0-3 L); 0q

MOST SHOTS - ROOKIE

6 Zach Werensk – 4/12/17 at Pittsburgh (1-3 L); 0g Jakub Voracek – 4/23/09 vs. Detroit (5-6 L); 0g

MOST PENALTY MINUTES

Josh Anderson – 4/12/18 at Washington(5-4 OTW); 2 pen.

MOST PENALTY MINUTES - DEFENSEMAN

Mike Commodore – 4/18/09 vs. Detroit (0-4 L);
 2 pen.

MOST PENALTY MINUTES - ROOKIE

Jakub Voracek – 4/18/09 at Detroit (0-4 L); 3 pen.

HIGHEST PLUS/MINUS

+3 Artemi Panarin & Matt Duchene – 4/16/19 vs. Tampa Bay (7-3 W) Josh Anderson & William Karlsson – 4/18/17 vs. Pittsburgh (5-4 W)

HIGHEST PLUS/MINUS - DEFENSEMAN

+2 (8x) Adam Clendening, Scott Harrington, Seth Jones & Zach Werenski – 4/16/19 vs. Tampa Bay (7-3 W)

HIGHEST PLUS/MINUS - ROOKIE

+2 Gabriel Carlsson & Markus Nutivaara 4/18/17 vs. Pittsburgh (5-4 W) Aaron Rome – 4/23/09 vs. Detroit (5-6 L)

LOWEST PLUS/MINUS

-4 Cam Atkinson – 4/23/18 vs. Washington (3-6 L)

MOST ICE TIME - FORWARD (REG. GAME)

25:39 Artemi Panarin – 4/23/18 vs. Washington (3-6 L)

MOST ICE TIME - DEFENSEMAN (REG. GAME)

30:47 Jack Johnson – 4/28/14 vs. Pittsburgh (3-4 L)

MOST ICE TIME - FORWARD (OT GAME)

32:10 Artemi Panarin – 4/27/19 at Boston (3-2 20TW)

MOST ICE TIME - DEFENSEMAN (OT GAME)

38:21 Jack Johnson – 4/19/14 at Pittsburgh (4-3 2OTW)

MOST FACE-OFFS WON

18 Brandon Dubinsky – 4/17/18 vs. Washington (2-3 2OTL)

MOST SAVES BY A GOALTENDER

54 Sergei Bobrovsky – 4/15/18 at Washington (5-4 OTW)

STREAKS

CONSECUTIVE GAMES PLAYED

27 Cam Atkinson, 4/16/14 - current Sergei Bobrovsky, 4/16/14 - 5/6/19 Brandon Dubinsky, 4/16/14 - current Boone Jenner, 4/16/14 - current David Savard, 4/16/14 - current

CONSECUTIVE GAMES WITH GOALS

Matt Duchene, 4/12-4/16/19; 3g Jack Johnson, 4/16-4/21/14; 3g Boone Jenner, 4/21-4/26/14; 3g

CONSECUTIVE GAMES WITH ASSISTS

4 Seth Jones, 4/14-4/27/19; 6a Zach Werenski, 4/10-4/16/19; 4a Ryan Johansen, 4/19-4/26/14; 4a Brandon Dubinsky, 4/16-4/23/14; 5a

CONSECUTIVE GAMES WITH POINTS

6 Artemi Panarin, 4/10-4/27/19; 5g, 4a

MOST CONSECUTIVE GAMES WITH SHOT ON GOAL

26 Cam Atkinson, 4/19/14 – current; 85 shots

MOST CONSECUTIVE GAMES PLAYED - GOALTENDER

27 Sergei Bobrovsky, 4/16/14 - 5/6/19

MOST CONSECUTIVE GAMES STARTED - GOALTENDER

27 Sergei Bobrovsky, 4/16/14 - 5/6/19

CONSECUTIVE WINS - GOALTENDER

4 Sergei Bobrovsky, 4/10-4/16/19

CONSECUTIVE GAMES UNBEATEN - GOALTENDER

4 Sergei Bobrovsky, 4/10-4/16/19

LONGEST SHUTOUT STREAK

103:16 Sergei Bobrovsky, 4/19-4/21/14

MOST CONSECUTIVE GAMES WITH SV% ABOVE .900

7 Sergei Bobrovsky, 4/12-5/2/19

MOST CONSECUTIVE GAMES WITH 30 OR MORE SAVES

3 Sergei Bobrovsky, 4/30-5/4/19 (110 saves) Sergei Bobrovsky, 4/14-4/25/19 (94 saves)

MOST CONSECUTIVE STARTS ALLOWING THREE GOALS OR LESS

7 Sergei Bobrovsky, 4/10 - 4/30/19

FIRST GAME

HOME 4/21/09 vs. Detroit (1-4 L) **AWAY** 4/16/09 at Detroit (1-4 L)

FIRST PLAYOFF GAME ROSTER

4/16/09 at Detroit

No.	Player	Position
1	Steve Mason	Goaltender
3	Marc Methot	Defense
8	Jan Hejda	Defense
10	Kris Russell	Defense
14	Raffi Torres	Left Wing
18	R.J. Umberger	Center
19	Micahel Peca	Center
20	Kristian Huselius	Left Wing
22	Mike Commodore	Defense
25	Jason Chimera	Left Wing
27	Manny Malhotra	Center
29	Jason Williams	Center
33	Fredrik Modin	Left Wing
34	Wade Dubielewicz	Goaltender
40	Jared Boll	Right Wing
50	Antoine Vermettte	Center
51	Fedor Tyutin	Defense
61	Rick Nash	Left Wing
93	Jakub Voracek	Right Wing
97	Rotislav Klesla	Defense

FIRST STARTING LINEUP

Center: Manny Malhotra
Left Wing: Kristian Huselius
Right Wing: Rick Nash
Defense: Jan Hejda
Defense: Mike Commodore
Goaltender: Steve Mason

FIRST WIN

Home

Road

FIRST LOSS
Home 4/21/09 vs. Detroit (1-4)

4/16/09 at Detroit (1-4)

4/23/14 vs. Pittsburgh (4-3, OT)

4/19/14 at Pittsburgh (4-3, 2OT)

FIRST OVERTIME WIN

Home 4/23/14 vs. Pittsburgh (4-3, OT) **Road** 4/19/14 at Pittsburgh (4-3, 2OT)

FIRST OVERTIME LOSS

Home 4/16/17 vs. Pittsburgh (5-4, OT) **Road** 4/21/18 at Washington (3-4, OT)

FIRST GOAL

Home R.J. Umberger (Rick Nash, Jason Williams), at 16:07 of 3rd period vs. Detroit's Chris Osgood on 4/21/09 (1-4 L)

Road R.J. Umberger (Jakub Voracek) at 11:40 of 2nd period at

Detroit's Chris Osgood on 4/16/09 (1-4 L)

FIRST GOAL AGAINST

Home Thomas Holmstrom (Marian Hossa) at 1:07 of 1st period against Steve Mason vs. Detroit on 4/21/09 (1-4 L)

Road Jiri Hudler (Valterri Filppula, Mikael Samuelsson) at 10:48 of 2nd period against Steve Mason at Detroit on 4/16/09 (3-4 L)

FIRST GOAL BY DEFENSEMAN

Home Kris Russell (Raffi Torres) at 15:45 of 2nd period vs. Detroit's

Chris Osgood on 4/21/09 (1-4 L)

Road Jack Johnson (Brandon Dubinsky) at 6:20 of 1st period at

Pittsburgh's Marc-Andre Fleury on 4/16/14 (3-4 L)

FIRST POWER PLAY GOAL

Home R.J. Umberger (Rick Nash, Jason Williams), at 16:07 of 3rd period vs. Detroit's Chris Osgood on 4/21/09 (1-4 L)

Road Mark Letestu (Jack Johnson, Boone Jenner) at 17:58 of 1st period at Pittsburgh's Marc-Andre Fleury on 4/16/14 (3-4 L)

FIRST SHORTHANDED GOAL

Home Fedor Tyutin (Matt Calvert, Jack Johnson), at 10:21 of 3rd period vs. Pittsburgh's Marc-Andre Fleury on 4/28/14 (3-4 L)

Road Derek MacKenzie (unassisted) at 0:43 of the 2nd period at Pittsburgh's Marc-Andre Fleury on 4/16/14 (3-4 L)

FIRST GAME-WINNING GOAL

Home Nick Foligno at 2:49 of overtime on 4/23/14 vs.
Pittsburgh's Marc-Andre Fleury (4-3 OTW)

Road Matt Calvert at 21:10 of overtime on 4/19/14 at
Pittsburgh's Marc-Andre Fleury (4-3 2OTW)

Road

FRANCHISE FIRSTS

FIRST EMPTY NET GOAL

Home Cam Atkinson vs. Tampa Bay on 4/14/19 (3-1 W)

Road

FIRST FACEOFF

Manny Malhotra vs. Detroit's Henrik Zetterberg on 4/16/09 (won) (1-4 L)

FIRST SHOT ON GOAL

Rotislav Klesla at 0:30 of 1st period at Detroit on 4/16/09 (1-4 L)

FIRST MINOR PENALTY

Antoine Vermette at 4:39 of 1st period at Detroit on 4/16/09 (Goaltender Interference) (1-4 L)

FIRST MAJOR PENALTY

Josh Anderson at 17:23 of 1st period at Washington on 4/12/18 (Boarding) (4-3 OTW)

FIRST MISCONDUCT PENALTY

Mike Commodore at 11:21 of 3rd period at Detroit on 4/16/09 (10-minute) (1-4 L)

FIRST GOALTENDER WIN

HomeSergei Bobrovsky, 22 saves vs. Pittsburgh on 4/23/14 (4-3 OTW)RoadSergei Bobrovsky, 39 saves at Pittsburgh on 4/19/14 (4-3 2OTW)

FIRST GOALTENDER LOSS

Home Steve Mason, 22 saves vs. Detroit on 4/21/09 (1-4 L) **Road** Steve Mason, 30 saves at Detroit on 4/16/09 (1-4 L)

FIRST SHUTOUT WIN

Home -Road -

FIRST SHUTOUT AGAINST

Home Tuukka Rask, 39 saves vs. Boston on 5/6/19 (0-3 L)
Road Chris Osgood, 25 saves at Detroit on 4/18/09 (0-4 L)

FIRST MULTI-POINT GAME

Home Kristian Huselius (1g, 1a), Rick Nash (1g, 1a), Kris Russell

(1g, 1a) & Raffi Torres (2a) vs. Detroit on 4/23/09 (5-6 L) Jack Johnson (1g, 1a) at Pittsburgh on 4/16/14 (3-4 L)

FIRST TWO-GOAL GAME

Home Cam Atkinson vs. Pittsburgh on 4/16/17 (4-5 OTL); 2g Road Matt Calvert at Pittsburgh on 4/19/14 (4-3 2OTW); 2g

FIRST TWO-ASSIST GAME

Home Raffi Torres vs. Detroit on 4/23/09 (5-6 L); 2a

Road David Savard at Pittsburgh on 4/19/14 (4-3 OTW); 2a

FIRST HAT TRICK

Home -Road -

FIRST HAT TRICK AGAINST

Home Evgeni Malkin vs. Pittsburgh on 4/28/14 (3-4 L); 3g

Road

FIRST THREE-POINT GAME

Home Pierre-Luc Dubois vs. Tampa Bay on 4/16/19 (7-3 W); 1g, 2a Road Artemi Panarin at Washington on 4/12/18 (4-3 OTW); 1g, 2a

FIRST THREE-ASSIST GAME

Home

Road Matt Duchene at Tampa Bay on 4/12/19 (5-1 W)

FIRST FOUR-POINT GAME

Home

Road Matt Duchene at Tampa Bay on 4/12/19 (5-1 W); 1g, 3a

FIRST FIVE-POINT GAME

Home -Road -

FIRST PENALTY SHOT

Home Boone Jenner vs. Boston on 5/2/19 (1-4 L); unsuccessful

Road

FIRST PENALTY SHOT AGAINST


Home -Road -



HISTORY



JOHN H. MCCONNELL



JOHN H. McCONNELL FOUNDER

John H. McConnell was the Columbus Blue Jackets' majority owner, chairman and governor. A highly respected business leader, philanthropist and founder of Worthington Industries, he passed away on April 25, 2008 at the age of 84.

Mr. McConnell, who was born on May 10, 1923, in

Pughtown, West Virginia, was the son of a steel worker and grew up during the Great Depression. He served aboard the U.S.S. Saratoga during World War II and married his high school sweetheart, Peggy Rardin, upon discharge from the Navy. He then used the GI Bill to enter Michigan State University, where he studied business and played football.

While working for Weirton Steel Corp., Mr. McConnell identified a niche in the industry for custom steel processing services. He used his 1952 Oldsmobile as collateral for a loan and, in 1955, launched Worthington Industries and the steel processing industry. Today, the company he founded in Columbus is traded on the New York Stock Exchange and employs 12,000 people in 84 facilities in 11 countries. It has annual sales of approximately \$3.5 billion.

He served as chairman until 1996 and retired from the board in 2002. Although he stepped down from a formal leadership role in the company, Mr. McConnell's leadership style, which has been included in the business curriculum at Harvard University and praised by management guru Tom Peters, still drives the company's culture. That philosophy, based on the Golden Rule: "We treat our customers, employees, investors and suppliers as we would like to be treated," is the subject of Mr. McConnell's 2004 book, "Our Golden Rule."

Through his humanitarian and community efforts, Mr. McConnell became widely recognized as one of Columbus' most generous citizens. His charitable contributions led to the McConnell Heart Hospital at Riverside Hospital, which provides

treatment and prevention services for heart-related illnesses. The more than \$15 million donation to develop the hospital was the largest gift ever received by Riverside Hospital or its parent company, OhioHealth.

In 1997, Mr. McConnell led a group of investors to bring the National Hockey League to Columbus. The Blue Jackets played their first game in September 2000. The arrival of the team brought an influx of development and community pride to Columbus. Before the team even took the ice, he made sure the Blue Jackets organization would serve its community in other ways, too. The Columbus Blue Jackets Foundation was established in March of 2000 to help improve the quality of life throughout central Ohio.

Mr. McConnell also was one of the early investors in the Columbus Crew Major League Soccer franchise and previously was a minority owner of the Pittsburgh Pirates baseball club and the Columbus Destroyers Arena Football League team.

Through his work ethic, business acumen, philanthropy, sense of community and genuine desire to do the right thing for his customers, employees and community, Mr. McConnell established himself as a leader, not only in Columbus, but also throughout the steel industry and the business world.

In September 2008, Mr. McConnell posthumously received from the United States Navy Memorial the Lone Sailor Award, "which is given to Sea Service veterans who have excelled with distinction in their respective careers while exemplifying the core values of Honor, Courage and Commitment." He had previously been named Chief Executive Officer of the Year by Financial World magazine, while Industry Week magazine recognized him for Excellence in Management. He was the recipient of the Horatio Alger Award and the National Football Foundation Gold Medal Award. He received the 33rd degree Scottish Rite Mason, the Ohio Governor's Award and the Michigan State University Outstanding Alumni Award. He was inducted into the Junior Achievement National Business Hall of Fame, the Central Ohio Business Hall of Fame and the Columbus Hall of Fame.

ABOUT THE BLUE JACKETS

TEAM QUICK FACTS

National Hockey League Franchise Awarded:	June 25, 1997
Inaugural Season:	
	Union Blue, Goal Red, Capital Silver
Home Arena (capacity):	Nationwide Arena (18,144)
Practice Facility:	OhioHealth Ice Haus (located at Nationwide Arena); (614) 246-3380
Minor League Affiliate:	Cleveland Monsters (AHL)
Team Digital Properties:	BlueJackets.com; Facebook.com/BlueJacketsNHL; Twitter.com/BlueJacketsNHL
	Instagram.com/BlueJacketsNHL; Youtube.com/BlueJacketsNHL
Television Affiliate:	FOX Sports Ohio
	Sports Radio 97.1 The Fan and CD102.5 FM

HISTORY BEHIND THE NAME

The Blue Jackets' name pays homage to Ohio's contributions to American history and the great pride and patriotism exhibited by its citizens, especially during the Civil War as both the state of Ohio and the city of Columbus were significantly influential on the Union Army. Ohio contributed more of its population to the Union Army than any other state, while many of the uniforms worn by the Union soldiers were manufactured in Columbus.

THE COLORS

The Blue Jackets' colors help define the team and tell its story. The colors consist of Union Blue, Goal Red and Capital Silver. Union Blue represents the color worn by the Union Army, while

Goal Red references the most exciting moment in hockey and Capital Silver is reflected in the star on the logo, which signifies Columbus as the capital of Ohio.

THE LOGOS



PRIMARY LOGO

The club's primary logo is inspired by the state flag of Ohio, with its unique pennant shape, red, white & blue colors and white stars, in the shape of the letter C. That image overlays the familiar Blue Jackets' star. The official state flag of

Ohio, called the Ohio burgee, is based upon the pennant used by the Ohio cavalry from 1862-65. Ohio's is the only American state flag that is not shaped in a rectangle.



SECONDARY LOGO

The Blue Jackets new secondary logo was introduced in the summer of 2015. The mark is similar to the club's current third jersey logo as the team name "Columbus Blue Jackets" encircles the cannon in a ribbon inspired by Civil War medals while a single star centered at the bottom of the crest signifies Columbus as Ohio's capital. The difference is the logo is comprised of the

club's primary colors – Union Blue, Goal Red, Capital Silver and White. It replaces the secondary logo that entailed the blue Union Army cap that features two crossed hockey sticks lying on a red with white trim background surrounded by a blue with silver trim oval containing two stars anchoring the words "Columbus Blue Jackets" that was unveiled in 2003.



THIRD JERSEY LOGO

The Blue Jackets introduced their third jersey logo in 2010. The mark reinforces the connection between the team name and its Civil War heritage, depicting the hockey club's signature 1857 Napoleon cannon that fires each time the

Blue Jackets score at Nationwide Arena. The team name "Columbus Blue Jackets" encircles the cannon in a ribbon inspired by Civil War medals, while a single star centered at the bottom of the crest signifies Columbus as Ohio's capital.

Nov. 1, 1996 – Columbus Hockey Limited, a partnership formed by five investors interested in attracting a National Hockey League expansion team to Columbus, Ohio, submits an application and a \$100,000 fee to the NHL office.

Jan. 13, 1997 – Columbus Hockey Limited makes a formal presentation to the NHL in New York.

May 31, 1997 – Nationwide Insurance announces plans to privately finance a \$150 million arena in downtown Columbus.

June 25, 1997 – The NHL awards the city of Columbus an expansion franchise along with Nashville, Tenn., Atlanta, Ga., and St. Paul, Minn.

Nov. 11, 1997 – Team officials announce that the name of the franchise will be the Blue Jackets, celebrating patriotism, pride and the rich Civil War history in the state of Ohio and, more specifically, the city of Columbus.

Feb. 11, 1998 – Doug MacLean, who led Florida to the 1996 Stanley Cup Final as the team's head coach, is named general manager of the Blue Jackets. Shortly after, he would also accept the role as the organization's president.

May 26, 1998 – Ground is broken in downtown Columbus on the site of Nationwide Arena, future home of the Blue Jackets.

July 13, 1998 – Jim Clark is named assistant general manager of the Blue Jackets.

Feb. 9, 1999 – The Columbus Blue Jackets Fan Preview Center opens. The state-of-the-art, interactive marketing facility is aimed at enhancing season ticket sales by simulating the Nationwide Arena experience to fans.

Feb. 25, 1999 - Don Boyd is named the director of amateur scouting for the Jackets.

Sept. 30, 1999 – The Syracuse Crunch of the American Hockey League is named the minor-league affiliate of the Columbus Blue Jackets.

Oct. 14, 1999 – The team unveils its home and road jerseys with Mike Emrick, television voice of the New Jersey Devils, presiding over the event. Over 4,000 enthusiastic fans attend the unveiling at the Easton Town Center.



Mar. 29, 2000 – The team announces the formation of the Columbus Blue Jackets Foundation, a grant-making public charity that will orchestrate the team's community development and fund-raising programs.

May 1, 2000 – Team officials meet with NHL executives in New York and it is determined that the Blue Jackets have met all requirements for admission into the league, including the sale of over 12,000 season tickets. As a recognized franchise, the Blue Jackets may now officially actively participate in all NHL-related matters.

May 4, 2000 – The Blue Jackets sign the first player in the history of the organization, Niagara University goaltender Greg Gardner.

May 11, 2000 – The Blue Jackets negotiate the first trade in the history of the organization, sending their fourth and ninth round picks in the 2000 NHL Entry Draft to the New York Islanders for forward Chris Nielsen.

June 23, 2000 – The Blue Jackets and Minnesota Wild participate in the 2000 Expansion Draft in Calgary, Alberta.

June 24 - 25, 2000 – The Blue Jackets select 11 players in their first Entry Draft at the Saddledome in Calgary, Alberta. With the first pick in team history, the club tabs Brampton Battalion defenseman Rostislav Klesla with the fourth overall pick.

July 3 - 4, 2000 – Columbus makes its first significant splash in the free agent market by signing defenseman Lyle Odelein and goaltender Ron Tugnutt on back-to-back days.

July 5, 2000 – The Blue Jackets name former Calgary Flames and Team Canada bench boss Dave King as the first head coach in team history. Shortly thereafter, Newell Brown is named associate coach, Gerard Gallant assistant coach and Rick Wamsley goaltending coach.

Sept. 8, 2000 – The Blue Jackets open their training camp at the CoreComm Ice Haus, the only practice facility in the NHL housed where the team plays its games.

Sept. 8-9, 2000 – The grand opening of Nationwide Arena takes place and features a pair of sold out concerts by country music superstars Tim McGraw and Faith Hill.

Sept. 15, 2000 – Columbus plays its first preseason game at Mellon Arena in Pittsburgh. The Penguins defeat the Blue Jackets 3-2. Martin Spanhel scores the "unofficial" first goal in team history.

Oct. 7, 2000 – Welcome to the NHL, Columbus! The Blue Jackets jump out to a 3-0 first period lead, but suffer a 5-3 loss to the Chicago Blackhawks before a sellout crowd of 18,136 in their inaugural NHL game. Bruce Gardiner scores the first goal in team history at 7:34 of the first period.

Oct. 12, 2000 – Kevyn Adams scores two goals, including the game-winner at 4:13 of the second period, as the Blue Jackets post the first win in franchise history with a 3-2 victory over the Calgary Flames at the Pengrowth Saddledome.

Oct. 27, 2000 – Marc Denis makes 32 saves to lead the Blue Jackets to a 3-1 win over the Washington Capitals. The win is the first in club history at Nationwide Arena.

Dec. 18, 2000 – Ron Tugnutt makes 27 saves to record the first shutout in team history in a 2-0 win over the Canadiens at the Molson Centre in Montreal.

Feb. 10, 2001 – Geoff Sanderson collects the first hat trick in club history as he scores all three goals in a 3-1 win over Nashville at Nationwide Arena.

Mar. 19, 2001 – David Vyborny becomes the first rookie in NHL history to score a pair of penalty shot goals in one season when he beats Nashville's Tomas Vokoun. He also scored on Chicago's Robbie Tallas on Oct. 15.

Mar. 24, 2001 – Espen Knutsen sets a club record for assists and points in a game with five in a 6-4 win over the Calgary Flames at Nationwide Arena.

Apr. 8, 2001 – Ron Tugnutt makes 29 saves to beat the Chicago Blackhawks 4-3 in overtime and picks up his 22nd win of the season to set a new NHL record for wins by a goaltender on an expansion team.

June 23 - 24, 2001 – The Blue Jackets select 11 players, including Montreal Rocket goaltender Pascal Leclaire with the eighth overall pick, at the 2001 Draft at National Car Rental Center in Sunrise, Fla.

July 6, 2001 – The Blue Jackets name assistant general manager Jim Clark executive vice-president and assistant general manager, Bob Strumm director of pro scouting and Paul Castron assistant director of amateur scouting.

Sept. 16, 2001 – The Blue Jackets hold a "Red, White & Blue" scrimmage at Nationwide Arena to raise money for victims of the 9/11 tragedies. Members of the Columbus Police and Fire Department hockey teams collect nearly \$35,000 at the event.

Oct. 4 - 8, 2001 – The Blue Jackets are fit to be tied as the club opens its second NHL season with three consecutive ties. Columbus battles St. Louis to a 3-3 tie at Nationwide Arena on Oct. 4 and then comes away with 3-3 and 2-2 stalemates in a home-and-home series against Philadelphia.

Nov. 21, 2001 – Columbus plays the first game in team history that ends in a scoreless tie following regulation play. However, Luc Robitaille's goal at 4:17 of overtime gives Detroit a 1-0 win. Columbus would suffer a similar fate vs. Nashville on Feb. 9.

Feb. 2, 2002 – Espen Knutsen becomes the first player to represent the Blue Jackets at the NHL All-Star Game. He tallies a goal and an assist to help the World Team to an 8-5 win over the North American squad at the STAPLES Center in Los Angeles. He is also the first native of Norway to play in the game.

Feb. 8, 2002 – David Vyborny's third period goal lifts the Blue Jackets past league-leading Detroit and gives Columbus its first-ever win at Joe Louis Arena. The loss was one of just seven suffered by the eventual Stanley Cup champions at home.

Mar. 16, 2002 – Brittanie Cecil, 13, is struck by a deflected puck while attending the Blue Jackets game against the Calgary Flames at Nationwide Arena. She dies two days later, becoming the first fan fatality in the NHL's 85-year history. The Blue Jackets honor her memory by wearing a heart shaped decal with her initials "BNC" on their helmets for the remainder of the season.

March 23 - 24, 2002 – The Blue Jackets host the Seventh Annual Willie O'Ree All-Star Weekend, which features kids ages 10-12 who are participants in the NHL Diversity Task Force™ program. The game on Mar. 24 draws a record crowd in excess of 4,000 fans at Nationwide Arena.

Apr. 12, 2002 – The Blue Jackets beat the Atlanta Thrashers 5-4 in overtime in the final home game of the 2001-02 season. The 18,136 fans in attendance mark the club's 56th-consecutive sellout at Nationwide Arena.

June 17, 2002 – Assistant Director of Amateur Scouting Paul Castron is named director of player development for the Blue Jackets.

June 22, 2002 – The Blue Jackets, who are expected to select third overall at the 2002 Draft at Air Canada Centre in Toronto, trade up to get the first overall pick and use it to select London Knights left wing Rick Nash.



June 22 - 23, 2002 – An active draft weekend finds the Blue Jackets making five trades and selecting 13 players at the 2002 Draft at Air Canada Centre in Toronto.

June 27, 2002 – The Blue Jackets' arrival in Columbus is voted the top moment in Columbus sports history by fans, it is announced at "Columbus Celebrates Sports," a fund-raising event hosted by the Greater Columbus Convention and Visitor's Bureau to kick off the newly formed Columbus Sports Commission.

July 17, 2002 - Gord Murphy is named assistant coach of the Blue Jackets.

Sept. 16, 2002 – For the first time, the Blue Jackets conduct a portion of training camp outside Columbus, traveling to Cahill Stadium in Summerside, PEI, Canada for five days of practices and scrimmages.

Oct. 10, 2002 – The Blue Jackets win their season and home-openers for the first time in club history, beating the Chicago Blackhawks 2-1 at Nationwide Arena. Rick Nash becomes the eighth first-overall NHL draft pick, and first since Eric Lindros in 1991, to score a goal in his first NHL game.

Oct. 19, 2002 – Columbus' home sellout streak of 58 consecutive games is snapped as a crowd of 17,424 is on hand to watch the Blue Jackets beat Florida 4-1 at Nationwide Arena. The streak began on Jan. 27, 2001 vs. Anaheim and ended on Oct. 14, 2002 vs. Phoenix.

Jan. 7, 2003 – The Jackets fire Head Coach Dave King. President and General Manager Doug MacLean replaces him as interim head coach for the remainder of the season.

Jan. 8 - 11, 2003 – Columbus posts three-straight road wins for the first time in team history, beating Minnesota (2-1 on Jan. 8), Vancouver (3-2 on Jan. 10) and Calgary (7-2 on Jan. 11) in Doug MacLean's first three games behind the bench.

Feb. 1, 2003 – Rick Nash and Rostislav Klesla play in the Topps/NHL YoungStars Game during NHL All-Star Weekend in Sunrise, Fla. Nash posts 2-1-3 in the game.

Feb. 2, 2003 – Ray Whitney becomes the second Blue Jacket to play in the NHL All-Star Game and tallies 0-1-1 to help the Western Conference to a 6-5 win at the Office Depot Center in Sunrise, Fla.

Mar. 20, 2003 – Tyler Wright scores three goals in a 4-3 OT win vs. Toronto to become the first player in Blue Jackets history to record two hat tricks in a season. He also scored three times in a 5-1 win vs. Los Angeles on Oct. 27, 2002.

Mar. 29, 2003 – Geoff Sanderson becomes the first player in team history to score four goals in a game in a 6-4 win at Calgary. Sanderson adds an assist and Andrew Cassels tallies 1-4-5 as each ties the club record for points in a game.

Apr. 4, 2003 – During the third period vs. Detroit, Marc Denis breaks the NHL single season record for minutes played by a goaltender (4,433 by New Jersey's Martin Brodeur in 1995-96). He finishes the season with a new standard of 4,511.

June 6, 2003 – The Blue Jackets announce that Doug MacLean will remain as the club's head coach.

June 21 - 22, 2003 – Columbus selects 10 players, including right wing Nikolai Zherdev with the fourth overall pick, at the 2003 Draft at the Gaylord Entertainment Center in Nashville, Tenn. Parma native Dan Fritsche becomes the first Ohio-born player drafted by the Blue Jackets when the club selects him in the second round, 46th overall.

Oct. 9, 2003 – The Blue Jackets open on the road for the first time in club history, suffering a 2-1 defeat against the Atlanta Thrashers.

Oct. 11 – 16, 2003 – Marc Denis makes 25 saves as the Blue Jackets post their first shutout in a home opener with a 5-0 win against the New York Rangers. Coupled with wins against Vancouver and Chicago, the Blue Jackets open the season 3-0 at Nationwide Arena.

Oct. 13, 2003 – The Blue Jackets' "Third Jersey" is unveiled during a ceremony outside of Nationwide Arena. Later that night, the Blue Jackets defeat the Vancouver Canucks 3-2 in their first game wearing the "Third Jersey."

Jan. 1, 2004 – Gerard Gallant takes over as interim head coach after Doug MacLean relinquishes the role of head coach. A day later, Gallant wins his debut with a 2-0 victory at Tampa Bay.

Feb. 6, 2004 – Nikolai Zherdev represents the Blue Jackets in the NHL YoungStars Game during the NHL All-Star Game Weekend in St. Paul, MN. Zherdev records a goal and an assist in the game.

Feb. 7, 2004 – Nineteen-year old Rick Nash plays in the NHL All-Star Game for the Western Conference at the Excel Energy Center in St. Paul, MN. Nash is the first teenager to play in the game in 12 years and youngest to play in the game since 1986.

Feb. 20, 2004 – For the first time in franchise history, all four of the Blue Jackets' first round picks play in the same game. Rostislav Klesla, Pascal Leclaire, Rick Nash and Nikolai Zherdev play as the Jackets lose 3-2 at Phoenix in Leclaire's first-ever NHL game.

Mar. 21 – 27, 2004 – The Blue Jackets tie a team record with four consecutive victories culminated by a 3-2 overtime victory at Nashville on Mar. 27. The streak included wins at Vancouver, and home victories against Minnesota and Anaheim.

Apr. 3, 2004 – Rick Nash nets his 41st goal of the season in the Blue Jackets' final game of the season. Nash finishes the season tied with Atlanta's Ilya Kovalchuk and Calgary's Jarome Iginla for the NHL lead in goals, netting him a share of the Maurice "Rocket" Richard Trophy. He becomes the youngest player in NHL history in lead the League in goals. The Jackets defeated the Detroit Red Wings 4-1 at Joe Louis Arena.

June 25, 2004 – The Blue Jackets announce that Gerard Gallant will remain as head coach. Former University of North Dakota Head Coach Dean Blais is named associate coach.

June 26 – 27, 2004 – The Blue Jackets select 11 players, including Lewiston's Alexandre Picard with the eighth overall pick at the 2004 Draft at RBC Center in Raleigh, N.C.

Aug. 20 – 29, 2004 – Team USA holds its training camp for the 2004 World Cup of Hockey at Nationwide Arena, including pre-tournament games against Team Canada and Team Russia.

Sept. 15, 2004 – The Collective Bargaining Agreement between the National Hockey League and the National Hockey League Players' Association expires. NHL Commissioner Gary Bettman announces that the league will not resume play until a new CBA is reached.

Feb. 16, 2005 – NHL Commissioner Gary Bettman announces that due to the lack of a new Collective Bargaining Agreement between the league and its players, the 2004-05 season has been cancelled.

Apr. 30 - May 15, 2005 – Blue Jackets left wing Rick Nash leads Team Canada to a silver medal at the 2005 World Championships. He leads the tournament in goal scoring, ranks second in points and is named to the All-Tournament team as he tallies 9-6-15 with a +7 plus/minus rating in nine games.

July 13, 2005 – The NHL and NHLPA announce an agreement in principle on a new Collective Bargaining Agreement.

July 22, 2005 – NHL Commissioner Gary Bettman announces that a new Collective Bargaining Agreement between the league and its players has been reached and NHL hockey will return in October 2005.

July 30, 2005 – The Blue Jackets select eight players, including Vancouver Giants center Gilbert Brule with the sixth overall pick, at the 2005 Draft held at the Westin Hotel in Ottawa.

Aug. 1 – 10, 2005 – In the opening days of the first free agent signing period under the new CBA, the Blue Jackets agree to terms with several players, including defensemen Adam Foote and Bryan Berard, forward Jan Hrdina and goaltender Martin Prusek.

Aug. 8, 2005 – The Blue Jackets re-sign left wing Rick Nash to a five-year contract.

Aug. 30, 2005 – Director of Amateur Scouting Don Boyd is promoted to director of player personnel.

Oct. 28, 2005 – The Blue Jackets beat Minnesota 2-1 at Nationwide Arena in the first game decided by a shootout in team history. Trevor Letowski beats Wild goaltender Dwayne Roloson in the eighth round to give the Jackets the win.

Nov. 15, 2005 – The Blue Jackets acquire six-time All-Star Sergei Fedorov and a fifth round pick in the 2006 NHL Draft from Anaheim in exchange for Tyler Wright and Francois Beauchemin.



Dec. 6, 2005 - Adam Foote is named the fourth captain in franchise history.

Dec. 21, 2005 – David Vyborny misses his first game since Oct. 17, 2002, snapping his franchise-record streak of 194 consecutive games played. He suffered a rib injury vs. Detroit on Dec. 20.

Jan. 8, 2006 – Bryan Berard scores three goals to collect his first career hat trick in a 5-2 win at Phoenix.

February 14 - 25, 2006 – Four Blue Jackets compete at the Winter Olympics in Turin, Italy. Bronze medalist David Vybrony (Czech Republic) is joined by Rick Nash (Canada), Adam Foote (Canada) and Radoslav Suchy (Slovakia).

Mar. 24 – Apr. 3, 2006 – The Jackets set a franchise record for consecutive wins with six, culminating with a 3-1 win at Nashville. The club also had road wins at St. Louis and Detroit and home wins over Calgary, San Jose and Chicago during the streak.

Mar. 25, 2006 – Trailing 3-0 entering the third period, the Blue Jackets rally for four goals in the span of 7:37 to take a 4-3 lead over the Detroit Red Wings at Joe Louis Arena and go on to win 5-4 in a shootout.

Apr. 7, 2006 – Rick Nash scores his third goal, including the game-tying goal at 19:27 of the third period, to record his first career hat trick in a 6-5 shootout loss at Detroit.

Apr. 18, 2006 – Sergei Fedorov scores at 0:35 of overtime to give Columbus a 5-4 win over Dallas in the season finale at Nationwide Arena. The goal is Fedorov's 14th career OT goal, which is tied with Toronto's Mats Sundin for the all-time lead in NHL history. The Jackets finish the season with the most wins (35) and points (74) in franchise history.

June 24, 2006 – The Blue Jackets select 10 players, including Drummondville Voltigeurs center Derick Brassard with the sixth overall pick, at the 2006 Draft held at General Motors Place in Vancouver.

July 7, 2006 – Syracuse Crunch Head Coach Gary Agnew is named assistant coach of the Blue Jackets.

July 21, 2006 – Paul Castron is promoted to director of amateur scouting of the Blue lackets.

Aug. 1, 2006 - Clint Malarchuk is named goaltending coach of the Blue Jackets.

Nov. 13, 2006 – The Blue Jackets fire Head Coach Gerard Gallant. Assistant Coach Gary Agnew is named interim head coach the following day.

Nov. 22, 2006 – Ken Hitchcock is named the fourth head coach in Blue Jackets history.

Dec. 2 - 9, 2006 – First-year NHL goaltender Fredrik Norrena plays 155:28 without allowing a goal to set a franchise record for the longest shutout streak. The stretch includes back-to-back shutouts at Edmonton (4-0, 21 saves) and Colorado (3-0, 42 saves).

Jan. 5, 2007 – For just the second time in team history, the Blue Jackets rally from a three-goal third period deficit to beat the Anaheim Ducks 4-3 at Honda Center. Columbus scores three times in a span of 1:54 capped by Manny Malhotra's gamewinner with 1:20 left in the period. Goaltender Fredrik Norrena preserves the win by stopping All-Star Teemu Selanne's penalty shot attempt at the 19:39 mark.

Jan. 24, 2007 – Rick Nash makes his second-straight NHL All-Star Game appearance at American Airlines Center in Dallas. He registers four points on two goals and two assists to lead the Western Conference to a 12-9 win.

Feb. 24, 2007 – Columbus scores two shorthanded goals in a game for the first time in team history to overcome a 2-0 deficit to beat the New York Rangers 3-2 at Madison Square Garden. Jason Chimera's goal at 11:02 of the second period tied the game at 2-2 and Rick Nash's tally just 4:52 later is the game-winner.

Apr. 19, 2007 – Blue Jackets announce that President/General Manager Doug MacLean has been relieved of his duties with the organization. Michael Priest is named president of the organization and Jim Clark will serve as interim general manager.

Apr. 27 - May 13, 2007 - Five Blue Jackets – Rick Nash (Canada), Jason Chimera (Canada), David Vyborny (Czech Republic), Rostislav Klesla (Czech Republic) and Fredrik Norrena (Finland) – and prospects Raffaele Sannitz (Switzerland) and Jaroslav Balastik (Czech Republic) participate in the 2007 World Championships in Russia. Nash, who is named MVP of the tournament, and Chimera win gold medals for Canada, while Norrena helps Finland capture the silver medal.

June 15, 2007 – Scott Howson is named the second general manager in Jackets history.

June 22 - 23, 2007 - The Blue Jackets select seven players, including Halifax Mooseheads right wing Jakub Voracek with the seventh overall pick, at the 2007 Draft held at Nationwide Arena.

June 28, 2007 – Claude Noel is named assistant coach of the Blue Jackets.

July 26, 2007 – Former Blue Jackets player Tyler Wright is named the club's development coach.

Nov. 23, 2007 – Pascal Leclaire makes 32 saves in a 4-0 win at Minnesota to record his team record sixth shutout in just his 15th start of the season. He would end the season with nine, ranking second in the NHL.

Dec. 26, 2007 - Jan. 15, 2008 – The Blue Jackets set a franchise record by winning six consecutive home games. The club beats Atlanta, Carolina, Edmonton, St. Louis, Nashville and Vancouver at Nationwide Arena during that stretch.

Dec. 31, 2007 – Rick Nash scores three goals to collect the 12th hat trick in Blue Jackets history in a 4-2 win over the Edmonton Oilers at Nationwide Arena. It is Nash's second career hat trick.

Jan. 17, 2008 – Rick Nash scores one of the most dynamic goals in NHL history as he beats a pair of Phoenix defensemen and goaltender Mikael Tellqvist with 21.5 seconds left in regulation to lift Columbus to a 4-3 win at Jobing.com Arena.

Jan. 27, 2008 – Rick Nash sets an NHL All-Star Game record by scoring a goal just :12 into the game en route to collecting the 15th hat trick in All-Star Game history at Philips Arena in Atlanta. The game marks Nash's third-straight All-Star Game selection after combining for 5-2-7 in the previous two games.

Feb. 23, 2008 – Pascal Leclaire records his ninth shutout of the season with 31 saves to beat the Montreal Canadiens 3-0 at Bell Centre. The Jackets improve to 3-1-1 all-time at Montreal, including two shutouts.

Mar. 12, 2008 - Rick Nash is named the fifth captain in franchise history.

Apr. 5, 2008 – Ken Hitchcock becomes just the 20th head coach in NHL history to reach the 900-game milestone when the Blue Jackets take on the St. Louis Blues at Scottrade Center.

Apr. 6, 2008 – Jason Chimera misses the season finale due to a groin injury, which ends his franchise record for consecutive games played at 243. The streak began on Oct. 9, 2005 at Chicago in his first game with the club.

April 25, 2008 – Blue Jackets majority owner and chairman John H. McConnell passes away at the age of 84. His son, John P. McConnell, assumes the duties of majority owner, chairman and governor for the hockey club.

May 2 - 18, 2008 – Six Blue Jackets compete at the 2008 IIHF World Championships in Canada. Head Coach Ken Hitchcock, Rick Nash, Jason Chimera and Pascal Leclaire represent the host Canadians, while Jiri Novotny and Jan Hejda play for the Czech Republic. Canada wins the silver medal as Nash is named to the All-Tournament Team for the third consecutive year.

June 20, 2008 – The Blue Jackets acquire center R.J. Umberger and a fourth round pick in the 2008 Draft from the Philadelphia Flyers in exchange for first and third round picks in 2008.

June 20 - 21, 2008 – The Blue Jackets select nine players, including CSKA forward Nikita Filatov with the sixth overall pick, at the 2008 Draft held at Scotiabank Place in Ottawa.

July 3, 2008 – Chris MacFarland is promoted to assistant general manager.

July 9, 2008 – The Blue Jackets sign Head Coach Ken Hitchcock to a three-year contract extension through 2011-12 season.

Oct. 17, 2008 – Rookies Nikita Filatov and Jakub Voracek set a franchise record for fastest two goals scored vs. Nashville. The duo scores just :08 apart as Filatov lights the lamp at 14:18 of the first period and Voracek follows suit at the 14:26 mark.

Dec. 23, 2008 - Jan. 2, 2009 – Rookie Steve Mason sets the franchise record for longest shutout streak at 199:19 and becomes the first Blue Jackets goaltender to record three-straight shutouts – Dec. 27 vs. Philadelphia, Dec. 29 at Los Angeles and Dec. 31 at Anaheim.

Jan. 9, 2009 – Steve Mason sets a franchise record for most saves in a shutout when he stops 45 shots in a 3-0 win at Washington.

Jan. 10, 2009 – Nikita Filatov scores three goals vs. Minnesota at Nationwide Arena to become the first rookie in Blue Jackets history to record a hat trick.

Jan. 25, 2009 – Rick Nash tallies 1-2-3 for the Western Conference in his fourth NHL All-Star Game, held at Bell Centre in Montreal.

Jan. 27, 2009 – Rick Nash collects his third career hat trick, scoring all three goals, including the game-winner in overtime, in a 3-2 win over Detroit at Nationwide Arena.

Feb. 19, 2009 – Ken Hitchcock becomes the 13th coach in NHL history to record 500 wins when the Blue Jackets beat the Toronto Maple Leafs 4-3 in a shootout at Air Canada Centre.


Mar. 7, 2009 – Rick Nash becomes the first player since Montreal's Maurice "Rocket" Richard in 1947-48 to record an unassisted hat trick as the Jackets set a franchise record for goals in a game in an 8-2 win at Detroit.

Mar. 12, 2009 – A regular season record crowd of 19,167 at Nationwide Arena is on hand to see the Blue Jackets defeat the Pittsburgh Penguins 4-3 in a shootout.

Apr. 8, 2009 – Rick Nash's goal at 14:30 of the third period erases a 3-2 Chicago lead and forces overtime, resulting in the Blue Jackets clinching the first playoff berth in franchise history. Fedor Tyutin's shootout goal is the game-winner as the Jackets beat the Blackhawks 4-3 at United Center.

Apr. 16, 2009 – The Blue Jackets drop a 4-1 decision at Detroit's Joe Louis Arena in the first Stanley Cup Playoff game in franchise history.

Apr. 21, 2009 – A Nationwide Arena record crowd of 19,219 is on hand for the first Stanley Cup Playoff game played in the state of Ohio. Detroit earns a 4-1 win in Game Three of the Western Conference Quarterfinals Series.



June 18, 2009 – Steve Mason wins the Calder Trophy as NHL Rookie of the Year and Rick Nash wins the NHL Foundation Player Award at the 2009 NHL Awards in Las Vegas.

June 26 - 27, 2009 – The Blue Jackets select six players, including Chicago (USHL) defenseman John Moore with the 21st overall pick, at the 2010 Draft held at Bell Centre in Montreal.

June 30, 2009 – The Blue Jackets name Dave Rook goaltending coach.

July 3, 2009 – The Blue Jackets sign captain Rick Nash to an eight-year contract extension.

Oct. 10, 2009 – Mathieu Garon becomes the first goaltender in franchise history to record a shutout in his first start with the Blue Jackets as he makes 36 saves in a 2-0 win at Phoenix.

Nov. 30, 2009 – R.J. Umberger records the 16th hat trick in franchise history with three goals in a 5-2 win over St. Louis at Nationwide Arena.

Feb. 3, 2010 – The Blue Jackets fire Head Coach Ken Hitchcock. Assistant Coach Claude Noel is named interim head coach for the remainder of the regular season.

Feb. 13 - 28, 2010 – Six Blue Jackets participate in the 2010 Olympic Games in Vancouver, British Columbia. Rick Nash helps lead Canada to the gold medal, while Samuel Pahlsson (Sweden), Fredrik Modin (Sweden), Fedor Tyutin (Russia), Jan Hejda (Czech Republic) and Milan Jurcina (Slovakia) also participate.

Mar. 25, 2010 – The Blue Jackets tie the franchise record for goals in a game in an 8-3 win over Chicago at Nationwide Arena.

Apr. 9, 2010 – Steve Mason ties his franchise record for most saves in a shutout when he stops 45 shots through regulation play and overtime in a 1-0 SOL vs. Detroit.

May 7 - 23, 2010 – Blue Jackets forward Jakub Voracek (Czech Republic) and defenseman Kris Russell (Canada) compete at the 2010 IIHF World Championships in Germany. Voracek helps the Czech Republic win the gold medal.

June 8, 2010 – Scott Arniel is named the fifth head coach in Blue Jackets history.

June 23, 2010 - Brad Berry is named assistant coach of the Blue Jackets.

June 25 - 26, 2010 - The Blue Jackets select eight players, including Portland Winterhawks center Ryan Johansen with the fourth overall pick, at the 2010 Draft held at STAPLES Center in Los Angeles.

June 29, 2010 – Kevin Collins is named strength & conditioning coach of the Blue Jackets.

July 1, 2010 – Dan Hinote is named assistant coach of the Blue Jackets.

July 5, 2010 – Bob Boughner is named assistant coach of the Blue Jackets.

Oct. 8 - 9, 2010 – The Blue Jackets open their 10th NHL season with a pair of games vs. the San Jose Sharks at Ericsson Globe Arena in Stockholm, Sweden in the 2010 Compuware NHL Premiere. The Sharks win the opener 3-2, while the Jackets take the second game 3-2 on an overtime goal by Ethan Moreau.

Nov. 10, 2010 – The Blue Jackets tie the franchise record for goals and record the most lopsided win in club history, beating the St. Louis Blues 8-1 at Nationwide Arena.

Nov. 20, 2010 – Rick Nash records the 17th hat trick in Blue Jackets history with three goals in a 3-0 win at San Jose.

Nov. 10 - Dec. 1, 2010 - R.J. Umberger sets a franchise record with points in 10-consecutive games (3-10-13).

Dec. 16, 2010 – Kristian Huselius collects the 18th hat trick in Blue Jackets history with three goals in a 6-3 loss at Edmonton.

Jan. 15 - 18, 2011 – Columbus sets a franchise record by posting an eight-game regulation unbeaten streak on the road (6-0-2), which includes a club-best six-straight road wins from Jan. 19-Feb. 18.

Jan. 30, 2011 – Rick Nash plays in his fifth-straight NHL All-Star Game, tallying 1-1-2 at RBC Center in Raleigh.

Feb. 25, 2011 – Matt Calvert becomes the second rookie in club history to collect a hat trick – the 19th by a Blue Jacket – when he scores three goals in a 5-3 win over Phoenix at Nationwide Arena.

June 6, 2011 - Ian Clark is named goaltending coach of the Blue Jackets.

June 20, 2011 – Todd Richards is named assistant coach of the Blue Jackets.

June 23, 2011 – Columbus acquires All-Star center Jeff Carter from Philadelphia in exchange for Jakub Voracek and first and third round picks in the 2011 Entry Draft.

June 24 - 25, 2011 – The Blue Jackets select six players in the 2011 Draft held at the Xcel Energy Center in St. Paul, Minn. The club's top pick is Oshawa Generals center Boone Jenner, who is taken in the second round, 37th overall.

July 1, 2011 – Two days after acquiring his rights from Montreal, the Blue Jackets sign defenseman James Wisniewski to a six-year contract.

Aug. 2, 2011 – The Blue Jackets promote Tyler Wright to director of amateur scouting and development coach, add Greg Drechsel as an amateur scout and hire Nolan Pratt as an assistant coach for the Springfield Falcons (AHL).

Nov. 19, 2011 – James Wisniewski scores 2:43 into overtime to give Columbus its first win at Nashville since Apr. 3, 2006, snapping a 17-game winless skid.

Dec. 7, 2011 - Craig Patrick is named senior advisor, hockey operations of the Jackets.

Dec. 22, 2011 – Jeff Carter tallies the 20th hat trick in franchise history with three goals at Nashville's Bridgestone Arena.

Jan. 9, 2012 – The Blue Jackets fire Head Coach Scott Arniel. Assistant Coach Todd Richards is named interim head coach for the remainder of the season.

Jan. 12, 2012 – Ryan Johansen is one of 12 rookies selected to participate in NHL All-Star Weekend Jan. 26-27 at Scotiabank Place in Ottawa, Ontario.

Feb. 21, 2012 – Jeff Carter registers the 21st hat trick in club history with three goals in a 6-3 win over San Jose at Nationwide Arena.

Feb. 23, 2012 – The Blue Jackets acquire defenseman Jack Johnson and a conditional first round pick from Los Angeles in exchange for Jeff Carter.

Mar. 23, 2012 – R.J. Umberger notches the 22nd hat trick in franchise history with three goals in a 5-1 win over Carolina at Nationwide Arena.

Apr. 5, 2012 – Cam Atkinson becomes the third rookie in club history to collect a hat trick – the 23rd by a Blue Jacket – when he scores three goals in a 5-2 win over Colorado at Pepsi Center.

May 4 - 20, 2012 – Five players participate in the 2012 World Championships in Finland and Sweden. Nikita Nikitin helps lead Russia to the gold medal, while Jack Johnson and Cam Atkinson (United States), Marc Methot (Canada) and prospect Thomas Larkin (Italy) also participate.

May 14, 2012 – The Jackets announce that Todd Richards will remain as head coach.

May 21, 2012 – Brad Larsen is named the head coach of the Springfield Falcons, Columbus' American Hockey League affiliate.

June 5, 2012 - Chris Clark is named development coach of the Blue Jackets.

June 20, 2012 – Craig Hartsburg is named associate coach, while Keith Acton is named assistant coach.

June 22 - 23, 2012 – The Blue Jackets select six players, including Everett Silvertips defenseman Ryan Murray with the second overall pick, at the 2012 Draft held at CONSOL Energy Center in Pittsburgh, Pennsylvania.

July 23, 2012 – The Blue Jackets acquire Artem Anisimov, Brandon Dubinsky, Tim Erixon and a 2013 first round pick in exchange for Rick Nash, Steven Delisle and a 2013 conditional third round pick.

Sept. 16, 2012 – The Collective Bargaining Agreement between the National Hockey League and the National Hockey League Players Association expires. NHL Commissioner Gary Bettman announces that the league will not resume play until a new CBA is reached.

Oct. 24, 2012 – John Davidson is named president of hockey operations and alternate governor of the Blue Jackets.

Jan. 6, 2013 – NHL Commissioner Gary Bettman announces that the tentative framework of a new Collective Bargaining Agreement between the league and its players has been reached.

Jan. 19, 2013 – Columbus opens the 12th season in franchise history with a 3-2 win at Nashville as Nick Foligno and Artem Anisimov each scored goals and Sergei Bobrovsky made 32 saves in their Blue Jackets' debuts.

Feb. 11, 2013 – Vinny Prospal and Mark Letestu tie a team record by scoring goals eight seconds apart during a 6-2 win over San Jose at Nationwide Arena.

Feb. 11 - Mar. 31, 2013 – Columbus sets a team record for most consecutive home games earning at least one point, going 9-0-3 over 12 games.

Feb. 12, 2013 – The Blue Jackets announce that Executive Vice President and General Manager Scott Howson has been relieved of his duties with the club.

Feb. 13, 2013 – The Blue Jackets introduce Jarmo Kekalainen as the third general manager in franchise history. The Tampere, Finland native becomes the first European-born general manager in NHL history.



Feb. 26 - Mar. 22, 2013 – The Blue Jackets set a franchise record by earning at least one point in 12 consecutive games, recording an 8-0-4 record during that span.

Mar. 14, 2013 – The National Hockey League announces a realignment plan that has Columbus playing in the Eastern Conference beginning in 2013-14. The Blue Jackets join a division featuring Carolina, New Jersey, NY Islanders, NY Rangers, Philadelphia, Pittsburgh and Washington.

Mar. 31, 2013 – Mark Letestu scores 4:00 into overtime to give Columbus a 2-1 home win over Anaheim and a 10-2-4 record in March, marking the winningest month in franchise history.

Apr. 3, 2013 – Columbus makes several moves prior to the trade deadling, highlighted by the acquisition of All-Star RW Marian Gaborik, Steven Delisle and Blake Partlett from the NY Rangers in exchange for Derick Brassard, Derek Dorsett, John Moore and a sixth round pick in the 2014 NHL Draft.

Apr. 27, 2013 – The Blue Jackets end the 2012-13 campaign with a 3-1 home win over Nashville, giving them a 24-17-7 record and finishing the season with a winning pct. of .573 – the best mark in franchise history.

June 15, 2013 – Sergei Bobrovsky is named the winner of the Vezina Trophy as the NHL's most outstanding goaltender for 2012-13 prior to Game 2 of the Stanley Cup Final at the United Center in Chicago.

June 30, 2013 – Columbus selects eight players at the 2013 NHL Entry Draft in Newark, New Jersey, including three first round picks: forwards Alexander Wennberg, Kerby Rychel and Marko Dano.

July 5, 2013 – The Jackets sign free agent forward Nathan Horton to a seven-year contract.

Jan. 6 - 23, 2014 – The Jackets win a then franchise-record eight consecutive games, defeating the Rangers, Hurricanes, Jets, Lightning, Capitals, Sabres, Kings and Flyers.

Apr. 9, 2014 – Columbus clinches the second playoff berth in franchise history with a 3-1 road win over the Dallas Stars.

Apr. 19, 2014 – Matt Calvert scores early in the second overtime period to give the Jackets the first postseason victory in franchise history, 4-3 over the Pittsburgh Penguins at CONSOL Energy Center.



Apr. 23, 2014 – Nick Foligno scores 2:49 into overtime to give the Jackets their first-ever home playoff win, 4-3 over Pittsburgh in front of 18,970 fans at Nationwide Arena.

June 16, 2014 – Brad Larsen is named assistant coach of the Blue Jackets after leading the AHL's Springfield Falcons to back-to-back division titles.

June 27 - 28, 2014 – Columbus selects seven players, including USNDP forward Sonny Milano 16th overall, at the 2014 NHL Draft at Wells Fargo Center in Philadelphia.

Dec. 31, 2015 – With a 3-1 win over Minnesota, the Jackets set a club record for best winning percentage in a single month, going 10-1-1 (.875) in December.

Jan. 22 - 25, 2015 – The Blue Jackets and the city of Columbus host the 2015 NHL All-Star Weekend. Nick Foligno captains a team and registers 1-1-2, while Ryan Johansen is voted the game's Most Valuable Player after collecting 2-2-4 in his All-Star Game debut

Mar. 6 - 28, 2015 – The Jackets set a franchise record with eight-straight road wins, surpassing a six-game win streak set Jan. 15-Feb. 18, 2011.

Mar. 24, 2015 – Scott Hartnell collects the 24th hat trick in franchise history with three goals in a 5-3 win over Anaheim at Nationwide Arena.

Mar. 27, 2015 – Cam Atkinson collects the 25th hat trick in franchise history with three goals in a 5-2 win over Chicago at United Center, marking the first time in club history that the Jackets have scored a hat trick in two straight games.

Apr. 2, 2015 – Columbus earns its sixth multi-goal comeback victory of the season, defeating the NY Islanders 4-3 in a shootout after trailing 1-3 to surpass their previous record of five multi-goal deficit comeback wins in 2005-06, 2006-07 and 2010-11. The Jackets finished with eight multi-goal comeback victories on the season.

Apr. 4, 2015 – Columbus posts its ninth-straight win, beating Pittsburgh 5-3 at home to set a club record for consecutive wins. The streak began on Mar. 18 and eclipsed an eight-game winning streak from Jan. 6-23, 2014.

Apr. 4, 2015 – Nick Foligno collects the 26th hat trick in franchise history with three goals in a 5-3 win over Pittsburgh at Nationwide Arena.

Apr. 11, 2015 – The Blue Jackets earn a 5-4 SO win over the New York Islanders in the final regular season game played at Nassau Coliseum to extend their club record regulation unbeaten streak to 13 games (12-0-1 since Mar. 18). The previous mark was 12 games fom Feb. 26-Mar. 22, 2013 (8-0-4).

Apr. 17, 2015 – The Blue Jackets reach an agreement with the Lake Erie Monsters to have the Cleveland-based team serve as the organization's American Hockey League affiliate.

May 20, 2015 - Nick Foligno is named the sixth captain in franchise history.

June 18, 2015 - Kenny McCudden is named assistant coach.

June 26 - 27, 2015 - The Blue Jackets select nine players, including Michigan defensman Zach Werenski (8) and Linkoping defenseman Gabriel Carlsson (29) in the first round, at the 2015 NHL Draft at the BB&T Center in Sunrise, Florida.

June 30, 2015 – Columbus acquires the rights to LW Brandon Saad along with D Michael Paliotta and C Alex Broadhurst from Chicago in exchange for forwards Artem Anisimov, Marko Dano, Corey Tropp and Jeremy Morin as well as a fourth round pick in the 2016 NHL Draft. The Jackets sign Saad to a six-year contract three days later.

Oct. 21, 2015 – The Blue Jackets replace Head Coach Todd Richards with John Tortorella, the winningest U.S.-born coach in NHL history who led the Tampa Bay Lightning to the 2004 Stanley Cup championship.

Nov. 3 - 28, 2015 – Columbus ties the club record for wins in the month of November (8-5-0,.615 point percentage), originally set in November 2010 (8-4-0).

Dec. 16, 2015 – The Blue Jackets and Nationwide Arena were selected to host Team USA's training camp in advance of the World Cup of Hockey 2016 Tournament. Camp begins Sept. 6, 2016 and concludes with a pre-tournament game against Canada on Friday, Sept. 9.

Jan. 6, 2016 – Columbus acquires D Seth Jones (2013) from Nashville for C Ryan Johansen (2011) in an exchange of former fourth overall selections.

Jan. 25, 2016 – Cam Atkinson registers the 27th hat trick in franchise history with three goals in a 5-2 win over Montreal at Nationwide Arena.

Jan. 29, 2016 – LW Brandon Saad participates in his first NHL All-Star Game held at Bridgestone Arena, recording an assist for the Metropolitan Division in a semifinal meeting against the Atlantic Division.

Feb. 2 - 29, 2016 – The Jackets tied the club record for wins in the month of February (7-3-3, .654 point percentage), originally set in February 2009 (7-4-1).

Feb. 25, 2016 – Nick Foligno tallies the 28th hat trick in franchise history with three goals in a 6-1 win over New Jersey at Nationwide Arena.

Mar. 2, 2016 – Four Blue Jackets are selected to participate in the World Cup of Hockey 2016 in the NHL's initial announcement of rosters. G Sergei Bobrovsky was selected to represent Team Russia while LW Brandon Saad, D Seth Jones and D Ryan Murray were selected to represent Team North America, players from Canada and the United Statess who are 23 or under as of Oct. 1, 2016.

Apr. 2, 2016 – Brandon Saad notches his first career NHL hat trick (natural) and the 29th hat trick in franchise history with three goals in a 5-1 win over Carolina at PNC Arena.

Apr. 13, 2016 – Associate Coach Craig Hartsburg, who joined the organization in 2012, announces his retirement from coaching after a playing and coaching career that spanned nearly four decades.

May 27, 2016 – Blue Jackets forward Brandon Dubinsky and defenseman Jack Johnson are selected to represent Team USA at the World Cup of Hockey 2016.

June 12, 2016 – Oliver Bjorkstrand scores with 1.9 seconds remaining in OT in a 1-0 victory of Game 4 to give Cleveland's Lake Erie Monsters, the Blue Jackets' AHL affiliate, a sweep of the Hershey Bears in the Calder Cup final. The Monsters, which went 15-2 in the postseason, captured the first championship in franchise history and the first by a Columbus affiliate.

June 17, 2016 – Brad Shaw is named assistant coach of the Blue Jackets after spending the previous 10 years with the St. Louis Blues, including as an associate coach from 2012-16.

June 24 - 25, 2016 – The Blue Jackets select five players, including Cape Breton C/LW Pierre-Luc Dubois third overall at the 2016 NHL Draft at the First Niagara Center in Buffalo, New York.

June 29, 2016 – The Jackets sign D Seth Jones to a six-year contract extension.

June 29, 2016 – Columbus buys out the contract of D Fedor Tyutin and two days later, the contract for RW Jared Boll. They had played the second and fourth most games in franchise history.

July 6, 2016 – Former NHL player Basil McRae is named director of player personnel for the Blue Jackets. In addition, Head Amateur Scout Ville Siren is named director of amateur scouting, while Chris Morehouse is promoted to assistant director of amateur scouting and Josef Boumedienne is promoted to director of European scouting.

Aug. 29, 2016 – Three-time Stanley Cup champion John Madden is named the head coach of the Blue Jackets' American Hockey League affiliate, the Cleveland Monsters, replacing Jared Bednar who was hired as head coach of the Colorado Avalanche.

Sept. 5 - 9, 2016 – Team USA holds its training camp for the World Cup of Hockey 2016 at Nationwide Arena, including a pre-tournament game against Team Canada on Sept. 9.

Sept. 17 - Oct. 1, 2016 – Eight teams participate in the World Cup of Hockey 2016 in Toronto, Canada. Head Coach John Tortorella, C Brandon Dubinsky and D Jack Johnson represent Team USA; LW Brandon Saad, D Ryan Murray and D Seth Jones represent Team North America; G Sergei Bobrovsky represents Team Russia and GM Jarmo Kekalaianen serves as assistant general manager for Team Finland.

Oct. 22, 2016 – G Sergei Bobrovsky stops all 32 shots in a 3-0 win at Dallas to become the first netminder in franchise history to record 100 career wins.

Nov. 4, 2016 – Columbus shuts out Montreal 10-0 at Nationwide Arena, setting franchise records for most goals scored, largest victory and largest shutout win. The Jackets scored five goals in the second period, tying the club mark for most goals in a period after first recording the feat in the first period on Mar. 15, 2003 vs. Minnesota in a 5-0 win.

Nov. 20 - Dec. 31, 2016 – The Jackets kick off a franchise-record 11-game road point streak (10-0-1) with a 3-2 win at Washington on Nov. 20. They would outscore their opponents 40-21 during the streak.

Nov. 29, 2016 - Jan. 3, 2017 - The Blue Jackets post the second-longest win streak in NHL history by winning 16-straight games. It was one win short of tying the NHL record set by the 1992-93 Pittsburgh Penguins. Columbus outscored its opponents 62-27 in the 16 wins with three of the wins coming after regulation. The Jackets won all 14 of their December contests, the second-most victories in a perfect single month in league history (Pittsburgh: March 2013). The Blue Jackets also set a franchise record with eight-straight home wins during the stretch (Nov. 29-Jan. 3). G Sergei Bobrovsky, meanwhile, won 14-straight games during the streak, tied for the second longest win streak in NHL history.

Dec. 18, 2016 – Head coach John Tortorella becomes the first American-born coach and 24th overall in NHL history to record 500 career victories after the Blue Jackets win 4-3 in overtime at Vancouver.

Dec. 22, 2016 – Scott Hartnell tallies the 30th hat trick in franchise history with three goals in a 7-1 win over Pittsburgh at Nationwide Arena.

Jan. 29, 2017 – Making their NHL All-Star Game debuts, RW Cam Atkinson (3-2-5), D Seth Jones (2-0-2) and G Sergei Bobrovsky (16 saves) help the Metropolitan Division win the 3-on-3 tournament, including a 4-3 victory over the Pacific Division in the final. It's the largest Blue Jackets representation in the All-Star Game in franchise history. Head coach John Tortorella was selected to coach the squad but missed the All-Star Game festivities.

Mar. 10, 2017 – D Zach Werenski set the franchise rookie record with his 40th point of the season with an assist vs. Buffalo, surpassing LW Rick Nash's record set in 2002-03. He would finish with 11-36-47, the second most points by a defenseman in CBJ history and the sixth-most points by a teenage defenseman in his rookie season in NHL history.

Mar. 19, 2017 – Columbus reached the 100-point mark on the season and punched its ticket to the 2017 playoffs with a 4-1 win at New Jersey, becoming the second team in the league to do so (Washington). It was the third time the franchise competed in the postseason.

Apr. 9, 2017 – The Jackets defeat Toronto 3-1 in the final game of the regular season, reaching the 50-win mark for the first time in franchise history.

June 21, 2017 – Three Blue Jackets win awards at the NHL Awards ceremony held in Las Vegas as head coach John Tortorella earns his second career Jack Adams Trophy (best coach), G Sergei Bobrovsky captures his second career Vezina Trophy (best goaltender) and captain Nick Foligno becomes the first player in league history to win the King Clancy Memorial Trophy and Mark Messier Leadership Award in the same campaign. Bobrovsky (First Team NHL All-Star) and D Zach Werenski (All-Rookie Team) were also finalists for the Hart Memorial Trophy (NHL MVP) and Calder Memorial Trophy (Best Rookie), respectively.

June 23, 2017 – Columbus acquires 2015-16 Calder Trophy winner LW Artemi Panarin along with F Tyler Motte and a sixth rouund selection in the 2017 NHL Draft from Chicago in exchange for LW Brandon Saad and G Anton Forsberg as well as a fifth round pick in the 2018 NHL Draft.

June 23 - 24, 2017 - The Blue Jackets select seven players, including Grenoble (France) center Alexandre Texier (45th overall), at the 2017 NHL Draft at United Center in Chicago. The club also selected Powell, Ohio native and former Ohio AAA Blue Jacket Carson Meyer in the sixth round (179th overall).

July 31, 2017 – Head coach John Tortorella signs a one-year contract extension through the 2018-19 campaign.

Oct. 19, 2017 – The Columbus Blue Jackets Foundation announces a record setting donation of \$1.2 million granted to local community and youth hockey oranizations, surpassing the \$1,050,000 donated the previous year.

Dec. 8, 2017 – LW Artemi Panarin ties Espen Knutsen's single-game franchise record (Mar. 24, 2001 vs. Calgary) with five assists/points at New Jersey.

Feb. 24 - Mar. 22, 2018 - The Blue Jackets tie the club record with eight-straight home victories, outscoring opponents 31-13 over that span.

Feb. 25 - 26, 2018 — Columbus acquires a trio of veteran players prior to the trade deadline to help with a playoff push. C Mark Letestu becomes the sixth player to play in two different stints with the club after being acquired from Nashville while LW Thomas Vanek (Vancouver) and D Ian Cole (Ottawa) also help the team go 13-3-1 in the final 17 contests of the campaign.

Mar. 4 - 22, 2018 – The Blue Jackets record the second-longest winning streak in club history and tied for the longest in the league in the 2017-18 season with 10-straight wins. Eight of the wins came in regulation and two were achieved in overtime as the Jackets outscored opponents 42-22.

Mar. 15 - 29, 2018 – The Jackets become the first team with four hat tricks in five road games since 1991 (Pittsburgh, four in four from Nov. 18-Dec. 5) as RW Cam Atkinson (Mar. 15 at Philadelphia), LW Artemi Panarin (Mar. 20 at NY Rangers), LW Thomas Vanek (Mar. 27 at Edmonton) and C Pierre-Luc Dubois (Mar. 29 at Calgary) notch the 31st-34th hat tricks in franchise history.

Mar. 29, 2018 – John Tortorella surpasses Todd Richards as the winningest coach in franchise history with his 128th win in a 5-1 Jackets' victory at Calgary.

Mar. 31, 2018 – Trailing 4-1, the Jackets score three times in the final 4:58 to tie the game before falling 5-4 in overtime at Vancouver. The point caps off the second best month in club history in wins and points as the Blue Jackets finish 12-3-1 (25 points), trailing the 14 wins/28 points posted in Dec. 2016. D Seth Jones ties a single-game club record for defensemen with four points (1-3-4) and surpasses James Wisniewski for the most points in a single season by a blueliner with his 52nd point on the equalizer.

Apr. 3, 2018 – LW Artemi Panarin leads the Jackets back from a three-goal deficit (1-4) with 1-2-3 in a 5-4 overtime win over Detroit. He sets the single season franchise record for assists and points, surpassing Ray Whitney (52, 2002-03) and Rick Nash (79, 2008-09) respectively in the process. He finishes his first Blue Jackets' campaign with 27-55-82 in 81 games.

Apr. 3, 2018 – D Zach Werenski notches his 16th goal of the campaign to tie teammate D Seth Jones (reached on Mar. 31 at Vancouver) for the most goals by a defenseman in a single season in franchise history, surpassing the 12 goals recorded by Bryan Berard (2005-06) and Jones (2016-17). The duo finished one goal off the league lead for blueliners.

- **Apr. 5, 2018** Columbus collects a point in a 5-4 overtime loss to Pittsburgh, clinching its second-straight playoff berth for the first time in franchise history. It's the third time in five seasons the club will compete for the Stanley Cup.
- **Apr. 5, 2018** Rookie C Pierre-Luc Dubois registers his 48th point of the campaign on his second assist of the game vs. Pittsburgh to surpass D Zach Werenski's single season rookie record (2016-17). The forward earlier set the single season rookie goal record on Mar. 29 at Calgary on the third goal of his first career hat trick (Nash, 17 in 2002-03). He would become the first rookie in CBJ history to play in all 82 games, finishing with 20-28-48.
- **Apr. 12 15, 2018** The Jackets jumped out to a 2-0 series advantage in the Eastern Conference Quarterfinals over the eventual Stanley Cup champion Washington Capitals after earning two overtime victories on the road. Four of the six games in the series are decided after regulation as the Capitals earned a double overtime victory at Nationwide Arena in Game 3 on the way to winnning four-straight and advancing. It's the second-straight year, Columbus has lost to the eventual Stanley Cup champion in the playoffs (Pittsburgh in 2017).
- **May 4 20, 2018** Twelve members of the Blue Jackets' organization participate in the IIHF World Championships. D Dean Kukan helps Switzerland earn a silver medal. CBJ Assistant GM Bill Zito serves as the general manager for the bronze-medal winning United States team that includes RW Cam Atkinson and LW Sonny Milano.
- **June 20, 2018** D Seth Jones is named to the NHL's Second All-Star Team and finishes fourth in voting for the Norris Memorial Trophy (Best Defenseman). He is the first skater in franchise history to be named to a First or Second All-Star Team.
- **June 22 23, 2018** The Blue Jackets select six players in the 2018 NHL Draft at the American Airlines Center in Dallas, Texas, including London (OHL) C Liam Foudy in the first round (18th overall).
- **July 5, 2018** The Jackets name 2002 Stanley Cup champion and 11-year NHL veteran Manny Legace as the club's goaltending coach.
- **Sept. 6, 2018** The Blue Jackets announce multi-year contract extensions for President of Hockey Operations John Davidson, General Manager Jarmo Kekalainen and Assistant General Manager Bill Zito, who is also promoted to associate general manager.
- **Sept. 12, 2018** The club announces a two-year contract extension with Head Coach John Tortorella.
- **Sept. 25, 2018** Columbus and the Buffalo Sabres face off in the Kraft Hockeyville Game at Clinton Arena in Clinton, NY.
- **Nov. 10 24, 2018 –** RW Cam Atkinson scores a goal in seven-straight games (nine goals) to tie Geoff Sanderson's franchise record goal streak set from Nov. 5-17, 2002. Atkinson would run his point streak to a career-best 12-straight contests from Nov. 10-Dec. 6 (13-7-20), which is one short of tying Ryan Johansen's club record. The streak included the 35th (Nov. 17 at Carolina) and 36th hat tricks (Dec. 4 vs. Calgary) in franchise history.
- **Jan. 10, 2019** Columbus defeats Nashville 4-3 in overtime to improve to 12-0-0 in Thursday games to tie the NHL record set by Detroit (Wednesdays in 2007-08) for the longest win streak on any day to start a campaign. Head coach John Tortorella becomes the 19th coach in NHL history (sixth active) to post 600 career wins with the victory.
- **Jan. 15-19, 2019** Head Coach John Tortorella surpasses Ken Hitchcock as the longest-tenured head coach in Blue Jackets history on Jan. 15 vs. New Jersey, while Jarmo Kekalainen moves past Doug MacLean as the longest-tenured general manager in club history on Jan. 19 at Minnesota.
- **Jan. 25, 2019** Playing in their second NHL All-Star Games, RW Cam Atkinson (3-2-5) and D Seth Jones (2-2-4) help the Metropolitian Division win the 3-on-3 tournament title for the second time in three years after a 10-5 victory over the Pacific Division in the final.
- **Feb. 16, 2019** New Albany, Ohio's Kole Sherwood makes his NHL debut at Chicago, becoming the first Columbus-area native to play for the Blue Jackets and the fifth to play in an NHL regular season game.

- **Feb. 22 25, 2019** The Blue Jackets acquire four veteran players prior to the trade deadline. C Matt Duchene, LW Ryan Dzingel, D Adam McQuaid and G Keith Kinkaid help the club go 12-8-1 in the final 21 contests, including a 7-1-0 mark in the last eight games of the campaign.
- **Feb. 28, 2019** D Seth Jones notches his seventh overtime goal as a Blue Jacket to break LW Rick Nash's club career record in a 4-3 win over Philadelphia.
- **Mar. 30, 2019** RW Cam Atkinson scores his 40th and 41st goals of the campaign at Nashville to tie LW Rick Nash's club record for goals in a season (2003-04) and join the former CBJ captain as the franchise's lone 40-goals scorers.
- **Apr. 5 6, 2019** LW Artemi Panarin notches a goal and the shootout game-winner on Apr. 5 at the NY Rangers to clinch Columbus' third-straight appearance in the Stanley Cup Playoffs. He collects two assists a day later at Ottawa and finishes with 28-59-87 in 79 games to break his own club record for assists and points in a single season.
- **Apr. 6, 2019** Columbus defeats Ottawa 6-2 to close out the second-best season in franchise history at 47-31-4 (98 pts.). The Jackets also set franchise new club records in road wins and points at 25-14-2 (52 pts.).
- **Apr. 10, 2019** Trailing 3-0 after the opening period, the Blue Jackets storm back to score four-straight goals to defeat the Presidents' Trophy-winning Tampa Bay Lightning 4-3 in Game One of the Eastern Conference Quarterfinals at Amalie Arena.
- **Apr. 16, 2019** The Blue Jackets beat the Lightning 7-3 in Game Four to earn the first playoff series win in franchise history and become just the fourth team in NHL history to sweep the regular season's best team in a best-of-seven series in the postseason.



- **Apr. 27 May 6, 2019 -** The Jackets and Boston Bruins play an entertaining Eastern Conference Semifinal series with four of the six games decided by a single goal, including two in overtime. Columbus jumps out to a 2-1 series lead before falling in six contests to the eventual Stanley Cup finalists. A franchise-record 19,431 people are in attendance at Nationwide Arena for Game Four on May 2.
- **May 17, 2019** John Davidson steps down as president of hockey operations to become president of the NY Rangers. The club went 285-209-46 (.570) and earned four Stanley Cup Playoffs berths since Davidson took over in October 2012.
- **June 13, 2019** The organization announces promotions in its hockey operations department as Bill Zito is promoted to senior vice president of hockey operations, associate general manager and alternate governor; while Basil McRae and Josh Flynn are promoted to assistant general managers and Chris Clark is named director of player personnel. In addition, former captain Rick Nash rejoins the club and as special assistant to the general manager.
- **June 18, 2019** Chris Clark is named general manager of the AHL's Cleveland Monsters and long-time University of Wisconsin head coach Mike Eaves is named head coach of the club.
- **June 22 23, 2019** The Blue Jackets select three players in the 2019 NHL Draft at Rogers Arena in Vancouver, British Columbia. The club's top pick is Swedish defenseman Eric Hjorth, who is taken in the fourth round, 104th overall.

- 2000
- May 4 Signed G Greg Gardner as a free agent.
- May 8 Signed LW Jonathan Schill as a free agent.
- Signed LW Mathieu Darche as a free agent. May 8
- May 11 Acquired C Chris Nielsen from NY Islanders for fourth and ninth round picks in the 2000 Entry Draft.
- May 17 Signed LW Jeremy Reich as a free agent.
- Acquired C Espen Knutsen from Anaheim for a fourth round pick in the May 25 2001 Draft.
- May 26 Signed C Blake Bellefeuille as a free agent.
- May 26 Claimed D Jamie Heward off waivers from NY Islanders.
- Signed D Dan Watson as a free agent. May 29
- May 30 Signed LW Martin Spanhel as a free agent.
- June 2 Signed RW Reggie Savage as a free agent. Signed C Brad Moran as a free agent. June 5
- June 7 Acquired G Marc Denis from Colorado for a second round pick in the 2000 Entry Draft.
- Signed RW David Vyborny as a free agent. June 8
- June 12 Acquired RW Jan Caloun, a ninth round pick in the 2000 Draft and $\dot{\text{future}}$ considerations from San Jose for future considerations.
- Acquired LW Krzysztof Oliwa from New Jersey for third round pick in June 12 the 2001 Draft.
- June 22 Selected 26 players in the Expansion Draft.



- Acquired D Jean-Luc Grand-Pierre, RW Matt Davidson, a fifth round June 23 pick in the 2000 Entry Draft and a fifth round pick in the 2001 Draft from Buffalo for past considerations.
- Acquired D Deron Quint from New Jersey for past considerations. June 23
- Signed D Lyle Odelein as a free agent. July 3
- July 4 Signed G Ron Tugnutt as a free agent.
- July 7 Signed D Frantisek Kucera as a free agent.
- July 11 Signed C Serge Aubin as a free agent.
- July 18 Signed D Michael Gaul as a free agent.
- July 20 Signed D Petteri Nummelin.
- July 24 Signed RW Jan Caloun.
- Signed C Bill Bowler as a free agent. Aug. 3
- Aug. 3 Signed LW Sean Selmser as a free agent.
- Aug. 3 Signed D Andrei Sryubko as a free agent. Aug. 7 Signed D Sergei Klimentiev as a free agent.
- Aug. 16
- Acquired RW Kent McDonell from Detroit for a sixth round pick in the 2003 Draft.
- Aug. 24 Signed D Kevin Dahl as a free agent.
- Aug. 24 Signed RW Mike Maneluk as a free agent.
- Signed G Marc Denis, restricted free agent, to a multi-year contract. Aug. 31
- Sept. 24 Signed D Tyler Sloan as a free agent.
- Signed D Rostislav Klesla, a first round draft pick in the 2000 Draft, to a Oct. 2 three-year contract.
- Signed LW Steve Maltais as a free agent, to a one-year contract. Oct. 6
- Nov. 9 Acquired G Jean-Francois Labbe from NY Rangers for D Bert Robertsson.
- Nov. 23 Placed RW Jan Caloun on unconditional waivers.
- Nov. 27 Signed RW Alexander Selivanov as a free agent, to a one-year contract.
- 2001
- Jan. 14 Acquired a third round pick in the 2001 Draft from Pittsburgh for LW Krzvsztof Oliwa.
- Jan. 31 Signed LW Jody Shelley as a free agent.

Mar. 13 Acquired LW Ray Whitney and considerations from Florida for C Kevyn Adams and a fourth round pick in the 2001 Draft.



- Acquired a third round pick in the 2001 Draft from Buffalo for RW Steve Mar. 13 Heinze.
 - Mar. 13 Acquired a sixth round pick in the 2001 Draft from Pittsburgh for D Frantisek Kucera.
- Mar. 13 Claimed RW Blake Sloan off waivers from Dallas.
- Mar. 14 Re-signed D Radim Bicanek, to a multi-year contract.
- May 7 Signed G Karl Goehring as a free agent.
- May 10 Signed D Duvie Westcott as a free agent.
- May 18 Claimed C Sean Pronger off waivers from NY Islanders.
- May 29 Signed C Brett Harkins as a free agent.
- May 31 Signed D Jeff Ware as a free agent.
- June 20 Signed C Andrej Nedorost.
- June 20 Signed LW Martin Paroulek.
- June 24 Acquired D Paul Manning from Calgary for a fifth round pick in the 2001 Draft.
- July 7 Signed RW David Ling as a free agent.
- July 7 Signed C Mike Sillinger as a free agent, to a multi-year contract.
- July 9 Re-signed RW Blake Sloan to a multi-year contract.
- July 10 Signed D Darrel Scoville as a free agent.
- July 13 Re-signed C Tyler Wright to a multi-year contract.
- July 31 Re-signed D Mattias Timander.
- July 31 Re-signed RW Matt Davidson.
- July 31 Re-signed D Andrei Sryubko.
- July 31 Re-signed G Greg Gardner.
- Aug. 3 Re-signed D Jamie Pushor.
- Aug. 23 Re-signed LW Geoff Sanderson to a one-year contract.
- Aug. 29 Acquired RW Grant Marshall from Dallas for a second round pick in the 2003 Draft.
- Sept. 17 Signed G Andrew Penner as a free agent.
- Sept. 17 Signed D Derrick Walser as a free agent.
- Sept. 24 Re-signed D Deron Quint to a two-year contract.
- Sept. 28 Claimed LW Kirk Muller off waivers from Dallas.
- Sept. 28 Acquired D Evgeny Petrochinin from Dallas for LW Kirk Muller.
- Oct. 19 Signed G Shane Bendera to a multi-year contract.

- Mar. 15 Acquired a fourth round pick in the 2003 Draft from Pittsburgh for D Jamie Pushor.
- Mar. 19 Acquired D Jaroslav Spacek and a second round pick in the 2003 Draft from Chicago for D Lyle Odelein.
- Acquired D Jamie Allison from Calgary for RW Blake Sloan. Mar. 19
- Apr. 22 Re-signed LW Jody Shelley to a multi-year contract.
- Apr. 23 Signed G Pascal Leclaire, first round pick and eighth overall, to a multiyear contract.
- May 28 Re-signed RW David Vyborny to a one-year contract.
- May 28 Signed C Sean Pronger to a multi-year deal.
- May 28 Signed D Scott Heffernan to a multi-year deal.
- Signed RW Ben Knopp to a multi-year contract. June 2
- Acquired 20th overall pick in the 2002 Draft from Dallas for G Ron June 18 Tugnutt and the 32nd pick in the 2002 Draft.
- Acquired first overall pick in the 2002 Draft from Florida for third June 22 overall pick and future considerations.
- June 22 Acquired rights to LW Mike Pandolfo and the 30th overall pick in the 2002 Draft from Buffalo for the 20th overall pick in the 2002 Draft.

- **June 22** Acquired the 41st and 96th picks overall in the 2002 Draft from Atlanta for the 30th overall in the 2002 Draft.
- June 22 Acquired a fourth round pick in the 2002 Draft from NY Islanders for D Mattias Timander.
- **June 23** Acquired sixth and seventh round picks in the 2002 Draft from Philadelphia for a fifth round pick in the 2003 Draft.
- **June 23** Acquired ninth round pick in the 2002 Draft from Florida for ninth round pick in the 2003 Draft.
- **June 26** Re-signed RW Grant Marshall to a multi-year deal.
- **June 26** Signed C/LW Lasse Pirjeta to a one-year deal, with the option for a second season.
- June 27 Re-signed G Marc Denis to a multi-year contract.
 July 2 Signed RW Tim Jackman to a multi-year contract.
- July 4 Signed D Scott Lachance as a free agent, to a multi-year contract.July 4 Signed D Luke Richardson as a free agent, to a multi-year contract.



- **July 8** Signed LW Mike Pandolfo to a multi-year deal.
- **July 8** Re-signed D Jamie Allison to a one-year contract.
- **July 17** Signed C Don MacLean as a free agent, to a one-year deal with a club option for a second season.
- **July 29** Re-signed C Espen Knutsen to a multi-year deal.
- **July 29** Re-signed D Jean-Luc Grand-Pierre to a multi-year deal.
- **July 29** Re-signed LW Geoff Sanderson to a one-year deal.
- **Aug. 15** Signed C Andrew Cassels as a free agent, to a multi-year contract.
- Oct. 4 Claimed D Mathieu Biron from Tampa Bay in the 2002 Waiver Draft.
 Oct. 4 Acquired RW Petr Tenkrat from Florida in exchange for D Mathieu Biron.
- Oct. 5 Claimed RW Hannes Hyvonen off waivers from Florida.
- Oct. 7 Signed LW Rick Nash to a three-year contract.
- **Dec. 2** Traded RW Chris Nielsen and the rights to D Peterri Nummelin to Atlanta for RW Tomi Kallio and D Pauli Levokari.

2003

- Jan. 1 Announced LW Tomi Kallio was claimed off waivers by Philadelphia.
- **Jan. 20** Signed D Darren Van Impe as a free agent.
- Feb. 10 Acquired D Brandon Buckley from Pittsburgh for D Pauli Levokari.
- Mar. 10 Traded RW Grant Marshall to New Jersey for a conditional draft pick.
- May 7 Re-signed LW Geoff Sanderson and RW David Vyborny.
- May 15 Re-signed D Duvie Westcott.
- May 15 Signed LW Joe Motzko as a free agent.
- **June 2** Signed G Fred Brathwaite as a free agent.
- **June 3** Signed D Aaron Johnson to a multi-year contract.
- **June 12** Re-signed C Don MacLean to a one-year contract with an option for a second season.
- June 12 Re-signed D Pauli Levorkari to a one-year contract with an option for a second season.
- **July 1** Re-signed C Andrew Cassels to a multi-year contract.
- **July 3** Signed C Todd Marchant as a free agent, to a multi-year contract.
- **July 3** Signed RW Trevor Letowski as a free agent, to a multi-year contract.
- **July 15** Signed C Mark Hartigan as a free agent, to a one-year contract.
- July 15 Signed D Alexander Guskov to a multi-year deal.
 July 18 Re-signed D Derrick Walser.
- July 18 Re-signed D Darrel Scoville.
- July 22 Acquired D Darryl Sydor from Dallas for C Mike Sillinger and a second
 - round pick in the the 2004 Draft.
- July 24 Re-signed D David Ling.
- July 24 Re-signed C Brad Moran.

- Aug. 14 Re-signed RW Kent McDonell.
- Aug. 14 Re-signed LW Jeremy Reich.
- Aug. 15 Signed RW Nikolai Zherdev to a multi-year contract.
- Aug. 26 Re-signed G Karl Goehring.
- **Oct. 3** Claimed C Travis Green from Toronto in Waiver Draft.
- **Oct. 3** Acquired a sixth round choice in the 2004 Draft from Boston in exchange for C Travis Green.
- **Oct. 3** Announced RW Petr Tenkrat was claimed by Toronto in the Waiver Draft.
- **Oct. 6** Signed C Dan Fritsche to a multi-year contract.
- **Oct. 10** Signed D Anders Eriksson to a one-year, two-way NHL/AHL contract.
- **Oct. 30** Acquired D Zenith Komarniski from Vancouver for C Sean Pronger.
- Nov. 21 Claimed C Manny Malhotra off waivers from Dallas.
- **Dec. 10** Signed D Jamie Pushor as a free agent to a one-year contract.
- **Dec. 16** Announced buy-out agreement had been reached with C Espen Knutsen.
- **Dec. 31** Announced D Jean-Luc Grand-Pierre was claimed off waivers by Atlanta.

2004

- **Jan. 9** Annouced D Todd Rohloff was claimed off waivers by Washington.
- Jan. 23 Acquired an eighth round pick in the 2004 Draft from NY Rangers for D Jamie Pushor.
- **Jan. 27** Acquired C Alexander Svitov and a third round pick in the 2004 Draft for D Darryl Sydor and a fourth round pick in the 2004 Draft.
- Mar. 9 Acquired a third round pick in the 2004 Draft from Vancouver for LW Geoff Sanderson.
- **Mar. 9** Acquired C Brian Holzinger from Pittsburgh for C Lasse Pirjeta.
- Mar. 19 Signed RW Steven Goertzen to a multi-year contract.
- **Apr. 12** Signed D Prestin Ryan as a free agent.
- **Apr. 15** Signed C Greg Mauldin as a free agent to a multi-year deal.
- **Apr. 15** Signed RW Brandon Sugden to a one-year, two-way NHL/AHL contract.
- **June 1** Signed D Ole-Kristian Tollefsen to a multi-year contract.
- **June 1** Signed RW Tim Konsorada to a multi-year contract.
- **June 10** Re-signed D Rostislav Klesla to a one-year contract.
- **June 16** Acquired G Arturs Irbe from Carolina in exchange for future considerations.
- **June 28** Claimed LW Geoff Sanderson off waivers from Vancouver.
- **June 28** Re-signed G Karl Goehring.
- June 30 Re-signed RW Kent McDonell.
- **June 30** Signed RW Tyler Kolarik and C Raffaele Sannitz to entry level contracts.
- **July 6** Acquired D Rostislav Suchy and a sixth round pick in the 2005 Draft from Phoenix in exchange for a fourth round pick in the 2005 Draft.
- July 7 Re-signed C Mark Hartigan.
- **July 7** Signed D Andre Lakos and F Mattias Trattnig as free agents.
- **July 22** Re-signed D Darrel Scoville
- **Aug. 26** Re-signed LW Mike Pandolfo.
- Aug. 31 Re-signed C Brad Moran.
- **Sept. 7** Claimed C Jeff Panzer off waivers from St. Louis.
- **Sept. 14** Re-signed RW David Vyborny and G Marc Denis to multi-year contracts.
- **Sept. 14** Claimed D Francois Beauchemin off waivers from Montreal.

2005

Aug. 10

- **July 28** Exercised option on a one-year contract with D Radoslav Suchy.
- **July 28** Re-signed RW Joe Motzko to a two-year, two-way NHL/AHL contract.
- **July 28** Re-signed D Duvie Westcott to a two-year contract.
- **July 28** Signed C Philippe Dupuis and D Marc Methot to three-year, entry level contracts.
- **July 30** Acquired a fourth round pick in the 2005 Draft from Carolina for a fourth round pick in the 2006 Draft and the rights to D Derrick Walser.
- **Aug. 1** Re-signed D Francois Beauchemin to a two-year contract.
- **Aug. 2** Signed D Adam Foote as a free agent, to a three-year contract.
- Aug. 3 Signed D Bryan Berard as a free agent, to a two-year contract.
- **Aug. 4** Signed G Martin Prusek as a free agent, to a one-year contract.
- **Aug. 8** Re-signed LW Rick Nash to a five-year contract.
- **Aug. 11** Signed C Ben Simon as a free agent, to a one-year contract.
- Aug. 12 Re-signed D Jeff MacMillan as a free agent, to a one-year contract.Aug. 15 Re-signed RW Tim Jackman, D Rostislav Klesla, G Pascal Leclaire and
- **Aug. 15** Re-signed RW Tim Jackman, D Rostislav Klesla, G Pascal Leclaire a RW Brandon Sugden to one-year contracts.

Signed C Jan Hrdina as a free agent, to a one-year contract.

Aug. 16 Signed C Andrew Murray to an entry level contract.

- Aug. 19 Signed RW Jaroslav Balastik to a one-year contract.
- Aug. 22 Re-signed C Mark Hartigan to a two-year, two-way NHL/AHL contract.
- Aug. 22 Signed D Mark Flood as a free agent, to a three-year entry level contract.
- **Aug. 22** Signed C Peter Sarno to a one-year, two-way NHL/AHL contract.
- **Aug. 29** Signed RW Alexandre Picard and G Tomas Popperle to three-year contracts.
- **Oct. 3** Signed C Gilbert Brule to a three-year contract.
- Oct. 4 Claimed D Andy Delmore off waivers from Detroit.
- **Oct. 5** Signed D Jamie Pushor to a one-year contract.
- Oct. 8 Acquired D Cale Hulse, C Mike Rupp, LW Jason Chimera from Phoenix
 - for LW Geoff Sanderson and RW Tim Jackman.
- **Nov. 15** Acquired C Sergei Fedorov, a fifth round pick in the 2006 Draft from Anaheim for D Francois Beauchemin and C Tyler Wright.



- Nov. 25 Signed C Geoff Platt as a free agent, to a multi-year contract.
- Nov. 29 Claimed D Ron Hainsey off waivers from Montreal.
- **Dec. 30** Signed LW Darcy Verot as a free agent, to a one-year contract.

2006

- **Feb. 3** Signed C Joakim Lindstrom to a three-year entry level contract.
- **Feb. 28** Acquired LW Cam Severson from Calgary for D Cale Hulse.
- Mar. 8 Traded D Luke Richardson to Toronto for a conditional draft pick.
- **Apr. 18** Re-signed D Rostislav Klesla to a four-year contract.
- May 5 Re-signed RW David Vyborny to a two-year contract.
- June 1 Signed G Dan LaCosta, RW Petr Pohl and D Kyle Wharton to three-year entry level contracts.
- **June 15** Re-signed LW Jody Shelley to a two-year contract.
- **June 20** Re-signed C Manny Malhotra to a three-year contract.
- **June 30** Acquired LW Fredrik Modin and G Fredrik Norrena from Tampa Bay for G Marc Denis.
- **July 1** Signed D Kris Russell to an entry level contract.
- **July 1** Signed D Anders Eriksson as a free agent, to a one-year contract.
- **July 1** Re-signed C Alexander Svitov to a multi-year contract.
- **July 6** Signed G Ty Conklin as a free agent to a one-year, two-way NHL/AHL contract.
- **July 6** Signed D Tomas Kloucek to a one-year, two-way NHL/AHL contract.
- July 11 Re-signed D Ron Hainsey to a two-year contract.

 July 18 Re-signed G Pascal Leclaire to a two-year contract
- July 18 Re-signed G Pascal Leclaire to a two-year contract.July 21 Signed C Janne Hauhtonen to a one-year, two-way NHI
- July 21 Signed C Janne Hauhtonen to a one-year, two-way NHL/AHL contract.
- July 21 Signed D Jamie Pushor to a one-year, two-way NHL/AHL contract.
- July 22 Re-signed LW Jason Chimera to a two-year contract.
- **Aug. 8** Signed D Filip Novak to a two-year, two-way NHL/AHL contract.
- Aug. 22 Signed C Eric Boguniecki to a one-year, two-way NHL/AHL contract.
- **Sept. 13** Signed RW Anson Carter as a free agent to a one-year contract.
- **Sept. 28** Re-signed RW Nikolai Zherdev to a three-year contract.
- Oct. 25 Acquired D Ryan Caldwell from NY Islanders for C Eric Boguniecki.
- **Nov. 29** Acquired D Derrick Walser from Carolina for D Mark Flood.

2007

- Jan. 26 Acquired LW Curtis Glencross, C Zenon Konopka and a conditional seventh round pick in either the 2007 or 2008 Draft from Anaheim in exchange for RW Joe Motzko, C Mark Hartigan and a fourth round pick
- in the 2007 Draft. **Feb. 11** Re-signed G Fredr
- Feb. 11 Re-signed G Fredrik Norrena to a multi-year contract.

 Feb. 23 Acquired a fifth round pick in the 2008 Draft from Carolina for RW Anson Carter.
- **Feb. 26** Re-signed LW Fredrik Modin to a multi-year contract.
- **Feb. 27** Acquired a fifth round pick in the 2007 Draft from Buffalo for G Ty Conklin.

- **Feb. 27** Claimed G Brian Boucher off waivers from Chicago.
- **Mar. 19** Signed D Jon Landry as a free agent, to a two-year entry level contract.
- Mar. 24 Signed D Darcy Campbell as a free agent, to a two-year entry level contract.
- Mar. 27 Signed LW Tom Sestito to a three-year entry level contract.
- **Apr. 7** Signed RW Jared Boll to a three-year entry level contract.
- **Apr. 7** Signed RW Derek Dorsett to a three-year entry level contract.
- May 9 Signed G Steve Mason to a three-year entry level contract.
- **May 16** Acquired a fifth round pick in the 2007 Draft from Boston in exchange for the rights to D Adam McQuaid.
- May 25 Signed LW Kirill Starkov to a three-year entry level contract.
- **June 1** Signed D Mikko Maenpaa to a one-year, two-way NHL/AHL contract.
- **July 1** Signed D Sheldon Brookbank as a free agent, to a one-year contract.
- **July 2** Re-signed D Ole-Kristian Tollefsen to a two-year contract.
- **July 2** Re-signed C Alexander Svitov to a two-year contract.
- **July 3** Signed C Jiri Novotny as a free agent, to a two-year contract.
- **July 5** Signed D Jan Hejda as a free agent, to a one-year contract.
- July 10 Re-signed LW Curtis Glencross, LW Joakim Lindstrom and C Andrew Murray to one-year, two-way NHL/AHL contracts.
- **July 10** Re-signed RW Steve Goertzen to a two-year, two-way NHL/AHL contract.
- July 11 Signed C Derek MacKenzie to a one-year, two-way NHL/AHL contract.
- **July 11** Signed D Dan Smith as a free agent, to a one-year, two-way NHL/AHL contract.
- **Aug. 3** Signed C Jakub Voracek to a three-year entry level contract.
- Aug. 7 Signed C Kris Beech as a free agent to a one-year, two-way NHL/AHL contract.
- Aug. 23 Signed C Michael Peca as a free agent to a one-year contract.
- **Sept. 13** Suspended C Alexander Svitov.
- **Nov. 6** Signed RW Stefan Legein to a three-year entry level contract.
- **Nov. 15** Acquired D Aaron Rome and D Clay Wilson from Anaheim in exchange for C Geoff Platt.


- **Jan. 29** Acquired a sixth round pick in the 2009 Draft from San Jose in exchange for LW Jody Shelley.
- **Feb. 1** Acquired D Dick Tarnstrom from Edmonton in exchange for LW Curtis Glencross.
- **Feb. 26** Acquired conditional first and fourth round picks from Colorado in exchange for D Adam Foote.
- **Feb. 26** Acquired D Theo Ruth from Washington in exchange for C Sergei Fedorov.
- **Feb. 28** Acquired LW Nate DiCasmirro from Phoenix in exchange for RW Steven Goertzen.
- Mar. 7 Re-signed C Andrew Murray to a three-year contract.
- Mar. 28 Signed D Nick Holden to a three-year entry level contract.
- **Apr. 7** Signed D Grant Clitsome to a three-year entry level contract.
- **Apr. 29** Re-signed D Jan Hejda to a three-year contract.
- **May 27** Acquired D Jonathan Sigalet from Boston for the rights to LW Matt Marquardt.
- **June 20** Acquired C R.J. Umberger and a fourth round pick in the 2008 Draft from Philadelphia for first and third round picks in the 2008 Draft.
- **June 21** Acquired a fourth and fifth round pick in the 2008 Draft from Boston for a fourth round pick in the 2008 Draft.
- **July 1** Acquired LW Raffi Torres from Edmonton for C Gilbert Brule.
- **July 1** Signed D Mike Commodore as a free agent, to a five-year contract.
- **July 2** Acquired D Fedor Tyutin and D Christian Backman from NY Rangers for C Dan Fritsche and RW Nikolai Zherdev.
- July 2 Signed RW Kristian Huselius as a free agent, to a four-year contract.
- **July 7** Signed C R.J. Umberger to a four-year contract.
- **July 7** Re-signed D Clay Wilson to a one-year, two-way NHL/AHL contract.
- July 7 Re-signed D Andrey Plekhanov to a two-year, two-way NHL/AHL contract.
- **July 7** Signed LW John Vigilante to a one-year, two-way NHL/AHL contract.
- **July 9** Signed C Nikita Filatov to a three-year entry level contract.
- **July 11** Re-signed C Michael Peca to a one-year contract.
- **July 14** Re-signed C Derek MacKenzie to a two-year, two-way NHL/AHL contract.
- July 14 Signed LW Craig MacDonald to a one-year, two-way NHL/AHL contract.

 July 15 Acquired conditional draft pick from Anaheim for LW Joakim Lindstrom.
- July 15Acquired conditional draft pick from Anaheim for LW Joakim Lindstrom.July 16Re-signed LW Alexandre Picard a one-year, two-way NHL/AHL contract.
- July 16 Re-signed D Marc Methot a one-year, two-way NHL/AHL contract.
- **July 16** Signed C Steve Kelly as a free agent to a one-year, two-way NHL/AHL contract.
- **July 17** Re-signed D Aaron Rome to a one-year, two-way NHL/AHL contract.
- **July 25** Signed LW Mike York as a free agent to a one-year contract.

- July 30 Re-signed G Pascal Leclaire to a three-year contract.
- Aug. 29 Signed RW Maksim Mayorov to a three-year entry level contract.

2009

- Jan. 10 Acquired RW Mike Blunden from Chicago for RW Adam Pineault.
- Jan. 14 Acquired C Jason Williams from Atlanta for D Clay Wilson and San Jose's sixth round pick in the 2009 Draft.
- Jan. 17 Claimed G Wade Dubielewicz off waivers from NY Islanders.
- Feb. 21 Claimed C Chris Gratton off waivers from Tampa Bay.
- Mar. 4 Acquired C Antoine Vermette from Ottawa for G Pascal Leclaire and a second round pick in the 2009 Draft.
- Mar. 4 Acquired G Kevin Lalande from Calgary for a fourth round pick in the 2009 Draft.
- July 1 Signed D Brent Regner to a three-year entry level contract.
- July 1 Signed C Samuel Pahlsson as a free agent to a three-year contract.
- July 1 Signed G Mathieu Garon as a free agent to a two-year contract.
- July 3 Signed C Trevor Frischmon to a one-year, two-way NHL/AHL contract.
- July 3 Signed LW Rick Nash to an eight-year contract extension.



- July 6 Signed C Pascal Pelletier to a one-year, two-way NHL/AHL contract.
- $Re\text{-}signed\ D\ Jonathan\ Sigalet\ to\ a\ two-year, two-way\ NHL/AHL\ contract.}$ July 10
- July 14 Signed D Mathieu Roy to a one-year, two-way NHL/AHL contract.
- July 21 Re-signed RW Mike Blunden to a one-year, two-way NHL/AHL contract.
- July 21 Signed D John Moore to a three-year entry level contract.
- July 22 Re-signed D Marc Methot to a two-year contract.
- July 28 Re-signed G Dan LaCosta to a one-year, two-way NHL/AHL contract.
- Sept. 9 Re-signed LW Alexandre Picard to a one-year contract.
- Sept. 12 Re-signed RW Derek Dorsett to a two-year contract extension.
- Sept. 15 Re-signed C Antoine Vermette to a five-year contract extension.
- Sept. 28 Acquired D Anton Stralman from Calgary for a third round pick in the 2010 Draft.
- Acquired LW Jordan LaVallee-Smotherman from Atlanta for future Oct. 8 considerations.
- Oct. 20 Acquired D Michael Ratchuk from Philadelphia for RW Stefan Legein.
- Dec. 8 Acquired D Brandon Bell and F Tomas Kana from St. Louis for F Pascal Pelletier.
- Acquired D Milan Jurcina and RW Chris Clark from Washington for LW Dec. 28 Jason Chimera.

2010

- Mar. 1 Acquired C Greg Moore from NY Islanders in exchange for D Dylan Reese.
- Mar. 3 Acquired a conditional sixth round pick in the 2010 Draft from Washington for D Milan Jurcina.
- Mar. 3 Acquired D Nathan Paetsch and a second round pick in the 2010 Draft from Buffalo for LW Raffi Torres.
- Acquired a conditional seventh round pick in the 2010 Draft from Los Mar. 3 Angeles for LW Fredrik Modin.
- Mar. 3 Acquired C Chad Kolarik from Phoenix for LW Alexander Picard.
- Mar. 3 Acquired the rights to C Matt Rust from Florida for D Mathieu Roy.
- Mar. 18 Signed LW Matt Calvert to a three-year entry level contract.
- Signed D Theo Ruth to a three-year entry level contract. Apr. 12
- Apr. 29 Signed D Cody Goloubef to a three-year entry level contract.
- May 5 Signed G Gustaf Wesslau to a one-year, two-way NHL/AHL contract.
- Signed D Steven Delisle to a three-year entry level contract. May 6
- May 18 Signed RW Tomas Kubalik to a three-year entry level contract.
- June 3 Signed D David Savard to a three-year entry level contract.

- Re-signed C Tomas Kana to a one-year, two-way, entry level contract.
- June 30 Claimed LW Ethan Moreau off waivers from Edmonton.
- July 1 Re-signed C Derek MacKenzie to a two-year, two-way NHL/AHL contract.
- July 2 Re-signed C Trevor Frischmon to a one-year, two-way contract.
- July 2 Signed D Nate Guenin as a free agent, to a one-year, two-way contract.
- July 2 Signed C Kyle Wilson as a free agent, to a one-year, two-way contract.
- July 7 Signed G David LeNeveu as a free agent, to a one-year, two-way contract.
- July 13 Re-signed RW Jared Boll to a two-year contract.
- July 15 Re-signed LW Tom Sestito to a one-year, two-way NHL/AHL contract.
- July 16 Re-signed C Chad Kolarik to a one-year two-way NHL/AHL contract.
- Re-signed D Grant Clitsome to a one-year two-way NHL/AHL contract. July 22
- July 28 Re-signed D Anton Stralman to a one-year contract.
- Aug. 10 Re-signed RW Mike Blunden to a one-year two-way NHL/AHL contract.
- Aug. 18 Signed RW Ben Guite as a free agent to a one-year contract.
- Sept. 9 Signed C Ryan Johansen to a three-year entry level contract.
- Sept. 20 Signed G Steve Mason to two-year contract extension.
- Oct. 7 Signed F Oliver Gabriel as a free agent to a three-year entry level contract.

- Jan. 4 Acquired C Trevor Smith from Anaheim in exchange for D Nate Guenin.
- Feb. 26 Claimed D Craig Rivet off waivers from Buffalo.
- Feb. 28 Acquired LW Scottie Upshall and D Sami Lepisto from Phoenix in exchange for D Rostislav Klesla and C Dane Byers.
- Acquired RW Greg Moore and the rights to C Michael Chaput from Feb. 28 Philadelphia in exchange for LW Tom Sestito.
- Mar. 1 Acquired RW Petr Kalus from Minnesota in exchange for future considerations.
- Mar. 17 Signed D Anton Blomqvist to a three-year entry level contract.
- Mar. 27 Signed RW Cam Atkinson to a two-year entry level contract.
- Mar. 29 Signed G Allen York to a two-year entry level contract.
- June 10 Re-signed D Grant Clitsome to a two-year contract.
- Re-signed D Nick Holden to a one-year, two-way NHL/AHL contract. June 20
- June 23 Acquired C Jeff Carter from Philadelphia in exchange for RW Jakub Voracek and first and third round picks in the 2011 Draft.
- Acquired a third round pick in the 2011 Draft from Ottawa in exchange June 25 for LW Nikita Filatov.
- Acquired rights to D James Wisniewski from Montreal in exchange for June 29 a seventh round pick in the 2012 Draft (became fifth round pick when Wisniewski signed with CBJ).
- June 29 Re-signed RW Mike Blunden to a one-year, two-way NHL/AHL contract.
- Signed D James Wisniewski to a six-year contract. July 1
- Signed G Mark Dekanich as a free agent to a one-year contract. July 1
- July 1 Signed G Curtis Sanford to a one-year, two-way NHL/AHL contract.
- Signed D Dalton Prout to a three-year entry level contract. July 1
- July 1 Signed C Andrew Joudrey to a two-year, two-way NHL/AHL contract.
- July 1 Signed C Nick Drazenovic to a one-year, two-way NHL/AHL contract.
- July 4 Signed LW Alexandre Giroux to a one-year, two-way NHL/AHL contract. July 5
- Signed D Aaron Johnson to a one-year, two-way NHL/AHL contract.
- July 5 Re-signed D Marc Methot to a four-year contract. July 6
 - Signed D Radek Martinek as a free agent, to a one-year contract.
- July 7 Acquired C Ryan Russell from Montreal in exchange for RW Mike Blunden. July 7 Signed LW Dane Byers to a one-year, two-way NHL/AHL contract.
- July 7 Signed C Martin St. Pierre to a one-year, two-way NHL/AHL contract.
- July 13 Signed C Cody Bass as a free agent to a one-way, NHL/AHL contract.
- July 23 Signed C/LW Vinny Prospal as a free agent to a one-year contract.



- Aug. 8 Signed LW Dalton Smith to a three-year, entry level contract. Aug. 8 Signed RW Ryan Russell to a one-year, two-way NHL/AHL contract.
- Aug. 31 Re-signed D Fedor Tyutin to a six-year contract.
- Acquired C Mark Letestu from Pittsburgh in exchange for a fourth Nov. 8 round pick in the 2012 Draft.
- Nov. 11 Acquired D Nikita Nikitin from St. Louis in exchange for D Kris Russell.

2012

- Jan. 14 Claimed LW Colton Gillies off waivers from Minnesota.
- Jan. 19 Signed D Brett Lebda to a one-year contract.
- Feb. 8 Signed LW Vinny Prospal to one-year contract extension.
- Feb. 22 Acquired a 2012 second round pick, conditional 2013 fifth round pick and G Curtis McElhinney from Phoenix in exchange for C Antoine Vermette.
- Feb. 23 Acquired D Jack Johnson and a conditional first round pick from Los Angeles in exchange for C Jeff Carter.
- Feb. 25 Claimed C Darryl Boyce off waivers from Toronto.
- Feb. 27 Announced D Grant Clitsome was claimed off waivers by Winnipeg.
- Feb. 27 Acquired two fourth round picks in the 2012 Entry Draft and D Taylor Ellington from Vancouver in exchange for C Samuel Pahlsson.
- Mar. 28 Signed G Shawn Hunwick to an amateur tryout contract.
- Mar. 29 Signed C Sean Collins to a two-year entry level contract.
- Mar. 29 Signed G Shawn Hunwick to a one-year contract.
- Apr. 6 Signed D Will Weber to a two-year entry level contract.
- Apr. 12 Signed LW Jake Hansen to a two-year entry level contact.
- Apr. 25 Signed C Nick Drazenovic to a one-year, two-way NHL/AHL contract.
- Signed C Michael Chaput to a three-year entry level contract. Apr. 28
- May 19 Signed D Austin Madaisky to a three-year entry level contract.
- May 23 Re-signed RW Derek Dorsett to a three-year contract.
- May 24 Re-signed C Ryan Russell to a one-year, two-way NHL/AHL contract.
- May 31 Re-signed C Derek MacKenzie to a two-year contract.
- June 20 Acquired G Sergei Bobrovsky from Philadelphia in exchange for 2012 second and fourth round picks and 2013 fourth round pick.
- June 28 Re-signed D Nikita Nikitin to a two-year contract.
- June 30 Re-signed RW Jared Boll to a two-year contract.
- June 30 Re-signed D Nick Holden to a one-year, two-way NHL/AHL contract.
- July 1 Re-signed G Curtis McElhinney to a one-year, two-way NHL/AHL contract. July 1 Signed LW Jonathan Audy-Marchessault to a three-year entry level
- July 1 Acquired LW Nick Foligno from Ottawa in exchange for D Marc Methot.



- July 1 Signed D Adrian Aucoin as a free agent to a one-year contract.
- July 6 Re-signed LW Nick Foligno to a three-year contract.
- July 23 Acquired C Artem Anisimov, C Brandon Dubinsky, D Tim Erixon and a 2013 first round pick from NY Rangers in exchange for LW Rick Nash, D Steven Delisle and a 2013 conditional third round pick.
- July 24 Signed D Ryan Murray to a three-year entry level contract.

2013

- Mar. 10 Acquired RW Spencer Machacek from Winnipeg in exchange for RW Tomas Kubalik.
- Acquired RW Matt Ford from Philadelphia in exchange for future Mar. 12 considerations.
- Apr. 2 Re-signed C Mark Letestu to a two-year contract extension.
- Apr. 3 Acquired RW Marian Gaborik, D Steven Delisle and D Blake Parlett from NY Rangers in exchange for C Derek Dorsett, C Derick Brassard, D John Moore and a sixth round selection at the 2013 NHL Entry Draft.

- Apr. 3 Acquired LW Blake Comeau from Calgary in exchange for a fifth round selection at the 2013 NHL Entry Draft.
- Acquired G Michael Leighton and a fifth round selection at the 2015 Apr. 3 NHL Entry Draft from Philadelphia in exchange for G Steve Mason.
- Apr. 3 Acquired G Patrick Killeen from Pittsburgh in exchange for future considerations.
- Apr. 10 Signed C Lukas Sedlak to a three-year, entry-level contract.
- Apr. 23 Re-signed LW Matt Calvert to a two-year contract extension.
- Apr. 26 Re-signed RW Cam Atkinson to a two-year contract extension.
- May 24 Signed G Curtis McElhinney to a one-year contract.
- May 24 Signed D llari Melart to a one-year entry level contract.
- May 28 Signed G Anton Forsberg to a three-year, entry level contract.
- June 26 Re-signed C Artem Anisimov to a three-year contract extension. July 1 Re-signed G Sergei Bobrovsky to a two-year contract extension.
- July 5 Signed RW Nathan Horton to a seven-year contract.
- July 5 Signed G Jeremy Smith to a one-year, two-way NHL/AHL contract. July 5 Signed RW Cody Bass to a one-year, two-way NHL/AHL contract.
- July 5 Signed RW Blake Comeau to a one-year contract extension.
- July 5 Signed C Ryan Craig to a two-year, two-way NHL/AHL contract.
- July 5 Signed G Mike McKenna to a one-year, two-way NHL/AHL contract.
- July 5 Signed D Thomas Larkin to a two-year entry level contract.
- July 6 Signed D Patrick McNeill to a one-year, two-way NHL/AHL contract.
- July 7 Signed RW Jack Skille to a one-year, two-way NHL/AHL contract.
- July 7 Signed D Frederic St. Denis to a one-year, two-way NHL/AHL contract.
- July 15 Re-signed D David Savard to a one-year, two-way NHL/AHL contract extension.
- July 19 Re-signed D Blake Parlett to a one-year, two-way NHL/AHL contract extension.
- Re-signed RW Spencer Machacek to a one-year, two-way NHL/AHL July 19 contract extension.
- Re-signed D Cody Goloubef to a one-year, two-way NHL/AHL contract July 25 extension.
- Nov. 5 Signed RW Josh Anderson to a three-year, entry-level contract.
- Nov. 28 Claimed RW Corey Tropp off waivers from Buffalo.
- Dec. 26 Signed RW Oliver Bjorkstrand to three-year, entry-level contract.
- Dec. 31 Signed LW Kerby Rychel to three-year, entry-level contract.

- Feb. 6 Acquired F Paul Thompson from Pittsburgh in exchange for F Spencer Machacek.
- Feb. 7 Acquired F Carter Camper from Boston in exchange for D Blake Parlett.
- Mar. 5 Acquired F Matt Frattin and two conditional draft picks from Los Angeles in exchange for F Marian Gaborik.
- Mar. 5 Acquired D Nick Schultz from Edmonton in exchange for a fifth round pick in the 2014 NHL Draft.
- Mar. 5 Acquired D Matt Taormina and F Dana Tyrell from Tampa Bay in
- exchange for F Jonathan Marchessault and F Dalton Smith. Mar. 14 Signed F Marko Dano to a three-year, entry-level contract.
- Mar. 21 Signed G Joonas Korpisalo to three year, entry-level contract.
- Apr. 1 Signed F T.J. Tynan to a two-year, entry-level contract.
- May 8 Signed G Oscar Dansk to a three-year, entry-level contract.
- May 16 Signed F Alexander Wennberg to a three-year, entry-level contract.
- May 30 Signed F Daniel Zaar to a three-year, entry-level contract.
- June 4 Signed F Simon Hjalmarsson to a one-year, two-way NHL/AHL contract.
- Acquired F Scott Hartnell from Philadelphia in exchange for F R.J. June 23 Umberger and a fourth round pick in the 2015 NHL Draft.
- June 23 Signed G Curtis McElhinney to a one-year contract.
- Signed D Dalton Prout to a two-year contract. June 28
- July 1 Acquired F Jerry D'Amigo and a conditional draft pick from Toronto in exchange for F Matt Frattin.
- July 1 Signed D Frédéric St-Denis to a one-year, two-way NHL/AHL contract. July 4 Signed F Brian Gibbons to a one-year, two-way NHL/AHL contract.
- July 5 Signed D David Savard to a two-year contract.
- July 7 Signed F Corey Tropp to a two-year contract.
- Signed D Cody Goloubef to a one-year, two-way NHL/AHL contract. July 7
- July 8 Signed F Sean Collins to a one-year, two-way NHL/AHL contract.
- July 9 Signed D Will Weber to a one-year, two-way NHL/AHL contract.

- **July 11** Signed F Brandon Dubinsky to six-year extension.
- July 15 Signed D Tim Erixon to a one-year contract.
- July 28 Signed F Dana Tyrell to a one-year, two-way NHL/AHL contract.
- **July 29** Signed F Jerry D'Amigo to a one-year, two-way NHL/AHL contract.
- **Sept. 11** Signed F Sonny Milano to a three-year, entry level contract.
- Oct. 2 Claimed RW Jack Skille off waivers from NY Islanders.
- **Oct. 6** Signed C Ryan Johansen to a three-year contract.
- **Oct. 7** Claimed F Adam Cracknell off waivers from Los Angeles.
- **Nov. 15** Acquired D Jordan Leopold from St. Louis in exchange for a 2016 fifth round draft pick.
- Nov. 18 Claimed D Kevin Connauton off waivers from Dallas.
- **Dec. 14** Acquired LW Jeremy Morin from Chicago in exchange for D Tim Erixon.
- **Dec. 16** Acquired C Luke Adam from Buffalo in exchange for F Jerry D'Amigo.
- **Dec. 31** Re-signed LW Nick Foligno to a six-year contract.

2015


- **Jan. 9** Re-signed G Sergei Bobrovsky to a four-year contract.
- Feb. 26 Acquired RW David Clarkson from Toronto in exchange for RW Nathan Horton
- **Feb. 26** Traded F Adam Cracknell to St. Louis in exchange for future considerations.
- **Mar. 1** Signed D Dillon Heatherington to a three-year, entry level contract.
- Mar. 2 Acquired C William Karlsson, LW Rene Bourque and a 2015 second round pick from Anaheim in exchange for D James Wisniewski and a 2015 third round pick.
- **Mar. 2** Acquired D Justin Falk and a 2015 fifth round pick from Minnesota in exchange for D Jordan Leopold.
- Mar. 2 Re-signed RW Cam Atkinson to a three-year contract.
- Mar. 6 Signed F Nick Moutrey to a three-year, entry level contract.
- **Apr. 20** Signed F Markus Hannikainen to a two-year, entry level contract.
- May 28 Re-signed D Cody Goloubef to a two-year contract.
- May 29 Re-signed D Justin Faulk to a one-year, two-way NHL/AHL contract.
- June 1 Signed D Blake Siebenaler to a three-year, entry level contract and D Dean Kukan to a two-year, entry level contract.
- **June 8** Re-signed D Austin Madaisky to a one-year, two-way NHL/AHL contract.
- **June 24** Re-signed G Curtis McElhinney to a two-year contract.
- June 30 Acquired the rights to LW Brandon Saad along with D Michael Paliotta and C Alex Broadhurst from Chicago in exchange for C Artem Anisimov, C Marko Dano, LW Corey Tropp, LW Jeremy Morin and a fourth round pick in the 2016 NHL Draft.
- July 1 Signed C Gregory Campbell to a two-year contract.
- **July 2** Signed D Andrew Bodnarchuk to a one-year, two-way NHL/AHL contract.
- **July 2** Signed D Jaime Sifers to a two-year, two-way NHL/AHL contract.
- July 2 Signed LW Brett Gallant to a two-year, two-way NHL/AHL contract.
- July 3 Signed D John Ramage to a one-year, two-way NHL/AHL contract.
- **July 3** Signed LW Brandon Saad to a six-year contract.
- **July 7** Signed F Kole Sherwood to a three-year, entry level contract.
- **July 9** Re-signed LW Matt Calvert to a three-year contract.
- July 23 Re-signed C Michael Chaput to a one-year, two-way NHL/AHL contract.
- **Aug. 20** Signed LW Paul Bittner to a three-year, entry level contract.
- **Sept. 8** Signed D David Savard to a five-year contract extension.
- Oct. 1 Signed D Oleg Yevenko to a one-year, two-way NHL/AHL contract.

2016

Jan. 5 Announced D Andrew Bodnarchuk was claimed off waivers by Colorado.
 Jan. 6 Acquired D Seth Jones from Nashville in exchange for C Ryan Johansen.



- **Jan. 13** Announced D Kevin Connauton was claimed off waivers by Arizona.
- Feb. 11 Signed D Ryan Murray to a two-year contract extension.
- Feb. 29 Signed LW Boone Jenner to a two-year contract extension.
- Mar. 1 Signed D John Ramage to a two-year two-way NHL/AHL contract extension.
- Mar. 7 Signed D Oleg Yevenko to a one-year two-way NHL/AHL contract extension.
- Mar. 21 Signed C Jordan Maletta to a three-year, entry level contract.
- Mar. 25 Signed D Dalton Prout to a two-year, contract extension.
- Mar. 29 Signed D Zach Werenski to a three-year, entry level contract.
- **Apr. 15** Signed C Justin Scott to three-year, entry level contract.
- **Apr. 19** Signed D Gabriel Carlsson to a three-year, entry level contract.
- May 3 Signed D Markus Nutivaara to a two-year, entry level contract.
- **May 25** Signed C Lukas Sedlak to a one-year, two-way NHL/AHL contract extension.
- June 17 Signed G Anton Forsberg to a one-year, two-way NHL/AHL contract extension.
- **June 23** Signed C William Karlsson to a two-year contract extension.
- **June 25** Acquired D Scott Harrington from Toronto in exchange for F Kerby Rychel.
- **June 29** Signed D Seth Jones to a six-year contract extension.
- **June 29** Announced the buyout of D Fedor Tyutin.
- **July 1** Announced the buyout of RW Jared Boll.
- **July 1** Signed C/LW Pierre-Luc Dubois to a three-year, entry level contract.



- **July 1** Signed C Dante Salituro to a three-year, entry level contract.
- **July 5** Signed D Jacob Graves to a three-year, entry level contract.
- **July 25** Signed C T.J. Tynan, C Alex Broadhurst and D Scott Harrington to oneyear, two-way NHL/AHL contracts.
- **Aug. 1** Signed C Sam Gagner to a one-year contract.
- **Nov. 28** Acquired D Ryan Stanton from Colorado in exchange for D Cody Goloubef.
- **Dec. 23** Signed RW Vitaly Abramov to a three-year, entry level contract.
- **Dec. 30** Signed C Calvin Thurkauf to a three-year, entry level contract.

- **Jan. 10** Announced G Curtis McElhinney was claimed off waivers by Toronto.
- **Feb. 27** Claimed C Zac Dalpe off waivers from Minnesota.
- **Feb. 28** Signed D Marc-Andre Bergeron to a one-year, two-way NHL/AHL contract.
- **Mar. 1** Acquired D Kyle Quincey from New Jersey in exchange for D Dalton Prout.
- Mar. 1 Acquired LW Lauri Korpikoski from Dallas in exchange for D Dillon Heatherington.
- Mar. 16 Signed C Sam Vigneault to a two-year, entry level contract beginning with the 2017-18 season.
- Mar. 21 Signed C Lukas Sedlak to a two-year contract extension.
- Mar. 21 Signed D Scott Harrington to a two-year contract extension.
- Mar. 21 Signed LW Markus Hannikainen to a two-year contract extension.
- **Apr. 5** Signed D Ryan Collins to a three-year, entry level contract.
- **May 23** Signed C Kevin Stenlund to a three-year, entry level contract.
- **May 25** Signed G Matiss Kivlenieks to a three-year, entry level contract.
- May 31 Transferred club's second round pick in 2017 NHL Draft to Vancouver for hiring John Tortorella as head coach in October 2015.



- Re-signed C Zac Dalpe to a two-year, two-way NHL/AHL contract. June 9
- June 9 Re-signed D Dean Kukan to a one-year, two-way NHL/AHL contract.
- June 9 Re-signed G Joonas Korpisalo to a two-year contract.
- June 21 In exchange for selecting F William Karlsson in the 2017 NHL Expansion Draft, the Jackets traded their 2017 first round pick, 24th overall, a second round pick in the 2019 NHL Draft and F David Clarkson to the Vegas Golden Knights.
- Re-signed C Alex Broadhurst to a one-year, two-way NHL/AHL contract. June 22 Acquired LW Artemi Panarin, LW Tyler Motte and a 2017 sixth round pick June 23 from Chicago in exchange for LW Brandon Saad, G Anton Forsberg and a 2018 fifth round selection.



- June 23 Acquired LW Jordan Schroeder from Minnesota in exchange for C Dante Salituro.
- Signed LW Jordan Schroeder to a two-year contract. June 27
- Announced the buyout of LW Scott Hartnell. June 29
- July 1 Signed D Cameron Gaunce to a two-year, two-way NHL/AHL contract.
- July 1 Signed D Andre Benoit to a one-year, two-way NHL/AHL contract.
- Sept. 1 Signed C Alexander Wennberg to a six-year contract.
- Oct. 3 Signed RW Josh Anderson to a three-year contract.
- Nov. 5 Signed RW Maxime Fortier to a three-year entry-level contract.
- Nov. 17 Signed RW Cam Atkinson to a seven-year contract extension.

2018

- Jan. 17 Claimed F Jussi Jokinen off waivers from Los Angeles
- Jan. 22 Traded D John Ramage to Arizona in exchange for future considerations.
- Jan. 22 Acquired G Jeff Zatkoff from Los Angeles in exchange for future considerations.
- Jan. 24 Signed F Nathan Gerbe to a one-year, two-way NHL/AHL contract for the rest of the 2017-18 campaign.
- Feb. 21 Claimed D Taylor Chorney off waivers from Washington.
- Feb. 25 Acquired C Mark Letestu from Nashville in exchange for a 2018 fourth round draft pick.
- Feb. 26 Acquired D Ian Cole from Ottawa in exchange for F Nick Moutrey and a 2020 third round draft pick.
- Feb. 26 Acquired C Ryan Kujawinski from Arizona in exchange for C Jordan Maletta and assigned to Cleveland (AHL).
- Feb. 26 Acquired LW Thomas Vanek from Vancouver in exchange for F Jussi Jokinen and CTyler Motte.
- Mar. 14 Signed D Dean Kukan to a two-year contract extension.
- Mar. 15 Signed F Nathan Gerbe to a two-year, two-way NHL/AHL contract extension.
- Mar. 26 Signed LW Eric Robinson to a two-year, entry level contract.
- Mar. 29 Signed D Markus Nutivaara to a four-year contract extension.
- May 4 Signed RW Jonathan Davidsson to a three-year, entry level contract.
- May 22 Signed C Alexandre Texier to a three-year, entry level contract.
- June 18 Signed C Alex Broadhurst to a one-year, two-way NHL/AHL contract extension.
- Acquired G J-F Berube from Chicago in exchange for C Jordan Schroeder. June 27 July 1 Signed D Tommy Cross and D Adam Clendening to one-year, two-
- way NHL/AHL contracts. July 1 Signed C Riley Nash to a three-year contract.
- Signed D Dillon Simpson to a two-year, two-way NHL/AHL contract. July 1
- July 5 Signed LW Boone Jenner to a four-year contract extension.
- July 6 Signed LW Anthony Duclair to a one-year contract.
- July 14 Signed D Ryan Murray to a one-year, qualifying offer contract extension.

- Signed RW Oliver Bjorkstrand to a three-year contract extension. July 15
- July 18 Acquired C Ryan MacInnis from Arizona in exchange for D Jacob Graves and a conditional pick in the 2019 NHL Draft.
- July 30 Signed C Liam Foudy to a three-year, entry level contract.
- Sept. 27 Signed C Mark Letestu to a one-year, two-way NHL/AHL contract.
- Sept. 27 Signed D Michael Prapavessis to a two-year entry level contract.

- Feb. 11 Traded D Blake Siebenaler to Pittsburgh in exchange for a conditional pick in the 2019 NHL Draft.
- Feb. 22 Acquired C Matt Duchene and D Julius Bergman from Ottawa in exchange for conditional first round picks in the 2019 and 2020 NHL Drafts, RW Vitaly Abramov and RW Jonathan Davidsson.
- Feb. 23 Acquired LW Ryan Dzingel and a 2019 seventh round draft pick in exchange for LW Anthony Duclair and second round picks in the 2020 and 2021 NHL Drafts.
- Feb. 25 Acquired G Keith Kinkaid from New Jersey in exchange for a fifth round pick in the 2022 NHL Draft.
- Feb. 25 Traded C Alex Broadhurst to Winnipeg in exchange for future considerations. Feb. 25 Acquired D Adam McQuaid from the New York Rangers in exchange for
- D Julius Bergman along with 2019 fourth and seventh round selections. Feb. 27 Signed F Zac Dalpe to a two-year, two-way NHL/AHL contract extension.
- Mar. 15 Signed RW Trey Fix-Wolansky to a three-year entry level contract.
- Mar. 20 Signed G Elvis Merzlikins to a one-year entry level contract.
- Apr. 1 Signed D Andrew Peeke to a three-year entry level contract.
- Apr. 13 Signed D Vladislav Gavrikov to a two-year entry level contract.
- May 4 Signed G Daniil Tarasov to a three-year entry level contract. May 14 Signed RW Emil Bemstrom to a three-year entry level contract.
- May 15 Signed G Elvis Merzlikins to a one-year contract.
- June 4 Signed G Veini Vehvilainen to a two-year entry level contract.
- June 15 Signed LW Jakob Lilja to a one-year entry level contract.
- June 17 Re-signed LW Markus Hannikainen to a one-year contract.
- June 25 Re-signed D Adam Clendening to a two-year contract extension with a two-way contract for 2019-20 season and a one-way deal in 2020-21.
- June 29 Re-signed D Doyle Somerby to a one-year two-way NHL/AHL contract extension.
- July 1 Re-signed G Joonas Korpisalo to a one-year contract extension.
- July 1 Re-signed D Ryan Murray to a two-year contract extension.
- July 1 Signed F Gustav Nyquist to a four-year contract.
- July 5 Signed D Scott Harrington to a three-year contract extension.
- July 10 Signed C Justin Scott to a one-year, two-way NHL/AHL contract extension. July 15 Signed LW Sonny Milano to a one-year, two-way NHL/AHL contract
- extension.
- July 16 Signed C Ryan MacInnis to a one-year, two-way NHL/AHL contract extension.
- Aug. 8 Signed C Marko Dano to a one-year, two-way NHL/AHL contract.
- Sept. 9 Signed RFA D Zach Werenski to a three-year contract extension.

HIVE	ADA	 -

Acquired from Buffalo for LW Jerry D'Amigo on Dec. 16, 2014.						
Year	GP	G	Α	PTS	+/-	PIM
2014-15	3	0	0	0	0	4
Total	3	0	0	0	0	4

KEVYN ADAMS, C

Selected in the Expansion Draft on June 23, 2000. Traded to Florida with a fourth round pick in 2001 Draft for LW Ray Whitney and future considerations on Mar. 13, 2001.

Year	GP	G	Α	PTS	+/-	PIM
2000-01	66	8	12	20	-4	52
Total	66	8	12	20	-4	52

JAMIE ALLISON, D

Acquired from	Calgary for RV	N Blake Slo	an on Mar.	19, 2002.		
Year	GP	G	Α	PTS	+/-	PIM
2001-02	7	0	0	0	-4	28
2002-03	48	0	1	1	-15	99
Total	55	0	1	1	-19	127

JOSH ANDERSON, RW

Selected 95th overall in the 2012 Draft.

Year	GP	G	Α	PTS	+/-	PIM
2014-15	6	0	1	1	-1	2
2015-16	12	1	3	4	0	2
2016-17	78	17	12	29	12	89
2017-18	63	19	11	30	-1	42
2018-19	82	27	20	47	25	60
Total	241	64	47	111	35	195

ARTEM ANISIMOV, C

Acquired from the NY Rangers with C Brandon Dubinsky, D Tim Erixon and a 2013 first round pick on July 23, 2012 in exchange for LW Rick Nash, D Steven Delisle and a conditional third round entry draft pick. Traded to Chicago with C Marko Dano, LW Corey Tropp, LW Jeremy Morin and a fourth round pick in the 2016 Draft for LW Brandon Saad, D Michael Paliotta and C Alex Broadhurst on June 30, 2015.

Year	GP	G	Α	PTS	+/-	PIM
2012-13	35	11	7	18	-6	12
2013-14	81	22	17	39	-2	20
2014-15	52	7	20	27	-6	8
Total	168	40	44	84	-14	40

CAM ATKINSON, RW

Selected 157th overall in the 2008 Draft.

Year	GP	G	Α	PTS	+/-	PIM
2011-12	27	7	7	14	1	14
2012-13	35	9	9	18	9	4
2013-14	79	21	19	40	-4	18
2014-15	78	22	18	40	-2	22
2015-16	81	27	26	53	-8	22
2016-17	82	35	27	62	13	22
2017-18	65	24	22	46	19	14
2018-19	80	41	28	69	3	20
Total	527	186	156	342	31	136

SERGE AUBIN, C/LW

Signed as a fre	e agent on Jul	y 11, 2000.				
Year	GP	G	Α	PTS	+/-	PIM
2000-01	81	13	17	30	-20	107
2001-02	71	8	8	16	-20	32
Total	152	21	25	46	-40	139

ADRIAN AUCOIN, D

Signed as a fre	e agent on Jul	y 1, 2012.				
Year	GP	G	Α	PTS	+/-	PIM
2012-13	36	0	4	4	-8	16
Total	36	0	4	4	-8	16

JONATHAN AUDY-MARCHESSAULT, C

Signed as a fre	e agent on Jul	y 1, 2012.				
Year	GP	G	Α	PTS	+/-	PIM
2012-13	2	0	0	0	-1	0
Total	2	0	0	0	-1	0

CHRISTIAN BACKMAN, D

Acquired with D Fedor Tyutin from the NY Rangers for RW Nikolai Zherdev and RW Dan Fritsche on July 2, 2008.

Year	GP	G	Α	PTS	+/-	PIM	
2008-09	56	2	5	7	5	32	
Total	56	2	5	7	5	32	

JAROSLAV BALASTIK, LW

Selected 184th	n overall in the	e 2002 Draft				
Year	GP	G	Α	PTS	+/-	PIM
2005-06	66	12	10	22	-1	26
2006-07	8	1	1	2	-3	4
Total	74	13	11	24	-4	30

CODY BASS, C

Signed as a fre	e agent on Jul	ly 13, 2011.				
Year	GP	G	Α	PTS	+/-	PIM
2011-12	14	0	1	1	0	32
2013-14	1	0	0	0	0	5
Total	15	0	1	1	0	37

FRANCOIS BEAUCHEMIN, D

Claimed off waivers from Montreal on Sept. 14, 2004. Traded to Anaheim with C Tyler Wright for C Sergei Fedorov and a fifth round pick in the 2005 Draft on Nov. 15, 2005.

Year GP G A PTS +/- PIM

Year	GP	G	Α	PTS	+/-	PIM
2005-06	11	0	2	2	-6	11
Total	11	0	2	2	-6	11

KRIS BEECH, C

Signed as a free agent on Aug. 7, 2007. Claimed off waivers by Vancouver on Jan. 10, 2008

Year	GP	G	Α	PTS	+/-	PIM
2007-08	16	5	4	9	3	2
Total	16	5	4	9	3	2

BLAKE BELLEFEUILLE, C

Signed as a fre	e agent on Ma	ay 20, 2000.				
Year	GP	G	Α	PTS	+/-	PIM
2001-02	2	0	1	1	1	0
2002-03	3	0	0	0	0	0
Total	5	0	1	1	1	0

BRYAN BERARD, D

Signed as a free agent on Aug. 3, 2005. PIM Year GP G **PTS** 2005-06 44 12 20 32 -29 32 2006-07 11 0 3 3 -4 8 **Total** 55 12 23 35 -33 40



RADIM BICANEK, D

Selected in the	Expansion D	raft on June	e 23, 2000.			
Year	GP	G	Α	PTS	+/-	PIM
2000-01	9	0	2	2	1	6
2001-02	60	1	5	6	-15	34
Total	69	1	7	8	-14	40

OLIVER BJORKSTRAND, RW

Selected 89th	overall in the	2013 Draft.				
Year	GP	G	Α	PTS	+/-	PIN
2015-16	12	4	4	8	6	0
2016-17	26	6	7	13	4	6
2017-18	82	11	29	40	4	9
2018-19	77	23	13	36	8	8
Total	197	44	53	97	22	23



MIKE BLUNDEN, RW/C

Acquired from Chicago for RW Adam Pineault on Jan. 10, 2009. Traded to Montreal for C Ryan Russell on July 7, 2011.

Year	GP	G	Α	PTS	+/-	PIM
2009-10	40	2	2	4	3	59
2010-11	1	0	0	0	-1	0
Total	41	2	2	4	2	59

SERGEI BOBROVSKY, G

Acquired from Philadelphia in exchange for second and fourth round picks in the 2012 Draft and a fourth round pick in the 2013 Draft on June 22, 2012.

Year	GP	Ġ	Α	PTS	+/-	PIM
2012-13	38	0	0	0		0
2013-14	58	0	1	1		2
2014-15	51	0	2	2		4
2015-16	37	0	2	2		2
2016-17	63	0	0	0		8
2017-18	65	0	3	3		0
2018-19	62	0	0	0		2
Total	374	0	8	8	•••	18

ANDREW BODNARCHUK, D

Signed as a free	e agent on July	y 2, 2015. Cl	aimed off v	vaivers by Co	olorado on	Jan. 5, 2016.
Year	GP	G	Α	PTS	+/-	PIM
2015-16	16	0	2	2	-6	28
Total	16	0	2	2	-6	28

JARED BOLL, RW

Selected 101st overall in the 2005 Draft. Bought out on July 1, 2016.

DC.CCCC					_0.0.	
Year	GP	G	Α	PTS	+/-	PIM
2007-08	75	5	5	10	-4	226
2008-09	75	4	10	14	-6	180
2009-10	68	4	3	7	-8	149
2010-11	73	7	5	12	-2	182
2011-12	54	2	1	3	-8	126
2012-13	43	2	4	6	1	100
2013-14	28	1	1	2	-6	62
2014-15	72	1	4	5	-13	109
2015-16	30	1	2	3	-3	61
Total	518	27	35	62	-49	1,195



BRIAN BOUCHER, G

Claimed off waiv	ers from Chi	icago on Fe	b. 27, 2007	' .		
Year	GP	G	Α	PTS	+/-	PIM
2006-07	3	0	0	0		0
Total	3	0	0	0	•••	0

RENE BOURQUE, LW

Acquired from Anaheim with C William Karlsson and a second round pick in the 2015 Draft for D James Wisniewski and a 2015 third round pick on Mar. 2, 2015.

2 tart 101 2 3 arries 11 street 3 tart at a 2013 time 10 arrie prett 011 marr 2/ 20131								
Year	GP	G	Α	PTS	+/-	PIM		
2014-15	8	4	0	4	-2	4		
2015-16	49	3	5	8	-9	38		
Total	57	7	5	12	-11	42		

BILL BOWLER, C

Signed as a fre	e agent on Au	g. 3, 2000.				
Year	GP	G	Α	PTS	+/-	PIM
2000-01	9	0	2	2	-3	8
Total	9	0	2	2	-3	8

DARRYL BOYCE, C

Claimed off wa	aivers from Tor	onto on Fe	b. 25, 2012			
Year	GP	G	Α	PTS	+/-	PIM
2011-12	20	0	3	3	-5	19
Total	20	0	3	3	-5	19

DERICK BRASSARD, C

Selected sixth overall in the 2006 Draft. Traded to the NY Rangers with RW Derek Dorsett, D John Moore and a sixth round pick in the 2014 Draft for RW Marian Gaborik, D Stove Delicle and D Blake Parlett on Ar

D Steve Delisie	and D Blake F	ariett on A	pr. 3, 2013.			
Year	GP	G	Α	PTS	+/-	PIM
2007-08	17	1	1	2	-4	6
2008-09	31	10	15	25	12	17
2009-10	79	9	27	36	-17	48
2010-11	74	17	30	47	-11	55
2011-12	74	14	27	41	-20	42
2012-13	34	7	11	18	-2	16
Total	309	58	111	169	-42	184

FRED BRATHWAITE, G

Signed as a fre	e agent on Jui	ne 2, 2003.				
Year	GP	G	Α	PTS	+/-	PIM
2003-04	21	0	0	0		2
Total	21	0	0	0		2

ALEX BROADHURST, C

Acquired from Chicago with LW Brandon Saad and D Michael Paliotta for C Artem Anisimov, RW Corey Tropp, C Marko Dano, LW Jeremy Morin and a 2016 fourth-round draft pick on June 30, 2015.

Year	GP	G	Α	PTS	+/-	PIM
2017-18	2	0	0	0	0	2
Total	2	0	0	0	0	2

GILBERT BRULE, C

Selected sixth overall in the 2005 Draft. Traded to Edmonton for LW Raffi Torres on July 1, 2008.

July 1, 2000.						
Year	GP	G	Α	PTS	+/-	PIM
2005-06	7	2	2	4	-2	0
2006-07	78	9	10	19	-21	28
2007-08	61	1	8	9	-4	24
Total	146	12	20	32	-27	52

DANE BYERS, LW

Signed as a fre	e agent on Jul	y 7, 2011.				
Year	GP	G	Α	PTS	+/-	PIM
2011-12	8	0	0	0	0	29
Total	8	0	0	0	0	29

JAN CALOUN, RW

Rights acquired from San Jose for future considerations on June 12, 2000. Signed on July 24, 2000.

,						
Year	GP	G	Α	PTS	+/-	PIM
2000-01	11	0	3	3	-8	2
Total	11	0	3	3	-8	2

MATT CALVERT, LW

Selected 127th overall in 2008 Draft.

Year	GP	G	Α	PTS	+/-	PIM
2010-11	42	11	9	20	3	12
2011-12	13	0	3	3	-5	16
2012-13	42	9	7	16	-9	32
2013-14	56	9	15	24	-1	53
2014-15	56	13	10	23	1	28
2015-16	73	11	13	24	1	51
2016-17	65	10	5	15	-4	48
2017-18	69	9	15	24	-10	33
Total	416	72	77	149	-24	273

DARCY CAMPBELL, D

Signed as a free agent on Mar. 24, 2007.

Year	GP	G	Α	PTS	+/-	PIM
2006-07	1	0	0	0	0	0
Total	1	0	0	0	0	0

GREGORY CAMPBELL, C

Signed as a free agent on July 1, 2015

Year	GP	G	Α	PTS	+/-	PIM
2015-16	82	3	8	11	-6	78
Total	82	3	8	11	-6	78

GARRIEL CARLSSON, D

GABRIEL CARL	.SSON, D					
Selected 29th o	overall in 2016	Draft.				
Year	GP	G	Α	PTS	+/-	PIM
2016-17	2	0	1	1	-2	0
2017-18	14	0	2	2	0	4
2018-19	1	0	0	0	-1	2
Total	17	0	3	3	-3	6

ANSON CARTER, RW

Signed as a free agent on Sept. 13, 2006. Traded to Carolina for a fifth round pick in the 2008 Draft on Feb. 23, 2007.

Year	GP	G	Α	PTS	+/-	PIM
2006-07	54	10	17	27	-1	16
Total	54	10	17	27	-1	16

JEFF CARTER, C

Acquired from Philadelphia for RW Jakub Voracek and first and third round picks in the 2011 Draft on June 23, 2011. Traded to Los Angeles for D Jack Johnson and a first round pick in the 2013 Draft on Feb. 23, 2012.

Year	GP	G	Α	PTS	+/-	PIM
2011-12	39	15	10	25	-11	14
Total	39	15	10	25	-11	14

ANDREW CASSELS, C

Signed as a free	agent on Aug.	15, 2002.
V	CD	

Year	GP	G	Α	PTS	+/-	PIM
2002-03	79	20	48	68	-4	30
2003-04	58	6	20	26	-24	26
Total	137	26	68	94	-28	56



MICHAEL CHAPUT, C

Acquired from Philadelphia along with RW Greg Moore in exchange for LW Tom Sestito on Feb. 28, 2011.

Year	GP	G	Α	PTS	+/-	PIM
2013-14	17	0	1	1	0	2
2014-15	33	1	4	5	-8	21
2015-16	8	1	1	2	3	5
Total	58	2	6	8	-5	28

JASON CHIMERA, LW

Acquired from Phoenix with C Mike Rupp and D Cale Hulse for LW Geoff Sanderson and RW Tim Jackman on Oct. 8, 2005. Traded to Washington for LW Chris Clark and D Milan Jurcina on Dec. 28, 2009.

Year	GP	G	Α	PTS	+/-	PIM
2005-06	80	17	13	30	-10	95
2006-07	82	15	21	36	2	91
2007-08	81	14	17	31	-5	98
2008-09	49	8	14	22	8	41
2009-10	39	8	9	17	-7	47
Total	331	62	74	136	-12	372

TAYLOR CHORNEY, D

Claimed off w	aivers from Wa	shington o	n Feb. 21, 2	2018.		
Year	GP	Ğ	Α	PTS	+/-	PIM
2017-18	1	0	0	0	2	0
Total	1	0	0	0	2	0

CHRIS CLARK, LW

Acquired from Washington with D Milan Jurcina for LW Jason Chimera on Dec. 28, 2009.

2005.						
Year	GP	G	Α	PTS	+/-	PIM
2009-10	36	3	2	5	-8	21
2010-11	53	5	10	15	-3	38
Total	89	8	12	20	-11	59

DAVID CLARKSON, RW

Acquired from Toronto for RW Nathan Horton on Feb. 26, 2015. Traded with a 2017 first round pick and a 2019 second round pick to Vegas for selecting F William Karlsson in the expansion draft on June 21, 2017.

Year	GP	G	Α	PTS	+/-	PIM
2014-15	3	0	0	0	-1	14
2015-16	23	2	2	4	-8	23
Total	26	2	2	4	-9	37

ADAM CLENDENING, D

Signed as a free agent on July 1, 2018.

Year	GP	G	Α	PTS	+/-	PIM
2018-19	4	0	0	0	1	0
Total	4	0	0	0	1	0

GRANT CLITSOME, D

Selected 271st overall in the 2004 Draft. Claimed off waivers by Winnipeg on Feb. 27, 2012.

2012.						
Year	GP	G	Α	PTS	+/-	PIM
2009-10	11	1	2	3	0	6
2010-11	31	4	15	19	2	16
2011-12	51	4	10	14	-6	24
Total	93	9	27	36	-4	46

IAN COLE, D

Acquired from Ottawa in exchange for RW Nick Moutrey and a third-round pick in the 2020 Draft on Feb. 26, 2018.

Year	GP	G	Α	PTS	+/-	PIM
2017-18	20	2	5	7	11	24
Total	20	2	5	7	11	24

SEAN COLLINS, C

Selected 187th overall in 2008 NHL Draft. Year GP **PTS** PIM G 2012-13 5 0 0 6 2013-14 0 0 6 1 1 1 2014-15 8 0 2 2 0 2 **Total** 19 0 3 8

BLAKE COMEAU, LW

Acquired from Calgary in exchange for a fifth round draft selection on April 3, 2013.

Year	GP	G	Α	PTS	+/-	PIM
2012-13	9	2	3	5	5	6
2013-14	61	5	11	16	-2	36
Total	70	7	14	21	3	42

MIKE COMMODORE, D

Signed as a free agent on July 1, 2008.

Jigiica as a nev	e agent on sai	y 1, 2000.				
Year	GP	G	Α	PTS	+/-	PIM
2008-09	81	5	19	24	11	100
2009-10	57	2	9	11	-9	62
2010-11	20	2	4	6	-8	44
Total	158	9	32	41	-6	206

TY CONKLIN, G

Signed as a free agent on July 6, 2007. Traded to Buffalo for a fifth round pick in the 2007 Draft on Feb. 27, 2007.

Year	GP	G	Α	PTS	+/-	PIM
2006-07	11	0	0	0		0
Total	11	0	0	0	•••	0

KEVIN CONNAUTON, D

Claimed off waivers from Dallas on Nov. 18, 2014. Claimed off waviers by Arizona on Jan. 13, 2016.

Year	GP	G	Α	PTS	+/-	PIM
2014-15	54	9	10	19	1	29
2015-16	27	1	7	8	10	21
Total	81	10	17	27	11	50

ADAM CRACKNELL, RW

Claimed off waivers from Los Angeles on Oct. 7, 2014. Traded to St. Louis for future considerations on Feb. 26, 2015.

Year	GP	G	Α	PTS	+/-	PIM
2014-15	17	0	1	1	-8	2
Total	17	0	1	1	-8	2

RYAN CRAIG, C

Signed as a fre	e agent on Ju	ly 5, 2013.				
Year	GP	G	Α	PTS	+/-	PIM
2013-14	6	0	0	0	-3	0
2014-15	2	0	0	0	0	0
Total	8	0	0	0	-3	0

KEVIN DAHL, D

Signed as a fre	e agent on Au	g. 24, 2000				
Year	GP	G	Α	PTS	+/-	PIM
2000-01	4	0	0	0	1	2
Total	4	0	0	0	1	2

ZAC DALPE, C

Claimed off wa	ivers from Mi	nnesota on	Feb. 27, 20	17.		
Year	GP	G	Α	PTS	+/-	PIM
2017-18	12	0	0	0	-3	13
2018-19	1	0	1	1	1	0
Total	13	0	1	1	-2	13

MARKO DANO, C

Selected 27th overall in the 2013 Draft. Traded to Chicago with C Artem Anisimov, LW Corey Tropp, LW Jeremy Morin and a fourth round pick in the 2016 Draft for LW Brandon Saad, D Michael Paliotta and C Alex Broadhurst on June 30, 2015.

Year	GP	G	Α	PTS	+/-	PIM
2014-15	35	8	13	21	12	14
Total	35	8	13	21	12	14

MATHIEU DARCHE, LW

Signed as a fre	e agent on Ma	ay 16, 2000.				
Year	GP	G	Α	PTS	+/-	PIM
2000-01	9	0	0	0	-4	0
2001-02	14	1	1	2	-5	6
2002-03	1	0	0	0	-1	0
Total	24	1	1	2	-10	6

MATT DAVIDSON, RW

Acquired from Buffalo with D Jean-Luc Grand-Pierre, a fifth round pick in 2000 Draft and fifth round pick in the 2001 Draft for past considerations on June 23, 2000.

Year	GP	G	Α	PTS	+/-	PIM
2000-01	5	0	0	0	2	0
2001-02	17	1	2	3	-11	10
2002-03	34	4	5	9	-12	18
Total	56	5	7	12	-21	28

ANDY DELMORE, D

Claimed on wa	aiveis iioiii De	tioit on oc	l. 4, 2003.			
Year	GP	G	Α	PTS	+/-	PIM
2005-06	7	0	0	0	-1	2
Total	7	0	0	0	-1	2

MARC DENIS, G

Acquired from	Colorado for a	a second ro	ound pick ir	n the 2000 D	raft on Jun	e 7, 2000.
Year	GP	G	Α	PTS	+/-	PIM
2000-01	32	0	0	0		2
2001-02	42	0	1	1		2
2002-03	77	0	0	0		6
2003-04	66	0	2	2		10
2005-06	49	0	1	1		2
Total	266	0	4	4	•••	22

KEVIN DINEEN, RW

Selected in the	e Expansion D	raft on June	e 23, 2000.			
Year	GP	G	Α	PTS	+/-	PIM
2000-01	66	8	7	15	2	126
2001-02	59	5	8	13	-6	62
2002-03	4	0	0	0	0	12
Total	129	13	15	28	-4	200

DEREK DORSETT, RW

Selected 189th overall in the 2006 Draft. Traded to NY Rangers with C Derick Brassard, D John Moore and a sixth round pick in the 2014 Draft for RW Marian Gaborik, D Steve Delisle and D Blake Parlett on Apr. 3, 2013.

Year	GP	G	Α	PTS	+/-	PIM
2008-09	52	4	1	5	-1	150
2009-10	51	4	10	14	6	105
2010-11	76	4	13	17	-15	184
2011-12	77	12	8	20	-11	235
2012-13	24	3	6	9	-11	53
Total	280	27	38	65	-32	727



NICK DRAZENOVIC, C

Signed as a fre	e agent on Jui	y 1, 2011.				
Year	GP	G	Α	PTS	+/-	PIM
2012-13	8	0	0	0	-2	4
Total	8	0	0	0	-2	4

TED DRURY, C

Selected in the	Expansion Di	aft on June	23, 2000.			
Year	GP	G	Α	PTS	+/-	PIM
2000-01	1	0	0	0	-3	0
Total	1	0	0	0	-3	0

WADE DUBIELEWICZ, G

Claimed off wa	ivers from NY	Islanders o	on Jan. 17, 2	2009.		
Year	GP	G	Α	PTS	+/-	PIM
2008-09	3	0	0	0		0
Total	3	0	0	0	•••	0

BRANDON DUBINSKY, C

Acquired from the NY Rangers with C Artem Anisimov, D Tim Erixon and a first round pick in the 2013 Draft for LW Rick Nash, D Steven Delisle and a conditional third round pick in the 2013 Draft on July 23, 2012.

pick in the 2013 Diale on July 23, 2012.							
GP	G	Α	PTS	+/-	PIM		
29	2	18	20	2	76		
76	16	34	50	5	98		
47	13	23	36	11	43		
75	17	31	48	-16	71		
80	12	29	41	16	91		
62	6	10	16	-2	33		
61	6	8	14	-16	36		
430	72	153	225	0	448		
	GP 29 76 47 75 80 62 61	GP G 29 2 76 16 47 13 75 17 80 12 62 6 61 6	GP G A 29 2 18 76 16 34 47 13 23 75 17 31 80 12 29 62 6 10 61 6 8	GP G A PTS 29 2 18 20 76 16 34 50 47 13 23 36 75 17 31 48 80 12 29 41 62 6 10 16 61 6 8 14	GP G A PTS +/- 29 2 18 20 2 76 16 34 50 5 47 13 23 36 11 75 17 31 48 -16 80 12 29 41 16 62 6 10 16 -2 61 6 8 14 -16		

PIERRE-LUC DUBOIS, C

Selected third overall in the 2016 NHL Draft.

Year	GP	G	Α	PTS	+/-	PIM
2017-18	82	20	28	48	8	49
2018-19	82	27	34	61	16	64
Total	164	47	62	109	24	113

MATT DUCHENE, C

Acquired from Ottawa with D Julius Bergman in exchange for conditional first round picks in the 2019 and 2020 NHL Drafts, RW Vitaly Abramov and RW Jonathan Davidsson on Feb. 22. 2019.

Year	GP	G	Α	PTS	+/-	PIM
2018-19	23	4	8	12	-1	2
Total	23	4	Q	12	_1	2

ANTHONY DUCLAIR, LW

Signed a one-year contract on July 6, 2018. Traded to Ottawa with second round picks in the 2020 and 2021 NHL Drafts in exchange for LW Ryan Dzingel and a 2019 seventh round pick on Feb. 23, 2019.

Year	GP	G	Α	PTS	+/-	PIN
2018-19	53	11	8	19	-3	12
Total	53	11	8	19	-3	12

RYAN DZINGEL I W

Acquired from Ottawa with a 2019 seventh round draft pick in exchange for LW Anthony Duclair and second round picks in the 2020 and 2021 NHL Drafts on Feb. 23, 2019.

Year	GP	G	Α	PTS	+/-	PIM
2018-19	21	4	8	12	4	0
Total	21	4	8	12	4	0

ANDERS ERIKSSON, D

Signed as a free agent on Oct. 10, 2003. Signed as a free agent on July 1, 2006.

Year	GP	G	Α	PTS	+/-	PIM
2003-04	66	7	20	27	-6	18
2006-07	79	0	23	23	12	46
Total	145	7	43	50	6	64

TIM ERIXON, D

Acquired from the NY Rangers with C Artem Anisimov, C Brandon Dubinsky and a first round pick in the 2013 Draft for LW Rick Nash, D Steven Delisle and a conditional third round pick in the 2013 Draft on July 23, 2012. Traded to Chicago for LW Jeremy Morin on Dec. 14, 2014.

Year	GP	G	Α	PTS	+/-	PIM
2012-13	31	0	5	5	4	14
2013-14	2	0	0	0	2	2
2014-15	19	1	5	6	-3	4
Total	52	1	10	11	3	20

JUSTIN FALK, D

Acquired from Minnesota with a fifth round pick in the 2015 Draft for D Jordan Leopold on Mar. 2, 2015.

Year	GP	G	Α	PTS	+/-	PIM		
2014-15	5	1	1	2	-3	7		
2015-16	24	0	4	4	2	17		
Total	29	1	5	6	-1	24		

SERGEI FEDOROV, C

Acquired from Anaheim with a fifth round pick in the 2006 Draft for C Tyler Wright and D Francois Beauchemin on Nov. 15, 2005. Traded to Washington for D Theo Ruth on Feb. 6, 2008.

Year	GP	G	Α	PTS	+/-	PIM
2005-06	62	12	31	43	-1	64
2006-07	73	18	24	42	-7	56
2007-08	50	9	19	28	-3	30
Total	185	39	74	113	-11	150

NIKITA FILATOV, LW

Selected sixth overall in the 2008 Draft. Traded to Ottawa for a third round pick in the 2011 Draft on June 25, 2011.

Year	GP	G	Α	PTS	+/-	PIM
2008-09	8	4	0	4	3	0
2009-10	13	2	0	2	0	8
2010-11	23	0	7	7	3	8
Total	44	6	7	13	6	16

NICK FOLIGNO, LW

Acquired from Ottawa for D Marc Methot on July 1, 2012.

Acquired from	Jilawa 101 D	Maic Mcti	ot on July 1	, 2012.		
Year	GP	G	Α	PTS	+/-	PIM
2012-13	45	6	13	19	6	28
2013-14	70	18	21	39	5	96
2014-15	79	31	42	73	16	50
2015-16	72	12	25	37	-14	53
2016-17	79	26	25	51	-4	55
2017-18	72	15	18	33	1	50
2018-19	73	17	18	35	12	44
Total	490	125	162	287	22	376



ADAM FOOTE, D

Signed as a free agent on Aug. 2, 2005. Traded to Colorado for a first round pick in the 2008 Draft and a fourth round pick in the 2009 Draft on Feb. 26, 2008.

Year	GP	Ġ	Α	PTS	+/-	PIM
2005-06	65	6	16	22	-16	89
2006-07	59	3	9	12	-17	71
2007-08	63	1	14	15	3	95
Total	187	10	39	49	-30	255

ANTON FORSBERG, G

Selected 188th overall in the 2011 Draft. Traded to Chicago with LW Brandon Saad and a 2018 fifth round pick for LW Artemi Panarin, LW Tyler Motte and a 2017 sixth round selection on June 23, 2017.

Year	GP	G	Α	PTS	+/-	PIM
2014-15	5	0	0	0		0
2015-16	4	0	0	0		0
2016-17	1	0	0	0		0
Total	10	0	0	0	•••	0

MATT FRATTIN, LW

Acquired along with a pair of conditional draft picks from Los Angeles in exchange for RW Marian Gaborik on Mar. 5, 2014. Traded to Toronto for LW Jerry D'Amigo and a conditional draft pick on July 1, 2014.

Year	GP	G	Α	PTS	+/-	PIM
2013-14	4	0	1	1	2	0
Total	4	0	1	1	2	0

TREVOR FRISCHMON, C

3

Signed as a free agent on July 3, 2009. **Year GP G A PTS**+/-**PIM**2009-10

3

0

0

4

0

DAN FRITSCHE, C

Total

Selected 46th overall in the 2003 Draft. Traded to the NY Rangers with RW Nikolai Zherdey for D Fedor Tyutin and D Christian Backman on July 2 2008

0

Zileidev idi D Fi	euoi iyutiii a	Hu D CHHS	liali backili	ali Oli July 2	, 2006.	
Year	GP	G	Α	PTS	+/-	PIM
2003-04	19	1	0	1	-5	12
2005-06	59	6	7	13	-14	22
2006-07	59	12	15	27	3	35
2007-08	69	10	12	22	2	22
Total	206	29	34	63	-14	91

MARIAN GABORIK, RW

Acquired from the NY Rangers with D Steven Delisle and D Blake Parlett for C Derick Brassard, RW Derek Dorsett, D John Moore and a sixth round pick on April 3, 2013. Traded to Los Angeles for F Matt Frattin, a conditional second round pick in 2014 or 2015 and a conditional third round pick on Mar. 5, 2014.

Year	GP	G	Α	PTS	+/-	PIM
2012-13	12	3	5	8	5	6
2013-14	22	6	8	14	0	6
Total	34	9	13	22	5	12

SAM GAGNER, C/RW Signed as a free agent on Aug. 1, 2016.

Year	GP	G	Α	PTS	+/-	PIM
2016-17	81	18	32	50	10	22
Total	81	18	32	50	10	22

BRUCE GARDINER, RW

Selected in the Expansion Draft on June 23, 2000.

Year	GP	G	Α	PTS	+/-	PIM
2000-01	73	7	15	22	-1	78
Total	73	7	15	22	-1	78

MATHIEU GARON, G

Signed as a free agent on July 1, 2009.								
Year	GP	G	Α	PTS	+/-	PIM		
2009-10	35	0	0	0		2		
2010-11	36	0	1	1		2		
Total	71	0	1	1	•••	4		

MICHAEL GAUL, D

Signed as a free	e agent on Jul	y 18, 2000.				
Year	GP	G	Α	PTS	+/-	PIN
2000-01	2	0	0	0	0	4
Total	2	0	0	0	0	4



			ER		

Signed as a fre	e agent on Jai	n. 28, 2018.				
Year	GP	G	Α	PTS	+/-	PIM
2017-18	2	0	0	0	-1	0
Total	2	0	0	0	-1	0

BRIAN GIBBONS, C

Signed as a fre	e agent on Jul	y 4, 2014.				
Year	GP	G	Α	PTS	+/-	PIM
2014-15	25	0	5	5	2	8
Total	25	0	5	5	2	8

COLTON GILLIES, LW

Claimed off wa	aivers from Mii	nnesota on	Jan. 14, 20	12.		
Year	GP	G	Α	PTS	+/-	PIM
2011-12	38	2	4	6	-4	25
2012-13	27	1	1	2	1	17
Total	65	3	5	8	-3	42

ALEXANDRE GIROUX, LW

Year	ĞP	G	Α	PTS	+/-	PIM
2011-12	9	1	0	1	-2	8
Total	9	1	0	1	-2	8

CURTIS GLENCROSS, LW

Acquired with C Zenon Konopka and a seventh round pick in the 2007 Draft from Anaheim for RW Joe Motzko, C Mark Hartigan and a fourth round pick in the 2007 Draft on Jan. 26, 2007. Traded to Edmonton for D Dick Tarnstrom on Feb. 1, 2008.

Year	GP	G	Α	PTS	+/-	PIM
2006-07	7	0	0	0	-4	0
2007-08	36	6	6	12	3	25
Total	43	6	6	12	-1	25

STEVEN GOERTZEN, RW

Selected 225th overall in the 2002 Entry Draft.

Year	GP	G	Α	PTS	+/-	PIM
2005-06	39	0	0	0	-17	44
2006-07	7	0	0	0	0	10
Total	46	0	0	0	-17	54

CODY GOLOUBEF, D

Selected 37th overall in the 2008 Draft. Traded to Colorado for D Ryan Stanton on Nov. 28, 2016.

1404. 20, 2010.						
Year	GP	G	Α	PTS	+/-	PIM
2011-12	1	0	0	0	1	0
2012-13	11	1	0	1	-3	0
2013-14	5	0	0	0	0	2
2014-15	36	0	9	9	12	19
2015-16	43	1	7	8	-3	20
Total	96	2	16	18	7	41

JEAN-LUC GRAND-PIERRE, D

Acquired from Buffalo with RW Matt Davidson, a fifth round pick in the 2000 Draft and fifth round pick in the 2001 Draft for past considerations on June 23, 2000. Claimed off waivers by Atlanta on Dec. 31, 2003.

Year	GP	G	Α	PTS	+/-	PIM
2000-01	64	1	4	5	-6	73
2001-02	81	2	6	8	-29	90
2002-03	41	1	0	1	-6	64
2003-04	16	0	0	0	-3	12
Total	202	4	10	14	-44	239

CHRIS GRATTON, C

Claimed off wa	ivers from Tar	npa Bay on	Feb. 21, 20)09.		
Year	GP	G	Α	PTS	+/-	PIM
2008-09	6	0	1	1	2	2
Total	6	0	1	1	2	2

NATE GUENIN, D

Signed as a free agent on July 2, 2010. Traded to Anaheim for C Trevor Smith on Jan. 4, 2011.

GP	G	Α	PTS	+/-	PIM
3	0	0	0	-3	2
3	0	0	0	-3	2
	GP 3 3	GP G 3 0 3 0	GP G A 3 0 0 3 0 0	GP G A PTS 3 0 0 0 3 0 0 0	2 0 0 2

RON HAINSEY, D

Claimed off wa	ivers from Mo	ntreal on N	lov. 29, 200)5.		
Year	GP	G	Α	PTS	+/-	PIM
2005-06	55	2	15	17	13	43
2006-07	80	9	25	34	-19	69
2007-08	78	8	24	32	-7	25
Total	213	19	64	83	-13	137

MARKUS HANNIKAINEN, LW

Signed as a fre	e agent on Ap	r. 20, 2015.				
Year	GP	G	Α	PTS	+/-	PIM
2015-16	4	0	0	0	-2	0
2016-17	10	1	1	2	0	6
2017-18	33	3	3	6	-1	6
2018-19	44	4	3	7	-5	2
Total	91	8	7	15	-8	14

BRETT HARKINS, C

Signed as a fre	e agent on Ma	ay 29, 2001.				
Year	GP	G	Α	PTS	+/-	PIM
2001-02	25	2	12	14	-5	8
Total	25	2	12	14	-5	8

SCOTT HARRINGTON, D

Acquired from Toronto along with a conditional draft pick in for LW Kerby Rychel on June 25, 2016.

Year	GP	G	Α	PTS	+/-	PIM
2016-17	22	1	2	3	3	10
2017-18	32	2	3	5	0	8
2018-19	73	2	15	17	6	23
Total	127	5	20	25	9	41

MARK HARTIGAN, C

Signed as a free agent on July 16, 2003. Traded to Anaheim with RW Joe Motzko and a fourth round pick in the 2007 Draft for C Zenon Konopka and a seventh round pick in the 2007 Draft on Jan. 26, 2007.

Year	GP	G	Α	PTS	+/-	PIM			
2003-04	9	1	3	4	-2	6			
2005-06	33	9	3	12	-1	22			
2006-07	6	1	2	3	2	2			
Total	48	11	8	19	-1	30			

SCOTT HARTNELL, LW

Acquired from Philadelphia for LW R.J Umberger and a fourth round pick in the 2015 Draft on June 23, 2014, Bought out on June 29, 2017.

Didit off June	23, 2017. Doug	iii oat oii s	unc 25, 201			
Year	GP	G	Α	PTS	+/-	PIM
2014-15	77	28	32	60	1	100
2015-16	79	23	26	49	-11	112
2016-17	78	13	24	37	14	63
Total	234	64	82	146	4	275



STEVE HEINZE, RW

Selected in the Expansion Draft on June 23, 2000. Traded to Buffalo for a third round pick in the 2001 Draft on Mar. 13, 2001.

Year	GP	Ġ	Α	PTS	+/-	PIM
2000-01	65	22	20	42	-19	38
Total	65	22	20	42	-19	38

				Lj		KEU		di
JAN HEJDA, D							BOONE JENN	ER, LW
Signed as a free	agent on Ju	ly 5, 2007.					Selected 37th	
Year	ĞP	G	Α	PTS	+/-	PIM	Year	G
2007-08	81	0	13	13	20	61	2013-14	72
2008-09	82	3	18	21	23	38	2014-15	3.
2009-10	62	3	10	13	-14	36	2015-16	82
2010-11	77	5	15	20	-6	28	2016-17	82
Total	302	11	56	67	23	163	2017-18	7:
							2018-19	7
JAMIE HEWAR	D, D						Total	41
Claimed off wai	ivers from NY	'Islanders o	n May 26, 2	2000.				
Year	GP	G	Α	PTS	+/-	PIM	201	
2000-01	69	11	16	27	3	33	1	100
2001-02	28	1	2	3	-9	7	the state of the s	
Total	97	12	18	30	-6	40		
NICK HOLDEN,	•							
Signed as a free		ar. 28, 2008.						
Year	GP	G	Α	PTS	+/-	PIM	1	
2010-11	5	0	0	0	0	0	TT	
2012-13	2	0	0	0	1	0	HO	
Гotal	7	0	0	0	1	0		SPEED
							46	
BRIAN HOLZIN							RYAN JOHAN	, -
Acquired from I	Pittsburgh fo	r C Lasse Pir	jeta on Ma	,			Selected fourt	h overall
Year	GP	G	Α	PTS	+/-	PIM	6, 2016.	
2003-04	13	1	0	1	-4	2	Year	G
Total	13	1	0	1	-4	2	2011-12	6
							2012-13	40
NATHAN HORT	ΓON, RW						2013-14	82
Signed as a free	e agent on Ju	uly 5, 2013.	Traded to	Toronto for	RW David	Clarkson on	2014-15	82
Feb. 26, 2015.							2015-16	38
Year	GP	G	Α	PTS	+/-	PIM	Total	30
2013-14	36	5	14	19	-3	24		
Γotal	36	5	14	19	-3	24	AARON JOHN	SON, D
							Selected 85th	overall ir
JAN HRDINA, O	2						Year	G
Signed as a free	agent on Au	ıg. 10, 2005.					2003-04	29
Year	GP	G	Α	PTS	+/-	PIM	2005-06	26
2005-06	75	10	23	33	-8	78	2006-07	6
Total	75	10	23	33	-8	78	2011-12	56
							Total	17
CALE HULSE, D)							
Acquired from	Phoenix witl	h LW Jason	Chimera a	and C Micha	ael Rupp f	or LW Geoff	JACK JOHNSO	N, D
Sanderson and	I RW Tim Jac	kman on C	Oct. 8, 200	5. Traded to	o Calgary	for LW Cam	Acquired from	Los Ang
Severson on Fe					- ,		Feb. 23, 2012.	-
Year	GP	G	Α	PTS	+/-	PIM	Year	G
2005-06	27	0	3	3	-9	43	2011-12	2
otal	27	Ö	3	3	- 9	43	2012-13	4
		-	-	-	-		2013-14	82
SHAWN HUNW	/ICK.G						2014-15	79
Signed as a free		ar 20 2012					2014-13	60
signed as a free Year	GP	G G	Α	PTS	+/-	PIM	2015-16	82
rear 2011-12		0			-			
	1		0	0	•••	0	2017-18	7:
Total	1	0	0	0	•••	0	Total	44
(DICT: 4 1:	FLUIS						micer reserve	NI 1347
RISTIAN HUS							JUSSI JOKINE	
Signed as a free				876		B111	Claimed off w	
Year	GP	G	A	PTS	+/-	PIM	Tyler Motte for	
2008-09	74	21	35	56	1	44	Year	G
2009-10	74	23	40	63	-4	36	2017-18	14
2010-11	39	14	9	23	-17	10	Total	14
2011-12	2	0	0	0	-2	2		
Total	189	58	84	142	-22	92	SETH JONES,	
							Acquired from	
HANNES HYVO							Year	G
laimed off wai	ivers from Flo	rida on Oct	. 5, 2002.				2015-16	4
Year	GP	G	Α	PTS	+/-	PIM	2016-17	7:
2002-03	36	4	5	9	-11	22	2017-18	78
Total	36	4	5	9	-11	22	2018-19	7'

BOONE JENNER, I		011 D (+				
Selected 37th over Year	all in the 20	G G	Α	PTS	+/-	PIM
2013-14	72	16	13	29	6	45
2014-15	31	9	8	17	-5	12
2015-16	82	30	19	49	-15	77
2016-17	82	18	16	34	14	52
2017-18	75	13	19	32	1	39
2018-19	77	16	22	38	6	42
Total	419	102	97	199	7	267
			18 A			
Har		BUE	A	30		A F.
TELEVIE	ED C					3 45 5
RYAN JOHANSEN, Selected fourth ov		2010 Draft	Traded to	Nashville fo	r D Seth Jo	ones on Jan.
6, 2016.		_	_		_	
Year	GP	G	A	PTS	+/-	PIM
2011-12	67	9	12	21	-2	4
2012-13	40	5	7	12	-7 2	12
2013-14 2014-15	82 82	33 26	30 45	63 71	3 -6	43 40
2014-15	62 38	6	43 20	26	-0 -4	25
Total	309	79	114	1 93	-16	144
AARON JOHNSON Selected 85th over	I, D					
Year	GP	G	A	PTS	+/-	PIM
2003-04	29	2	6	8	-2	32
2005-06	26	2	6	8	9	23
2006-07	61	3	7	10	-9	38
2011-12	56	3	13	16	-12	26
Total	172	10	32	42	-14	119
JACK JOHNSON, E Acquired from Los Feb. 23, 2012.	Angeles w					
Year	GP	G	Α	PTS	+/-	PIM
2011-12	21	4	10	14	5	15
2012-13 2013-14	44 82	5 5	14 28	19 33	-5 -7	12 48
2013-14	79	8	32	40	-7 -13	44
2015-16	60	6	8	14	-16	25
2016-17	82	5	18	23	23	32
2017-18	77	3	8	11	-6	22
Total	445	36	118	154	-19	198
JUSSI JOKINEN, L' Claimed off waiver Tyler Motte for LW	rs from Los			018. Traded	l to Vanco	uver with C
Year	GP	G	A	PTS	+/-	PIM
2017-18	14	0	1	1	-2	4
Total	14	0	1	1	-2	4
SETH JONES, D	h. ::!! - .	December 1 - h -				
Acquired from Nas Year	hville for C GP	Ryan Joha G	insen on Jar A	n. 6, 2016. PTS	+/-	PIM
2015-16	GP 41	2	18	20	+/- -9	12
2015-10	75	12	30	42	6	24
2010-17	73 78	16	41	57	10	30
2018-19	75 75	9	37	46	1	28
Total	269	39	126	165	8	94

Total

Year

Total

2003-04

TIM JACKMAN, RW

ANDREW JOUDREY, C

Year

2011-12

Total

Signed as a free agent on July 1, 2011.

GP

1

1

G

0

0

0

PTS

0

+/-

0

PIM

0

0

22

PIM

16

16

-11

+/--7

-7

Selected 38th overall in the 2001 Draft. Traded to Phoenix with LW Geoff Sanderson

Α

2

2

PTS

3

3

for LW Jason Chimera, C Michael Rupp and D Cale Hulse on Oct. 8, 2005.

G

1

1

GP

19



Acquired from Washington with LW Chris Clark for LW Jason Chimera on Dec. 28, 2009. Traded to Washington for a conditional sixth round pick in the 2010 Draft on Mar. 3, 2010.

Year	GP	G	Α	PTS	+/-	PIM
2009-10	17	1	2	3	2	10
Total	17	1	2	3	2	10

TOMI KALLIO, RW

Acquired from Atlanta with D Pauli Levokari for RW Chris Nielsen and D Petteri Nummelin on Dec. 2, 2002. Claimed off waivers by Philadelphia on Jan. 1, 2003.

Year	GP	G	Α	PTS	+/-	PIM
2002-03	12	1	2	3	-7	8
Total	12	1	2	3	-7	8

TOWAS KANA	, C					
Acquired from	St. Louis with	D Brandon	Bell for LW	/ Pascal Pelle	etier on De	c. 8, 2009.
Year	GP	G	Α	PTS	+/-	PIM
2009-10	6	0	2	2	2	2
Total	6	0	2	2	2	2

WILLIAM KARLSSON, C

Acquired from Anaheim with LW Rene Bourque and a second round pick in the 2015 Draft for D James Wisniewski and a third round pick in the 2015 Draft on Mar. 2, 2015. Selected in the Expansion Draft by Vegas on June 21, 2017.

Year	GP	G	Α	PTS	+/-	PIM				
2014-15	3	1	1	2	2	0				
2015-16	81	9	11	20	-9	6				
2016-17	81	6	19	25	10	10				
Total	165	16	31	47	3	16				

KEITH KINKAID, G

Acquired from New Jersey for a fifth round pick in the 2022 NHL Draft on Feb. 25, 2019.								
Year	GP	G	Α	PTS	+/-	PIM		
2018-19	DNP							
Total	DNP							

ROSTISLAV KLESLA, D

Selected fourth overall in the 2000 Draft. Traded to Phoenix with C Dane Byers for LW Scottie Upshall and D Sami Lepisto on Feb. 28, 2011.

Scottle Opsitali and D Saith Lepisto of Feb. 20, 2011.							
Year	GP	G	Α	PTS	+/-	PIM	
2000-01	8	2	0	2	-1	6	
2001-02	75	8	8	16	-6	74	
2002-03	72	2	14	16	-22	71	
2003-04	47	2	11	13	-16	27	
2005-06	51	6	13	19	-4	75	
2006-07	75	9	13	22	-13	105	
2007-08	82	6	12	18	7	60	
2008-09	34	1	8	9	2	38	
2009-10	26	2	6	8	-7	26	
2010-11	45	3	7	10	10	26	
Total	515	41	92	133	-30	508	

ESPEN KNUTSEN, C

Acquired from Anaheim for a fourth round pick in the 2001 Draft on May 25, 2000. Bought out on Dec. 16, 2003.

Year	GP	G	Α	PTS	+/-	PIM
2000-01	66	11	42	53	-3	30
2001-02	77	11	31	42	-28	47
2002-03	31	5	4	9	-15	20
2003-04	14	0	4	4	-5	2
Total	188	27	81	108	-51	99

CHAD KOLARIK, C

Acquired from P	hoenix for L	W Alexandr	re Picard or	n Mar. 3, 201	0.	
Year	GP	G	Α	PTS	+/-	PIM
2009-10	2	0	0	0	-1	0
Total	2	0	0	0	-1	0

ZENITH KOMARNISKI, D

Acquired from	Vancouver for	r C Sean Pro	onger on O	ct. 30, 2003.		
Year	GP	G	Α	PTS	+/-	PIM
2003-04	2	0	0	0	0	0
Total	2	0	0	0	0	0

ZENON KONOPKA, C

Acquired from Anaheim with LW Curtis Glencross and a seventh round pick in the 2007 Draft for C Mark Hartigan, RW Joe Motzko and a fourth round pick in the 2007 Draft on Jan. 26, 2007.

Year 2006-07	GP	G 0	A 0	PTS 0	+/- -2	PIM 20
	6					
2007-08	3	0	0	0	0	15
Total	9	0	0	0	-2	35

LAURI KORPIKOSKI, LW

Dallas for D D	illon Heath	erington o	n Mar. 1. 201	7 .	
GP	G	A	PTS	+/-	PIM
9	0	0	0	0	0
9	0	0	0	0	0
					Dallas for D Dillon Heatherington on Mar. 1, 2017. GP G A PTS +/- 9 0 0 0 0 9 0 0 0

JOONAS KORPISALO, G

Selected 62nd	overall in the	2012 Draft.				
Year	GP	G	Α	PTS	+/-	PIM
2015-16	31	0	0	0		2
2016-17	14	0	0	0		0
2017-18	18	0	0	0		0

		_			.,	
2015-16	31	0	0	0		2
2016-17	14	0	0	0		0
2017-18	18	0	0	0		0
2018-19	27	0	0	0		0
Total	90	0	0	0	•••	2

ROBERT KRON, RW

Selected in the	Expansion D	raft on June	e 23, 2000.			
Year	GP	G	Α	PTS	+/-	PIM
2000-01	59	8	11	19	4	10
2001-02	59	4	11	15	-14	4
Total	118	12	22	34	-10	14

TOMAS KUBALIK, RW

Selected 135th overall in 2008 Draft.

Year 2010-11	GP	G 0	A 2	PTS 2	+/-	PIM 0
	4				-3	
2011-12	8	1	1	2	-3	6
Total	12	1	3	4	-6	6

FRANTISEK KUCERA, D

Signed as a free agent on July 7, 2000. Traded to Pittsburgh for a sixth round pick in the 2001 Draft on Mar. 13, 2001.

Year	GP	G	Α	PTS	+/-	PIM
2000-01	48	2	5	7	-5	12
Total	48	2	5	7	-5	12
DEAN KUKAN, D						

Signed as a free agent on June 1, 2015.

Jigirica as a ne	nghea as a nee agent on same 1, 2015.								
Year	GP	G	Α	PTS	+/-	PIM			
2015-16	8	0	0	0	9	0			
2017-18	11	0	4	4	2	2			
2018-19	25	0	5	5	6	6			
Total	44	0	9	9	17	8			

JEAN-FRANCOIS LABBE, G

he NY Range	rs for D Ber	't Robertss	on on Nov. 9	, 2000.	
GP	G	Α	PTS	+/-	PIM
3	0	0	0		0
11	0	0	0		2
14	0	0	0	•••	2
	GP 3 11	GP G 3 0 11 0	GP G A 3 0 0 11 0 0	GP G A PTS 3 0 0 0 0 11 0 0 0	3 0 0 0 11 0 0 0

SCOTT LACHANCE, D

Signed as a fre	e agent on Jul	y 4, 2002.				
Year	GP	G	Α	PTS	+/-	PIM
2002-03	61	0	1	1	-20	46
2003-04	77	0	4	4	-23	44
Total	138	0	5	5	-43	90

DAN LACOSTA, G

Selected 93rd o	overall in the 2	2004 Draft.				
Year	GP	G	Α	PTS	+/-	PIM
2007-08	1	0	0	0		0
2008-09	3	0	0	0		0
Total	4	0	0	0	•••	0

BRETT LEBDA, D	
Signed as a free agent on lan	10 2012

Signed as a fre	e agent on Jar	1. 19, 2012.				
Year	GP	G	Α	PTS	+/-	PIM
2011-12	30	1	3	4	-1	14
Total	30	1	3	4	-1	14

PASCAL LECLAIRE, G

Selected eighth overall in the 2001 Draft. Traded to Ottawa with a second round pick in the 2009 Draft for C Antoine Vermette on Mar. 4, 2009.

Year	GP	G	Α	PTS	+/-	PIM
2003-04	2	0	0	0		0
2005-06	33	0	1	1		2
2006-07	24	0	0	0		2
2007-08	54	0	2	2		2
2008-09	12	0	1	1		0
Total	125	0	4	4	•••	6

DAVID LENEVEU, G

Signed as a	a free agent on July	7, 2010.

Year	GP	G	Α	PTS	+/-	PIM
2010-11	1	0	0	0		0
Total	1	0	0	0	•••	0

JORDAN LEOPOLD, D

Acquired from St. Louis for a fifth round pick in the 2016 Draft on Nov. 15, 2014. Traded to Minnesota for D Justin Falk and a fifth round pick in the 2015 Draft on Mar. 2, 2015.

Year	GP	G	Α	PTS	+/-	PIM
2014-15	18	1	2	3	-7	9
Total	18	1	2	3	-7	9

SAMI LEPISTO, D

Acquired with LW Scottie Upshall from Phoenix for D Rostislav Klesla and C Dane Byers on Feb. 28, 2011.

Year	GP	G	Α	PTS	+/-	PIM
2010-11	19	0	5	5	3	18
Total	19	0	5	5	3	18

${\bf MARK\ LETESTU, C}$

Acquired from Pittsburgh for a fourth round pick in the 2012 Draft on Nov. 8, 2011. Acquired from Nashville for a fourth round pick in the 2018 Draft on Feb. 25, 2018.

Year	GP	G	Α	PTS	+/-	PIM
2011-12	51	11	13	24	-3	6
2012-13	46	13	14	27	7	10
2013-14	82	12	22	34	+1	20
2014-15	54	7	6	13	-9	0
2017-18	20	1	3	4	0	0
2018-19	2	0	0	0	-1	0
Total	255	44	58	102	-5	36

TREVOR LETOWSKI, RW

Signed as a free agent on July 3, 2003.

Year	GP	G	Α	PTS	+/-	PIM
2003-04	73	15	17	32	-12	16
2005-06	81	10	18	28	-2	36
Total	154	25	35	60	-14	52

JOAKIM LINDSTROM, C

Selected 41st overall in the 2002 Draft. Traded to Anaheim for a conditional draft pick on July 15, 2008.

Year	GP	G	Δ	PTS	+/-	PIM
	OI.	•	^	113	T/-	1 1111
2005-06	3	0	0	0	0	0
2006-07	9	1	0	1	-3	4
2007-08	25	3	4	7	0	14
Total	37	4	4	8	-3	18

DAVID LING, RW


Signed as a free	e agent on Jul	y 7, 2001.				
Year	GP	G	Α	PTS	+/-	PIM
2001-02	5	0	0	0	-1	7
2002-03	35	3	2	5	-6	86
2003-04	50	1	2	3	-3	98
Total	90	4	4	8	-10	191

CRAIG MACDONALD, C

CRAIG MACD	JINALD, C					
Signed as a fre	e agent on Ju	ly 14, 2008.				
Year	GP	G	Α	PTS	+/-	PIM
2008-09	8	1	1	2	1	0
Total	8	1	1	2	1	0

DEREK MACKENZIE, C

Signed as a free	e agent on Jul	y 11, 2007.				
Year	GP	G	Α	PTS	+/-	PIM
2007-08	17	2	0	2	-2	8
2008-09	1	0	0	0	-1	2
2009-10	18	1	3	4	3	0
2010-11	63	9	14	23	14	22
2011-12	66	7	7	14	4	40
2012-13	43	3	5	8	1	36
2013-14	71	9	9	18	0	47
Total	279	31	38	69	19	155



DON MACLEAN, C

signed as a nei	e agent on Jui	y 17, 2002.				
Year	GP	G	Α	PTS	+/-	PIM
2003-04	4	1	0	1	-1	0
Total	4	1	0	1	-1	0

MANNY MALHOTRA, C Claimed off waivers from Dallas on Nov. 21, 2003

Claimed off wa	ilvers from Da	iias on ivov	. 21, 2003.			
Year	GP	G	Α	PTS	+/-	PIM
2003-04	56	12	13	25	-5	24
2005-06	58	10	21	31	1	41
2006-07	82	9	16	25	-8	76
2007-08	71	11	18	29	-3	34
2008-09	77	11	24	35	9	28
Total	344	53	92	145	-6	203

STEVE MALTAIS, LW

Signed as a fre	e agent on Oc	t. 6, 2000				
Year	GP	G	Α	PTS	+/-	PIM
2000-01	26	0	3	3	-9	12
Total	26	0	3	3	-9	12

MIKE MANELUK, RW

Year	GP	G	Α	PTS	+/-	PIM
2000-01	39	5	1	6	-11	33
Total	39	5	1	6	-11	33

PAUL MANNING, D

Acquired from Calgary for a fifth round pick in the 2001 Draft on June 24, 2001.								
Year	GP	G	Α	PTS	+/-	PIM		
2002-03	8	0	0	0	0	2		
Total	8	0	0	0	0	2		

TODD MARCHANT, C

Signed as a free agent on July 3, 2003. Claimed off waivers by Anaheim on Nov. 21, 2005.

Year	GP	G	Α	PTS	+/-	PIM
2003-04	77	9	25	34	-17	34
2005-06	18	3	6	9	-1	20
Total	95	12	31	43	-18	54

ALL-TIME CBJ REGISTER



Acquired from Dallas for a second round pick in the 2003 Draft on Aug. 29, 2001. Traded to New Jersey for a conditional draft pick on Mar. 10, 2003.

Year	GP	G	Α	PTS	+/-	PIM
2001-02	81	15	18	33	-20	86
2002-03	66	8	20	28	-8	71
Total	147	23	38	61	-28	157

RADEK MARTINEK, D

Signed as a free agent on July 6, 2012.

Year	GP	G	Α	PTS	+/-	PIM
2011-12	7	1	0	1	-3	0
Total	7	1	0	1	-3	0

STEVE MASON, G

Selected 69th overall in the 2006 Draft. Traded to Philadelphia for G Michael Leighton and a third round pick in the 2015 Draft on Apr. 3, 2013.

Year	GP	G	Α	PTS	+/-	PIM
2008-09	61	0	0	0		2
2009-10	58	0	2	2		2
2010-11	54	0	1	1		2
2011-12	46	0	2	2		2
2012-13	13	0	0	0		0
Total	232	0	5	5	•••	8

GREG MAULDIN, C

Selected 199th	overall in the	2002 Draft				
Year	GP	G	Α	PTS	+/-	PIM
2003-04	6	0	0	0	-2	4
Total	6	0	0	0	-2	4

MAKSIM MAYOROV, RW

Selected 94th	overall in the 2	2007 Draft.				
Year	GP	G	Α	PTS	+/-	PIM
2008-09	3	0	0	0	0	0
2009-10	4	0	0	0	-1	0
2010-11	5	1	0	1	0	0
2011-12	10	1	1	2	-3	2
Total	22	2	1	3	-4	2

KENT MCDONELL, RW

Acquired from Detroit for a sixth round pick in the 2003 Draft on Aug. 16, 2000. Year GP G Α **PTS** PIM +/-2002-03 3 0 0 0 -1 0 2003-04 29 1 2 3 -7 36 **Total** 32 3 36

CURTIS McELHINNEY, G

Acquired with a second round pick in the 2012 Draft and a fifth round pick in the 2013 Draft from Phoenix for Antoine Vermette on Feb. 22, 2012. Claimed off waivers by Toronto on Jan. 10, 2017.

	,					
Year	GP	G	Α	PTS	+/-	PIM
2013-14	28	0	1	1		0
2014-15	32	0	0	0		0
2015-16	18	0	1	1		0
2016-17	7	0	0	0		0
Total	85	0	2	2	•••	0

MIKE McKENNA, G Signed as a free agent on July 5, 2014

signed as a nee agent on saly s, zor n							
Year	GP	G	Α	PTS	+/-	PIM	
2013-14	4	0	0	0		0	
Total	4	0	0	0	•••	0	

ADAM McQUAID, D

Acquired from the NY Rangers in exchange for D Julius Bergman along with 2019 fourth and seventh round picks on Feb. 25, 2019.

Year	GP	G	Α	PTS	+/-	PIM
2018-19	14	1	1	2	-1	9
Total	14	1	1	2	-1	9

MARC METHOT, D

Selected 200th overall in the 2003 Draft. Traded to Ottawa for LW Nick Foligno on July 1, 2012.

July 1, 2012.						
Year	GP	G	Α	PTS	+/-	PIM
2006-07	20	0	4	4	5	12
2007-08	9	0	0	0	-1	8
2008-09	66	4	13	17	7	55
2009-10	60	2	6	8	-8	51
2010-11	74	0	15	15	2	58
2011-12	46	1	6	7	-11	24
Total	275	7	44	51	-6	208

SONNY MILANO, LW

Selected 16th overall in the 2014 Draft.

Year	GP	G	Α	PTS	+/-	PIM	
2015-16	3	0	1	1	1	0	
2016-17	4	0	0	0	-3	0	
2017-18	55	14	8	22	-8	10	
2018-19	8	1	0	1	0	0	
Total	70	15	9	24	-10	10	

FREDRIK MODIN, LW

Acquired from Tampa Bay with G Fredrik Norrena for G Marc Denis on June 30, 2006. Traded to Los Angeles for a conditional seventh round pick in the 2010 Draft on Mar. 3, 2010.

Year	GP	G	Α	PTS	+/-	PIM
2006-07	79	22	20	42	-3	50
2007-08	23	6	6	12	1	20
2008-09	50	9	16	25	2	28
2009-10	24	2	4	6	-6	12
Total	176	39	46	85	-6	110



GREG MOORE, C

Acquired from the NY Islanders for D Dylan Reece on Mar. 1, 2010.

Year	GP	G	Α	PTS	+/-	PIM
2009-10	4	0	0	0	0	0
Total	4	0	0	0	0	0

JOHN MOORE, D

Selected 21st overall in the 2009 Draft. Traded to the NY Rangers with C Derick Brassard, RW Derek Dorsett and a sixth round pick in the 2014 Draft for RW Marian Gaborik, D Steve Delisle and D Blake Parlett on Apr. 3, 2013.

Year	GP	G	Α	PTS	+/-	PIM		
2010-11	2	0	0	0	0	0		
2011-12	67	2	5	7	-23	8		
2012-13	17	0	1	1	-5	2		
Total	86	2	6	8	-28	10		

BRAD MORAN, C

Signed as a free agent on June 5, 2000.

Signed as a me	e agent on Jui	116 3, 2000.				
Year	GP	G	Α	PTS	+/-	PIM
2001-02	3	0	0	0	0	0
2003-04	2	1	1	2	-1	2
Total	5	1	1	2	_1	2

ETHAN MOREAU, LW

Claimed off waivers from Edmonton on June 30, 2010.

Year	GP	G	Α	PTS	+/-	PIM
2010-11	37	1	5	6	-9	24
Total	37	1	5	6	-9	24

ALL-TIME CBJ REGISTER

JEREMY MORIN, I W

Acquired from Chicago for D Tim Erixon on Dec. 14, 2014. Traded to Chicago with C Artem Anisimov, C Marko Dano, LW Corey Tropp and a fourth round pick in the 2016 Draft for LW Brandon Saad, D Michael Paliotta and C Alex Broadhurst on June 30, 2015.

Year	GP	G	Α	PTS	+/-	PIM
2014-15	28	2	4	6	1	13
Total	28	2	4	6	1	13

TYLER MOTTE, C

Acquired from Chicago with LW Artemi Panarin and NY Islanders' sixth round pick in 2017 Draft for RW Brandon Saad, G Anton Forsberg and Columbus' fifth round pick in the 2018 Draft on June 23, 2017. Traded to Vancouver with LW Jussi Jokinen for LW Thomas Vanek on Feb. 26, 2018.

Year	GP	G	Α	PTS	+/-	PIM
2017-18	31	3	2	5	-3	2
Total	31	3	2	5	-3	2

JOE MOTZKO, RW

Signed as a free agent on May 15, 2003. Traded to Anaheim with C Mark Hartigan and a fourth round pick in the 2007 Draft for C Zenon Konopka and a conditional seventh round pick in the 2007 Draft on Jan. 26, 2007.

Year	GP	G	Α	PTS	+/-	PIM
2003-04	2	0	0	0	0	0
2005-06	2	0	0	0	-2	0
2006-07	7	1	0	1	0	0
Total	11	1	0	1	-2	0

ANDREW MURRAY, C

Selected 242nd overall in the 2001 Draft.

Year	GP	G	Α	PTS	+/-	PIM
2007-08	39	6	4	10	0	12
2008-09	67	8	3	11	-6	10
2009-10	46	5	2	7	-6	6
2010-11	29	4	4	8	2	4
Total	181	23	13	36	-10	32

RYAN MURRAY, D

Selected second overall in the 2012 Draft.

Year	GP	G	Α	PTS	+/-	PIM
2013-14	66	4	17	21	4	10
2014-15	12	1	2	3	1	8
2015-16	82	4	21	25	-10	40
2016-17	60	2	9	11	3	24
2017-18	44	1	11	12	4	8
2018-19	56	1	28	29	20	10
Total	320	13	88	101	22	100

RICK NASH, LW

Selected first overall in the 2002 Draft. Traded to the NY Rangers with D Steve Delisle and a conditional third round pick for C Brandon Dubinsky, C Artem Anisimov, D Tim Erixon and a first round pick in the 2013 draft on July 23, 2012.

Year	GP	G	Α	PTS	+/-	PIM
2002-03	74	17	22	39	-27	78
2003-04	80	41	16	57	-35	87
2005-06	54	31	23	54	5	51
2006-07	75	27	30	57	-8	73
2007-08	80	38	31	69	2	95
2008-09	78	40	39	79	11	52
2009-10	76	33	34	67	-2	58
2010-11	75	32	34	66	2	34
2011-12	82	30	29	59	-19	40
Total	674	289	258	547	-71	568



RILEY NASH, C

Signed as a fre	ee agent on Jul	ly 1, 2018.				
Year	GP	G	Α	PTS	+/-	PIM
2018-19	78	3	9	12	-8	19
Total	78	3	9	12	-8	19

ANDREJ NEDOROST, C

Selected 286th overall in the 2000 Draft.

Year	GP	G	Α	PTS	+/-	PIM
2001-02	7	0	2	2	-3	2
2002-03	12	0	1	1	-6	4
2003-04	9	2	0	2	0	6
Total	28	2	3	5	-9	12

CHRIS NIELSEN, RW

Acquired from the NY Islanders for fourth and ninth round picks in the 2000 Draft on May 11, 2000. Traded to Atlanta with the rights of D Petteri Nummelin for RW Tomi Kallio and D Pauli Levokari on Dec. 2, 2002.

Year	GP	G	Α	PTS	+/-	PIM
2000-01	29	4	5	9	4	4
2001-02	23	2	3	5	-3	4
Total	52	6	8	14	1	8

NIKITA NIKITIN, D

Acquired from St. Louis for D Kris Russell on Nov. 11, 2011. Traded to Edmonton for a fifth round pick in the 2014 Draft on June 25, 2014.

Year	GP	G	Α	PTS	+/-	PIM
2011-12	54	7	25	32	-5	14
2012-13	38	3	6	9	2	17
2013-14	66	2	13	15	9	20
Total	158	12	44	56	6	51

FREDRIK NORRENA, G

Acquired from	Tampa Bay wi	th LW Fred	rik Modin f	or G Marc D	enis on Jur	ne 20, 2006.
Year	GP	G	Α	PTS	+/-	PIM
2006-07	55	0	0	0		6
2007-08	37	0	1	1		0
2008-09	8	0	0	0		0
Total	100	0	1	1		6

FILIP NOVAK, D

Signed as a fre	e agent on Au	g. 8, 2006.				
Year	GP	G	Α	PTS	+/-	PIM
2006-07	6	0	0	0	1	2
Total	6	0	0	0	1	2

JIRI NOVOTNY, C

Signed as a fre	e agent on Jul	ıy 3, 2007.				
Year	GP	G	Α	PTS	+/-	PIM
2007-08	65	8	14	22	-10	24
2008-09	42	4	3	7	4	14
Total	107	12	17	29	-6	38

PETTERI NUMMELIN, D

Selected 133rd overall in the 2000 Draft. Traded to Atlanta with RW Chris Nielsen for RW Tomi Kallio and D Pauli Levokari on Dec. 2, 2002.

Year	GP	G	A	PTS	+/-	PIM
2000-01	61	4	12	16	-11	10
Total	61	4	12	16	-11	10

MARKUS NUTIVAARA, D Selected 189th overall in the 2015 Draft

selected 169th	i overali ili tile	ZUIS DIAIL				
Year	GP	G	Α	PTS	+/-	PIM
2016-17	66	2	5	7	7	6
2017-18	61	7	16	23	13	14
2018-19	80	5	16	21	3	6
Total	207	14	37	51	23	26

LYLE ODELEIN, D

Selected in the Expansion Draft on June 23, 2000. Signed on June 29, 2000. Traded to Chicago for D Jaroslav Spacek and a second round pick in the 2003 Draft on Mar. 19, 2002.

Year	GP	G	Α	PTS	+/-	PIM
2000-01	81	3	14	17	-16	118
2001-02	65	2	14	16	-28	89
Total	146	5	28	33	-44	207

ALL-TIME CBJ REGISTER §



KRZYSZTOF OLIWA, LW

Acquired from New Jersey for third round pick in the 2001 Draft and future considerations on June 12, 2000. Traded to Pittsburgh for third round pick in the 2001 Draft on Jan. 14, 2001.

Year	GP	G	Α	PTS	+/-	PIM
2000-01	10	0	2	2	1	34
Total	10	0	2	2	1	34

NATHAN PAETSCH, D

Acquired from Buffalo with a second round pick in 2010 Draft for LW Raffi Torres on Mar. 3, 2010.

Year	GP	G	Α	PTS	+/-	PIM
2009-10	10	0	0	0	-5	6
Total	10	0	0	0	-5	6

SAMUEL PAHLSSON, C

Signed as a free agent on July 1, 2009. Traded to Vancouver for D Taylor Ellington and two fourth round picks in the 2012 Draft on Feb. 27, 2012.

Year	GP	G	Α	PTS	+/-	PIM
2009-10	79	3	13	16	-9	32
2010-11	82	7	13	20	-13	30
2011-12	61	2	9	11	-6	22
Total	222	12	35	47	-28	84

MICHAEL PALIOTTA, D

Acquired from Chicago with LW Brandon Saad and C Alex Broadhurst for C Artem Anisimov, C Marko Dano, LW Corey Tropp, LW Jeremy Morin and a fourth round pick in the 2016 NHL Draft on June 30, 2015.

Year	GP	G	Α	PTS	+/-	PIM
2015-16	1	0	0	0	0	4
Total	1	0	0	0	0	4

ARTEMI PANARIN, LW

Acquired from Chicago with C Tyler Motte and NY Islanders' sixth round pick in 2017 Draft for RW Brandon Saad, G Anton Forsberg and Columbus' fifth round pick in the 2018 Draft on June 23, 2017.

Year	GP	G	Α	PTS	+/-	PIM
2017-18	81	27	55	82	23	26
2018-19	79	28	59	87	14	23
Total	160	55	114	169	37	49

MIKE PANDOLFO, LW

Rights acquired from Buffalo along with the 30th overall pick in the 2002 Draft for the 20th overall pick in the 2002 Draft on June 22, 2002. Signed on July 8, 2002.

Zotii overali j	JICK III LITE 2002	Diant on st	1116 22, 200	z. signed on	1 July 0, 20	JUZ.
Year	GP	G	Α	PTS	+/-	PIM2003-
04	3	0	0	0	-2	0
Total	3	0	0	0	-2	0

MICHAEL PECA, C

Signed as a free agent on Aug. 23, 2007.

Year	GP	G	Α	PTS	+/-	PIM
2007-08	65	8	26	34	-1	64
2008-09	71	4	18	22	-6	58
Total	136	12	44	56	-7	122

ALEXANDRE PICARD, LW

Selected eighth overall in the 2004 Draft. Traded to Phoenix for C Chad Kolarik on Mar. 3. 2010.

Mar. 3, 2010.						
Year	GP	G	Α	PTS	+/-	PIM
2005-06	17	0	0	0	-2	14
2006-07	23	0	1	1	-3	6
2007-08	3	0	0	0	0	2
2008-09	15	0	1	1	-1	26
2009-10	9	0	0	0	-3	10
Total	67	0	2	2	-9	58

ADAM PINEAULT, RW

Selected 46th overall in the 2004 Draft. Traded to Chicago for RW Michael Blunden on Jan. 10, 2009.

Year	GP	G	Α	PTS	+/-	PIM
2007-08	3	0	0	0	-2	0
Total	3	0	0	0	-2	0

LASSE PIR JETA, I W

Selected 133rd overall in the 2002 Draft. Traded to Pittsburgh for C Brian Holzinger on Mar. 9, 2004.

Year	GP	G	Α	PTS	+/-	PIM
2002-03	51	11	10	21	-4	12
2003-04	57	2	8	10	-6	20
Total	108	13	18	31	-10	32

GEOFF PLATT, C

Signed as a free agent on Nov. 25, 2005. Traded to Anaheim for D Clay Wilson and D Aaron Rome on Nov. 15, 2007.

, ia. 611 116111 6 611 11611 15/ 20071							
Year	GP	G	Α	PTS	+/-	PIM	
2005-06	15	0	5	5	-4	16	
2006-07	26	4	5	9	1	10	
Total	41	4	10	14	-3	26	

TOMAS POPPERLE, G

Selected 131st	overall in the	2005 Draft.				
Year	GP	G	Α	PTS	+/-	PIM
2006-07	2	0	0	0		0
Total	2	0	0	0		0

SEAN PRONGER, C

Claimed off waivers from the NY Islanders on May 18, 2001. Traded to Vancouver for D Zenith Komarniski on Oct. 30, 2003.

Year	GP	G	Α	PTS	+/-	PIM
2001-02	26	3	1	4	-4	4
2002-03	78	7	6	13	-26	72
Total	104	10	7	17	-30	76

VINNY PROSPAL, LW

Signed as a free agent on July 23, 2011.

Year	GP	G	Α	PTS	+/-	PIM
2011-12	82	16	39	55	-11	36
2012-13	38	12	18	30	3	32
Total	130	28	57	85	-8	68



DALTON PROUT, D

Selected 154th overall in the 2010 Draft. Traded to New Jersey for D Kyle Quincey on Mar. 1, 2017.

IVIGI. 1, 2017.						
Year	GP	G	Α	PTS	+/-	PIM
2011-12	5	0	0	0	1	0
2012-13	28	1	6	7	15	25
2013-14	49	2	4	6	-7	37
2014-15	63	0	8	8	-14	85
2015-16	64	3	6	9	-6	102
2016-17	15	0	3	3	4	14
Total	224	6	27	33	-7	263

MARTIN PRUSEK, G

Total

Signed as a fre	e agent on Au	g. 4, 2005.				
Year	GP	G	Α	PTS	+/-	PIN
2005-06	9	0	0	0		0

ALL-TIME CBJ REGISTER

JAMIF PUSHOR, D

Selected in the Expansion Draft on June 23, 2000. Traded to Pittsburgh for a fourth round pick in the 2003 Draft on Mar. 15, 2002. Signed as a free agent on Dec. 10, 2003. Traded to the NY Rangers for an eighth round pick in the 2004 Draft on Jan. 23, 2004. Signed as a free agent on Oct. 5, 2005.

Year	GP	G	Α	PTS	+/-	PIM
2000-01	75	3	10	13	7	94
2001-02	61	0	6	6	-10	54
2003-04	7	0	0	0	-2	2
2005-06	4	1	2	3	1	0
Total	147	4	18	22	-4	150

KYLE QUINCEY, D

Acquired from	New Jersey fo	r D Dalton	Prout on N	1ar. 1, 2017.		
Year	GP	G	Α	PTS	+/-	PIM
2016-17	20	2	1	3	0	12
Total	20	2	1	3	0	12

DERON QUINT, D

Acquired from	New Jersey to	or past cons	iderations	on June 23,	2000.	
Year	GP	G	Α	PTS	+/-	PIM
2000-01	57	7	16	23	-19	16
2001-02	75	7	18	25	-34	26
Total	132	14	34	48	-53	42

JOHN RAMAGE, D

Signed as a free	e agent on Jul	ly 3, 2015.				
Year	GP	G	Α	PTS	+/-	PIM
2015-16	1	0	0	0	-2	0
Total	1	0	0	0	-2	0

JEREMY REICH, LW

Signed as a fre	e agent on Ma	y 17, 2000.				
Year	GP	G	Α	PTS	+/-	PIM
2003-04	9	0	1	1	-3	20
Total	9	0	1	1	-3	20

LUKE RICHARDSON, D

Signed as a free agent on July 4, 2002. Traded to Toronto for a conditional pick on March 8, 2006.

Year	GP	G	Α	PTS	+/-	PIM
2002-03	82	0	13	13	-16	73
2003-04	64	1	5	6	-11	48
2005-06	44	1	6	7	-18	30
Total	190	2	24	26	-45	151



CRAIG RIVET, D

Claimed off waivers from Buffalo on Feb. 26, 2011. Year GP G Α **PTS** +/-PIM 2010-11 14 0 -7 1 23 1 -7 **Total** 14 0 23

ERIC ROBINSON, LW

Signed an entry level contract as a free agent on March 26, 2018.

Year	GP	G	Α	PTS	+/-	PIM
2017-18	1	0	0	0	1	0
2018-19	13	0	0	0	-4	0
Total	14	0	0	0	-3	0

TODD ROHLOFF, D

Signed as a free agent on Sept. 5, 2003. Claimed off waivers by Washington on Jan. 9, 2004.

Year	GP	G	Α	PTS	+/-	PIM
2003-04	24	0	2	2	-12	8
Total	24	0	2	2	-12	8

AARON ROME, D

Acquired with	D Clay Wilson	from Anah	eim for C C	eoff Platt or	า Nov. 15, 2	007.
Year	GP	G	Α	PTS	+/-	PIM
2007-08	17	1	1	2	-4	33
2008-09	8	0	1	1	1	0
Total	25	1	2	3	-3	33

MATHIEU ROY, D

Signed as a fre	e agent on Jul	y 14, 2009.				
Year	GP	G	Α	PTS	+/-	PIM
2009-10	31	0	10	10	-2	17
Total	31	0	10	10	-2	17

MICHAEL RUPP, C

Acquired from Phoenix with LW Jason Chimera and D Cale Hulse for LW Geoff Sanderson and RW Tim Jackman on Oct. 8, 2005.

Year	GP	G	Α	PTS	+/-	PIM
2005-06	39	4	2	6	-3	58
Total	39	4	2	6	-3	58

KRIS RUSSELL, D

Selected 67th overall in the 2005 Draft. Traded to St. Louis for D Nikita Nikitin on Nov. 11, 2012.

11,2012.						
Year	GP	G	Α	PTS	+/-	PIM
2007-08	67	2	8	10	-12	14
2008-09	66	2	19	21	-10	28
2009-10	70	7	15	22	3	32
2010-11	73	5	18	23	-9	37
2011-12	12	2	1	3	-1	13
Total	288	18	61	79	-29	124

RYAN RUSSELL, LW

Acquired from Montreal for RW Mike Blunden on July 7, 2011.

Year	GP	G	Α	PTS	+/-	PIM
2011-12	41	2	0	2	-7	2
Total	41	2	0	2	-7	2

KERBY RYCHEL, LW

Selected 19th overall in the 2013 Draft. Traded to Toronto for D Scott Harrington on June 25, 2016.

Year	GP	G	Α	PTS	+/-	PIM
2014-15	5	0	3	3	3	2
2015-16	32	2	7	9	5	15
Total	37	2	10	12	8	17

BRANDON SAAD, LW

Acquired from Chicago with D Michael Paliotta and C Alex Broadhurst for C Artem Anisimov, C Marko Dano, LW Corey Tropp, LW Jeremy Morin and a fourth round pick in the 2016 Draft on June 30, 2015. Traded to Chicago with G Anton Forsberg and a fifth round selection in the 2018 NHL Draft for LW Artemi Panarin, LW Tyler Motte and a sixth round pick in the 2017Draft on June 23, 2017.

Year	GP	G	Α	PTS	+/-	PIM
2015-16	78	31	22	53	1	14
2016-17	82	24	29	53	23	8
Total	160	55	51	106	24	22

GEOFF SANDERSON, LW

Selected in the Expansion Draft on June 23, 2000. Traded to Vancouver for a third round pick in the 2004 Draft on Mar. 9, 2004. Claimed off waivers from Vancouver on June 28, 2004. Traded to Phoenix with RW Tim Jackman for LW Jason Chimera, C Michael Rupp and D Cale Hulse on Oct. 8, 2005.

Year	GP	G	Α	PTS	+/-	PIM
2000-01	68	30	26	56	4	46
2001-02	42	11	5	16	-15	12
2002-03	82	34	33	67	-4	34
2003-04	67	13	16	29	-9	34
2005-06	2	0	0	0	-1	0
Total	261	88	80	168	-25	126

CURTIS SANFORE Signed as a free ag	•	ly 1, 2011.				
Year	GP	G	Α	PTS	+/-	PIM
2011-12	36	0	0	0		0
Total	36	0	0	0	•••	0
PETER SARNO, C						
Signed as a free ag	gent on Au	ıg. 22, 2005.				
Year	GP	G	Α	PTS	+/-	PIM
2005-06	1	0	0	0	0	0
Total	1	0	0	0	0	0
DAVID SAVARD, [
Selected 94th ove	rall in the	2009 Draft.				
Year	GP	G	Α	PTS	+/-	PIM
2011-12	31	2	8	10	0	16
2012-13	4	0	0	0	-3	0

5

4

6

4

8

40

JORDAN SCHROEDER, LW

70

82

65

74

81

82

Acquired from Minnesota for C Dante Salituro on June 23, 2017. Traded to Chicago in exchange for G J.F. Berube on June 27, 2018.

10

25

21

17

12

16

109

15

36

25

23

16

24

149

+2

0

-7

33

2

19

46

Year	GP	G	Α	PTS	+/-	PIM
2017-18	21	1	1	2	-4	4
Total	21	1	1	2	-4	4

NICK SCHULTZ, D

2013-14

2014-15

2015-16

2016-17

2017-18

2018-19

Total

Acquired from Edmonton in exchange for a fifth round pick in the 2014 NHL Draft on Mar 5 2014

111a1. 3, 201 1.						
Year	GP	G	Α	PTS	+/-	PIM
2013-14	9	0	1	1	-2	4
Total	9	0	1	1	-2	4

DARREL SCOVILLE, D

Signed as a free agent on July 10, 2001. Year GP G **PTS** PIM 2002-03 2 0 0 0 0 4 6 2003-04 8 0 -4 1 1 Total 10 0 10

LUKAS SEDLAK, C Salacted 158th overall in the 2011 Draft

Selected 136th	Overall III tile	ZUII DIAIL	•			
Year	GP	G	Α	PTS	+/-	PIM
2016-17	62	7	6	13	10	25
2017-18	53	4	4	8	-3	21
2018-19	47	4	2	6	-5	10
Total	162	15	12	27	2	56

ALEXANDER SELIVANOV, RW

signed as a free agent on Nov. 27, 2000.						
Year	GP	G	Α	PTS	+/-	PIM
2000-01	59	8	11	19	-11	38
Total	59	8	11	19	-11	38

SEAN SELMSER, LW

Signed as a free agent on Aug. 3, 2000.						
Year	GP	G	Α	PTS	+/-	PIM
2000-01	1	0	0	0	0	5
Total	1	0	0	0	0	5

TOM SESTITO, LW

Selected 85th overall in the 2006 Draft. Traded to Philadelphia for RW Greg Moore and C Michael Chaput on Feb. 28, 2011.

Year	GP	G	Α	PTS	+/-	PIM
2007-08	1	0	0	0	0	17
2009-10	3	0	0	0	0	7
2010-11	9	2	2	4	-4	40
Total	13	2	2	4	-4	64

CAM SEVERSON, LW

Acquired from Calgary for D Cale Hulse on Feb. 28, 2006.							
Year	GP	G	Α	PTS	+/-	PIM	
2005-06	4	0	0	0	0	5	
Total	4	0	0	0	0	5	

JODY SHELLEY, LW

28

71

45

44

32

36

272

Signed as a free agent on Jan. 31, 2001. Traded to San Jose for a sixth round pick in the 2009 Draft on Jan. 29, 2008.

Year	GP	G	Α	PTS	+/-	PIM
2000-01	1	0	0	0	0	10
2001-02	52	3	3	6	1	206
2002-03	68	1	4	5	-5	249
2003-04	76	3	3	6	-10	228
2005-06	80	3	7	10	-4	163
2006-07	72	1	1	2	-6	125
2007-08	31	0	0	0	-2	44
Total	380	11	18	29	-26	1,025



KOLE SHERWOOD, RW

Signed as a fre	e agent on Jui	y 7, 2015.				
Year	GP	G	Α	PTS	+/-	PIM
2018-19	2	0	0	0	0	0
Total	2	0	0	0	0	0

MIKE SILLINGER, C

Signed as a free agent on July 7, 2001. Traded to Dallas with a second round draft pick in the 2004 Draft for D Darryl Sydor on July 22, 2003.

200 . 2							
Year	GP	G	Α	PTS	+/-	PIM	
2001-02	80	20	23	43	-35	54	
2002-03	75	18	25	43	-21	52	
Total	155	38	48	86	-56	106	

BEN SIMON, C

Signed as a fre	e agent on Au	g. 11, 2005.				
Year	GP	G	Α	PTS	+/-	PIM
2005-06	13	0	0	0	-4	4
Total	13	0	0	0	-4	4

JACK SKILLE, RW

Signed as a free agent on July 7, 2013. Claimed off waivers from NY Islanders on Oct. 5, 2014.

Year	GP	G	Α	PTS	+/-	PIM
2013-14	16	4	0	4	2	6
2014-15	45	6	2	8	-18	16
Total	61	10	2	12	-16	22

BLAKE SLOAN, RW

 $Claimed \ of f \ waivers \ from \ Dallas \ on \ Mar. \ 13, 2001. \ Traded \ to \ Calgary \ for \ D \ Jamie \ Allison$ on Mar. 19, 2002.

Year	GP	G	Α	PTS	+/-	PIM
2000-01	14	1	0	1	-2	13
2001-02	60	2	7	9	-18	46
Total	74	3	7	10	-20	59

JAROSLAV SPACEK, D

Acquired from Chicago with a second round pick in the 2003 Draft for D Lyle Odelein on Mar. 19, 2002.

Year	GP	G	Α	PTS	+/-	PIM
2001-02	14	2	3	5	-9	24
2002-03	81	9	36	45	-23	70
2003-04	58	5	17	22	-13	45
Total	153	16	56	72	-45	139

MAADTIN	SPANHFI	1 14/

Signed as a free	e agent on Ma	ay 30, 2000.				
Year	GP	G	Α	PTS	+/-	PIM
2000-01	6	1	0	1	-1	2
2001-02	4	1	0	1	-2	2
Total	10	2	0	2	-3	4

KEVIN STENLUND, C

Colocted E0th averall in the 2015 Draft

selected soth	overall in the 2	zuis Diait.				
Year	GP	G	Α	PTS	+/-	PIM
2018-19	4	0	0	0	0	4
Total	4	0	0	0	0	4

ANTON STRALMAN, D

Acquired from	Calgary for a t	third round	d pick in the	2010 Draft	on Sept. 28	3, 2009.
Year	GP	G	Α	PTS	+/-	PIM
2009-10	73	6	28	34	-17	37
2010-11	51	1	17	18	-11	22
Total	124	7	45	52	-28	59

FREDERIC ST-DENIS, D

Year	GP	iy 7, 2013.	Δ	PTS	+/-	PIM
2014-15	4	0	1	1	-1	0
Total	4	0	1	1	-1	0

RADOSLAV SUCHY, D

Acquired from Phoenix with a sixth round pick in the 2005 Draft for a fourth round pick in the 2005 Draft.

pick in the 2003 Brand							
Year	GP	G	Α	PTS	+/-	PIM	
2005-06	79	1	7	8	-8	30	
Total	79	1	7	8	-8	30	

ALEXANDER SVITOV, C

Acquired from Tampa Bay along with a third round pick in the 2004 Draft for D Darryl Sydor and a fourth round pick in the 2004 Draft on Jan. 27, 2004.

Year	GP	G	Α	PTS	+/-	PIM
2003-04	29	2	6	8	-8	16
2006-07	76	7	11	18	-10	145
Total	105	9	17	26	-18	161

DARRYL SYDOR, D

Acquired from Dallas for Mike Sillinger and a second round pick in the 2004 Draft on July 22, 2003. Traded to Tampa Bay along with a fourth round pick in the 2004 Draft for C Alexander Svitov and a third round pick in the 2004 Draft on Jan. 27, 2004.

Year	GP	G	Α	PTS	+/-	PIM
2003-04	49	2	13	15	-19	26
Total	49	2	13	15	-19	26

DICK TARNSTROM, D

Acquired from Edmonton for LW Curtis Glencross on Feb. 1, 2008.

Year	GP	G	Α	PTS	+/-	PIM
2007-08	19	2	7	9	-5	12
Total	9	2	7	9	-5	12

ALEXANDRE TEXIER, C

Selected 45th overall in the 2018 Draft.

Year	GP	G	Α	PTS	+/-	PIM
2018-19	2	1	0	1	3	0
Total	2	1	0	1	3	0

MATTIAS TIMANDER, D

Selected in the Expansion Draft on June 23, 2000. Traded to NY Islanders for a fourth round pick in 2002 Draft on June 22, 2002.

Year	GP	G	Α	PTS	+/-	PIM
2000-01	76	2	9	11	-8	24
2001-02	78	4	7	11	-33	44
Total	154	6	16	22	-41	68

OLE-KRISTIAN TOLLEFSEN, D

selected ostri	overall in the 2	2002 Diait.				
Year	GP	G	Α	PTS	+/-	PIM
2005-06	5	0	0	0	-2	2
2006-07	70	2	3	5	2	123
2007-08	51	2	2	4	-3	111
2008-09	19	0	1	1	-4	37
Total	145	4	6	10	-7	273

RAFFI TORRES, I W

Acquired from Edmonton for C Gilbert Brule on July 1, 2008. Traded to Buffalo for D Nathan Paetsch and a second round pick in the 2010 Draft on Mar. 3, 2010.

Year	GP	G	Α	PTS	+/-	PIM
2008-09	51	12	8	20	-4	23
2009-10	60	19	12	31	-8	32
Total	111	31	20	51	-12	55

COREY TROPP, RW

Claimed off waivers from Buffalo on Nov. 28, 2013. Traded to Chicago with C Artem Anisimov, C Marko Dano, LW Jeremy Morin and a fourth round pick in the 2016 Draft for LW Brandon Saad, D Michael Paliotta and C Alex Broadhurst on June 30, 2015.

Year	GP	G	Α	PTS	+/-	PIM
2013-14	44	2	8	10	11	37
2014-15	61	1	7	8	-14	76
Total	105	3	15	18	-3	113

RON TUGNUTT, G

Signed as a free agent on July 4, 2000. Traded to Dallas with a second round pick in the 2002 Draft for a first round pick in the 2002 Draft on June 17, 2002.

Year	GP	G	Α	PTS	+/-	PIM
2000-01	53	0	1	1		2
2001-02	44	0	1	1		0
Total	97	0	2	2	•••	2

T.J. TYNAN, C

Selected 66th overall in the 2011 NHL Draft.

Year	GP	G	Α	PTS	+/-	PIM
2016-17	3	0	0	0	-1	0
Total	3	0	0	0	-1	0

DANA TYRELL, C

Acquired from Tampa Bay with D Matt Taormina for LW Jonathan Marchessault and LW Dalton Smith on Mar. 3, 2014.

Duiton Similar	711 Mai. 3, 2017	•				
Year	GP	G	Α	PTS	+/-	PIM
2014-15	3	0	0	0	-1	0
Total	2	0	0	0	_1	0

FEDOR TYUTIN, D

Acquired with D Christian Backman from the NY Rangers for RW Nikolai Zherdev and RW Dan Fritsche on July 2, 2008, Bought out on June 29, 2016.

Title Dail I lites Ci	inc on sary 2, 2	Joo. Doag.	it out on bu	10 27, 2010.		
Year	GP	G	Α	PTS	+/-	PIM
2008-09	82	9	25	34	1	81
2009-10	80	6	26	32	-7	49
2010-11	80	7	20	27	-12	32
2011-12	66	5	21	26	-21	49
2012-13	48	4	18	22	9	28
2013-14	69	4	22	26	6	44
2014-15	67	3	12	15	8	40
2015-16	61	1	2	3	-6	28
Total	553	39	146	185	-22	351



R.J. UMBERGER, C

Acquired with a fourth round pick in the 2008 Draft from Philadelphia for a first round pick and a third round pick in the 2008 Draft on June 20, 2008. Traded with a fourth round pick in the 2015 Draft to Philadelphia for LW Scott Hartnell on June 23, 2014.

Year	GP	G	Α	PTS	+/-	PIM
2008-09	82	26	20	46	-10	53
2009-10	82	23	32	55	-16	40
2010-11	82	25	32	57	3	38
2011-12	77	20	20	40	-10	27
2012-13	48	8	10	18	3	16
2013-14	74	18	16	34	-3	26
Total	445	120	130	250	-33	200



SCOTTIE UPSHALL, RW

Acquired with D Sami Lepisto from Phoenix for D Rostislav Klesla and C Dane Byers on Feb. 28, 2011

Year	GP	G	Α	PTS	+/-	PIM
2010-11	21	6	1	7	-12	10
Total	21	6	1	7	-12	10

DARREN VAN IMPE, D

Signed as a fre	e agent on Jai	1. 20, 2003.				
Year	GP	G	Α	PTS	+/-	PIM
2002-03	14	1	1	2	-6	10
Total	14	1	1	2	-6	10

THOMAS VANEK, LW

Acquired from	Vancouver for	LW Jussi J	okinen and	l C Tyler Mot	te on Feb. I	26, 2018.
Year	GP	G	Α	PTS	+/-	PIM
2017-18	19	7	8	15	9	8
Total	19	7	8	15	9	8

ANTOINE VERMETTE, C

Acquired from Ottawa for G Pascal Leclaire and a second round pick in the 2009 Draft on Mar. 4, 2009. Traded to Phoenix for G Curtis McElhinney, a second round pick in 2012 and a conditional fifth round pick in 2013 on Feb. 22, 2012.

Year	GP	Ġ	Α	PTS	+/-	PIM
2008-09	17	7	6	13	5	8
2009-10	82	27	38	65	2	32
2010-11	82	19	28	47	0	60
2011-12	60	8	19	27	-17	12
Total	241	61	91	152	-10	112

JAKUB VORACEK, RW

Selected seventh overall in the 2006 Draft. Traded to Philadelphia with a first round pick and a third round pick in the 2011 Draft for C Jeff Carter on June 22, 2007.

Year	GP	G	Α	PTS	+/-	PIM
2008-09	80	9	29	38	11	44
2009-10	81	16	34	50	-7	26
2010-11	80	14	32	46	-3	26
Total	241	39	95	134	1	96

DAVID VYBORNY, RW

Signed as a free agent on June 8, 2000.

signed as a nec	agent on sa	110 0, 2000.				
Year	GP	G	Α	PTS	+/-	PIM
2000-01	79	13	19	32	-9	22
2001-02	75	13	18	31	-14	6
2002-03	79	20	26	46	12	16
2003-04	82	22	31	53	-26	40
2005-06	80	22	43	65	-9	50
2006-07	82	16	48	64	6	60
2007-08	66	7	19	26	-8	34
Total	543	113	204	317	-48	228



DERRICK WALSER, D

Signed as a free agent on Sept. 17, 2001. Traded to Carolina with a fourth round pick in the 2006 Draft for a fourth round pick in the 2005 Draft on July 30, 2005. Acquired from Carolina for D Mark Flood on Nov. 29, 2006.

Year	GP	G	Α	PTS	+/-	PIM
2001-02	2	1	0	1	-2	0
2002-03	53	4	13	17	-9	34
2003-04	27	1	8	9	-6	22
2006-07	9	2	0	2	-1	0
Total	91	8	21	29	-18	56

ALEXANDER WENNBERG, C

Selected 14th o	verall in the 2	2013 Draft.				
Year	GP	G	Α	PTS	+/-	PIM
2014-15	68	4	16	20	-19	22
2015-16	69	8	32	40	-1	2
2016-17	80	13	46	59	9	21
2017-18	66	8	27	35	22	12
2018-19	75	2	23	25	-1	12
Total	358	35	144	179	10	69

ZACH WERENSKI, D

Z/CII W LILLIA	J111, D					
Selected eightl	h overall in th	e 2015 Draf	t.			
Year	GP	G	Α	PTS	+/-	PIM
2016-17	78	11	36	47	17	14
2017-18	77	16	21	37	8	16
2018-19	82	11	33	44	-12	18
Total	237	38	90	128	13	48

DUVIE WESTCOTT, D

agent on Ma	ay 10, 2001.				
GP	G	Α	PTS	+/-	PIM
4	0	0	0	-2	2
39	0	7	7	-3	77
34	0	7	7	-15	39
78	6	22	28	1	133
23	4	6	10	-13	18
23	1	3	4	-10	30
201	11	45	56	-42	299
	GP 4 39 34 78 23 23	GP G 4 0 39 0 34 0 78 6 23 4 23 1	4 0 0 0 39 0 7 34 0 7 78 6 22 23 4 6 23 1 3	GP G A PTS 4 0 0 0 39 0 7 7 34 0 7 7 78 6 22 28 23 4 6 10 23 1 3 4	GP G A PTS +/- 4 0 0 0 -2 39 0 7 7 -3 34 0 7 7 -15 78 6 22 28 1 23 4 6 10 -13 23 1 3 4 -10

RAY WHITNEY, LW

Acquired from Florida with future considerations for C Kevyn Adams and a fourth round nick in the 2001 Draft on Mar 13, 2001

Tourid pick in t	ne zoor Drait	Offivial. 13,	, 2001.			
Year	GP	G	Α	PTS	+/-	PIM
2000-01	3	0	3	3	-1	2
2001-02	67	21	40	61	-22	12
2002-03	81	24	52	76	-26	22
Total	151	45	95	140	-49	36

JASON WILLIAMS, C

Acquired from Atlanta for D Clay Wilson and a sixth round pick in the 2009 Draft on Jan. 14, 2009.

Year	GP	G	Δ	PTS	+/-	PIM
2008-09	39	12	17	29	5	16
Total	39	12	17	29	5	16

CLAY WILSON, D

Acquired with D Aaron Rome from Anaheim for C Geoff Platt on Nov. 15, 2007. Traded to Atlanta with a sixth round pick in the 2009 Draft in exchange for C Jason Williams on Jan. 14, 2009.

Year	GP	G	Α	PTS	+/-	PIM
2007-08	7	1	1	2	3	2
2008-09	5	0	1	1	-2	0
Total	12	1	2	3	1	2

KYLE WILSON, C

Signed as a free agent on July 2, 2010. Year GP G **PTS** PIM 2010-11 32 4 7 11 -3 12 Total 32 11 12

JAMES WISNIEWSKI, D

Rights acquired from Montreal for a fifth round pick in the 2012 Draft on June 29, 2011. Signed on July 1, 2011. Traded to Anaheim with a third round pick in the 2015 Draft for LW Rene Bourque, C William Karlsson and a second round pick in the 2015 Draft on Mar. 2, 2015.

Year	GP	G	Α	PTS	+/-	PIM
2011-12	48	6	21	27	-13	37
2012-13	30	5	9	14	-1	15
2013-14	75	7	44	51	0	61
2014-15	56	8	21	29	-10	34
Total	209	26	95	121	-24	147

TYLER WRIGHT, C

Selected in the Expansion Draft on June 23, 2000. Traded to Anaheim with D Francois Beauchemin for C Sergei Fedorov and a fifth round pick in the 2006 Draft on Nov. 15, 2005.

Year	GP	G	Α	PTS	+/-	PIM
2000-01	76	16	16	32	-9	140
2001-02	77	13	11	24	-40	100
2002-03	70	19	11	30	-25	113
2003-04	68	9	9	18	-19	63
2005-06	18	0	4	4	-3	20
Total	309	57	51	108	-96	436

ALLEN YORK, G

Selected 158tr	i overali in the	2007 Draft				
Year	GP	G	Α	PTS	+/-	PIM
2011-12	11	0	0	0		0
Total	11	0	0	0	•••	0

MIKE YORK, C

Signed as a fre	e agent on Jul	y 25, 2008.				
Year	GP	G	Α	PTS	+/-	PIM
2008-09	1	0	0	0	0	0
Total	1	0	0	0	0	0

NIKOLAI ZHERDEV, RW

Selected fourth overall in the 2003 Draft. Traded to the NY Rangers with RW Dan Fritsche for D Fedor Tyutin and D Christian Backman on July 2, 2008.

Year	GP	G	Α	PTS	+/-	PIM
2003-04	57	13	21	34	-11	54
2005-06	73	27	27	54	-13	50
2006-07	71	10	22	32	-19	26
2007-08	82	26	35	61	-9	34
Total	283	76	105	181	-52	164

GOALTENDERS

SERGEI BOBROVSKY

Acquired from Philadelphia in exchange for second and fourth round picks in the 2012 Draft and a fourth round pick in the 2013 Draft on June 22, 2012.

Year	GP	MIN	W	L	OT	SO	GA	SV	GAA	SV%
2012-13	38	2,219	21	11	6	4	74	1,010	2.00	.932
2013-14	58	3,299	32	20	5	5	131	1,568	2.38	.923
2014-15	51	2,994	30	17	3	2	134	1,498	2.68	.918
2015-16	37	2,116	15	19	1	1	97	952	2.75	.907
2016-17	63	3,708	41	17	5	7	127	1,727	2.06	.931
2017-18	65	3,912	37	22	6	5	158	1,835	2.42	.921
2018-19	62	4,557	37	24	1	9	153	1,603	2.58	.913
Total	374	21,804	213	130	27	33	874	10,193	2.40	.921

BRIAN BOUCHER

Claimed of	waivers	from Chi	cago c	n Fel	o. 27, 2	007.				
Year	GP	MIN	W	L	OT	SO	GA	SV	GAA	SV%
2006-07	3	142	1	1	0	0	9	58	3.79	.866
Total	3	142	1	1	0	0	9	58	3.79	.866

FRED BRATHWAITE

Signed as a	Signed as a free agent on June 2, 2003.										
Year	GP	MIN	W	L	OT	SO	GA	SV	GAA	SV%	
2003-04	21	1,050	4	11	1	0	59	515	3.37	.897	
Total	21	1,050	4	11	1	0	59	515	3.37	.897	

TY CONKLIN

Signed as a free agent on July 6, 2007. Traded to Buffalo for a fifth round pick in the 2007 Draft on Feb. 27.

2007 Drait	on reb.	27.								
Year	GP	MIN	W	L	OT	SO	GA	SV	GAA	SV%
2006-07	11	491	2	3	2	0	27	183	3.30	.871
Total	11	491	2	3	2	0	27	183	3.30	.871

MARC DENIS

Acquired from Colorado for a second round pick in the 2000 Draft on June 7, 2000. Traded to Tampa Bay for LW Fredrik Modin and G Fredrik Norrena on June 30, 2006.

Year	GP	MIN	W	L	ОТ	SO	GA	SV	GAA	SV%
2000-01	32	1,830	6	20	4	0	99	841	3.25	.895
2001-02	42	2,335	9	24	5	1	121	1,076	3.11	.899
2002-03	77	4,511	27	41	8	5	232	2,172	3.09	.903
2003-04	66	3,796	21	36	7	5	162	1,808	2.56	.918
2005-06	49	2,786	21	25	1	1	151	1,354	3.25	.900
Total	266	15,259	84	146	25	12	765	7,251	3.01	.904



WADE DUBIELEWICZ

Claimed off waivers from the NY Islanders on Jan. 17, 2009.

Year								SV	GAA	SV%
2008-09	3	169	1	2	0	0	10	67	3.56	.870
Total	3	169	1	2	0	0	10	67	3.56	.870

ANTON FORSBERG

Selected 188th overall in the 2011 Draft. Traded with LW Brandon Saad and a 2018 fifth round pick to Chicago for LW Artemi Panarin, LW Tyler Motte and a 2017 fifth round selection on June 23, 2017.

Year	GP	MIN	W	L	OT	SO	GA	SV	GAA	SV%
2014-15	5	256	0	4	0	0	20	129	4.69	.866
2015-16	4	178	1	3	0	0	9	88	3.03	.907
2016-17	1	59	0	1	0	0	4	23	4.07	.852
Total	10	492	1	8	0	0	33	240	4.02	.879

MATHIEU GARON

Signed as a free agent on July 1, 2009.

Year	GP	MIN	W	L	OT	SO	GA	SV	GAA	SV%
2009-10	35	1,771	12	9	6	2	83	775	2.81	.903
2010-11	36	1,938	10	14	6	3	88	799	2.72	.901
Total	71	3.709	22	23	12	5	171	1.574	2.77	.902

SHAWN HUNWICK

Signed as a free agent on Mar. 29, 2012.

Year					ОТ	SO	GA	SV	GAA	SV%
2011-12	1	3	0	0	0	0	0	0	0.00	.000
Total	1	3	0	0	0	0	0	0	0.00	.000

KEITH KINKAID, G

Acquired f	rom New	Jersey for	r a fifth	roun	d pick	in the	2022 NF	HL Draft	on Feb. 2	5, 2019.
Year	GP	MIN	W	L	OT	SO	GA	SV	GAA	SV%
2018-19	DNP									
Total	DNP									

JOONAS KORPISALO

Selected 62nd overall in the 2012 Draft.

Jeicetea o	LIIG OVCI	un mi tric 2	2012 0	iuit.						
Year	GP	MIN	W	L	OT	SO	GA	SV	GAA	SV%
2015-16	31	1,803	16	11	4	0	78	891	2.60	.919
2016-17	14	791	7	5	1	1	38	363	2.88	.905
2017-18	18	1,049	8	8	1	0	58	506	3.32	.897
2018-19	27	1,361	10	7	3	0	67	584	2.95	.897
Total	90	5.003	41	31	9	1	241	2.344	2.89	.907

JEAN-FRANCOIS LABBE

Acquired from the NY Rangers for D Bert Robertsson on Nov. 9, 2000.

Year	GP	MIN	W	L	OT	SO	GΑ	SV	GAA	SV%
2001-02	3	117	1	1	0	0	6	62	3.08	.912
2002-03	11	451	2	4	0	0	27	206	3.59	.884
Total	14	568	3	5	0	0	33	268	3.48	.890



DAN LaCOSTA

Selected 93rd overall in the 2004 Draft.											
Year	GP	MIN	w	L	OT	SO	GA	SV	GAA	SV%	
2007-08	1	13	0	0	0	0	0	5	0.00	1.000	
2008-09	3	156	2	0	0	1	4	76	1.54	.950	
Total	4	169	2	0	0	1	4	81	1.42	.953	

PASCAL LECLAIRE

Selected eighth overall in the 2001 Draft. Traded to Ottawa with a second round pick in the 2009 Draft for C Antoine Vermette on Mar. 4, 2009.

Year	GP	MIN	W	L	OT	SO	GA	SV	GAA	SV%
2003-04	2	119	0	2	0	0	7	62	3.52	.898
2005-06	33	1,804	11	15	3	0	97	987	3.23	.910
2006-07	24	1,315	6	15	2	1	65	564	2.97	.897
2007-08	54	2,986	24	17	6	9	112	1,267	2.25	.919
2008-09	12	674	4	6	1	0	43	281	3.83	.867
Total	125	6,898	45	55	12	10	324	3,161	2.82	.907

DAVID LENEVEU

Signed as a fr	ee agen	t on July 7	7, 2010.

Year	GP	MIN	W	L	OT	SO	GA	SV	GAA	SV%
2010-11	1	20	0	0	0	0	2	10	6.00	.833
Total	1	20	0	0	0	0	2	10	6.00	.833

STEVE MASON

Selected 69th overall in the 2006 Draft. Traded to Philadelphia for G Michael Leighton and a third round pick in the 2015 Draft on Apr. 3, 2013.

Year	GP	MIN	W	L	OT	SO	GA	SV	GAA	SV%
2008-09	61	3,664	33	20	7	10	140	1,518	2.29	.915
2009-10	58	3,201	20	26	9	5	163	1,490	3.05	.901
2010-11	54	3,027	24	21	7	3	153	1,388	3.03	.901
2011-12	46	2,534	16	26	3	1	143	1,212	3.39	.894
2012-13	13	712	3	6	1	0	35	311	2,95	.899
Total	232	13,137	96	99	26	27	634	5,919	2.90	.903



CURTIS McELHINNEY

Acquired from Phoenix along with two draft picks on Feb. 22, 2012 in exchange for C Antoine Vermette. Claimed off waivers by Toronto on Jan. 1, 2017.

Thirtonic Termetter claimed on traiters by foronto on sain 1, 2017.										
Year	GP	MIN	W	L	OT	SO	GA	SV	GAA	SV%
2013-14	28	1,423	10	11	1	2	64	639	2.70	.909
2014-15	32	1,710	12	14	2	0	82	867	2.88	.913
2015-16	18	835	2	7	3	0	46	371	3.31	.890
2016-17	7	836	2	1	2	0	15	183	2.39	.924
Total	85	4,345	26	33	8	2	207	2,060	2.86	.909

MIKE McKENNA

Signed a	is a free age	nt on Jul	y 5, 201	4.		
Year	GP	MIN	W	L	ОТ	S

Year	GP	MIN	W	L	OT	SO	GA	SV	GAA	SV%
2013-14	4	219	1	1	1	0	11	103	3.01	.903
Total	4	219	1	1	1	0	11	103	3.01	.903

FREDRIK NORRENA

Acquired fr	om Tam	pa Bay wi	th LW	Fredri	k Mod	din for	G Marc	Denis on	June 20	, 2006.
Year	GP	MIN	w	L	OT	SO	GA	SV	GAA	SV%
2006-07	55	2,952	24	23	3	3	137	1,283	2.78	.903
2007-08	37	1,960	10	19	6	2	89	767	2.73	.896
2008-09	8	323	1	3	2	0	17	116	3.16	.872
Total	100	5,235	35	45	11	5	243	2,166	2.79	.899

TOMAS POPPERLE

Selected	d 131st ove	rall in the	2005 D	raft.						
Year	GP	MIN	W	L	OT	SO	GA	SV	GAA	SV%
2006-07	2	44	0	0	0	0	1	13	1.35	.928
Total	2	44	0	0	0	0	1	13	1.35	.928

MARTIN PRUSEK

Signed as a	rree ag	ent on Au	g. 4, 2t	105.						
Year	GP	MIN	W	L	OT	SO	GA	SV	GAA	SV%
2005-06	9	373	3	3	0	0	20	145	3.21	.879
Total	9	373	3	3	0	0	20	145	3.21	.879

CLIPTIC CANEODD

CONTIDUR										
Signed as a	free ag	ent on Jul	y 1, 20	11.						
Year	GP	MIN	W	L	OT	SO	GA	SV	GAA	SV%
2011-12	36	1,983	10	18	4	1	86	885	2.60	.911
Total	36	1,983	10	18	4	1	86	885	2.60	.911

RON TUGNUTT

Signed as a free agent on July 4, 2000. Traded to Dallas with a second round pick in the 2002 Draft for a first round pick in the 2002 Draft on June 17, 2002.

Year	GP	MIN	W	L	OT	SO	GA	SV	GAA	SV%
2000-01	53	3,129	22	25	5	4	127	1,401	2.44	.917
2001-02	44	2,502	12	27	3	2	119	1,076	2.85	.900
Total	97	5,631	34	52	8	6	246	2,477	2.62	.910

ALLEN YORK

Selected 158th overall in the 2007 Draft.

Year	GP	MIN	w	L	ОТ	SO	GA	SV	GAA	SV%
2011-12	11	417	3	2	0	0	16	183	2.30	.919
Total	11	417	3	2	0	0	16	183	2.30	.919

PLAYERS WHO'VE PLAYED FOR THE **JACKETS ON MULTIPLE OCCASIONS**

ANID	EDC F	BILL		
AND	ERS E	:KIK	5501	N, D

ACQUIRED	YR(S) PLAYED	TOTALS
Signed Oct. 10, 2003	2003-04	7-20-27 in 66 GP
Signed July 1, 2006	2006-07	0-23-23 in 79 GP

AARON JOHNSON, D

ACQUIRED	YR(S) PLAYED	TOTALS
2001 NHL Draft	2003-07	7-19-26 in 116 GP
Signed July 5, 2011	2011-12	3-13-16 in 56 GP

MARK LETESTU, C

ACQUIRED	IN(3) FLAILD	IOIALS
Trade (PIT) Nov. 8, 2011	2011-15	43-55-98 in 233 GP
Trade (NSH) Feb. 25, 2018	2017-19	1-3-4 in 22 GP

JAMIE PUSHOR, D

ACQUIRED	YR(S) PLAYED	IOIALS
2000 Expansion Draft	2000-02	3-16-19 in 136 GP
Signed Dec. 10, 2003	2003-04	0-0-0 in 7 GP
Signed Oct. 1, 2005	2005-06	1-2-3 in 4 GP

GEOFF SANDERSON, LW

ACQUIRED	YR(S) PLAYED	TOTALS
2000 Expansion Draft	2000-04	88-80-168 in 259 GP
Waivers (VAN) June 28, 2004	4 2005-06	0-0-0 in 2 GP

DERRICK WALSER, D

ACQUIRED	YR(S) PLAYED	TOTALS
Signed Sept. 17, 2001	2001-04	6-21-27 in 82 GP
Trade (CAR) Nov. 29, 2006	2006-07	2-0-2 in 9 GP

ALL-TIME NUMERICAL REGISTER

J.F. Labbe, 2001-02 Tomas Popperle, 2006-07 Steve Mason, 2008-13

Anders Eriksson, 2003-04; 2006-07 Kris Russell, 2007-08 Nate Guenin, 2010-11 Andrew Bodnarchuk, 2015-16

3

Frantisek Kucera, 2000-01 Jaroslav Spacek, 2001-04 Marc Methot, 2008-12 Jordan Leopold, 2014-15 Seth Jones, 2015-

4

Lyle Odelein, 2000-02 Bryan Berard, 2005-07 Clay Wilson, 2007-09 Nathan Paetsch, 2009-10 Sami Lepisto, 2010-11 John Moore, 2011-13 Kevin Connauton, 2014-16 Scott Harrington, 2017-

5

Jamie Pushor, 2000-02; 2005-06 Darryl Sydor, 2003-04 Christian Backman, 2008-09 Aaron Johnson, 2011-12 Jack Skille, 2013-14

6

Jamie Heward, 2000-02 Jamie Pushor, 2003-04 Ron Hainsey, 2005-08 Anton Stralman, 2009-11 Nikita Nikitin, 2011-14 Adam Clendening, 2018-

7

Deron Quint, 2000-02 Scott Lachance, 2002-04 John Moore, 2010-11 Jeff Carter, 2011-12 Jack Johnson, 2011-18

Geoff Sanderson, 2000-06 Jan Hejda, 2007-10 Maksim Mayorov, 2011-12 Nathan Horton, 2013-15 Zach Werenski, 2016-

David Vyborny, 2000-08 Scottie Upshall, 2010-11 Colton Gillies, 2011-13 Jeremy Morin, 2014-15 Gregory Campbell, 2015-16 Artemi Panarin, 2017-19

10

Serge Aubin, 2000-02 Trevor Letowski, 2003-06 Duvie Westcott, 2006-08 Kris Russell, 2008-11 Mark Letestu, 2012-13 Marian Gaborik, 2013-14 Jack Skille, 2014-15 Alexander Wennberg, 2016-

11

Kevin Dineen, 2000-03 Curtis Glencross, 2007-08 Craig MacDonald, 2008-09 Chris Clark, 2009-11 Matt Calvert, 2010-18 Kevin Stenlund, 2018-

12

Ted Drury, 2000-01 Sean Pronger, 2001-02 Mathieu Darche, 2002-03 Jiri Novotny, 2007-09 Mike Blunden, 2009-11 Ryan Craig, 2013-15

13

Nikolai Zherdev, 2003-08 Cam Atkinson, 2011-

14

Ray Whitney, 2000-03 Greg Mauldin, 2003-04 Raffi Torres, 2008-10 Grant Clitsome, 2010-12 Blake Comeau, 2013-14 Jordan Schroeder, 2017-18 Dean Kukan, 2018-19

15

Mike Maneluk, 2000-01 Kent McDonell, 2002-03 Duvie Westcott, 2003-06 Derek Dorsett, 2008-13 Nick Schultz, 2013-14

16

Mike Sillinger, 2001-03 Alexander Svitov, 2003-04; 2006-07 Derick Brassard, 2007-13

17

Steve Maltais, 2000-01 Paul Manning, 2002-03 Tomi Kallio, 2002-03 David Ling, 2003-04 Gilbert Brule, 2005-08 Andrew Murray, 2008-11 Mark Letestu, 2011-12 Brandon Dubinsky, 2012-

18

Robert Kron, 2000-02 Zenith Komarniski, 2003-04 Geoff Platt, 2005-06 R.J. Umberger, 2008-14 David Clarkson, 2014-15 Rene Bourque, 2015-16 Pierre-Luc Dubois, 2017-

19

Mathieu Darche, 2000-02 Sean Pronger, 2002-03 Joe Motzko, 2003-04 Brian Holzinger, 2003-04 Alexandre Picard, 2005-07 Michael Peca, 2007-09 Ethan Moreau, 2010-11 Ryan Johansen, 2011-16 Ryan Dzingel, 2018-19



ALL-TIME NUMERICAL REGISTER



Martin Spanhel, 2000-02 Lasse Pirjeta, 2002-04 Michael Rupp, 2005-06 Curtis Glencross, 2006-07 Kristian Huselius, 2008-12 Tim Erixon, 2013-2014 William Karlsson, 2014-15 Brandon Saad, 2015-17 Riley Nash, 2018-

21

Espen Knutsen, 2000-04 Radoslav Suchy, 2005-06 Alexandre Picard, 2007-10 James Wisniewski, 2011-15 Kerby Rychel, 2015-16

22

Chris Nielsen, 2000-02 Luke Richardson, 2002-06 Mike Commodore, 2008-11 Vinny Prospal, 2011-13 Sonny Milano, 2015-

23

Kevin Dahl, 2000-01 Alex Selivanov, 2000-01 Derrick Walser, 2001-04; 2006-07 Dick Tarnstrom, 2007-08 Milan Jurcina, 2009-10 Tom Sestito, 2009-11 Andrew Joudrey, 2011-12 Brett Lebda, 2011-12 Matt Frattin, 2013-14 Brian Gibbons, 2014-15 David Clarkson, 2015-17 Ian Cole, 2017-18

24

Michael Gaul, 2000-01 Hannes Hyvonen, 2002-03 Todd Rohloff, 2003-04 Francois Beauchemin, 2005-06 Cam Severson, 2005-06 Kris Beech, 2007-08 Aaron Rome, 2008-09 Derek MacKenzie, 2009-14 Nathan Gerbe, 2017-

25

Bruce Gardiner, 2000-01 Andrew Cassels, 2002-04 Jason Chimera, 2005-10 Kyle Wilson, 2010-11 Ryan Russell, 2011-12 Luke Adam, 2014-15 William Karlsson, 2015-17

26

Andrej Nedorost, 2001-03 Todd Marchant, 2003-06 Derek MacKenzie, 2007-09 Samuel Pahlsson, 2009-12 Corey Tropp, 2013-15 Kyle Quincey, 2016-17 Thomas Vanek, 2017-18

27

Blake Sloan, 2000-02 Darren Van Impe, 2002-03 Manny Malhotra, 2003-09 Ryan Murray, 2013-

28

Tyler Wright, 2000-06 Zenon Konopka, 2006-08 Nikita Filatov, 2008-11 Frédéric St-Denis, 2014-15 Oliver Bjorkstrand, 2015-

29

Krzysztof Oliwa, 2000-01 Cody Goloubef, 2014-16 Lauri Korpikoski, 2016-17 Zac Dalpe, 2017-

30

Marc Denis, 2000-06 Fredrik Norrena, 2006-08 Curtis Sanford, 2011-12 Mike McKenna, 2013-14 Curtis McElhinney, 2014-17

31

Ron Tugnutt, 2000-02 Pascal Leclaire, 2003-08 David LeNeveu, 2010-11 Shawn Hunwick, 2011-12 Curtis McElhinney, 2013-2014 Anton Forsberg, 2014-17

32

Radim Bicanek, 2000-02 Kent McDonell, 2003-04 Cale Hulse, 2005-06 Mathieu Garon, 2009-11 Cody Bass, 2011-14 Adam Cracknell, 2014-15 Rene Bourque, 2014-15

33

Petteri Nummelin, 2000-01 Jamie Allison, 2001-03 Jeremy Reich, 2003-04 Fredrik Modin, 2006-10 Tomas Kubalik, 2010-12 Adrian Aucoin, 2012-13 Markus Hannikainen, 2015-17

34

J.L. Grand-Pierre, 2000-04 Dan LaCosta, 2007-08 Dane Byers, 2011-12 Nick Drazenovic, 2012-13 Dana Tyrell, 2014-15 Josh Anderson, 2015-17

35

J.F. Labbe, 2002-03 Martin Prusek, 2005-06 Ty Conklin, 2006-07 Brian Boucher, 2006-07 Jan Hejda, 2010-11 Jeremy Smith, 2013-14

36

Sean Selmser, 2000-01 Don MacLean, 2003-04 Mathieu Roy, 2009-10 Jonathan Audy-Marchessault, 2012-14 Michael Paliotta, 2015-16 Zac Dalpe, 2017-18 Jussi Jokinen, 2017-18

37

Mattias Timander, 2000-02 Darrel Scoville, 2002-04 Joe Motzko, 2005-07 Darcy Campbell, 2006-07 Sean Collins, 2014-15 Markus Hannikainen, 2017-

38

Blake Bellefeuille, 2001-03 Jan Hrdina, 2005-06 Andrej Nedorost, 2003-04 Joakim Lindstrom, 2006-08 Trevor Frischmon, 2009-10 Boone Jenner, 2013-

39

Mike Pandolfo, 2003-04 Steven Goertzen, 2005-07 Greg Moore, 2009-10 Michael Chaput, 2013-16

40

Bill Bowler, 2000-01 Brad Moran, 2001-02 Duvie Westcott, 2001-02 Fred Brathwaite, 2003-04 Jaroslav Balastik, 2005-07 Jared Boll, 2007-16

41

Matt Davidson, 2000-03 Brad Moran, 2003-04 Ben Simon, 2005-06 Adam Pineault, 2007-08 Allen York, 2011-12 Alexander Wennberg, 2014-16



ALL-TIME NUMERICAL REGISTER

42

Kevyn Adams, 2000-01 Brett Harkins, 2001-02 Duvie Westcott, 2002-03 Mark Hartigan, 2003-06 Chad Kolarik, 2009-11 Artem Anisimov, 2012-15 Alexandre Texier, 2018-

43

Jan Caloun, 2000-01 David Ling, 2001-03 Tom Sestito, 2007-08 Maksim Mayorov, 2008-11 Darryl Boyce, 2011-12 Sean Collins, 2012-2014 Scott Hartnell, 2014-17

44

Rostislav Klesla, 2000-04 Peter Sarno, 2005-06 Aaron Johnson, 2006-07 Aaron Rome, 2007-08 Grant Clitsome, 2009-10 Justin Falk, 2014-16 Taylor Chorney, 2017-18 Vladislav Gavrikov, 2018-

45

Jody Shelley, 2000-08 Lukas Sedlak, 2016-19

46

Tim Jackman, 2003-04 Filip Novak, 2006-07 Tomas Kana, 2009-10 Dean Kukan, 2015-18

47

Aaron Johnson, 2003-07 Geoff Platt, 2006-07 Dalton Prout, 2011-17

48

Cody Goloubef, 2011-14

49

Dan Fritsche, 2003-08 Michael Leighton, 2013 T.J. Tynan, 2016-17

Joakim Lindstrom, 2005-06 Antoine Vermette, 2008-12 Eric Robinson, 2017-

51

Andy Delmore, 2005-06 Andrew Murray, 2007-08 Fedor Tyutin, 2008-16

52

Adam Foote, 2005-08 Craig Rivet, 2010-11 Kerby Rychel, 2014-15

53

Josh Anderson, 2014-15 Gabriel Carlsson, 2016-

54

Scott Harrington, 2016-17 Adam McQuaid, 2018-19

55

Ole-Kristian Tollefsen, 2005-09 Mark Letestu, 2013-15; 2017-19 John Ramage, 2015-17

56

Marko Dano, 2014-15

57

Steve Heinze, 2000-01

58

David Savard, 2011-

61

Rick Nash, 2002-12

62

Alex Broadhurst, 2017-19

64

Tyler Motte, 2017-18

Markus Nutivaara, 2016-

70

Joonas Korpisalo, 2015-

71

Chris Clark, 2010-11 Nick Foligno, 2012-

72

Sergei Bobrovsky, 2012-19

77

Anson Carter, 2006-07 Chris Gratton, 2008-09 Josh Anderson, 2017-

78

Mike York, 2008-09

88

Kole Sherwood, 2018-

Sam Gagner, 2016-17

Sergei Fedorov, 2005-08 Anthony Duclair, 2018-19

93

Jakub Voracek, 2008-11

95

Matt Duchene, 2018-19

97

Rostislav Klesla, 2005-11

PLAYERS WHO'VE WORN MULTIPLE NUMBERS

Josh Anderson	53, 34, 77
Rene Bourque	32, 18
David Clarkson	18, 23
Chris Clark	11, 71
Grant Clitsome	44, 14
Sean Collins	43, 37
Mathieu Darche	19, 12
Curtis Glencross	20, 11
Cody Goloubef	48, 29
Markus Hannikainen	33, 37
Jan Hejda	8, 35
Aaron Johnson	47, 44, 5
William Karlsson	20, 25
Rostislav Klesla	44, 97
Dean Kukan	46, 14
Mark Letestu	17, 10, 55
Joakim Lindstrom	50, 38
David Ling	43, 17
Derek MacKenzie	26, 24
Maksim Mayorov	43, 8
Kent McDonell	32, 15
Curtis McElhinney	31, 30
John Moore	7, 4
Joe Motzko	19, 37
Andrew Murray	51, 17
Andrej Nedorost	26, 38
Alexandre Picard	19, 21
Sean Pronger	12, 19
Jamie Pushor	5, 6
Aaron Rome	44, 24
Kris Russell	2, 10
Kerby Rychel	52, 21
Tom Sestito	43, 23
Jack Skille	5, 10
Alexander Wennberg	41, 10
Duvie Westcott	40, 42, 15, 10

2019 DRAFT

June 21-22, Vancouver, British Columbia (Rogers Arena)					
Player	Position	Round	Overall	Team	
Eric Hjorth	D	4	104*	Linkoping Jr (SuperElit)	
Dmitry Voronkov	F	4	114*	Kazan (Russia Jr.)	
Tyler Angle	C	7	212	Windsor (OHL)	

^{*} Acquired from FLA

2018 DRAFT

June 22-23, Dallas, Texas (American Airlines Center)

Player	Position	Round	Overall	Team
Liam Foudy	C	1	18	London (OHL)
Kirill Marchenko	RW	2	49	Khanty-Mansiysk (Russia Jr.)
Marcus Karlberg	LW	3	80	Leksand (SuperElit)
Tim Berni	D	6	159*	Zurich (NLA)
Veini Vehvilainen	G	6	173	Karpat (SHL)
Trey Fix-Wolansky	RW	7	204	Edmonton (WHL)

^{*} Acquired from DET

2017 DRAFT

June 23-24, Chicago, Illinois (United Center)

Julie 25 2 1, efficago, fillifold (officea certici)					
Player	Position	Round	Overall	Team	
Alexandre Texier	C	2	45*	Grenoble (France)	
Daniil Tarasov	G	3	86	Ufa (Russia Jr.)	
Emil Bemstrom	C	4	117	Leksand (SuperElit)	
Kale Howarth	LW	5	148	Trail (BCHL)	
Jonathan Davidsson	RW	6	170@	Djurgardens IF (SHL)	
Carson Meyer	RW	6	179	Miami-Ohio (NCHC)	
Robbie Stucker	D	7	210	St. Thomas (Minn-HS)	

^{*} Acquired from TBL via VGK @ Acquired from NYI via CHI

2016 DRAFT

June 24-25, Buffalo, New York (First Niagara Center)

Player	Position	Round	Overall	Team		
Pierre Luc-Dubois	LW/C	1	3	Cape Breton (QMJHL)		
Andrew Peeke	D	2	34	Green Bay (USHL)		
Vitaly Abramov	RW	3	65	Gatineau (QMJHL)		
Peter Thome	G	6	155	Aberdeen (NAHL)		
Calvin Thurkauf	C	7	185	Kelowna (WHL)		

2015 DRAFT

June 26-27, Sunrise, Florida (BB&T Center)

Julic 20 27, Juliuse, Horida (DDAT Certici)					
Player	Position	Round	Overall	Team	
Zach Werenski	D	1	8	Michigan (Big Ten)	
Gabriel Carlsson	D	1	29*	Linkoping Jr. (SuperElit)	
Paul Bittner	LW	2	38	Portland (WHL)	
Kevin Stenlund	C	2	58@	HV71 Jr. (SuperElit)	
Keegan Kolesar	RW	3	69	Seattle (WHL)	
Sam Ruopp	D	5	129	Prince George (WHL)	
Veeti Vainio	D	5	141^	Blues Jr. (Finland Jr.)	
Vladislav Gavrikov	D	6	159	Yaroslavl (KHL)	
Markus Nutivaara	D	7	189	Karpat (Finland)	

^{*} Acquired from TOR @ Acquired from ANA ^ Acquired from MIN

2014 DRAFT

June 27-28, Philadelphia, Pennsylvania (Wells Fargo Center)

Player	Position	Round	Overall	Team
Sonny Milano	LW	1	16	USNDP USHL)
Ryan Collins	D	2	47	USNDP (USHL)
Elvis Merzlikins	G	3	76*	Lugano (Swiss-1)
Blake Siebenaler	D	3	77	Niagara (OHL)
Julien Pelletier	LW	4	107	Cape Breton (QMJHL)
Tyler Bird	RW	5	137	Kimball Union (USHS)
Olivier LeBlanc	D	7	197	Saint John (QMJHL)

^{*} Acquired from DET

2013 DRAFT

June 30, Newark, New Jersey (Prudential Center)

Player	Position	Round	Overall	Team
Alexander Wennberg	C	1	14	Djurgarden (SWE-1)
Kerby Rychel	LW	1	19*	Windsor (OHL)
Marko Dano	C	1	27@	Bratislava (KHL)
Dillon Heatherington	D	2	50^	Swift Current (WHL)
Oliver Bjorkstrand	RW	3	89^	Portland (WHL)
Nick Moutrey	C	4	105	Saginaw (OHL)
Marcus Soberg	LW	6	165	Frolunda (SWE Jr.)
Peter Quenneville	C	7	195	Dubuque (USHL)

^{*} Acquired from NYR @ Acquired from LAK ^ Acquired from PIT

2012 DRAFT

June 22-23, Pittsburgh, Pennsylvania (CONSOL Energy Center)

Julie 22 25,1 httsburgh, i emisylvania (console energy center)				
Player	Position	Round	Overall	Team
Ryan Murray	D	1	2	Everett (WHL)
Oscar Dansk	G	2	31	Brynas Jr. (SuperElit)
Joonas Korpisalo	G	3	62	Jokerit Jr. (Finland Jr.)
Josh Anderson	LW	4	95*	London (OHL)
Daniel Zaar	RW	6	152	Rogle Jr. (Sweden Jr.)
Gianluca Curcuruto	D	7	182	Sault Ste. Marie (OHL)

^{*} Acquired from VAN

2011 DRAFT

June 24-25. St. Paul, Minnesota (Xcel Energy Center)

Julie 24-25, 5t. Faul, Millilesota (Acel Ellergy Certier)					
Player	Position	Round	Overall	Team	
Boone Jenner	C	2	37	Oshawa (OHL)	
T.J. Tynan	C	3	66*	Notre Dame (CCHA)	
Mike Reilly	D	4	98	St. Mary's (High-MN)	
Seth Ambroz	RW	5	128	Omaha (USHL)	
Lukas Sedlak	C	6	158	Ceske (Czech U-20)	
Anton Forsberg	G	7	188	MODO Jr. (SuperElit)	

^{*} Acquired from OTT

2010 DRAFT

June 25-26, Los Angeles, California (STAPLES Center)

Player	Position	Round	Overall	Team
Ryan Johansen	C	1	4	Portland (WHL)
Dalton Smith	LW	2	34	Ottawa (OHL)
Petr Straka	RW	2	55*	Rimouski (QMJHL)
Brandon Archibald	D	4	94	Sault Ste. Marie (OHL)
Mathieu Corbeil	G	4	102@	Halifax (QMJHL)
Austin Madaisky	D	5	124	Kamloops (WHL)
Dalton Prout	D	6	154	Barrie (OHL)
Martin Ouellette	G	7	184	Kimball Union (High-NH)

^{*} Acquired from BUF @ Acquired from ANA

L DRAFT HISTORY

2009 DRAFT

June 26-27, Montreal, Quebec (Bell Centre)

Player	Position	Round	Overall	Team
John Moore	D	1	21*	Chicago (USHL)
Kevin Lynch	C	2	56@	USA U-18 (USDP)
David Savard	D	4	94#	Moncton (QMJHL)
Thomas Larkin	D	5	137	Exeter (USHS-NH)
Anton Blomqvist	D	6	167	Malmo Jr. (Sweden Jr.)
Kyle Neuber	RW	7	197	Mississauga (OHL)

^{*} Acquired from ANA @ Acquired from NYI # Acquired from COL

2008 DRAFT

June 20-21, Ottawa, Ontario (Scotiabank Place)

Player	Position	Round	Overall	Team
Nikita Filatov	LW	1	6	CSKA (RUS)
Cody Goloubef	D	2	37	Wisconsin (WCHA)
Steven Delisle	D	4	107*	Gatineau (QMJHL)
Drew Olson	D	4	118@	Brainerd (USHS)
Matt Calvert	LW	5	127	Brandon (WHL)
Tomas Kubalik	C/RW	5	135#	Plzen (CZE)
Brent Regner	D	5	137*	Vancouver (WHL)
Cam Atkinson	RW	6	157	Avon Old Farms (USHS)
Sean Collins	LW	7	187	Waywayseecappo (MJHL)

^{*} Acquired from BOS @ Acquired from PHI # Acquired from CAR

2007 DRAFT

June 22-23, Columbus, Ohio (Nationwide Arena)

Julie 22-23, Columbus, Offio (Nation Wide Aleria)					
Player	Position	Round	Overall	Team	
Jakub Voracek	RW	1	7	Halifax (QMJHL)	
Stefan Legein	RW	2	37	Niagara (OHL)	
Will Weber	D	2	53*	Gaylord, MI (USHS)	
Jake Hansen	RW/LW	3	68	Sioux Falls (USHL)	
Maksim Mayorov	RW/LW	4	94@	Leninogorsk (Russia)	
Allen York	G	6	158	Camrose (AJHL)	
Trent Vogelhuber	RW	7	211#	St. Louis (NAHL)	

^{*} Acquired from SJS @ Acquired from DAL # Acquired from ANA (conditional)

2006 DRAFT

June 24, Vancouver, British Columbia (General Motors Place)					
Player	Position	Round	Overall	Team	
Derick Brassard	C	1	6	Drummondville (QMJHL)	
Steve Mason	G	3	69	London (OHL)	
Tom Sestito	LW	3	85	Plymouth (OHL)	
Ben Wright	D	4	113*	Lethbridge (WHL)	
Robert Nyholm	D	5	129	IFK Jr. (Finland)	
Nick Sucharski	LW	5	136@	Michigan State (CCHA)	
Maxime Frechette	D	5	142#	Drummondville (QMJHL)	
Jesse Dudas	D	6	159	Prince George (WHL)	
Derek Dorsett	RW	7	189	Medicine Hat (WHL)	
Matt Marquardt	LW	7	194^	Moncton (QMJHL)	

^{*} Acquired from SJS @ Acquired from LAK # Acquired from ANA

2005 DRAFT

June 30, Ottawa, Ontario (Westin Hotel)

Player	Position	Round	Overall	Team
Gilbert Brule	C	1	6	Vancouver (WHL)
Adam McQuaid	D	2	55	Sudbury (OHL)
Kris Russell	D	3	67	Medicine Hat (WHL)
Jared Boll	RW	4	101*	Lincoln (USHL)
Tomas Popperle	G	5	131	Sparta (Czech)
Derek Reinhart	D	6	177+	Regina (WHL)
Kirill Starkov	C	6	189	Frolunda Jr. (Sweden)
Trevor Hendrikx	D	7	201	Peterborough (OHL)

^{*} Acquired from CAR + Acquired from PHX

2004 DRAFT

June 26-27, Raleigh, North Carolina (RBC Center)

Player	Position	Round	Overall	Team
Alexandre Picard	LW	1	8*	Lewiston (QMJHL)
Adam Pineault	RW	2	46+	Boston College (HEA)
Kyle Wharton	D	2	59*	Ottawa (OHL)
Dan LaCosta	G	3	93#	Owen Sound (OHL)
Andrey Plekhanov	D	3	96	Nizhnekamsk 2 (Russia)
Petr Pohl	RW	5	133	Gatineau (QMJHL)
Rob Page	D	6	167	Blake School (USHS)
Lennart Petrell	C	6	190@	IFK Jr. (Finland)
Justin Vienneau	D	7	198	Shawinigan (WMJHL)
Brian McGuirk	LW	8	231	Gov. Drummer Aca. (USHS)
Matt Greer	LW	8	233-	White Bear Lake (USHS)
Grant Clitsome	D	9	271^	Nepean (CJHL)

^{*} Acquired from CAR + Acquired from CGY @ Acquired from BOS # Acquired from VAN - Acquired from NYR ^ Acquired from LAK

2003 DRAFT

June 21-22, Nashville, Tennessee (Gaylord Entertainment Center)

Player	Position	Round	Overall	Team
Nikolai Zherdev	RW	1	4	CSKA (Russia)
Dan Fritsche	C	2	46*	Sarnia (OHL)
Dmitry Kosmachev	D	3	71	CSKA (Russia)
Kevin Jarman	LW	4	103#	Stouffville (Ont. Jr. A)
Philippe Dupuis	C	4	104	Hull (QMJHL)
Arsi Piispanen	RW	5	138+	Jokerit (Finland)
Marc Methot	D	6	168+	London (OHL)
Alexander Guskov	D	7	200	Yaroslavl (Russia)
Mathieu Gravel	LW	8	233	Shawinigan (QMJHL)
Trevor Hendrikx	D	9	283^	Peterborough (OHL)

^{*} Acquired from CHI # Acquired from PIT + Acquired from CAR

[^] Acquired from TOR

[^] Acquired from LAK

NHL DRAFT HISTORY

2002 DRAFT

June 22-23, Toronto, Ontario (Air Canada Centre)

Player	Position	Round	Overall	Team
Rick Nash	LW	1	1*	London (OHL)
Joakim Lindstrom	LW/RW	2	41#	MODO (Sweden)
Ole-Kristian Tollefsen	D	3	65	Lillehammer (Norway)
Jeff Genovy	LW	3	96#	Des Moines (USHL)
Ivan Tkachenko	LW	4	98	Yaroslavl (Russia)
Jekabs Redlihs	D	4	119+	Apple Core, N.Y. (EJHL)
Lasse Pirjeta	LW/C	5	133	Karpat (Finland)
Tim Konsorada	RW	6	168	Brandon (WHL)
Jaroslav Balastik	RW	6	184^	Zlin (Czech)
Greg Mauldin	C	7	199	UMass-Amherst (HEA)
Steven Goertzen	RW	7	225^	Seattle (WHL)
Jaroslav Kracik	RW	8	231	Plzen Jr. (Czech)
Sergei Mozyakin	LW	9	263*	CSKA (Russia)

^{*} Acquired from FLA # Acquired from ATL + Acquired from NYI

2001 DRAFT

June 23-24, Sunrise, Florida (National Car Rental Center)					
Player	Position	Round	Overall	Team	
Pascal Leclaire	G	1	8	Montreal (QMJHL)	
Tim Jackman	RW	2	38	Minn-Mankato (WCHA)	
Kiel McLeod	C	2	53*	Kelowna (WHL)	
Aaron Johnson	D	3	85*	Rimouski (QMJHL)	
Per Mars	C	3	87#	Brynas (Sweden)	
Cole Jarrett	D	5	141	Plymouth (OHL)	
Justin Aikins	C	6	173	Langley (BCJHL)	
Artem Vostrikov	C	6	187+	Togliatti (Russia Jr.)	
Raffaele Sannitz	C	7	204	Lugano (Switz.)	
Ryan Bowness	RW	8	236	Brampton (OHL)	
Andrew Murray	C	8	242	Selkirk (MJHL)	

^{*} Acquired from SJS via MTL # Acquired from BUF + Acquired from PIT

Overall

Team

2000 ENTRY DRAFT

June 24-25, Calgary, Alberta (Saddledome)

Player	Position	Round	Overall	Team
Rostislav Klesla	D	1	4	Brampton (OHL)
Ben Knopp	RW	3	69	Moose Jaw (WHL)
Petteri Nummelin	D	5	133	HC Davos (Switz.)
Scott Heffernan	D	5	138*	Sarnia (OHL)
Tyler Kolarik	C	5	150	Deerfield Academy (USHSE)
Shane Bendera	G	6	169	Red Deer (WHL)
Janne Jokila	LW	7	200	TPS (Finland)
Peter Zingoni	C	8	231	New England (EJHL)
Martin Paroulek	LW	9	278#	Vsetin HC (Czech)
Andrej Nedorost	C	9	286+	ESC Essen (Germany)
Louis Mandeville	D	9	292^	Rouyn-Noranda (QMJHL)

^{*} Acquired from BOS # Acquired from SJS + Acquired from FLA

[^] Acquired from DET



ROSTISLAV KLESLA, JOHN H. McCONNELL

2000 EXPANSION DRAFT

June 23, 2000 (Calgary, Alberta) **Goaltenders**Pi

Rick labaracci	1	1	Colorado
Frederic Chabot	2	4	Montreal
Dwayne Roloson	3	5	Buffalo
Defensemen	Pick	Overall	Team
Mattias Timander	1	2	Boston
Bert Robertsson	2	3	Edmonton
Tommi Rajamaki	3	5	Toronto
Jamie Pushor	4	8	Dallas
Lyle Odelein	5	10	Phoenix
Radim Bicanek	6	11	Chicago
Mathieu Schneider	7	13	NY Rangers
Jonas Andersson-Junkka	8	16	Pittsburgh

Forwards	Pick	Overall	Team
Geoff Sanderson	1	1	Buffalo
Turner Stevenson	2	4	Montreal
Robert Kron	3	6	Carolina
Steve Heinze	4	7	Boston
Tyler Wright	5	9	Pittsburgh
Kevyn Adams	6	12	Toronto
Dmitri Subbotin	7	14	NY Rangers
Dallas Drake	8	16	Phoenix
Bruce Gardiner	9	17	Tampa Bay
Barrie Moore	10	20	Washington
Martin Streit	11	22	Philadelphia
Kevin Dineen	12	23	Ottawa
Jeff Williams	13	25	New Jersey
Additional Players			
Sergei Luchinkin	1	2	Dallas
Ted Drury	2	4	NY Islanders

[^] Acquired from PHI



GENERAL MANAGERS

 Doug MacLean
 Feb. 11, 1998-April 19, 2007

 Scott Howson
 June 15, 2007-Feb. 12, 2013

 Jarmo Kekalainen
 Feb. 13, 2013

HEAD COACHES

Coach	Tenure	Games	W	L	T	OTL	Pts	PCTG.
Dave King	July 5, 2000-Jan. 7, 2003	204	64	106	21	13	162	.397
Doug MacLean	Jan. 7, 2003-Jan. 1, 2004	79	24	43	8	4	60	.380
Gerard Gallant	Jan. 1, 2004-Nov. 13, 2006	142	56	76	4	6	122	.430
Gary Agnew (Interim)	Nov. 14, 2006-Nov. 22, 2006	5	0	4	0	1	1	.100
Ken Hitchcock	Nov. 22, 2006-Feb. 3, 2010	284	125	123	0	36	286	.504
Claude Noel (Interim)	Feb. 3, 2010-Apr. 9, 2010	24	10	8	0	6	26	.542
Scott Arniel	June 8, 2010-Jan. 9, 2012	123	45	60	0	18	108	.439
Todd Richards	Jan. 9, 2012-Oct. 21, 2015	260	127	112	0	21	275	.529
John Tortorella	Oct. 21, 2015-	321	176	118	0	27	379	.590

ASSISTANT COACHES

Newell Brown	2000-Jan. 6, 2004	Brad Berry	2010-12
Gerard Gallant	2000-Jan. 1, 2004	Todd Richards	2011-12
Rick Wamsley (goaltenders)	2000-06	Dan Hinote	2010-14
Dean Blais	2004-06	lan Clark (goaltenders)	2011-18
Gord Murphy	2002-10	Craig Hartsburg (associate)	2012-16
Gary Agnew	2006-10	Keith Acton	2012-13
Clint Malarchuk (goaltenders)	2006-09	Brad Larsen	2014-
Claude Noel	2007-10	Kenny McCudden	2015-
Dave Rook (goaltenders)	2009-11	Brad Shaw	2016-
Bob Boughner	2010-11	Manny Legace (goaltenders)	2018-

TEAM CAPTAINS

Lyle Odelein	2000-02
Ray Whitney	2002-03
Luke Richardson	2003-05
Adam Foote	2005-08
Rick Nash	2008-12
Nick Foligno	2015-

ALTERNATE CAPTAINS

ALIERNATE CAPTAINS			
Geoff Sanderson	2000-04	R.J. Umberger	2009-12
Tyler Wright	2000-02, 2003-04	Antoine Vermette	2009-12
Luke Richardson	2002-03	Ethan Moreau	2010-11
Andrew Cassels	2003-04	Jeff Carter	2011-12
Todd Marchant	2003-04	Derek Dorsett	2011-12
Darryl Sydor	2003-04	Vinny Prospal	2011-12
Adam Foote	2005-06	James Wisniewski	2011-12
Rick Nash	2005-08	Adrian Aucoin	2012-13
David Vyborny	2005-08	Brandon Dubinsky	2012-17
Sergei Fedorov	2005-08	Jared Boll	2012-15
Manny Malhotra	2008-09	Jack Johnson	2012-15, 2017-18
Michael Peca	2008-09	Mark Letestu	2013-15
Rostislav Klesla	2008-10	Boone Jenner	2015-
Fredrik Modin	2008-10	Cam Atkinson	2018-
		Seth Jones	2018-









FIRST GAME

Home - Oct. 7, 2000 vs. Chicago **Road -** Oct. 12, 2000 at Calgary

OPENING NIGHT ROSTER

Position No. **Player** 3 Frantisek Kucera Defense 4 Lyle Odelein Defense Jamie Pushor 5 Defense Jamie Heward Defense 6 Left Wing 8 **Geoff Sanderson** David Vyborny Right Wing 9 10 Serge Aubin Center 11 Kevin Dineen Right Wing **Ted Drury** 12 Center 17 Steve Maltais Left Wing 18 Robert Kron Center 21 Espen Knutsen (Injured) Center 25 **Bruce Gardiner** Right Wing 28 Tyler Wright Center 29 Krzysztof Oliwa Left Wing 30 Marc Denis Goaltender 31 Ron Tugnutt Goaltender Radim Bicanek 32 Defense 33 Petteri Nummelin Defense 34 Jean-Luc Grand-Pierre Defense 37 **Mattias Timander** Defense 42 Kevyn Adams Center 43 Jan Caloun Right Wing 44 Rostislav Klesla Defense 57 Steve Heinze Right Wing

FIRST STARTING LINEUP

Center: Robert Kron

Left Wing/Right Wing: Geoff Sanderson / Steve Heinze **Defense:** Lyle Odelein / Mattias Timander

Goaltender: Ron Tugnutt

FIRST WIN

Home - Oct. 27, 2000 vs. Washington (3-1) **Road -** Oct. 12, 2000 at Calgary (3-2)

FIRST LOSS

Home - Oct. 7, 2000 vs. Chicago (3-5) **Road -** Oct. 14, 2000 at Colorado (1-3)

FIRST TIE

Home - Dec. 21, 2000 vs. Ottawa (3-3) **Road -** Nov. 4, 2000 at Ottawa (2-2)

FIRST OVERTIME WIN

Home - Dec. 8, 2000 vs. Boston (3-2) **Road -** Mar. 9, 2001 at Florida (7-6)

FIRST OVERTIME LOSS

Home - Oct. 22, 2000 vs. Detroit (1-2)

Road - Dec. 13, 2000 at Anaheim (4-5)

FIRST SHOOTOUT WIN

Home - Oct. 28, 2005 vs. Minnesota (2-1)

 $G-Martin\ Prusek, 7\ saves, 8\ attempts$

Road - Nov. 30, 2005 at Minnesota (1-0)

G - Pascal Leclaire, 3 saves, 3 attempts

FIRST SHOOTOUT LOSS

Home - Nov. 22, 2006 vs. St. Louis (0-1)

G - Pascal Leclaire, 3 saves, 4 attempts

Road - Dec. 20, 2005 at Detroit (1-2)

G - Pascal Leclaire, 0 saves, 2 attempts

FIRST GOAL

Home - Bruce Gardiner (Krzysztof Oliwa, Kevyn Adams) at 7:34 of 1st

period vs. Chicago's Jocelyn Thibault on Oct. 7, 2000

Road - Rostislav Klesla (Serge Aubin, Kevin Dineen) at 2:25 of 1st period

at Calgary's Mike Vernon on Oct. 12, 2000

FIRST GOAL AGAINST

Home - Reto Von Arx at 6:10 of 2nd period against Ron Tugnutt vs. Chica-

go on Oct. 7, 2000

Road - Jarome Iginla at 10:10 of 1st period against Ron Tugnutt at Cal-

gary on Oct. 12, 2000

FIRST GOAL BY DEFENSEMAN

Home - Rostislav Klesla (Robert Kron, Mattias Timander) at 14:33 of 3rd

period vs. San Jose's Evgeni Nabokov on Oct. 25, 2000

Road - Rostislav Klesla (Serge Aubin, Kevin Dineen) at 2:25 of 1st period

at Calgary's Mike Vernon on Oct. 12, 2000

FIRST POWER PLAY GOAL

Home - Tyler Wright (Petteri Nummelin, Mattias Timander) at 2:19 of 3rd

period vs. Los Angeles on Oct. 9, 2000

Road - David Vyborny (Jamie Heward, Tyler Wright) at 17:43 of 1st period

at Colorado on Oct. 14, 2000

FIRST SHORTHANDED GOAL

Home - Jamie Pushor (Serge Aubin, Kevyn Adams) at 7:32 of 2nd period

vs. Vancouver on Nov. 19, 2000

Road - Robert Kron (Jamie Pushor) at 0:43 of OT at Florida on Mar. 9, 2001

FIRST GAME-WINNING GOAL

Home - Jamie Heward (Petteri Nummelin, Tyler Wright) at 6:37 of 1st

period vs. Washington on Oct. 27, 2000

Road - Kevyn Adams (David Vyborny) at 4:13 of 3rd period at Calgary on

Oct. 12, 2000

FIRST GAME-TYING GOAL

Home - Serge Aubin (Kevin Dineen, Bruce Gardiner) at 5:12 of 3rd period

vs. Ottawa on Dec. 21, 2000

Road - Tyler Wright (Jamie Pushor, Steve Heinze) at 10:22 of 3rd period at

Toronto on Feb. 14, 2001

FIRST EMPTY NET GOAL

Home - Serge Aubin (Kevyn Adams, Steve Heinze) at 19:40 of 3rd period

vs. Los Angeles on Oct. 31, 2000

Road - Serge Aubin (Steve Heinze, Bruce Gardiner) at 19:52 of 3rd period

at NY Islanders on Dec. 23, 2000

FIRST OVERTIME GOAL

Home - Geoff Sanderson (Frantisek Kucera, Lyle Odelein) at 4:51 of OT vs.

Boston on Dec. 8, 2000

Road - Robert Kron (Jamie Pushor) at 0:43 of OT at Florida on Mar. 9, 2001

FIRST SHOOTOUT GOAL

Home - Mark Hartigan (against Dwayne Roloson, 3rd round) vs. Minneso-

ta on Oct. 28, 2005

Road - Jaroslav Balastik (against Manny Fernandez, 3rd round) at Minne-

sota on Nov. 30, 2005



FIRST SHOOTOUT GAME-WINNING GOAL

Home - Trevor Letowski (against Dwayne Roloson, 3rd round) vs. Minne-

sota on Oct. 28, 2005

Road - Jaroslav Balastik (against Manny Fernandez, 3rd round) at Minne-

sota on Nov. 30, 2005

FIRST FACE-OFF

Robert Kron vs. Chicago's Alexei Zhamnov on Oct. 7, 2000 (won)

FIRST SHOT ON GOAL

Kevyn Adams at 1:41 of 1st period vs. Chicago on Oct. 7, 2000

FIRST MINOR PENALTY

Serge Aubin at 10:59 of 1st period vs. Chicago on Oct. 7, 2000 (Boarding)

FIRST MAJOR PENALTY

Jamie Pushor at 17:14 of 2nd period vs. Chicago on Oct. 7, 2000 (Fighting Vandenbussche)

FIRST MISCONDUCT PENALTY

Kevin Dineen at 20:00 of 3rd period at Colorado on Oct. 14, 2000 (Game)

FIRST GOALTENDER WIN

Home - Marc Denis, 32 saves vs. Washington on Oct. 27, 2000 (3-1) **Road -** Ron Tugnutt, 19 saves at Calgary on Oct. 12, 2000 (3-2)

FIRST GOALTENDER LOSS

Home - Ron Tugnutt, 20 saves vs. Chicago on Oct. 7, 2000 (3-5)
Road - Marc Denis, 30 saves at Colorado on Oct. 14, 2000 (1-3)

FIRST SHUTOUT WIN

Home - Ron Tugnutt, 31 saves vs. Minnesota on Jan. 15, 2001 (3-0) Road - Ron Tugnutt, 27 saves at Montreal on Dec. 18, 2000 (2-0)

FIRST SHUTOUT AGAINST

Home - Trevor Kidd, 30 saves vs. Florida on Nov. 17, 2000 (0-3) **Road -** Ed Belfour, 14 saves at Dallas on Nov. 1, 2000 (0-4)

FIRST MULTI-POINT GAME

Home - Serge Aubin (2g) vs. Los Angeles on Oct. 31, 2000 **Road -** Kevyn Adams (2g) at Calgary on Oct. 12, 2000

FIRST TWO-GOAL GAME

Home - Serge Aubin vs. Los Angeles on Oct. 31, 2000 **Road** - Kevyn Adams at Calgary on Oct. 12, 2000

FIRST TWO-ASSIST GAME

Home - Steve Heinze (2a) vs. San Jose on Nov. 9, 2000 Road - Jan Caloun (2a) at Pittsburgh on Oct. 21, 2000

FIRST HAT TRICK

Home - Geoff Sanderson (3g) vs. Nashville on Feb. 10, 2001 **Road** - Deron Quint (3g) at Florida on Mar. 9, 2001

FIRST HAT TRICK AGAINST

Home - Bill Guerin (3g) vs. Boston on Feb. 4, 2002

Road - Marian Gaborik (3g) at Minnesota on Mar. 10, 2002

FIRST THREE-POINT GAME

Home - Geoff Sanderson (3g) vs. Nashville on Feb. 10, 2001

Road - Espen Knutsen (1g, 3a), Geoff Sanderson (2g, 1a), Serge Aubin (2g,

1a) and Steve Heinze (1g, 2a) at NY Islanders on Dec. 23, 2000

FIRST THREE-ASSIST GAME

Home - Robert Kron (3a) vs. Phoenix on Feb. 28, 2001
Road - Espen Knutsen (3a) at NY Islanders on Dec. 23, 2000

FIRST FOUR-GOAL GAME

Home - none

Road - Geoff Sanderson (4g) at Calgary on Mar. 29, 2003

FIRST FOUR-POINT GAME

Home - Espen Knutsen (5a) vs. Calgary on Mar. 24, 2001 **Road** - Espen Knutsen (1g, 3a) at NY Islanders on Dec. 23, 2000

FIRST FOUR-ASSIST GAME

Home - Espen Knutsen (5a) vs. Calgary on Mar. 24, 2001 **Road** - Andrew Cassels (4a) at Calgary on Mar. 29, 2003

FIRST FIVE-POINT GAME

Home - Espen Knutsen (5a) vs. Calgary on Mar. 24, 2001

Road - Andrew Cassels (1g, 4a) and Geoff Sanderson (4g, 1a) at Calgary

on Mar. 29, 2003

FIRST FIVE-ASSIST GAME

Home - Espen Knutsen (5a) vs. Calgary on Mar. 24, 2001 **Road** - Artemi Panarin (5a) at New Jersey on Dec. 8, 2017

FIRST PENALTY SHOT

Home - Robert Kron (against Steve Shields at 5:34 of 1st period) vs. San

Jose on Nov. 9, 2000 (No Goal)

David Vyborny (against Tomas Vokoun at 18:01 of 3rd period) vs.

Nashville on Mar. 19, 2001 (Goal)

Road - David Vyborny (against Robbie Tallas at 7:16 of 2nd period) at

Chicago on Oct. 15, 2000 (Goal)

Andrej Nedorost (against Cristobal Huet at 16:09 of 2nd period)

at Los Angeles on Mar. 25, 2003 (No Goal)

FIRST PENALTY SHOT AGAINST

Home - Jeremy Roenick (against Marc Denis at 17:06 of 2nd period) vs.

Phoenix on Feb. 28, 2001 (No Goal)

Tony Hrkac (against Marc Denis at 16:23 of 3rd period) vs. Atlanta

on Apr. 12, 2002 (Goal)

Road - Shjon Podein (against Marc Denis at 13:42 of 2nd period) at Colo

rado on Dec. 12, 2001 (No Goal)

Jonathan Cheechoo (against Pascal Leclaire at 0:32 of 3rd period)

at San Jose, Feb. 23, 2004 (Goal)



GEOFF SANDERSON

NHL ALL-STAR GAME PARTICIPANTS

Year	Site	Player	Team	Statistics	Results	
2002	Los Angeles, CA – STAPLES Center	Espen Knutsen	World	1g-2a=3pts	Won, 8-5	
2003	Sunrise, FL – Office Depot Center	Ray Whitney	West	0g-1a=1pt	Won, 6-5 SO	
2004	St. Paul, MN – Xcel Energy Center	Rick Nash	West	0g-0a=0pts	Lost, 6-4	
2007	Dallas, TX – American Airlines Center	Rick Nash	West	2g-2a=4pts	Won, 12-9	
2008	Atlanta GA – Philips Arena	Rick Nash	West	3g-0a=3pts	Lost, 8-7	
2009	Montreal, PQ – Bell Centre	Rick Nash	West	1g-2a=3pts	Lost, 12-11 SO	
2011	Raleigh, NC – RBC Center	Rick Nash	Team Staal	1g-1a=3pts	Lost, 11-10	
2015	COLUMBUS, OH - NATIONWIDE ARENA	Nick Foligno	Team Foligno	1g-1a=2pts	Lost, 12-17	
		Ryan Johansen	Team Foligno	2g-2a=4pts	Lost, 12-17	All-Star Game MVP
		Sergei Bobrovsky	unable to play due	to injury		
2016	Nashville, TN - Bridgestone Arena	Brandon Saad	Metropolitan	0g-1a=1pts	Lost, 6-9 in Semifinal	S
2017	Los Angeles, CA - STAPLES Center	Cam Atkinson	Metropolitan	3g-2a=5pts (2 gm)	Won, 4-3 in Finals	
		Sergei Bobrovsky	Metropolitan	16 saves	Won, 4-3 in Finals	
		Seth Jones	Metropolitan	2g-0a=2pts (2 gm)	Won, 4-3 in Finals	
2018	Tampa Bay, FL - Amalie Arena	Seth Jones	unable to play due	to illness		
		Zach Werenski	Metropolitan	0g-1a=1pt (1 gm)	Lost, 4-7 in Semifinal	S
2019	San Jose, CA - SAP Center	Cam Atkinson	Metropolitan	3g-2a=5 pts (2gm)	Won, 10-5 in Finals	
		Seth Jones	Metropolitan	2g-2a=4pts (2gm)	Won, 10-5 in Finals	

NHL YOUNGSTARS GAME PARTICIPANTS

Year	Site	Player	Team	Statistics	Results
2002	Los Angeles, CA – STAPLES Center	Rostislav Klesla	West	unable to play di	ue to injury
2003	Sunrise, FL – Office Depot Center	Rostislav Klesla	West	0g-0a=0pts	Lost, 8-3
		Rick Nash	West	2g-1a=3pts	Lost, 8-3
2004	St. Paul, MN – Xcel Energy Center	Nikolai Zherdev	West	1g-1a=2pts	Won, 7-3
2009	Montreal, PQ – Bell Centre	Steve Mason	West	unable to play di	ue to injury

NHL ALL-STAR WEEKEND ROOKIE PARTICIPANTS

Year	Site	Player	Team
2012	Ottawa, ON – Scotiabank Place	Ryan Johansen	Team Chara

NHL ALL-STAR TEAM

Year	Player	Position	Team
2008-09	Steve Mason	Goaltender	Second Team
2012-13	Sergei Bobrovsky	Goaltender	First Team
2016-17	Sergei Bobrovsky	Goaltender	First Team
2017-18	Seth Jones	Defense	Second Team

NHL ALL-ROOKIE TEAM

Year	Player	Position
2001-02	Rostislav Klesla	Defense
2002-03	Rick Nash	Forward
2008-09	Steve Mason	Goaltender
2016-17	Zach Werenski	Defense

JACK ADAMS TROPHY

The Jack Adams Trophy is presented annually "to the NHL coach adjudged to have contributed the most to his team's success" as voted on by the National Hockey League Broadcasters Association.

2016-17 John Tortorella Finalists – Mike Babcock, Toronto; Todd McLellan, Edmonton

MAURICE "ROCKET" RICHARD TROPHY

The Maurice "Rocket" Richard Trophy is presented annually "to the player finishing the regular season as the League's goal-scoring leader."

2003-04 Rick Nash (41 goals) Shared with Atlanta's Ilya Kovalchuk and Calgary's Jarome Iginla

CALDER MEMORIAL TROPHY

The Calder Memorial Trophy is presented annually "to the player selected as the most proficient in his first year of competition in the National Hockey League." Winner selected in a poll by the Professional Hockey Writers' Association at the end of the regular schedule.

2002-03 Rick Nash (Finalist) Winner – Barret Jackman, St. Louis; Other Finalist – Henrik Zetterberg, Detroit

2008-09 Steve Mason Finalists – Bobby Ryan, Anaheim; Kris Versteeg, Chicago

2016-17 Zach Werenski (Finalist) Winner – Auston Matthews, Toronto; Other Finalist – Patrik Laine, Winnipeg



NHL FOUNDATION PLAYER AWARD

The NHL Foundation Player Award is presented annually to a player "in recognition of his commitment and service to charities in his community."

2008-09 Rick Nash Finalists – Dustin Brown, Los Angeles; Alex Kovalev, Montreal

VEZINA TROPHY

The Vezina Trophy is presented to the "goalkeeper adjudged to be the best at his position" as voted by the general managers of each of the 30 clubs.

2008-09 Steve Mason (Runner-Up) Winner – Tim Thomas, Boston; Other Finalist – Niklas Backstrom, Minnesota

2012-13 Sergei Bobrovsky
 Finalists – Henrik Lundqvist, NY Rangers; Antti Niemi, San Jose
 Sergei Bobrovsky
 Finalists – Braden Holtby, Washington; Carey Price, Montreal

BILL MASTERTON TROPHY

2000-01	Kevin Dineen (Finalist)	Winner – Adam Graves, NY Rangers; Other Finalist – Ray Ferraro, Atlanta
2001-02	Kevin Dineen (Finalist)	Winner – Saku Koivu, Montreal; Other Finalist – Ron Francis, Carolina
2018-19	Nick Foligno (Finalist)	Winner – Robin Lehner, NY Islanders; Other Finalist – Joe Thornton, San Jose

BILL MASTERTON TROPHY NOMINEES

The Columbus chapter of the Professional Hockey Writers' Association nominates players for the award, which is given annually to the player who best exemplifies the qualities of perseverance, sportsmanship and dedication to hockey.

2000-01	Kevin Dineen	2006-07	Fredrik Norrena	2011-12	Curtis Sanford	2016-17	Sergei Bobrovsky
2001-02	Kevin Dineen	2007-08	Pascal Leclaire	2012-13	Vinny Prospal	2017-18	Zach Werenski
2002-03	Luke Richardson	2008-09	Raffi Torres	2013-14	Nick Foligno	2018-19	Nick Foligno
2003-04	Manny Malhotra	2009-10	Jared Boll	2014-15	Nick Foligno		
2005-06	Duvie Westcott	2010-11	Derek MacKenzie	2015-16	Fedor Tvutin		

MARK MESSIER LEADERSHIP AWARD

The Mark Messier Leadership Award is presented annually to a player "in recognition of his commitment and service to charities in his community" as voted on by NHL HHOF forward Mark Messier.

2016-17 Nick Foligno Finalists – Ryan Getzlaf, Anaheim; Mark Giordano, Calgary

KING CLANCY MEMORIAL TROPHY

2016-17 Nick Foligno

KING CLANCY MEMORIAL TROPHY NOMINEES

The King Clancy Memorial Trophy is presented to "the player who best exemplifies leadership qualities on and off the ice and has made a noteworthy contribution in his community." Team members nominate a player to represent each club in league-wide voting.

					<i>J</i>
2000-01	Ron Tugnutt	2007-08	Manny Malhotra	2013-14	Derek MacKenzie
2001-02	Tyler Wright	2008-09	Rick Nash	2014-15	Nick Foligno
2002-03	Tyler Wright	2009-10	Rick Nash	2015-16	Boone Jenner
2003-04	Tyler Wright	2010-11	Rick Nash	2016-17	Nick Foligno
2005-06	Manny Malhotra	2011-12	Derek Dorsett	2017-18	Sergei Bobrovsky
2006-07	Manny Malhotra	2012-13	Adrian Aucoin	2018-19	Nick Foligno





NHL THREE STARS OF THE MONTH

Month	Player	Notes

March 2009Rick Nash3rd Star – Tallied 10-7-17 in 15 games, including unassisted hat trick at Detroit on Mar. 7.March 2013Sergei Bobrovsky3rd Star – Went 9-2-3 with a 1.49 GAA, .950 SV% and three shutouts in 14 games.December 2014Sergei Bobrovsky3rd Star - Went 9-1-1 with a 2.13 GAA, .937 SV% and one shutouts in 10 games.December 2016Sergei Bobrovsky1st Star - Went 12-0-0 with a 1.75 GAA and .939 SV% in 12 games.

March 2017 Sergei Bobrovsky Arch 2019 Sergei Bobrovsky Sergei Bobrovsky 2nd Star - Went 9-1-1 with a 1.09 GAA, .967 SV% and four shutouts in 11 games. 2nd Star - Went 9-4-0 with a 1.74 GAA, .940 SV% and four shutouts in 13 games.

NHL ROOKIE OF THE MONTH

Month Player Notes

November 2002 Rick Nash Tallied 4-5-9 in 14 games and had first career two-goal game vs. NY Rangers on Nov. 9.

October 2008 Derick Brassard Collected 4-5-9 in 10 games to lead all rookies in scoring during the month.

November 2008 Steve Mason Went 5-2-1 with a 2.09 GAA, .919 SV% and two shutouts in eight games.

December 2008 Steve Mason Went 7-5-0 with a 1.41 GAA, .950 SV% and three shutouts in 12 games.

November 2016 Zach Werenski Posted 3-7-10 in 14 games to lead all rookie defensemen and fifth-T among all NHL blueliners in scoring.

NHL PLAYER/THREE STARS OF THE WEEK

Dec. 4-10, 2000	Marc Denis	2-0-1, 1.58 GAA, .953 SV% in three games
Mar. 12-18, 2001	Ron Tugnutt	2-0-0, 0.00 GAA, 1.000 SV% in two games
Feb. 23-29, 2004	David Vyborny	3-6-9 in four games
Jan. 23-29, 2006	David Vyborny	3-6-9 in four games

 Jan. 22-28, 2007
 Fredrik Norrena
 2nd Star – 2-0-0, 1.88 GAA, .949 SV% in two games

 Jan. 21-27, 2008
 Pascal Leclaire
 3rd Star – 2-0-0, 1.00 GAA, .968 SV% in two games

 Nov. 3-9, 2008
 Steve Mason
 2nd Star – 3-0-0, 2.61 GAA, .907 SV% in three games

 Dec. 29-Jan. 4, 2009
 Rick Nash
 1st Star – 2-7-9 in four games

 Mar. 2-8, 2009
 Rick Nash
 3rd Star – 4-2-6 in three games

 Jan. 4-10, 2010
 Mathieu Garon
 3rd Star – 3-0-0, 1.46 GAA, .940 SV% in three games

 Nov. 1-7, 2010
 Mathieu Garon
 2nd Star – 2-1-0, 1.01 GAA, .962 SV% in three games

 Nov. 15-21, 2010
 Rick Nash
 1st Star – 6-0-6 in three games

 Dec. 6-12, 2010
 Rick Nash
 3rd Star – 3-3-6 in three games

 Feb. 21-27, 2011
 Matt Calvert
 3rd Star – 5-1-6 in three games

Mar. 4-10, 2013 Sergei Bobrovsky 1st Star - 4-0-0, 0.77 GAA, .972 SV% in four games 3rd Star - 1-0-2, 0.62 GAA, .982 SV% in three games Mar. 11-17, 2013 Sergei Bobrovsky Apr. 8-14, 2013 1st Star - 3-0-0, 0.97 GAA, .971 SV% in three games Sergei Bobrovsky Mar. 3-9, 2014 Artem Anisimov 2nd Star -4-0-4 (incl. 3 GWG) in four games Mar. 10-16, 2014 Sergei Bobrovsky 1st Star - 2-0-1, 1.58 GAA, .950 SV% in three games Apr. 7-13, 2014 Ryan Johansen 3rd Star - 2-4-6 in four games

Dec. 1-7, 2014 Sergei Bobrovsky 2nd Star - 3-0-0, 1.62 GAA, .956 SV% in three games

Jan. 19-25, 2015 Ryan Johansen 1st Star - Tallied 2-2-4 in ASG debut and named MVP of 2015 All-Star Game

 Mar. 9-15, 2015
 Scott Hartnell
 1st Star - 5-0-5 in four games

 Mar. 23-29, 2015
 Cam Atkinson
 2nd Star - 4-3-7, +6 in three games

 Mar. 30-Apr. 5, 2015
 Nick Foligno
 3rd Star - 4-1-5 in three games

 Jan. 25-31, 2016
 Cam Atkinson
 2nd Star - 4-1-5 in two games

 Dec. 5-11, 2016
 Sam Gagner
 3rd Star - 3-3-6, +4 in three games

Feb. 27-Mar. 5, 2017
Sergei Bobrovsky
Nov. 27-Dec. 3 2017
Sergei Bobrovsky
Sergei Bobrovsky
Nov. 12-18, 2018
Feb. 18-24, 2019
Sergei Bobrovsky

2g-3a=5pts (gold)

OLYMPIC GAMES PARTICIPANTS

Canada

2010

Rick Nash

Year	Player	Team	Statistics (medal)	Year	Player	Team	Statistics (medal)
2006	Adam Foote	Canada	0g-1a=1pt	2010	Samuel Pahlsson	Sweden	0g-1a-1pt
2006	Rick Nash	Canada	0g-1a=1pt	2010	Fedor Tyutin	Russia	0g-2a=2pts
2006	Radoslav Suchy	Slovakia	1g-1a=2pts	2014	Fedor Tyutin	Russia	0g-0a=0pts
2006	David Vyborny	Czech Republic	1g-3a=4pts (bronze)	2014	Artem Anisimov	Russia	0g-0a=0pts
2010	Jan Hejda	Czech Republic	0g-0a=0pts	2014	Sergei Bobrovsky	Russia	1-0-1, 1.15 GAA, .952 SV%
2010	Milan Jurcina	Slovakia	0g-0a=0pts	2014	Nikita Nikitin	Russia	0g-1a=1pt
2010	Fredrik Modin	Sweden	0g-1a=1pt	2014	Marian Gaborik	Slovakia	DNP (Injured)

"JACKETS FANS" MOST VALUABLE PLAYER AWARD

Awarded to the player deemed "most valuable" to the team as voted by fans via online voting since 2006-07.

2006-07: Fredrik Norrena
2007-08: Rick Nash
2008-09: Steve Mason
2009-10: Rick Nash
2010-11: R.J. Umberger
2011-12: Derek Dorsett
2012-13: Sergei Bobrovsky
2013-14: Ryan Johansen
2014-15: Nick Foligno
2015-16: Boone Jenner
2016-17: Sergei Bobrovsky
2017-18: Artemi Panarin
2018-19: Cam Atkinson

"JOHN H. MCCONNELL" MOST COURAGEOUS PLAYER AWARD

Awarded to the player who "day in and day out exhibited hard work, dedication and a willingness to overcome obstacles in his commitment to the team," as voted by Blue Jackets players since 2006-07.

2006-07: Fredrik Modin
2007-08: Rick Nash
2008-09: Andrew Murray
2009-10: Jared Boll
2010-11: R.J. Umberger
2011-12: Derek Dorsett
2012-13: Sergei Bobrovsky
2013-14: Derek MacKenzie
2014-15: Sergei Bobrovsky
2015-16: Boone Jenner
2016-17: Sergei Bobrovsky
2017-18: Seth Jones
2018-19: Nick Foligno

OUTSTANDING DEFENSEMAN AWARD

Awarded to the team's top defenseman, as voted on by members of the local media since 2006-07.

2006-07: Rostislav Klesla
 2007-08: Jan Hejda
 2008-09: Jan Hejda
 2009-10: Kris Russell
 2010-11: Fedor Tyutin
 2011-12: Nikita Nikitin
 2012-13: Fedor Tyutin
 2013-14: James Wisniewski
 2014-15: David Savard
 2015-16: Ryan Murray
 2016-17: Seth Jones
 2017-18: Seth Jones
 2018-19

MOST IMPROVED PLAYER AWARD

Awarded to the player deemed to have improved the most during the course of the regular season, as voted by the team's television and radio broadcasters since 2006-07.

2006-07: Ole-Kristian Tollefsen 2007-08: Pascal Leclaire 2008-09: Marc Methot 2009-10: Kris Russell 2010-11: Derek MacKenzie 2011-12: Derek Dorsett 2012-13: Matt Calvert
2013-14: Ryan Johansen
2014-15: Nick Foligno
2015-16: Boone Jenner
2016-17: Alexander Wennberg
2017-18: Seth Jones
2018-19: Josh Anderson

THREE STARS AWARD

Awarded to the player who accumulated the most points in voting for the Three Stars of the Game throughout the course of the regular season (1st Star – 5 pts., 2nd Star – 3 pts., 3rd Star – 1 pt.) since 2000-01.

2002-03: Tyler Wright 2000-01: Ron Tugnutt 2001-02: Ray Whitney 2002-03: Marc Denis 2003-04: Rick Nash 2005-06: Rick Nash 2006-07: Rick Nash 2007-08: Rick Nash 2008-09: Steve Mason 2009-10: Steve Mason 2010-11: Rick Nash 2011-12: Steve Mason 2012-13: Sergei Bobrovsky 2013-14: Sergei Bobrovsky 2014-15: Sergei Bobrovsky 2015-16: Boone Jenner 2016-17: Sergei Bobrovsky 2017-18: Sergei Bobrovksy 2018-19: Cam Atkinson

COLUMBUS BLUE JACKETS PLAYER COMMUNITY SERVICE AWARD

Awarded to the player who went above and beyond off the ice in support of charitable initiatives benefiting those in need throughout the community, as selected by the Blue Jackets Foundation and community development staff since 2002-03.

2002-03: Tyler Wright 2003-04: Luke Richardson 2005-06: Manny Malhotra 2006-07: Jody Shelley 2007-08: Dan Fritsche 2008-09: Rick Nash 2009-10: R.J. Umberger 2010-11: Jared Boll 2011-12: Marc Methot 2012-13: Derek MacKenzie 2013-14: Derek MacKenzie 2014-15: Nick Foligno 2015-16: David Clarkson 2016-17: Nick Foliano 2017-18: Sergei Bobrovsky 2018-19: Nick Foligno

MEDIA INFORMATION



MEDIA INFORMATION



KAREN DAVIS <u>Director of Communications</u>

Karen Davis is the director of communications for the Columbus Blue Jackets and has spent the last 19 years leading and supporting publicity efforts of the club and Nationwide Arena. In her current role, she is responsible for non-hockey media relations and

publicity efforts. She also supports the club's team services initiatives, including the management of player appearance requests.

Davis originally joined Nationwide Arena as public relations manager in June 2000, three months prior to the facility's grand opening.

During her first ten years with the organization, she orchestrated public relations campaigns and served as the venue's primary media contact for the arena's numerous concerts, family shows and sporting events.

Before moving to Columbus, Davis spent six years with the Detroit Red Wings and two years at Detroit's Joe Louis Arena. She served in a variety of capacities with the club during her tenure that included back-to-back Stanley Cup championship seasons in 1996-97 and 1997-98.

A native of suburban Detroit, Davis is a graduate of Michigan State University.



GLENN ODEBRALSKI

Manager of Communications

Glenn Odebralski joined the Columbus Blue Jackets as manager of communications in August 2014 after spending the previous seven seasons with the Florida Panthers. In his current role, he assists in the creation of all hockey-related

media content including game notes and news releases as well as the management of interview requests and other initatives.

Prior to joining the Blue Jackets organization, Odebralski served as the senior manager of communications and digital media for Sunrise Sports & Entertainment,

the Florida Panthers and BB&T Center, overseeing various SS&E websites; creating and updating with written, video, photo and other content. He also helped direct media relations activities at home and on the road while providing daily hockey information.

A native of Corfu, N.Y., Odebralski, graduated from the State University of New York at Cortland with bachelor's degrees in sport management and business economics. He has also spent time in various grad assistant programs and internships, working for the Buffalo Sabres, Buffalo Bills, Batavia Muckdogs and the SUNY Cortland football team.

MEDIA CREDENTIALS

Press box seating at Nationwide Arena is assigned for each game. Requests for individual game passes will be issued on a priority basis to media on specific assignments only. Such requests should be submitted via email to Karen Davis at kdavis@BlueJackets.com no later than 5 p.m. the day before a home game. Photo ID will be required when picking up credentials. Media must visibly wear credentials

MEDIA ENTRANCE/CREDENTIAL PICKUP

Credentials can be picked up at the Tower Entrance, located on the south side of Nationwide Arena (corner of Nationwide and Marconi Blvds.) starting three hours prior to game time.

MEDIA PARKING

Media parking is available in the Arena District's Marconi Garage (245 Marconi Blvd., Columbus, OH 43215) for a reduced charge of \$5 per vehicle. This garage will require pre-paid parking using an online reservation system. Media members will receive a code upon confirmation of their requested credential from the Blue Jackets Communications Department. Media members can then visit www.arenadistrictparking.com and enter the code to receive the discounted rate. Purchasers may either print their parking pass or receive it on their mobile phone to present to the attendant upon arrival and exit. Additional media parking is available for \$5 at Lot H, located on Brodbelt Lane, just west of Express Live! and across the street from Huntington Park.

DINING FACILITIES

The Media Dining Room is located on the event level of Nationwide Arena. Admittance to this area is restricted to Blue Jackets game night staff, working media, visiting team and League officials. Please show your credential to the attendant for entrance. Meals will be served prior to all home games. The cost is \$10 per person (cash only).

GAME DAY INTERVIEWS

If the team has a morning skate, players and Head Coach John Tortorella will be available at its conclusion. When the team does not hold a morning skate, requested players will be available 2 1/2 hours prior to game time outside the team dressing room and John Tortorella will meet the media 1 1/4 hours before the contest.

NO AUTOGRAPHS DURING MEDIA ACCESS PERIODS.

BROADCAST & LIVE SHOTS

Blue Jackets player and coach requests for that night's broadcast or live shots should be arranged prior to the end of the team's morning skate on game day if at all possible. If an intermission request is to be made during the course of the game, please notify a member of the Communications Department staff as soon as possible prior to the end of the period

POST-GAME INTERVIEWS

Both team dressing rooms will be open to the media no later than five minutes after the game. Head Coach John Tortorella will meet with the media in the press conference room, located down the hall from team dressing rooms, as soon as all player interviews have concluded.

PRESS BOX

The press box is located above sections 213-219 on the south/southeast side of Nationwide Arena. An elevator is located near the ticket office. Private booths are assigned for NHL off-ice officials (PL023), video replay officials (PL027), home TV (PL019) and radio (PL018), visiting TV (PL020) and radio (PL021), as well as visiting team management (PL022). On most nights, two booths (PL014 and PL015) will be designated for print media.

PHOTOGRAPHY

Requests for photo credentials will be handled the same way as media passes. Photo positions are limited and will be assigned by the Blue Jackets Communications Department. Photographers must comply with space assignments and shooting regulations established by the club and the NHL and shoot from designated areas only.

PRACTICE:

The Blue Jackets conduct practices either at Nationwide Arena or the OhioHealth Ice Haus, the club's practice facility. Unless a team meeting is called, Head Coach John Tortorella will hold his media availability followed by an open dressing room. Requests for interviews to be conducted at a location other than Nationwide Arena or outside regularly scheduled accessibility periods must be arranged through the Blue Jackets Communications Department.

STATISTICIANS

Television and radio rightsholders who need statisticians to assist with their broadcasts must contact the Blue Jackets Communications Department at least 24 hours in advance of the game. Statisticians will be available and require compensation for their services.

PRESS BOX MICROSITE ON BLUEJACKETS.COM

The Blue Jackets "Press Box" microsite on Blue Jackets.com provides media and fans the latest comprehensive information on the team in one place. The "Press Box" contains links to club press releases, recent news articles, daily clips, game notes, post-game notes, post-game audio, weekly reports, media guides and season in review guides. Visit the site at Blue Jackets.com/Press Box. Media can also get the latest updates via the PR twitter account @Blue Jackets PR.

GAME NOTES

Complete sets of NHL game notes will be available in the Press Room and Press Box on game days. NHL game notes, along with League statistics, will also be available online at BlueJackets.com/PressBox and NHLmedia.com. A weekly report will also be distributed and available online each Monday during the season by 5 p.m. ET. If members of the media are not currently receiving team news via e-mail and would like to be added to the club's distribution list, please contact Glenn Odebralski at godebralski@BlueJackets.com.

STAFF CONTACT INFORMATION

The Blue Jackets office number is (614) 246-4625. To reach members of the Communications Department:

Todd Sharrock (@ToddSharrock) Vice President of Communications & Team Services (614) 246-4157 / tsharrock@BlueJackets.com

Karen Davis (@KarenDavisCBJ) Director of Communications (614) 246-4310 / kdavis@BlueJackets.com

Glenn Odebralski (@GlennOdebralski) Manager of Communications (614) 246-0288 / godebralski@BlueJackets.com

Jeff Carpenter Communications Assistant jcarpenter@BlueJackets.com



NHL COMMISSIONER GARY B. BETTMAN



DEPUTY COMMISSIONER BILL DALY

NHL NEW YORK OFFICE & NHL ENTERPRISES, L.P.

1185 Avenue of the Americas, 15th Floor New York, NY 10036 Phone: 212-789-2000 Fax: 212-789-2020

NHL MONTREAL OFFICE

1800 McGill College Avenue Suite 2600 Montreal, Que. H3A 3J6 Phone: 514-841-9220

NHL TORONTO OFFICE

50 Bay Street, 11th Floor Toronto, Ont. M5J 2X8 Phone: 416-359-7900 Fax: 416-981-2779

..Gary B. Bettman

EXECUTIVE Commissioner:..

Deputy Commissioner:	William Daly
Senior Executive Vice President of Hockey Operations:	Colin Campbell
COMMUNICATIONS	
Executive Vice President:	Gary Meagher
Senior Vice Presidents:	John Dellapina, Jon Weinstein
Vice President, Corporate Communications:	Jennifer Neziol
Senior Director:	Greg Inglis
Senior Director, Corporate Communications:	Nirva Milord
Directors:	Brad Klein, Jennifer Moad, Julie Young
Senior Manager:	Josh Bernstein, Jasmine Ghafour

STATISTICS & INFORMATION

Vice Presidents:	Benny Ercolani, Russ Levine
Senior Manager:	Trevor Bjergso
Managers:	Brendon Crossman, Nick Carafa, Stuart McComish, Scott Rodgers

EVENT COMMUNICATIONS & PLAYER DEVELOPMENT

Senior Vice President:	Jamey Horan
Director:	
Senior Manager:	David Keon
Manager:	
Coordinators:	Megan Cooper, Sam Gilbert, Gina Morra
Assistant:	Emily Campbell

NHL SOCIAL

Director, Social Media:	Sean Dennison
Senior Manager, Social Media Platforms:	David Klatt
Senior Manager, Social Media Content:	Chris Ackroyd
Manager, Social Content & Community Management:	Kevin Baumer
Managers, Social Media/Social Media Marketing:	Rebecca Friedman/Peter Bottini
Coordinators, In-Game Social Media:	Andrew Boehmer, Dylan Cooper
Coordinator International Social Media:	Malorie Buccigross

REFEREES	Coordinator, Internation	ai Sociai Media:			Naiorie Buccigross
Name	Number	Kozari, Steve	40	Peel, Tim	20
Anderson, Reid *	49	Lambert, Pierre		Pochmara, Brian	16
Blandina, Brandon *	39	L'Ecuyer, Frederick	17	Pollock, Kevin	
Brenk, Jacob	26	Lee, Chris	28	Rank, Garrett	7
Charron, Francis	6	Luxmore, Thomas John	21	Rehman, Kyle	
Chmielewski, Tom	18	MacDougall, Peter	38	Rooney, Chris	5
Dunning, Mitch *	43	Markovic, Michael *	47	Schlenker, Chris	3
Dwyer, Gord	19	McCauley, Wes		Schrader, Brandon *	46
Furlatt, Eric	27	McIsaac, Jon	2	Skilliter, Graham	
Halkidis, Beaudry *	48	Meier, Brad		South, Furman *	44
Hanson, Trevor		Morton, Dean	36	St-Laurent, Francois	8
Hebert, Ghislain	22	Nicholson, Kendrick	30	St. Pierre, Justin	12
Hebert, Jean		O'Donnell, Conor *	39	Sutherland, Kelly	11
Joannette, Marc	25	O'Halloran, Dan	13	Syvret, Corey *	
Kelly, Dan *	45	O'Rourke, Dan	9	Walsh, lan	
LINESMEN					
Name	Number	Fournier, Julien *	56	Murphy, Brian	93
Alphonso, Shandor	52	Galloway, Ryan	82	Murray, Jonny	95
Amell, Derek		Gawryletz, Brandon	64	Nagy, Kory	
Baker, Tyson *	88	Gawryletz, Travis	67	Nansen, Derek	70
_					

93
93
95
97
70
94
65
73
84
92
51
60
61
90

^{*} indicates minor league official

2019-20 CRITICAL DATES

SEPTEMBER

26 20	19 Kraft Hockeyville™ USA: Detroit vs. St. Louis
-------	--

(Calumet Colosseum, Calumet, Mich.)

29 NHL Global Series Challenge™: Chicago vs. Eisbären Berlin

(Mercedes-Benz Arena, Berlin, Germany)

30 NHL Global Series Challenge™: Philadelphia vs. Lausanne HC

(Vaudoise Arena, Lausanne, Switzerland)

OCTOBER

1 0	pening da	v plaving r	osters set (5	p.m. ET)
1 0	perining da	y piaying n		P.111. L 1

Opening night of 2019-20 NHL regular season (4 games)
 St. Louis Blues raise Stanley Cup banner (vs. Washington)

4 2019 NHL Global Series™: Chicago vs. Philadelphia (O2 Arena,

Prague, Czech Republic)

5 Buffalo Home Opener for 50th Anniversary Season at KeyBank

Center (vs. New Jersey)

9 Vancouver Home Opener for 50th Anniversary Season at Rogers

Arena (vs. Los Angeles)

21 NHL Alumni Awards Gala – Honorees: TBA (Scotiabank Centre,

Toronto, Ont.)

26 2019 Tim Hortons NHL Heritage Classic™: Calgary at Winnipeg

(Mosaic Stadium, Regina, SK)

NOVEMBER

1 20	111	Et alla ca	C	A	A 4
1-30	Hockey	Flants	Cancer	Awareness	wontn

8 & 9 2019 NHL Global Series™: Buffalo vs. Tampa Bay (Ericsson Globe,

Stockholm, Sweden)

15 Hockey Hall of Fame Game: Boston at Toronto

18 Hockey Hall of Fame Induction Ceremony (Toronto, Ont.):

Inductees: Guy Carbonneau, Vaclav Nedomansky, Hayley Wickenheiser and Sergei Zubov (Player category); Jim Rutherford,

Jerry York (Builder category); Frank Brown, Jim Hughson (Media

honorees).

19 NHL General Managers' Meeting (NHL Toronto Office, Toronto,

Ont.)

26 NHL Founders Day (1917)

29 2019 NHL Thanksgiving Showdown™: NY Rangers at Boston

DECEMBER

1 Si	anina daadlina	for Group 2 fre	a agents (5	nm FT)
1 51	anına deadiine	for Group 2 fre	e adents (5	p.m. E i)

9-10 NHL Board of Governors Meeting (Pebble Beach, Calif.)

12 U.S. Hockey Hall of Fame Induction and Celebration of Lester

Patrick

19 102nd Anniversary of League's first games played

19-27 Holiday roster freeze in effect: For all players on an NHL active

roster, injured reserve, or with non-roster and injured non-roster status as of midnight (local time) Dec. 19, a roster freeze shall apply through midnight (local time) Dec. 27, with respect to waivers, trades and loans, subject to the exceptions provided for

in CBA Article 16.5 (d).

Holiday break (no scheduled practices – dressing rooms closed)

26-Jan. 5 IIHF World Junior Championship (Ostrava/Trinec, Czech Republic)

JANUARY

24-26

1	2020 Bridgestone NH	I Winter Classic®:	Nashville at Dallas (The

Cotton Bowl, Dallas, Tex.)

Week of 13th NHL Central Scouting Mid-Season Rankings release

16 CHL/NHL Top Prospects Game (FirstOntario Centre, Hamilton,

Ont.)

20 USA Hockey's annual All-American Prospects Game (USA Hockey

Arena, Plymouth, Mich.)

23-26 NHL All-Star Break (no games played)

23-25 No scheduled practices – dressing rooms closed

24 2020 NHL All-Star Skills Competition™ (Enterprise Center, St. Louis,

Mo.)

JANUARY (cont.)

25 2020 Honda NHL All-Star Game (Enterprise Center, St. Louis, Mo.)
 26-27 2020 AHL All-Star Classic (Citizens Business Bank Arena, Ontario, Calif.)

27 NHL regular season resumes

FEBRUARY

1-29 NHL Celebrates Black History Month

Hockey Day in Canada (all 7 Canadian NHL Clubs in action)
 20th Annual Scotiabank Hockey Day in Canada (Host:

Yellowknife, NT)

15 2020 NHL Stadium Series™: Los Angeles at Colorado (U.S. Air Force

Academy's Falcon Stadium, Colorado Springs, Colo.)

16 Hockey Day in America

16-23 Hockey Week Across America (USA Hockey)

24 2020 NHL Trade Deadline (3 p.m. ET)

MARCH

NHL Celebrates Gender Equality Month

2-4 NHL General Managers' Meeting (Boca Raton, Fla.)

27-29 NCAA Men's Ice Hockey Regionals

APRIL

1-31

1-30 NHL Celebrates Earth Month

4 Last day of 2019-20 regular season (15 games) Week of 6th NHL Central Scouting Final Rankings release

8 Stanley Cup Playoffs begin

9-11 NCAA Frozen Four (Little Caesars Arena, Detroit, Mich.)

16-26 IIHF Under-18 World Championship (Ann Arbor/Plymouth, Mich.)

TBD 2020 NHL Draft Lottery

MAY

8-24 IIHF World Championship (Zurich/Lausanne, Switzerland) 22-31 2020 CHL Memorial Cup (Prospera Place, Kelowna, B.C.)

JUNE

1-30 NHL Celebrates Pride Month

1-6
2020 NHL Scouting Combine (Buffalo, N.Y.)
13
Last possible day for 2020 Stanley Cup Final
17
2020 NHL Awards™ (Las Vegas, Nev.)
26-27
2020 NHL Draft™ (Bell Centre, Montreal, Que.)

JULY

1 Free agency begins (12 p.m. ET)

5 Deadline for player-elected salary arbitration notification (5 p.m.

FT)

6 Deadline for club-elected salary arbitration notification (5 p.m. ET)

20-Aug. 4 Salary arbitration hearings held

AUGUST

6 Deadline for salary arbitration decisions to be rendered



FLA 7:00

CHI 5:00

2019-2020 COLUMBUS BLUE JACKETS

MON

TUE

ALL TIMES EASTERN & SUBJECT TO CHANGE

FRI

FRI

SUN MON TUE WED THU SAT SUN WED THU SAT 2 JAN SJ 1:00 SEPT BOS 7:00 21 ★ PIT 2:00 8 10 11 15 16 **17**★ 18 **19**★ 20 5 VGK 10:00 **BUF** LA PIT ANA SJ 7:00 7:00 10:30 10:00 10:30 25★ BUF 22 ★ 23 24 26 12 13 15 17 28 14 18 **27**★ 16 NJ 7:00 **BOS** CAR NJ 7:00 STL 7:00 3:30 7:00 7:00 30 20 21 29 ***** 19 22 23 24 25 STL 5:00 **OPENING NIGHT WPG** NHL NHL NYR 7:00 7:30 ΔSW **ASW** 4 1 2 3 26 27 28 29 30 31 OCT TOR PIT NHL 7:00 **ASW** 8 9 10 12 FEB **BUF CAR BUF ANA** 7:00 7:00 7:00 1:00 15 17 13 14 19 16 18 2 3 5 8 4 6 FLA DAL СНІ NYI MTL DET COL 7:00 7:00 8:30 7:00 2:00 7:00 7:00 21 TOR 7:00 25 20 22 23 24 26 9 11 12 15 10 13 14 CAR 7:00 NYR 7:00 PHI TB 7:30 **BUF** 7:00 7:00 27 28 29 30 31 17 18 19 20 21 22 16 PHI 7:00 **EDM** NJ PHI NSH 7:00 6:00 8:00 24 OTT 7:00 23 25 26 27 29 28 NOV STL CGY MIN MIN 8:00 7:00 7:00 8:00 8 3 6 **MAR** ARI 9:00 COL 9:00 **VGK** 7:00 10 11 13 14 12 15 16 2 3 4 CGY 5 6 STL 7:00 MTL VAN **EDM** 7:00 7:00 8:30 10:00 17 20 21 DET 7:00 22 18 19 23 9 10 14 11 13 8 12 WPG 7:00 PIT 7:00 NSH 7:00 MTL VAN 7:00 10:00 25 OTT 7:00 24 26 28 29 30 15 17 18 20 27 16 19 21 PHI 7:00 PIT 7:00 NYI BOS **WSH** TOR 7:00 7:00 7:00 7:00 27 TB 7:00 22 23 24 25 26 28 DEC NJ 7:00 NYR 7:00 DAL 8:00 6 29 31 30 ARI **NYR** FLA NYI 7:00 7:00 7:00 7:00 10 11 8 12 13 14 1 4 3 2 **APR** OTT WSH PIT ТВ CAR 7:00 7:00 1:00 7:30 15 16 17 18 19 20 21 **WSH DET** LA ИJ 7:00 7:00 7:00 7:30 **★ PRESEASON** HOME **AWAY** 22 23 24 25 26 27 28 **NYI** 7:00 WSH 7:00 102 (FOX) OHIO **№NBC**SN 29 30 31