COLUMBUS BLUE JACKETS 2017-18 MEDIA GUIDE





WE MARCH WITH THE BLUE JACKETS

WE MARCH WITH YOU





Official sponsor of the Fans

TABLE OF CONTENTS



Table of Contents	4 6-7 8 9 ernor10
HOCKEY OPERATIONS	
Jarmo Kekalainen, General Manager	15
Hockey Operations Management	16-17
Scouting Staff Profiles	18-21
John Tortorella, Head Coach	
Coaching Staff Profiles	23-25
Medical Staff Profiles	26-27
Athletic Training & Equipment Staff Profiles	
75 =	
CLUB INFORMATION	
Community Programs / Blue Jackets Foundation	30-31
Fan Development	32
OhioHealth Ice Haus / Chiller Ice Rinks	33
Columbus Blue Jackets Winter Park	
Nationwide Arena	
Arena Map & Directions	36
Blue Jackets Television & Radio	37-38
PLAYERS	
2017-18 Organizational Roster	40-41
Josh Anderson	42-43
Cam Atkinson	
Oliver Bjorkstrand	
Sergei Bobrovsky	48-49
Matt Calvert	
	50-51
Brandon Dubinsky	52-53
Brandon Dubinsky Nick Foligno	52-53 54-55
Brandon Dubinsky Nick Foligno Markus Hannikainen	52-53 54-55 56-57
Brandon Dubinsky	52-53 54-55 56-57 58-59
Brandon Dubinsky	52-53 54-55 56-57 58-59 60-61
Brandon Dubinsky	52-53 54-55 56-57 58-59 60-61 62-63
Brandon Dubinsky	52-53 54-55 56-57 58-59 60-61 62-63
Brandon Dubinsky	52-53 54-55 56-57 68-59 60-61 62-63 64-65
Brandon Dubinsky Nick Foligno Markus Hannikainen Scott Harrington Boone Jenner Jack Johnson Seth Jones Joonas Korpisalo Tyler Motte	52-53 54-55 56-57 60-61 62-63 64-65 66-67
Brandon Dubinsky Nick Foligno Markus Hannikainen Scott Harrington Boone Jenner Jack Johnson Seth Jones Joonas Korpisalo Tyler Motte Ryan Murray	52-53 54-55 56-57 60-61 62-63 64-65 66-67 68-69
Brandon Dubinsky Nick Foligno Markus Hannikainen Scott Harrington Boone Jenner Jack Johnson Seth Jones Joonas Korpisalo Tyler Motte Ryan Murray Markus Nutivaara	52-53 54-55 58-59 60-61 62-63 64-65 66-67 68-69 70-71
Brandon Dubinsky Nick Foligno Markus Hannikainen Scott Harrington Boone Jenner Jack Johnson Seth Jones Joonas Korpisalo Tyler Motte Ryan Murray Markus Nutivaara Artemi Panarin	52-53 54-55 56-57 60-61 62-63 64-65 66-67 68-69 72-73
Brandon Dubinsky Nick Foligno Markus Hannikainen Scott Harrington Boone Jenner Jack Johnson Seth Jones Joonas Korpisalo Tyler Motte Ryan Murray Markus Nutivaara Artemi Panarin David Savard	52-53 54-55 56-57 60-61 62-63 64-65 66-67 70-71 72-73
Brandon Dubinsky Nick Foligno Markus Hannikainen Scott Harrington Boone Jenner Jack Johnson Seth Jones Joonas Korpisalo Tyler Motte Ryan Murray Markus Nutivaara Artemi Panarin David Savard Jordan Schroeder	52-53 54-55 56-57 60-61 62-63 64-65 68-69 70-71 72-73 74-75
Brandon Dubinsky Nick Foligno Markus Hannikainen Scott Harrington Boone Jenner Jack Johnson Seth Jones Joonas Korpisalo Tyler Motte Ryan Murray Markus Nutivaara Artemi Panarin David Savard Jordan Schroeder Lukas Sedlak	52-53 54-55 56-57 60-61 62-63 64-65 68-69 70-71 72-73 74-75 78-79
Brandon Dubinsky Nick Foligno Markus Hannikainen Scott Harrington Boone Jenner Jack Johnson Seth Jones Joonas Korpisalo Tyler Motte Ryan Murray Markus Nutivaara Artemi Panarin David Savard Jordan Schroeder	52-53 54-55 56-57 60-61 62-63 64-65 68-69 72-73 74-75 78-79 80-81

/italy Abramov / Andre Benoit	07	0.
Paul Bittner / Alex Broadhurst	88-	'8'
Zac Dalpe / Pierre-Luc Dubois		
Cameron Gaunce / Jacob Graves		
Matiss Kivlenieks / Dean Kukan		
Jordan Maletta / Sonny Milano		
Nick Moutrey / John Ramage	100-1	U
Justin Scott / Kole Sherwood		
Blake Siebenaler / Doyle Somerby	104-1	0
Calvin Thurkauf / Sam Vigneault		
Emil Bemstrom / Tyler Bird		
Johnathan Davidsson / Vladislav Gavrikov		
Kale Howarth / Elvis Merzlikins		
Carson Meyer / Andrew Peeke		
Kevin Stenlund	1	12
Robbie Stucker / Daniil Tarasov	1	13
Alexandre Texier / Peter Thome		
Veeti Vainio / Daniel Zaar		
Cleveland Monsters (AHL Affiliate)		
,, ,, ,, ,		
2016-17 SEASON IN REVIEW		
ZOIO-I/ JEASON IN REVIEW	110 1	2
Final NHL Standings & Leaders	119-1	2
NHL Team Rankings		
Blue Jackets Season Notes		
CBJ Final Statistics		
CBJ Even/PP/SH/Home/Road Statistics		
CBJ Time On Ice & Face-Off Percentage		
CBJ Game-by-Game Results	132-1	33
CBJ Statistical Breakdown	134-1	35
CBJ Highs & Lows	136-1	37
CBJ Injury Report		
CBJ Transactions	138-1	39
VS. THE NHL		
All-Time Record vs. Other Clubs	1	/. :
Last 10 Games vs. Other Clubs		
Anaheim Ducks		
Arizona Coyotes		
Boston Bruins	140-1 1/0 1	4
DOSION DI UINS	140-1 150-1	47
Buffalo Sabres	150-1	ט כי
Calgary Flames	152-1	5.
Carolina Hurricanes		
Chicago Blackhawks	156-1	57
Colorado Avalanche	158-1	59
Dallas Stars	160-1	6
Detroit Red Wings		
Edmonton Oilers		
Florida Panthers		
Los Angeles Kings	168-1	69
Minnesota Wild	170-1	7
	172-1	73
Montreal Canadiens		
Montreal Canadiens	174-1	/:
Montreal Canadiens Nashville Predators		
Montreal Canadiens Nashville Predators New Jersey Devils	176-1	77
Montreal Canadiens Nashville Predators New Jersey Devils New York Islanders	176-1 178-1	77 79
Montreal Canadiens	176-1 178-1 180-1	77 79 8
Montreal Canadiens	176-1 178-1 180-1 182-1	77 79 87 83
Montreal Canadiens	176-1 178-1 180-1 182-1 184-1	77 79 83 83

San Jose Sharks19	90-191
Tampa Bay Lightning 19	
Toronto Maple Leafs19	
Vancouver Canucks1	
Vegas Golden Knights	
Washington Capitals	
Winnipeg Jets2	J2-203
RECORD BOOK	
All-Time Statistics	
Record by Season	21-223
Individual Leaders by Season	
Top Single Seasons	27-229
Team Records	
Player Records	
2015-16 Statistics, Notes, Results	
2014-15 Statistics, Notes, Results	
2013-14 Statistics, Notes, Results	
2012-13 Statistics, Notes, Results	
2011-12 Statistics, Notes, Results	
2010-11 Statistics, Notes, Results2	
2009-10 Statistics, Notes, Results20	50-261
2008-09 Statistics, Notes, Results20	52-263
2007-08 Statistics, Notes, Results	
2006-07 Statistics, Notes, Results	
2005-06 Statistics, Notes, Results	
2003-04 Statistics, Notes, Results	
2002-03 Statistics, Notes, Results	72-273
2001-02 Statistics, Notes, Results	
2000-01 Statistics, Notes, Results	/6-2//
PLAYOFFS	
2017 Playoff Statistics	270
2014 Playoffs Statistics	200
2009 Playoffs Statistics	
All-Time Playoffs Statistics & Leaders	32-283
Playoffs Team Records	
Player Records, Personnel & Franchise Firsts	
rayer records, rersonner a ranemse rinsts	3, 20,
HISTORY	
John H. McConnell	291
About the Blue Jackets	
Franchise Timeline	
All-Time Transactions	
All-Time Player Register 3	
All-Time Numerical Roster	24-326
NHL Draft History33	27-330
Personnel & Franchise Firsts	31-333
Blue Jackets Honor Roll & Team Awards 33	34-337
MEDIA INFORMATION	
CBJ Communications Staff & Media Information	
NHL Directory / Roster of Officials / Critical Dates 34	40-341

CREDITS

Columbus Blue Jackets Communications Department

VP of Communications & Team Service	sTodd Sharrock
Director of Communications	Karen Davis
Manager of Communications	Glenn Odebralski
Editorial Assistance	Jacob Myers

Columbus Blue Jackets Creative Services Department

Manager of Advertising & Creative Service	s Jack Lyttle
Senior Graphic Designer	Jason Duignan
Graphic Designer	Cassie Good

Photography

Jamie Sabau/Getty Images; Greg Bartram, Cleveland Monsters, Scott Rovak/Getty Images

The information contained in this publication was compiled by the Columbus Blue Jackets Hockey Club and is intended for the personal or editorial use of the media and fans. Any commercial use of this information is prohibited without the written consent of the Columbus Blue Jackets Hockey Club.

All NHL and team logos depicted within this publication are the property of NHL Enterprises, Inc. and the respective teams and may not be reproduced from commercial purposes without that prior written consent of NHL Enterprises, Inc.





2017-18 COLUMBUS BLUE JACKETS

SUN FRI MON TUE **WED** THU SAT

FRI SUN MON TUE **WED** THU SAT

SEPT

17	18	¹⁹ CHI ★ 7:00	²⁰ STL ★ 8:00		²³ CHI ★ 8:30
²⁴ NSH ★ 3:00		²⁶ STL ★ 7:00		²⁸ NSH ★ 8:00	³⁰ PIT ★ 3:00

OCT

1	2	3	4	5	⁶ NYI	⁷ CHI
			OPENIN	IG NIGHT	7:00	8:30
8	9	¹⁰ CAR 7:00	11	12	¹³ NYR 7:00	¹⁴ MIN 8:00
15	16	¹⁷ WPG 8:00	18	¹⁹ TB 7:00	20	²¹ LA 7:00
22	23	24	²⁵ BUF 8:00	26	²⁷ WPG 7:00	²⁸ STL 8:00
29	30 BOS	31				

NO	V		1	² FLA 7:30	3	⁴ TB 7:00
5	⁶ NYR 7:00	⁷ NSH 7:00	8	9	¹⁰ CAR 7:00	¹¹ DET 7:00
12	13	¹⁴ MTL 7:30	15	16	¹⁷ NYR 7:00	18
19	²⁰ BUF 7:00	21	²² CGY 7:00	23	²⁴ OTT 7:00	25
26	²⁷ MTL 7:30	²⁸ CAR 7:00	29	30		

DE					¹ ANA 7:00	² WSH 7:00
3	4	⁵ NJ 7:00	6	7	⁸ NJ 7:00	⁹ ARI 7:00
10	11	¹² EDM 7:00	13	¹⁴ NYI 7:00	15	¹⁶ CAR 7:00
17	¹⁸ BOS 7:00	19	²⁰ TOR 7:30	²¹ PIT 7:00	22	²³ PHI 7:00
24	25	26	²⁷ PIT 7:00	28	²⁹ OTT 7:30	30
³¹ TB 6:00						

ALL TIMES LISTED AS EASTERN & SUBJECT TO CHANGE

	1	² DAL 8:30	3	4 COL 9:00	5	6
FLA 5:00	8 TOR 7:00	9	10	¹¹ BUF 7:00	¹² VAN 7:00	13

ΙΛΝ

		8:30		7:00		
⁷ FLA 5:00	8 TOR 7:00	9	10	¹¹ BUF 7:00	¹² VAN 7:00	13
14	15	16	17	¹⁸ DAL 7:00	19	20
21	22	²³ VGK 10:00	24	²⁵ ARI 9:00	26	27
28	29	30 MIN	31			

FEI	8			1	² SJ 7:00	³ NYI 7:00
4	5	⁶ WSH 7:00	7	8	⁹ WSH 7:00	¹⁰ NJ 7:00
11	12	¹³ NYI 7:00	¹⁴ TOR 7:00	15	¹⁶ PHI 7:00	17
¹⁸ PIT 6:00	19	²⁰ NJ 7:00	21	²² PHI 7:00	23	²⁴ CHI 7:00
25	²⁶ WSH 7:00	27	28			

MA	R			¹ LA 10:30	² ANA 10:00	3
⁴ SJ 9:00	5	⁶ VGK 7:00	7	⁸ COL 7:00	⁹ DET 7:00	10
11	¹² MTL 7:00	13	14	¹⁵ PHI 7:00	16	¹⁷ OTT 7:00
18	¹⁹ BOS 7:00	²⁰ NYR 7:00	21	²² FLA 7:00	23	²⁴ STL 7:00
25	26	²⁷ EDM 9:00	28	²⁹ CGY 9:00	30	³¹ VAN 4:00

APR

1	2	³ DET ⁴	⁵ PIT 7:00	⁶ 7 NSH 8:00
			7 100	0.00

★ PRESEASON

HOME

AWAY

























COLUMBUS BLUE JACKETS

200 W. Nationwide Blvd., Columbus OH 43215 Phone: (614) 246-4625 • Fax: (614) 246-4007

OWNERSHIP/SENIOR MANAGEMENT

Majority Owner/Governor:	John P. McConnell
President/Alternate Governor:	Mike Priest
President of Hockey Operations/Alternate G	overnor: John Davidson

EXECUTIVE STAFF - BUSINESS OPERATIONS

Senior Vice President/Chief Revenue Officer: Ca	meron Scholvin
Senior Vice President/General Counsel:	Greg Kirstein
Senior Vice President/Chief Financial Officer:	T.J. LaMendola
Vice President, Ticket Sales & Service:	Joe Andrade
Vice President, Community Relations & Executive Dir	ector,
Columbus Blue Jackets Foundation:	.Kathryn Dobbs
Vice President, Digital Marketing & Media:	Marc Gregory
Vice President, Marketing:	J.D. Kershaw
Vice President, Communications & Team Services:	. Todd Sharrock
Vice President, Corporate Sponsorships:	Ryan Shirk

HOCKEY OPERATIONS

General Manager:	Jarmo Kekalainen
Assistant General Manager:	Bill Zito
Director of Player Personnel:	Basil McRae
Director of Hockey Administration:	Josh Flynn
Assistant to the General Manager:	Tom Bark
Director of High Performance:	Nelson Ayotte
Hockey Operations Advisor:	Fredrik Modin
Assistant General Manager, Cleveland Monst	ters: Blake Geoffrion
Director of Amateur Scouting:	Ville Siren
Director of European Scouting:	Josef Boumedienne
Assistant Director of Amateur Scouting:	Chris Morehouse
Amateur Scouts: Mike Anto	novich, Simon Barrette,
Marshall Davidson, Greg Drechsel, Derek Gir	nnell, Stephane Leblanc,
Phil McRae, Dave Peters, Milan	Tichy, Boris Yemelyanov
Pro Scouts:Peter Dineen,	Bob Halkidis, John Hill,
Doug MacDonald, Sar	n McMaster, Rich Sutter
Pro Video Coordinator:	
Head Athletic Trainer:	•
Assistant Athletic Trainers:Nate	s Goto, Chris Strickland
Equipment Manager:	Tim LeRoy
Assistant Equipment Manager:	
Equipment Assistant:	Jason Stypinski
Executive Assistant:	Beth Carlisle

COACHING STAFF

Head Coach:	John Tortorella
Assistant Coaches: Brad Lars	en, Kenny McCudden, Brad Shaw
Goaltending Coach:	Ian Clark
Strength & Conditioning Coach:	Kevin Collins
Video Assistant Coach:	Dan Singleton
Development Coaches:	Gregory Campbell, Chris Clark
European Development Coach:	Jarkko Ruutu
Skating Consultant:	Lee Harris

CORPORATE DEVELOPMENT & PREMIUM SEATING

Senior Director of Partner Activation/Premium Service:Becky Coffey
Director of Corporate Partnerships: Craig Smith
Corporate Partnership Account Executives:Justin Baldinger
Marc Gosselin, Sam Morgan, Doug Vinc
Partnership Activation Specialists:Samantha Hagan
Caleb Horsley, Victoria King, Molly Taylor
Premium Seating Specialists:Brenna Frattaroli, Paige Shephero
Premium Seating Manager:Trent Gerhar
Premium Seating Account Executive:Morgan Obendorfer

COMMUNICATIONS & TEAM SERVICES

Director of Communications:	Karen Davis
Manager of Communications:	Glenn Odebralski
Manager of Team Services:	Julie Gamble
Communications Assistant:	Chris Krenn

COMMUNITY RELATIONS & FAN DEVELOPMENT

Director of Fan Development & Community Programs:	Andee Boiman
Manager of Fan Development:	Joel Siegman
Manager of CBJ Foundation:	Darla Owens
Manager of Education & Community Partnerships: Miche	lle Brueggeman
Manager of Mascot Services:	Jason Zumpano
Coordinator, Community Relations & Foundation:	Meredith Bush

GAME OPERATIONS & EVENT PRESENTATION

Ex. Producer & Senior Director of Event Presentation:	Derek Dawley
Senior Manager of Event Presentation:	Lynn Truitt
Senior Editor/Producer:	David Traube
Production Manager:	.Andy Hookman
Broadcast Engineer:	Rick Shepherd
Producer/Videographer:	Tanner Smith

MARKETING

Director of Marketing:	Jim Riley
Manager of Marketing:	Ben Harrison
Manager of Advertising & Creative Services:	Jack Lyttle
Senior Graphic Designer:	Jason Duignan

DIGITAL MARKETING & MEDIA

Director of Digital Marketing & Analytic	s: Jeff Eldersveld
CRM Manager:	Amy French
Digital & Social Media Coordinators:	. Allie Dosmann, Carson Reider
Digital Media Coordinator:	Adam Carro
CRM Coordinator:	Mary Lynn Berilla

HUMAN RESOURCES & LEGAL

Director of Human Resources:	Becky Magaw
Payroll Assistant:	Karen Albert
Staff Counsel:	Pete Lovins
Paralegal:	Ken Erney
Human Resources Generalist:	Katherine Schuette
Administrative Assistant:	Heidi Gibbs

FINANCE & INFORMATION TECHNOLOGY

Director of Finance/Controller:	Joe Rudolf
Director of Information Technology:	Jim Connolly
Senior Accountant:	Zachary Kramer
Staff Accountant:	Nora Ludwig
Accounts Payable Coordinator:	Heather Benintendi
Systems Analyst:	Matthew DeStephen
Technical Support Specialist:	Brad Zarnoch

TICKET SALES & OPERATIONS

Senior Director of Ticket Sales:Drew Ribarcha	ak
Director of Ticket Operations: Mark Me	tz
Director of Service & Retention:Kelly Jone	es
Inside Sales Manager: Justin Dur	nn
Group Sales Manager: Dani Ne	əll
Season Ticket Services Manager: Carmelo Marzul	
Ticket Operations Manager:Kevin O'Mallo	еу
Ticket Operations Coordinators: Stephen Humphries, Matt K	ill
Ticket Sales Coordinator:	
Season Ticket Sales Account Executives:Noah Heibe	ŀr,
Matthew Hogan, Joshua Latzko, Jacob Welto	er
Season Ticket Service Coordinators: Emily Auker, Maxwell Cohe	n,
Cody Craig, Amanda Crandell, Jared Crockett, Richard Grimsha	
Group Event Specialists:Leah Cover, Alexa Edward	ls,
Grant Jamieson, Patrick Reilly, Malinda Smi	th
Inside Sales Representatives: Taylor Campbell, Andrew Cousinea	ıu,
Myrasia Flowers, Brendan Henry, Kathryn Hoots, Chelsea Kempto	on
Jordan Key, Ari Kowalski, Karly Lewis, Alec Snide	er

BROADCASTING

Director of Broadcasting:	Russ Mollohan
FOX Sports Ohio Play-By-Play Announcer:	Jeff Rimer
FOX Sports Ohio Color Analyst:	Jody Shelley
Radio Play-By-Play Announcer:	Bob McElligott
TV Hosts/Reporter:Bill Davidge, Brian Giesen	schlag/Dave Maetzold

ARENA MANAGEMENT

General Manager:	Mike Gatto
Associate General Manager:	Derek Smith
Associate General Manager, Ticketing & A	Administration: Cait Schumann
Assistant General Manager, Operations	:Mark Greiner
Director of Arena Operations:	Brad Cleveland
Director of Event Production:	Matt Berens
Director of Guest Services & Event Secu	ırity: Michael Hunter
Senior Accountant:	Michael Fullen
Chief Engineer:	Kevin Herron
Conversion Manager:	Todd Martin
Box Office Manager:	Dennis Novak
Guest Services Manager:	Elizabeth Fisher
Event Manager:	Meagan Yanczura
Xen Riggs Facility & Event Management	Assistant: Theresa Greco
Ice Technician:	lan Huffman
Audio/Video Engineer:	Jeff Baumgartner
Electrician:	
Housekeeping Supervisors:	J.R. James, Roger Penick, Jr.
Conversion Supervisor:	Robert Beach
Maintenance Supervisor:	
General Operations Supervisor:	Adam McClung
Maintenance:	Paul Van Culin, Jacob Winner
Engineers: Mike Perakis, [
Painters:	,
Ticket Sellers:	Moneet Davis, Christy Swaim
Administrative Assistant:	Jessica Lindsey-Shaw
Receptionists: Aaron Alston, Ch	ristina Steiner, Dara Winegard






JOHN P. MCCONNELL MAJORITY OWNER, GOVERNOR

John P. McConnell is chairman and chief executive officer of Worthington Industries. He is majority owner of the Columbus Blue Jackets National Hockey League franchise and chairman emeritus of the Columbus Blue Jackets Foundation. The foundation uses the unique resources of its professional athletes, coaches and staff to improve the quality of life throughout central Ohio.

McConnell is active in numerous community organizations and currently serves on the board of directors for OhioHealth. He has served on the boards of the Greater Columbus Chamber of Commerce, Nationwide Children's Hospital, the YMCA and the Columbus Zoological Association.

Worthington Industries is a leading global diversified metals manufacturing company with 2016 fiscal year sales of \$2.8 billion. Headquartered in Columbus, Worthington is North America's premier value-added steel processor, providing customers with wide ranging capabilities, products and services for a variety of markets including automotive, construction and agriculture; a global leader in manufacturing pressure cylinders for industrial gas and cryogenic applications, CNG and LNG storage, Cryogenic transportation and storage and alternative fuel tanks, oil and gas equipment, and consumer products for camping, grilling, hand torch solutions and helium balloon kits; and a manufacturer of operator cabs for heavy mobile industrial equipment; laser welded blanks for light weighting applications; automotive racking solutions; and through joint ventures, complete ceiling grid solutions; automotive tooling and stampings; and steel framing for commercial construction. Worthington employs approximately 10,000 people and operates 80 facilities in 11 countries.

Founded in 1955, the company operates under a long-standing corporate philosophy rooted in the golden rule. Earning money for its shareholders is the first corporate goal. This philosophy serves as the basis for an unwavering commitment to the customer, supplier, and shareholder, and as the company's foundation for one of the strongest employee-employer partnerships in American industry.





MIKE PRIEST PRESIDENT, ALTERNATE GOVERNOR

Michael Priest was named president of the Columbus Blue Jackets on April 19, 2007. As the club's top business executive, he oversees all aspects of the franchise operations and serves as an alternate governor for the club on all National Hockey League-related matters. He has also served as the president of JMAC, Inc., the parent company of the Blue Jackets, since 2001.

Priest joined JMAC, Inc. as vice president, controller in 1996 and was promoted to vice president and chief financial officer in 1997. JMAC, Inc. is the private family holding company of John P. McConnell and the McConnell family, majority owner of the Blue Jackets. JMAC, Inc. also directs numerous investments and charitable activities for the McConnell family.

Priest began his career in 1986 with the public accounting firm of Meaden & Moore, CPAs. During his tenure with Meaden & Moore, he earned his Certified Public Accountant certificate and achieved partner level.

A native of south central Ohio, Priest graduated cum laude from The Ohio State University with a bachelor's degree in business administration in 1986. He currently serves on the board of directors for Delaware County Bank & Trust as well as the Executive Committee for the Greater Columbus Sports Commission. Priest is one of four managing board members for Columbus Arena Management, LLC (CAM). CAM is the management company for Nationwide Arena.





JOHN DAVIDSON PRESIDENT OF HOCKEY OPERATIONS, ALTERNATE GOVERNOR

John Davidson was named president of hockey operations and alternate governor of the Columbus Blue Jackets in October 2012 and in his role oversees all hockey operations activities for the club. In his six seasons with the club, Columbus has posted a 193-148-35 record (.560), including a franchise-best mark of 50-24-8 (108 pts) in 2016-17; back-to-back 40-win campaigns in 2013-14 and 2014-15; three consecutive winning seasons for the first time in franchise history from 2012-15; and a pair of Stanley Cup Playoff berths.

He joined the Blue Jackets after serving as the president of hockey operations of the St. Louis Blues from 2006-12. During his tenure, the Blues averaged 39 wins and 90 points, including a 49-22-11 record, 109 points and a Central Division title in 2011-12.

One of hockey's most respected figures and the current chairman of the Hockey Hall of Fame selection committee, Davidson has enjoyed a long and distinguished career that spans four decades. Prior to his successful stint with the Blues, he was the longtime analyst for New York Rangers games on Madison Square Garden Network (MSG), as well as various NHL national broadcast partners in the United States and Canada. His outstanding work during a 20-plus year broadcasting career earned him numerous honors.


In 2009, he received the prestigious Foster Hewitt Memorial Award for outstanding contributions as a hockey broadcaster by The Hockey Hall of Fame and was inducted on Nov. 9, 2009. The NHL and USA Hockey honored Davidson with the Lester Patrick Award for his contributions to ice hockey in the United States in March 2004. He also won two New York Emmy Awards for "Outstanding On-Camera Achievement" in 2001 and 1995 and was part of MSG's Rangers broadcast team that won the CableACE Award for "Outstanding Live Event Coverage" in 1994.

Davidson began his broadcast career with MSG in 1983 and then spent two years on the popular "Hockey Night in Canada" from 1984-86. He rejoined MSG prior to the 1986-87 season, beginning a partnership with Rangers play-by-play announcer Sam Rosen that concluded following the 2005-06 season. During that time, Davidson also served as NBC's analyst for the NHL All-Star Game from 1990-93 and was lead analyst for the network's hockey coverage at the 1992 (Albertville, France), 1994 (Lillehammer, Norway), 1998 (Nagano, Japan), 2002 (Salt Lake City) and 2006 (Torino, Italy) Winter Olympic Games. He worked for TBS at the 1990 Goodwill Games, contributed to ABC's coverage of the NHL in 1994 and served on the number-one broadcast team with Mike Emrick for FOX's coverage of the NHL regular season, All-Star Games and Stanley Cup Playoffs and Finals from 1995-1999.

In addition, his work included several All-Star Games and Stanley Cup Finals for OLN, ESPN and SportsChannel, the 1991 Canada Cup for "Hockey Night in Canada" and the 1996 World Cup of Hockey for FX. He served as ESPN's studio analyst for the 1993 Stanley Cup Playoffs. The 2005-06 season marked his final season in the broadcast booth on OLN (now NBC Sports Network) and NBC.

Davidson enjoyed a successful junior career as a goaltender with the Calgary Centennials prior to being selected by the Blues with their first pick, fifth overall, in the 1973 Entry Draft. That year, he became the first goaltender to go directly from junior hockey to the NHL as he appeared in 39 games with St. Louis during the 1973-74 season. After two years with the Blues, he joined the Rangers in June 1975 and went on to play eight seasons in New York. In 1978-79, he went 20-15-4 with a 3.52 goals-against average in 39 games and then went 11-7 with a 2.28 goals-against average in 18 playoff games to lead the Rangers to the Stanley Cup Finals. He was forced to retire due to injuries during the 1982-83 season.

Davidson was born on Feb. 27, 1953 in Ottawa, Ontario and raised in Calgary, Alberta. He and his wife, Diana, are the parents of two daughters, Lindsay and Ashley and welcomed two grandsons in 2016.





CAMERON SCHOLVIN SENIOR VICE PRESIDENT AND CHIEF REVENUE OFFICER

Cameron Scholvin is the senior vice president and chief revenue officer for the Columbus Blue Jackets. He rejoined the organization in August 2016 after previously serving as the club's senior vice president of corporate development from 2008-12.

Scholvin spent the past four years as the regional vice president, Midwest region for IMG College from 2012-16. In that role, he oversaw relationships with 14 universities, including BCS schools Ohio State, Michigan, Nebraska,

Notre Dame, Kansas and Cincinnati, as well as the Mid-American Conference. He managed IMG College's sponsorship development and partnership marketing efforts to help build the university partner brands while driving significant revenue to the schools.

In his previous stint with the Blue Jackets, he was responsible for the coordination of all sales and service initiatives in the areas of corporate partnerships and premium seating. Scholvin joined the club after spending 11 years with the Orlando Magic, where he served as vice president of corporate partnerships for both the NBA franchise and its official training facility, the RDV Sportsplex. He began his tenure with the Magic as a member of the corporate sales team before being elevated to director of the department.

The Muncy, Pennsylvania native is a graduate of Princeton University. Currently residing in Columbus, he and his wife, Rebekah, are the parents of sons, Tate, Charles, Maverick, and daughter, Elizabeth.



GREG KIRSTEINSENIOR VICE PRESIDENT AND GENERAL COUNSEL

Greg Kirstein has been the senior vice president and general counsel of the Columbus Blue Jackets since 1998, when the then-NHL expansion franchise opened its doors for business. In that role, Kirstein serves on the Club's executive staff and oversees the team's legal and human resources departments. Kirstein joined the Club after practicing for 16 years as a litigator and sports lawyer. His law firm experience includes Vorys, Sater, Seymour and Pease (1982-87); Squire, Sanders and Dempsey (now Squire, Patton & Boggs) (1987-93) and Ray, Alton and

Kirstein (1993-98), while also representing Minor League Baseball's Columbus Clippers and the East Coast Hockey League's Columbus Chill.

A Pittsburgh native, Kirstein received his B.A. in Journalism from The Ohio State University in 1977 and spent three years as a sports writer with The Pittsburgh Press and Miami Herald. Kirstein graduated from the Duquesne University School of Law in 1982. He took a one-year hiatus from practicing law to serve as the assistant athletic director at Temple University from 1985-86.

Kirstein was also one of the original founders and board members of Chiller LLC, the parent company of the Blue Jackets' suburban ice rinks, and served as its president from 1998-2000. He is heavily involved in the community, serving for the past 11 years as the commissioner of the Capital Hockey Conference and serving statewide on the Hockey Advisory Committee for the Ohio High School Athletic Association.

Kirstein has also taught sports law at Ohio State's Moritz College of Law for the past six years and serves as the secretary of the Columbus Blue Jackets Foundation. In 2016, he received the Duquesne University Law School's Distinguished Alumnus Award. He was also named Columbus Business First's Top Corporate Counsel in 2012.

Additionally, he serves as the Athletic Department representative to the Duquesne Alumni Board of Governors. He and his wife, Joyce, reside in Dublin and are the parents of adult children, Katie and Matt.



T.J. LAMENDOLA SENIOR VICE PRESIDENT AND CHIEF FINANCIAL OFFICER

T.J. LaMendola joined the Columbus Blue Jackets in 1999 as director of finance and was named chief financial officer for the organization in July 2001. His responsibilities include the oversight of budgeting, forecasting, financial reporting, internal controls, risk management and information technology for the Blue Jackets. In addition to his duties with the club, he also serves as the treasurer for the Columbus Blue Jackets Foundation and

is a member of the National Hockey League Pension Society Board of Directors.

LaMendola came to the Blue Jackets from Karrington Health Inc., where he served as the controller for the \$50 million public company and was responsible for day-to-day finances from 1997-99. He began his career in public accounting with Deloitte & Touche LLP and spent nearly five years specializing in both manufacturing and service organizations.

A native of Dayton, Ohio, LaMendola attended Miami University in Oxford and earned a bachelor's degree in accounting in 1992. He became a Certified Public Accountant a year later. He and his wife, Sue, are the parents of three sons, Nicholas, Christopher and Andrew. The family resides in Dublin.



JOE ANDRADE VICE PRESIDENT OF TICKET SALES AND SERVICE

Joe Andrade was named the vice president of ticket sales and service for the Columbus Blue Jackets in April 2013. He currently oversees strategy, recruiting, sales training and development for all ticket sales and service.

Before joining the Blue Jackets, Andrade spent the previous five years as the senior director of ticket sales for the National Basketball Association's Orlando Magic from 2008-13. Prior to his stint with the Magic, he worked for the Los Angeles Clippers, serving as the director of ticket sales from 2004-08. He also held similar positions

with the Miami Heat and New Orleans Hornets. Andrade's sales experience in major league sports also includes time as the director of inside sales and group sales for Major League Baseball's Tampa Bay Rays.

A native of Cohasset, Massachusetts, Andrade received a bachelor's degree in sports management from the University of Massachusetts in 1997. He and his wife, Liz, have been proud foster parents through the Bair Foundation for the past two years and currently reside in Dublin.



KATHRYN DOBBS VICE PRESIDENT OF COMMUNITY RELATIONS AND EXECUTIVE DIRECTOR, COLUMBUS BLUE JACKETS FOUNDATION

Kathryn Dobbs is the vice president of community relations for the Columbus Blue Jackets and leads the team's philanthropic arm as executive director of the Columbus Blue Jackets Foundation. In this dual role, Dobbs directs all aspects of the franchise's community-centric activities including fundraising, grant-making, community outreach, and volunteerism. Additionally, Dobbs oversees fan development with an emphasis on growing the

game of hockey in Central Ohio. In 2017, Dobbs was named 40 Under 40 by Columbus Business First and the Blue Jackets Foundation was the recipient of the Outstanding Foundation Award by the Association of Fundraising Professionals Central Ohio chapter.

Prior to joining the Blue Jackets, Dobbs most recently served as vice president of philanthropy for YMCA of Central Ohio. Previously, the University of North Georgia graduate spent more than a dozen years as a senior-level executive with the YMCA organization in multiple locations around the United States. During her tenure within the YMCA organization, Dobbs worked with non-profit boards to train and engage volunteers in cause-driven programs and executed nationally and internationally recognized marketing and fundraising campaigns.

Dobbs' scope of experience also includes the development and management of innovative fundraising and promotional programs, multichannel communication campaigns, and high-profile events. She is a native of Thunder Bay, Ontario and currently lives in suburban Columbus with her daughter, Myah.



MARC GREGORY VICE PRESIDENT OF DIGITAL MARKETING AND MEDIA

Marc Gregory was named the vice president of digital marketing and media for the Columbus Blue Jackets in July 2011. In his current role, he is responsible for the club's overall digital strategy including website, social media, mobile initiatives, customer relationship management, research and analytics. In addition, Gregory oversees the club's broadcast department and partnerships with television rights holder FOX Sports Ohio, flagship station Sports Radio 97.1 The Fan, and Blue Jackets Radio Network affiliates.

Gregory joined the organization as director of advertising and promotions in 1999, was promoted to executive director of marketing in 2004 and was named vice president of marketing in May 2006.

Gregory came to Columbus after spending five years with the LPGA's Giant Eagle Classic. He began his stint as a sales/marketing and operations coordinator before serving as the senior tournament coordinator directing the sales, marketing, public relations and operations efforts surrounding the event.

A native of Youngstown, Ohio, Gregory is a 1994 graduate of the University of Michigan, where he served as the hockey sports information director while working in the university's athletic department. He and his wife, Melissa, are the parents of daughters, Emerson and Kellyn, and son, Vincent. The family resides in Powell.



J.D. KERSHAW VICE PRESIDENT OF MARKETING

J.D. Kershaw was named vice president of marketing for the Columbus Blue Jackets in July 2011 and oversees the organization's event and partnership marketing efforts, as well as its advertising, creative services, event presentation and promotions initiatives. He joined the organization prior to the inaugural 2000-01 season as the director of fan development and was promoted to director of marketing & fan development in 2006.

Kershaw joined the Blue Jackets after spending two years working for the National Hockey League's European office from 1998-2000. Prior to that, he served as a marketing manager for the San Jose Sharks from 1994-97.

A native of Niagara Falls, Ontario, Kershaw received a bachelor's degree in public policy from Hamilton College, where he was also a member of the school's hockey team. He and his wife, Kimberly, are the parents of a son, Trebor, and daughters, Jadia and Clara Mac. The family resides in Lewis Center.



TODD SHARROCK VICE PRESIDENT OF COMMUNICATIONS AND TEAM SERVICES

Todd Sharrock serves as the vice president of communications and team services for the Columbus Blue Jackets. In his role, he is responsible for the club's media relations and publicity initiatives, editorial content and the production of team publications, as well as team services efforts that include the coordination of team travel, player relocation and serving as a liaison between the club's business and hockey operations departments.

Sharrock joined the Blue Jackets in February 2000 as director of communications, was named executive director of communications in July 2005 and promoted to vice president of public relations in May 2006. In addition to his current responsibilities, he has been actively involved in the club's community relations programs, as well as the development and implementation of its website operations and social media initiatives.

Sharrock came to Columbus after spending five seasons with the International Hockey League's Houston Aeros from 1994-99. He also served as a media relations consultant for Houston NFL Holdings LLC during its successful bid to acquire an expansion National Football League franchise (Texans). Prior to his stint in Houston, he served as the assistant director of public relations for the NHL's Dallas Stars during the 1993-94 season and began his career as director of public relations with the Dallas Freeze of the Central Hockey League in 1992.

A native of Galion, Ohio, he attended The Ohio State University, where he earned a bachelor's degree in journalism and a master's degree in sport management and was a student assistant in the sports information office.

Sharrock currently serves on the Board of Commissioners for the Greater Columbus Sports Commission and is a past member of the National Hockey League Public Relations Advisory Council. He and his wife, Krystal, are the parents of a son, Landry, and daughter, Maggie. The family resides in New Albany.



RYAN SHIRK VICE PRESIDENT OF CORPORATE PARTNERSHIPS

Ryan Shirk was named vice president of corporate partnerships for the Columbus Blue Jackets in December 2016. Shirk, who had a previous five-year stint with the National Hockey League club, returned to Coumbus after spending two seasons as director of corporate partnerships with the Cleveland Browns. With the Browns, he helped the NFL club record numbers related to new sponsorship sales.

During his initial tenure with the Jackets from 2010-15, Shirk served as an account executive before being promoted to director of corporate development. He originally came to Columbus after working in both the NBA and Major League Baseball with the New Orleans Hornets and Tampa Bay Rays, respectively, as a top performing account executive in ticketing, premium seating and sponsorship sales.

A native of Toledo, Ohio, Shirk earned a bachelor's degree in business management from Grove City College of Grove City, Pennsylvania. He and his wife, Tiffaney, are the parents of two daughters, Vivian and Audrey.

HOCKEY OPERATIONS





JARMO KEKALAINEN GENERAL MANAGER

Jarmo Kekalainen was named the third general manager in Columbus Blue Jackets history on February 13, 2013. Since his arrival, the Blue Jackets have enjoyed their best stretch in club history, posting the best record in franchise history in 2016-17 (50-24-8; 108 pts); back-to-back 40-win campaigns in 2013-14 and 2014-15; three-straight winning seasons for the first time in franchise history from 2012-15; and a pair of Stanley Cup Playoff berths.

Kekalainen has also served as assistant general manager for Finland's World Cup of Hockey 2016 team and at the 2014 Olympic Games in Sochi, Russia, where the squad won a bronze medal. He arrived in Columbus after a stint as the president and general manager of Jokerit in the Finnish Elite League from 2010-13.

Kekalainen spent eight seasons with the St. Louis Blues from 2002-10. He joined the club as director of amateur scouting and was named assistant general manager and director of amateur scouting in 2005. In that role, he was involved in all facets of hockey operations, including professional scouting efforts and overseeing the club's amateur scouting and draft preparations. During his eight years in St. Louis, the Blues drafted players such as David Backes, Roman Polak, David Perron, T.J. Oshie, Patrik Berglund and Alex Pietrangelo.

Kekalainen was a member of the Ottawa Senators organization from 1995-2002, serving as director of player personnel for three years and also overseeing the amateur draft and the club's scouting efforts in Europe. While working with the Senators, he also served as general manager of IFK Helsinki in the Finnish Elite League from 1995 to 1999 and led the club to the league championship in 1998.

As a player, Kekalainen appeared in 55 career NHL games with the Senators and Boston Bruins during a six-year career. A left wing, he scored five goals and added eight assists for 13 points with 28 penalty minutes, including a career-high 1-5-6 and 14 penalty minutes in 28 games with the Senators during the 1993-94 season. He also played in the American Hockey League and his native Finland before wrapping up his playing career with Vasteras IK in the Swedish Elite League in 1994-95.

Before signing with the Bruins, Kekalainen played two seasons at Clarkson University from 1987-89. He was named to the Eastern Collegiate Athletic Conference First All-Star Team after tallying 19-25-44 and 47 penalty minutes in 31 games during the 1988-89 season. He also represented Finland at the 1986 World Junior Championships and the 1991 Canada Cup Tournament.

Kekalainen was born on July 3, 1966 in Tampere, Finland. He has a bachelor's degree in management from Clarkson University and a master's in business marketing from the University of Tampere.

He and his wife, Tiina, are the parents of daughters, Emilia and Sofia.





BILL ZITO ASSISTANT GENERAL MANAGER

Bill Zito was named assistant general manager of the Columbus Blue Jackets on Aug. 12, 2013 and brings nearly three decades of experience encompassing a variety of aspects of the game of hockey to the organization. Since joining the Blue Jackets, he has been an integral part of the club's management team in the areas of contract negotiations, scouting and player evaluation, salary cap management and budgeting. He also is the general manager of the 2016 Calder Cup champion Lake Erie Monsters, Columbus' American Hockey League affiliate, and was a

member of the management team for the USA Hockey National Team that won a bronze medal at the 2015 IIHF World Hockey Championships. Zito joined the Blue Jackets after using scouting as a platform to build Acme World Sports into one of the top hockey agencies in the business. In 2013, Forbes ranked Acme as the eighth-most valuable hockey agency in the world with almost \$200 million in contracts under management. In 2007, The Hockey News lauded Zito in their "genius" issue for his scouting prowess, noting his ability to uncover late-round or undrafted, lesser-known players as well as the top picks. As the agency's founder and president, he represented players such as Vezina Trophy and Conn Smythe Trophy winner Tim Thomas, Vezina Trophy winner Tuukka Rask, Vezina Trophy finalist Antti Niemi and All-Stars Kimmo Timonen and Brian Rafalski.

He is a graduate of Yale University, where he played varsity hockey from 1984-87. After a one-year stint playing hockey in Europe, Zito attended law school at the University of Wisconsin and during that time served as an assistant coach for the Badgers hockey team. Upon earning his law degree, he practiced appellate litigation and sports law in Chicago before founding Acme in 1995.

Zito was born on September 16, 1964 in Pittsburgh, Pennsylvania. He and his wife, Julie, are the parents of twin daughters, Gigi and Frankie, and son, Billy.



BASIL McRAE DIRECTOR OF PLAYER PERSONNEL

Basil McRae was named the Blue Jackets' director of player personnel on July 6, 2016, rejoining the club after originally serving as a scout in 2013-14.

McRae, who has been a part owner of the Ontario Hockey League's London Knights since 2000, also spent the past two years as alternate governor and general manager of the club. Last season, London captured OHL and Memorial Cup championships. Prior to his original stint in Columbus, McRae served as a scout for the St. Louis Blues for five seasons.

In addition to nearly two decades of scouting experience, McRae played 16 seasons in the NHL between 1981-96, registering 53 goals and 83 assists for 136 points with 2,453 penalty minutes in 576 games with the Quebec Nordiques, Toronto Maple Leafs, Detroit Red Wings, Minnesota North Stars, Tampa Bay Lightning, St. Louis Blues and Chicago Blackhawks. The Beaverton, Ontario native was a fifth round pick of Quebec in the 1980 NHL Draft.

He and his wife, Jill, are the parents of son, Philip, and daughter, Alexandra.



JOSH FLYNN DIRECTOR OF HOCKEY ADMINISTRATION

Josh Flynn is the director of hockey administration for the Columbus Blue Jackets. He is responsible for assisting in all facets of the hockey operations department, including salary cap management, contract negotiations and research, salary arbitration, statistical research and strategic planning, and he is the club's liaison to the National Hockey League regarding matters pertaining to the NHL-NHLPA collective bargaining agreement.

Flynn joined the Blue Jackets hockey operations department in June 2008 after spending the previous two seasons with KO Sports Agency in Denver, Colorado, where he worked on contract negotiations for several NHL players represented by the agency.

Flynn was born on December 8, 1982 in Toronto, Ontario. He received a bachelor's degree in political science from the University of Toronto in 2004 and earned his Juris Doctorate from the Sturm College of Law at the University of Denver in 2007.

HOCKEY OPERATIONS



TOM BARK ASSISTANT TO THE GENERAL MANAGER

Tom Bark joined the Columbus Blue Jackets' hockey operations department in 2015. He currently serves as the assistant to the general manager and is responsible for assisting the senior hockey operations staff with player evaluation, hockey research and development, data analytics and strategic planning.

He previously spent three years with Acme World Sports as an associate specializing in regulatory compliance, player evaluation and global market dynamics. Bark was born in Seoul, South Korea and raised in Toronto. He

earned his Juris Doctorate from Moritz College of Law at The Ohio State University in 2017. He is a 2013 graduate of Lake Forest College, where he was a three-year captain of the hockey team, receiving MVP and Conference All-Academic honors in each respective year.



NELSON AYOTTE DIRECTOR OF HIGH PERFORMANCE

Nelson Ayotte joined the Columbus Blue Jackets in July 2016 as high performance consultant and now serves as the club's director of high performance.

Ayotte joined the Blue Jackets after spending the previous 11 seasons with the St. Louis Blues as their strength and conditioning coach. He is recognized as one of the top sports performance training coaches in the world and is a level five rating with the National Canadian Coaching Program which is its highest rating. Out of one million

coaches, only 76 have finished the program since 1974.

Ayotte was chosen as Canadian coach of the year in 1998 and Quebec coach of the year in 1998, 1999 and 2000. He also won the Canadian Military Land Forces Coach of the Year in 2002. Ayotte has coached with Canadian National teams, US Olympic track and field, and worked with several professional athletes in the NHL, NFL, MLB, NBA and PGA. He has lectured on training methodology across North and South America and also in Europe. Ayotte is an innovator of sports training and holistic physical fitness with several supplement products and training systems to his credit. He graduated from the International Coaching School of the University of Victoria B.C and is a Master-course conductor of the National Coaching Institute of Montreal, Quebec. Nelson and his wife, Esther, have two sons, Jeremy and Nicolas.



BLAKE GEOFFRIONASSISTANT GENERAL MANAGER, CLEVELAND MONSTERS

Blake Geoffrion was named assistant general manager of the Cleveland Monsters on July 19, 2016 after spending two of the previous three seasons as a professional scout with the Blue Jackets.

The native of Brentwood, Tennessee registered eight goals and five assists for 13 points with 34 penalty minutes in 55 career NHL games with the Nashville Predators and Montreal Canadiens from 2010-12. He also appeared in 84 AHL games with Milwaukee and Hamilton, notching 21-43-64 and 59 penalty minutes.

Nashville's first pick, 56th overall, in the 2006 NHL Draft, Geoffrion collected 55-59-114 and 147 career NCAA games in four seasons at the University of Wisconsin from 2006-10. Geoffrion won the Hobey Baker Award as the top collegiate player in the nation in 2009-10 after recording 28-22-50 in 40 games for the Badgers in 2009-10. He also helped Team USA capture bronze at the 2007 IIHF World Junior Championships and gold at the 2006 IIHF World U18 Championships. He and his wife, Katelyn, reside in Chicago.



FREDRIK MODIN HOCKEY OPERATIONS ADVISOR

Former Columbus Blue Jackets foward Fredrik Modin joined the organization as a hockey operations advisor prior to the 2015-16 season. He notched 232-230-462 and 453 penalty minutes in 898 career NHL games with the Blue Jackets, Toronto Maple Leafs, Tampa Bay Lightning, Los Angeles Kings, Atlanta Thrashers and Calgary Flames. He appeared in 176 games with Columbus between 2006-10 and tallied 39-46-85 and 110 penalty minutes while also serving as an alternate captain from 2008-10. He spent six seasons with the Lightning, collecting 145-

141-286 and 224 penalty minutes in 445 games from 1999-2006, helping the club capture the franchise's first Stanley Cup in 2004. Toronto's third pick, 64th overall, in the 1994 Draft, he began his NHL career with the Maple Leafs in 1996-97.

Modin also represented Sweden at various world tournaments and is member of the Triple Gold Club, winning gold at the 1998 IIHF World Championships and 2006 Olympic Games to go with the Stanley Cup in 2004. Modin also participated at the 2010 Olympics and 1996, 2000 and 2001 IIHF World Championships. He and his wife, Linda are the parents of son, Jesper, and daughter, Ida. The family resides in Dublin, Ohio.



VILLE SIREN DIRECTOR OF AMATEUR SCOUTING

Ville Siren was named director of amateur scouting of the Columbus Blue Jackets on July 6, 2016 after serving as the club's head amateur scout since joining the club on July 8, 2013.

Siren spent nine seasons as a member of the St. Louis Blues scouting staff from 2003-13. During that time, he was instrumental in the club's selection of current NHL players such as Vladimir Tarasenko (1st Rd., 2010), Lars Eller (1st Rd., 2007), Patrik Berglund (1st Rd., 2006), Nikita Nikitin (5th Rd., 2004) and Roman Polak (6th Rd., 2004).

Prior to joining the Blues, he spent the 2002-03 season working with Tampere of the Finnish Elite League and scouted for the Washington Capitals from 1999-2002. A defenseman, Siren was selected by the Hartford Whalers in the second round, 23rd overall, of the 1983 NHL Draft and made his NHL debut with the Pittsburgh Penguins during the 1985-86 season. He went on to register 14 goals and 68 assists for 82 points with 276 penalty minutes in 290 career NHL games with the Penguins and Minnesota North Stars from 1985-90.

He also played nine seasons in Finland, Sweden and Switzerland before retiring in 1999, and represented Finland in numerous international competitions including the 1984 and 1992 Olympic Games, 1987 and 1991 Canada Cup tournaments, 1983 and 1984 World Junior Championships and 1985, 1991 and 1993 World Championships. Siren was born on Feb. 11, 1964 in Tampere, Finland. He is the father of a son, Viktor.



JOSEF BOUMEDIENNE DIRECTOR OF EUROPEAN SCOUTING

Josef Boumedienne was promoted to director of European scouting on July 6, 2016 after originally joining the Blue Jackets as its European scout on July 8, 2013.

Boumedienne retired from hockey in 2013 following a 17-year playing career in North America and Europe that concluded with HC Slovan Bratislava in the Kontinental Hockey League. After being selected by New Jersey in the fourth round, 91st overall, in the 1996 NHL Draft, he played in the NHL and American Hockey League from 2000-04 and 2007-09, collecting 4-12-16 and 36 penalty minutes in 47 career NHL games with New Jersey, Tampa Bay and Washington and

33-143-176 and 443 penalty minutes in 295 career AHL games. He also played in Sweden, Finland, Switzerland and Russia during his career and represented Sweden at the 1997 and 1998 World Junior Championships.

Boumedienne was born on Jan. 12, 1978 in Stockholm, Sweden. He and his wife, Petra, are the parents of three sons, Sami, Sascha and Wilson.



CHRIS MOREHOUSE ASSISTANT DIRECTOR OF AMATEUR SCOUTING

Chris Morehouse was named assistant director of amateur scouting of the Columbus Blue Jackets on July 6, 2016. He most recently served as a pro scout for the club after originially joining the Jackets' scouting department as an amateur scout in 2013.

Morehouse joined the Blue Jackets after graduating from St. Thomas University in Fredericton, New Brunswick. As a player, Morehouse spent three seasons with the Moncton Wildcats of the Quebec Major Junior Hockey League from 2005-08. He played professionally for two seasons in the ECHL and Central Hockey League from 2009-11 before playing

two seasons and earning his degree at St Thomas. Morehouse is a native of Saint John, New Brunswick. He currently lives in Canton, Michigan with his wife, Ashley, their son, Judson, and their two dogs.



MIKE ANTONOVICH AMATEUR SCOUT

Mike Antonovich joined the Columbus Blue Jackets as an amateur scout in 2014. Prior to joining Columbus, he served as an amateur scout with the St. Louis Blues from 1997-2014 and served as an assistant coach in the International Hockey League, coaching the Minnesota Moose in 1995-96 and Phoenix Roadrunners in 1996-97.

He played 14 seasons as a professional between 1972-96 and recorded 10 goals and 15 assists for 25 points with 37 penalty minutes in 87 career NHL games with the Minnesota North Stars, Hartford Whalers and New Jersey Devils from 1975 to 1984.

Selected by the Minnesota North Stars with their eighth selection, 113th overall, at the 1971 NHL Draft, he spent most of his career in the WHA, tallying 182-188-370 and 195 penalty minutes in 486 career games with the Minnesota Fighting Saints, Edmonton Oilers and New England Whalers from 1972-79 after playing at the University of Minnesota for three seasons. He is a native of Calumet, Minnesota.



MARSHALL DAVIDSON AMATEUR SCOUT

Marshall Davidson was hired by the Blue Jackets as an amateur scout on July 16, 2013. He had spent the previous five seasons serving in a similar capacity within the St. Louis Blues organization.

A native of Calgary, Alberta, Davidson has extensive coaching experience, having been involved with various Bantam and Midget AAA programs in western Canada for over 25 years. He served behind the bench alongside current president and CEO of Hockey Canada, Tom Renney, with the Columbia Valley Rockies of the Kootenay International Jr. Hockey

League for several years, helping to guide the team to back-to-back Keystone Cup championships in the late-1980s. Marshall and his wife, Barb, have two children, Heather and Robbie.



PETER DINEEN PRO SCOUT

Peter Dineen has served as a pro scout for the Columbus Blue Jackets since 1999. Prior to joining the organization, he served as a pro scout for the Boston Bruins from 1997-99. He spent the previous three seasons as the director of player personnel for the Houston Aeros of the International Hockey League.

The Ottawa, Ontario native served a one-year stint as the head pro scout for the Florida Panthers in 1993-94 and also served in scouting roles with the Philadelphia Flyers and Minnesota North Stars.

A former eighth round pick by the Flyers in the 1980 Draft, Dineen spent much of his 11-year career in the AHL and also logged games in the NHL with the Los Angeles Kings and Detroit Red Wings.

Dineen comes from a very respected hockey family. His father, Bill, is a longtime scout who served as head coach of the Flyers and World Hockey Association Houston Aeros and won a pair of Stanley Cup championships as a player with the Detroit Red Wings (1954, 1955). His brothers, Kevin, Gord, Shawn and Jerry all played professionally and remain active in the game. He and his wife, Brandy, are the parents of a daughter, Bailee, and reside in Lake George, New York.



GREG DRESCHEL AMATEUR SCOUT

Greg Drechsel joined the Columbus Blue Jackets as an amateur scout in August 2011 after spending the previous eight years at Clarkson University, most recently serving as associate head coach. During that time he helped the Golden Knights win one ECAC regular season title, a league tournament championship and a pair of berths in the NCAA tournament.

Prior to his arrival at Clarkson, he was a member of the Los Angeles Kings scouting staff from 1996-03, including serving as the assistant director of amateur scouting from 2000-03. He began his coaching career as an assistant at

Clarkson from 1989-93 before stints at Miami (Ohio) University in 1993-94 and at the University of Denver from 1994-96.

Directive is a 1988 graduate of Colgate University, where he earned a bachelor's degree in psychology and registered 52-78-130 and 2

Drechsel is a 1988 graduate of Colgate University, where he earned a bachelor's degree in psychology and registered 52-78-130 and 216 penalty minutes in 128 career games. He and his wife, Sandy, are the parents of daughters, Madeline and Hannah. The family resides in Potsdam, New York.



BOB HALKIDIS PRO SCOUT

Bob Halkidis joined the Columbus Blue Jackets as a professional scout in July 2013. He played 16 seasons as a professional between 1985-01 and registered eight goals and 32 assists for 40 points with 825 penalty minutes in 256 career NHL games with Buffalo, Los Angeles, Toronto, Detroit, Tampa Bay and the New York Islanders from 1985 to 1996.

A defenseman and forward, Halkidis was selected by the Buffalo Sabres in the fourth round, 81st overall, at the 1984 NHL Draft and made his NHL debut with the Sabres during the 1985 Stanley Cup Playoffs. He was part of three

championship teams in three different leagues during his career, winning the 1987 Calder Cup (AHL) with Rochester, 1996 Turner Cup (IHL) with Utah and a title in Finland in 1998 with HIFK Helsinki. A native of Toronto, Ontario, Halkidis resides in Charlotte, North Carolina with his wife, Stacy, sons, Beau and Brennan, and daughter, Haley.



JOHN HILL PRO SCOUT

John Hill has been a member of the Blue Jackets' scouting department since the 2011-12 season. Prior to joining the Jackets, he spent six years as an assistant coach at the University of Minnesota. From 2001-05, Hill was the head coach at the University of Alaska Anchorage. Hill posted a 39-89-21 record in four years as head coach of his alma mater and was a finalist for the Spencer Penrose Award as the nation's top coach at the conclusion of his first season in 2001-02.

Hill spent the 1999-2000 and 2000-01 campaigns as assistant coach at Minnesota after having spent the previous four seasons as an assistant on Colorado College's coaching staff. Prior to his time at Colorado College, he was an assistant coach and recruiting coordinator at Alaska Anchorage from 1991-95. A native of Hampton, Virginia, Hill began coaching full-time with the Dubuque Fighting Saints of the United States Hockey League from 1989-91. In his second season, he guided Dubuque to 22 wins and a berth in the National Junior `A' Tournament.

A 1988 graduate of UAA, Hill holds a bachelor of science degree in physical education. On the ice, he led the Seawolves to a 23-6-1 record in 1983-84 and collected 60-61-121 during his four-year career. He played one season of professional hockey with the Virginia Lancers and Carolina Thunderbirds of the Atlantic Coast Hockey League and earned second team ACHL All-Star honors after recording 48-48-96 in 58 games in 1985-86.



SAM MCMASTER PRO SCOUT

Sam McMaster was named a pro scout for the Columbus Blue Jackets in August 2011. He has been a member of the Blue Jackets organization since 1999, serving as an amateur scout prior to his promotion.

A highly respected judge of talent with over 20 years of NHL experience working in hockey operations for several teams, McMaster served as the general manager of the Los Angeles Kings from 1994-97. He also spent many successful years as an administrator in junior hockey.

While working in the Ontario Hockey League, he served as the general manager of the Sudbury Wolves and the Sault Ste. Marie Greyhounds, helping his teams to 10 playoff berths in 11 seasons, three regular season championships and one playoff championship. A native of Vancouver, British Columbia, he and his wife, Colleen, reside in Phoenix, Arizona.



RICH SUTTER PRO SCOUT

Longtime NHL player Rich Sutter joined the Columbus Blue Jackets as a pro scout in 2016 after serving as an assistant coach at the University of Lethbridge during the 2015-16 campaign. He previously served as a pro scout with the Minnesota Wild from 1999-2005 and Phoenix Coyotes from 2005-08 and was assistant general manager of the Western Hockey League's Lethbridge Hurricanes from 2008-10.

Sutter was the Pittsburgh Penguins' first pick, 10th overall, in the 1982 NHL Draft and made his NHL debut during the 1982-83 campaign. He went on to record 149 goals and 166 assists for 315 points with 1,411 penalty minutes in 874 career

NHL games with the Penguins, Philadelphia Flyers, Vancouver Canucks, St. Louis Blues, Chicago Blackhawks, Toronto Maple Leafs and Tampa Bay Lightning during a 13-year playing career from 1982-95.

Prior to making his NHL debut, the Viking, Alberta native spent three seasons with the WHL's Lethbridge Broncos, registering 98-79-177 in 193 career games from 1980-83. Along with his twin brother, Ron, he led the Hurricanes to a Memorial Cup in 1983 after posting 37-30-67 in 64 regular season games and adding 14-9-23 in 17 playoff contests. He is one of six brothers who reached the NHL in the late-1970s and early-1980s and combined to tally 2,936 points in 4,994 games.



MILAN TICHY AMATEUR SCOUT

Milan Tichy has been a member of the Blue Jackets scouting staff since 1999, serving as a part-time European scout from 1999-2008 before being promoted to full-time amateur scout in 2008. He scouts players in the Czech Republic, Slovakia, Finland, Russia, Sweden and Germany. Prior to joining the Blue Jackets, he served as a part-time amateur European scout for the Nashville Predators.

Tichy was the Chicago Blackhawks' eighth pick, 153rd overall, in the 1989 Entry Draft. He made his NHL debut in 1992-93 with the Blackhawks. He registered five assists and 40 penalty minutes in 23 career games with the Blackhawks and New York Islanders spanning 1992-1996. A back injury in 1996 forced him to retire from hockey.

Prior to making his NHL debut, Tichy spent four seasons in the International Hockey League from 1991-96, totaling 32-103-135 and 206 penalty minutes in 190 career games with the Indianapolis Ice and Denver Grizzlies. He registered a career high 18-36-54 and 90 penalty minutes in 71 games during the 1994-95 season, including 4-9-13 and 12 penalty minutes in 17 playoff games to help the Grizzlies win the Turner Cup. He spent the 1993-94 season with the Moncton Hawks of the American Hockey League, collecting 1-20-21 and 103 penalty minutes in 48 games, while adding 3-3-6 in 20 playoff games to help the Hawks reach the Calder Cup Final.

Tichy spent the 1987-1991 seasons playing in the Czech Elite League for Plzen and Trencin. He also represented the National Team in 1990-91 and in 1989 helped Team Czechoslovakia win the bronze medal at the World Junior Championships, while being named to the tournament's All-Star Team. He and his wife, Michaela, are the parents of sons, Jeremy and Nicholas.



SIMON BARRETTE Amateur Scout



DEREK GINNELL Amateur Scout



LEE HARRIS Skating Consultant



STEPHANE LEBLANC
Amateur Scout



DOUG MacDONALD Pro Scout



PHIL MCRAE Amateur Scout



DAVE PETERS
Amateur Scout



JIM VIERS
Pro Video Coordinator



BORIS YEMELYANOV
Amateur Scout



JOHN TORTORELLA HEAD COACH

John Tortorella was named head coach of the Columbus Blue Jackets on October 21, 2015. He has compiled a 530-432-131 record (.545 winning percentage) in 1,093 games during his NHL coaching career with the Tampa Bay Lightning, New York Rangers, Vancouver Canucks and Blue Jackets. His teams have qualified for the Stanley Cup Playoffs nine times and he led the Lightning to the 2004 Stanley Cup championship and the Rangers to the 2012 Eastern Conference Final.

Tortorella won his second Jack Adams Award as the NHL's Coach of the Year after he led the Blue Jackets to the best season in franchise history in 2016-17 (50-24-8, 108 points), finishing with the fourth-best record in the NHL and reaching the Stanley Cup Playoffs for the third time in franchise history.

The Boston native ranks first all-time among U.S.-born coaches in NHL wins and in March 2013 became the 30th coach in NHL history to record 400 wins. On Mar. 19, 2016, he became the 26th coach in League history to reach 1,000 games as a head coach in a 6-3 win over the New Jersey Devils and on Dec. 18, 2016, he became the 24th coach to record 500 victories in a 4-3 overtime win at Vancouver.

Tortorella made his NHL head coaching debut with Tampa Bay and compiled a 239-222-74 record in 535 games during six-plus seasons with the club from 2001-08. He led the Lightning to the Southeast Division title in 2002-03 and 2003-04. In the latter campaign, he won the Jack Adams Award as the club went 46-22-14 (106 points) and won the Stanley Cup.

He joined the Rangers in February 2009 and posted a 171-118-30 record in 319 games with the club, including a four-game stint as interim coach during the 1999-00 season. He led New York to the playoffs on four occasions and ranks fourth on the club's all-time wins list and is fifth in games coached. In 2011-12, he guided the Rangers to the third-best regular season in franchise history with a 51-24-7 mark (109 points) and a spot in the Eastern Conference Final. He joined the Canucks prior to the 2013-14 campaign and guided the club to a 36-35-11 mark.

Internationally, Tortorella served as head coach for Team USA at the World Cup of Hockey 2016 and was an assistant coach with Team USA at the 2010 Olympic Games, helping the club capture a silver medal. He also served as head coach at the 2008 World Championships and was an assistant coach for Team USA at the 2005 World Championships.

He began his coaching career in 1986-87 with the Virginia Lancers of the Atlantic Coast Hockey League, leading the club to a championship and winning Coach of the Year honors in back-to-back seasons in 1986-87 and 1987-88. He returned to coaching with the American Hockey League's Rochester Americans from 1995-97 and won the 1996 Calder Cup championship in his first season. He went on to serve as an assistant coach with the Buffalo Sabres, Phoenix Coyotes and Rangers.

As a player, Tortorella was a member of the Salem State College team before transferring to the University of Maine, where he spent three seasons. During the 1981-82 season, Tortorella played for Kristianstads IK in Sweden before returning to play in the ACHL with the Hampton Roads Gulls, Erie Golden Blades and Virginia Lancers.

Tortorella was born on June 24, 1958. He and his wife, Christine, are the parents of daughter, Brittany, and son, Dominick. Actively involved in the community, Tortorella and his family support numerous causes through The John and Christine Tortorella Family Foundation. Animal rescue and fundraising for local shelters is a passion for the Tortorella family.

CAREER RECORD

TEAM

LEVUILE

VEAR

REGULAR SEASON

PLAYOFFS

RESULTS

TEAR	IEAM	LEAGUE	GP	VV	_	UI	P15.	PUI.	KESULIS
1986-87	Virginia	ACHL	58	36	19	3	75	.647	Won ACHL Championship
1987-88	Virginia	AAHL	43	37	5	1	75	.872	Lost in League Final
1995-96	Rochester	AHL	80	37	34	9	83	.519	Won Calder Cup
1996-97	Rochester	AHL	80	40	30	10	90	.563	Lost in Second Round
1999-00	NY Rangers	NHL	4	0	3	1	1	.125	Did not qualify
2000-01	Tampa Bay	NHL	43	12	27	4	28	.326	Did not qualify
2001-02	Tampa Bay	NHL	82	27	40	15	69	.421	Did not qualify
2002-03	Tampa Bay	NHL	82	36	25	21	93	.567	Lost in East Conf. Semifinals
2003-04	Tampa Bay	NHL	82	46	22	14	106	.646	Won Stanley Cup
2005-06	Tampa Bay	NHL	82	43	33	6	92	.561	Lost in East Conf. Quarterfinals
2006-07	Tampa Bay	NHL	82	44	33	5	93	.567	Lost in East Conf. Quarterfinals
2007-08	Tampa Bay	NHL	82	31	42	9	71	.433	Did not qualify
2008-09	NY Rangers	NHL	21	12	7	2	26	.619	Lost in East Conf. Quarterfinals
2009-10	NY Rangers	NHL	82	38	33	11	87	.530	Did not qualify
2010-11	NY Rangers	NHL	82	44	33	5	93	.567	Lost in East Conf. Quarterfinals
2011-12	NY Rangers	NHL	82	51	24	7	109	.665	Lost in East Conf. Finals
2012-13	NY Rangers	NHL	48	26	18	4	56	.583	Lost in East Conf. Semifinals
2013-14	Vancouver	NHL	82	36	35	11	83	.506	Did not qualify
2015-16	Columbus	NHL	75	34	33	8	76	.507	Did not qualify
2016-17	Columbus	NHL	82	50	24	8	108	.659	Lost in East Conf. Quarterfinals
CBJ Totals			157	84	57	16	184	.586	
NHL Totals			1,093	530	432	131	1,191	.545	
AHL Totals			160	77	64	19	173	.541	



BRAD LARSEN ASSISTANT COACH

Brad Larsen joined the Columbus Blue Jackets as an assistant coach on June 16, 2014 after spending two seasons as head coach of the Springfield Falcons, the club's American Hockey League affiliate at the time.

Originally hired by the Falcons as an assistant coach prior to the 2010-11 season, Larsen was promoted to head coach on May 21, 2012 and guided the club to a 92-45-15 record and a pair of Northeast Division titles in his two campaigns behind the bench. In his first year, he led Springfield to a 45-22-9 record (99 pts.), which represented a 21-point improvement over the previous season. The Falcons posted the first 100-point campaign in franchise history in 2013-

14, finishing with the AHL's third-best record at 47-23-6 (100 pts.).

Larsen enjoyed a 13-year playing career that saw him register 19 goals and 29 assists for 48 points and 134 penalty minutes in 294 NHL games with the Colorado Avalanche and Atlanta Thrashers. He also appeared in 384 career AHL contests before retiring at the end of the 2009-10 season.

Larsen was born on June 28, 1977 in Nakusp, British Columbia. He and his wife, Hannah, are the parents of a son, Ty, and daughter, Faith. The family resides in New Albany.



BRAD SHAW ASSISTANT COACH

Brad Shaw was named assistant coach of the Columbus Blue Jackets on June 17, 2016, joining the club after spending the previous 10 years with the St. Louis Blues. He served as an assistant coach from 2006-12 and associate coach from 2012-16. During his tenure in St. Louis, he helped the club to six appearances in the Stanley Cup Playoffs in his final eight seasons, including each of the final five, and a berth in the Western Conference Final in 2015-16.

Shaw joined the Blues after serving as an assistant coach and interim head coach with the New York Islanders in 2005-06. He spent the previous three seasons as head coach of the Cincinnati Mighty Ducks, Anaheim's American

Hockey League affiliate, leading the club to a pair of appearances in the Calder Cup Playoffs and a 44-31-4-1 record in 2004-05. He also served as an assistant coach with the Tampa Bay Lightning (1999-00), head coach of the International Hockey League's Detroit Vipers (2000-01) and assistant coach with the AHL's Springfield Falcons (2001-02).

A defenseman, Shaw played 15 seasons in the NHL, IHL and AHL from 1984-99. He made his NHL debut in 1985-86 with the Hartford Whalers and went on to appear in 377 career games, registering 22 goals and 137 assists for 159 points and 208 penalty minutes with the Whalers, Ottawa Senators, Washington Capitals and Blues. He was named to the NHL All-Rookie Team with Hartford in 1989-90. During that time, he also spent two seasons as a player-assistant coach with the Detroit Vipers from 1995-97 and helped the club win the IHL's Turner Cup championship in 1996-97.

Shaw was born on April 28, 1964 in Cambridge, Ontario. He and his wife, Mary, are the parents of three children, Taylore, Brady, and Caroline.



KENNY MCCUDDENASSISTANT COACH

Kenny McCudden joined the Columbus Blue Jackets coaching staff in June 2015 after spending 16 seasons as the skating and skills coach of the American Hockey League's Chicago Wolves.

McCudden originally joined the Wolves in 1994, spent three seasons with the club from 1994-97 and then returned prior to the 2002-03 season. He was a part of teams that qualified for the former International Hockey League Turner Cup Playoffs three times and the American Hockey League Calder Cup Playoffs on eight occasions. He helped the Wolves advance to the 2005 Calder Cup Final and capture the Calder Cup championship in 2008.

McCudden has worked with numerous NHL players and instructed at prospect camps for the Colorado Avalanche, St. Louis Blues and Atlanta Thrashers, as well as the Ontario Hockey League's Sudbury Wolves and the Ontario Hockey Association. He was the skating and skills coach for the United States Women's National Team from 2011-14. His stint with Team USA included serving as a scout for the silver medal-winning squad at the 2014 Winter Olympics in Sochi, Russia.

The Chicago native was born on August 6, 1961. He has worked with thousands of youth and amateur players in the Chicago-area as operator and owner of Ice Company Hockey Schools since 1990. He began his career with the Chicago Blackhawks in 1979 as a 17-year-old stick boy and was the team's assistant equipment manager when he left the organization in 1985.

McCudden and his wife, Cathy, reside in Columbus.



IAN CLARK GOALTENDING COACH

lan Clark joined the Columbus Blue Jackets as goaltending coach on June 6, 2011. He came to the organization after serving as the goaltending coach and consultant for the Vancouver Canucks from 2002-10.

In addition to his eight years with the Canucks organization, Clark was also a member of Team Canada's coaching staff at the World Junior Championships from 2003-06, winning silver medals in 2003 and 2004 and capturing gold in 2005 and 2006. He also served as the goaltending consultant for the Florida Panthers (2001-02) and Sweden's MoDo Hockey.

Recognized as a leading educator of the goaltending position, Clark's knowledge and innovative approach have attracted high-performance goaltenders at the NHL, international, minor pro, major junior and NCAA levels. In addition to the Blue Jackets goaltenders, the list of goaltenders he has worked with includes Roberto Luongo, Cam Ward, Marc-Andre Fleury, Cory Schneider, Johan Hedberg and Mathieu Garon, amongst others. He was the founder of the Goaltender Development Institute and served as technical author of *From the Crease – The Self Development Guide to Hockey Goaltending* from 1998-2003 and *The Goalie News* from 2003-08.

Clark was born on May 12, 1966 in Vancouver, British Columbia. His family includes wife, Debbie, and their sons, Morgan, Christopher, Samuel, Collins, Jason and Blake.



KEVIN COLLINS STRENGTH & CONDITIONING COACH

Kevin Collins was named strength and conditioning coach for the Columbus Blue Jackets on June 29, 2010.

Collins joined the Blue Jackets after spending the previous five seasons with the Buffalo Sabres organization as strength and conditioning/video coach. He spent two seasons with the Portland Pirates (2008-10) and the previous three with the Rochester Americans (2005-08), the Sabres' American Hockey League affiliates. He started his career as an intern for Sabres Strength and Conditioning Coach Doug McKenney in 2004-05.

A Detroit, Michigan native, Collins played four years of collegiate hockey at SUNY Brockport, where he graduated with degrees in Exercise Physiology and Business Management. He is certified through National Strength and Conditioning Association (NSCA) as a certified strength and conditioning specialist.

Collins was born April 11, 1982. He and his wife, Amanda, are the parents of daughters, Audrey and Karli, and reside in Blacklick.



DAN SINGLETON VIDEO ASSISTANT COACH

Dan Singleton joined the Blue Jackets in September 2000 as video coordinator. He was named video assistant coach in June 2011. He came to Columbus after spending the previous six years as the video coordinator for the Michigan State University hockey team. He also recently served as a video coach for Team USA's Men's Ice Hockey Team that earned a bronze medal at the 2015 IIHF World Championships in Prague, Czech Republic.

Born in Boulder, Colorado, he grew up in Ottawa, Ontario and attended McGill University in Montreal, earning a bachelor's degree in physical education in 1994. He then went to Michigan State, where he earned a master's degree in sports psychology in 1998.



CHRIS CLARK DEVELOPMENT COACH

Former Columbus Blue Jackets forward Chris Clark joined the organization's hockey operations department on June 5, 2012, when he was named development coach for the club.

In his role, Clark primarily works with young players throughout the organization, assisting with the development of prospects playing in the professional minor leagues, various major junior leagues and college hockey.

Clark registered 103-111-214 and 700 penalty minutes in 607 career NHL games with the Blue Jackets, Washington Capitals and Calgary Flames. The South Windsor, Connecticut native appeared in 89 games with Columbus between

2009-11 and notched 8-12-20 and 59 penalty minutes while serving as an alternate captain. He spent four-plus seasons with the Capitals, tallying 60-63-123 and 278 penalty minutes in 240 games with the club and serving as captain from 2006-09.

Calgary's third pick, 77th overall, in the 1994 NHL Draft, Clark earned All-ECAC honors during four seasons at Clarkson University from 1994-98. He spent six seasons in the Flames organization from 1998-04, including 2003-04 when he collected 10-15-25 and 106 penalty minutes in 82 games and added 3-3-6 and 30 penalty minutes in 26 playoff games to help the Flames reach the Stanley Cup Final.



GREGORY CAMPBELL DEVELOPMENT COACH

Former Blue Jackets forward Gregory Campbell joined the organization's hockey operations department in 2017 as a development coach. In his role, Campbell works with young players throughout the organization, assisting with the development of prospects playing in the professional minor leagues, including spending time throughout the season with the Cleveland Monsters, as well as various major junior leagues and college hockey.

Campbell recorded 71-116-187 and 696 penalty minutes in 803 career NHL games with the Blue Jackets, Boston Bruins and Florida Panthers from 2003-16. The native of London, Ontario appeared in all 82 games with Columbus

in 2015-16, registering 3-8-11 and 78 penalty minutes. He played in five seasons with the Bruins from 2010-15, tallying 39-52-91 and 306 penalty minutes in 358 games with the club and helped Boston win the Stanley Cup in 2011 with 1-3-4 in 25 playoff games.

Florida's third round pick, 67th overall, in the 2002 NHL Draft, Campbell made his NHL debut with the Panthers in 2003-04 and notched 29-56-85 and 312 penalty minutes in 363 games over seven seasons. The forward notched 42-81-123 and 261 penalty minutes in 185 career Ontario Hockey League games with the Plymouth Whalers and Kitchener Rangers from 2000-03, helping the Rangers capture the CHL Memorial Cup in 2003.



JARKKO RUUTU EUROPEAN DEVELOPMENT COACH

Jarkko Ruutu joined the Columbus Blue Jackets in 2015 as the club's first European development coach. In his role, Ruutu primarily works with young players throughout the organization, assisting in the development of prospects playing in professional leagues and various major junior leagues across Europe.

Ruutu tallied 58-84-142 and 1,078 penalty minutes in 652 career NHL games with the Vancouver Canucks, Pittsburgh Penguins, Ottawa Senators and Anaheim Ducks over a 10-year career. A native of Vantaa, Finland, he registered career highs in goals, assists (tied), points, games played (tied) and penalty minutes with 12-14-26 and 144 penalty minutes in

82 games with Ottawa in 2009-10.

Vancouver's third pick, 68th overall, in the 1998 NHL Draft, Ruutu also posted 77-91-168 and 1,072 penalty minutes in 318 career games in Finland's Liiga with HIFK and Jokerit before finishing his playing career with EHC Biel-Bienne in the Swiss league in 2014-15. He represented Finland at the 2002, 2006 and 2010 Olympics as well as the 1998, 2001, 2005, 2006, 2007 and 2009 IIHF World Championships and 2004 World Cup.

He and his wife, Sofia, are the parents of a daughter, Greta. The family resides in Helsinki, Finland.



JOSEPH RUANE, D.O. MEDICAL DIRECTOR

Dr. Joseph Ruane is the medical director for the Columbus Blue Jackets and has been a member of the club's medical team since the inaugural 2000-01 season. He is the founder and medical director of the McConnell Spine, Sport and Joint Center and is a Clinical Assistant Professor of Sports Medicine at The Ohio State University College of Osteopathic Medicine. He is also the co-founder of the OhioHealth Sports Medicine Institute.

With his passion for athletics, Dr. Ruane's special interests include regenerative tissue therapies, soft-tissue pain syndromes, challenges of the aging population and patient education. He has earned several awards for excellence in

teaching and clinical service, and is published in peer-reviewed journals and texts. He also travels nationally, educating his peers in musculoskeletal medicine.

Dr. Ruane graduated from the Philadelphia College of Osteopathic Medicine and served his residency at Doctors Hospital in Columbus, where he was chief resident in Family Medicine. He completed a Fellowship in Sports Medicine with Horizon Orthopedic, the team physicians for MLB's Cleveland Indians.

To learn more about Dr. Ruane and his practice, visit www.spinesportandjointcenter.com.



LARRY WATSON, M.D. TEAM PHYSICIAN

Dr. Larry Watson is a board certified orthopedic surgeon with a specialty in Sports Medicine, and was recently voted best orthopedic surgeon and top sports orthopedist in central Ohio by his peers. His special interests include the treatment of knee and shoulder problems associated with sports injuries and overuse.

A former college basketball player, Dr. Watson has spent much of his career dedicated to providing treatment and care to a variety of athletes of all skill levels. Dr. Watson has served as a team physician for many professional, college, high school and club athletic organizations including Columbus Crew SC, Universal Gymnastics and Bishop Watterson High School.

Dr. Watson earned his medical degree at Marshall University School of Medicine in Huntington, West Virginia. He completed his residency in Orthopedic Surgery at The Ohio State University, and Fellowship in Sports Medicine at the University of Western Ontario University Hospital, London, Ontario. Dr. Watson is a proud member of the OhioHealth Sports Medicine Institute.

To learn more about Dr. Watson and his practice, visit www.ohio-ortho.com.



JASON DAPORE, D.O. TEAM PHYSICIAN

Dr. Jason Dapore is a fellowship-trained sports medicine physician with special interests in musculoskeletal ultrasound, platelet rich plasma injection therapy, osteopathic manipulative therapies and sports performance. With his passion for sports and an active lifestyle, Dr. Dapore has dedicated his career to restoring patients—at all levels of activity—back to their fullest.

Dr. Dapore received his medical degree from the Ohio University College of Osteopathic Medicine. He served as Chief Resident for Doctors Hospital Family Medicine program and completed his Primary Care Sports Medicine Fellowship at The

Ohio State University.

Dr. Dapore was recently named to Columbus Business First Forty Under 40 Class of 2013. His practice is dedicated to comprehensive non-operative musculoskeletal care from acute injuries to chronic musculoskeletal pain. Dr. Dapore is a proud member of the OhioHealth Sports Medicine Institute.

To learn more about Dr. Dapore and his practice, visit www.spinesportandjointcenter.com or follow him on Twitter @jdapore.



MARK TRIFFON, M.D. TEAM PHYSICIAN

Dr. Mark Triffon specializes in fractures, pediatrics, sports medicine and shoulder, elbow and knee disorders. Along with providing care to the Columbus Blue Jackets, Dr. Triffon serves as head team physician for Rahal Letterman Racing and assists with care of the Columbus Crew SC and numerous local high schools.

Dr. Triffon earned his Doctorate Degree in Medicine from The Ohio State University, College of Medicine and Public Health. He completed a residency in orthopedic surgery at the University of Southern California, Los Angeles, and a Fellowship in Sports Medicine at the Minneapolis Sports Medicine Center, Minneapolis, Minnesota.

Prior to his tenure as an assistant professor of orthopedic surgery at The Ohio State University, he was a clinical instructor of orthopedics and rehabilitation at Vanderbilt University. Dr. Triffon is a proud member of the OhioHealth Sports Medicine Institute.

To learn more about Dr. Triffon and his practice, visit www.ortho-ohio.com.



GREGORY A. REKOS, D.D.S., M.S. TEAM PHYSICIAN

Dr. Gregory Rekos graduated with honors from West Virginia University School of Dentistry. He completed his specialty training in Oral and Maxillofacial Surgery at The Ohio State University, where he also earned his master's degree. He is board certified by the American Board of Oral and Maxillofacial Surgeons.

Dr. Rekos practices the full scope of oral surgery with a special interest in managing facial trauma, orthognathic surgery, as well as the removal of wisdom teeth and placement of dental implants.

As a former athlete, Dr. Rekos appreciates the injury potential in any sporting activity and has treated athletes of all ages and skill levels. His private practice is located in Dublin, Ohio. He maintains hospital privileges at both Dublin Methodist Hospital and Grant Medical Center.

To learn more about Dr. Rekos and his practice, visit www.omfso.com.



RICHARD SCHEETZ, D.D.S., M.S. TEAM PHYSICIAN

Dr Richard Scheetz, a native of Boardman Ohio, is a board certified Oral and Maxillofacial Surgeon and has been a team physician during 13 of the club's 15 seasons. He has been voted the best Oral and Maxillofacial Surgeon by his peers in central Ohio in the most recent poll for dentists. He has given lectures to physicians and dentists locally, regionally, nationally and internationally on topics relative to Oral and Maxillofacial (jaw and face) surgery.

Dr. Scheetz was a varsity wrestler at The University of Notre Dame and received his dental and Oral and Maxillofacial surgery training at The Ohio State University, where he also earned a Master's Degree in Anatomy. Part of his training

included serving as an honorary registrar in London, England at Westminster Hospital. He was a member of the Maxillofacial Trauma Team at Grant Medical Center for 15 years and has also treated athletes from professional basketball, football, lacrosse, and soccer. His practice primarily focuses on oral and facial reconstruction (orthognathic surgery), dental implants and wisdom teeth removal and he maintains hospital privileges at OhioHealth hospitals Grant Medical Center and Dublin Methodist Hospital. To learn more about Dr Scheetz and his practice, visit www.omfso.com.

MEDICAL SUPPORT STAFF DENTISTRY: Bruce Baloy, D.D.S Dante Colosimo, D.D.S NEUROPSYCHOLOGIST: Robert Bornstein, PhD OPHTHALMOLOGY:
Ken Cahill, M.D.
Greg Denaeyer, O.D.
Alice Epitropoulos, M.D.
Karl Pappa, M.D.

John Stechschulte, M.D.

TEAM PHYSICAL THERAPIST: Ryan Goodman, MPT, OhioHealth



MIKE VOGT HEAD ATHLETIC TRAINER

Mike Vogt joined the Columbus Blue Jackets as the head athletic trainer during the summer of 2008 after spending seven seasons with the Minnesota Wild as the club's assistant athletic trainer. He served as an athletic trainer for Team USA's Men's Ice Hockey Team that earned a bronze medal at the 2015 IIHF World Championships in Prague, Czech Republic.

During the lockout season of 2004-05, Vogt served as the head athletic trainer for the University of Minnesota's men's hockey team. Prior to joining the Wild, he served as the head athletic trainer/strength and conditioning coach

for the WNBA's Minnesota Lynx and the head athletic trainer/strength and conditioning coach for the two-time ABL Champion Columbus Quest. Vogt brings 22 years of amateur and professional sports medicine experience to the Blue Jackets.

A native of Canton, Ohio, Vogt earned his bachelor of science degree from The Ohio State University in 1994. He is also certified as a Certified Strength and Conditioning Specialist, earning that certificate in 1999. He is a member of the National Athletic Trainers' Association, Ohio's Athletic Trainers' Association, Professional Hockey Athletic Trainer's society, and the National Strength and Conditioning Association.



CHRIS STRICKLAND ASSISTANT ATHLETIC TRAINER

Chris Strickland joined the Columbus Blue Jackets as assistant athletic trainer in 2008 after spending the previous four years with the Colorado Rockies Baseball Club, where he was named the 2007 Colorado Rockies Player Developmental Man of the Year. His experience also includes five years in the NBA with the Minnesota Timberwolves, Cleveland Cavaliers and Dallas Mavericks, as well as serving as the head athletic trainer with the Saint Paul Saints Baseball Club for six years.

He is a graduate of the University of North Texas, where he received a degree in kinesiology and biology with an emphasis in sports medicine. He earned a master's of science degree in rehabilitative science from The California University of Pennsylvania in 2009. A nationally certified athletic trainer, Strickland is a member of the Professional Hockey Athletic Training Society (PHATS), NATA and the Southwest Athletic Trainers' Association, and was active in the Professional Baseball Athletic Trainers' Society from 2004-08.

ATHLETIC TRAINING/EQUIPMENT STAFF



NATES GOTO ASSISTANT ATHLETIC TRAINER

Naoto "Nates" Goto joined the Columbus Blue Jackets as assistant athletic trainer in June 2012. Prior to joining the club, he spent seven seasons with the New York Islanders, including six as the assistant athletic trainer and one as the team's massage therapist.

He arrived in New York after serving as the head athletic trainer for the Niagara University men's ice hockey team from 1996-2005. During that time, he also worked with the Florida Panthers as an athletic trainer and was the head athletic trainer for the 2003 Men's NCAA Frozen Four Tournament held at HSBC Arena in Buffalo, New York. His

experience also includes stints at Siena College, Rensselaer Polytechnic Institute, the Arena Football League's Albany Firebirds, as well as at the 1992 USA Cup Hockey Tournament and the summer Empire State Games from 1991-96.

A member of the National Athletic Trainers' Association, Goto received a bachelor's degree in physical education from Nippon Sports Science University in Tokyo, Japan and a master's degree in physical education while completing the N.A.T.A. Approved Graduate Athletic Training Curriculum at Western Michigan University.



TIM LEROY EQUIPMENT MANAGER

Tim LeRoy joined the Columbus Blue Jackets as equipment manager prior to the inaugural 2000-01 season and has over 20 years of experience in professional hockey. He came to Columbus after spending six years with the Florida Panthers, most recently as the club's associate equipment manager.

The Kalamazoo, Michigan native began his career with the International Hockey League's Kalamazoo Wings as an assistant equipment manager from 1987-90. He then spent three years with the Kansas City Blades, San Jose's IHL affiliate, from 1990-93. Tim and his wife, Angie, are the parents of a son, Kolter and reside in Westerville..



JAMIE HEALY ASSISTANT EQUIPMENT MANAGER

Jamie Healy has served as the assistant equipment manager for the Columbus Blue Jackets since prior to the inaugural 2000-01 season. He also recently served as an equipment manager for Team USA's Men's Ice Hockey Team that earned a bronze medal at the 2015 IIHF World Championships in Prague, Czech Republic.

Prior to coming to Columbus, Healy spent the 1999-00 season as equipment manager for the East Coast Hockey League champion Peoria Rivermen. The Kalamazoo, Michigan native has also served as the equipment manager for the Alexandria Warthogs (WPHL, 1998-99) and Kalamazoo Wings (IHL, 1993-95).

His family includes wife, Darlene, and sons, Garrett, and Brendan. The family resides in Columbus.



JASON STYPINSKI EQUIPMENT ASSISTANT

Jason Stypinski joined the Blue Jackets as an equipment assistant prior to the 2005-06 season. Prior to joining the club, he served as a facilities director for the Chiller Ice Rinks and also worked Blue Jackets games as a locker room attendant for visiting teams playing at Nationwide Arena.

Stypinski spent several years as an equipment manager in the ECHL, serving in that capacity for the Peoria Rivermen (2000-01), Jackson Bandits (1999-00), Columbus Chill (1996-99) and Jacksonville Lizard Kings (1995-96).

CLUB INFORMATION









BOOK JACKETS READING INCENTIVE PROGRAM

The Book Jackets reading program is a literacy incentive initiative established by the team in 2000 using the excitement of the Columbus Blue Jackets hockey to encourage students in grades K-8 to spend more time reading. The program is easy for teachers to implement and helps students to become all-star readers by tracking minutes read and providing great Blue Jackets incentives to reach reading goals.







STUDENT ACHIEVERS

The Columbus Blue Jackets are proud to offer Student Achievers as a program that recognizes high performing and improved students for their academic accomplishments in grades K-12. Through Student Achievers, students that receive straight A's, or improve a full letter grade in one subject, over the course of a grading period are eligible to receive FREE Blue Jackets tickets.

SCHOOL ASSEMBLY

Stinger's Power Play Challenge is a multi-media school assembly that introduces the importance of active play to third and fourth graders in central Ohio. Highlights of the assembly include Blue Jackets trivia, a Stinger dance party, and a hockey shootout. In addition, each participating school will receive a full set of street hockey equipment to help them complete Stinger's fitness challenge.

FUTURE GOALS - HOCKEY SCHOLAR™ POWERED BY EVERFI

The NHL and the NHL Players Association have launched a North American education initiative, Future Goals - Hockey ScholarTM. The online course is a unique tool that leverages the exciting game of hockey to teach science, technology, engineering and math (STEM) concepts to students in grades 4-8. This course, aligned to state science and math standards, also introduces students to STEM careers in hockey..

STINGER'S READING TEAM

Through a partnership with Columbus Metropolitan Library, the Blue Jackets invite kids to join Stinger's Reading Team. The incentive-based program encourages students who use any of the library's 22 homework help centers to sign up and spend their extra time reading.

PARTNERS IN EDUCATION

Avondale Elementary, on the near west side of Columbus, is the Blue Jackets' official "Adopt-A-School" partner. This partnership includes beautification projects at the school by team staff and volunteers, Career Day presenters, guest speakers, and engaged Blue Jackets staffers that participate as pen pals with students. The students also visit Nationwide Arena for an annual party during which they meet their pen pals.

For more information about the Blue Jackets Community Education initiatives, visit BlueJackets.com/Education.

The Columbus Blue Jackets Foundation is dedicated to the health and wellness of children in central Ohio. The Foundation dedicates time, resources, and financial support to organizations making a difference in the areas of pediatric cancer, reading, fitness through play, and the growth and development of amateur hockey.

This year, the Foundation announced a record-setting total of \$1,200,000 awarded to local charitable and youth hockey organizations for the current grant cycle, eclipsing last year's previous record-setting grant total of \$1,050,000. Since its inception in 2000, the Foundation has awarded over \$9.3 million to various nonprofit organizations throughout central Ohio.







FIGHT AGAINST PEDIATRIC CANCER

Through a variety of fundraisers, the team and Foundation have raised over \$2 million to help fund programs at Nationwide Children's Hospital and other local organizations supporting pediatric cancer patients and their families. The Foundation also works to ease the stress on pediatric cancer families by hosting them at games, providing opportunities to interact with players, and funding summer camps.

FITNESS THROUGH PLAY

The team and Foundation are committed to encouraging the use of proper safety equipment and teaching kids to take care of their bodies, primarily through the distribution of sport helmets. Each year, the Foundation and Nationwide Children's Hospital team up to distribute Blue Jackets-branded bike helmets to area youth visiting the hospital as a result of head traumas or as a preventive measure. The Foundation also supports playground building in an effort to provide children with safe places to exercise and interact.

GROWTH & DEVELOPMENT OF AMATEUR HOCKEY

With the help of Blue Jackets players, the Foundation has helped support youth hockey teams through sponsorships and clinics. Since 1995, the number of registered youth hockey players in the Columbus area has increased from 150 to over 4,500. In addition, through partnerships with Columbus Ice Hockey Club and the Boy Scouts of America, kids have the opportunity to learn street hockey through the Foundation's Skills & Drills program.

READING

In addition to keeping kids healthy through fitness, the Foundation is committed to their health and wellness through reading. In a partnership with PNC Bank and the YMCA of Central Ohio, Time Out to Read encourages kids to read for 30 minutes a day. Through a continuing partnership with the Columbus Metropolitan Library, the Foundation is providing support for several Homework Help Centers in new branches opening in the next year. The collaboration also encompasses an incentive program called Stinger's Reading Team.

For more information about the Blue Jackets Foundation, visit BlueJackets.com/community/foundation.



FAN DEVELOPMENT

The Columbus Blue Jackets and the Columbus Blue Jackets Foundation are committed to the development of youth and amateur hockey. From street hockey initiatives to learn-to-play programs, camps and clinics, house and travel leagues, be sure to check out all that the Blue Jackets and central Ohio have to offer the hockey community from both beginners to existing players of all ages.

Through a variety of programming and events, the Columbus Blue Jackets Fan Development Department aims to introduce and engage participation in the sport of hockey to as many people as possible, educate these new fans about the game and assist in the development of the hockey community at all levels. For more information visit www.bluejackets.com/community

BLUE JACKETS LEARN TO PLAY



Part of a National Hockey League-wide initiative in partnership with the National Hockey League Players' Association, Blue Jackets Learn to Play program will provide first time participants, between 5-8 years of age, free head-to-toe equipment, age appropriate instruction through USA Hockey and certified coaching, led by Blue Jackets Alumni Andrew Cassels, in a fun and safe atmosphere. The program will consist of six (6) 50-minute long on-ice sessions over the course of six (6) consecutive weeks. This program is designed to reduce cost barriers associated with an introductory program, and serve as a next step for kids that can already skate on their own, but have not yet participated in any learn to play hockey or organized hockey programs.

SHOOTOUT SHOWCASE



Launched during the 2010-11 season the Shootout Showcase is an annual event featuring youth hockey clubs from around the state of Ohio, competing in a single elimination shootout tournament featured on FOX Sports Ohio during Blue Jackets broadcasts.

OHSAA HIGH SCHOOL CHAMPIONSHIPS



The Blue Jackets and Nationwide Arena, in partnership with the Ohio High School Athletic Association, host the Ohio High School Ice Hockey Championships every March.

BLUE JACKETS SUMMER HOCKEY SCHOOL



Blue Jackets Summer Hockey School is designed to provide the highest quality of training and instruction to its participants. Sessions offer players of all ages and skill levels the best value experience in a positive learning environment. Camps are held at the OhioHealth Chiller North and might feature appearances by Blue Jackets players and coaches (appearances subject to availability).

STREET JACKETS



Street Jackets, a member of the NHL Street Program, is a grass-roots street hockey program that allows kids to learn the basic skills of hockey on the playgrounds or in the gymnasiums of community based facilities through the donation of equipment, training sessions and manuals. There is no cost to the facilities for this program and all that kids need to participate is a pair of sneakers.

OHIO AAA BLUE JACKETS



The Ohio AAA Blue Jackets program was formed to create, develop, and maintain an elite hockey program in Ohio focused on player development that provides the training and environment for players to fully develop and enhance their skills. This program also aims to provide the elite player with the support necessary to succeed as a student-athlete, and also assist and promote player advancement to the junior and collegiate level. There are currently eight boys teams from squirt major to midget major level.

BLUE JACKETS MOBILE TOUR Presented by OhioHealth




The Blue Jackets Mobile Tour, presented by OhioHealth, features a new 50' promotional truck that has been co-branded and customized to convert into a fully furnished lounge area where fans can gather at events across Ohio. The truck is equipped with a 22' retractable awning that comes off the side of the vehicle and covers the space that is appointed with custom flooring, couches, high-top tables and chairs, three 60" televisions and replica CBJ locker stalls. Additional attractions include a skee-puck game and video gaming consoles.

FUTURE JACKETS Presented by Papa John's



The Blue Jackets are happy to provide local mini-mite, mite and squirt age youth hockey players the opportunity of a lifetime by playing during intermission breaks at select Blue Jackets home games. Treated like pros, participants dress in a locker room next to the Blue Jackets dressing room, wear Blue Jackets sweaters and play on the same ice and in front of the same crowds as their hockey heroes.





OHIOHEALTH ICE HAUS

One outstanding feature that sets Nationwide Arena apart as a premier sports and entertainment facility is the OhioHealth Ice Haus, the club's official practice rink attached to the main arena. The Blue Jackets hold the distinction of being the first team in the National Hockey League to have its practice rink located at the same location where it plays its games. This unique configuration has since been used as a model for new NHL buildings.

The OhioHealth Ice Haus is a 63,000-square foot facility located on the west side of Nationwide Arena. It contains four separate team locker rooms and one officials' room. As the practice home of the Blue Jackets and the official home rink of the Ohio Junior Blue Jackets Tier 1 AAA hockey program and several central Ohio high school teams, the OhioHealth Ice Haus features fixed seating for 750 people and an overall capacity of 1,500.

In addition, the facility is also used for youth hockey, figure skating, public skating and private rentals. During Blue Jackets games, fans may check out the action within the OhioHealth Ice Haus from the open viewing areas located on the main concourse and inside the arena's pub – the Labatt Blue Zone.

In addition to the OhioHealth Ice Haus in downtown Columbus, other facilities within the family of OhioHealth Chiller Ice Rinks include three suburban locations that each feature dual rinks – OhioHealth Chiller Dublin, OhioHealth Chiller Easton, and OhioHealth Chiller North. Outside of central Ohio, the Chiller Ice Rinks group has a presence in Springfield, Ohio, as well. For more information on any of the rinks, visit www.thechiller.com.





OhioHealth Ice Haus 200 W. Nationwide Blvd. Columbus, OH 43215 (614) 246-3380

OhioHealth Chiller North 8144 Highfield Dr. Lewis Center, OH 43035 (614) 549-0009 OhioHealth Chiller Dublin 7001 Dublin Park Dr. Dublin, OH 43016 (614) 764-1000

OhioHealth Chiller Ice Works 401 E. Wilson Bridge Rd. Worthington, OH 43085 (614) 433-9600 OhioHealth Chiller Easton 3600 Chiller Lane Columbus, OH 43219 (614) 475-7575

NTPRD Chiller 301 West Main St. Springfield, OH 45504 (937) 323-RINK (7465)










COLUMBUS BLUE JACKETS WINTER PARK

After a successful experience around the 2015 NHL All-Star Weekend, the Columbus Blue Jackets have hosted Blue Jackets Winter Park presented by Worthington Industries, for the last two years. In February, the Blue Jackets held a practice on the outdoor rink during the month-long run at McFerson Commons.

Over the last two years, nearly 24,000 skating participants have enjoyed the outdoor rink that served as the centerpiece of the park. The rink annually hosts hockey programs including youth hockey association practices, a youth hockey tournament, adult drop-in hockey, high school practices, adult and youth clinics and private events.





In addition to being known as home of the Columbus Blue Jackets, Nationwide Arena is also the destination of choice by many of the nation's top-grossing touring acts. From U2 to The Rolling Stones, Eric Clapton to Fleetwood Mac and Prince to Billy Joel and Elton John, Nationwide Arena has hosted the world's best entertainers since opening its doors in September 2000.

Last season's concert schedule ran the gamut from rock icons like Bon Jovi, AC/DC, Roger Waters and Stevie Nicks to chart toppers like Columbus-native Twenty One Pilots and Grammy Award-winning Chance The Rapper. Artists on the performance schedule at Nationwide Arena in 2017 include Ed Sheeran, Tim McGraw with Faith Hill, Bob Seger and The Silver Bullet Band and Chris Stapleton.

Besides exciting NHL action and the hottest concerts, the arena also annually hosted a wide range of premier events including Disney on Ice, World's Toughest Rodeo and WWE, just to name a few.

In December 2016, Nationwide Arena hosted the NCAA Division I Women's Volleyball Final Four and National Championship. In 2018, the Division I women's basketball Final Four and National Championship will be played in Nationwide Arena.

High school hockey action is also another annual staple at Nationwide Arena as the Ohio High School Athletic Association (OHSAA) state ice hockey championships will be played in March for the 16th consecutive year.

As a multipurpose sports and entertainment venue, Nationwide Arena holds the distinction as the first NHL building to have the team's practice facility attached to the arena where the team plays its games. In addition to serving as the Blue Jackets official practice facility, the OhioHealth Ice Haus also offers hockey, public skating and is available for private rental. The OhioHealth Ice Haus serves as home of the AAA Ohio Blue Jackets hockey program and several central Ohio high school teams.

Nationwide Arena is the centerpiece of the Arena District, a 75-acre dynamic, mixed-use development located in the heart of downtown Columbus. This entertainment district features a variety of restaurants, premier office space, exciting entertainment venues, residential space and acres of parks and green space.

Together, the Arena District and Nationwide Arena provide a very inviting business and entertainment destination attracting residents, tenants and visitors from across the country. With its reputation as a "must play" venue for top touring acts, quality family entertainment and specialty sporting events, Nationwide Arena attracts an average of more than one million guests annually.

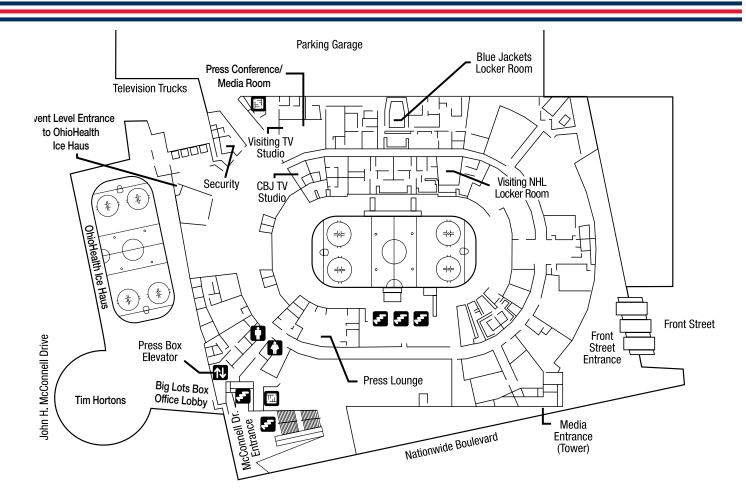
For more information on Nationwide Arena events, visit Nationwide Arena.com, "like" us at Facebook.com/Nationwide Arena Columbus, or follow along on Twitter (@Nationwide Arena) and Instagram.







CLUB INFORMATIO



DIRECTIONS TO NATIONWIDE ARENA AND OHIOHEALTH ICE HAUS

Nationwide Arena is located at 200 West Nationwide Blvd. on the north side of downtown Columbus.

FROM NORTH (ON 1-71)

South on I-71 to I-670 West. Exit at Neil Avenue. Turn left at intersection onto Neil Avenue. Proceed to the signed event parking entrances. -or- South on I-71 to I-670 West. Exit onto N. Third St. Turn right onto Chestnut Street. Proceed to the signed event parking entrances on Chestnut Street.

FROM NORTH (ON OH-315)

South on OH-315 to I-670 East. Exit at Neil Avenue. Turn right at intersection onto Neil Avenue. Turn left onto Nationwide Blvd. Proceed to the signed event parking entrances.

FROM SOUTH (ON 1-71)

North on I-71. Exit at Front St. (#100A). Turn left at intersection onto Front Street. Proceed North on Front Street to signed event parking entrances near Front Street and Nationwide Blvd.

FROM EAST (ON 1-70)

West on I-70. Get off at Downtown exit. Continue onto Mound Street to Front Street. Turn right onto Front Street. Proceed North on Front Street to signed event parking entrances near Front Street and Nationwide Blvd.

FROM EAST (ON I-670)

West on I-670. Exit at Neil Avenue. Turn left at intersection onto Neil Avenue. Proceed to the signed event parking entrances.

FROM WEST (ON 1-70)

East on I-70 to I-670 East. Exit at Neil Avenue. Turn right at intersection onto Neil Avenue. Turn left onto Nationwide Blvd. Proceed to the signed event parking entrances. -or- East on I-70 to OH-315 North to I-670 East. Exit at Neil Avenue. Turn right at intersection onto Neil Avenue. Turn left onto Nationwide Blvd. Proceed to the signed event parking entrances.

FROM WEST (ON I-670)

East on I-670. Exit onto Neil Avenue. Turn right at intersection onto Neil Avenue. Turn left onto Nationwide Blvd. Proceed to the signed event parking entrances.

BLUE JACKETS ON FOX SPORTS OHIO

FOX Sports Ohio has been the television home of Blue Jackets hockey since the inaugural 2000-01 season and its Emmy-winning coverage will feature 81 regular season games during the 2017-18 season. The FOX Sports Ohio/Blue Jackets broadcast team features play-by-play announcer Jeff Rimer, color analyst Jody Shelley, contributor and host Bill Davidge, host Brian Giesenschlag and rink side reporter Dave Maetzold.

FOX Sports Ohio brings the excitement of the NHL to over 5.2 million homes across Ohio, as well as parts of Kentucky and West Virginia. The network will air 40 home games and 41 away contests during the 2017-18 campaign with NBC Sports Network set to televise the Wednesday, October 25 encounter between the Blue Jackets and Buffalo Sabres live to a national audience from Nationwide Arena.

Throughout the season, live game night coverage on FOX Sports Ohio begins with *Blue Jackets Live*, a 30-minute pre-game show featuring highlights, player interviews and analysis. Coverage continues after the game with the post-game edition of Blue Jackets Live, presented by IGS Energy. The pre- and post-game shows will be hosted by Bill Davidge and Brian Giesenschlag.

Blue Jackets Slap Shots offers Blue Jackets fans a chance to revisit the top moments from the Blue Jackets' previous week. The show airs weekly during the season on FOX Sports Ohio.



JEFF RIMER TELEVISION PLAY-BY-PLAY

Jeff Rimer is the play-by-play announcer for Columbus Blue Jackets hockey on FOX Sports Ohio and has enjoyed a broadcasting career that spans over four decades. He has spent the past 27 years calling play-by-play action on television for the Blue Jackets, Florida Panthers and Washington Capitals and called his 2,000th NHL game on on Mar. 11, 2017 at Buffalo.

The Toronto, Ontario native began his career CFAC-Radio in Calgary and then spent over four years working for the Canadian Broadcast Company, including serving as the network's gymnastics commentator during the 1976 Summer

Olympic Games in Montreal. He also served as the sports director at CFCF-Radio in Montreal for eight years during which time he hosted Montreal Canadiens pre- and post-game shows.

Rimer moved to the Baltimore-area in 1984 as game host for the Capitals on Home Team Sports (HTS) and WDCA-TV and took over play-by-play duties in 1990. He also served as the sports director at WBAL-Radio in Baltimore, hosting pre- and post-game shows for Orioles baseball, co-hosted syndicated college basketball shows with Billy Packer and Maryland Head Coach Gary Williams and was a sideline reporter for Maryland Terrapins football. He was awarded a regional Emmy Award for his play-by-play work and won a United Press International National Broadcasting Award for his work at WBAL.

In 1993-94, Rimer was the play-by-play voice of the Capitals and the expansion Florida Panthers before taking over full-time in Florida the following season. He would spend 11 seasons with the Panthers before joining the Blue Jackets and FOX Sports Ohio prior to the 2005-06 campaign. On March 11, 2017, he called his 2,000th NHL game when the Blue Jackets took on the Buffalo Sabres at KeyBank Center.

Rimer and his wife, Ferrel, and are the parents of son, Josh, and daughter, Kylie. The couple has three grandchildren.



JODY SHELLEY TELEVISION ANALYST

Former Columbus Blue Jackets forward Jody Shelley rejoined the organization in August 2013 when he was named a broadcast associate and team ambassador. He began serving as the club's television color analyst on FOX Sports Ohio in 2014-15. In addition to his broadcast duties, the Columbus fan favorite is also actively engaged in various business and community initiatives for the organization.

In addition to his duties on FOX Sports Ohio, Shelley is featured on Jackets TV on BlueJackets.com and co-hosts "The Inside Edge" with club radio play-by-play announcer Bob McElligott, a weekly radio show on the Blue Jackets Radio Network and flagship station Sports Radio 97.1 The Fan.

Shelley, who retired in 2013 after a career that spanned 16 years and over 600 NHL games, was signed by the Blue Jackets as a free agent on Jan. 31, 2001 and made his NHL debut with the club against the Pittsburgh Penguins on Feb. 17, 2001. He went on to appear in 380 games with the club, registering 11 goals and 18 assists for 29 points with 1,025 penalty minutes. He led the Blue Jackets in penalty minutes four times (2001-06) and owns the club record for penalty minutes in a season with 249 PIM in 2002-03. Through the 2015-16 campaign, Shelley sits second on the club's all-time list in penalty minutes and ranks seventh on the club's all-time games played list. He was also an active participant in the club's community initiatives through the Columbus Blue Jackets Foundation and received the team's Community Service Award for the 2006-07 season.

After leaving Columbus in January 2008, Shelley spent parts of three seasons with the San Jose Sharks. He then joined the New York Rangers during the 2009-10 season before spending his final three campaigns with the Philadelphia Flyers. He wrapped up his NHL career with 18-36-54 and 1,538 penalty minutes in 627 games. He also appeared in nine Stanley Cup Playoff games with San Jose and Philadelphia.

Prior to turning professional, he spent three seasons with the Halifax Mooseheads of the Quebec Major Junior Hockey League. He tallied 48-50-98 and 933 penalty minutes in 181 games from 1994-97 and had his number 25 retired by the club. He began the 1997-98 season at Dalhousie University before making his pro debut with the American Hockey League's Saint John Flames that same year.

Shelley was born on February 7, 1976 in Thompson, Manitoba and raised in Yarmouth, Nova Scotia. He and his wife, Mandy, are the parents of a son, Owen, and daughter, Evelyn. The family resides in Powell.



BILL DAVIDGE PRE-AND-POST-GAME TV ANALYST

Bill Davidge is in his 17th season as a Blue Jackets broadcaster and fourth as the pre- and post-game analyst on FOX Sports Ohio. After serving as color analyst on the Blue Jackets Radio Network from 2000-09, Davidge spent the next five seasons providing commentary in the television booth. He brings over 40 years of hockey experience as a player, scout and coach to game broadcasts on FOX Sports Ohio.

Prior to joining the broadcast team, Davidge spent the 1999-00 season as a scout for the club. From 1995-99, he served as part-time scout/player development coach for the Florida Panthers and also was a part-time scout for the Detroit Red

Wings from 1990-94.

Davidge played four years of college hockey at The Ohio State University, serving as team captain as a junior and senior and earning scholar-athlete recognition each season before graduating with honors in 1977. After spending the 1977-78 season as a graduate assistant coach at Miami (Ohio) University and earning his Master's in Education, he was hired as an assistant coach and served in that capacity for eight years. In 1985, he was promoted to head coach/professor and spent four seasons behind the bench and teaching. Upon retiring from college coaching, he continued to teach at Miami University as a professor in the Department of Physical Education, Health and Sport Studies.

A native of Dunnville, Ontario, he is the father of two sons, Rob, and Willy J., and a daughter, Miranda. He and his wife, Jayna, reside in Columbus.

SCIOTO DOWNS BLUE JACKETS RADIO NETWORK

Fans can catch all the action of Blue Jackets hockey on the Scioto Downs Blue Jackets Radio Network, which boasts 36 stations across Ohio and West Virginia. The network, with Bob McElligott calling the play-by-play action, will carry all games on flagship stations Sports Radio 97.1 The Fan (WBNS-FM) or CD 102.5FM (WWCD-FM). Fans can also access the radio broadcast via the team website (BlueJackets.com) and the mobile app.

Fans can also tune in via the Blue Jackets Radio Network affiliates – WARF AM 1350 Akron; WINT-FM 92.1 Ashtabula; WATH AM 970 Athens; WILE-FM 107.9 Barnesville; WBLL AM 1390 Bellefontaine; WILE AM 1270 Cambridge; WKKI FM 94.3 Celina; WBEX AM 1490 Chillicothe; WWOW AM 1360 Conneaut; WING AM 1410 Dayton; WONW 1280AM Defiance; WEOL AM 930 Elyria; WFIN AM 1330 Findlay; WBVI FM 96.7 Fostoria; WBEX FM 92.7 Frankfort; WMOH AM 1450 Hamilton; WSRW AM 1590 Hillsboro; WTCR AM 1420 Huntington, WV; WIRO AM 1230 Ironton; WLOH AM 1320 Lancaster; WSRW FM 101.5 Leesburg; WCIT AM 940 Lima; WLOH FM 99.3 Logan; WNCO 1340AM Mansvield/Ashland; WMOA AM 1490 Marietta; WMRN AM 1490 Marion; WQTT AM 1270 Marysville; WJAW FM 100.9 McConnelsville; WMPO AM 1390 Middleport; WMPO FM 97.1 Pomeroy; WNXT AM 1260 Portsmouth; WMOV AM 1360 Ravenswood, WV; WCHO AM 1250 Washington Court House; WINT AM 1330 Willoughby; and WHIZ AM 1240 Zanesville.



BOB MCELLIGOTT RADIO PLAY-BY-PLAY

Bob McElligott joined the Columbus Blue Jackets broadcast team as radio broadcaster in July 2009 and assumed play-by-play duties prior to the 2013-14 season. He is also one of the creative forces behind #CBJin30, presented by Telhio Credit Union. Bob hosts this popular 30 minute podcast weekdays, during the Blue Jackets season. He also co-hosts "The Inside Edge," with Jody Shelley, a weekly show that can be heard on the flagship station of the Blue Jackets Radio Network, 97.1 The Fan. McElligott continues to be a regular contributor to BlueJackets.com, the club's official website, through video features on Jackets TV.

Before moving to Columbus, McElligott spent 10 seasons serving as the broadcaster for the Syracuse Crunch, the Blue Jackets' American Hockey League affiliate. In addition to calling the action on radio and television for the Crunch, he regularly produced a Crunch feature for the Blue Jackets Radio Network and called play-by-play action for several Blue Jackets games during that time.

Beyond his work with the AHL club, the Somerset, Pennsylvania, native has been the radio and television voice of the Syracuse Chiefs of the International Baseball League. Also during his time in Syracuse, he hosted a weekly one-hour radio show and was a morning sports anchor on radio stations WSEN-FM, WFBL-AM and WOLF-FM. In addition, he broadcasted Syracuse University football and basketball games for ESPN3.com, as well as a variety of college and high school sports for Time Warner Cable.

Prior to his arrival in Syracuse, McElligott called the play-by-play for the ECHL's Johnstown Chiefs and also spent six years calling baseball action in the Carolina League (Single A) with Kinston (NC), Wilmington (DE), Prince William (VA) and Salem (VA).

He and his wife, Kathy, are the parents of sons, Matthew and Braden.

PLAYERS



ORGANIZATIONAL ROSTER - FORWARDS

For	wards	Ht.	Wt.	DOB	Birthplace	Shoots	'16-17 Club	League	GP	G	Α	Pts.	+/-	PIM
79	Abramov, Vitaly	5-9	171	5-8-98	Chelyabinsk, Russia	L	Gatineau	QMJHL	66	46	58	104	13	76
							Cleveland	AHL	4	1	3	4	2	3
77	Anderson, Josh	6-3	221	5-7-94	Burlington, Ontario	R	COLUMBUS	NHL	78	17	12	29	12	89
						_	Lake Erie	AHL	58	18	21	39	14	108
13	Atkinson, Cam	5-8	179	6-5-89	Riverside, Connecticut	R	COLUMBUS	NHL	82	35	27	62	13	22
52	Bemstrom, Emil	5-10	181	6-1-99	Nykoping, Sweden	R	Leksands	SHL	5	0	0	0	1	2
	· - ·				-	_	Leksands IF J20		28	21	12	33	3	35
81	Bird, Tyler	6-1	192	8-14-96	Boston, Massachusetts	R	Brown U.	ECAC	31	7	5	12	-16	22
57	Bittner, Paul	6-3	211	11-4-96	Crookston, Minnesota	L	Cleveland	AHL	31	0	3	3	-11	10
28	Bjorkstrand, Oliver	6-0	177	4-10-95	Herning, Denmark	R	COLUMBUS	NHL	26	6	7	13	4	6
	D 11 . A1		450	0.7.00	0.1 .10 .1		Cleveland	AHL	37	14	12	26	-1	6
62	Broadhurst, Alex	6-0	178	3-7-93	Orland Park, Illinois	L	Cleveland	AHL	52	11	14	25	0	23
11	Calvert, Matt	5-11	186	12-24-89	Brandon, Manitoba	L	COLUMBUS	NHL	65	10	5	15	-4	48
36	Dalpe, Zac	6-2	194	11-1-89	Paris, Ontario	R	MINNESOTA	NHL	9	1	2	3	0	9
							lowa	AHL	12	2	0	2	0	0
20	Decidence Leading	F 44	105	0 10 07	Towns Country	_	Cleveland	AHL	20	8	6	14	-2	22
32	Davidsson, Jonathan	5-11	185	3-12-97	Tyreso, Sweden	R	Djurgårdens IF	SHL	44	3 5	9	12	-6	16
417	Dark to also Donas dans	, ,	205	/ 00 0/	Analogo and Alagha		Djurgårdens J20		11	-	7	12	10	0
17	Dubinsky, Brandon	6-2	205 207	4-29-86	Anchorage, Alaska	L	COLUMBUS	NHL	80	12	29	41	16	91
18	Dubois, Pierre-Luc	6-3	207	6-24-98	Ste-Agathe-des-Monts, Quebec	L	Cape Breton	QMJHL	20	6 15	12 22	18 37	4 13	33 45
71	Faliana Niek	6-0	203	10-31-87	Duffala Navy Varia		Blainville-Boisbrian COLUMBUS	a UMJHL NHL	28 79	15 26	25	51	-4	45 55
37	Foligno, Nick Hannikainen, Markus	6-0 6-1	200	3-26-93	Buffalo, New York Helsinki, Finland	L L	COLUMBUS	NHL	10	20 1	25 1	2	-4 0	6
3/	nannikainen, Markus	0-1	200	3-20-73	netsinki, rintanu	L	Cleveland	AHL	57	19	18	2 37	6	22
47	Howarth, Kale	6-5	207	6-10-97	Red Deer, Alberta	L	Trail	BCHL	57 51	30	28	58	0	46
38	Jenner, Boone	6-2	206	6-15-93	Dorchester, Ontario	L	COLUMBUS	NHL	82	18	16	34	14	52
43	Maletta, Jordan	6-3	216	4-30-95	St. Catharines, Ontario	R	Cleveland	AHL	76	12	11	23	3	69
94	Meyer, Carson	5-9	168	8-18-97	Powell, Ohio	R	Miami (OH)	NCHC	32	10	16	26	-2	14
22	Milano, Sonny	6-0	195	5-12-96	Massapequa, New York	L	COLUMBUS	NHL	4	0	0	0	-3	0
	rinario, somiy		170	0 12 70	Massapedad, New York	_	Cleveland	AHL	63	18	29	47	-5	24
64	Motte, Tyler	5-10	191	3-10-95	St. Clair, Michigan	L	CHICAGO	NHL	33	4	3	7	2	14
•				0 .0 /0	ou otan, monigan	_	Rockford	AHL	43	10	6	16	-19	20
50	Moutrey, Nick	6-3	207	6-24-95	Toronto, Ontario	L	Cleveland	AHL	61	8	9	17	-8	42
9	Panarin, Artemi	5-11	168	10-30-91	Korkino, Russia	R	CHICAGO	NHL	82	31	43	74	18	21
75	Quennville, Peter	5-11	191	3-9-94	Edmonton, Alberta	R	Aalborg	Denmark	45	30	19	49	8	26
14	Schroeder, Jordan	5-9	170	9-29-90	Lakeville, Minnesota	R	MINNESOTA	NHL	37	6	7	13	5	0
	,				,		lowa	AHL	25	6	12	18	0	12
67	Scott, Justin	6-1	198	8-13-95	Burlington, Ontario	L	Cleveland	AHL	58	13	10	23	0	55
45	Sedlak, Lukas	6-0	205	2-25-93	Ceske Budejovice, Czech Republic	L	COLUMBUS	NHL	62	7	6	13	10	25
88	Sherwood, Kole	6-1	202	1-22-97	Columbus, Ohio	R	Flint	OHL	60	33	52	85	13	60
							Cleveland	AHL	2	0	0	0	0	2
69	Stenlund, Kevin	6-4	210	9-20-96	Huddinge, Sweden	R	HV 71	SHL	48	13	7	20	9	16
					-		Vita Hasten	Swe-2	2	1	3	4	2	2
							HV 71 Jr.	Swe-Jr.	3	2	1	3	-4	12
42	Texier, Alexandre	6-0	185	9-13-99	Grenoble, France	L	Grenobble	France	40	10	9	19	-1	69
83	Thurkauf, Calvin	6-2	212	6-27-97	Zug, Switzerland	L	Kelowna	WHL	60	33	37	70	34	87
74	Vigneault, Sam	6-5	203	9-7-95	Baie-Comeau, Quebec	L	Clarkson	ECAC	39	12	24	36	9	41
10	Wennberg, Alexander	6-2	196	9-22-94	Stockholm, Sweden	L	COLUMBUS	NHL	80	13	46	59	9	21
63	Zaar, Daniel	5-11	177	4-24-94	Helsingborg, Sweden	R	Lake Erie	AHL	71	21	22	43	-6	22

PRONUNCIATION GUIDE

Vitaly Abramov
Josh Anderson
Cam Atkinson
Oliver Bjorkstrand
Matt Calvert
Brandon Dubinsky
Nick Foligno
Markus Hannikainen
Boone Jenner
Jordan Maletta
Sonny Milano
Nick Moutrey
Peter Quenneville

vih-TAL-ee ah-BRAHM-awf AN-duhr-suhn bih-YOHRK-strand CAL-vuhrt doo-BIHN-skee foh-LEE-noh hah-nih-KIGH-nehn JEH-nehr ma-LEH-tah mih-LA-noh MOO-tree KWEHN-vihl

Artemi Panarin Lukas Sedlak Kole Sherwood Kevin Stenlund Calvin Thurkauf Alexander Wennberg Daniel Zaar AR-tem-ee PUH-nair-en SED-lak SHUHR-wud STEHN-luhnd TUHR-KAWF WEHN-buhrg ZAHR

ORGANIZATIONAL ROSTER - DEFENSE & GOALTENDERS

	ense	Ht.	Wt.	DOB	Birthplace	Shoots	'16-17 Club	League	GP	G	Α	Pts.	+/-	PIM
48	Benoit, Andre	5-11	190	1-6-84	St. Albert, Ontario	L	Malmo	SHL	52	6	18	24	-6	22
53	Carlsson, Gabriel	6-5	192	1-2-97	Orebro, Sweden	L	COLUMBUS	NHL	2	0	1	1	-2	0
							Cleveland	AHL	3	0	1	1	2	2
							Linkoping	SHL	40	2	2	4	8	6
59	Collins, Ryan	6-5	212	5-6-96	Bloomington, Minnesota	R	Minnesota	Big Ten	37	3	6	9	12	28
							Cleveland	AHL	5	0	1	1	4	2
49	Gaunce, Cameron	6-2	204	3-19-90	Sudbury, Ontario	L	PITTSBURGH	NHL	12	1	3	4	1	13
							WilBar./Scrant		49	2	11	13	15	38
	Gavrikov, Vladislav	6-3	205	11-21-95	Yaroslavl, Russia	L	Yaroslavl	KHL	54	3	4	7	8	38
51	Graves, Jacob	6-2	190	3-28-95	Barrie, Ontario	R	Cleveland	AHL	19	1	1	2	-1	29
							Cincinnati	ECHL	9	0	1	1	-1	9
4	Harrington, Scott	6-2	207	3-10-93	Kingston, Ontario	L	COLUMBUS	NHL	22	1	2	3	3	10
							Cleveland	AHL	2	0	0	0	1	0
7	Johnson, Jack	6-1	227	1-13-87	Indianapolis, Indiana	L	COLUMBUS	NHL	82	5	18	23	23	32
3	Jones, Seth	6-4	210	10-3-94	Arlington, Texas	R	COLUMBUS	NHL	75	12	30	42	6	24
46	Kukan, Dean	6-2	186	7-8-93	Volketswil, Switzerland	L	Cleveland	AHL	72	4	25	29	-7	43
27	Murray, Ryan	6-0	205	9-27-93	Regina, Saskatchewan	L	COLUMBUS	NHL	60	2	9	11	3	24
65	Nutivaara, Markus	6-1	191	6-6-94	Oulu, Finland	L	COLUMBUS	NHL	66	2	5	7	7	6
68	Peeke, Andrew	6-3	205	3-17-98	Parkland, Florida	R	Notre Dame	H-East	40	4	10	14	10	16
55	Ramage, John	6-0	190	2-7-91	Mississauga, Ontario	R	Cleveland	AHL	69	4	21	25	1	67
58	Savard, David	6-1	227	10-22-90	St. Hyacinthe, Quebec	R	COLUMBUS	NHL	74	6	17	23	33	44
44	Siebenaler, Blake	6-2	208	2-27-96	Toledo, Ohio	R	Cleveland	AHL	43	3	3	6	-14	10
33	Somerby, Doyle	6-6	218	7-4-94	Marblehead, Massachusetts	L	Boston Univ.	H-East	39	1	2	3	11	34
78	Stucker, Robbie	6-3	179	9-30-98	St. Paul, Minnesota	R	St. Thomas Acaden	,	25	8	32	40	n/a	20
87	Vainio, Veeti	6-2	181	6-16-97	Espoo, Finland	R	KooKoo	Liiga	7	0	1	1	-3	4
							Peliitat	Mestis	2	1	1	2	2	2
8	Werenski, Zach	6-2	209	7-19-97	Grosse Pointe, Michigan	L	COLUMBUS	NHL	78	11	36	47	17	14
Goa	ltenders	Ht.	Wt.	DOB	Birthplace	Catches	'16-17 Club	League	GP	MIN	W-	L-OT	GAA	SV%
72	Bobrovsky, Sergei	6-2	182	9-20-88	Novokuznetsk, Russia	L	COLUMBUS	NHL	63	3,708	41	-17-5	2.06	.931
80	Kivlenieks, Matiss	6-2	178	8-26-96	Riga, Latvia	L	Sioux City	USHL	49	2,991	36	5-7-6	1.85	.932
70	Korpisalo, Joonas	6-3	182	4-28-94	Pori, Finland	L	COLUMBUS	NHL	14	791	7-	-5-1	2.88	.905
							Cleveland	AHL	16	935	7-	-6-5	2.69	.907
90	Merzlikins, Elvis	6-3	183	4-13-96	Riga, Latvia	L	Lugano	Swiss	41	2408	19	-16-1	2.89	.916
	Tarasov, Daniil	6-4	181	3-27-99	Novokuznetsk, Russia	L	Tolpar Ufa	MHL	DNP;	injured				
41	Thome, Peter	6-4	202	5-24-97	Minneapolis, Minnesota	L	0maha	USHL	14	741	-	-3-1	3.56	.872
							Chicago	USHL	5	278	_	-1-1	2.37	.911
							Waterloo	USHL	15	898	11	-4-0	2.74	.900

PRONUNCIATION GUIDE

Sergei Bobrovsky Cameron Gaunce Vladislav Gavrikov Jack Johnson Matiss Kivlenieks Joonas Korpisalo Dean Kukan Elvis Merzlikins Ryan Murray Markus Nutivaara SAIR-gay bawb-RAWF-skee KAM-ruhn GAWNS vla-dih-SLAV GAV-rih-kawv JAHN-suhn ma-TEES kiv-LEN-icks YOH-nuhs kohr-pih-SAL-oh K00-kahn EHL-vihs muhrz-LIGH-kihns MUHR-ree noo-tih-VAH-ruh David Savard Blake Siebenaler Doyle Somerby Daniil Tarasov Peter Thome Veeti Vaino Zach Werenski suh-VAHRD SEE-beh-nay-luhr DOIL SUH-muhr-bee DAN-ihl TAIR-ah-sawv TOH-mee vee-eh-TAY VIGH-n'yoh wuh-REHN-skee



POSITION
RIGHT WING
SHOOTS
RIGHT
HEIGHT
6-3
WEIGHT
221
DOB
05/07/94
BIRTHPLACE
BURLINGTON, ONTARIO

VS THE NHI

	V 2.	THE	M		
<u>TEAM</u>	GP	G	Α	PTS	PIM 7 4 6 2 2 2 2 0 0 0 2 2 9 7 0 0 0 0 0 0 0 0 0 0 0 0 0 0 0 0 0 0
ANA	2	<u>G</u> 0	<u>А</u>	0	7
ARI	2	0	0	0	4
BOS	4	0	0 1 2 0 1 0 0 0 0 0 1 2 0 0 1 0 0 0 0 0	1 2 0	6
BUF	2	0	2	2	2
CGY	3	0	0	0	2
CAR	6	2	1	3	2
CHI	2	0	0	0	0
COL	3	0	0	0	0
CBJ	0	0	0	0	0
DAL	2	1 0 0 1 0	0	1 0 1 3 0	2
DET	3	0	0	0	2
EDM	2	0	1	1	0
FLA	4	1	2	3	2
LAK	2	0	0	0	9
MIN	3	0	0	0	7
MTL	3	2 0 0 4 1	1	3	0
NSH	3	0	1	1 0	0
NJD	2	0	0	0	2
NYI	5	4	0	4	2 0 6 4
NYR	6	1	2	3	6
OTT	4	0	0	3 0	4
PHI	4	0	0	0	13
PIT	4	0	2	2	2
SJS	3	1	1	2	0
STL	2	1 1	0	2 2 1 5	2
TBL	3	3	2		9
TOR	5	2	0	2	0
VAN	2	2 0	0	2 0	0
ANA ARI BOS BUF CGY CAR CHI COL CBJ DAL DET EDM FLA LAK MIN MTL NSH NJD NYI NYR OTT PHI PIT SJS STL TBL TOR VAN VGK WSH WPG	GP 2 2 4 2 3 6 2 3 0 2 3 2 4 2 3 3 3 2 5 6 4 4 4 4 3 2 3 5 2 0 7 3	0	2 0 2 1 0 2 0 0	0	13 2 0 2 9 0 0 0
WSH	7	0	0	0	8
WPG	3	0	0 0	0	2
TOT.	0.4	10	14	2/	02

GETTING STARTED

Anderson began playing hockey at the age of 18 months and grew up idolizing Rick Nash.

JOSH ANDERSON

JAWSH AN-dur-suhn

77

2016-17 SEASON

PTS PIM PP TOI HITS GVA SH GW SHOTS SPCT. TKA BKSHOTS 17 12 29 12 89 n 3 119 14.3 12:01 147 16 25

- Finished second on the club in shooting percentage (14.3) and third in even strength goals (17)
- Recorded 4-1-5 during a five-game stretch from Feb. 15-26, including two goals on Feb. 25 vs. the NY Islanders
- Posted his first career multi-goal/multi-point game with 2-1-3 on Nov. 4 vs. Montreal and added a second three-point night (1-2-3) on Nov. 29 vs. Tampa Bay
- Tallied his first career game-winning goal on Oct. 22 at Dallas
- · Made his NHL playoffs debut, recording 1-1-2 in five contests vs. Pittsburgh
- Games lost to injury: 3... Multi-point (goal) games: 4 (2)... Most Points: 3 (2x) Nov. 29 vs. Tampa Bay, most recent...
 Most Goals: 2 (2x) Feb. 25 vs. NY Islanders, most recent... Most Assists: 2 Nov. 29 vs. Tampa Bay... Most PIM: 7 (4x) Apr. 8 at Philadelphia, most recent... Most Shots: 7 Nov. 29 vs. Tampa Bay... TOI: 16:23 Mar. 22 vs. Toronto

CAREER HIGHLIGHTS

- Collected 1-3-4 in 12 games with Columbus in 2015-16, including first career NHL goal on Jan. 9, 2016 vs. Carolina (Cam Ward)
- Finished second on Lake Erie (AHL) in goals, third in penalty minutes and plus/minus rating and fourth in points with 18-21-39, 108 penalty minutes and +14 in 58 games
- Notched 7-5-12 in 15 games to help Lake Erie capture the 2016 Calder Cup
- Suited up for Columbus and Springfield (AHL) in first professional season in 2014-15
- Made NHL debut on Jan. 16, 2015 vs. NY Rangers and posted first NHL point (assist) on Jan. 29, 2015 at Florida
- Tallied first professional goal and added an assist for first multi-point game on Dec. 13, 2014 at Norfolk (Ilya Bryzgalov)
- Made AHL debut on Oct. 17, 2014 at Syracuse

AMATEUR CAREER

- Ranked fifth on London (OHL) in goals (27) in 2013-14 and recorded career-high totals in goals and points (52) during the regular season
- * Recognized as the league's "hardest worker" by the OHL Western Conference Coaches Poll
- Won second straight OHL title with Knights in 2012-13, finishing sixth on London in scoring and first-T in games played with 23-26-29 in 68 games
- Played his rookie season in the OHL with London in 2011-12, tallying five points in 19 playoff games to help the Knights capture the J. Ross Robertson Cup as OHL champions
- Finished second in the SCTA scoring race with 41-35-76 in 58 games played.

INTERNATIONAL CAREER

Represented Canada at the 2014 IIHF World Junior Championships

PERSONAL

- Nickname is "Andy" ... Twitter handle is @JoshAnderson_77
- Most memorable hockey moment was winning the 2016 Calder Cup
- · Would be a professional baseball player if he wasn't a hockey player
- If he could trade places with one person for a day it would be Toronto Blue Jays' third baseman Josh Donaldson
- One thing on his Bucket List is touring Europe

- Signed a three-year, entry level contract with the Blue Jackets on Nov. 5, 2013
- Columbus' fourth round pick, 95th overall, in the 2012 NHL Draft

GP: 78. 2016-17 17, 2016-17 Goals: Assists: 12, 2016-17 Points: 29, 2016-17 +/-: 12, 2016-17 89, 2016-17 PIM: PPG: SHG: n GWG: 3, 2016-17 Shots: 119, 2016-17 14.3, 2016-17 Shot %: TOI: 12:01, 2016-17 Hits: 147, 2016-17 **Blocked Shots:** 40, 2016-17 4, 2016-17 Multi-point Games: Multi-goal Games: 2, 2016-17 **Multi-assist Games:** 1, 2016-17

PENALTY SHOTS - 0

DATE OPPONENT GOALIE (RESULT)

HAT TRICKS - 0

DATE OPPONENT GOALIE (RESULT)

SHOOTOUTS

	G	S	5%	GDG
2016-17	0	0	0	0
CAREER	0	0	0	0

GAME HIGHS

Goals: 2 (2x), 2/25/17 vs. NYI Assists: 2, 11/29/16 vs. TBL 3 (2x), 11/29/16 vs. TBL Points: PIM: 7 (4x), 4/8/17 at PHI +/-: 4, 11/4/16 vs. MTL Shots: 7. 11/29/16 vs. TBL TOI: 16:23, 3/22/17 at TOR 8, 1/17/15 at BOS Hits: 4, 11/9/16 vs. ANA **Blocked Shots:** Goal Streak: 2 (4x), 3/16-3/18/17 (2-1-3) 2, 11/20-11/22/16 (0-2-2) Assist Streak: Point Streak: 2 (7x), 3/16-3/18/17 (2-1-3) **GP Streak:** 50, 10/13/16-2/3/17

CAREER STATS

 Multi-goal Games:
 2x, 2/25/17 vs. NYI (2-0-2)

 Multi-assist Games:
 1x, 11/29/16 vs. TBL (1-2-3)

 Multi-point Games:
 4x, 3/16/17 vs. FLA (1-1-2)

 Three-point Games:
 2x, 11/29/16 vs. TBL (1-2-3)

 Four points-plus Games:
 0

 Overtime Goals:
 0

NHL/CBJ FIRSTS

 Game:
 1/16/15 vs. NY R

 Goal:
 1/9/16 vs. CAR

 Assist:
 1/29/15 at FLA



CARE	ER RECOF	RD .					RE	GUL	AR S	EAS	ON					PI	.AY	OFF	'S
YEAR	TEAM	LEAGUE	GP	TOI	G	Α	PTS	+/-	PIM	PP	SH	GW	S	S%	GP	G	Α	PTS	PIM
2010-11	Burlington	SCTA	58	n/a	41	35	76	n/a	n/a	n/a	n/a	n/a	n/a	n/a					
	Burlington	OJHL	4	n/a	0	2	2	n/a	0	0	0	0	n/a	n/a	1	0	0	0	0
2011-12	London	OHL	64	n/a	12	10	22	17	34	0	0	2	n/a	n/a	19	2	3	5	4
2012-13	London	OHL	68	n/a	23	26	49	10	77	5	2	4	n/a	n/a	19	1	2	3	23
2013-14	London	OHL	59	n/a	27	25	52	31	81	11	3	1	n/a	n/a	9	5	4	9	14
2014-15	Columbus	NHL	6	13:27	0	1	1	-1	2	0	0	0	10	0.0					
	Springfield	AHL	52	n/a	7	10	17	1	76	1	1	1	79	8.9					
2015-16	Columbus	NHL	12	10:41	1	3	4	0	2	0	0	0	11	9.1					
	Lake Erie	AHL	58	n/a	18	21	39	14	108	2	2	3	140	15.0	15	7	5	12	24
2016-17	Columbus	NHL	78	12:01	17	12	29	12	89	0	0	3	119	14.3	5	1	1	2	2
CBJ/NHL T	otals		96	11:56	18	16	34	11	93	0	0	3	140	12.9	5	1	1	2	2
AHL Totals			110		25	31	56	15	184	3	3	4	219	11.4	15	7	5	12	24
OHL Totals			191		62	61	123	58	192	16	5	7			47	8	9	17	41



POSITION **RIGHT WING** SHOOTS **RIGHT** HEIGHT 5-8

179 008

06/05/89

WEIGHT

BIRTHPLACE

RIVERSIDE, CONNECTICUT

VS. THE NHL TEAM GP PTS PIM G Α ANA 10 ARI 12 5 6 2 12 2 3 2 **BOS** 1 BUF 12 3 7 0 4 11 5 CGY 0 5 4 CAR 17 3 7 10 6 12 3 5 8 CHI 2 13 2 8 COL 6 n **CBJ** 0 0 0 0 0 10 3 DAL 3 2 DET 18 10 16 10 **EDM** 12 6 3 9 8 13 5 4 9 10 FΙΔ LAK 9 4 0 4 0 MIN 10 4 5 0 12 MTL 6 3 9 2 13 **NSH** 3 4 4 DLN 17 6 5 11 2 17 10 9 10 NYI 19 NYR 17 8 2 10 12 6 5 11 4 OTT 18 5 2 6 PHI 7 18 4 2 6 PIT 6 SJS 10 2 2 4 n 9 13 STL 14 4 6 12 2 **TBL** 3 2 TOR 12 3 3 6 4 VAN 13 4 3 7 2 VGK n 0 0 n 5 2 **WSH** 18 8 13 WPG 121 106 227 TOT:

GETTING STARTED

Atkinson began playing hockey at the age of two and idolized Hall of Fame center Joe Sakic growing

CAM ATKINSON

KAM AT-kihn-suhn



PTS PIM PP SPCT. TOI HITS GVA TKA BKSHOTS SH GW SHOTS 35 27 13 22 10 3 9 240 14.6 18:05 33 21 36 34

- Led Columbus in points for the second consecutive season, setting career highs in goals, assists and points and finished eighth-T in the NHL in goals
- Recorded his 121st career goal on Apr. 9 at Toronto to move into second place all-time on the Jackets' goals scoring list
- Set a franchise record with nine game-winning goals, including tie-breaking eighth winner on Mar. 28 vs. Buffalo
- Became the seventh Jacket in club history to record 30 goals in a campaign on Mar. 7 vs. New Jersey
- Made his NHL All-Star Game debut at STAPLES Center in Los Angeles, helping Metro Division win tournament with 3-2-5
- Collected his 100th career NHL assist on his first of two assists on Jan. 17 vs. Carolina
- Became the third CBJ player to record four-straight 20-goal seasons with a goal on Jan. 10 at Carolina (Rick Nash, 8; R.J. Umberger, 4)
- Registered his 100th career NHL goal (second of game) on Dec. 20 vs. Los Angeles and picked up 200th career NHL point (assist) on Dec. 23 vs. Montreal
- Recorded a career-high nine-game point streak from Dec. 5-23 (7-7-14)
- . Collected a career-high four assists on Nov. 12 vs. St. Louis.
- Games lost to injury: 0... Multi-point (goal) games: 14 (7)... Most Points: 4 Nov. 12 vs. St. Louis... Most Goals: 2 (7x) -Mar. 13 at Philadelphia... Most Assists: 4 - Nov. 12 vs. St. Louis... Most PIM: 2 (11x) - Mar. 22 vs. Toronto, most recent... Most Shots: 7 (3x) - Feb. 17 vs. Pittsburgh, most recent... TOI: 22:39 - Apr. 2 vs. Washington

CAREER HIGHLIGHTS

- Set then-career highs in goals (27), assists (26), points (53), shorthanded goals (2), shots (226), TOI/game (17:47) and games played (81) in 2015-16
- Led Columbus in points (tied) and finished third in goals and fifth in multi-point games (8)
- Skated in his 300th career NHL game on Apr. 9, 2016 vs. Chicago
- Set then-career highs in goals (22), penalty minutes (22), time on ice (16:59) and points (40, tied) in 2014-15
- Recorded 21 goals and 40 points in 79 games and ranked second on the club in shots (216), third in goals and first-T in game-winning goals (5) in 2013-14
- Became the third rookie in franchise history to record a hat trick with three goals on Apr. 5, 2012 at Colorado (Semyon Varlamov-2, empty net-1)
- Scored the game-deciding shootout goal on Mar. 18, 2012 at Calgary on the first shootout attempt of his NHL career
- Finished the 2011-12 season ranked fourth in the AHL in power play goals (13) and 11th in goals (29) and led Springfield (AHL) in goals, power play goals and shorthanded goals (2, tied), while ranking third in points (44)

AMATEUR CAREER

- Played three seasons at Boston College from 2008-11, finishing with 68-56-124 in 117 games
- · Led Hockey East in goals and points and was second in the nation in goals in 2010-11 with 31-21-52 in 39 games
- . Was a finalist for the Hobey Baker Award, named Hockey East First-Team All-Star and Hockey East Tournament MVP in
- · Led the nation in goals (30), ranked third-T in points (53) and was sixth-T in power play goals (11), while helping Boston College win the NCAA Championship (scored two goals in the championship game) in 2009-10
- Was named the NCAA Northeast Regional Most Outstanding Player and selected for the NCAA All-Tournament Team in 2009-10
- · His first collegiate goal was the game-winning goal on Oct. 10, 2008 vs. Wisconsin during his freshman season

INTERNATIONAL CAREER

· Represented the United States at the 2012 IIHF World Championships

PERSONAL

- Nickname is "Atki" ... Twitter handle is @CamAtkinson13
- · His first job was working at a furniture store
- One thing that most people don't know about him is that he has five brothers
- · Would most like to have dinner with comedian Kevin Hart
- Started The Force Network Fund in 2015 to raise funds for military and first responder charitable organizations

- Signed a three-year contract extension with Columbus on Mar. 2, 2015
- Signed a two-year contract extension with the Blue Jackets on Apr. 26, 2013
- Signed a two-year, entry level contract with the Blue Jackets on Mar. 27, 2011
- Columbus' sixth round pick, 157th overall, in the 2008 NHL Draft

GP: 82. 2016-17 Goals: 35, 2016-17 Assists: 27, 2016-17 Points: 62, 2016-17 +/-: 13, 2016-17 PIM: 22 (3x), 2016-17 PPG: 10, 2016-17 SHG: 3, 2016-17 GWG: 9, 2016-17 Shots: 240, 2016-17 14.6, 2016-17 Shot %: TOI: 18:05, 2016-17 Hits: 55 (2x), 2014-15 **Blocked Shots:** 40, 2015-16 14, 2016-17 Multi-point Games: 7, 2016-17 Multi-goal Games: **Multi-assist Games:** 3, 2016-17

PENALTY SHOTS - 1

DATE OPPONENT GOALIE (RESULT)
10/22/16 at DAL Lehtonen (No Goal)

HAT TRICKS - 3

DATE	OPPONENT	GOALIE (RESULT)
4/5/12	at COL	Varlamov (2, EN)
3/27/15	at CHI	Crawford (2, EN)
1/25/16	vs MTI	Condon (3)

SHOOTOUTS

	G	S	S%	GDG
2016-17	2	4	50.0	1
CAREER	11	31	35.5	6

GAME HIGHS

Goals: 3 (3x), 1/25/16 vs. MTL Assists: 4, 11/12/16 vs. STL Points: 4 (2x), 11/12/16 vs. STL PIM: 6, 12/16/13 vs. WPG +/-: 3 (5x), 1/17/17 vs. CAR Shots: 9 (2x), 11/8/14 vs. TBL TOI: 22:39, 4/2/17 vs. WSH 5, 12/13/14 vs. PIT Hits: **Blocked Shots:** 4 (2x), 12/8/15 vs. LAK Goal Streak: 3 (3x), 12/18-12/22/16 (4-1-5) Assist Streak: 3 (3x), 12/5-12/10/16 (2-4-6) Point Streak: 9, 12/5-12/23/16 (7-7-14) **GP Streak:** 157, 10/22/15 - 4/9/17

CAREER STATS

 Multi-goal Games:
 18x, 3/13/17 at PHI [2-0-2]

 Multi-assist Games:
 8x, 1/17/17 vs. CAR [0-2-2]

 Multi-point Games:
 43x, 3/13/17 at PHI [2-0-2]

 Three-point Games:
 7x, 3/8/16 vs. DET [2-1-3]

 Four points-plus Games:
 2x, 11/12/16 vs. STL [0-4-4]

 Overtime Goals:
 4x, 3/18/17 at NYI [1:19]



NHL/CBJ FIRSTS

 Game:
 10/7/11 vs. NSH

 Goal:
 10/10/11 vs. VAN

 Assist:
 2/26/12 at PIT

CARE	ER RECORI						RE	GULI	AR S	EAS	ON					PL	AY	OFF	15
YEAR	TEAM	LEAGUE	GP	TOI	G	Α	PTS	+/-	PIM	PP	SH	GW	S	S%	GP	G	Α	PTS	PI
2005-06	Avon Old Farms	USHS	25	n/a	15	20	35	n/a	16	n/a	n/a	n/a	n/a	n/a					
2006-07	Avon Old Farms	USHS	27	n/a	28	24	52	n/a	12	n/a	n/a	n/a	n/a	n/a					
2007-08	Avon Old Farms	USHS	28	n/a	26	37	63	n/a	10	n/a	n/a	n/a	n/a	n/a					
2008-09	Boston College	H-EAST	36	n/a	7	12	19	-5	28	3	1	2	85	8.2					
2009-10	Boston College	H-EAST	42	n/a	30	23	53	26	30	11	2	2	170	17.6					
2010-11	Boston College	H-EAST	39	n/a	31	21	52	21	28	8	4	5	177	17.5					
	Springfield	AHL	5	n/a	3	2	5	2	0	1	0	1	14	21.4					
2011-12	Columbus	NHL	27	15:23	7	7	14	1	14	1	0	0	66	10.6					
	Springfield	AHL	51	n/a	29	15	44	5	31	13	2	4	172	16.9					
2012-13	Columbus	NHL	35	15:35	9	9	18	9	4	1	0	1	91	9.9	6	1	2	3	
	Springfield	NHL	33	n/a	17	21	38	7	14	6	1	5	115	14.8					
2013-14	Columbus	NHL	79	15:47	21	19	40	-4	18	4	1	5	216	9.7					
2014-15	Columbus	NHL	78	16:59	22	18	40	-2	22	7	1	7	212	10.4					
2015-16	Columbus	NHL	81	17:47	27	26	53	-8	22	4	2	3	226	11.9					
2016-17	Columbus	NHL	82	18:05	35	27	62	13	22	10	3	9	240	14.6	5	2	1	3	
CBJ/NHL To	otals		382	16:54	121	106	227	9	102	27	7	25	1,051	11.5	11	3	3	6	
AHL Totals			89		49	38	87	14	45	20	3	10	301	16.3					
NCAA Total	s		117		68	56	124	42	86	22	7	9	432	15.7					
USHS Total	s		80		69	81	150		38										



POSITION
RIGHT WING
SHOOTS
RIGHT
HEIGHT
6-0
WEIGHT
177
DOB
04/10/95
BIRTHPLACE
HERNING, DENMARK

	VS.	THE	N	HL	
TEAM	GP	G	Α	PTS	<u>PIM</u>
ANA	0	0	0	0	0
ARI	0	0	0	0	n
BOS	1	0	0	0	0
BUF	3	1	1	2	U
BUF CGY CAR	0 2 1 0 0 0 2 0	0	0	0	0
CAR	2	1	1	2	0
CHI COL CBJ DAL DET	1	0	0	0	0
COL	0	0	0	0	0
CBJ	0	0	0	0	0
DAL	0	0	0	0	0
DET	2	0	0	0	2 0
EDM FLA LAK MIN	0	0	0	0	0
FLA	1	0	0	0	0
LAK	0	0	0	0	0
MIN	1	0	0	0	0
MIL	1	0	0	0	0
NSH	2	1	0	1	0
NJD	5	4	1	5	0
NYI	4	1	1	2	0
NSH NJD NYI NYR	0 1 1 2 5 4 2 1 3	0	3 0	3	0
OTT	1	0	0	0	0
OTT PHI PIT SJS STL TBL TOR VAN VGK	3	0	1	1	0
PIT	2	0	0	0	0
SJS	1	0	0	0	4
STL	0	0	0	0	0
TBL	0	0	0	0	0
TOR	4	2	1	3	0
VAN	0	0	0	0	0
VGK	0	0	0	0	0
WSH WPG TOT:	2 1 0 4 0 0 1 1	0	0	0	0
WPG		0	2	2 21	<u>0</u> 6
TOT:	38	10	11	21	6

GETTING STARTED

Bjorkstrand began playing hockey at the age of two/three and grew up idolizing Hall of Fame center Mike Modano.

OLIVER BJORKSTRAND

AWL-ih-vuhr bih-YOHRK-strand



2016-17 SEASON

GP G A PTS +/- PIM PP SH GW SHOTS SPCT. TOI HITS GVA TKA BKSHOTS 26 6 7 13 4 6 0 0 2 55 10.9 14:05 14 8 8 9

- Tallied 4-6-10 with three multi-point outings in 15 games from Feb. 26-Apr. 6
- Collected his first career NHL multi-assist game (0-2-2) on Feb. 26 at NY Rangers
- Notched 14-12-26 in 37 games for Cleveland and participated in his first AHL All-Star Classic on Jan. 30 in Allentown, PA
- Games lost to injury: 6... Multi-point (goal) games: 3 (0)... Most Points: 2 (3x) Apr. 6 vs. Winnipeg, most recent... Most Goals: 1 (6x) Mar. 18 at NY Islanders, most recent... Most Assists: 2 (2x) Apr. 6 vs. Winnipeg, most recent... Most PIM: 4 Oct. 15 vs. San Jose... Most Shots: 7 Mar. 16 vs. Florida... TOI: 18:46 Apr. 8 at Philadelphia

CAREER HIGHLIGHTS

- Ranked second among Blue Jackets rookies in goals and third in assists, points and shots (25) with 4-4-8 in 12 games in 2015-16
- Recorded a four-game point streak with Columbus from Apr. 2-8, 2016 (2-3-5)
- Collected his first career NHL assist on Mar. 24, 2016 vs. Carolina
- Tallied the first two goals of his NHL career, including the game-winner, on Mar. 19, 2016 vs. New Jersey
- Made his NHL debut on Mar. 17, 2016 vs. Detroit
- Finished third on Lake Erie (AHL) in goals, posting 17-12-29 with 10 penalty minutes and an "even" plus/minus rating in 51 games in 2015-16
- Captured the Jack A. Butterfield Trophy (Playoff MVP) after leading Lake Erie to the 2016 Calder Cup championship and leading the postseason in goals and finishing third-T in points with 10-6-16 in 17 contests
- Tied AHL record with six game-winners in the postseason, including in each of the final three games of the finals against Hershey (OT winner in Game 4 in Series Clincher)
- Notched his first career pro goal on Dec. 12, 2015 vs. Chicago (AHL) and posted an assist in his AHL debut on Oct. 9, 2015 at Rochester

AMATEUR CAREER

- Named WHL Player of the Year after leading the conference in goals, points and plus/minus with 63-55-118, +60 in 59 games with Portland in 2014-15
- Led the WHL in playoff goals (13, tied) and finished fifth in points (25) in 2015
- Finished second-T in the WHL in goals after recording 50-59-109 in 69 games with Portland 2013-14
- Led the league in playoff goals and points (tied) with 16-17-33 in 21 games in 2014
- Guided Portland to the club's fourth consecutive WHL finals game appearance
- Led all WHL rookies in goals (31) and points (63) in his first season with Portland in 2012-13
- · Co-winner of Winterhawks' Rookie of the Year Award with defenseman Seth Jones
- Led all WHL rookies in playoff scoring with 8-11-19 in 21 contests to help Portland win the 2013 Ed Chynoweth Cup as league champs
- Selected by Portland in the opening round, 26th overall, of the 2012 CHL Import Draft

INTERNATIONAL CAREER

- Skated in three games for Team Denmark at the 2015 IIHF World Championships and served as alternate captain at the IIIHF World Junior Championships finishing with 4-1-5 in five games
- Served as an alternate captain for Denmark at the 2014 IIHF World Junior Championships, earning 4-2-6 in five games
- Represented Denmark at the IIHF World Junior Championships, recording 2-0-2 in six games in 2012
- Served as an alternate captain on Denmark at the IIHF World U-18 Championships, finishing second on the club with 4-3-7 in six appearances.

PERSONAL

- Nickname is "Bjorky"... Twitter handle is @Objorkstrand
- Favorite sport is soccer and favorite athlete is Cristiano Ronaldo
- · Favorite TV show is Game of Thrones and favorite movie genres are comedy, drama and action
- One thing on his Bucket List is to travel the world
- Favorite holiday is Christmas

- Signed a three-year, entry level contract with Columbus on Dec. 26, 2013
- Columbus' third round pick, 89th overall, in the 2013 NHL Draft

GP:	26, 2016-17
Goals:	6, 2016-17
Assists:	7, 2016-17
Points:	13, 2016-17
+/-:	6, 2015-16
PIM:	6, 2016-17
PPG:	0
SHG:	0
GWG:	2, 2016-17
Shots:	55, 2016-17
Shot %:	16.0, 2015-16
TOI:	15:58, 2015-16
Hits:	14, 2016-17
Blocked Shots:	9, 2016-17
Multi-point Games:	3, 2016-17
Multi-goal Games:	1, 2015-16
Multi-assist Games:	2, 2016-17

PENALTY SHOTS - 0

DATE OPPONENT GOALIE (RESULT)

HAT TRICKS - 0

DATE OPPONENT GOALIE (RESULT)

SHOOTOUTS

	G	S	5%	GDG
2016-17	0	0	0	0
CAREER	0	1	0.0	0

GAME HIGHS

Goals:	2, 3/19/16 vs. NJD
Assists:	2 (2x), 4/6/17 vs. WPG
Points:	2 (5x), 4/6/17 vs. WPG
PIM:	4, 10/15/16 vs. SJS
+/-:	2 (4x), 3/5/17 at NJD
Shots:	7, 3/16/17 vs. FLA
TOI:	18:49, 3/22/16 vs. PHI
Hits:	2 (5x), 3/13/17 at PHI
Blocked Shots:	2 (4x), 4/8/17 at PHI
Goal Streak:	2 , 3/5-3/7/17 (2-1-3)
Assist Streak:	3, 4/4-4/8/16 (1-3-4)
Point Streak:	4, 4/2-4/8/16 (2-3-5)
GP Streak:	17, 2/15/17-3/22/17

CAREER STATS

Multi-goal Games:1x, 3/19/16 at NJD [2-0-2]Multi-assist Games:2x, 4/6/17 vs. WPG [0-2-2]Multi-point Games:5x, 4/6/17 vs. WPG [0-2-2]Three-point Games:0Four points-plus Games:0Overtime Goals:0



NHL/CBJ FIRSTS

 Game:
 3/17/16 vs. DET

 Goal:
 3/19/16 vs. NJD

 Assist:
 3/24/16 vs. CAR

CARE	ER RECOF	RD					RE	GUL	AR S	EAS	ON					PI	LAY	OFF	' S
YEAR	TEAM	LEAGUE	GP	TOI	G	Α	PTS	+/-	PIM	PP	SH	GW	S	S%	GP	G	Α	PTS	PIM
2011-12	Herning	Denmark	36	n/a	13	13	26	n/a	10	n/a	n/a	4	n/a	n/a	10	1	2	3	4
2012-13	Portland	WHL	65	n/a	31	32	63	38	10	9	0	7	n/a	n/a	21	8	11	19	4
2013-14	Portland	WHL	69	n/a	50	59	109	44	36	17	4	10	n/a	n/a	21	16	17	33	8
2014-15	Portland	WHL	59	n/a	63	55	118	60	35	10	8	10	n/a	n/a	17	13	12	25	10
2015-16	Columbus	NHL	12	15:58	4	4	8	6	0	0	0	1	25	16.0					
	Lake Erie	AHL	51	n/a	17	12	29	0	10	5	0	3	144	11.8	17	10	6	16	2
2016-17	Columbus	NHL	26	14:05	6	7	13	4	6	0	0	2	55	10.9	5	0	1	1	0
	Cleveland	AHL	37	n/a	14	12	26	-1	6				105	13.3					
CBJ/NHL T	otals		38	14:41	10	11	21	10	6	0	0	3	80	12.5	5	0	1	1	0
AHL Totals	;		88		33	24	55	-1	16				249	13.3	17	10	6	16	2
WHL Total	s		193		144	146	290	142	81	36	12	27			59	37	40	77	22
Denmark 1	Totals		36		13	13	26	n/a	10	n/a	n/a	4	n/a	n/a	10	1	2	3	4



POSITION
GOALTENDER
CATCHES
LEFT
HEIGHT
6-2
WEIGHT
182
DOB
09/20/88
BIRTHPLACE

VS. THE NHL

NOVOKUZNETSK, RUSSIA

<u>TEAM</u>	GP	W-L-0T	<u>50</u>	GA	GAA SV%
ANA	11	6-5-0	1	28	2.54 .919
ARI	6	4-1-1	1	15	2.54 .916
BOS	8	1-4-2	0	23	3.36 .904
BUF	12	8-3-1	0	31	2.72 .913
CGY	10	5-2-2	0	21	2.17 .921
CAR	13	8-5-0	1	28	2.21 .927
CHI	9	5-3-1	0	22	2.53 .923
COL	8	5-1-1	0	19	2.43 .909
CBJ	0	0-0-0	0	0	0.00 .000
DAL	11	9-1-1	1	20	1.80 .944
DET	15	9-4-1	2	28	1.92 .939
EDM	9	6-3-0	0	20	2.42 .909
FLA	12	9-1-2	0	23	1.94 .939
LAK	9	2-4-2	0	21	2.36 .914
MIN	9	7-2-0	1	14	1.53 .946
MTL	12	7-4-1	1	25	2.09 .933
NSH	12	7-5-0	2	29	2.64 .919
NJD	15	10-4-1	2	35	2.42 .918
NYI	18	12-5-0	1	40	2.38 .924
NYR	17	5-9-2	0	47	2.88 .904
OTT	9	4-4-1	0	22	2.58 .910
PHI	10	8-2-0	2	19	1.89 .936
PIT	19	11-6-2	0	48	2.66 .914
SJS	11	5-4-2	1	28	2.53 .927
STL	8	4-4-0	0	17	2.37 .916
TBL	9	5-2-0	0	18	2.72 .906
TOR	11	8-3-0	2	22	2.01 .927
VAN	10	3-4-2	1	26	2.65 .914
VGK	0	0-0-0	0	0	0.00 .000
WSH	18	6-7-4	0	52	3.01 .905
WPG	9	2-5-1	0	30	4.18 .872

GETTING STARTED

TOT: 330 181-107-30 19 771 2.45 .920

Bobrovsky began playing hockey at the age of seven and grew up idolizing Russian netminder Vadim Tarasov.

SERGEI BOBROVSKY

SAIR-gay bawb-RAWF-skee

72

2016-17 SEASON

MIN G PIM GΑ SV SV% SO GAA Α 1,854 127 2.06 1,727 .931 3,708 7 N n 8

- Won second career Vezina Trophy as NHL's top goaltender, was a finalist for the Hart Memorial Trophy (League MVP) and named NHL First Team All-Star
- · Led the NHL in goals-against average and save percentage and finished third in wins and shutouts (tied)
- Named the NHL's Second Star in March with a 9-1-1 record, 1.09 GAA, .967 SV% and four shutouts
- Had a 12-game regulation unbeaten streak (10-0-2) from Feb. 26-Mar. 28 with a 1.07 GAA, .968 SV% and four shutouts
- Tied the Blue Jackets record with shutouts in three-straight games from Mar. 2-7 (Steve Mason, 2008-09)
- Set the club record with his 34th win of the season on Mar. 5 at New Jersey
- Made his NHL All-Star Game debut at STAPLES Center in Los Angeles (second selection), helping Metro Division win tournament with 16 saves in two games
- Won 14-straight contests from Nov. 29-Jan. 3, tied for the second-longest win streak in NHL history
- Named the NHL's First Star in December with a 12-0-0 record, 1.75 GAA and .939 SV% to set career and club marks for
 most wins in a month
- · Posted his first shutout of the season in his 100th win as a Blue Jacket on Dec. 22 at Dallas (32 saves)
- Games lost to injury: 3... Most Saves: 44 Mar. 23 at Washington... Most Shots Faced: 45 Mar. 23 at Washington

CAREER HIGHLIGHTS

- Became the franchise's all-time leader in wins with 97th victory on Apr. 6, 2016 at Toronto
- Was the first goaltender in club history to record 30 wins in back-to-back seasons with 32 in 2013-14 and 30 in 2014-15
- Went 14-2-1 with a 2.39 GAA and a .927 SV% in 18 appearances to end the 2014-15 season after returning from a groin
 injury in early-March
- Set then-career and franchise single-month records with 10 victories in March 2015 (10-2-0)
- Named the NHL's Third Star of the Month for December 2014 after going 9-1-1 with a 2.13 GAA and .937 SV%
- Set personal and franchise records for saves in a game with 52 on Dec. 4, 2014 at Florida (4-3 SOW)
- Turned aside 36 shots for his 100th career NHL victory on Nov. 15, 2014 vs. San Jose (2-1 W)
- Recorded career highs in both shutouts (5) and wins (32), becoming the second Jackets goalie to earn 30+ wins (Steve Mason; 2008-09) in a season in 2013-14
- Won Vezina Trophy as league's top goalie and named NHL First Team All-Star in 2012-13
- Set Blue Jackets single-season record for best GAA (2.00) and SV% (.932) in 2012-13
- Finished second in the NHL in GAA and fifth in SV%, seventh-T in wins (21) and sixth in shutouts (4) in 2012-13
- Earned his 50th career NHL victory in 100th career appearance on Mar. 10, 2013 at Detroit (21 saves, 3-2 W)
- Recorded first career NHL shutout on Mar. 9, 2013 vs. Detroit (30 saves, 3-0 W)
- Won his Blue Jackets debut, making 32 saves and stopping 5-of-6 in the shootout in a 3-2 victory on Jan. 19, 2013 at Nashville
- Was second among NHL rookies in wins (28) and games started (52), while ranking fifth in save percentage (.915) and goals-against average (2.59) in 2010-11
- Posted a 9-0-1 mark in 10-straight starts from Oct. 26-Nov. 15, 2010
- · Won six-straight games and allowed two or fewer goals in each game from Nov. 11, 2010-Jan. 25, 2011
- Spent four seasons with Metallurg (Russia/KHL) from 2006-10

INTERNATIONAL CAREER

- Went 2-2 with a 2.53 GAA. .930 SV% and one shutout in four games for Russia in the World Cup of Hockey 2016
- Led Russia to a bronze medal and was named one of club's three best players at the 2016 IIHF World Championships [7-2-0, 1.73 GAA, .931 SV%]
- Led Russia to a silver medal at the 2015 IIHF World Championships (6-3-0, 2.32 GAA, .906 SV%)
- Represented Russia at the 2014 IIHF World Championships (Gold) and 2014 Olympic Games (1-0-1, 1.15 GAA, .952 SV%)
- Represented Russia at the 2008 IIHF World Junior Championships (Bronze) and at the 2007 Canada-Russia Super Series

PERSONAL

- · Nickname is "Bob"
- If he could attend any sporting event, he would attend a Real Madrid and Barcelona soccer game
- His favorite sports other than hockey are boxing and UFC
- Favorite NHL cities are New York, Chicago and Dallas
- Favorite movie is "Gladiator" and favorite actor is Al Pacino

- Signed a four-year contract extension with the Blue Jackets on Jan. 9, 2015
- Signed a two-year contract extension with the Blue Jackets on June 30, 2013
- Acquired by Columbus from Philadelphia in exchange for second and fourth round picks in the 2012 NHL Draft and a fourth round pick in the 2013 NHL Draft on June 22, 2012
- Signed by the Flyers as a free agent on May 6, 2010

GP: 63, 2016-17 Wins: 41, 2016-17 Minutes: 3,708, 2016-17 Saves: 1,727, 2016-17 Save Percentage: .932, 2012-13 2.00, 2012-13 Goals-Against Average: Shutouts: 7, 2016-17 2 (3x), 2015-16 Assists: 8, 2016-17 **Penalty Minutes:**

PENALTY SHOTS - 9

DATE	OPPONENT	SKATER (RESULT)
10/30/10	vs. NYI	Nielsen (Goal)
1/23/11	at CHI	Hossa (Goal)
11/14/11	at CAR	Dwyer (Goal)
1/12/12	at NYI	Grabner (No Goal)
11/22/13	at VAN	Hansen (No Goal)
3/20/14	at MTL	Eller (No Goal)
1/19/15	at MIN	Parise (No Goal)
10/10/15	at NYR	Nash (No Goal)
1/20/16	vs. WSH	Ovechkin (No Goal)

SHOOTOUTS

	SV	S	SV%	REC
2016-17	3	5	.600	0-2
CAREER	84	116	.724	19-15

GAME HIGHS

Saves: 52, 12/4/14 at FLA Shots: 55, 12/4/14 at FLA 43, 12/4/14 at FLA **EV Saves:** PP Saves: 17, 12/11/14 at WSH Assists: 1 (7x), 12/5/15 at PHI PIM: 2 (9x), 2/26/17 at NYR Win Streak: 14, 11/29/16-1/3/17 16, 11/25/16-1/3/17 (15-0-1) Point Streak: GP Streak: 20, 3/31-10/19/13 **GS Streak:** 20, 3/31-10/19/13

NHL FIRSTS

 Game:
 10/7/10 at PIT

 Win
 10/7/10 at PIT

 Shutout:
 3/9/13 vs. DET

CBJ FIRSTS

 Game:
 1/19/13 at NSH

 Win:
 1/19/13 at NSH

 Shutout:
 3/9/13 vs. DET



CAREE	R RECOR	D					RE	GUL	AR S	EAS	ON					P	LAY	OFF	' S
YEAR	TEAM	LEAGUE	GP	W	L	OT.	50	GA	SA	SV%	GAA	MIN	GP	W-L	S0	GA	SV%	GAA	MIN
2006-07	Metallurg	KHL	8	n/a	n/a	n/a	0	13	n/a	n/a	2.78	280							
2007-08	Metallurg	KHL	24	n/a	n/a	n/a	1	57	n/a	n/a	2.97	1,153							
2008-09	Metallurg	KHL	32	7	20	2	1	69	n/a	n/a	2.53	1,636							
2009-10	Metallurg	KHL	35	9	22	3	1	89	n/a	n/a	2.72	1,964							
2010-11	Philadelphia	NHL	54	28	13	8	0	130	1,527	.915	2.59	3,017	6	0-2	0	10	.877	3.23	186
2011-12	Philadelphia	NHL	29	14	10	2	0	78	769	.899	3.02	1,550	1	0-0	0	5	.722	8.11	37
2012-13	SKA	KHL	24	18	3	n/a	4	46	n/a	n/a	1.94	1,420							
	Columbus	NHL	38	21	11	6	4	74	1,084	.932	2.00	2,219							
2013-14	Columbus	NHL	58	32	20	5	5	131	1,699	.923	2.38	3,299	6	2-4	0	20	.908	3.17	378
	Russia	Olympics	3	1	0	1	0	3	63	.952	1.15	157							
2014-15	Columbus	NHL	51	30	17	3	2	134	1,632	.918	2.69	2,994							
2015-16	Columbus	NHL	37	15	19	1	1	97	1,049	.908	2.75	2,116							
2016-17	Columbus	NHL	63	41	17	5	7	127	1,854	.931	2.06	3,708	5	1-4	0	20	.882	3.87	310
CBJ Totals			247	139	84	20	19	563	7,318	.923	2.36	14,336	11	3-8	0	40	.897	3.49	688
NHL Totals			330	181	107	30	19	771	9,614	.920	2.45	18,904	18	3-10	0	55	.887	3.63	910
KHL/Russia	Totals		123	34	35	7	7	274	•••		2.55	6,452	•••				•••		



POSITION
LEFT WING
SHOOTS
LEFT
HEIGHT
5-11
WEIGHT
186
DOB
12/24/89
BIRTHPL ACE

BRANDON, MANITOBA

	VS.	THE	N	HL	
<u>TEAM</u>	GP	G	Α	PTS	PIM
ANA	12	1 5 4 4 2 3 0 0 3 1 3 2 2 0 0 0 3 3 0 0 4 1 4 1 4 1 4 1 3 0 0 4 1 1 1 1 4 1 3 0 0 1 0 1 0 1 0 1 0 1 0 1 0 1 0 1 0	<u>А</u> 1	2	12
ARI	12	5	1	6	(
BOS	11	4	1	5	9
BUF	11	4	2	6	2
CGY	8	4	3	7	6
CAR	11	2	2	4	(
CHI	16	3	2	5	15
COL	10	0	1	1	2
CBJ	0	0	0	0	(
DAL	13	3	1	4	2
DET	17	1	5	6	9
EDM	10	3	4	7	17
FLA	13	2	3	2 6 5 6 7 4 5 1 0 4 6 7 5	4
LAK	13	2	0	2	(
MIN	11	0	2	2	27
MTL	9	0	1	1	11
NSH	17	3	2	2 1 5 8 2 4 3 6 4 5 5 2 9	(
NJD	11	3	5	8	6
NYI	14	0	2	2	4
NYR	14	4	0	4	
OTT	8	1	2	3	11
PHI	17	4	2	6	13
PIT	13	3	1	4	4
SJS	10	2	3	5	6
STL	13	3	2	5	18
TBL	9	0	2	2	4
TOR	10	3	6	9	Ę
VAN	12	2	0	2	(
VGK	0	2 0	0	0	(
WSH	13	1	5	2 0 6	17
WPG	9	0	1 1 2 3 2 2 1 0 1 5 4 3 0 2 1 2 5 2 0 2 2 1 3 2 2 6 0 0 5 1 62	1_	11
ANA ARI BOS BUF CGY CAR CHI COL CBJ DAL DET EDM FLA LAK MIN MTL NSH NJD NYI NYR OTT PHI PIT SJS STL TBL TOR VAN VGK WSH WPG TOT:	12 12 11 11 8 11 16 10 0 13 17 10 13 11 9 17 11 14 14 8 17 13 10 13 19 10 13 17 11 14 14 18 19 19 19 19 19 19 19 19 19 19 19 19 19	0 63	62	1 125	PIM 12

GETTING STARTED

Calvert began playing hockey at the age of five and idolized former Lightning and NY Ranger forward Martin St. Louis growing up.

MATT CALVERT

MAT CAL-vuhrt

2046 42 65460N

PTS PIM PP TOI SH GW SHOTS SPCT. HITS GVA TKA BKSHOTS 10 48 n 3 1 92 10.9 13:20 15 34

- Finished fifth-T in the NHL with three shorthanded goals
- Posted three goals in six games from Jan. 22-Feb. 4
- Set a career high with 17 penalty minutes on Dec. 31 at Minnesota
- Had a three-game point streak from Dec. 10-16 (2-1-3), including goals in back-to-back games on Dec. 13 at Edmonton and Dec. 16 at Calgary
- Played in his 300th career NHL game on Dec. 3 at Arizona
- Missed nine games with an oblique strain from Feb. 25-Mar. 11 and five games with an upper body injury from Nov. 23-Dec. 1
- Notched shorthanded game-winner on Nov. 18 vs. NY Rangers after receiving 30+ stitches when he was struck in the face by the puck earlier in the game
- Games lost to injury: 14... Multi-point (goal) games: 1 (0)... Most Points: 2 Apr. 9 at Toronto... Most Goals: 1 (10x) Apr. 9 at Toronto, most recent... Most Assists: 1 (5x) Apr. 9 at Toronto, most recent... Most PIM: 17 Dec. 31 at Minnesota... Most Shots: 5 Dec. 13 at Edmonton... TOI: 19:35 Oct. 21 vs. Chicago

CAREER HIGHLIGHTS

- Posted career highs in games played (73), shots (114) and points (24, tied) in 2015-16
- Registered his 100th career NHL point with an assist on Mar. 4, 2016 vs. Edmonton
- · Recorded his career-high three assists and +4 plus/minus rating on Feb. 25, 2016 vs. New Jersey
- Tallied career highs in goals (13) and game-winners (3) in 2014-15
- · Skated in his 200th career NHL game on Feb. 22, 2015 at NY Rangers
- Registered career highs in assists (15), points (24), penalty minutes (53) and TOI/game (16:06) in 2013-14
- Skated in his 100th career NHL game on Oct. 10, 2013 at Buffalo
- Finished second on Columbus in shooting pct. (14.3) and fifth-T in goals (9) in 2012-13
- Scored his first career shootout marker (also the game-deciding goal) on Mar. 10, 2013 at Detroit
- Scored his first career overtime goal on Mar. 7, 2013 vs. Vancouver
- Began his second pro season with Columbus before playing the last 56 games with Springfield (AHL) in 2011-12
- Played his first professional season with Columbus and Springfield in 2010-11
- Ranked third-T on the Blue Jackets in plus/minus rating (+3) and fifth-T in power play goals (3) in 2010-11
- Became the first player to score at least 11 goals in his first 25 NHL games since Pittsburgh's Evgeni Malkin scored 15 goals in his first 25 in the fall of 2006
- Became the second Blue Jackets rookie to register a hat trick with three goals (and added an assist), including the first game-winning goal of his NHL career, on Feb. 25, 2011 vs. Phoenix (Ilya Bryzgalov)

AMATEUR CAREER

- Played three seasons with Brandon (WHL) from 2007-10
- Led WHL in shorthanded goals (9), was second in game-winning goals (10), third-T in goals (47) and fourth-T in points (99) in 2009-10
- Led the Wheat Kings in playoff goals (9), ranked second in points (16) and was named to the Memorial Cup All-Star Team in 2009-10
- Tallied three shorthanded goals for his third hat trick of the season on Apr. 20, 2010 vs. Calgary
- Led Brandon in power play goals (12) and was second in plus/minus rating (+10) in 2008-09
- · Led the club in playoff goals (9), while ranking third in points (17) and penalty minutes (22, tied) in 2008-09
- Led the Wheat Kings in plus/minus rating, while ranking fourth in goals, and second in assists and points with 24-40-62, +26 in 72 games in 2007-08
- Led the team and ranked seventh-T in the WHL in shorthanded goals (3), while ranking fourth among WHL rookies in points in 2007-08

PERSONAL

- Nickname is "Calvs" or "Shooter" ... Twitter handle is @MattCalvert11
- Would be an entrepreneur if he wasn't a hockey player
- His favorite app is Instagram and his favorite account to follow on social media is Barstool Sports
- One thing that most people don't know about him is that he is a numbers guy
- Says if he could trade places with one person for a day it would be Tom Brady

- Signed a three-year contract extension with the Blue Jackets on July 9, 2015
- Signed a two-year contract extension with Columbus on Apr. 23, 2013
- Signed a three-year, entry level contract with the Blue Jackets on Mar. 18, 2010
- Columbus' fifth round pick, 127th overall, in the 2008 NHL Draft

GP: 73. 2015-16 Goals: 13, 2014-15 Assists: 15, 2013-14 Points: 24, (2x) 2015-16 +/-: 3, 2010-11 PIM: 53, 2013-14 PPG: 3, 2010-11 SHG: 3, 2016-17 GWG: 3, 2014-15 Shots: 114, 2015-16 22.0, 2010-11 Shot %: 16:06, 2013-14 TOI: Hits: 111, 2013-14 **Blocked Shots:** 46, 2015-16 5, 2014-15 **Multi-point Games:** Multi-goal Games: 2, 2014-15 **Multi-assist Games:** 4, 2015-16

PENALTY SHOTS - 1

DATE OPPONENT GOALIE (RESULT)
3/4/11 at CGY Kiprusoff (No Goal)

HAT TRICKS - 1

DATE OPPONENT GOALIE (RESULT) 2/25/11 vs. PHX Bryzgalov (3)

SHOOTOUTS

G S S% GDG 2016-17 0 0 0.0 0 CAREER 1 10 10.0 1

GAME HIGHS

Goals: 3. 2/25/11 vs. PHX Assists: 3, 2/25/16 vs. NJD Points: 4, 2/25/11 vs. PHX PIM: 15, 3/5/13 vs. EDM +/-: 4 (2x), 11/04/16 vs. MTL 7 (2x), 2/7/15 at OTT Shots: TOI: 21:33, 12/27/14 vs. BOS 7 (2x), 11/25/13 at TOR Hits: **Blocked Shots:** 4, 12/19/15 vs. PHI Goal Streak: 4, 2/18-2/27/11 (6-2-8) Assist Streak: 3, 3/11-3/15/14 (0-3-3) Point Streak: 4, 2/18-2/27/11 (6-2-8) **GP Streak:** 51, 1/23/16-11/21/16

CAREER STATS

 Multi-goal Games:
 3x, 2/17/15 at PHI [2-0-2]

 Multi-assist Games:
 7x, 4/6/16 at TOR [1-2-3]

 Multi-point Games:
 18x, 4/9/17 at TOR [1-1-2]

 Three-point Games:
 2x, 4/6/16 at TOR [1-2-3]

 Four points-plus Games:
 1x, 2/25/11 vs. PHX [3-1-4]

 Overtime Goals:
 1x, 3/7/13 vs. VAN [4:03]



NHL/CBJ FIRSTS

 Game:
 1/7/11 at ANA

 Goal:
 1/8/11 at LAK

 Assist:
 1/22/11 at STL

CARE	ER RECOR	RD					REC	GUL	AR S	EAS(DN					PL	AY.	OFF	15
YEAR	TEAM	LEAGUE	GP	TOI	G	Α	PTS	+/-	PIM	PP	SH	GW	S	S%	GP	G	Α	PTS	PI
2007-08	Brandon	WHL	72	n/a	24	40	64	26	53	3	3	2	n/a	n/a	6	1	2	3	
2008-09	Brandon	WHL	58	n/a	28	39	67	10	58	12	3	4	n/a	n/a	12	9	8	17	
2009-10	Brandon	WHL	68	n/a	47	52	99	47	70	10	9	10	n/a	n/a	15	9	7	16	
2010-11	Columbus	NHL	42	11:05	11	9	20	3	12	3	0	1	50	22.0					
	Springfield	AHL	38	n/a	13	12	25	-3	12	4	2	1	80	16.2					
2011-12	Columbus	NHL	13	9:07	0	3	3	-5	16	0	0	0	4	0.0					
	Springfield	AHL	56	n/a	17	19	36	-2	52	5	1	0	132	12.9					
2012-13	Columbus	NHL	42	14:10	9	7	16	-9	32	0	1	2	63	14.3					
	Springfield	AHL	34	n/a	10	11	21	11	39	4	1	1	76	13.2					
2013-14	Columbus	NHL	56	16:06	9	15	24	-1	53	2	0	1	90	10.0	6	2	2	4	
2014-15	Columbus	NHL	56	15:59	13	10	23	1	28	0	0	3	93	14.0					
2015-16	Columbus	NHL	73	15:07	11	13	24	1	51	1	0	1	114	9.6					
2016-17	Columbus	NHL	65	13:20	10	5	15	-4	48	0	3	1	92	10.9	4	1	1	2	
CBJ/NHL To	otals		347	14:15	63	62	125	-14	240	6	4	9	506	12.5	10	3	3	6	
AHL Totals			128		40	42	82	6	103	13	4	2	288	13.9					
WHL Totals			198		99	131	230	83	181	25	15	16			33	19	17	36	



POSITION
CENTER
SHOOTS
LEFT
HEIGHT
6-2
WEIGHT
205
DOB
04/29/86
BIRTHPLACE
ANCHORAGE, ALASKA

_	A 2.	HHE	. NI		
TEAM	GP	G	Α	PTS	PIM
ANA ARI BOS BUF	GP 13 17 29 29 11	2	3	5	43
ARI	17	2	4	6	20
BOS	29	4	11	6 15	14
BUF	29	8	13	21	26
CGY	11	2	2	21 4	6 17
CAR	35	10	10	20	17
CHI	35 14 16 3 15	4	5	9	24
COL	16	4	3	7	28
CBJ	3	1	1	2	0
DAL	15	0	9	9	27
DET	15 11 27	5	12	17 2	23 24 50
EDM	11	0	2	2	23
FLA	27	2	7 7 9	9	24
LAK	16	1	7	8	50
MIN	16	3	9	12	25
MTL	31	8	11	19	23
NSH	13	1	5	6	6
NJD	47	1 16	19	35	58
NYI	50	13	30	35 43 7 11	58 45 10
NYR	16	3	4	7	10
OTT	27	7 10	4	11	42 82
PHI	47	10	14	24	82
PIT	47	13	20	33	68
SJS	12	1	8	9 12	8
STL	15	1	11	12	18
TBL	29	5	3 16	8 23 4	39 26 17
TOR	28	7	16	23	26
VAN	11	0	4	4	17
VGK	0	0	0	0	0
WSH	34	6	0 14	20	43
CGY CAR CHI COL CBJ DAL DET EDM FLA MIN MTL NSH NJD NYI NYR OTT PHI PIT SJS STL TBL TOR VAN VGK WSH WPG	31 13 47 50 16 27 47 12 15 29 28 11 0 34 26	2	6	8	20
TOT:	700	141	267	408	836

VS THE NHI

GETTING STARTED

Dubinsky began playing hockey at the age of three and idolized two-time Stanley Cup champion forward Adam Graves.

BRANDON DUBINSKY

BRAN-duhn doo-BIHN-skee

17

2016-17 SEASON

PTS PIM GW SHOTS SPCT. TOI **BKSHOTS** SH HITS GVA TΚΔ 12 16 91 5 115 10.4 17:53 248 32 38 60

- · Registered his seventh career 40-point campaign and third in the past four seasons
- Led the Jackets in hits for the second-straight season (7th in NHL) as well as penalty minutes
- Skated in his 700th career NHL game in the season finale on Apr. 9 at Toronto
- Played in his 300th career Blue Jackets game on Mar. 28 vs. Buffalo
- Recorded 8-17-25 and was +17 in 32 games from Jan. 14-Mar. 23
- · Collected his 400th career NHL point on an assist on Mar. 5 at New Jersey
- Notched a season-high three points, figuring in on all three Blue Jackets goals (1-2-3), on Feb. 7 at Detroit
- Games lost to injury: 2... Multi-point (goal) games: 6 (1)... Most Points: 3 Feb. 7 at Detroit... Most Goals: 2 Jan. 17 vs. Carolina... Most Assists: 2 (4x) Feb. 11 vs. Detroit, most recent... Most PIM: 12 Jan. 19 vs. Ottawa... Most Shots: 5 Dec. 3 at Arizona... TOI: 23:59 Feb. 28 at Montreal

CAREER HIGHLIGHTS

- Finished second on Columbus in assists and fifth in points with third career 30-assist and sixth career 40-point campaign with 17-31-48 in 75 games in 2015-16
- Played in his 600th career NHL game on Feb. 25, 2016 vs. New Jersey
- Finished fifth-T on the Jackets in goals (13) and sixth in hits (153) in 47 games in 2014-15
- Set a career high with an eight-game point streak to end the season from Mar. 28-Apr. 11, 2015 (4-7-11)
- Tallied his 300th career NHL point with a goal on Feb. 14, 2015 at NY Islanders
- Skated in his 500th career NHL game on Dec. 11, 2014 at Washington
- Finished second on the Jackets in assists (34) and hits (234), while leading the team in penalty minutes (98) and faceoff winning pct. (52.9) in 2013-14
- Set a new career high in assists and reached 50 points for the second time in his NHL career (54 with NY Rangers in 2010-11) in 2013-14
- Led CBJ in points-per-game (0.69) and finished tied for the team lead in assists (18) in 2012-13
- Ranked second on the NY Rangers in penalty minutes (110), fourth in plus/minus (+16) and hits (207) and fifth-T in takeaways (37) in 2011-12
- Led the Rangers in goals, assists, points and multi-point games (13) with 24-30-54 in 77 games in 2010-11
- Led NY Rangers in game-winning goals (5) and shorthanded goals (2, 13th in NHL), was second in goals (20) and third in points (44) in 2009-1
- Ranked seventh in the NHL in hits (251) and led the team in face-off percentage (53.6) in 2008-09
- Was selected to play in the NHL YoungStars Game at the 2009 All-Star Weekend
- Ranked seventh among NHL rookies in points with 14-26-40 in 82 games for the Rangers in 2007-08

AMATEUR CAREER

- Played four seasons with Portland (WHL) from 2002-06, posting 82-148-230 and 430 penalty minutes in 234 games
- Led the Winterhawks in assists, points and plus/minus rating and was named WHL Second Team All-Star in 2005-06 with 21-46-67, +12 in 51 games
- Was second on Portland in assists and third in points with 23-36-59 and 140 penalty minutes in 68 games in 2004-05

INTERNATIONAL CAREER

- Had 0-1-1, four penalty minutes and was +1 in two games for Team USA at the World Cup of Hockey 2016
- Represented the United States at the 2010 IIHF World Championships, leading the team in scoring with 3-7-10

PERSONAL

- Nickname is "Dubi" ... Twitter handle is @BDubi17
- Would have been either a professional golfer or rock star if he wasn't a hockey player
- Would trade places for a day with pro golfer Jason Day
- Scuba diving in Maldives is on his Bucket List
- Favorite NHL city is Montreal and his favorite vacation spot is Turks & Caicos

- Signed a six-year contract extension with the Blue Jackets on July 11, 2014
- Acquired by Columbus with Artem Anisimov, Tim Erixon and a first round pick in the 2013 NHL Draft from NY Rangers
 in exchange for Rick Nash, Steven Delisle and a conditional third round pick in the 2013 NHL Draft on July 23, 2012
- Signed a four-year contract with the Rangers on July 21, 2011
- Signed a two-year contract extension with the Rangers on Sept. 19, 2009
- Signed a three-year, entry level contract with the Rangers on Apr. 20, 2006
- \bullet NY Rangers' fourth round pick, 60th overall, in the 2004 NHL Draft

GP: 82 (2x), 2008-09 Goals: 24, 2010-11 34, 2013-14 Assists: Points: 54, 2010-11 +/-: 16 (2x), 2016-17 112, 2008-09 PIM: PPG: 6,2009-10 SHG: 2 (3x), 2013-14 GWG: 7, 2008-09 Shots: 202, 2010-11 13.0, 2014-15 Shot %: TOI: 20:13, 2010-11 Hits: 251, 2008-09 **Blocked Shots:** 60. 2016-17 13, 2010-11 **Multi-point Games:** Multi-goal Games: 3 (2x), 2010-11 **Multi-assist Games:** 5 (3x), 2014-15

PENALTY SHOTS - 2

DATE OPPONENT GOALIE (RESULT)
3/31/15 vs. NJD Schneider (Goal)
3/19/17 at NJD Schneider (Goal)

HAT TRICKS - 0

DATE OPPONENT GOALIE (RESULT)

SHOOTOUTS

G S S% GDG 2016-17 0 0 0 0 CAREER 4 15 26.7 3

GAME HIGHS

Goals: 2 (10x), 1/17/17 vs. CAR Assists: 3 (5x), 1/25/16 vs. MTL Points: 4, 12/10/13 vs. NJD PIM: 20 (2x), 12/9/13 at PIT +/-: 4, 12/12/10 vs. WSH Shots: 10. 2/19/16 vs. BUF TOI: 26:48, 3/25/10 at NJD Hits: 10 (3x), 1/2/12 at PHI **Blocked Shots:** 4 (2x), 3/7/17 vs. NJD **Goal Streak:** 4, 2/13-2/19/15 (4-2-6) 4, (2x) 10/31-11/6/15 (1-4-5) **Assist Streak:** Point Streak: 8. 3/28-4/11/15 (4-7-11) **GP Streak:** 182, 10/4/07-11/7/09

CAREER STATS

Multi-goal Games: 10x; 1/17/17 vs. CAR (2-0-2)
Multi-assist Games: 40x; 2/11/17 vs. DET (0-2-2)
Multi-point Games: 84x; 2/11/17 vs. DET (0-2-2)
Three-point Games: 13x; 2/7/17 at DET (1-2-3)
Four points-plus Games: 1x; 12/10/13 vs. NJD (1-3-4)
Overtime Goals: 1x, 2/17/17 vs. PIT (1:04)

NHL FIRSTS

 Game:
 3/8/07 at NYI

 Goal:
 11/8/07 vs. PIT

 Assist:
 10/25/07 vs. NJD

CBJ FIRSTS

 Game:
 1/19/13 at NSH

 Goal:
 2/11/13 vs. SJS

 Assist:
 1/26/13 vs. CHI



CAREE	R RECOR	D					RE	GUL	AR S	EAS	ON					PI	.AY	OFF	5
YEAR	TEAM	LEAGUE	GP	TOI	G	Α	PTS	+/-	PIM	PP	SH	GW	S	S%	GP	G	Α	PTS	PIM
2002-03	Portland	WHL	44	n/a	8	18	26	-6	35	2	1	1	n/a	n/a	7	2	2	4	10
2003-04	Portland	WHL	71	n/a	30	48	78	-4	137	12	1	5	n/a	n/a	5	0	2	2	6
2004-05	Portland	WHL	68	n/a	23	36	59	1	160	8	0	5	n/a	n/a	7	4	5	9	8
2005-06	Portland	WHL	51	n/a	21	46	67	12	98	9	1	3	n/a	n/a	12	5	10	15	2
	Hartford	AHL													11	5	5	10	14
2006-07	NY Rangers	NHL	6	8:09	0	0	0	0	2	0	0	0	9	0.0					
	Hartford	AHL	71	n/a	21	22	43	8	115	3	1	3	162	13.0	7	1	3	4	12
2007-08	NY Rangers	NHL	82	14:29	14	26	40	8	79	1	0	0	157	8.9	10	4	4	8	12
2008-09	NY Rangers	NHL	82	16:38	13	28	41	-6	112	3	1	7	188	6.9	7	1	3	4	18
2009-10	NY Rangers	NHL	69	19:33	20	24	44	9	54	6	2	5	165	12.1					
2010-11	NY Rangers	NHL	77	20:13	24	30	54	-3	100	4	2	2	202	11.9	5	2	1	3	2
2011-12	NY Rangers	NHL	77	16:16	10	24	34	16	110	0	1	1	140	7.1	9	0	2	2	14
2012-13	Alaska	ECHL	17	n/a	9	7	16	3	22	3	1	1	72	12.5					
	Columbus	NHL	29	18:24	2	18	20	2	76	1	0	0	50	4.0					
2013-14	Columbus	NHL	76	18:46	16	34	50	5	98	4	2	2	189	8.5	6	1	5	6	6
2014-15	Columbus	NHL	47	18:03	13	23	36	11	43	0	1	1	100	13.0					
2015-16	Columbus	NHL	75	18:45	17	31	48	-16	71	5	0	3	158	10.8					
2016-17	Columbus	NHL	80	17:53	12	29	41	16	91	1	1	5	115	10.4	5	1	1	2	6
CBJ Totals			307	18:23	60	135	195	18	379	11	4	11	612	9.8	11	2	6	8	12
NHL Totals			700	17:44	141	267	408	42	836	25	10	26	1,473	9.6	42	9	16	25	58
AHL Totals			71		21	22	43	8	115	3	1	3	162	13.0	18	6	8	14	26
ECHL Totals			17		9	7	16	3	22	3	1	1	72	12.5					
WHL Totals			234		82	148	230	3	430	31	3	14			31	11	19	30	48



POSITION
LEFT WING/RIGHT WING
SHOOTS
LEFT
HEIGHT
6-0
WEIGHT
203

10/31/87
BIRTHPLACE
BUFFALO, NEW YORK

008

	VS.	THE	NF	łL	
TEAM	GP	G	Α	PTS	PIM
ANA	14	3	9	12	6
ARI	15	2	6	8	10
BOS	41	8	9	17	30
BUF CGY CAR	34	8	5	13	25
CGY	15	6	4	10	8
CAR	32	3	10	13	23
CHI COL	16	2	5	7 12 2	15
COL	14	4	8	12	15
CBJ	4	2	0	2	2
CBJ DAL DET	14 4 15 18 17	1	14	15	20
DET	18	3 4	3 5	6	19
FIIM	17	4	5	9	12
FLA	29	7	10	17	23
LAK	15	1	6	7	13
FLA LAK MIN MTL	14 38	4	5	9	6 47
MTL	38	8	9	17	47
NSH	18	4	5	9	18
NJD	34	8	8	16	28
NYI	31	10	8	18	15
NYR	36	9	11	20	22
OTT	10	3 14	3	6	4
PHI	30	14	8	22	30
PIT	33	7	16	23 7	25
SJS	16	1	6	7	8
NYI NYR OTT PHI PIT SJS STL TBL	16 16	3	4	7	22
TBL	27	8	4	12	14
TOR	38	6	8	14	34
VAN	17	1	3	4	28
VGK	0	0 7	0	0	0
VGK WSH WPG	0 31		13	20	39 20
WPG	28	7	8	15	20
TOT-	494	154	213	367	581

GETTING STARTED

Foligno started playing hockey at the age of three and idolized his father, Mike, and Hall of Fame center Peter Forsberg growing up.

NICK FOLIGNO

NIHK foh-LEE-noh

71

2016-17 SEASON

PIM PP TOI SH GW SHOTS SPCT. HITS GVA TKA BKSHOTS 26 25 55 11 n 5 185 14.1 18:25 157 35

- Became the first player in NHL history to win the King Clancy Memorial Trophy and Mark Messier Leadership Award in the same campaign
- · Led the Blue Jackets in power play goals, finished second in goals and led team forwards in time on ice
- Recorded 25 goals in a season for the second time in his NHL career with a goal on Mar. 31 at Chicago
- Registered a six-game point streak from Dec. 22-Jan. 3 (3-7-10)
- · Collected his 200th career NHL assist on Dec. 3 at Arizona
- Had 6-10-16 with three three-point outings (0-3-3 on Oct. 28 at Anaheim, 2-1-3 on Nov. 4 vs. Montreal and 1-2-3 on Nov. 12 vs. St. Louis) in the first 13 games of the season
- Games lost to injury: 3... Multi-point (goal) games: 10 (2)... Most Points: 3 (4x) Dec. 29 at Winnipeg, most recent... Most Goals: 2 (2x) Feb. 25 vs. NY Islanders, most recent... Most Assists: 3 Oct. 28 at Anaheim... Most PIM: 7 Dec. 1 at Colorado... Most Shots: 6 Nov. 26 at Florida... TOI: 23:35 Nov. 26 at Florida

CAREER HIGHLIGHTS

- Named the franchise's sixth captain and first since 2011-12, finishing fifth on the team in assists (25) in 2015-16
- Recorded his 100th assist as a Blue Jacket on Feb. 27, 2016 vs. Florida and played in 600th career NHL game one contest later on Feb. 29 at NY Rangers
- Led the Blue Jackets in goals, points, plus/minus, power play goals (11) and multi-point games (17) and finished second in assists, while posting career highs in goals, assists, points, plus/minus, multi-point games and shots on goal (182) with 31-42-73 and +16 in 79 games in 2014-15
- Became the fourth player to record 30 goals and third to post 70 points in a single season in franchise history in 2014-15
- Posted his first career hat trick (3-0-3) on Apr. 4, 2015 vs. Pittsburgh (2-Marc-Andre Fleury, 1-empty net)
- Tallied 1-1-2 and served as a team captain in his first career NHL All-Star Game held on Jan. 25, 2015 at Nationwide Arena
- Had a career-best eight-game point streak from Dec. 27, 2014-Jan. 14, 2015 (2-7-9)
- Posted his 100th career point as a Blue Jacket with an assist in his 500th career NHL game on Dec. 31, 2015 vs. Minnesota
- Scored the game-winning goal 2:49 into OT in Game 4 of the Eastern Conference Quarterfinals vs. Pittsburgh on Apr. 23, 2014 to give Columbus the first home playoff win in club history
- Dished out a career-high 210 hits, finishing fourth on Columbus and 28th-T in the NHL in 2013-14
- · Scored the first goal of Columbus' season in his Blue Jackets debut on Jan. 19, 2013 at Nashville
- Was one of three Senators to play in all 82 games in 2011-12 and one of two to play all 82 games in 2010-11
- Played in the 300th game of his NHL career on Dec. 13, 2011 at Buffalo
- Split the 2007-08 season between Ottawa and Binghamton (AHL)

AMATEUR CAREER

- Played in three seasons with Sudbury (OHL) from 2004-07 after spending just over a season with the United States National Team Development Program
- Ranked second on Sudbury in points (88) and playoff points (29), leading the club to the OHL Final in 2006-07
- Was selected to play in the CHL Top Prospects Game in 2005-06

INTERNATIONAL CAREER

- Tallied 3-2-5 in 10 games for Team USA at the 2016 IIHF World Championships
- Also represented the United States at the 2009 and 2010 IIHF World Championships

PERSONAL

- Nicknames are "Fliggy" ... Twitter handle is @NickFoligno
- $\bullet \quad \text{Most memorable hockey moment was scoring the OT winner vs. Pittsburgh in the playoffs on Apr. 23, 2014}\\$
- Favorite TV shows are Suits and This is Us and favorite movies are Braveheart and Gladiator
- Favorite NHL team to play is the Minnesota Wild and favorite NHL city is New York
- Favorite actor is Ryan Gosling and would like Ryan Reynolds to play him in a movie about his life

- Signed a six-year contract extension wih the Blue Jackets on Dec. 31, 2014
- Signed a three-year contract with the Blue Jackets on July 6, 2012
- Rights acquired by Columbus from Ottawa in exchange for Marc Methot on July 1, 2012
- Signed a two-year contract extension with Ottawa on July 21, 2010
- Signed a three-year, entry level contract with the Senators on March 21, 2007
- Ottawa's first round pick, 28th overall, in the 2006 NHL Draft

82 (2x), 2011-12 GP: Goals: 31, 2014-15 42, 2014-15 Assists: Points: 73, 2014-15 +/-: 16, 2014-15 124, 2011-12 PIM: PPG: 11 (2x), 2016-17 SHG: 5 (2x), 2016-17 GWG: Shots: 185, 2016-17 17.0, 2014-15 Shot %: TOI: 18:49, 2014-15 Hits: 210, 2013-14 **Blocked Shots:** 52, 2014-15 17, 2014-15 **Multi-point Games:** 6, 2014-15 Multi-goal Games: **Multi-assist Games:** 6, 2016-17

PENALTY SHOTS - 1

DATE OPPONENT GOALIE (RESULT)
12/26/10 vs. PIT Fleury (No Goal)

HAT TRICKS - 2

DATE OPPONENT GOALIE (RESULT)
4/4/15 vs. PIT Fleury (2, EN)
2/25/16 vs NJD Schneider (2), Kinkiad

SHOOTOUTS

G S S% GDG 2016-17 0 0 0.0 0 CAREER 0 10 0.0 0

GAME HIGHS

Goals: 3 (2x), 2/25/16 vs. NJD Assists: 3 (4x), 10/28/16 at ANA Points: 4, 2/25/16 vs. NJD PIM: 17 (2x), 1/30/14 vs. WSH +/-: 3 (8x), 2/25/16 vs. NJD Shots: 8. 1/8/11 vs. TBL TOI: 24:48, 12/20/14 vs. CHI 8, 11/12/11 at TOR Hits: 4, 3/26/13 at VAN **Blocked Shots:** Goal Streak: 3, 12/5-12/8/11 (3-0-3) Assist Streak: 6, 10/9-10/23/14 (3-6-9) Point Streak: 8, 12/27/14-1/14/15 (2-9-11) **GP Streak:** 210, 3/16/10-3/26/13

CAREER STATS

 Multi-goal Games:
 15x, 2/25/17 vs. NYI (2-0-2)

 Multi-assist Games:
 26x, 12/29/16 at WPG (1-2-3)

 Multi-point Games:
 63x, 2/25/17 vs. NYI (2-0-2)

 Three-point Games:
 13x, 12/29/16 at WPG (1-2-3)

 Four points-plus Games:
 2/25/16 vs. NJD (3-1-4)

 Overtime Goals:
 3x, 1/8/17 vs. PHI (2:33)

NHL FIRSTS

 Game:
 10/3/07 at TOR

 Goal:
 10/18/07 vs. MTL


 Assist:
 11/29/07 vs. NSH

CBJ FIRSTS

 Game:
 1/19/13 at NSH

 Goal:
 1/19/13 at NSH

 Assist:
 1/26/13 vs. CHI



CARE	R RECOR	D					RE	GUL	AR S	EAS	ON					ΡI	.AY	OFF	' S
YEAR	TEAM	LEAGUE	GP	TOI	G	Α	PTS	+/-	PIM	PP	SH	GW	S	S%	GP	G	Α	PTS	PIM
2003-04	USNTDP	U-17	18	n/a	7	9	16	n/a	28	n/a	n/a	n/a	n/a	n/a					
	USNTDP	NAHL	43	n/a	8	12	20	n/a	44	n/a	n/a	n/a	n/a	n/a	7	2	1	3	8
2004-05	USNTDP	U-18	4	n/a	2	1	3	n/a	0	n/a	n/a	n/a	n/a	n/a					
	Sudbury	OHL	65	n/a	10	28	38	5	111	3	0	4	n/a	n/a	12	5	5	10	16
2005-06	Sudbury	OHL	65	n/a	24	46	70	19	146	8	5	2	n/a	n/a	10	1	3	4	28
2006-07	Sudbury	OHL	66	n/a	31	57	88	13	135	8	3	3	n/a	n/a	21	12	17	29	36
2007-08	Ottawa	NHL	45	9:09	6	3	9	0	20	0	0	0	44	13.6	4	1	0	1	2
	Binghamton	AHL	28	n/a	6	13	19	4	16	1	0	1	46	13.0					
2008-09	Ottawa	NHL	81	13:40	17	15	32	-10	59	7	0	2	145	11.7					
2009-10	Ottawa	NHL	61	14:18	9	17	26	6	53	2	0	2	83	10.8	6	0	1	1	2
2010-11	Ottawa	NHL	82	15:34	14	20	34	-19	43	5	0	3	149	9.4					
2011-12	Ottawa	NHL	82	14:38	15	32	47	2	124	1	0	3	153	9.8	7	1	3	4	8
2012-13	Columbus	NHL	45	16:31	6	13	19	6	28	1	0	2	69	8.7					
2013-14	Columbus	NHL	70	16:03	18	21	39	5	96	3	0	5	111	16.2	4	2	0	2	4
2014-15	Columbus	NHL	79	18:49	31	42	73	16	50	11	0	3	182	17.0					
2015-16	Columbus	NHL	72	16:53	12	25	37	-14	53	0	0	2	149	8.1					
2016-17	Columbus	NHL	79	18:25	26	25	51	-4	55	11	0	5	185	14.1	4	0	2	2	6
CBJ Totals			345	17:28	93	126	219	9	282	26	0	17	696	13.4	8	2	2	4	10
NHL Totals			696	15:40	154	213	367	-12	581	103	0	27	1,270	12.1	25	4	6	10	22
AHL Totals			28		6	13	19	4	16	1	0	1	46	13.0					
OHL Totals			196		65	131	196	37	392	19	8	9			43	18	25	43	80
USNTDP To	als		65		17	22	39		72						7	2	1	3	8



POSITION
LEFT WING
SHOOTS
LEFT
HEIGHT
6-1
WEIGHT
200
DOB
03/26/93

VS. THE NHL

BIRTHPLACE

	V 2.	THE	N	HL	
TEAM	GP	G	Α	PTS	<u>PIM</u>
ANA	0	0	0	0	0
ARI	0	0	0	0	0
BOS	0	0	0	0	0
BUF	0	0	0	0	0
CGY	2	0	0	0	0
CAR	1	1	0	1	2
CHI	0	0	0	0	0
COL CBJ	2	0	0	0	0
CBJ	0	0	0	0	0
DAL	0	0	0	0	0
DET EDM	0	0	0	0	0
EDM	0	0	0	0	0
FLA	1	0	0	0	0
LAK	0	0	0	0	0
MIN	0	0	0	0	0
MIN MTL	1	0	0	0	4
NSH	0	0	0	0	0
NJD	1	0	0	0	0
NYI NYI	1	0	1	1	0
NYR	1	0	0	0	0
OTT	0	0	0	0	0
PHI	0	0	0	0	0
PIT	0	0	0	0	0
SJS	0	0	0	0	0
STL TBL	1	0	0	0	0
TBL	2	0	0	0	0
TOR	Ō	0	0	0	0
VAN	0	0	0	0	0
VGK	0	0	0	0	0
WSH	1	0	0	0	0
<u>WPG</u>	0	0	0	0	0

GETTING STARTED

Hannikainen began playing hockey at the age of three and idolized Tuomo Ruutu growing up.

MARKUS HANNIKAINEN

MAHR-kuhs hah-nih-KIGH-nehn

37

2016-17 SEASON

PTS PIM SHOTS SPCT. TOI HITS GVA TKA BKSHOTS SH GW 6 n n 12.5 9:07 16

- · Recorded his first career NHL assist on Feb. 25 vs. the NY Islanders in a 7-0 victory
- Registered his first career NHL goal on Jan. 21 in a 3-2 win vs. Carolina (Michael Leighton)
- Started his second professional season in North America with Cleveland (AHL) where he led the team in goals (19), shots (177) and finished third in points (37) and plus/minus (6) in 57 games
- Games lost to injury: 0... Multi-point (goal) games: 0 (0)... Most Points: 1 (2x) Feb. 25 vs. NY Islanders, most recent...
 Most Goals: 1 Jan. 21 vs. Carolina... Most Assists: 1 Feb. 25 vs. NY Islanders... Most PIM: 4 Feb. 28 at Montreal...
 Most Shots: 2 (3x) Jan. 21 vs. Carolina, most recent... TOI: 11:33 Feb. 26 at NY Rangers

CAREER HIGHLIGHTS

- Skated in four games with Columbus in 2015-16, including making his NHL debut on Nov. 28 at St. Louis
- Posted 7-13-20 in 50 games with Lake Erie (AHL) in first North American pro season in 2015-16
- Added 3-7-10 in 16 playoff games to help the Monsters capture the 2016 Calder Cup
- Scored a goal in his AHL debut on Oct. 9, 2015 at Rochester
- Collected 19-27-46, 51 penalty minutes and +22 plus/minus rating in 60 games in 2014-15 with JYP HT Jyvaskyla in his
 first full season in Liiga
- Finished second on JYP in goals, third in assists and points and was among Liiga's leaders in goals (fourth-T), assists (10th-T), points (eighth), plus/minus (first) and games played (first-T)
- Appeared in 18 games with Jokerit (Liiga) in 2013-14, posting 3-3-6 and also played in four matchups on a loan to HPK Hameenlinna (Liiga)
- Added 2-5-7 in 15 games with K-Vantaa of Mestis, Finland's second tier professional league in 2013-14
- Earned 0-1-1 in 20 games with Jokerit (Liiga) in 2012-13
- Saw first action with Jokerit of the Finnish Liiga in 2011-12

INTERNATIONAL

• Competed for Team Finland at the 2013 IIHF World Junior Championships, skating in six games

PERSONAL

- Nickname is "Hanni" or "Heineken"
- Would attend the World Cup Final (soccer) if he could attend any sporting event in the world
- Favorite TV shows are The Office and South Park and favorite movie is Gladiator
- · Would trade places with CBJ goaltender Joonas Korpisalo for a day
- · The talent he'd most like to have is to play the guitar or drums

CAREER TRANSACTIONS

- Signed a two-year contract extension with the Blue Jackets on Mar. 21, 2017
- Signed a two-year, entry level contract with Columbus on Apr. 20, 2015

TOT:

GP:	10, 2016-17
Goals:	1, 2016-17
Assists:	1, 2016-17
Points:	2, 2016-17
+/-:	0, 2016-17
PIM:	6, 2016-17
PPG:	0
SHG:	0
GWG:	0
Shots:	8, 2016-17
Shot %:	12.5, 2016-17
TOI:	9:07, 2016-17
Hits:	16, 2016-17
Blocked Shots:	5, 2016-17
Multi-point Games:	0
Multi-goal Games:	0
Multi-assist Games:	0

PENALTY SHOTS - 0

DATE OPPONENT GOALIE (RESULT)

HAT TRICKS - 0

DATE OPPONENT GOALIE (RESULT)

SHOOTOUTS

	G	S	5%	GDG
2016-17	0	0	0	0
CAREER	0	0	0	0

GAME HIGHS

Goals:	1, 1/21/17 vs. CAR
Assists:	1, 2/25/17 vs. NY
Points:	1 (2x), 2/25/17 vs. NY
PIM:	4, 2/28/17 at MTL
+/-:	2, 2/25/17 vs. NY
Shots:	2 (4x), 1/21/17 vs. CAR
TOI:	11:33, 2/26/17 vs. NYR
Hits:	4, 1/21/17 vs. CAR
Blocked Shots:	2, 11/26/16 at FLA
Goal Streak:	1, 1/21/17 (1-0-1)
Assist Streak:	1, 2/25/17 (0-1-1)
Point Streak:	1 (2x), 2/25/17 (0-1-1)
GP Streak:	5, 11/23-12/1/16

CAREER STATS


Multi-goal Games:	C
Multi-assist Games:	C
Multi-point Games:	C
Three-point Games:	C
Four points-plus Games:	C
Overtime Goals:	C

NHL/CBJ FIRSTS

Game:	11/28/15 at STL
Goal:	1/21/17 vs. CAR
Assist:	2/25/17 vs. NYI



CARE	R RECOR	D					RE	GUL	AR S	EAS	ON					ΡI	.AY	OFF	' S
YEAR	TEAM	LEAGUE	GP	TOI	G	Α	PTS	+/-	PIM	PP	SH	GW	S	S%	GP	G	Α	PTS	PIM
2010-11	Jokerit	Finland Jr.	36	n/a	7	12	19	n/a	12	n/a	n/a	n/a	n/a	n/a	9	1	1	2	2
2011-12	Jokerit	Liiga	15	n/a	0	0	0	1	4	0	0	0	n/a	n/a	12	5	5	10	2
	K-Vantaa	Mestis	10	n/a	2	0	2	1	4	n/a	n/a	n/a	n/a	n/a					
2012-13	Jokerit	Liiga	20	n/a	0	1	1	-3	4	0	0	0	34	0.0	1	0	0	0	0
	K-Vantaa	Mestis	21	n/a	3	6	9	n/a	4	n/a	n/a	n/a	n/a	n/a					
2013-14	Jokerit	Liiga	18	n/a	3	3	6	5	4	0	0	1	34	8.8	2	1	0	1	0
	HPK	Liiga	4	n/a	0	0	0	1	4	0	0	0	n/a	n/a					
	K-Vantaa	Mestis	15	n/a	2	5	7	1	2	0	0	n/a	n/a	n/a					
	Jokerit	Finland Jr.	4	n/a	3	0	3	-3	0	1	0	n/a	n/a	n/a	4	1	3	4	0
2014-15	JYP	Liiga	60	n/a	19	27	46	22	51	4	1	6	242	7.9	12	4	5	9	6
2015-16	Columbus	NHL	4	7:08	0	0	0	-2	0	0	0	0	3	0.0					
	Lake Erie	AHL	50	n/a	7	13	20	6	20	2	0	0	139	5.0	16	3	7	10	2
2016-17	Columbus	NHL	10	9:07	1	1	2	0	6	0	0	0	8	12.5					
	Cleveland	AHL	57	n/a	19	18	37	6	22	6	2	2	177	10.7					
CBJ/NHL To	tals		14	8:34	1	1	2	-2	6	0	0	0	11	9.1					
AHL Totals			107		26	31	57	12	42	8	2	3	316	8.2	16	3	7	10	2
Liiga Totals			117		22	31	53	26	67	4	1	7	350	6.3	15	5	5	10	6
Mestis Tota	ls		46		7	11	18	2	10										
Finland Jr 1	otals		67		23	26	29	-1	28						25	7	9	16	4



POSITION
DEFENSE
SHOOTS
LEFT
HEIGHT
6-2
WEIGHT
207
DOB
03/10/93
BIRTHPLACE
KINGSTON, ONTARIO

	VS.	THE	N	HL	
TEAM	GP	G	Α	PTS	PIM
ANA	0	0	0	0	0
ARI	1	0	0	0	2
BOS	2	0	0	0	2 0
BUF	2	0	0	0	0
CGY	0	0	0	0	0
CGY CAR CHI COL CBJ DAL DET	2 2 0 2 1 1 1	0	1	1	0
CHI	1	0	0	0	0
COL	1	0	0	0	0
CBJ	1	0	0	0	0
DAL	1	0	0	0	0
DET	3 0	0	0	0	2 0
EDM FLA LAK MIN		0	0	0	0
FLA	2	0	0	0	2
LAK	0	0	0	0	0
MIN	0	0	0	0	0
MIL	4	0	1	1	2
MCH	2	0	0	0	0 0
NJD	3	0	0	0	0
NJD NYI NYR	3	0	0	0	2
NYR	3	0	0	0	2
OTT PHI PIT SJS STL TBL TOR VAN VGK	1	1	1	2	2 2 2 0
PHI	2	0	0	0	0
PIT	3	0	0	0	0
SJS	0	0	0	0	0
STL	0	0	0	0	0
TBL	1	0	0	0	0
TOR	1	0	0	0	0
VAN	2	0	0	0	0
VGK	0	0	0	0	0 0
WSH WPG	2 0 4 2 3 3 1 2 3 0 0 1 1 2 0 5 1 4 7	0	0	0	0
WPG	1_	0	0	0	<u>4</u> 18
TOT:	47	1	3	4	18

VC TUE NUI

GETTING STARTED

Harrington began playing hockey at the age of four and grew up idolizing Hall of Fame defenseman Nicklas Lidstrom.

SCOTT HARRINGTON

SKAWT HAIR-ihng-tuhn



2016-17 SEASON

PIM PP SPCT. TOI HITS GVA SH GW SHOTS TKA BKSHOTS 10 n n 16 6.3 13:00 21 24

- · Notched his first career NHL goal and added an assist for his first career multi-point game on Jan. 22 at Ottawa
- · Posted his first point in a Blue Jackets uniform with an assist on Jan. 21 vs. Carolina
- · Made his Blue Jackets debut on Nov. 15 vs. Washington
- Skated in two games with Cleveland, including his team debut on Oct. 14 vs. Rockford
- Games lost to injury: 0... Multi-point (goal) games: 1 (0)... Most Points: 2 Jan. 22 at Ottawa... Most Goals: 1 Jan. 22 at Ottawa... Most Assists: 1 (2x) Jan. 22 at Ottawa, most recent... Most PIM: 4 Apr. 6 vs. Winnipeg... Most Shots: 3 Apr. 4 at Pittsburgh... TOI: 18:08 Apr. 9 at Toronto

CAREER HIGHLIGHTS

- Registered 0-1-1 in 15 games with Toronto in 2015-16, including first career NHL point with an assist on Oct. 24 at Montreal
- Added 1-2-3 in 17 games with the Toronto Marlies (AHL) before suffering an upper body injury in early-January and
 missing the rest of the season
- Made his NHL debut with Pittsburgh, skating in 10 contests in 2014-15
- · Added 2-10-12 with 20 penalty minutes and a +19 plus/minus rating in 48 contests with Wilkes-Barre/Scranton (AHL)
- Played in first pro season, collecting 5-19-24 and 55 penalty minutes in 76 games with Wilkes-Barre/Scranton (AHL) and added 0-1-1 in 16 postseason contests in 2013-14

AMATEUR CAREER

- Tallied 3-16-19 in 50 games with London (OHL) in 2012-13 and was named to the OHL First All-Star Team
- Captained the Knights to their second-straight OHL championship with 0-4-4 and 14 penalty minutes in 17 postseason contests
- Named to the OHL First All-Star Team after tallying career highs in assists and points with 3-23-26 with 32 penalty minutes in 44 games with the Knights in 2011-12
- Serving as an alternate captain, helped the club capture the OHL championship with 1-6-7 in 19 postseason games
- Set OHL career highs in goals, penalty minutes and games played with 6-16-22 and 51 penalty minutes in 67 games with London in 2010-11
- Named to the OHL First All-Rookie Team after collecting 1-13-14 and 20 penalty minutes in 55 games in OHL rookie campaign with the Knights in 2009-10

INTERNATIONAL CAREER

- Was named a top-three player for Canada at the 2013 IIHF World Junior Championships after serving as alternate captain and posting 0-2-2 in six contests
- Earned a bronze medal with Canada at the 2012 IIHF World Junior Championships, registering 1-3-4 in five games
- Helped Canada win gold at the 2010 Ivan Hlinka Memorial Tournament

PERSONAL

- Nickname is "Harry"... Twitter handle is @S_Harrington06
- Would be a teacher if he wasn't a hockey player
- Favorite app is Snapchat and favorite account to follow on social media is Barstool Sports
- Favorite musical artist is Tragically Hip and favorite actor is Tom Hardy
- . One thing that people would be surprised to know about him is that he can speak French

- Signed a two-year contract extension with Columbus on Mar. 21, 2017
- Signed by the Blue Jackets to a one-year, two-way NHL/AHL contract on July 25, 2016
- · Acquired by Columbus with a conditional fifth round pick from Toronto in exchange for Kerby Rychel on June 25, 2016
- Acquired by Toronto with Nick Spaling, Kasperi Kapanen, and first and third round selections in the 2016 NHL Draft from Pittsburgh in exchange for Phil Kessel, Tim Erixon, Tyler Biggs and a second round pick in the 2016 NHL Draft on July 1, 2015
- Signed a three-year, entry level contract with the Penguins on July 26, 2011
- Pittsburgh's second round pick, 54th overall, in the 2011 NHL Draft

GP: 22. 2016-17 Goals: 1, 2016-17 Assists: 2, 2016-17 Points: 3, 2016-17 +/-: 3, 2016-17 10, 2016-17 PIM: PPG: 0 SHG: 0 GWG: 0 Shots: 16, 2016-17 6.3, 2016-17 Shot %: TOI: 15:48, 2014-15 Hits: 23, 2015-16 24, 2016-17 **Blocked Shots: Multi-point Games:** 1, 2016-17 Multi-goal Games: 0 **Multi-assist Games:** 0

PENALTY SHOTS - 0

DATE OPPONENT GOALIE (RESULT)

HAT TRICKS - 0

DATE OPPONENT GOALIE (RESULT)

SHOOTOUTS

	G	S	5%	GDG
2016-17	0	0	0.0	0
CAREER	0	0	0.0	0

GAME HIGHS

1, 1/22/17 at OTT Goals: Assists: 1 (3x), 1/22/17 at OTT Points: 2, 1/22/17 at OTT PIM: 4, 4/6/17 at WPG +/-: 3, 1/21/17 vs. CAR Shots: 3 (3x), 4/4/17 at PIT TOI: 22:37, 12/23/14 at TBL 4 (2x), 11/7/15 at WSH Hits: 5, 10/21/15 at BUF **Blocked Shots:** Goal Streak: 1, 1/22/17 (1-1-2) 2, 1/21-1/22/17 (1-2-3) Assist Streak: Point Streak: 2, 1/21-1/22/17 (1-2-3) **GP Streak:** 9, 1/21/17-2/9/17

CAREER STATS

Multi-goal Games:	0
Multi-assist Games:	0
Multi-point Games:	1x, 1/22/17 at OTT (1-1-2)
Three-point Games:	0
Four points-plus Games	: 0
Overtime Goals:	0

NHL FIRSTS

 Game:
 12/18/14 vs. COL

 Goal:
 1/22/17 at OTT

 Assist:
 10/24/15 at MTL

CBJ FIRSTS


 Game:
 11/15/16 vs WSH

 Goal:
 1/22/17 at OTT

 Assist:
 1/21/17 vs. CAR



CAREE	R RECOR	D					RE	GUL/	AR S	EAS	ON					PI	.AY	OFF	5
YEAR	TEAM	LEAGUE	GP	TOI	G	Α	PTS	+/-	PIM	PP	SH	GW	S	S%	GP	G	Α	PTS	PIM
2009-10	London	OHL	55	n/a	1	13	14	25	20	1	0	n/a	n/a	n/a	12	0	2	2	
2010-11	London	OHL	67	n/a	6	16	22	-14	51	0	1	n/a	n/a	n/a	6	0	1	1	
2011-12	London	OHL	44	n/a	3	23	26	26	32	2	0	n/a	n/a	n/a	19	1	6	7	
2012-13	London	OHL	50	n/a	3	16	19	21	26	1	0	n/a	n/a	n/a	17	0	4	4	1
	Wilkes-Barre	AHL													2	1	0	1	
2013-14	Wilkes-Barre	AHL	76	n/a	5	19	24	9	55	3	0	1	102	4.9	16	0	1	1	1
2014-15	Pittsburgh	NHL	10	15:48	0	0	0	-10	4	0	0	0	9	0.0					
	Wilkes-Barre	AHL	48	n/a	2	10	12	19	20	1	0	0	54	3.7	8	0	1	1	
2015-16	Toronto	NHL	15	13:05	0	1	1	0	4	0	0	0	9	0.0					
	Toronto	AHL	17	n/a	1	2	3	4	14	0	0	1	20	5.0					
2016-17	Columbus	NHL	22	13:00	1	2	3	3	10	0	0	0	16	6.3	3	0	0	0	1
	Cleveland	AHL	2	n/a	0	0	0	1	0	0	0	0	4	0.0					
CBJ Totals			22	13:00	1	2	3	3	10	0	0	0	16	6.3	3	0	0	0	1
NHL Totals			47	13:38	1	3	4	-7	18	0	0	0	34	2.9	3	0	0	0	1
AHL Totals			143		8	31	39	33	89	4	0	2	180	4.4	26	1	2	3	•
OHL Totals			216		13	68	81	58	129	4	1				54	1	13	14	2



POSITION
LEFT WING
SHOOTS
LEFT
HEIGHT
6-2
WEIGHT
206
DOB
06/15/93
BIRTHPLACE
DORCHESTER, ONTARIO

	V 2.	THE	N	16	
<u>TEAM</u>	GP	G	Α	PTS	<u>PIM</u>
ANA	6	1 3 2 2 1 5 0 4	1	2	2
ARI	6	3	3	6	12
BOS	9	2	0	2	10
BUF	9	2	1	3	17
CGY	7	1	0	1	0
CAR	15	5	5	10	10
CHI	7	0	0	0	2
COL	6	4	0	4	8
CBJ	0	0	0	0	0
DAL	6	2 4 1 4 0 1 3 2 5	1	3	9
DET	11	4	5	9	2
EDM	6	1	2	3	4
FLA	11	4	2	6	4
LAK	6	0	2	2	0
MIN	6	1	1	2	0
MTL	8	3	4	7	4
NSH	7	2	1	3	6
NJD	14	5	1	6	6
NYI	14	3	5	8	4
NYR	13	2	1	3	2
OTT	8	3 2 3 5	0	3	8
PHI	15	5	1	6	13
PIT	13	3	3	6	18
SJS	7	3	2	5	0
STL	7	1	3	4	6
TBL	11	3	2	5	8
TOR	10	4	3	7	10
VAN	7	1	1	2	2
VGK	Ó	0	0	0	0
WSH	15	1	5	- 6	19
ANA ARI BOS BUF CGY CAR CHI COL CBJ DAL DET EDM FLA LAK MIN MTL NSH NJD NYI NYR OTT PHI FIT SJS STL TOR VAN VGK WSH WPG TOT	9 9 7 15 7 6 0 6 11 6 6 8 7 14 13 8 15 13 7 7 11 10 7 0 15 7 267	3 3 1 3 4 1 0 1 4	A 1 3 0 1 0 5 0 0 0 1 5 2 2 2 1 4 1 1 5 1 0 1 3 2 3 2 3 1 0 5 1	PTS 2 6 2 3 1 10 0 4 0 3 9 3 6 2 2 7 3 6 8 3 3 6 6 5 4 5 7 2 0 6 5 5 6 5 6 5 6 5 6 5 6 5 6 5 6 5 6 5	2 12 10 17 0 10 2 8 0 9 2 4 4 0 0 4 4 6 6 6 4 2 8 13 18 0 0 10 2 10 10 10 10 10 10 10 10 10 10 10 10 10
TOT-	27.7	73	56	129	184

VS THE NHI

GETTING STARTED

Jenner started playing hockey at the age of four and grew up idolzing Hall of Fame centers Mike Modano and Steve Yzerman.

BOONE JENNER

BOON JEH-nuhr



2016-17 SEASON

PTS PIM PP TOI HITS SH GW SHOTS SPCT. GVA TΚΔ BKSHOTS 16 14 52 n 2 4 211 8.5 16:03 216 20 42 80

- Tied for the team lead in playoff goals and points with 2-1-3 in five contests
- Played in all 82 games for second consecutive season and 175-straight dating back to Mar. 21, 2015
- · Set a career high, finishing second on the club and 19th-T in the NHL in hits
- Tallied 9-9-18 and was +15 in the final 33 games of the regular season
- Tied his career high with a four-game point streak from Jan. 10-17 (3-2-5), including goals in three-straight games from Jan. 13-17
- Played in his 200th career NHL game on Nov. 18 vs. the NY Rangers
- · Registered the 100th point of his NHL career with his second assist of the game on Nov. 12 vs. St. Louis
- Games lost to injury: 0... Multi-point (goal) games: 6 (1)... Most Points: 2 (6x) Apr. 6 vs. Winnipeg, most recent... Most Goals: 2 Mar. 19 at New Jersey... Most Assists: 2 Nov. 12 vs. St. Louis... Most PIM: 7 Mar. 25 vs. Philadelphia... Most Shots: 7 Feb. 15 vs. Toronto... TOI: 21:12 Feb. 28 at Montreal

CAREER HIGHLIGHTS

- Set career highs with 30-19-49, 77 PIM, nine power play goals, 225 shots and 213 hits in 82 games in 2015-16
- Led Columbus in multi-point games (12), finished second in goals, power play goals, hits and game-winning goals (3, tied) and third in shots and points (tied)
- . Became the fifth player to record 30 goals in a single season in franchise history on Apr. 2, 2016 at Carolina
- Tallied his first career three-point game (1-2-3) on Nov. 14, 2015 vs. Arizona and first three-assist contest on Jan. 25, 2016 vs. Montreal
- Skated in his 100th career NHL game on Apr. 6, 2015 at NY Rangers
- Registered a career-high four-game goal streak from Dec. 1-9, 2014 (4-0-4)
- Notched the first multi-assist game of his NHL career with two assists on Nov. 7, 2014 at Carolina
- Led all NHL rookie forwards in hits (212) and game-winning goals (5, tied); finished sixth-T in goals (16) and sixth in shooting pct. (12.6) in 2013-14
- Set Blue Jackets record for most game-winning goals by a rookie (5) in 2013-14
- Converted his first career penalty shot attempt on Jan. 11, 2014 at Winnipeg, becoming the second rookie in Blue Jackets history to score a penalty shot goal (David Vyborny, 2000-01) and the first to score a GWG in that manner
- Scored his first and second career NHL goals on Oct. 17, 2013 at Montreal (Carey Price), both on the power play, becoming the first NHL player since Dustin Penner (on Nov. 30, 2005) to score his first two career goals with the man advantage in the same game
- Made his NHL debut on Oct. 4, 2013 vs. Calgary
- Led all Springfield (AHL) forwards in scoring during the 2013 Calder Cup Playoffs (2-3-5)
- Made his professional debut with Springfield on Apr. 4, 2012 at Bridgeport

AMATEUR CAREER

- Played in four seasons with Oshawa (OHL), collecting 111-135-246 and 265 penalty minutes in 227 games from 2009-13
- Finished third in the OHL in goals (45), fourth-T in game-winning goals (8) and 10th in points (82) in final season with Oshawa in 2012-13

INTERNATIONAL CAREER

- Helped Canada capture gold at the 2016 IIHF World Championships with 2-2-4 in 10 games
- Represented Canada at the IIHF World Junior Championships for the second-straight year in 2013
- Recorded 0-2-2 and 29 penalty minutes in five games at the 2012 IIHF World Junior Championships, helping Canada win bronze
- Won a gold medal with Team Canada at the 2011 U18 Junior World Cup
- Won a silver medal with Team Ontario at IIHF World U17 Hockey Challenge in 2010, serving as team captain

PERSONAL

- Nickname is "Bam Bam"
- · His first job was working at a golf course
- Would most like to have dinner with Jessica Alba and would have Mark Wahlberg play him in a movie about his life
- One word to describe him would be honest
- · Favorite vacation spot is at his cottage or somewhere warm on the water

- Signed a two-year contract extension with Columbus on Feb. 29, 2016
- Signed a three-year entry level contract with the Blue Jackets on Mar. 28, 2012
- · Columbus' second round pick, 37th overall, in the 2011 NHL Draft

GP:	82 (2x), 2016-17
Goals:	30, 2015-16
Assists:	19, 2015-16
Points:	49, 2015-16
+/-:	14, 2016-17
PIM:	77, 2015-16
PPG:	9, 2015-16
SHG:	2. 2016-17
GWG:	5, 2013-14
Shots:	225, 2015-16
Shot %:	13.3, 2015-16
TOI:	18:16, 2014-15
Hits:	216, 2016-17
Blocked Shots:	80, 2016-17
Multi-point Games:	12, 2015-16
Multi-goal Games:	3, 2015-16
Multi-assist Games:	2 (2x), 2015-16

PENALTY SHOTS - 2

DATEOPPONENTGOALIE (RESULT)1/11/14at WPGPavelec (Goal)12/13/14vs. PITGreiss (Goal)

HAT TRICKS - 0

DATE OPPONENT GOALIE (RESULT)

SHOOTOUTS

	G	S	S %	GDG
2016-17	0	0	0	0
CAREER	2	5	40.0	2

GAME HIGHS

Goals: 2 (6x), 3/19/17 at NJD Assists: 3, 1/25/16 vs. MTL Points: 3 (2x), 1/25/16 vs. MTL PIM: 15, 2/19/16 vs. BUF +/-: 3 (2x), 1/17/17 vs. CAR Shots: 7, 2/15/17 vs. TOR TOI: 21:41, 11/8/14 vs. TBL Hits: 10, 11/29/16 vs. TBL 4 (3x), 3/10/17 vs. BUF **Blocked Shots:** Goal Streak: 4, 12/1-12/9/14 (4-0-4) 3, 1/30-2/3/14 (1-3-4) Assist Streak: 4 (2x), 1/10-1/17/17 (3-2-5) Point Streak: **GP Streak:** 175, 3/21/15-4/9/17

CAREER STATS

 Multi-goal Games:
 6x, 3/19/17 at NJD [2-0-2]

 Multi-assist Games:
 5x, 11/12/16 vs. STL [0-2-2]

 Multi-point Games:
 27x, 4/6/17 vs. WPG [1-1-2]

 Three-point Games:
 2x, 1/25/16 vs. MTL [0-3-3]

 Four points-plus Games:
 0

 Overtime Goals:
 0



NHL/CBJ FIRSTS

 Game:
 10/4/13 vs. CGY

 Goal:
 10/17/13 at MTL

 Assist:
 11/29/13 vs. EDM

CARE	ER RECOR	RD .					RE	GUL	AR S	EAS(DN					PI	AY	OFF	15
YEAR	TEAM	LEAGUE	GP	TOI	G	Α	PTS	+/-	PIM	PP	SH	GW	S	S%	GP	G	Α	PTS	PIN
2009-10	0shawa	OHL	65	n/a	19	30	49	-22	91	8	2	3	n/a	n/a					
2010-11	0shawa	OHL	63	n/a	25	41	66	10	57	4	2	3	n/a	n/a	10	7	5	12	14
2011-12	0shawa	OHL	43	n/a	22	27	49	12	59	7	4	3	n/a	n/a	6	4	7	11	10
	Springfield	AHL	5	n/a	1	0	1	-1	2	0	0	0	9	11.1					
2012-13	0shawa	OHL	56	n/a	45	37	82	23	58	12	0	8	n/a	n/a	9	2	6	8	8
	Springfield	AHL	5	n/a	3	1	4	1	0	1	0	1	14	21.4	8	2	3	5	8
2013-14	Columbus	NHL	72	14:04	16	13	29	6	45	4	0	5	127	12.6	6	3	2	5	4
2014-15	Columbus	NHL	31	18:16	9	8	17	-5	12	2	0	2	83	10.8					
2015-16	Columbus	NHL	82	16:24	30	19	49	-15	77	9	1	3	225	13.3					
2016-17	Columbus	NHL	82	16:03	18	16	34	14	52	0	2	4	211	8.5	5	2	1	3	14
CBJ/NHL T	otals		267	15:53	73	56	129	0	186	15	3	14	646	11.3	11	5	3	8	18
AHL Totals			10		4	1	5	0	2	1	0	1	23	17.4	8	2	3	5	1
OHL Totals			227		111	135	246	23	265	31	8	9			25	13	18	21	3



POSITION **DEFENSE** SHOOTS **LEFT** HEIGHT 6-1 WEIGHT 227 DOB 01/13/87 BIRTHPLACE INDIANAPOLIS, INDIANA

	VS.	THI	E NI	łL	
TEAM	GP	G		PTS	PIM
ANA	34	2	14	16	24
ARI	34 42 18 15	3	15 3	18	24 32
BOS	18	2	3	18 5	4
BUF	15	0	7 6 5	7 7 6	14 22
CGY	28	1 1 3	6	7	22
CAR	18	1		6	6
CHI	27 29 16 38	3	7 9	10	6 10
COL	29	2	9	11	27
CBJ	16	0	7	7	8
DAL	38	4	16	11 7 20 7 10 8	20
DET	33	2	5	7	6
EDM	28	3	5 7 5	10	26
FLA	16	3	5	8	14
LAK	12	2	4	6	0
MIN	28	4	11	15	16
MTL	28 16 12 28 17 27 21 24 20 17 20 22	0	11 3	6 15 3	6 10 4 6
NSH	27	2	5	7 9 12	10
NJD	21	2	7 6	9	4
NYI	24	6 1 1 4	6	12	6
NYR	20	1	5	6	12 12 10
OTT	17	1	2	3	12
PHI	20		5	9	10
PIT	22	1	9	9 10	17
SJS	38	2	7	9	17 22
STL	31	1	7	8	46
TBL	13	0	5	5	14
TOR	15	1 4	2	3	8
VAN	32	4	9	13	20
ANA ARI BOS BUF CGY CAR CHI COL CBJ DAL DET EDM FLA LAK MIN MTL NSH NJD NYI NYR OTT PHI TSJS STL TBC VAN VGK WSH WPG TOT:	38 31 13 15 32 0 20 12	0	0	3 13 0 13 4	0 8
WSH	20	0 5 1 63	8	13	8
WPG	12	1_	3 204	4	8 432
TOT:	711	63	204	267	432

GETTING STARTED

Johnson began playing hockey at the age of five and grew up idolizing Hall of Fame defenseman Chris Chelios.

JACK JOHNSON

JAK JAHN-suhn

PP TOI **PTS** +/-PIM SH GW SHOTS SPCT. HITS GVA TΚΔ BKSHOTS 82 18 23 23 32 0 4.3 21:49 94 27 20 134 1 116

- Led the Jackets in blocked shots, finished second-T in plus/minus (career high) and third in time on ice
- Played all 82 games for the fourth time in his NHL career
- Played in his 700th career NHL game on Mar. 19 at New Jersey
- Set a career high and tied the Blue Jackets franchise record with a +5 plus/minus rating on Feb. 25 vs. NY Islanders
- Collected his 200th career NHL assist on Feb. 7 at Detroit
- Registered his 100th career assist as a Blue Jacket on Dec. 29 at Winnipeg
- Games lost to injury: 0... Multi-point (goal) games: 2 (0)... Most Points: 2 (2x) Feb.b 3 at Pittsburgh, most recent... Most Goals: 1 (5x) - Apr. 2 at Washington, most recent... Most Assists: 2 - Feb. 3 at Pittsburgh... Most PIM: 4 (2x) - Jan. 14 at Florida, most recent... Most Shots: 6 - Feb. 17 vs. Pittsburgh... TOI: 26:22 - Mar. 13 at Philadelphia

CAREER HIGHLIGHTS

- Led the team in TOI/game (24:10), finished fourth in blocked shots (102) and led club defensemen in goals (6) in 2015-16
- Notched his first career NHL regular season multi-goal game with 2-1-3 on Jan. 2, 2016 vs. Washington
- Skated in his 600th career NHL game on Dec. 12, 2015 vs. NY Islanders
 Led the Jackets in blocked shots (131) and TOI/game (24:09) and led club defensemen in assists (32) and points (40), ranking ninth-T among NHL blueliners in power play points (21) in 2014-15
 Registered the third-most points in a season by a defenseman in club history and recorded 40+ points for the second time in his
- NHL career (2010-11)
- Collected his 150th career NHL assist in his 500th career NHL game on Oct. 31, 2014 vs. Toronto
- Recorded 3-4-7 in six playoff games to lead the Jackets in postseason scoring in 2014
- Led the club in blocked shots (128) and TOI/game (24:40); finished second among defensemen in points (33), assists (28) and goals (5, tied) in 2013-14
- Led all Blue Jackets defensemen in power play points (8), shots (96), hits (66) and blocked shots (90) in 2012-13

- Skated in the 400th game of his NHL career on Apr. 9, 2013 vs. San Jose
 Broke his own Blue Jackets team record for TOI in a single game on Feb. 2, 2013 vs. Detroit (34:59)
 Ranked second-T among NHL defensemen in game-winning goals (5), sixth-T in goals (12) and eighth-T in power play goals (5) in 2011-12, setting career highs in goals, PP goals, GW goals, shots (176) and time on ice (27:25)
- Recorded his 100th career NHL assist on second assist of game on Mar. 23, 2012 vs. Carolina
- Ranked third-T among NHL defensemen in power play assists (25) and fourth-T in power play points (28) in 2010-11
- Led the Kings in blocked shots (133), ranked second with a career-high 37 assists and time on ice (23:11) and was one of six players to play in all 82 games in 2010-11
- Tied a Kings playoff record for a defenseman with 0-3-3 in Game 3 of the Western Conference Quarterfinals on Apr. 19, 2010
- Ranked third among NHL rookies and third on Los Angeles in time on ice (21:41) and was second among NHL rookies in blocked shots (136) in 2007-08
- · Was selected to play in the NHL YoungStars event as a part of 2008 All-Star Weekend

AMATEUR CAREER

- Played two seasons (2005-07) at the University of Michigan (CCHA) and two seasons (2003-05) with the U.S. National Team Development Program
- Named CCHA Best Offensive Defenseman and earned All-CCHA First Team honors in 2006-07 after scoring 16 goals
- Earned CCHA All-Rookie honors and was a finalist for the CCHA Best Offensive Defenseman Award in 2005-06 after setting Michigan freshman record for points by a defenseman (32)

INTERNATIONAL CAREER

- Appeared in two games for the United States at the World Cup of Hockey 2016
- Represented the United States at the 2010 Olympic Games (silver), as well at the 2012 IIHF World Championships (captain), 2011 IIHF World Championships (alternate captain), 2010 IIHF World Championships (captain), 2009 IIHF World Championships and 2007 IIHF World Championships
- Also represented Team USA at the 2007 IIHF World Junior Championships (bronze medal), 2006 IIHF World Junior Championships, 2005 IIHF World Under-18 Junior Championships (gold medal) and 2004 IIHF World Under-18 Junior Championships (silver medal)

PERSONAL

- Nickname is "JJ"
- Would attend the Monaco Grand Prix if he could attend any sporting event in the world
- Favorite TV show is House of Cards and favorite movie is Gladiator
- The talent he'd most like to have is to be able to sing
- · Favorite holiday is Christmas

- Acquired by Columbus with a first round pick in the 2013 NHL Draft (Marko Dano) from Los Angeles in exchange for Jeff Carter
- Signed a seven-year contract with Los Angeles on Jan. 9, 2011
- Signed a two-year contract extension with Los Angeles on July 17, 2009
- Signed a three-year, entry level contract with the Kings on March 26, 2007
- Acquired by the Kings with Oleg Tverdovsky from Carolina in exchange for Eric Belanger and Tim Gleason on Sept. 29, 2006
- Carolina's first round pick, third overall, in the 2005 NHL Draft

GP: 82 (4x), 2016-17 Goals: 12, 2011-12 Assists: 37, 2010-11 Points: 42, 2010-11 +/-: 23, 2016-17 76, 2007-08 PIM: PPG: 5, 2011-12 SHG: GWG: 5, 2011-12 Shots: 176, 2011-12 12.0, 2008-09 Shot %: TOI: 25:58, 2012-13 Hits: 182, 2013-14 **Blocked Shots:** 136, 2007-08 9, 2010-11 **Multi-point Games:** Multi-goal Games: 1, 2015-16 **Multi-assist Games:** 7 (2x), 2010-11

PENALTY SHOTS - 1

DATE OPPONENT GOALIE (RESULT)
1/17/11 at DAL Lehtonen (No Goal)

HAT TRICKS - 0

DATE OPPONENT GOALIE (RESULT)

SHOOTOUTS

G S S% GDG 2015-16 0 0 0.0 0 CAREER 11 38 28.9 3

GAME HIGHS

Goals: 2. 1/2/16 vs. WSH Assists: 3 (4x), 3/1/14 vs. FLA Points: 4, 2/4/10 vs. ANA PIM: 14, 12/16/10 at STL +/-: 5, 2/25/17 vs. NYI Shots: 8, 4/3/12 at PHX TOI: 34:59, 2/2/13 vs. DET Hits: 8, 12/3/09 vs. OTT **Blocked Shots:** 7 (2x), 4/25/13 at DAL Goal Streak: 3, 3/28-4/2/15 (3-0-3) 5, 12/21-12/29/10 (1-5-6) Assist Streak: Point Streak: 6. 12/21-12/30/10 (2-5-7) **GP Streak:** 171, 1/31/10-2/22/12

CAREER STATS

 Multi-goal Games:
 1, 1/2/16 vs. WSH [2-1-3]

 Multi-assist Games:
 26x, 2/3/17 at PIT [0-2-2]

 Multi-point Games:
 37x, 2/3/17 at PIT [0-2-2]

 Three-point Games:
 6x, 1/2/16 vs. WSH [2-1-3]

 Four points-plus Games:
 1x, 2/4/10 vs. ANA [1-3-4]

 Overtime Goals:
 3x, 3/31/15 vs. NJD [0:56]

NHL FIRSTS

 Game:
 3/29/07 vs. VAN

 Goal:
 10/19/07 at VAN

 Assist:
 10/10/07 at DAL

CBJ FIRSTS


 Game:
 2/26/12 at PIT

 Goal:
 3/6/12 vs. PHX

 Assist:
 3/3/12 at PHX



CAREI	ER RECOR	D					RE	GUL /	AR S	EAS	ON					PI	.AY	OFF	`S
YEAR	TEAM	LEAGUE	GP	TOI	G	Α	PTS	+/-	PIM	PP	SH	GW	S	S%	GP	G	Α	PTS	PIM
2003-04	USNTDP	U-17	31	n/a	12	9	21	n/a	78	n/a	n/a	n/a	n/a	n/a					
	USNTDP	NAHL	29	n/a	3	12	15	n/a	93	n/a	n/a	n/a	n/a	n/a					
2004-05	USNTDP	U-18	26	n/a	5	9	14	n/a	86	n/a	n/a	n/a	n/a	n/a					
	USNTDP	NAHL	12	n/a	7	10	17	n/a	57	n/a	n/a	n/a	n/a	n/a					
2005-06	Michigan	CCHA	38	n/a	10	22	32	11	149	5	0	2	104	9.6					
2006-07	Michigan	CCHA	36	n/a	16	23	39	26	87	4	2	2	96	16.7					
	Los Angeles	NHL	5	21:22	0	0	0	-5	18	0	0	0	5	0.0					
2007-08	Los Angeles	NHL	74	21:41	3	8	11	-19	76	0	0	0	81	3.7					
2008-09	Los Angeles	NHL	41	20:16	6	5	11	-18	46	3	0	0	50	12.0					
2009-10	Los Angeles	NHL	80	22:36	8	28	36	-15	48	3	0	0	130	6.2	6	0	7	7	6
	United States	Olympics	6	n/a	0	1	1	2	2	n/a	n/a	n/a	n/a	n/a					
2010-11	Los Angeles	NHL	82	23:11	5	37	42	-21	44	3	0	0	153	3.3	6	1	4	5	0
2011-12	Los Angeles	NHL	61	22:30	8	16	24	-12	24	5	0	4	120	6.7					
	Columbus	NHL	21	27:25	4	10	14	5	15	0	0	1	56	7.1					
2012-13	Columbus	NHL	44	25:58	5	14	19	-5	12	3	0	1	96	5.2					
2013-14	Columbus	NHL	82	24:40	5	28	33	-7	48	4	0	0	147	3.4	6	3	4	7	4
2014-15	Columbus	NHL	79	24:09	8	32	40	-13	44	3	0	1	141	5.7					
2015-16	Columbus	NHL	60	24:10	6	8	14	-16	25	3	0	2	86	7.0					
2016-17	Columbus	NHL	82	21:49	5	18	23	23	32	1	0	1	116	4.3	5	1	1	2	0
CBJ Totals			368	24:09	33	110	143	-13	176	14	0	6	642	5.1	11	4	5	9	4
NHL Totals			711	23:14	63	204	267	-103	432	28	0	10	1,181	5.3	23	5	16	21	10
NCAA Total	.s		74		26	45	71	37	236	9	2	4	200	13.0					
USNTDP To	tals		98		27	40	67		314										



POSITION
DEFENSE
SHOOTS
RIGHT
HEIGHT
6-4
WEIGHT
210
DOB
10/03/94
BIRTHPLACE
ARLINGTON, TEXAS

	V 2.	THE	M	16	
<u>TEAM</u>	GP	G	Α	PTS	<u>PIM</u>
ANA ARI BOS BUF	10 9 10 11 14 14 12 5 12 12 11 9 9 15 10 3 12 12 12 12 11	1		5	0
ARI	9	0	4 4 3	4 5	4 10
BOS	10	2	3		10
BUF	10	0	3	3	2
CGY	11	1	3 4 4 3	5	2 2 2 4 0
CAR	14	0	4	4 3	2
CHI	14	0	3	3	4
COL	12	0	4 0	4	0
CBJ	5	1	0	1	2
DAL	12	1	2 5	3	2 2 4
DET	12	1	5	6	4
EDM	11	0	3	3	16
FLA	9	3	3	6	6
LAK	9	0	5	5	0
MIN	15	2	3 5 1 3 4	3 5	0 4 6 0
MTL	10	2	3	5	6
NSH	3	0	4	4	0
NJD	12	1	2 1 4	3	2 0
NYI	12	2	1	3	
NYR	12	2 1	4	6	2 2
OTT	10		9	10	2
PHI	11	1	5	6	8
PIT	10	0	3 2 0	3	0
SJS	9	0	2	2	2 4
STL	9 14	0	0	0	4
TBL	9	1	1 4	2 6	2 0
TOR	9	2	4	6	0
CGY CAR CHI COL CBJ DAL DET EDM FLA LAK MIN MTL NSH NJD NYI NYR OTT PHI PIT SJS STL TBL TOR VAN VGK	9 9 9	1	2	3	2 0
VGK	0	0	2 0	0	0
WSH	•	2	3	5	2
WPG	14	2	5	7	0
WPG TOT:	315	29	96	125	90

VS THE NHI

GETTING STARTED

Jones started playing hockey when he was six years old and grew up idolizing Hall of Fame defenseman Nicklas Lidstrom.

SETH JONES SEHTH JOHNZ



2016-17 SEASON

PTS PIM PP TOI HITS GVA SH GW SHOTS SPCT. TKA BKSHOTS 12 30 24 1 n 3 152 7.9 23:24 61 44 32 118

- · Set career highs in goals as well as in assists and points for the second-straight season
- His 12 goals tied the franchise mark for most goals by a defenseman in a single season (Bryan Berard; 2005-06) and his 42 points were the fourth-most in club history
- Recorded 3-13-16 with six multi-point outings in 17 games from Jan. 14-Feb. 19
- Tallied his first career multi-goal game with two goals on Jan. 31 at NY Rangers
- Made his NHL All-Star Game debut at STAPLES Center in Los Angeles, helping Metropolitan Division win title with 2-0-2 and +4 in two games
- Games lost to injury: 6... Multi-point (goal) games: 10 (1)... Most Points: 2 (10x) Mar. 13 at Philadelphia, most recent... Most Goals: 2 Jan. 31 at NY Rangers... Most Assists: 2 (6x) Mar. 13 at Philadelphia, most recent... Most PIM: 4 Mar. 13 at Philadelphia... Most Shots: 5 (4x) Apr. 8 at Philadelphia, most recent... TOI: 27:22 Feb. 3 at Pittsburgh

CAREER HIGHLIGHTS

- Set then-career highs in assists (28) and points (31) along with shots (157), hits (86), blocked shots (118) and TOI/game (22:04), finishing second on the club in blocked shots, fourth in TOI/game and leading club defensemen in both assists and points in 2015-16
- Tallied 2-18-20 and logged 24:27 TOI/game in 41 contests with Columbus and collected 1-10-11 in 40 games with Nashville
- Made his Blue Jackets debut in his 200th career NHL game on Jan. 8, 2016 at Carolina
- Tallied career-high three points with 1-2-3 on Nov. 14, 2015 vs. Winnipeg
- Suited up for all six of Nashville's 2015 Western Conference Quarterfinal contests vs. Chicago, tying for the team lead in assists (4)
- Set then-career highs in goals, points, assists (tied) with 8-19-27 in 82 games with Nashville in 2014-15
- Was Nashville's only defenseman and one of four Preds total to appear in all 82 of the team's games in 2014-15
- Played in his 100th career NHL game on Nov. 29, 2014 vs. Columbus
- Ranked fifth-T among NHL rookie defensemen in goals (6), sixth-T in assists (19) and seventh in points (25) in 2013-14
- Recorded his first NHL point/assist on Oct. 8, 2013 vs. Minnesota
- Made his NHL debut on his 19th birthday on Oct. 3, 2013 at St. Louis

AMATEUR CAREER

- Recipient of the Jim Piggott Trophy as Western Hockey League Rookie of the Year, Canadian Hockey League's Top
 Prospect of the Year and was a WHL First-Team All-Star after ranking fourth among WHL blueliners, and first among
 rookie defensemen, in points with 14-42-56 with Portland in 2012-13
- Ranked second among WHL defensemen in goals (5) and plus/minus rating (+15), and third in points (15) during the 2013 WHL Playoffs, helping the Winterhawks claim the Ed Chynoweth Cup as league champions

INTERNATIONAL CAREER

- Appeared in three games for Team North America at the World Cup of Hockey 2016
- Named one of the United States' three best players for the second consecutive year at the 2015 IIHF World Championships after posting 1-3-4 in 10 games
- Named Best Defenseman, tournament All-Star and one of the United States' three best players at the 2014 IIHF World Championships after recording 2-9-11
- Led Team USA as well as tournament defensemen in assists and points while playing as USA's youngest player
- Helped the United States claim the gold medal at the 2013 IIHF World Junior Championships, leading all defensemen
 in assists (6) and ranking second among blueliners in points (7) and plus/minus rating (+8) while skating as youngest
 member of Team USA

PERSONAL

- Nickname is "Jonesy" ... Twitter handle is @seth_jones3
- Would attend the World Cup (soccer) final if he could attend any sporting event in the world
- Favorite activities away from the rink are going to the movies and cooking
- One word to describe him is charismatic
- His father, Popeye Jones, enjoyed an 11-year playing career in the NBA and is currently an assistant coach with the Indiana Pacers

- Signed a six-year contract extension with the Blue Jackets on June 29, 2016
- Acquired by Columbus from Nashville in exchange for Ryan Johansen on Jan. 6, 2016
- Nashville's first round pick, fourth overall, in the 2013 NHL Draft

GP: 82, 2014-15 Goals: 12, 2016-17 Assists: 30, 2016-17 Points: 42, 2016-17 +/-: 6, 2016-17 PIM: 24 (2x), 2016-17 PPG: 2 (2x), 2014-15 SHG: 1, 2014-15 GWG: 3, 2016-17 Shots: 157, 2015-16 7.9, 2016-17 Shot %: 23:24, 2016-17 TOI: Hits: 86, 2015-16 **Blocked Shots:** 118 (2x), 2016-17 **Multi-point Games:** 10, 2016-17 Multi-goal Games: 1, 2016-17 7, 2015-16 **Multi-assist Games:**

PENALTY SHOTS - 0

DATE OPPONENT GOALIE (RESULT)

HAT TRICKS - 0

DATE OPPONENT GOALIE (RESULT)

SHOOTOUTS

G S S% GDG 2016-17 0 0 0.0 0 CAREER 0 1 0.0 0

GAME HIGHS

Goals: 2. 1/31/17 at NYR Assists: 2 (15x), 3/13/17 at PHI Points: 3, 11/14/15 vs. WPG PIM: 4 (3x), 3/13/17 at PHI +/-: 3 (3x), 2/15/17 vs. TOR Shots: 6 (4x), 4/4/16 vs. NYR TOI: 30:46, 11/30/13 vs. PHI 7, 1/16/16 vs. COL Hits: **Blocked Shots:** 6, 11/12/13 at NYI Goal Streak: 2 (2x), 11/1-11/4/16 (2-1-3) 4 (2x), 2/13-2/19/17 (0-6-6) Assist Streak: Point Streak: 5, 2/3-2/10/15 (3-2-5) **GP Streak:** 178, 4/5/14-11/5/16

CAREER STATS

 Multi-goal Games:
 1x, 1/31/17 at NYR

 Multi-assist Games:
 15x, 3/13/17 at PHI (0-2-2)

 Multi-point Games:
 21x, 3/13/17 at PHI (0-2-2)

 Three-point Games:
 1x, 11/14/15 vs. WPG (1-2-3)

 Four points-plus Games:
 0

 Overtime Goals:
 4x, 2/7/17 at DET (3:22)

NHL FIRSTS

 Game:
 10/3/13 at STL

 Goal:
 10/12/13 vs. NYI

 Assist:
 10/8/13 vs. MIN

CBJ FIRSTS


 Game:
 1/8/16 at CAR

 Goal:
 2/27/16 vs. FLA

 Assist:
 1/13/16 at TOR



CAREE	R RECOF	RD O					RE	GUL	AR S	EAS	ON					PI	.AY	OFF	' S
YEAR	TEAM	LEAGUE	GP	TOI	G	Α	PTS	+/-	PIM	PP	SH	GW	S	S%	GP	G	Α	PTS	PIM
2010-11	USNTDP	USHL	28	n/a	1	13	14	5	20	0	0	0	41	2.4					
	USNTDP	U-18	12	n/a	0	7	7	n/a	4	n/a	n/a	n/a	n/a	n/a					
2011-12	USNTDP	USHL	20	n/a	4	8	12	5	6	1	0	1	40	10.0					
	USNTDP	U-18	32	n/a	4	15	19	n/a	12	n/a	n/a	n/a	n/a	n/a					
2012-13	Portland	WHL	61	n/a	14	42	56	46	33	4	0	n/a	n/a	n/a	21	5	10	15	4
2013-14	Nashville	NHL	77	19:37	6	19	25	-23	24	2	0	2	100	6					
2014-15	Nashville	NHL	82	19:52	8	19	27	3	20	2	1	0	123	6.5	6	0	4	4	6
2015-16	Nashville	NHL	40	19:38	1	10	11	-5	10	0	0	0	74	1.4					
	Columbus	NHL	41	24:27	2	18	20	-9	12	1	0	0	83	2.4					
2016-17	Columbus	NHL	75	23:24	12	30	42	6	24	1	0	3	152	7.9	5	0	2	2	0
CBJ Totals			116	23:46	14	48	62	-3	36	2	0	3	235	5.9	5	0	2	2	0
NHL Totals			315	21:13	29	96	125	-28	90	6	1	5	532	5.5	11	0	6	6	6
WHL Totals			61		14	42	56	46	33	4	0				21	5	10	15	4



POSITION GOALTENDER

CATCHES

LEFT

HEIGHT

6-3

WEIGHT

182

DOB

04/28/94

BIRTHPLACE

PORI, FINLAND

VS. THE NHL

<u>TEAM</u>	GP	W-L-0T	GA	50	GAA	SV%
ANA	1	1-0-0	0	3	2.77	.889
ARI	0	0-0-0	0	0	0.00	.000
BOS	3	1-0-2	0	8	2.58	.915
BUF	3	1-2-0	0	9	3.18	.906
CGY	2	1-1-0	0	3	2.12	.933
CAR	3	1-0-2	0	7	2.27	.920
CHI	0	0-0-0	0	0	0.00	.000
COL	1	1-0-0	0	1	1.00	.967
CBJ	0	0-0-0	0	0	0.00	.000
DAL	1	0-1-0	0	4	6.00	.852
DET	1	1-0-0	0	3	3.00	.914
EDM	2	1-1-0	0	8	4.00	.887
FLA	2	1-1-0	0	7	3.41	.889
LAK	0	0-0-0	0	0	0.00	.000
MIN	0	0-0-0	0	0	0.00	.000
MTL	2	2-0-0	0	4	2.00	.938
NSH	1	0-1-0	0	5	5.00	.896
NJD	2	1-1-0	0	3	1.53	.938
NYI	4	2-0-1	1	4	1.21	.959
NYR	3	1-2-0	0	9	3.05	.899
OTT	3	2-1-0	0	10	3.35	.895
PHI	1	1-0-0	0	2	1.85	.938
PIT	1	0-1-0	0	4	4.07	.882
SJS	0	0-0-0	0	0	0.00	.000
STL	0	0-0-0	0	0	0.00	.000
TBL	3	1-2-0	0	7	2.66	.911
TOR	4	3-1-0	0	9	2.25	.935
VAN	1	1-0-0	0	1	0.92	.974
VGK	0	0-0-0	0	0	0.00	.000
WSH	0	0-0-0	0	0	0.00	.000
WPG	1	0-1-0	0	5	5.17	.844
TOT:	45	23-16-5	1	116	2.69	.915

GETTING STARTED

Korpisalo began playing hockey at the age of three and idolized netminder Miikka Kiprusoff growing up.

JOONAS KORPISALO

YOH-nuhs kohr-pih-SAL-loh

70

2016-17 SEASON

GP W L OT SA GA GAA SV SV% MIN SO G A PIM
14 7 5 1 401 38 2.88 363 .905 791 1 0 0 0

- Turned aside all 24 shots for his first NHL shutout on Feb. 25 vs. NY Islanders (7-0 W)
- Won three-straight games played from Jan. 31-Feb. 25 (2.00 GAA, .936 SV%)
- Stopped 31-of-32 shots to win his Blue Jackets season debut on Jan. 13 at Tampa Bay (3-1 W)
- Went 7-6-3 with a 2.69 GAA and .907 SV% in 16 games with Cleveland (AHL)
- Games lost to injury: 0... Most Saves: 33 Jan. 31 at NY Rangers... Most Shots Faced: 37 Jan. 31 at NY Rangers

CAREER HIGHLIGHTS

- Posted a 16-11-4 record with a 2.60 GAA and a .920 SV% in 31 contests with Columbus in 2015-16, leading the club in wins, GAA and SV%
- Finished third among NHL rookie goaltenders in wins and SV% and fourth in games played, shots-against (969) and saves (891)
- Went 13-3-3 with a 2.28 GAA and .929 SV% in 19 starts from Jan. 13-Mar. 8, 2016, including 12-straight starts from Jan. 23-Feb. 22, 2016
- Stopped 30 shots in regulation/overtime and 5-of-6 on Dec. 19, 2015 vs. Philadelphia to capture first NHL win (3-2 SOW)
- Made his NHL debut on Dec. 14, 2015 vs. Tampa Bay, turning aside 27 shots (2-1 L)
- Posted an 8-8-2 record with a 2.36 GAA and .913 SV% in 18 regular season contests with Lake Erie (AHL) in 2015-16
- Went 6-2 with a 2.96 GAA in nine playoff contests to help Lake Erie capture the 2016 Calder Cup
- Played in 38 games for Ilves of Finland's Elite League in 2014-15 before transitioning to Springfield (AHL)
- Finished 14-13-7 with a 2.34 GAA and .919 SV% for Ilves
- Made 21 saves in AHL debut on Mar. 22, 2014 vs. Syracuse (4-1 L)
- Appeared in games for six different clubs in three different European leagues over the course of the 2013-14 season
- Earned a 1.42 GAA and .957 SV% in eight appearances with Ilves (Liiga) in 2013-14
- Recorded a 2.71 GAA and .900 SV% in 18 appearances with Kiekko in Finland's Mestis league in 2012-13
- Spent the 2011-12 season with Jokerit (Finland Jr.), going 28-11 in 39 games
- Won the Jorma Valtonen Award as the top goaltender in Finland's junior league
- Appeared in 20 games in 2010-11 with Jokerit (Finland U-18)

INTERNATIONAL CAREER

- Represented Finland at the 2017 IIHF World Championships (2-3 in six games, 3.82 GAA, .858 SV%)
- Represented Finland at the 2012 IIHF World Under-18 Junior Championships and went 3-3 with a 3.02 GAA, .902 SV% and one shutout in seven games, helping the club reach the bronze medal game
- Played in two international games with Finland's Under-17 team, recording a 1.46 GAA and .914 SV%

PERSONAL

- Nickname is "Korpi"... Twitter handle is @jkorpisalo
- . Most memorable hockey moment was his first NHL win on Dec. 19, 2015 vs. Philadelphia
- Favorite sport other than hockey is tennis
- Favorite activies away from the rink are relaxing and watching movies
- Would attend the Champions League Final (soccer) if he could attend any sporting event in the world

- Signed a two-year contract extension with the Jackets on June 9, 2017
- Signed a three-year entry level contract with the Blue Jackets on Mar. 21, 2014
- . Columbus' third round pick, 62nd overall, in the 2012 NHL Draft

GP: 31, 2015-16 Wins: 16, 2015-16 Minutes: 1,804, 2015-16 Saves: 891, 2015-16 Save Percentage: .920, 2015-16 2.60, 2015-16 Goals-Against Average: Shutouts: 1, 2016-17 Assists: 0 **Penalty Minutes:** 0

PENALTY SHOTS - 0

DATE OPPONENT SKATER (RESULT)

SHOOTOUTS

 SV
 S
 SV%
 REC

 2016-17
 0
 0
 0
 0-0

 CAREER
 16
 21
 .762
 4-2

GAME HIGHS

Saves:

48, 3/26/16 at NSH Shots: EV Saves: 44: 2/9/16 vs. NYI PP Saves: 8 (3x), 4/9/17 at TOR Assists: PIM: 0 Win Streak: 3 (2x), 1/31-2/25/17 Point Streak: 6, 2/4-2/16/16 (4-0-2) GP Streak: 13, 1/21-2/22/16 (12 GS) **GS Streak:** 12, 1/23-2/22/16

44, 2/9/16 vs. NYI



NHL/CBJ FIRSTS

 Game:
 12/14/15 vs. TBL

 Win
 12/19/15 vs. PHI

 Shutout:
 2/25/17 vs. NY I

CARE	ER RECORD						RE	GUL	AR S	EAS	ON					P	LAY	OFF	5
YEAR	TEAM	LEAGUE	GP	W	L	OT	S0	GA	SA	SV%	GAA	MIN	GP	W-L	S0	GA	SV%	GAA	MIN
2010-11	Jokerit U18	Fin-U18	20	16	4	0	0	53	n/a	n/a	2.55	1,200	8	5-3	0	22	.916	2.87	460
2011-12	Jokerit Jr.	Fin-Jr.	39	28	11	0	4	78	n/a	.920	2.04	2,295	4	3-1	1	8	.926	1.77	270
2012-13	Jokerit	Liiga	1	0	0	0	0	0	n/a	1.000	.00	15							
	Kiekko-Vantaa	Mestis	18	n/a	n/a	n/a	0	45	n/a	.900	2.71	997							
	Jokerit Jr.	Fin-Jr.	13	n/a	n/a	n/a	1	35	n/a	.914	2.67	787							
2013-14	Jokerit	Liiga	1	0	1	0	0	3	n/a	.813	5.32	34							
	Kiekko-Vantaa	Mestis	4	n/a	n/a	n/a	0	11	n/a	.895	3.31	199							
	Ilves Tampere Jr.	Fin-Jr.	2	n/a	n/a	n/a	0	5	n/a	.906	2.50	120							
	Ilves Tampere	Liiga	8	3	1	0	1	8	n/a	.957	1.42	337							
	LeKi Lempaala	Mestis	2	n/a	n/a	n/a	0	7	n/a	.851	6.13	68							
	Jokerit Jr.	Fin-Jr.	1	n/a	n/a	n/a	0	1	n/a	.972	0.97	60							
2014-15	Ilves Tampere	Liiga	38	14	13	7	2	83	n/a	.919	2.34	2,132	2				.951	1.24	
	Springfield	AHL	3	0	2	0	0	9	74	.878	3.20	169							
2015-16	Columbus	NHL	31	16	11	4	0	78	969	.920	2.60	1,804							
	Lake Erie	AHL	18	8	8	2	2	42	481	.913	2.36	1,066	9	6-2	0	25	.898	2.96	507
2016-17	Columbus	NHL	14	7	5	1	1	38	401	.905	2.88	791							
	Cleveland	AHL	16	7	6	3	0	42	451	.907	2.69	935							
CBJ/NHL T	otals		45	23	16	5	1	116	1,370	.915	2.68	2,594							
AHL Totals			37	15	16	5	2	93	1,006	.908	2.57	2,170	9	6-2	0	25	.898	2.96	507
Liiga Totals	s		48	17	15	7	3	94				2,518	2				.951	1.24	
Mestis Tota			24				0	63				1,264							
Finland Jr.	Totals		55				5	119				3,262	4	3-1	1	8	.926	1.77	270
Finland U-	18 Totals		20	16	4	0	0	53			2.55	1,200	8	5-3	0	22	.916	2.87	460



POSITION
LEFT WING
SHOOTS
LEFT
HEIGHT
5-10
WEIGHT
191
DOB
03/10/95
BIRTHPLACE
ST. CLAIR, MICHIGAN

	V 2.	THE	N	il.	
TEAM	GP	G	Α	PTS	PIM
ANA	1	0	0	0	0
ARI	1	0	0	0	0
BOS	0	0	0	0	0
BUF	0	0	0	0	0
CGY CAR CHI COL	2	1	0	1	6
CAR	1	0	0	0	0
CHI	0	0	0	0	0
COL	2 1	0	0	0	0
CBJ		1	0	1	0
CBJ DAL	3	0	1	1	0
DET	0	0	0	0	0
EDM	1	0	0	0	0
FLA LAK MIN	1	0	0	0	0
LAK	2	0	0	0	0
MIN	0	0	0	0	0
MTL	0	0	0	0	0
NSH	3	0	1	1	0
NJD NYI NYR OTT PHI PIT SJS	2	0	0	0	0
NYI	0	0	0	0	0
NYR	2	0	0	0	0
OTT	1	1	0	1	0
PHI	2	0	0	0	4
PIT	0	0	0	0	0
SJS	2	0	0	0	4
STL	2	0	1	1	0
TBL TOR	0	0	0	0	0
TOR	1	1	0	1	0
VAN	1	0	0	0	0
VGK	0	0	0	0	0
WSH	0	0	0	0	0
WPG	2	0	0	7	0
TOT	33	4	3	7	14

VC THE NHI

GETTING STARTED

Motte started playing hockey at the age of five and grew up idolizing Minnesota forward Zach Parise.

TYLER MOTTE

TIGH-luhr MAWT



2016-17 SEASON

PTS PIM PP TOI HITS SH GW SHOTS SPCT. GVA TΚΔ **BKSHOTS** 14 n n 0 46 8.7 11:23 27 13 24

- Split his first full professional season between the Chicago Blackhawks and the American Hockey League's Rockford IceHogs, posting 4-3-7 in 33 games with the Hawks
- Registered 2-2-4 in his first six NHL games from Oct. 12-22, including netting his first NHL goal on Oct. 21 at Columbus (Sergei Bobrovsky)
- . Collected an assist on 12:16 of ice time in his NHL debut in the Blackhawks' season opener on Oct. 12 vs. St. Louis
- Spent the second half of the campaign with Rockford, recording 10-6-16 in 43 contests and added 2-0-2 in three Calder Cup playoff games
- Had 3-4-7 in seven AHL games from Mar. 3-24, including a four-game point streak from Mar. 14-24 (2-3-5)
- Games lost to injury: 0... Multi-point (goal) games: 0 (0)... Most Points: 1 (7x) Dec. 20 vs. Ottawa, most recent... Most Goals: 1 (4x) Dec. 20 vs. Ottawa, most recent... Most Assists: 1 (3x) Nov. 5 at Dallas, most recent... Most PIM: 6 Oct. 24 vs. Calgary... Most Shots: 4 (2x) Dec. 27 vs. Winnipeg, most recent... TOI: 15:21 Oct. 14 at Nashville

CAREER HIGHLIGHTS

- Made his professional debut with Rockford (AHL) at the end of 2015-16, tallying 2-3-5 in five contests
- Skated in his AHL debut on Apr. 9, 2016 at Manitoba and notched his first two pro points a day later at Manitoba (1-1-2)

AMATEUR CAREER

- Finished his junior season at the University of Michigan, setting collegiate career-highs in goals, assists and points with 32-24-56 in 38 games in 2015-16
- Was named one of 10 finalists for the 2016 Hobey Baker Memorial Award and was named to the NCAA (West) All-American Team and All-Big Ten First Team
- Ranked second in the NCAA in goals and fourth in points as the line of Motte, Kyle Connor (WPG) and JT Compher (COL) combined for an NCAA-high 83-107-190
- Collected 9-22-31 in 35 contests at Michigan in 2014-15 during sophomore campaign
- Ranked second among Michigan freshman in scoring with 9-9-18 in 34 contests in 2013-14
- Played two seasons with the United States National Team Development Program from 2011-13, recording 26-19-45 in 62 career USHL games and 52-35-87 in 122 USDP games

INTERNATIONAL CAREER

- Skated for Team USA at the 2016 IIHF World Championships, recording 1-2-3 in 10 games
- Represented Team USA at the IIHF 2015 World Junior Championships, skating in five games and tallying an assist
- Helped Team USA capture a silver medal at the 2013 IIHF U18 World Junior Championships with 5-2-7 in seven contests, leading the team in goals

PERSONAL

- Nickname is "Motter" ... Twitter handle is @tmotte_14
- · Would attend Wimbledon, the Masters or a World Cup Final if he could attend any sporting event in the world
- Favorite app is Spotify and favorite account to follow on social media is ESPN
- · Would like Chris Evans to play him in a movie about his life
- Favorite musical artists are country artists Parmalee, Kane Brown and Eric Church

- Acquired by Columbus with Artemi Panarin and a 2017 sixth-round pick for Brandon Saad, Anton Forsberg and a 2018 fifth-round pick on June 23, 2017
- Signed a three-year, entry level contract with Chicago on Apr. 6, 2016
- Chicago's fourth round pick, 121st overall, in the 2013 NHL Draft

GP: 33, 2016-17 Goals: 4, 2016-17 Assists: 3, 2016-17 Points: 7, 2016-17 +/-: 2, 2016-17 PIM: 14, 2016-17 PPG: 0 SHG: 0 GWG: 0 Shots: 46, 2016-17 Shot %: 8.7 TOI: 11:23, 2016-17 Hits: 27, 2016-17 **Blocked Shots:** 24, 2016-17 **Multi-point Games:** Multi-goal Games: 0 **Multi-assist Games:** 0

PENALTY SHOTS - 0

DATE OPPONENT GOALIE (RESULT)

HAT TRICKS - 0

DATE OPPONENT GOALIE (RESULT)

SHOOTOUTS

	G	5	5%	GDG
2016-17	0	0	0.0	0
CAREER	0	0	0.0	0

GAME HIGHS

Goals: 1 (4x), 12/20/16 vs. OTT Assists: 1 (3x), 11/5/16 at DAL Points: 1 (7x), 12/20/16 vs. OTT 6, 10/24/16 vs. CGY PIM: +/-: 2, 10/21/16 at CBJ Shots: 4 (2x), 12/27/16 vs. WPG TOI: 15:21, 10/14/16 at NSH 4, 12/20/16 vs. OTT Hits: 3, 12/3/16 at PHI **Blocked Shots:** Goal Streak: 2, 10/21-10/22/16 (2-0-2) 1 (3x), 11/5/16 (0-1-1) Assist Streak: Point Streak: 2. 10/21-10/22/16 [2-0-2] **GP Streak:** 13 (2x), 11/19-12/13/16

CAREER STATS

Multi-goal Games:	0
Multi-assist Games:	0
Multi-point Games:	0
Three-point Games:	0
Four points-plus Games:	0
Overtime Goals:	0

NHL FIRSTS

 Game:
 10/12/16 vs. STL

 Goal:
 10/21/16 at CBJ


 Assist:
 10/12/16 vs. STL

CBJ FIRSTS

Game: Goal: Assist:



CAREI	ER RECOI	RD					RE	GUL	AR S	EAS	DN					PI	.AY	OFF	5
YEAR	TEAM	LEAGUE	GP	TOI	G	Α	PTS	+/-	PIM	PP	SH	GW	S	S %	GP	G	Α	PTS	PIN
2011-12	USNTDP	USHL	36	n/a	15	13	28	-5	32	1	2	1	125	12.0	2	2	0	2	1
	USNTDP	USDP U18	2	n/a	1	0	1	n/a	0										
	USNTDP	USDP U17	53	n/a	25	16	41	n/a	62										
2012-13	USNTDP	USDP U18	67	n/a	26	19	45	n/a	50										
	USNTDP	USHL	26	n/a	11	6	17	14	6	0	0	3	91	12.1					
2013-14	Michigan	Big Ten	34	n/a	9	9	18	9	22	2	0	2	n/a	n/a					
2014-15	Michigan	Big Ten	35	n/a	9	22	31	1	14	1	0	2	n/a	n/a					
2015-16	Michigan	Big Ten	38	n/a	32	24	56	28	36	7	2	4	n/a	n/a					
	Rockford	AHL	5	n/a	2	3	5	4	2	1	0	1	13	15.4	3	2	0	2	(
2016-17	Chicago	NHL	33	11:23	4	3	7	2	14	0	0	0	46	8.7					
	Rockford	AHL	43	n/a	10	6	16	-19	20	3	0	2	127	7.9					
NHL Totals			33	11:23	4	3	7	2	14	0	0	0	46	8.7					
AHL Totals			48		12	9	21	-15	22	4	0	3	140	8.6	3	2	0	2	(
NCAA Total	s		107		50	55	105	38	72	3	2	8							
USDP Total	S		122		52	35	87		112										
USHL Total	s		62		26	19	45	9	38	1	2	4	216	12.0	2	2	0	2	



DEFENSE
SHOOTS
LEFT
HEIGHT
6-0
WEIGHT
205
DOB
09/27/93
BIRTHPLACE
REGINA, SASKATCHEWAN

VC THE NHI

	V 5.	THE	NHL		
TEAM	GP	G	Α	PTS	PIM
ANA	5	0		1	0
ARI	7	0	1	1	6
BOS	9	0	2	2	4
BUF	8	0	3	1 2 3 1 3	2
CGY	6	0	1	1	0
CAR	11	0 0 0 0	1 1 2 3 1 3 1 2 0	3	4
CHI	4	0	1	1 3 0	2
COL	5	1	2	3	4
CBJ	0	0	0	0	0
DAL	4	0	0	0 0	0
DET	7	0	0	0	0
EDM	8	0 0	2	2 2	4
FLA	7	0	2	2	4
LAK	6	0	2	2 2 0 2 2 2 4 1	2
MIN	5	0 0	2	2	4
MTL	8	0	0	0	10
NSH	5	1 0	1	2	2
NJD	12	0	2	2	2
NYI	11	1 1 0	1	2	0
NYR	12	1	3	4	0
OTT	10	0	1	1	4
PHI	8	1 1 1	3	4	2
PIT	11	1	2	3 2	4
SJS	3	1	1	2	0
STL	7	0	2	2	6
TBL	10	0	3	2 3 5	0
TOR	9	3	2	5	2
VAN	6	0	1	1	6
VGK	0	0	0	0	0
ANA ARI BOS BUF CGY CAR CHI COL CBJ DAL DET EDM FLA LAK MIN MTL NSH NJD NYI NYR OTT PHI TSJS STL TBL TOR VAN VGK WSH WPG TOT	5 7 9 8 6 11 4 5 0 4 7 8 7 6 5 8 5 12 11 12 10 8 11 3 7 10 9 6 0 11 15 15 16 16 17 18 18 19 19 19 19 19 19 19 19 19 19 19 19 19	0 0 1 0	0 2 2 2 2 0 1 2 1 3 1 3 2 1 2 3 2 1 0 2 3	1 0 3 3	0 6 4 2 0 4 2 4 0 0 0 4 4 2 2 4 0 6 0 2 6 0 8 0 8 2 8 2 8 2 8 2 8 2 8 2 8 2 8 2 8
WPG	5	0	3	3	0
TOT:	220	11	49	60	82

GETTING STARTED

Murray began playing hockey at the age of two and his favorite player growing up was Hall of Fame defenseman Scott Niedermayer.

RYAN MURRAY

RIGH-unn MUHR-ee

27

2016-17 SEASON

PTS PIM PP SPCT. TOI HITS GVA SH GW SHOTS TKA BKSHOTS 24 n 0 52 3.8 18:19 23 18 96

- · Missed 22 games due to injury, including the final 15 games of the regular season due to a broken hand
- · Skated in his 200th career NHL game on Jan. 21 vs. Carolina
- · Recorded his second career multi-assist game with two assists on Jan. 17 vs. Carolina
- Games lost to injury: 22... Multi-point (goal) games: 1 (0)... Most Points: 2 Jan. 17 vs. Carolina... Most Goals: 1 (2x) Feb. 17 vs. Pittsburgh, most recent... Most Assists: 2 Jan. 17 vs. Carolina... Most PIM: 4 (3x) Dec. 31 at Minnesota, most recent... Most Shots: 4 (2x) Feb. 11 vs. Detroit, most recent... TOI: 26:31 Feb. 3 at Pittsburgh

CAREER HIGHLIGHTS

- Set career highs in assists, points, penalty minutes and tied career high in goals with 4-21-25 and 40 penalty minutes in 82 games in 2015-16
- Led Columbus and was 14th in the NHL in blocked shots (171), recording a blocked shot in 48-straight games from Dec.
 17-Apr. 8, the longest streak since the Coyotes' Zbynek Michalek finished the 2008-09 season with a 77-game blocked shot streak
- Tallied his first career multi-assist game with two assists on Feb. 22, 2016 at Boston
- Played in his 100th career NHL game on Nov. 22, 2015 vs. San Jose
- Missed 68 games with knee and ankle injuries in 2014-15
- Finished second on the Jackets in blocked shots (97) and fourth in TOI/game (19:52) in rookie pro/NHL season in 2013-14
- Among first-year blueliners, finished fourth in TOI/game, eighth in blocked shots, third-T in PPG (3), fifth-T in PP points (7) and 10th-T in points (21) in 2013-14
- Scored his first career NHL goal on Oct. 25, 2013 vs. Toronto (Jonathan Bernier)
- Recorded his first career NHL point/assist and recorded a +3 rating on Oct. 10, 2013 at Buffalo
- Made his NHL debut on Oct. 4, 2013 vs. Calgary, recording one shot on goal and 14:19 TOI

AMATEUR CAREER

- Skated in 191 career WHL games with Everett Silvertips, recording 22-99-121 and a +51 rating from 2009-12
- Appeared in 23 games with the Silvertips in 2012-13 prior to suffering a season-ending shoulder injury on Nov. 16, 2012 at Victoria
- Led all Everett defensemen in goals, assists and points in 2011-12 with 9-22-31 in 46 games
- Set WHL career highs in games (70), assists (40) and points (46, 17th among league D) in 2010-11
- Named Everett's Rookie of the Year with 5-22-27 in 52 gamess in 2009-10

INTERNATIONAL CAREER

- Appeared in three games for Team North America at the World Cup of Hockey 2016
- Helped Canada win gold at the 2016 IIHF World Championships with 0-5-5 and was +6 in 10 contests
- Tallied 0-3-3 and was +6 in six games at 2012 IIHF World Junior Championships, helping Canada win a bronze medal
- Was the second-youngest player to ever represent Hockey Canada at the IIHF World Championships (Paul Kariya in 1993), in 2012, skating in six games
- Named captain of Team Canada at the 2011 IIHF World Under-18 Junior Championships, ranking second on the team in points (10) in seven games and was selected First Team All-Star
- Had two assists in five games for Team Canada at 2010 Ivan Hlinka Memorial Tournament

PERSONAL

- Nickname is "Mur" ... Instagram handle is @rymur27
- $\bullet\hspace{0.4cm}$ His first job was working as an assistant to his dad, who is an electrician
- · Would like Matt Damon to play him in a movie about his life
- Would trade places with Mark Wahlberg for a day
- Favorite TV show is The Ranch and favorite movie is Good Will Hunting

- Signed a two-year contract extension with the Blue Jackets on Feb. 11, 2016
- Signed a three-year, entry level contract with Columbus on July 24, 2012
- Columbus' first round pick, second overall, in the 2012 NHL Draft

GP:	82, 2015-16
Goals:	4 (2x), 2015-16
Assists:	21, 2015-16
Points:	25, 2015-16
+/-:	4, 2013-14
PIM:	40, 2015-16
PPG:	3, 2013-14
SHG:	0
GWG:	0
Shots:	90, 2015-16
Shot %:	12.5, 2014-15
TOI:	22:50, 2015-16
Hits:	51, 2015-16
Blocked Shots:	171, 2015-16
Multi-point Games:	3, 2015-16
Multi-goal Games:	0
Multi-assist Games:	1 (2x), 2016-17

PENALTY SHOTS - 0

DATE OPPONENT GOALIE (RESULT)

HAT TRICKS - 0

DATE OPPONENT GOALIE (RESULT)

SHOOTOUTS

	G	S	5%	GDG
2016-17	0	0	0.0	0
CAREER	0	0	0.0	0

GAME HIGHS

Goals:	1 (11x), 2/17/17 vs. PIT
Assists:	2 (2x), 1/21/17 vs. CAR
Points:	2 (5x), 1/21/17 vs. CAR
PIM:	4 (5x), 12/31/16 at MIN
+/-:	4, 11/20/15 vs. NSH
Shots:	5 (2x), 3/13/16 vs. TBL
TOI:	31:49, 12/19/15 vs. PHI
Hits:	4, 3/26/16 at NSH
Blocked Shots:	8, 2/5/16 at CGY
Goal Streak:	1 (11x), 2/17/17 (1-0-1)
Assist Streak:	4, 1/10-1/17/14 (0-4-4)
Point Streak:	4, 1/10-1/17/14 (0-4-4)
GP Streak:	83, 10/9/15-10/13/16

CAREER STATS

Multi-goal Games:	0
Multi-assist Games:	2x, 1/21/17 vs. CAR (0-2-2)
Multi-point Games:	5x, 1/21/17 vs. CAR (0-2-2)
Three-point Games:	0
Four points-plus Gam	nes: 0
Overtime Goals:	0



NHL/CBJ FIRSTS

 Game:
 10/4/13 vs. CGY

 Goal:
 10/25/13 vs. TOR

 Assist:
 10/10/13 at BUF

CAREER RECORD REGULAR SEASON													PLAYOFFS						
YEAR	TEAM	LEAGUE	GP	TOI	G	Α	PTS	+/-	PIM	PP	SH	GW	S	S %	GP	G	Α	PTS	PIM
2008-09	Everett	WHL													5	0	1	1	2
2009-10	Everett	WHL	52	n/a	5	22	27	33	31	3	0	0	n/a	n/a	7	2	5	7	2
2010-11	Everett	WHL	70	n/a	6	40	46	18	45	3	0	1	n/a	n/a	4	1	2	3	4
2011-12	Everett	WHL	46	n/a	9	22	31	0	31	2	1	0	n/a	n/a	4	3	2	5	(
2012-13	Everett	WHL	23	n/a	2	15	17	0	14	2	0	0	n/a	n/a					
2013-14	Columbus	NHL	66	19:52	4	17	21	4	10	3	0	0	62	6.5	5	0	1	1	(
2014-15	Columbus	NHL	12	18:54	1	2	3	1	8	1	0	0	8	12.5					
2015-16	Columbus	NHL	82	22:50	4	21	25	-10	40	1	0	0	90	4.4					
2016-17	Columbus	NHL	60	18:19	2	9	11	3	24	0	0	0	52	3.8					
CBJ/NHL To	otals		220	20:30	11	49	60	-2	82	5	0	0	212	5.2	5	0	1	1	
WHL Totals	;		191		22	99	121	51	121	10	1	1			20	6	10	16	;



POSITION DEFENSE

SHOOTS LEFT

HEIGHT 6-1

WEIGHT

DOB 06/06/94

BIRTHPLACE

OULU, FINLAND

VS. THE NHL

TEAM	GP	G	Α	PTS	<u>PIM</u>
ANA		0	0	0	0
ARI	2	0	0	0	0
BOS	3	0	0	0	0
BUF	2	0	0	0	0
CGY	2	0	0	0	0
BOS BUF CGY CAR CHI COL CBJ DAL DET	2 2 3 2 2 2	0	0	0	0
CHI	2 2 0	0	0	0	0
COL	2	0	0	0	0
CBJ	0	0	0	0	0
DAL	2	0	0	0	0
DET	3	0	1	1	0
EDM	2 3	0	0	0	0
EDM FLA LAK MIN MTL NSH NJD	3	0	0	0	0
LAK	2	0	0	0	0
MIN	2 1 3 1 2 2 4 0	0	1	1	0
MTL	3	0	1	1	2
NSH	1	0	0	0	0
NJD	2	0	0	0	2
NYI	2	0	1	1	0
NYR	4	1	0	1	0
NYI NYR OTT		0	0	0	0
PHI	3 3	0	0	0	0
PHI PIT SJS	3	0	0	0	0
SJS	2	0	0	0	2
STL	2 3	1	0	1	0
STL TBL TOR VAN	3	0	1	1	0
TOR	3	0	0	0	0
VAN	2	0	0	0	0
VGK WSH	2 0	0	0	0	0
WSH	4	0	0	0	0
WPG	2	0	0	0	0
TOT	11	2			,

GETTING STARTED

Nutivaara began playing hockey at the age of four and grew up idolizing former Blue Jacket Petteri Nummelin.

MARKUS NUTIVAARA

MAHR-kuhs noo-tih-VAH-ruh



2016-17 SEASON

PTS PIM PP SHOTS SPCT. TOI HITS GVA SH GW TΚΔ BKSHOTS 6 0 n 0 66 3.0 13:12 36 20 38

- Made the Blue Jackets roster out of training camp after spending the previous two seasons with Karpat (Liiga) in his native Finland
- Tallied a goal and an assist in his Stanley Cup Playoffs debut on Apr. 18 vs. Pittsburgh
- Was a season-high +3 on three occasions (Nov. 12 vs. St. Louis, Feb. 25 vs. NY Islanders and Mar. 11 at Buffalo)
- Missed eight games with an injury from Jan. 17-Feb. 3
- Had assists in back-to-back games from Dec. 9-10
- Collected his first NHL point with an assist on Nov. 4 vs. Montreal and tallied his first NHL goal four games later on Nov. 12 vs. St. Louis (Carter Hutton)
- Recorded two hits on 13:28 of ice time in his NHL debut on Oct. 13 vs. Boston
- Games lost to injury: 8... Multi-point (goal) games: 0 (0)... Most Points: 1 (7x) Jan. 7 vs. NY Rangers, most recent... Most Goals: 1 (2x) Jan. 7 vs. NY Rangers, most recent... Most Assists: 1 (5x) Dec. 31 at Minnesota, most recent... Most PIM: 2 (3x) Mar. 7 vs. New Jersey, most recent... Most Shots: 4 Nov. 4 vs. Montreal... TOI: 19:13 Apr. 6 vs. Winnipeg

CAREER HIGHLIGHTS

- Skated for Kärpät in the Finnish Elite League (Liiga), recording 6-16-22 in 50 games in 2015-16
- Ranked second among club defensemen in goals (tied), assists and points (tied)
- Added 1-4-5 in seven games during the 2016 Liiga playoffs
- Posted 0-2-2 in 35 regular season games with Kärpät (Liiga) in 2014-15
- Helped the club capture the 2015 Liiga championship with 1-5-6 in 16 playoff games
- Suited up in 19 games for Kärpät U20 of the Jr. A SM-liiga and 11 games for Jokipojat of Mestis, Finland's second-tier professional league in 2013-14
- Helped Kärpät capture a silver medal in the Jr. A SM-liiga playoffs with 1-4-5 in 12 games

PERSONAL

- Nickname is "Mape" or "Nuti" ... Twitter handle is @mauripellervo
- Would attend the Super Bowl if he could attend any sporting event in the world
- If he could trade places with someone for a day it would be Eminem
- · The talent he would most like to have is to play guitar, which he just started practicing at the beginning of the season
- Favorite activity away from the rink is to play Playstation

CAREER TRANSACTIONS

- . Signed a two-year, entry level contract with the Blue Jackets on May 3, 2016
- . Columbus' seventh round pick, 189th overall, in the 2015 NHL Draft

GP:	66, 2016-17
Goals:	2, 2016-17
Assists:	5, 2016-17
Points:	7, 2016-17
+/-:	7, 2016-17
PIM:	6, 2016-17
PPG:	0
SHG:	0
GWG:	0
Shots:	66, 2016-17
Shot %:	3.0, 2016-17
TOI:	13:12, 2016-17
Hits:	36, 2016-17
Blocked Shots:	38, 2016-17
Multi-point Games:	0
Multi-goal Games:	0
Multi-assist Games:	0

PENALTY SHOTS - 0

DATE OPPONENT GOALIE (RESULT)

HAT TRICKS - 0

DATE OPPONENT GOALIE (RESULT)

SHOOTOUTS

	G	S	5%	GDG
2016-17	0	0	0.0	0
CAREER	0	0	0.0	0

GAME HIGHS


Goals:	1 (2x), 1/7/17 vs. NYR
Assists:	1 (5x), 12/31/16 at MIN
Points:	1 (7x), 1/7/17 vs. NYR
PIM:	2 (3x), 3/7/17 vs. NJD
+/-:	3 (3x), 3/11/17 at BUF
Shots:	4, 11/4/16 vs. MTL
TOI:	19:13, 4/6/17 vs. WPG
Hits:	2 (9x), 4/8/17 at PHI
Blocked Shots:	4, 12/23/16 vs. MTL
Goal Streak:	1 (2x), 1/7/17 (1-0-1)
Assist Streak:	2, 12/9-12/10/16 (0-2-2)
Point Streak:	2, 12/9-12/10/16 (0-2-2)
GP Streak:	42, 10/13/16-1/14/17

CAREER STATS

Multi-goal Games:	0
Multi-assist Games:	0
Multi-point Games:	0
Three-point Games:	0
Four points-plus Games:	0
Overtime Goals:	0

NHL/CBJ FIRSTS

Game:	10/13/16 vs. BOS
Goal:	11/12/16 vs. STL
Assist:	11/4/16 vs. MTL



CARE	ER RECOR	D		REGULAR SEASON										PLAYOFF					
YEAR	TEAM	LEAGUE	GP	TOI	G	Α	PTS	+/-	PIM	PP	SH	GW	S	S%	GP	G	Α	PTS	PIM
2012-13	Pelicans U20	Jr. A SM-l	iiga 42	n/a	4	11	15	4	14	n/a	n/a	n/a	n/a	n/a					
2013-14	Kärpät U20	Jr. A SM-l	iiga 19	n/a	2	9	11	11	10	n/a	n/a	n/a	n/a	n/a	12	1	4	5	2
	Jokipojat	Mestis	11	n/a	0	3	3	5	4	n/a	n/a	n/a	n/a	n/a					
2014-15	Kärpät	Liiga	35	n/a	0	2	2	7	4	n/a	n/a	n/a	n/a	n/a	16	1	5	6	0
	Kärpät U20	Jr. A SM-li	iiga 7	n/a	2	6	8	5	0	n/a	n/a	n/a	n/a	n/a	5	3	2	5	0
	Hokki	Mestis	2	n/a	0	2	2	3	2	n/a	n/a	n/a	n/a	n/a					
2015-16	Kärpät	Liiga	50	n/a	6	16	22	10	14	n/a	n/a	n/a	n/a	n/a	7	1	4	5	0
2016-17	Columbus	NHL	66	13:12	2	5	7	7	6	0	0	0	66	3.0	2	1	1	2	0
CBJ/NHL T	otals		66	13:12	2	5	7	7	6	0	0	0	66	3.0	2	1	1	2	0
Liiga Totals	5		85		6	18	24	17	18						23	2	9	11	0
Mestis Tota	als		13		0	5	5	8	6										
Jr. A SM-lii	ga Totals		68		8	26	34	20	24						17	4	6	10	2



POSITION
LEFT WING
SHOOTS
LEFT
HEIGHT
5-11
WEIGHT
168
DOB
10/30/91
BIRTHPLACE
KORKINO, RUSSIA

	VS.	THE	N	1L	
<u>TEAM</u>	GP	G	Α	PTS	<u>PIM</u>
ANA	6		1	1	2
ARI	6	0 2 2 0	7	9	2
BOS	4	2	3	5	0
BUF	4	0	3	3	2
CGY	6	2	2	1 9 5 3 4 1 0 10 7 7 6 7 1 4 5 2 6 4 7 6 5 4 7 5 10 2 8	2
CAR	4	1	0	1	0
CHI	0	0	0	0	0
COL	9	4	6	10	4
CBJ	4	4	3	7	0
DAL	9	1	6	7	8
DET	4	3	3	6	0
EDM	6	4	3	7	0
FLA	4	0	1	1	2
LAK	6	1	3	4	2
MIN	9	1	4	5	2
MTL	4	1	1	2	0
NSH	10	1	5	6	6
ИJD	4	2	2	4	0
NYI	4	4	3	7	0
NYR	4	4	2	6	0
OTT	4	2	3	5	0
PHI	4	3	1	4	4
PIT	4	5	2	7	0
SJS	5	1	4	5	2
STL	10	4	6	10	9
TBL	4	1	1	2	0
TOR	4	2	6	8	4
VAN	6	1	1	2	0
VGK	0	0	0	0	0
ANA ARI BOS BUF CGY CAR CHI COL CBJ DAL DET EDM FLA LAK MIN MTL NSH NJD NYI NYR OTT PHI TSJS STL TBL TOR VAN VGK WSH WPG TOT:	GP 6 6 4 6 4 6 9 4 6 4 6 9 4 7 4 6 4 6 7 4 6 7 4 6 7 6 7 10 6 7 10 7 10 7 10 7 10 7 10 7	2 1 0 4 4 1 3 4 0 1 1 1 1 2 4 4 2 3 5 1 4 0 0 5 1 0 0 0 0 0 0 0 0 0 0 0 0 0 0 0 0	A 1 7 3 3 2 0 0 6 3 6 3 3 1 3 4 1 5 2 3 2 3 1 2 4 6 1 6 1 0 2 6 90	2 0 2 11	2 2 2 0 0 4 0 8 0 0 2 2 2 0 0 4 0 0 2 9 0 4 0 0 0 0 2 53
WPG	10	5	6	11	2
TOT:	162	61	90	151	53

VC TUE NUI

GETTING STARTED

Panarin began playing hockey at the age of five and grew up idolizing former Red Wings All-Star Pavel Datsyuk.

ARTEMI PANARIN

ahr-TEHM-ee pah-NAHR-ihn



2016-17 SEASON

PTS PIM PP TOI SH GW SHOTS SPCT. HITS GVA TKA BKSHOTS 18 21 17 5 211 14.7 19:28 23 55 14

- Named a Second Team NHL All-Star
- Set a career high with 31 goals and reached the 70-point mark for the second consecutive season, finishing 11th-T in the NHL in points and 21st-T in goals
- Named the NHL's First Star of the Week twice (Dec. 12-18; 3-7-10 in four games, Mar. 27-Apr. 2; 5-1-6 in four games)
- Tallied goals in five-straight outings from Mar. 27-Apr. 4 (6-1-7)
- Recorded a career-high nine-game point streak from Dec. 11-29 (5-10-15)
- · Registered his 100th career NHL point on Dec. 4 vs Winnipeg

CAREER HIGHLIGHTS

- Earned the 2016 Calder Trophy as the NHL's top rookie after leading NHL rookies in goals, assists and points with 30-47-77, game-winning goals (7) and multi-point games (21) in 80 games with Chicago in 2015-16
- Joined Sidney Crosby (11 times, 2005-06) as the only rookie since 1993-94 to score three-plus points in a game 10 times
 in a season
- Became the fifth Blackhawks rookie to net 30 goals and the first to notch a hat trick since 2002
- Scored a goal in his NHL debut on Oct. 7, 2015 vs. NY Rangers and netted his first career hat trick on Feb. 17, 2016 at NY Rangers (both vs. Henrik Lundqvist)
- Posted a career-high four points in back-to-back games (Apr. 1 at Winnipeg, 2-2-4; Apr. 3 vs. Boston, 1-3-4), becoming the
 first Hawks rookie to do so in consecutive games and the first NHL rookie to do so since 2007-08 (Nicklas Backstrom)
- Shared the team lead in scoring with 2-5-7 in seven games during the 2016 Stanley Cup Playoffs
- Recorded team-highs in goals and points with 26-36-62 in 54 regular season games with the KHL's SKA St. Petersburg
 in 2014-15 as well as selected to the KHL All-Star Game and KHL First All-Star Team
- Shared the league lead in playoff assists and shared third in playoff points with 5-15-20 in 20 postseason games en route to the 2015 Gagarin Cup as league champions
- Tallied a team-best in points with 20-20-40 over 51 games with SKA St. Petersburg in 2013-14
- Split the 2012-13 season between Vityaz Chekhov and SKA St. Petersburg of the KHL tallying 11-7-18 in 40 games for Vityaz Chekhov and one assist in three contests with SKA St. Petersburg
- Collected 2-7-9 in 14 playoff games with SKA St. Petersburg in 2013
- Split the 2011-12 season between Vityaz Chekhov and Ak Bars Kazan of the KHL in 2011-12, registering 12-14-26 in 38 games with Vityaz Chekhov and 1-4-5 over 12 contests with Ak Bars Kazan
- Notched 5-16-21 in 40 games in 2010-11 with Vityaz Chekhov and 5-12-17 in 13 contests with Russkie Vityazi Chekhov of the MHI
- Tallied 1-8-9 in 20 games with Vityaz Chekhov and 20-24-44 in 38 contests with Russkie Vityazi Chekhov in 2009-10
- Made his KHL debut, posting one assists in five games with Vityaz Chekhov in 2008-09
- Also compiled 29-39-68 in 62 matchups with Vityaz Chekhov-2 in Russia's third-tier league

INTERNATIONAL

- Was named the 2017 IIHF World Championships Best Forward and to the All-Star team after helping Russia capture a bronze medal with 4-13-17 in nine games
- Had 1-1-2 in four games with Team Russia at the World Cup of Hockey 2016
- Won bronze with Russia at the 2016 IIHF World Championships, ranking second on the team with 6-9-15 in 10 games
- Captured a silver medal with Russia at the 2015 IIHF World Championships, posting 5-5-10 in 10 contests
- Won gold with Russia at the 2011 IIHF World Junior Championships after recording 3-2-5, including the championship-winning goal, in seven games

PERSONAL

- Nickname is "Bread Man" ... Twitter handle is @9Artemi
- · His most memorable hockey moment was winning a gold medal with Russia at the 2011 IIHF World Junior Championships
- Would like to be a realtor if he wasn't a hockey player
- Favorite holiday is New Year's
- · Would most like to have dinner with his favorite athlete, Russian mixed martial artist Fedor Emelianenko

CAREER TRANSACTIONS

- Acquired by Columbus from Chicago with Tyler Motte and a 2017 sixth-round pick in exchange for Brandon Saad, Anton Forsberg and a 2018 fifth-round pick on June 23, 2017
- Signed a two-year contract extension with the Blackhawks on Dec. 28, 2016
- Signed a two-year, entry-level deal as a free agent with Chicago on May 1, 2015

GP:	82, 2016-17
Goals:	31, 2016-17
Assists:	47, 2015-16
Points:	77, 2015-16
+/-:	18, 2016-17
PIM:	32, 2015-16
PPG:	9, 2016-17
SHG:	0
GWG:	7, 2015-16
Shots:	211, 2016-17
Shot %:	16.0, 2015-16
TOI:	19:28, 2016-17
Hits:	46, 2015-16
Blocked Shots:	14 (2x), 2016-17
Multi-point Games:	21, 2015-16
Multi-goal Games:	7, 2015-16
Multi-assist Games:	14. 2015-16

PENALTY SHOTS - 0

DATE OPPONENT GOALIE (RESULT)

HAT TRICKS - 1

DATE OPPONENT GOALIE (RESULT)
2/17/16 at NYR Lundqvist (3)

SHOOTOUTS

G S S% GDG 2016-17 4 5 80.0 3 CAREER 5 7 71.4 3

GAME HIGHS

Goals: 3. 2/17/16 at NYR Assists: 3 (2x), 4/3/16 vs. BOS Points: 4 (2x), 4/3/16 vs. BOS PIM: 5, 11/09/16 at STL +/-: 3 (5x), 3/14/17 at MTL 7 (2x), 3/19/17 vs. COL Shots: TOI: 24:29, 3/21/17 vs. VAN Hits: 4, 12/06/15 vs. WPG 2, 3/14/17 at MTL **Blocked Shots:** Goal Streak: 5, 3/27-4/4/17 (6-1-7) 5, 10/28-11/5/16 (3-5-8) Assist Streak: Point Streak: 9, 12/11-12/29/16 (5-10-15) **GP Streak:** 106, 2/13/16-4/8/17

CAREER STATS

Multi-goal Games: 10x, 3/31/17 vs. CBJ [2-0-2]
Multi-assist Games: 21x, 2/19/17 at BUF [0-2-2]
Multi-point Games: 39x, 3/31/17 vs. CBJ [2-0-2]
Three-point Games: 12x, 2/10/17 at WPG [1-2-3]
Four points-plus Games: 2x, 4/3/16 vs. BOS [1-3-4]
Overtime Goals: 2x, 11/9/16 at STL [0:25]

NHL FIRSTS

 Game:
 10/7/15 vs. NYR

 Goal:
 10/7/15 vs. NYR


 Assist:
 10/10/15 vs. NYI

CBJ FIRSTS

Game: Goal: Assist:



CAREE	R RECORI)					RE	GUL	AR S	EAS	ON					PI	.AY	OFF	'S
YEAR	TEAM	LEAGUE	GP	TOI	G	Α	PTS	+/-	PIM	PP	SH	GW	S	S%	GP	G	Α	PTS	PIM
2008-09	Vityaz Chekhov	KHL	5	n/a	0	1	1	-3	2	0	0	0	6	0.0					
	Vityaz Chekhov-2	2 Russia	62	n/a	29	39	68	n/a	70	n/a	n/a	n/a	n/a	n/a	13	4	5	9	28
2009-10	Vityaz Chekov	KHL	20	n/a	1	8	9	1	16	0	0	0	25	4.0					
	Russkie Vityaz	MHL	38	n/a	20	24	44	19	55	n/a	n/a	n/a	n/a	n/a	3	1	2	3	0
2010-11	Vityaz Chekhov	KHL	40	n/a	5	16	21	-5	88	3	0	1	58	8.6					
	Russki Vityaz	MHL	13	n/a	5	12	17	15	22	n/a	n/a	n/a	n/a	n/a					
2011-12	Vityaz Chekhov	KHL	38	n/a	12	14	26	n/a	49	4	0	0	106	11.3					
	Ak Bars Kazan	KHL	12	n/a	1	4	5	5	4	0	0	0	21	4.8	4	0	0	0	0
2012-13	Vityaz Chekhov	KHL	40	n/a	11	7	18	-9	22	3	0	1	96	11.5					
	SKA	KHL	3	n/a	0	1	1	1	2	0	0	0	10	0.0	14	2	7	9	0
2013-14	SKA	KHL	51	n/a	20	20	40	21	30	3	0	3	132	15.2	4	0	0	0	0
2014-15	SKA	KHL	54	n/a	26	36	62	18	37	8	0	7	161	16.1	20	5	15	20	4
2015-16	Chicago	NHL	80	18:31	30	47	77	8	32	8	0	7	176	16.0	7	2	5	7	14
2016-17	Chicago	NHL	82	19:28	31	43	74	18	21	9	0	5	211	14.7	4	0	1	1	0
NHL Totals			162	19:10	61	90	151	26	53	17	0	12	398	15.3	11	2	6	8	14
KHL Totals			263		76	107	183	30	170	21	0	12	615	12.4	42	7	22	29	6
MHL Totals			51		25	36	61	34	77						3	1	2	3	0



POSITION
DEFENSE
SHOOTS
RIGHT
HEIGHT
6-1
WEIGHT
227
DOB
10/22/90
BIRTHPLACE
ST. HYACINTHE, QUEBEC

	VS.	TH	EΝ	HL	
TEAM	GP	G	Α	PTS	PIM
ANA	8	0	3	3	6
ARI	8	0	3	3	2
BOS	10	0	0	0	2 4
BUF CGY CAR CHI COL CBJ DAL DET EDM FLA LAK MIN MTL NSH NJD NYI NYR OTT PHI PIT SJS STL TBL	11	3	3	6	6
CGY	6 16	0	3	3	2
CAR	16	0	5	5	10
CHI	11 9 0	0	4	4 3 0	8
COL	9	1	2	3	2 0
CBJ	0	0	0	0	
DAL	10	0	3	3 4	8
DET	14	1	3	4	6
EDM	8	3	0	3	2
FLA	11	1	1	2 6	2
LAK	12	1 2	5	6	10
MIN	10		1	3	14
MTL	10	1	4	5	4
NSH	10	0	0	0	4
NJD	16	0	5	5 10	19
NYI	14	2	8	10	12
NYR	17	2	5	7	12
OTT	17 10	2	1	3	23
PHI	16	2	2	4	12
PIT	14	0	3	3	8
SJS	14 12	2	2	3 4 3	6
STL	10	0	3	3	8
TBL	10	2	3	5	4
TOR	12	1	2	3	4
VAN	7	0	3	3	2
VGK	0	0	0	0	0
WSH	16	2	1	3	4
VAN VGK WSH WPG	8	0	3	3	0
TOT	326	28	81	109	204

GETTING STARTED

Savard started playing hockey at the age of five and grew up idolizing Hall of Fame netminder Patrick Roy.

DAVID SAVARD

DAY-vid suh-VAHRD



2016-17 SEASON

PTS PIM PP TOI +/-SH GW SHOTS SPCT. HITS GVA TKA BKSHOTS 17 33 44 0 n 0 135 4.4 21:50 127 44 22 126

- Set a franchise record and finished third-T in the NHL in plus/minus, one behind the league leaders (Minnesota's Ryan Suter and Jason Zucker)
- Finished second on the club in time on ice and blocked shots
- Had 4-5-9 and was +13 in 14 games from Feb. 25-Mar. 22
- Posted his 100th career point (goal), added two assists for his first three-point game and tied a club record with +5 plus/ minus rating on Feb. 25 vs. NY Islanders
- Skated in his 300th career NHL game on Feb. 15 vs. Toronto
- Missed eight of nine games with an injury from Jan. 21-Feb. 9
- Games lost to injury: 8... Multi-point (goal) games: 1 (0)... Most Points: 3 Feb. 25 vs. NY Islanders... Most Goals: 1 (6x) Mar. 22 vs. Toronto, most recent... Most Assists: 2 Feb. 25 vs. NY Islanders... Most PIM: 6 Feb. 11 vs. Detroit... Most Shots: 7 (2x) Apr. 2 vs. Washington, most recent... TOI: 26:34 Mar. 13 at Philadelphia

CAREER HIGHLIGHTS

- Posted career highs in TOI/game (23:10) and shots (122) and finished second on the team in TOI/game, third in blocked shots (111) and second-T among club defensemen in goals, assists and points with 4-21-25 in 65 games in 2015-16
- Skated in his 200th careeer NHL game on Nov. 3, 2015 at San Jose
- Registered career highs in goals, assists, points and penalty minutes, while leading Columbus defensemen in goals and ranking second in points with 11-25-36 and 71 penalty minutes in 82 games in 2014-15
- His 11 goals in 2014-15 are tied for the third-most in club history, behind Bryan Berard (12 in 2005-06) and Seth Jones (12 in 2016-17)
- Led Columbus in hits (195), finished second in TOI/game (22:56) and third in blocked shots (105) and was one of two players (Ryan Johansen) to play in all 82 games in 2014-15
- Finished fourth on Columbus in blocked shots (81) and second-T in goals (5) by a defenseman in first full NHL season in 2013-14
- Dished out four assists in six games in 2014 NHL Stanley Cup Playoffs which was second-T on the Jackets and first-T among CBJ defensemen (Jack Johnson)
- Skated in his 100th career NHL game on Apr. 4, 2014 vs. Chicago
- Scored the first overtime/game-winning goal of his NHL career on Dec. 12, 2013 at NY Rangers
- Led all Springfield (AHL) defensemen in postseason scoring (2-3-5) in the 2013 Calder Cup Playoffs
- Finished second among Falcons defensemen in regular season scoring in 2012-13 with 5-26-31 in 60 games
- Recorded an eight-game point streak with the Falcons from Nov. 11-30, 2013 (2-8-10)
- Scored the first goal of his NHL career and added an assist for his first multi-point game on Feb. 7, 2012 vs. Minnesota (Niklas Backstrom)
- Made his NHL debut on Oct. 7, 2011 vs. Nashville and tallied the first point of his NHL career with an assist (Vinny Prospal goal) on Oct. 15, 2011 at Dallas

AMATEUR CAREER

- Played three seasons with Baie-Comeau and Moncton (QMJHL) from 2007-10
- Won the QMJHL's Emile-Bouchard Trophy for Best Defenseman and Kevin Lowe Trophy for Best Defenseman and named to the QMJHL First All-Star Team in 2009-10
- Became the first defenseman to lead the QMJHL in assists (64) in 2009-10
- Led league defensemen in assists (64) and points (77) and ranked third-T in game-winning goals (4) in 2009-10
- Helped Moncton win the QMJHL championship and advance to the Memorial Cup in 2009-10
- Led Moncton in plus/minus rating (+29) and was second among Wildcats defensemen in points (44) in 2008-09

INTERNATIONAL CAREER

Helped Canada capture gold at the 2015 IIHF World Championships

PERSONAL

- Nickname is "Savy" ... Twitter handle is @dsavy58
- · Favorite activity away from the rink is to play with his kids and golf
- · Would attend Wimbledon if he could attend any sporting event in the world
- . Would like to have teammate Boone Jenner play him in a movie about his life
- Favorite NHL team to play is the Montreal Canadiens and favorite NHL city is New York

CAREER TRANSACTIONS

- Signed a five-year contract extension with the Blue Jackets on September 8, 2015
- Signed a two-year contract extension with Columbus on July 5, 2014
- Signed a one-year, two-way (NHL/AHL) contract extension with Columbus on July 15, 2013
- Signed a three-year, entry level contract with the Blue Jackets on June 2, 2010
- Columbus' fourth round pick, 94th overall, in the 2009 NHL Draft

GP:	82, 2014-15
Goals:	11, 2014-15
Assists:	25, 2014-15
Points:	36, 2014-15
+/-:	33, 2016-17
PIM:	71, 2014-15
PPG:	3, 2014-15
SHG:	0
GWG:	3, 2014-15
Shots:	135, 2016-17
Shot %:	9.8, 2014-15
TOI:	23:10, 2015-16
Hits:	195, 2014-15
Blocked Shots:	126, 2016-17
Multi-point Games:	4, 2014-15
Multi-goal Games:	1, 2015-16
Multi-assist Games:	3. 2014-15

PENALTY SHOTS - 0

DATE OPPONENT GOALIE (RESULT)

HAT TRICKS - 0

DATE OPPONENT GOALIE (RESULT)

SHOOTOUTS

	G	5	5%	GDG
2016-17	0	0	0.0	0
CAREER	0	0	0.0	0

GAME HIGHS

Goals: 2. 3/4/16 vs. EDM Assists: 2 (6x), 2/25/17 vs. NYI Points: 3, 2/25/17 vs. NYI PIM: 15, 11/19/15 at OTT +/-: 5, 2/25/17 vs. NYI Shots: 7 (2x), 4/2/17 vs. WSH TOI: 30:48, 11/20/16 vs. NSH 10, 1/9/15 at TOR Hits: 5 (3x), 2/26/17 at NYR **Blocked Shots:** Goal Streak: 2, 3/10-3/11/17 (2-0-2) 4, 3/28-4/4/15 (0-4-4) Assist Streak: Point Streak: 4, 3/28-4/4/15 (0-4-4) GP Streak: 143, 2/1/14-12/15/15

CAREER STATS

 Multi-goal Games:
 1x, 3/4/16 vs. EDM (2-0-2

 Multi-assist Games:
 6x, 2/25/17 vs. NYI (1-2-3)

 Multi-point Games:
 12x, 2/25/17 vs. NYI (1-2-3)

 Three-point Games:
 1x, 2/25/17 vs. NYI (1-2-3)

 Four points-plus Games:
 0


 Overtime Goals:
 0



 Game:
 10/7/11 vs. NSH

 Goal:
 2/7/12 vs. MIN

 Assist:
 10/15/11 at DAL



CARE	ER RECOR	D					REC	GUL /	AR S	EAS	DN					PI	.AY	OFF	'S
YEAR	TEAM	LEAGUE	GP	TOI	G	Α	PTS	+/-	PIM	PP	SH	GW	S	S%	GP	G	Α	PTS	PIM
2007-08	Baie-Comeau	QMJHL	35	n/a	1	6	7	-2	22	1	0	0	n/a	n/a					
	Moncton	QMJHL	32	n/a	0	5	5	-19	18	0	0	0	n/a	n/a					
2008-09	Moncton	QMJHL	68	n/a	9	35	44	29	33	6	0	2	n/a	n/a	10	5	5	10	10
2009-10	Moncton	QMJHL	64	n/a	13	64	77	32	36	7	0	4	n/a	n/a	21	1	14	15	8
2010-11	Springfield	AHL	72	n/a	11	32	43	-6	18	2	0	1	95	11.6					
2011-12	Columbus	NHL	31	16:34	2	8	10	0	16	1	0	0	34	5.9					
	Springfield	AHL	44	n/a	4	18	22	6	72	2	0	1	59	6.8					
2012-13	Columbus	NHL	4	13:12	0	0	0	-3	0	0	0	0	1	0.0					
	Springfield	AHL	60	n/a	5	26	31	12	40	2	1	0	104	4.8	8	2	3	5	8
2013-14	Columbus	NHL	70	17:49	5	10	15	2	28	1	0	1	63	7.9	6	0	4	4	4
2014-15	Columbus	NHL	82	22:56	11	25	36	0	71	3	0	3	112	9.8					
2015-16	Columbus	NHL	65	23:10	4	21	25	-7	45	1	0	0	122	3.3					
2016-17	Columbus	NHL	74	21:50	6	17	23	33	44	0	0	0	135	4.4	5	0	1	1	4
CBJ/NHL T	otals		326	20:54	28	81	109	25	204	6	0	4	467	6.0	11	0	5	5	8
AHL Totals			176		20	76	96	12	130	6	1	2	258	7.8	8	2	3	5	8
QMJHL Tota	als		199		23	110	133	40	109	14	0	6			31	6	19	25	18



POSITION **LEFT WING** SHOOTS RIGHT HEIGHT 5-9 WEIGHT 170 008 09/29/90 **BIRTHPLACE** LAKEVILLE, MINNESOTA

	V 2.	THE	NI	1L	
TEAM	GP	G	Α	PTS	PIM
ANA ARI		0	1	1	0
ARI	4	1	0	1	0
BOS	2	1	0	1	0
BUF	3	0	0	0	2
BUF CGY CAR CHI COL CBJ DAL DET	8	2	1	3	0 0 2 2 0 0 0 0 0 0 0 0 0 0 0 0 0
CAR	5	2	0	2	0
CHI	12	0	3 1	3	0
COL	10	2 0	1	3	0
CBJ	4		0	0	0
DAL	9	0	3	3	0
DET	5	0	0	0	0
EDM	7	3	2 0	5	2
FLA	2	0		0	0
EDM FLA LAK MIN MTL	7	1 0	2	3	0
MIN	5		0	0	0
MTL	4	2	1	3	0
NSH	10	0	5	5	0
NJD	2	0	0	0	0
NYI	3	1	0	1	0
NYR	4	0	0	0	0
OTT	2	0	0	0	0
PHI	3	0	0	0	0
PIT	2	0	0	0	2 0 0 0
SJS	6	0	0	0	0
STL	6	0	1	1	0
TBL	3	0	0	0	0
TOR	1	0	0	0	0
NSH NJD NYI NYR OTT PHI PIT SJS STL TBL TOR VAN VGK WSH WPG	4 4 2 3 8 5 10 4 9 5 7 2 7 5 4 10 2 3 4 2 3 2 6 6 3 1 2 0 3 6 6 3 1 2 0 3 6 3 6 3 6 3 6 3 6 3 6 3 6 3 6 3 6 3	1	2	3	0 0
VGK	0	0	0	0	0
WSH	3	0 1 0	0	0 1 1 40	0
WPG	6	0	<u>1</u>	1	2 10
TOT:	144	17	23	40	10

VC THE NHI

GETTING STARTED

Schroeder began playing hockey at the age of six and grew up idolizing Hall of Fame center Joe Sakic.

JORDAN SCHROEDER

JOHR-dahn SHRAY-duhr



PIM SHOTS SPCT. TOI HITS GVA SH GW TKA BKSHOTS n 37 16.2 9:46 29

- · Registered NHL career highs in games played, goals, assists, points and shooting percentage
- Recorded his first career multi-point games on Dec. 27 at Nashville (0-2-2) and Feb. 27 vs. Los Angeles (1-1-2)
- Added 6-12-18 and 12 penalty minutes in 25 games with Iowa in the American Hockey League
- Games lost to injury: 0... Multi-point (goal) games: 2 (0)... Most Points: 2 (2x) Feb. 27 vs. Los Angeles, most recent... Most Goals: 1 (6x) - Apr. 4 vs. Carolina, most recent... Most Assists: 2 - Dec. 27 at Nashville... Most PIM: 0... Most Shots: 3 (3x) - Dec. 29 vs. NY Islanders, most recent... TOI: 14:16 - Jan. 12 vs. Montreal

CAREER HIGHLIGHTS

- Recorded 2-2-4 and two penalty minutes in 26 games with Minnesota in 2015-16
- Skated in his 100th career NHL game on Mar. 19, 2015 vs. Carolina
- Ranked third-T on Iowa (AHL) in assists and fourth in points with 14-20-34 in 40 games in 2015-16
- Made his NHL Stanley Cup Playoffs debut in Game 2 of Western Conference Quarterfinal on Apr. 18, 2015 at St. Louis
- Notched 3-5-8 and was a career-high +9 in 25 games with Minnesota in 2014-15 Recorded 3-4-7 and was +9 in 12-games from Feb. 3-26, 2015
- Tallied his first career mulit-assist game with two assists on Feb. 16, 2015 at Vancouver
- Missed 41 games during the 2013-14 season with a lower body injury suffered on Oct. 19, 2013 at Pittsburgh
- Made his NHL debut in 2012-13, recording 3-6-9 in 31 games with Vancouver
- Recorded his first two NHL goals, including the game-winner, on Feb. 9, 2013 vs. Calgary (Leland Irving)
- Made his NHL debut on Jan. 23, 2013 vs. Calgary and collected his first career NHL point with an assist a game later on
- Finished second-T on Chicago (AHL) in goals and third in points with 21-23-44 in 76 contests in 2011-12
- Played in his first full professional season with Manitoba (AHL) in 2010-11 and ranked third on team in rookie scoring with 10-18-28 in 61 games
- Recorded two goals in his first AHL game with Manitoba on Mar. 21, 2010 vs. Grand Rapids

AMATEUR CAREER

- Played two seasons at the University of Minnesota, registering 21-51-73 in 72 games from 2008-10
- Tallied 9-19-28 in 37 games during his sophomore campaign in 2009-10
- Named the 2009 WCHA Rookie of the Year and to the WCHA Second All-Star Team after leading the NCAA in rookie scoring 13-32-45 in 35 games
- Played two seasons with the U.S. National Team Development Program (2006-08)

INTERNATIONAL CAREER

- Skated in nine games and recorded an assist for the United States at the 2016 IIHF World Championships
- Helped the USA capture a gold medal at the 2010 IIHF World Junior Championships with 3-5-8 in seven contests
- Led the United States in scoring with 3-8-11 in six games at the 2009 IIHF World Junior Championships
- Ranked second on the US in points with 1-7-8 in six games at the 2008 IIHF World Junior Championships
- Tallied 3-2-5 in seven games at the 2008 IIHF U18 World Championship as United States claimed bronze medal
- Helped the US earn a silver at the 2007 IIHF U18 World Championships, finishing third on the team in scoring with 4-7-11 in seven contests

PERSONAL

- Nickname is "Schrades" ... Twitter handle is @J_Schroeder90
- His most memorable hockey moment was winning a gold medal with the USA at the 2010 IIHF World Junior Championships
- His first job was mowing his neighbor's lawn
- If he wasn't a hockey player, he would be either an agent or a financial advisor
- · Favorite TV shows are Entourage and Game of Thrones and favorite movie is The Wolf of Wall Street

CAREER TRANSACTIONS

- Signed a two-year contract with Columbus (two-way in 2017-18, one-way in 2018-19) on June 27, 2017
- Acquired from Minnesota in exchange for Dante Salituro on June 23, 2017
- Signed a one-year, two-way NHL/AHL contract with the Wild on July 25, 2016
- Signed by Minnesota to a two-year, two-way NHL/AHL contract on July 14, 2014
- Signed a one-year contract with Vancouver on July 24, 2013
- Signed a three-year, entry level contract with the Canucks on Mar. 17, 2010
- Vancouver's first round pick, 22nd overall, in the 2009 NHL Draft

GP: 37, 2016-17 Goals: 6, 2016-17 Assists: 7, 2016-17 Points: 13, 2016-17 +/-: 9, 2014-15 4, 2012-13 PIM: PPG: 1, 2012-13 SHG: GWG: 2, 2012-13 Shots: 48, 2014-15 16.2, 2016-17 Shot %: TOI: 9:43, 2016-17 Hits: 29, 2016-17 **Blocked Shots:** 15. 2016-17 2, 2016-17 Multi-point Games: Multi-goal Games: 1 (2x), 2013-14 **Multi-assist Games:** 1 (2x), 2016-17

PENALTY SHOTS - 0

DATE OPPONENT GOALIE (RESULT)

HAT TRICKS - 0

DATE OPPONENT GOALIE (RESULT)

SHOOTOUTS

G S S% GDG 2016-17 0 0 0.0 0 CAREER 1 4 25.0 1

GAME HIGHS

Goals: 2 (2x), 1/27/14 vs. EDM Assists: 2 (2x), 12/27/16 at NSH Points: 2 (5x), 2/27/17 vs. LAK PIM: 2 (5x), 4/3/16 at WPG +/-: 2 (5x), 2/27/17 vs. LAK Shots: 7. 1/8/15 vs. CHI TOI: 19:42, 1/29/14 vs. CHI 3 (8x), 3/26/17 at DET Hits: 4, 2/4/14 at BOS **Blocked Shots:** Goal Streak: 2, 4/2-4/4/17 (2-0-2) 2 (3x), 1/14-1/15/17 (0-2-2) Assist Streak: Point Streak: 4, 3/19-3/24/13 (1-3-4) **GP Streak:** 22, 1/23-3/10/13

CAREER STATS

Multi-goal Games: 2x, 1/27/14 vs. EDM (2-0-2)
Multi-assist Games: 2x, 12/27/16 at NSH (0-2-2)
Multi-point Games: 2x, 2/27/17 vs. LAK (1-1-2)
Three-point Games: 0
Four points-plus Games: 0
Overtime Goals: 0

NHL FIRSTS

 Game:
 1/23/13 vs. CGY

 Goal:
 2/9/13 vs. CGY


 Assist:
 1/25/13 at ANA

NHL/CBJ FIRSTS

Game: Goal: Assist:



CAREI	ER RECORI	D					RE	GUL	AR S	EAS	DN					PL	.AY	OFF	15
YEAR	TEAM	LEAGUE	GP	TOI	G	Α	PTS	+/-	PIM	PP	SH	GW	S	S%	GP	G	Α	PTS	ΡI
2006-07	USNTDP	USDTP U18	17	n/a	6	13	19	n/a	4	n/a	n/a	n/a	n/a	n/a					
	USNTDP	USDTP U17	8	n/a	2	8	10	n/a	2	n/a	n/a	n/a	n/a	n/a					
	USNTDP	NAHL	31	n/a	12	11	23	n/a	10	2	1	3	n/a	n/a					
2007-08	USTDTP	USDTP U18	41	n/a	21	23	44	n/a	12	n/a	n/a	n/a	n/a	n/a					
	USTDTP	NAHL	14	n/a	1	8	9	n/a	4	0	0	0	n/a	n/a					
2008-09	Minnesota	WCHA	35	n/a	13	32	45	17	29	3	0	0	n/a	n/a					
2009-10	Minnesota	WCHA	37	n/a	9	19	28	-7	14	5	1	0	n/a	n/a					
	Manitoba	AHL	11	n/a	4	5	9	-1	0	3	0	2	17	23.5	6	3	3	6	
2010-11	Manitoba	AHL	61	n/a	10	18	28	-7	10	3	0	3	87	11.5	14	1	5	6	
2011-12	Chicago	AHL	76	n/a	21	23	44	8	18	5	1	6	183	11.5	5	1	1	2	
2012-13	Vancouver	NHL	31	13:42	3	6	9	0	4	1	0	2	28	10.7					
	Chicago	AHL	42	n/a	12	21	33	0	14	1	0	2	85	14.1					
2013-14	Vancouver	NHL	25	12:00	3	3	6	-7	2	0	0	0	25	12.0					
	Utica	AHL	2	n/a	0	1	1	0	2	0	0	0	6	0.0					
2014-15	Minnesota	NHL	25	10:51	3	5	8	9	2	0	0	0	48	6.3	3	0	0	0	
	lowa	AHL	35	n/a	10	18	28	-6	10	3	0	2	85	11.8					
2015-16	Minnesota	NHL	26	9:24	2	2	4	2	2	0	0	0	30	6.7	2	1	0	1	
	lowa	AHL	40	n/a	14	20	34	-3	12	5	0	3	102	13.7					
2016-17	Minnestoa	NHL	37	9:46	6	7	13	5	0	0	0	0	37	16.2					
	lowa	AHL	25	n/a	6	12	18	0	12	2	1	1	65	9.2					
NHL Caree	•		144	11:08	17	23	40	9	10	1	0	2	168	10.1	5	1	0	1	
AHL Career			292		77	118	195	-9	78	22	2	19	630	12.2	25	5	9	14	
NCAA Care			72		22	51	73	10	43	8	1	0							
JSDP Total	_		66		29	44	73		18										
NAHL Total	S		45		13	19	32	5	14	2	1	3							



POSITION
CENTER
SHOOTS
LEFT
HEIGHT
6-0
WEIGHT
205
DOB
02/25/93

BIRTHPLACE

CESKE BUDEJOVICE,

CZECH REPUBLIC

VS. THE NHL

TEAM	GP	G	Α	PTS	PIM
ANA	2	0	1	1	0
ARI	2	0	0	0	
BOS	2 2 2	0	1	1	0
BUF	1	0	0	0	0
CGY	2	0	0	0	4 2
CAR	4	1	0	1	2
CHI	1 2 4 2 2 0	0	0	0	0
COL	2	0	n	0	0 0 0
CBJ	0	0	0	0	0
DAL	2	0	0	0	0
DET	3	1	1	2	0
EDM	2	0	0	0	0
FLA	2	0	0	0	0
LAK	2	0	0	0	0
MIN	1	0	0	0	0
MTL	2	0	0	0	0
NSH	1	0	0	0	0
NJD	2	1	0	1	0
NYI	2	1	0	1	5
NYR	4	1	n	1	0
OTT	2	1	0	1	n
PHI	2	0	0	0	0
PIT	2 3 2 2 1 2 1 2 4 2 3 1 2 3	0	0	0	4 0 2 0
SJS	1	0	1	1	0
STL	2	0	2	2	2
TBL	3	0	0	0	0
TOR	2	0	0	0	2
ANA ARI BOS BUF CGY CAR CHI COL DET EDM FLA MIN MTL NSH NJD NYI NYR OTT PHI PIT SJS STL TOR VAN VGK WSH WPG	2 0 4 1	0	0	0	2 4 0 0
VGK	0	0	0	0	0
WSH	4	0	0 0	0 1	
WPG	1	1	0		2
TOT.	42	7	4	12	25

GETTING STARTED

Sedlak started playing hockey at the age of three and grew up idolizing Jaromir Jagr growing up.

LUKAS SEDLAK

L00-kuhsh SEHD-lak



2016-17 SEASON

PTS +/-PIM PP SHOTS SPCT. TOI HITS GVA SH GW TKA BKSHOTS 10 25 n 0 57 12.3 9:43 66 10 15 28

- · Led the club in faceoff percentage (52.4) and finished second among Jackets rookies in goals and points (tied)
- Won 60.7 pct. of his faceoffs over a seven-game stretch from Mar. 19-31 (34-of-56)
- Recorded a shorthanded penalty shot goal on his first career attempt on Mar. 19 at New Jersey (Cory Schneider)
- Notched his first career NHL goal and added an assist on Dec. 9 at Detroit (Petr Mrazek)
- · Registered his first career multi-point game with two assists on Oct. 12 vs. St. Louis
- Picked up assists in back-to-back games from Oct. 27-28, including his first NHL point on Oct. 27 at San Jose
- Recorded three shots on 8:45 of ice time in his NHL debut on Oct. 21 vs. Chicago
- Games lost to injury: 16... Multi-point (goal) games: 2 (0)... Most Points: 2 (2x) Dec. 9 at Detroit, most recent... Most Goals: 1 (7x) Mar. 19 at New Jersey, most recent... Most Assists: 2 Nov. 12 vs. St. Louis... Most PIM: 5 Jan. 24 at NY Islanders... Most Shots: 3 (3x) Mar. 19 at New Jersey, most recent... TOI: 13:48 Mar. 19 at New Jersey

CAREER HIGHLIGHTS

- Skated in 54 games with Lake Erie (AHL), tallying 14-4-18 and a +13 plus/minus rating in 2015-16
- · Set AHL career highs in goals and points and finished fourth-T on the club in plus/minus and fifth-T in goals
- Helped the Monsters capture the 2016 Calder Cup after registering 9-7-16 with 18 penalty minutes in 17 postseason contests, finishing second in the AHL in playoff goals and third-T in points
- Collected 6-10-16 with 30 penalty minutes in 51 games with Springfield (AHL) in 2014-15, leading the club in plus/minus rating (+10)
- Contributed 8-6-14 in 54 games during the regular season in 2013-14, as well as 0-1-1 in four playoff appearances with Springfield (AHL)
- Made his AHL debut with Springfield on Oct. 5, 2013 vs Manchester and scored first AHL goal on Oct. 12, 2013 against Worcester

AMATEUR CAREER

- Finished third-T on Chicoutimi (QMJHL) in playoff scoring with 1-4-5 in six games in 2013
- Tallied 15-19-34 in 48 games with Chicoutimi (QMJHL) in 2012-13
- Played his first season in North America in 2011-12, ranking second on Chicoutimi (QMJHL) in plus/minus rating and seventh in points with 17-28-45, +24 in 50 games
- Spent his first full season in the Czech U-20 League in 2010-11

INTERNATIONAL CAREER

- Captained the Czech Republic at the 2013 IIHF World Junior Championships, recording 1-2-3 in six games played
- Captained the Czech Republic at the 2011 World Under-18 Junior Championships, registering 3-1-4 and two penalty minutes in five games

PERSONAL

- Nickname is "Sedsy" ... Twitter handle is @sedli22
- · Favorite sports other than hockey are tennis and beach volleyball and favorite athlete is Roger Federer
- Most memorable hockey moment was his first NHL game on Oct. 21, 2016 vs. Chicago
- The person he would most like to have dinner with is Winston Churchill
- . A talent he'd most like to have is to be able to sing

CAREER TRANSACTIONS

- Signed a two-year contract extension with the Blue Jackets on Mar. 21, 2017
- Signed a one-year NHL/AHL contract extension with Columbus on May 25, 2016
- Signed a three-year, entry level contract with the Blue Jackets on Apr. 10, 2013
- Columbus' sixth round pick, 158th overall, at the 2011 Draft

GP:	62, 2016-17
Goals:	7, 2016-17
Assists:	6, 2016-17
Points:	13, 2016-17
+/-:	10, 2016-17
PIM:	25, 2016-17
PPG:	0
SHG:	1, 2016-17
GWG:	0
Shots:	57, 2016-17
Shot %:	12.3, 2016-17
TOI:	9:43, 2016-17
Hits:	66, 2016-17
Blocked Shots:	28, 2016-17
Multi-point Games:	2, 2016-17
Multi-goal Games:	0
Multi-assist Games:	1, 2016-17

PENALTY SHOTS - 1

DATE OPPONENT GOALIE (RESULT)
3/19/17 at NJD Schneider (Goal)

HAT TRICKS - 0

DATE OPPONENT GOALIE (RESULT)

SHOOTOUTS

	G	S	5%	GDG
2016-17	0	0	0.0	0
CAREER	0	0	0.0	0

GAME HIGHS

Goals: 1 (7x), 3/19/17 at NJD Assists: 2, 11/12/16 vs. STL 2 (2x), 12/9/16 at DET Points: PIM: 5, 1/24/17 at NYI +/-: 2 (6x), 3/19/17 at NJD Shots: 3 (3x), 3/19/17 at NJD TOI: 13:48, 3/19/17 at NJD 6, 2/15/17 vs. TOR Hits: 2 (6x), 2/15/17 vs. TOR **Blocked Shots:** Goal Streak: 2, 12/9-12/10/16 (2-1-3) 2, 10/27-10/28/16 (0-2-2) Assist Streak: Point Streak: 2 (3x), 12/27-12/29/16 (1-1-2) GP Streak: 55, 10/21/16-2/17/17

CAREER STATS

Multi-goal Games:	0
Multi-assist Games:	1x, 11/12/16 vs. STL (0-2-2)
Multi-point Games:	2x, 12/9/16 at DET (1-1-2)
Three-point Games:	0
Four points-plus Gam	nes: 0
Overtime Goals:	0




NHL/CBJ FIRSTS

 Game:
 10/21/16 vs. CHI

 Goal:
 12/9/16 at DET

 Assist:
 10/27/16 at SJS

CARE	ER RECOR	RD					RE	GUL	AR S	EAS	ON					PL	.AY	OFF	15
YEAR	TEAM	LEAGUE	GP	TOI	G	Α	PTS	+/-	PIM	PP	SH	GW	S	S%	GP	G	Α	PTS	PI
2009-10	Ceske	Czech Jr.	11	n/a	4	8	12	n/a	4	n/a	n/a	n/a	n/a	n/a					
2010-11	Ceske	Czech Jr.	47	n/a	14	13	27	n/a	65	n/a	n/a	n/a	n/a	n/a					
2011-12	Chicoutimi	QMJHL	50	n/a	17	28	45	24	57	4	1	2	n/a	n/a	18	5	3	8	1
2012-13	Chicoutimi	QMJHL	48	n/a	15	19	34	1	64	5	3	1	n/a	n/a	6	1	4	5	
2013-14	Springfield	AHL	54	n/a	8	6	14	-1	26	0	0	1	61	13.1	4	0	1	1	
2014-15	Springfield	AHL	51	n/a	6	10	16	10	30	0	1	1	70	8.6					
2015-16	Lake Erie	AHL	54	n/a	14	4	18	13	27	0	1	0	91	15.3	17	9	7	16	1
2016-17	Columbus	NHL	62	9:43	7	6	13	10	25	0	1	0	57	12.3	2	0	0	0	
CBJ/NHL T	otals		62	9:43	7	6	13	10	25	0	1	0	57	12.3	2	0	0	0	
AHL Totals			159		28	20	48	22	83	0	2	2	222	12.6	21	9	8	17	1
QMJHL Tot	als		98		32	47	79	25	121	9	4	3			24	6	7	13	2
Czech Jr. T	otals		58		18	21	39		69										



POSITION
CENTER
SHOOTS
LEFT
HEIGHT
6-2
WEIGHT
196
DDB
09/22/94
BIRTHPLACE
STOCKHOLM, SWEDEN

	A 2.	INE	N	1L	
TEAM	GP	G	Α	PTS	<u>PIM</u>
TEAM ANA ARI BOS	5	<u>G</u> 0	A 3 5 4 1 3 0 0	4	0
ARI	5	2 2 0 0 1 1	3	5	2
BOS	9	2	5	7	0
BUF	8	0	4	4	2
CGY	5	0	1	1	5
CAR	12	1	3	4	8
CHI	4	1	3	4	2
COL	6	0	0	0	2
CBJ	0	0	0	0	0
DAL	6	0	3	3	2
DET	8	1	2	3	0
EDM	6	0	7	7	2
FLA	7	1	3	4	2
LAK	5	0	1	1	0
MIN	6	1	2	3	2
MTL	9	0	7	7	0
NSH	4	1	2	3	2
NJD	11	0	4	4	0
NYI	13	1	4	5	0
NYR	12	3	3	6	2
OTT	7	0	5	5	2
PHI	12	1	7	8	0
PIT	10	2	4	6	4
SJS	4	0	1	1	4
STL	4	1	0	1	0
TBL	8	2	2	4	0
TOR	7	1	3	4	2
VAN	6	1	2	3	0
VGK	0	0	0	0	0
BUF CGY CAR CHI COL CBJ DAL DET EDM FLA LAK MIN MTL NSH NJD NYI NYR OTT PHI PIT SJS STL TOR VAN VGK WSH WPG TOT	9 6P 5 5 9 8 5 12 4 6 0 6 8 6 7 5 6 9 4 11 13 12 7 12 10 4 4 8 7 6 0 12 6 217	1 0 1 0 1 0 1 3 0 1 2 0 1 1 0 1 2 1 1 0 1 2 1 1 2 1 1 2 1 1 1 1	3 2 7 3 1 2 7 2 4 4 3 5 7 4 1 0 2 3 2 0 5 4	4 5 7 4 1 4 4 0 0 3 3 7 4 1 3 7 3 4 5 6 5 8 6 1 1 4 4 3 0 6 6 11 8 11 8 11 8 11 8 11 8 11 8 11	0 2 0 2 5 8 2 2 0 2 2 0 2 0 0 0 2 2 0 4 4 0 0 0 0 0
WPG	6	2	4	6	0
TOTAL	217	25	97.	110	7.5

VS THE NHI

GETTING STARTED

Wennberg began playing hockey at the age of four and grew up idolizing Hall of Fame center Peter Forsberg.

ALEXANDER WENNBERG

al-ehx-AN-duhr WEHN-buhrg



2016-17 SEASON

PTS PIM PP SHOTS SPCT. TOI HITS GVA TKA BKSHOTS SH GW 21 2 n 5 109 11.9 18:22 58 31

- Led Columbus in assists and multi-point games (14, tied) and finished second in points, setting career highs in goals, assists and points, plus/minus and games played
- His 46 assists were the 15th-T most in the NHL and fourth-most in a single season in Blue Jackets history
- Skated in his 200th career NHL game on Mar. 4 at Ottawa
- Tallied his 100th career NHL point with an assist on Jan. 24 at NY Islanders
- Set a career high with a six-game point streak (2-6-8) from Dec. 22-Jan. 3, including his first career multi-goal game (2-0-2) on Dec. 29 at Winnipeg
- Had 4-15-19 in the first 19 games of the season, including two three-game point streaks
- · Collected a career-high four assists on Nov. 4 vs. Montreal, which was one short of tying the franchise single-game mark
- Games lost to injury: 1... Multi-point (goal) games: 14 (2)... Most Points: 4 Nov. 4 vs. Montreal... Most Goals: 2 (2x) Feb. 26 at NY Rangers, most recent... Most Assists: 4 Nov. 4 vs. Montreal... Most PIM: 5 Dec. 16 at Calgary... Most Shots: 5 (2x) Feb. 3 at Pittsburgh, most recent... TOI: 23:53 Feb. 28 at Montreal

CAREER HIGHLIGHTS

- Set then-career highs with 8-32-40 in 69 games, as well as TOI/game (15:51) and shots (97), to lead the Blue Jackets in assists, rank fourth in multi-point contests (9) and sixth in points in 2015-16
- His two penalty minutes were the fewest in the NHL among players playing at least 45 games
- Registered 7-32-39 over his final 54 games (.722 points per game)
- Scored on first career penalty shot attempt on Feb. 16, 2016 vs. Boston (Tuukka Rask)
- Played in his 100th career NHL game on Jan. 12, 2016 at NY Islanders
- Led Blue Jackets rookies in assists and games played and ranked second in goals and points with 4-16-20 in 68 games in 2014-15
- Scored his first NHL goal on Dec. 22, 2014 vs. Nashville (Pekka Rinne)
- . Recorded his first NHL point (assist) in his NHL debut on Oct. 9, 2014 at Buffalo
- Completed rookie campaign in the Swedish Hockey League with Frolunda HC, finishing second on the club with 16 goals in 2013-14
- Was a finalist for the SHL's Rookie of the Year Award in 2013-14
- Made the jump to Sweden's Hockey Allsvenskan, recording 14-18-21 in 46 games in 2012-13

INTERNATIONAL CAREER

- Recorded 1-7-8 in eight contests with Sweden at the 2016 IIHF World Championships
- Won a silver medal with Team Sweden at 2013 IIHF World Junior Championships, tallying 2-1-3 in six appearances
- Won a silver medal with Team Sweden at 2012 IIHF World U18 Championships, recording 3-6-9 in six games

PERSONAL

- Nickname is "Wenny" ... Twitter handle is @alex_wennberg
- Most memorable hockey moment was playing in his first NHL game on Oct. 9, 2014 at Buffalo
- . Would like Zac Efron to play him in a movie about his life
- His first job was driving a golf cart at a golf course
- One thing on his Bucket List is to win the Stanley Cup

CAREER TRANSACTIONS

- · Signed a six-year contract with the Jackets on Sept. 1, 2017
- . Signed a three-year entry level contract with the Blue Jackets on May 16, 2014
- . Columbus' first round pick, 14th overall, in the 2013 NHL Draft

GP:	80, 2016-17
Goals:	13, 2016-17
Assists:	46, 2016-17
Points:	59, 2016-17
+/-:	9, 2016-17
PIM:	22, 2014-15
PPG:	2, 2016-17
SHG:	0
GWG:	5, 2016-17
Shots:	109, 2016-17
Shot %:	11.9, 2016-17
TOI:	18:22, 2016-17
Hits:	58 (2x), 2016-17
Blocked Shots:	56, 2016-17
Multi-point Games:	14, 2016-17
Multi-goal Games:	2, 2016-17
Multi-assist Games:	9 (2x), 2016-17

PENALTY SHOTS - 1

DATE OPPONENT GOALIE (RESULT)
2/16/16 vs. Boston Rask (Goal)

HAT TRICKS - 0

DATE OPPONENT GOALIE (RESULT)

SHOOTOUTS

G S S% GDG 2015-16 0 3 0 0 CAREER 6 16 37.5 3

GAME HIGHS

Goals: 2 (2x), 2/26/17 at NYR Assists: 4, 11/4/16 vs. MTL Points: 4, 11/4/16 vs. MTL PIM: 5, 12/16/16 at CGY +/-: 3 (5x), 2/25/17 vs. NYI 6, 10/14/14 vs. DAL Shots: TOI: 23:53, 2/28/17 at MTL Hits: 6, 11/22/14 at PHI 4, 10/21/16 vs. CHI Blocked Shots: Goal Streak: 2, 1/31-2/3/17 (2-2-4) 3 (5x), 12/13-12/18/16 (0-4-4) Assist Streak: Point Streak: 6, 12/22/16-1/3/17 (2-6-8) GP Streak: 80, 3/22/16-3/18/17

CAREER STATS

Multi-goal Games: 2x, 2/26/17 at NYR (2-0-2)
Multi-assist Games: 20x, 2/25/17 vs. NYI (0-2-2)
Multi-point Games: 26x, 2/26/17 at NYI (2-0-2)
Three-point Games: 5x, 1/31/17 at NYR (1-2-3)
Four points-plus Games: 1x, 11/4/16 vs. MTL (0-4-4)
Overtime Goals: 0



 Game:
 10/9/14 at BUF

 Goal:
 12/22/14 vs. NSH

 Assist:
 10/9/14 at BUF



CARE	ER RECORI)					RE	GUL	AR S	EAS	ON					PL	.AY	OFF	'S
YEAR	TEAM	LEAGUE	GP	TOI	G	Α	PTS	+/-	PIM	PP	SH	GW	S	S%	GP	G	Α	PTS	PIN
2011-12	Djurgarden J20	SWE-Jr.	42	n/a	1	18	19	7	6	n/a	n/a	n/a	n/a	n/a	3	0	1	1	
	Djurgarden	Allsvenskan	1	n/a	0	0	0	0	0	0	0	0	0	0.0					
2012-13	Djurgardens	Allsvenskan	46	n/a	14	18	32	10	14	2	0	4	74	18.9	3	0	3	3	
	Djurgarden J20	SWE-Jr.	2	n/a	1	1	2	2	0	n/a	n/a	n/a	n/a	n/a	1	0	1	1	
2013-14	Frolunda	SHL	50	n/a	16	5	21	-5	8	9	0	3	76	21.1	7	1	0	1	
2014-15	Columbus	NHL	68	15:37	4	16	20	-19	22	1	0	0	85	4.7					
	Springfield	AHL	6	n/a	0	3	3	4	12	0	0	0	7	0.0					
2015-16	Columbus	NHL	69	15:51	8	32	40	-1	2	1	0	1	97	8.2					
2016-17	Columbus	NHL	80	18:22	13	46	59	9	21	2	0	5	109	11.9	5	0	1	1	
CBJ/NHL T	otals		217	16:42	25	94	119	-11	45	4	0	6	291	8.6	5	0	1	1	
AHL Totals			6		0	3	3	4	12	0	0	0	7	0.0					
SHL Totals			50		16	5	21	-5	8	9	0	3	76	21.1	7	1	0	1	
Allsvenska	n Totals		47		14	18	32	10	14	2	0	4	74	18.9	3	0	3	3	
SWE-Jr. To	tals		44		2	19	21	9	6						4	0	2	2	



DEFENSE
SHOOTS
RIGHT
HEIGHT
6-2
WEIGHT
209
DOB
07/19/97
BIRTHPLACE
GROSSE POINTE, MICHIGAN

	VS.	THE	N	łL 🖠	
<u>TEAM</u>	GP	G	Α	PTS 2	PIM
ANA	2	1	1	2	0
ARI	2	1	1 0	1	0
BOS	3	0	2	2	0
BUF	3	0	2 2 2 0 1	1 2 2 2 0 2 1	0
CGY	2	0	2	2	0
CAR	4	0	0	0	2
CHI	2	1	1	2	0
COL	2	0	1 0	1	0
CBJ	0	0	0	0	0
DAL	2	0	3	3	0
DET	3	0	3 0 2 0	3 0 2	2
EDM	2	0	2	2	0
FLA	3	1	0	1	0
LAK	2	0	0	0	0
MIN	2 2 3 3 2 4 2 2 0 2 3 2 2 3 2 2 4 4 5 3 3 3 2 2 2 0 5	1 0 0 0 1 0 0 0 0	0	0	0
MTL	3	0	2 3 0	2 5 0 2 3 3 2	0
NSH	2	2	3	5	0
ИJD	4	0	0	0	0
NYI	4	0	2 3 2 1 0	2	0
NYR	5	0	3	3	2
OTT	3	1	2	3	0
PHI	3	1	1	2	0
PIT	3	0	0	0	0
SJS	2	1	0	1 1	2
STL	2	1	0		2
TBL	3	0	2	2 3	0
TOR	2	0	3	3	0
VAN	2	0	1	1	2
VGK	0	0	0	0 2	0
WSH	5	1	1	2	0
ANA ARI BOS BUF CGY CAR CHI COL CBJ DAL DET EDM FLA LAK MIN MTL NSH NJD NYI NYR OTT PHI PIT SJS STL TBL TOR VAN VGK WSH WPG TOT	1 78	2 0 0 1 1 0 1 0 0 0 1 0	2 3 1 0 1 2 36	2 47	00 00 00 00 00 00 00 00 00 00 00 00 00
TOT	78	11	36	47	14

GETTING STARTED

Werenski began playing hockey at the age of three and idolized Hall of Fame defenseman Nicklas Lidstrom growing up.

ZACH WERENSKI

ZAK wuh-REHN-skee



2016-17 SEASON

PTS +/-PIM SPCT. TOI HITS GVA SH GW SHOTS TKA BKSHOTS 11 36 17 14 n 1 188 5.9 20:54 41 ۷0 90

- Led Jackets defensemen in assists and points and ranked seventh among NHL rookies and 13th among NHL defensemen
 in scoring
- Finished third in Calder Trophy voting and earned All-Rookie Team honors after leading league rookies in plus/minus and power play assists (17) and finishing second-T in power play points (21) and third in assists
- Recorded the second-most points by a defenseman (James Wisniewski, 51; 2013-14) and third-most goals (12 Bryan Berard, 2005-06; Seth Jones, 2016-17) in a season in franchise history
- Tallied the sixth-most points by a teenage defenseman in his rookie season in NHL history
- Notched 3-13-16 in 17 games with five multi-point outings from Feb. 15-Mar. 22
- Set the Blue Jackets rookie record with his 40th point of the season on Mar. 10 vs. Buffalo (Rick Nash-39, 2002-03)
- Posted his first career three-point game (1-2-3) on Feb. 19 vs. Nashville
- Named NHL Rookie of the Month for November after recording 3-7-10 in 14 games
- · Had a four-game point streak to begin his NHL career (Oct. 13-22; 2-3-5) and 2-8-10 in his first nine contests
- Collected an assist in NHL debut on Oct. 13 vs. Boston and became the 12th-youngest player to make NHL debut in Jackets uniform
- Games lost to injury: 4... Multi-point (goal) games: 12 (0)... Most Points: 3 Feb. 19 vs. Nashville... Most Goals: 1 (11x) Mar. 16 vs. Florida, most recent... Most Assists: 2 (9x) Mar. 18 at NY Islanders... Most PIM: 2 (7x) Feb. 13 vs. NY Rangers, most recent... Most Shots: 7 Nov. 25 at Tampa Bay... TOI: 25:52 Feb. 7 at Detroit

CAREER HIGHLIGHTS

- Made his pro debut with Lake Erie (AHL), recording 1-0-1 in seven regular season games and added 5-9-14 in 17 postseason contests to help the Monsters capture the 2016 Calder Cup
- Finished second among AHL defensemen in goals (tied) and points and recorded the most assists and points by an 18year old in a single playoff in AHL history

AMATEUR CAREER

- Registered 11-24-35 in 36 games in sophomore campaign at Michigan (Big Ten) in 2015-16
- Named AHCA First Team All-American, Big Ten Defensive Player of the Year and a First Team All-Big Ten selection
 after finishing second in the nation in scoring by a defenseman
- Notched 9-16-25 in 35 games as a freshman at Michigan in 2014-15, leading all Big Ten defensemen with nine goals and finished tops among U-M blueliners and second among Big Ten defensemen in points
- Skating as the youngest player in NCAA hockey, finished second among freshman Division I blueliners in scoring

INTERNATIONAL CAREER

- · Captained the United States to a bronze medal at the 2016 IIHF World Junior Championships
- Named as the tournament's Best Defenseman and selected to the All-Star Team after leading blueliners in goals and points (tied) with 2-7-9 in seven contests
- Collected 1-1-2 in five games for the United States at the 2015 IIHF World Junior Championships
- Played with the United States National Development Program in the U17 and U18 teams in 2013-14
- Helped Team USA capture a gold medal at the 2014 U17 World Hockey Challenge

PERSONAL

- Nickname is "Z" ... Twitter handle is @ZachWerenski
- Most memorable hockey moment was playing in Game 3 of the 2017 NHL Stanley Cup Playoffs at Nationwide Arena
- Favorite musical artist is Drake and favorite actor is Jim Carrey
- Favorite NHL team to play is the Pittsburgh Penguins and favorite NHL city is Detroit
- · Would trade places for a day with CBJ goaltender Sergei Bobrovsky

CAREER TRANSACTIONS

- Signed a three-year, entry level contract with the Blue Jackets on Mar. 29, 2016
- . Columbus' first round pick, eighth overall, in the 2015 NHL Draft

GP: 78. 2016-17 11, 2016-17 Goals: Assists: 36, 2016-17 Points: 47, 2016-17 +/-: 17, 2016-17 14, 2016-17 PIM: 4, 2016-17 PPG: SHG: GWG: 1, 2016-17 Shots: 188, 2016-17 5.9, 2016-17 Shot %: 20:54, 2016-17 TOI: Hits: 41, 2016-17 **Blocked Shots:** 90, 2016-17 Multi-point Games: 12, 2016-17 Multi-goal Games: 0 **Multi-assist Games:** 9, 2016-17

PENALTY SHOTS - 0

DATE OPPONENT GOALIE (RESULT)

HAT TRICKS - 0

DATE OPPONENT GOALIE (RESULT)

SHOOTOUTS

	G	S	5%	GDG
2016-17	0	0	0	0
CAREER	0	0	0	0

GAME HIGHS

Goals: 1 (11x), 3/16/17 vs. FLA Assists: 2 (9x), 3/18/17 at NYI Points: 3, 2/19/17 vs. NSH PIM: 2 (7x), 2/13/17 vs. NYR +/-: 3 (3x), 3/13/17 at PHI Shots: 7, 11/25/16 at TBL TOI: 25:52, 2/7/17 at DET 3, 12/9/16 at DET Hits: **Blocked Shots:** 5, 11/4/16 vs. MTL Goal Streak: 2 (3x), 3/13-3/16/17 (2-1-3) 3 (3x), 3/10-3/13/17 (1-3-4) Assist Streak: Point Streak: 5, 3/10-3/18/17 (2-5-7) **GP Streak:** 78, 10/13/16-4/2/17

CAREER STATS

 Multi-goal Games:
 0

 Multi-assist Games:
 9x, 3/18/17 at NYI [0-2-2]

 Multi-point Games:
 12x, 3/18/17 at NYI [0-2-2]

 Three-point Games:
 1x, 2/19/17 vs. NSH [1-2-3]

 Four points-plus Games:
 0

 Overtime Goals:
 1x, 11/9/16 vs. ANA [1:21]



NHL/CBJ FIRSTS

 Game:
 10/13/16 vs. BOS

 Goal:
 10/15/16 vs. SJS

 Assist:
 10/13/16 vs. BOS

CARE	ER RECOR	D					RE	GUL	AR S	EAS	ON					PL	AY	OFF	15
YEAR	TEAM	LEAGUE	GP	TOI	G	Α	PTS	+/-	PIM	PP	SH	GW	S	S%	GP	G	Α	PTS	PIM
2011-12	Belle Tire U16	T1EHL	35	n/a	8	20	28	n/a	18	n/a	n/a	n/a	n/a	n/a	7	3	5	8	4
2012-13	Little Caesars	HPHL U18	28	n/a	7	14	21	n/a	18	n/a	n/a	n/a	n/a	n/a					
2013-14	USNTDP	USHL	35	n/a	6	13	19	n/a	17	n/a	n/a	n/a	n/a	n/a					
	USNTDP	U-17	16	n/a	2	11	13	n/a	25	n/a	n/a	n/a	n/a	n/a					
2014-15	Michigan	Big Ten	35	n/a	9	16	25	9	8	3	0	1	80	11.3					
2015-16	Michigan	Big Ten	36	n/a	11	24	35	5	20	7	0	0	100	11.0					
2015-16	Lake Erie	AHL	7	n/a	1	0	1	2	0	0	0	1	19	5.3	17	5	9	14	2
2016-17	Columbus	NHL	78	20:54	11	36	47	17	14	4	0	1	188	5.9	3	1	0	1	(
CBJ/NHL T	otals		78	20:54	11	36	47	17	14	4	0	1	188	5.9	3	1	0	1	(
AHL Totals	;		7		1	0	1	2	0	0	0	1	19	5.3	17	5	9	14	2
NCAA Tota	ls		71		20	41	61	14	28	10	0	4	180	11.1					
USHL Total	ls		35		6	13	19		17										

POSITION RIGHT WING SHOOTS LEFT HEIGHT 5-9 WEIGHT 171 DDB 05/08/98

BIRTHPLACE

CHELYABINSK, RUSSIA

VITALY ABRAMOV

vih-TAL-ee ah-BRAHM-awf

79

CAREER HIGHLIGHTS

2016-17: Recorded 46-58-104 in 66 games with the Gatineau Olympics in the Quebec Major Junior Hockey League... Named QMJHL Most Valuable Player (Michel Brière Trophy) after capturing Jean Beliveau Trophy as league's leading scorer and was named to QMJHL First All-Star team... Made pro debut with 1-3-4 in four games with Cleveland (AHL)... Made AHL debut on Apr. 8 at Grand Rapids and posted first goal and assist a game later on Apr. 9 vs. Grand Rapids... 2015-16: Notched 38-55-93 with 36 penalty minutes and a +36 plus/minus rating in 63 games with Gatineau (QMJHL)... Named QMJHL Rookie of the Year and Offensive Rookie of the Year and was selected to the QMJHL All-Rookie team after leading league rookies in goals, assists and points... Added 7-6-13 with eight penalty minutes and was +7 in 10 postseason contests... 2014-15: Played for Belye Medvedi Chelyabinsk of the MHL (Russia Jr.), registering 8-6-14 in 20 games... Helped Russia capture gold at U17 World Hockey Challenge with 6-3-9 in six games.

PERSONAL


Nickname is "V" or "AB"... Twitter handle is @vitalyabramov11... Began playing hockey at the age of four and idolized Hall of Fame forward Pavel Bure growing up... Would attend the French Open if he could attend any sporting event in the world... Favorite TV shows are Sherlock Holmes and Silver Spoon... One thing that people don't know about him is that he likes to play chess.

CAREER TRANSACTIONS

Signed a three-year, entry level contract with the Blue Jackets on Dec. 23, 2016... Columbus' third round pick, 65th overall, in the 2016 NHL Draft.



CARE	ER RECORI	0					RE	GUL/	AR S	EAS	ON					PI	.AY	OFF	' S
YEAR	TEAM	LEAGUE	GP	TOI	G	Α	PTS	+/-	PIM	PP	SH	GW	S	S %	GP	G	Α	PTS	PIM
2014-15	Belye Medvedi	MHL	20	n/a	8	6	14	6	8	n/a	n/a	n/a	n/a	n/a	2	0	0	0	4
	Traktor Chelyb.	Russia U17	15	n/a	20	19	39	n/a	12	n/a	n/a	n/a	n/a	n/a					
2015-16	Gatineau	QMJHL	63	n/a	38	55	93	36	36	11	0	6	222	17.1	10	7	6	13	8
2016-17	Gatineau	QMJHL	66	n/a	46	58	104	13	76	6	1	4	245	18.8	7	1	6	7	12
	Cleveland	AHL	4	n/a	1	3	4	3	2	0	0	0	5	20.0					
AHL Totals	•		4		1	3	4	3	2	0	0	0	5	20.0					
QMJHL Tot	als		129		84	113	197	49	112	17	1	10	467	18.0	17	8	12	20	20
MHL Totals	5		20		8	6	14	6	8						2	0	0	0	4



POSITION
DEFENSE
SHOOTS
LEFT
HEIGHT
5-11
WEIGHT
190
DOB
01/06/84
BIRTHPLACE
ST. ALBERT, ONTARIO



ANDRE BENOIT

AWN-dray behn-WAH



CAREER HIGHLIGHTS

2016-17: Played for IF Malmo in the Swedish Hockey League and posted 6-18-24 in 52 games... Led club defensemen in assists and points... 2015-16: Skated in two games with St. Louis (NHL), while playing the majority of the season with Chicago (AHL)... Had 8-25-33 in 72 contests with the Wolves and led club defensemen in goals and ranked second in assists and points... Played in the AHL All-Star Classic... 2014-15: Registered 1-8-9 and 20 penalty minutes with Buffalo (NHL)... 2013-14: Tallied NHL career highs with 7-21-28 in 79 games with Colorado... Finished third among Colorado defensemen in assists and points and fourth in goals... Ranked third on the club in ice time (20:12)... Appeared in his 100th NHL game on Feb. 28 vs. Arizona... Logged a career-high 24:27 TOI and tied his career high with a plus-3 rating on Dec. 16 vs. Dallas... 2012-13: Split the season between Ottawa (NHL) and Binghamton (AHL), posting 3-7-10 in 33 games with Ottawa and 9-16-25 in 34 games with Binghamton... Made his NHL Stanley Cup Playoffs debut on May 3 at Montreal and tallied his first NHL postseason assist... Scored his first NHL goal on Feb. 19 vs. NY Islanders... 2011-12: Collected 5-12-17 for Spartak (KHL) in 53 games... 2010-11: Made his NHL debut, recording 0-1-1 in eight games with Ottawa... Collected his first NHL point with an assist on Apr. 2 vs. Toronto... Made his NHL debut with Ottawa on Feb. 18 vs. Boston... Began the season in Binghamton (AHL), leading all defensemen on the team with 11-44-55 in 73 games... Was named to the AHL Second All-Star Team... Helped Binghamton win the Calder Cup with 3-15-18 in 23 postseason games, leading defensemen in postseason goals (tied), assists (tied) and points... 2009-10: Recorded 6-30-36 in 78 games with the AHL's Hamilton Bulldogs... Added 3-11-14 in 19 playoff games, leading league defensemen in assists... 2008-09: Collected 4-16-20 in 54 games with Sodertalje (SHL)... 2007-08: Notched 12-26-38 in 54 games with Tappara (Liiga)... Led league blueliners in assists... Helped Canada win the Spengler Cup... 2006-07: Registered 10-21-31 in 64 games with Hamilton (AHL)... Added 2-11-13 in 22 games in helping the Bulldogs win the 2007 Calder Cup... Led league defensemen in playoff assists... 2005-06: Made his pro debut with Hamilton (AHL), registering 7-19-26 in 70 contests... 2000-05: Tallied 99-200-299 in 324 career OHL games with the Kitchener Rangers.

PERSONAL

Nickname is "Benny"... Twitter handle is @ABenoit61... Began playing hockey at the age of four and idolized Hall of Fame forward Maurice Richard growing up... His first job was packing cheese curds at a cheese factory... Would be in finance if he wasn't a hockey player... Likes to barbeque... Would trade places with Rory McIlroy for a day... One thing on his Bucket List is to golf in Scotland... His father-in-law is former CBJ goaltending coach Rick Wamsley.

CAREER TRANSACTIONS

Signed a one-year, two-way NHL/AHL contract with Columbus on July 1, 2017... Signed a one-year contract with IF Malmo (SHL) on July 22, 2016... Signed a one-year, two-way NHL/AHL contract with St. Louis on July 6, 2015... Signed to a one-year, two-way NHL/AHL contract with Buffalo on July 23, 2014... Signed to a one-year, two-way NHL/AHL contract with Colorado on July 5, 2013... Signed a one-year, two-way NHL/AHL contract with Ottawa on July 1, 2012... Signed a one-year contract with Spartak Moskva (KHL) on Aug. 11, 2011... Signed a one-year, two-way NHL/AHL contract with Ottawa on Aug. 6, 2010... Signed a one-year, two-way NHL/AHL contract with Montreal on May 13, 2009... Signed a one-year contract with Södertälje (SHL) on April 7, 2008... Signed a one-year contract with Tappara on June 21, 2007... Signed a one-year, two-way NHL/AHL contract with Montreal on Jan. 9, 2006.

CAREE	R RECORD						RE	GUL	AR S	EAS	DN					PI	AY	OFF	' S
YEAR	TEAM	LEAGUE	GP	TOI	G	Α	PTS	+/-	PIM	PP	SH	GW	S	S%	GP	G	Α	PTS	PIM
2000-01	Kitchener	OHL	38	n/a	16	19	35	-4	37	4	0	0	n/a	n/a					
2001-02	Kitchener	OHL	62	n/a	13	32	45	21	77	6	2	1	n/a	n/a	4	1	0	1	8
2002-03	Kitchener	OHL	65	n/a	22	45	67	23	77	12	1	7	n/a	n/a	21	1	16	17	10
2003-04	Kitchener	OHL	65	n/a	24	51	75	30	67	12	0	5	n/a	n/a	5	1	1	2	
2004-05	Kitchener	OHL	67	n/a	24	53	77	36	72	8	2	5	n/a	n/a	15	5	13	18	
2005-06	Hamilton	AHL	70	n/a	7	19	26	-15	60	4	0	0	120	5.8					
2006-07	Hamilton	AHL	64	n/a	10	21	31	15	41	6	0	4	92	10.9	22	2	11	13	22
2007-08	Tappara	SM-Liiga	54	n/a	12	26	38	28	96	6	1	2	249	4.8	11	2	3	5	10
2008-09	Sodertalje	SHL	54	n/a	4	16	20	-15	34	2	0	0	117	3.4	10	0	2	2	10
2009-10	Hamilton	AHL	78	n/a	6	30	36	18	63	3	1	2	133	4.5	19	3	11	14	3
2010-11	Ottawa	NHL	8	16:50	0	1	1	-1	6	0	0	0	17	0.0					-
	Binghamton	AHL	73	n/a	11	44	55	2	53	7	0	2	166	6.6	23	3	15	18	14
2011-12	Spartak Moscow	KHL	53	n/a	5	12	17	-1	34	0	0	1	99	5.1					
2012-13	Ottawa	NHL	33	16:25	3	7	10	-3	8	1	0	2	50	6.0	5	0	3	3	(
	Binghamton	AHL	34	n/a	9	16	25	3	28	4	1	2	83	10.8					
2013-14	Colorado	NHL	79	20:12	7	21	28	2	26	1	0	2	113	6.2	7	0	1	1	6
2014-15	Buffalo	NHL	59	18:08	1	8	9	-19	20	1	1	0	45	2.2					
2015-16	St. Louis	NHL	2	13:35	0	0	0	1	0	0	0	0	0	0					
	Chicago	AHL	72	n/a	8	25	33	0	26	4	1	2	132	6.1					
2016-17	IF Malmo	SHL	52	n/a	6	18	24	-6	22	2	0	2	67	9.0	13	0	2	2	8
NHL Totals			181	18:38	11	37	48	-20	60	2	1	4	225	4.9	12	0	4	4	6
AHL Totals			391		51	155	206	23	271	28	3	12	726	7.0	64	8	37	45	44
SHL Totals			106		10	34	44	-21	56	4	0	2	184	5.4	23	0	4	4	18
KHL Totals			53		5	12	17	-1	34	0	0	1	99	5.1					
Liiga Totals			54		5	12	17	-1	34	6	1	2	249	4.8	11	2	3	5	10
OHL Totals			324		99	200	299	106	330	42	5	18			45	8	30	38	36



PAUL BITTNER

PAWL BIHT-nuhr

57

CAREER HIGHLIGHTS

2016-17: Played in 31 games with Cleveland (AHL), collecting 0-3-3 with 10 penalty minutes... Recorded his first professional point with an assist on Dec. 2 vs. Milwaukee... 2015-16: Tallied 10-11-21 in 25 games with Portland before missing rest of WHL campaign with hip injury... Invited to Team USA camp for IIHF World Junior Championships, but did not participate due to injury... Made AHL debut with Lake Erie on Apr. 14 vs. Charlotte and skated in two games with the Monsters... 2014-15: Posted 34-37-71 with 52 penalty minutes and a +39 plus/minus rating in 66 games with Portland (WHL)... Finished third on the club in goals and plus/minus and fourth in assists and points... Added 4-8-12 in 17 playoff games... Played on same line as CBJ forward Oliver Bjorkstrand... 2013-14: Registered 22-27-49 with 27 penalty minutes and +25 in 63 games for the Winterhawks (WHL)... Also tallied 6-6-12 in 21 postseason contests in helping Portland capture WHL Championship... Posted 2-1-3 in five games with Team USA at the Ivan Hlinka Memorial Tournament... 2012-13: Recorded 12-11-23 with 12 penalty minutes and +8 in 45 games in first season in WHL with Winterhawks.

PERSONAL


Nickname is "Bitts"... Twitter handle is @bittner_7... Started playing hockey at the age of three and idolized Wes Walz growing up... Most memorable hockey moment was helping Portland win the 2013 WHL Championship... Favorite activity away from the rink is fishing... First job was working on a farm... Most people don't know or would be surprised to know that he plays the piano, something that he began to do at the age of 10.

CAREER TRANSACTIONS

Signed a three-year, entry level contract with the Blue Jackets on Aug. 20, 2015... Columbus' first second round pick, 38th overall, in the 2015 NHL Draft.



CAREE	R RECOF	RD					RE	GUL	AR S	EAS	ON					PL	AY	OFF	'S
YEAR	TEAM	LEAGUE	GP	TOI	G	Α	PTS	+/-	PIM	PP	SH	GW	S	S%	GP	G	Α	PTS	PIM
2011-12	Crookston	USHS	25	n/a	15	6	21	n/a	10	n/a	n/a	n/a	n/a	n/a	1	0	0	0	0
2012-13	Portland	WHL	45	n/a	12	11	23	8	12	2	0	5	n/a	n/a	19	0	0	0	0
2013-14	Portland	WHL	63	n/a	22	27	49	25	27	4	0	3	n/a	n/a	21	6	6	12	11
2014-15	Portland	WHL	66	n/a	34	37	71	39	52	8	1	4	n/a	n/a	17	4	8	12	6
2015-16	Portland	WHL	25	n/a	10	11	21	-4	21	4	0	1	n/a	n/a					
	Lake Erie	AHL	2	n/a	0	0	0	1	0	0	0	0	5	0.0					
2016-17	Cleveland	AHL	31	n/a	0	3	3	-11	10	0	0	0	32	0.0					
AHL Totals			33	n/a	0	3	3	-10	10	0	0	0	37	0.0					
WHL Totals			199		78	86	164	68	112	18	1	13			57	10	14	24	17
USHS Totals	5		25		15	6	21		10	•••	•••				1	0	0	0	0



SHOOTS

LEFT

HEIGHT

6-0

WEIGHT

178

DOB

03/07/93

BIRTHPLACE

ORLAND PARK, ILLINOIS

CENTER

ALEX BROADHURST

AL-ehx BRAWD-hurst



CAREER HIGHLIGHTS

2016-17: Posted 11-14-25 with 23 penalty minutes in 52 games with Cleveland (AHL)... Ranked seventh-T on the team in goals, assists and points... 2015-16: Recorded 10-26-36 with 14 penalty minutes in 60 contests with Lake Erie (AHL)... Finished third on the club in assists and fifth in points... Added 3-9-12 in 17 postseason contests to help the Monsters capture the Calder Cup... Finished second-T on the club (fifth-T in AHL) in playoff assists and fifth-T in points... 2014-15: Collected 6-8-14 with four penalty minutes and +2 in 29 games with Rockford (AHL)... Missed most of season with a broken arm suffered on Nov. 26 vs. Iowa... 2013-14: Tallied 16-29-45 and 32 penalty minutes in 75 games with Rockford (AHL) in first professional season... Finished second on club in assists, third in points and third-T in games played... 2012-13: Posted 23-40-63 with 36 penalty minutes and +30 in 65 games in only OHL season with London... Finished third on the team in assists and points... Helped the Knights capture the OHL championship with 10-18-28 in 21 playoff games... 2011-12: Recorded 26-47-73 with 40 penalty minutes and +32 in 53 games with Green Bay (USHL)... Helped Green Bay capture Clark Cup and was named to USHL First All-Star Team... 2010-11: Tallied 13-20-33 in 55 games in first season with Green Bay (USHL).

PERSONAL

Nickname is "Broady"... Twitter handle is @Broady181... Began playing hockey at the age of three and idolized Jeremy Roenick growing up... His most memorable hockey moment was winning the 2016 Calder Cup... His first job was working in his parents' restaurant... Favorite TV show is Game of Thrones and favorite actor is Vince Vaughn... Learned to play the guitar four years ago.

CAREER TRANSACTIONS

Signed a one-year, two-way NHL/AHL contract extension with the Blue Jackets on June 22, 2017... Signed a one-year NHL/AHL contract with Columbus on July 25, 2016... Acquired by Columbus from Chicago with Brandon Saad and Michael Paliotta in exchange for Artem Anisimov, Marko Dano, Corey Tropp, Jeremy Morin and a fourth round pick in the 2016 NHL Draft on June 30, 2015... Signed a three-year, entry level contract with the Blackhawks on May 31, 2013... Chicago's first seventh round pick, 199th overall, in the 2011 NHL Draft.



CARE	ER RECOF	RD					RE	GUL/	AR S	EAS	ON					PI	.AY	OFF	îS
YEAR	TEAM	LEAGUE	GP	TOI	G	Α	PTS	+/-	PIM	PP	SH	GW	S	S%	GP	G	Α	PTS	PIM
2010-11	Green Bay	USHL	55	n/a	13	20	33	15	22	1	1	4	82	15.9	11	3	6	9	4
2011-12	Green Bay	USHL	53	n/a	26	47	73	32	40	5	2	6	129	20.2	12	9	9	18	6
2012-13	London	OHL	65	n/a	23	40	63	30	36	4	0	9	n/a	n/a	21	10	18	28	22
2013-14	Rockford	AHL	75	n/a	16	29	45	-1	32	2	0	1	104	15.4					
2014-15	Rockford	AHL	29	n/a	6	8	14	2	4	2	0	0	44	13.6	7	0	1	1	2
2015-16	Lake Erie	AHL	60	n/a	10	26	36	-3	14	5	0	3	98	10.2	17	3	9	12	6
2016-17	Cleveland	AHL	52	n/a	11	14	25	0	23	5	0	2	74	14.9					
AHL Totals			164		32	63	95	-2	50	9	0	4	246	13.0	24	3	10	13	8
OHL Totals			65		23	40	63	30	36	4	0	9			21	10	18	28	22
USHL Total	S		108		39	67	106	47	62	6	3	10	211	18.5	23	12	15	27	10

LAYER PERSONNEL



HEIGHT

6-5 WEIGHT

192

01/02/97

BIRTHPLACE OREBRO, SWEDEN

DOB

GABRIEL CARLSSON

GA-bree-ehl KAHRL-suhn



CAREER HIGHLIGHTS

2016-17: Posted 2-2-4 in 40 games with Linkoping of the Swedish Hockey League before making his North American pro debut at the end of the campaign... Played in three games with Cleveland (AHL) before making his NHL debut on Apr. 8 at Philadelphia... Collected his first NHL point (assist) on Apr. 9 at Toronto... Skated in all five Blue Jackets Stanley Cup Playoff games vs. Pittsburgh... 2015-16: Collected 1-8-9 in 45 contests as the youngest full-time player on Linkoping (SHL)... Added 2-6-8 in 11 contests with Linkoping Jr. (SuperElit)... Notched 0-3-3 in seven games with Sweden at the IIHF World Junior Championships... 2014-15: Made his SHL debut, recording 0-2-2 in seven games with Linkoping and added 0-1-1 in 10 playoff contests... Also posted 0-7-7 with 14 penalty minutes and +21 in 39 games with Linkoping Jr. and 2-3-5 in seven games with Linkoping U18 (Sweden U18)... Skated for Sweden at the Under-18 Five Nations tournament... 2013-14: Posted 4-15-19 with 14 penalty minutes and +35 in 40 games with Linkoping U18 (Sweden U19)... Represented Sweden at the Ivan Hlinka Memorial and World Under-17 Hockey Challenge.

PERSONAL


Nickname is "Gabe"... Twitter handle is @Gabbbecarlssn... Began playing hockey at the age of six and grew up idolizing Hall of Fame defenseman Nick Lidstrom... Would be an athletic trainer if he wasn't a hockey player... Favorite actor is Will Smith and favorite movie is *The Pursuit of Happyness...* One thing on his Bucket List is to learn to fly.

CAREER TRANSACTIONS

Signed a three-year, entry level contract with the Blue Jackets on Apr. 19, 2016... Columbus' second first-round pick, 29th overall, in the 2015 NHL Draft.



CAREE	R RECOR	D					RE	GUL /	AR S	EAS	DN					PI	.AY	OFF	' 5
YEAR	TEAM	LEAGUE	GP	TOI	G	Α	PTS	+/-	PIM	PP	SH	GW	S	S%	GP	G	Α	PTS	PIM
2014-15	Linkoping	SHL	7	n/a	0	2	2	3	0	0	0	0	8	0.0	10	0	1	1	2
	Linkoping JR.	SuperElit	39	n/a	0	7	7	21	14	0	0	0	47	0.0	3	0	2	2	4
	Linkoping U18	Sweden U18	7	n/a	2	3	5	2	2	0	0	0							
2015-16	Linkoping	SHL	45	11:59	1	8	9	4	2	0	0	0	39	2.6	6	0	0	0	0
	Linkoping JR.	SuperElit	11	n/a	2	6	8	6	8	0	0	0	27	7.4	1	0	0	0	0
2016-17	Linkoping	SHL	40	n/a	2	2	4	8	6	0	0	1	36	5.6	6	0	0	0	0
	Cleveland	AHL	3	n/a	0	1	1	2	2	0	0	0	4	0.0					
	Columbus	NHL	2	17:07	0	1	1	-2	0	0	0	0	3	0.0	5	0	0	0	0
NHL Totals			2	17:07	0	1	1	-2	0	0	0	0	3	0.0	5	0	0	0	0
AHL Totals			3		0	1	1	2	2	0	0	0	4	0.0					
SHL Totals			92		3	12	15	15	8	0	0	1	75	3.6	22	0	1	1	2
SuperElit			50		2	13	15	27	22	0	0	0	74	2.7	4	0	2	2	2
Sweden U18			65		9	23	32	41	20	0	0	0			5	0	0	0	4



POSITION
DEFENSE
SHOOTS
RIGHT
HEIGHT
6-5
WEIGHT
212
DOB
05/06/96
BIRTHPLACE
BLOOMINGTON, MINNESOTA

RYAN COLLINS

RIGH-uhn KAWL-ihnz



CAREER HIGHLIGHTS

2016-17: Tallied 3-6-9 and was +12 in 37 games as a junior at the University of Minnesota (Big Ten)... Set career highs in goals, points (tied), plus/minus and games played... Named to the Academic All-Big Ten Team... Made his pro debut with Cleveland (AHL), playing in five games... Made his AHL debut on Apr. 7 at Milwaukee and recorded his first point (assist) two days later on Apr. 9 vs. Grand Rapids... 2015-16: Recorded 0-4-4 in 29 contests during sophomore campaign at Minnesota... Named to the Academic All-Big Ten Team... 2014-15: Registered 1-8-9 in 32 games as a freshman at Minnesota... Named the team's Rookie of the Year... Notched first collegiate goal on Mar. 14 vs. Penn State... Skated in five games at the IIHF World Junior Championships... 2013-14: Competed with the United States National Development Program... Helped Team USA win gold at the IIHF World U18 Championships in Finland, recording 0-2-2 in seven matches... 2012-13: Appeared in 38 games with the United States National Team Development Program... 2011-12: Skated with Benilde-St. Margaret (USHS), which earned the Class AA state high school championship in the winter.

PERSONAL

Nickname is "Phil" (after the drummer/singer Phil Collins)... Twitter handle is @ryan_collins_6... Began playing hockey at the age of four and idolized Hall of Fame defenseman Ray Bourque growing up... Would attend the Ryder Cup if he could attend any sporting event in the world... Favorite app is Instagram and favorite person to follow on social media is John Mayer.


CAREER TRANSACTIONS

Signed a three-year, entry level contract with the Blue Jackets on Apr. 5, 2017... Columbus' second round pick, 47th overall. in the 2014 NHL Draft.



CAREER RECORD YEAR TEAM LEAGUE GP TOI G A PTS +/- PIM PP SH GW S S% GP 2011-12 Benilde USHS 23 n/a 1 3 4 8 6 n/a 2013-14 USNTDP USHL 26 n/a 0 2 2 12 10 n/a n/a n/a n/a 2014-15 Minnesota Big Ten 32 n/a 1 8 9 7 14 0 0 0 3.3 2015-16 Minnesota Big Ten 29 n/a 0 4 4 -4 35 0 0 0 0												PL	.AY	OFF	FS				
YEAR	TEAM	LEAGUE	GP	TOI	G	Α	PTS	+/-	PIM	PP	SH	GW	S	S%	GP	G	Α	PTS	PI
2011-12	Benilde	USHS	23	n/a	1	3	4	8	6	n/a	n/a	n/a	n/a	n/a	6	0	1	1	
2012-13	USNTDP	USHL	38	n/a	0	4	4	-15	12	n/a	n/a	n/a	n/a	n/a					
2013-14	USNTDP	USHL	26	n/a	0	2	2	12	10	n/a	n/a	n/a	n/a	n/a					
2014-15	Minnesota	Big Ten	32	n/a	1	8	9	7	14	0	0	0	30	3.3					
2015-16	Minnesota	Big Ten	29	n/a	0	4	4	-4	35	0	0	0	22	0.0					
2016-17	Minnesota	Big Ten	37	n/a	3	6	9	12	28	0	0	0	25	12.0					
	Cleveland	AHL	5	n/a	0	1	1	4	2	0	0	0	9	0.0					
AHL Totals			5		0	1	1	4	2	0	0	0	9	0.0					
NCAA Tota	ls		98		4	18	22	15	77	0	0	0	77	5.2					
USHL Total	S		64		0	6	6	-3	22										





POSITION
CENTER
SHOOTS
RIGHT
HEIGHT
6-2
WEIGHT
194
DOB
11/01/89
BIRTHPLACE
PARIS, ONTARIO



ZAC DALPE

ZAK DAL-pee



CAREER HIGHLIGHTS

2016-17: Split campaign between Minnesota and Columbus organizations... Posted 8-6-14 in 20 games with Cleveland (AHL) after being claimed off waivers by Columbus... Registered 1-2-3 in nine games with Minnesota and 2-0-2 in 12 games with Iowa (AHL)... 2015-16: Made Stanley Cup Playoffs debut in Game 1 of Western Conference Quarterfinal on Apr. 14 at Dallas... Skated 9:39 and registered two shots, three hits and won 6-of-9 faceoffs in Wild debut on Apr. 5 vs. San Jose... Missed most of campaign with a torn labrum in his left hip (Nov. 5 - Feb. 18) and a knee injury (Feb. 24 - Mar. 30)... 2014-15: Tallied 1-2-3 in 21 games with Buffalo... Added 16-12-28 in 44 contests with Rochester (AHL), leading club in goals and ranking third in shots (135)... 2013-14: Spent majority of the season with Vancouver and recorded NHL career-highs with 4-3-7 in 55 games... Added 0-3-3 in six games with Utica (AHL)... 2012-13: Posted 1-2-3 in 10 games with Carolina... Led Charlotte (AHL) with a career-best +16 rating while finishing third in goals and fourth in points with 21-21-42 in 54 games... 2011-12: Led Charlotte (AHL) in shorthanded goals (two), ranked third in goals (18) and shots (183), fourth in power play goals (six) and fifth in points (32)... 2010-11: Made his NHL debut, recording 3-1-4 in 15 contests with Carolina... Tallied first career NHL goal, the game-winner, on Jan. 1 vs. New Jersey (Johan Hedberg)... Recorded an assist in his NHL debut in the first game of the 2010 NHL Premiere in Helsinki, Finland on Oct. 7 vs. Minnesota... Added AHL career highs with 23-34-57 in 61 games with Charlotte... Finished third in scoring among AHL rookies and named to the AHL All-Rookie Team... Ranked second among AHL rookies in postseason scoring and third-T in goals with 6-7-13 in 16 contests as Charlotte advanced to the 2011 Eastern Conference Final... 2009-10: Ranked first in the CCHA in goals and second in points with 21-24-45 in 39 games during his sophomore season at Ohio State... Named to the 2010 All-CCHA First Team and 2010 NCAA West Second All-American Teams... 2008-09: Ranked third among CCHA rookies in goals and fifth-T in points with 13-12-25 in 37 contests at Ohio State... Ranked seventh-T among NCAA rookies in goals... Named to the 2009 CCHA All-Rookie Team and was one of three finalists for the CCHA Rookie of the Year.


PERSONAL

Nickname is "Dalps"... Started playing hockey at the age of two and grew up idolizing Hall of Fame center Joe Sakic... Began playing the guitar six years ago and would be a musician if he wasn't a hockey player... His most memorable hockey moment was playing in his first NHL game on Oct. 7, 2010 vs. Minnesota in Finland... Likes to cook "everything under the sun".

CAREER TRANSACTIONS

Signed a two-year, two-way NHL/AHL contract extension with the Blue Jackets on June 9, 2017... Claimed off waivers by Columbus and assigned to Cleveland (AHL) on Feb. 27, 2017... Signed by the Wild to a one-year contract on June 30, 2016... Signed with Minnesota to a one-year, two-way NHL/AHL contract on July 1, 2015... Signed with Buffalo to a one-year contract on July 13, 2014... Acquired by Vancouver with Jeremy Welsh from Carolina in exchange for Kellan Tochkin and a 2014 fourth round selection (Josh Wesley) on Sept. 28, 2013... Signed by the Hurricanes to a one-year, two-way NHL/AHL contract on July 19, 2013... Signed a three-year, entry-level contract with Carolina on March 18, 2010... Carolina's second round pick, 45th overall, in the 2008 NHL Draft.

CAREE	R RECOF	RD					RE	GUL	AR S	EAS	DN					ΡI	.AY	OFF	1 5
YEAR	TEAM	LEAGUE	GP	TOI	G	Α	PTS	+/-	PIM	PP	SH	GW	S	S%	GP	G	Α	PTS	PIM
2008-09	Ohio State	CCHA	37	n/a	13	12	25	7	25	2	0	3	108	12.0					
2009-10	Ohio State	CCHA	39	n/a	21	24	45	12	19	8	0	2	151	13.9					
	Albany	AHL	9	n/a	6	2	8	0	0	0	0	1	24	25.0	8	3	3	6	0
2010-11	Carolina	NHL	15	7:56	3	1	4	0	0	0	0	1	16	18.8					
	Charlotte	AHL	61	n/a	23	34	57	7	21	7	2	2	170	13.5	16	6	7	13	6
2011-12	Carolina	NHL	16	9:35	1	2	3	-3	4	0	0	0	20	5.0					
	Charlotte	AHL	56	n/a	18	14	32	-1	17	6	2	2	183	9.8					
2012-13	Carolina	NHL	10	12:18	1	2	3	-7	0	0	0	0	18	5.6					
	Charlotte	AHL	54	n/a	21	21	42	16	12	6	3	3	176	11.9	5	0	0	0	4
2013-14	Vancouver	NHL	55	7:08	4	3	7	-7	6	1	0	0	52	7.7					
	Utica	AHL	6	n/a	0	3	3	-6	2	0	0	0	14	0.0					
2014-15	Buffalo	NHL	21	9:17	1	2	3	-11	4	0	0	0	29	3.4					
	Rochester	AHL	44	n/a	16	12	28	-7	0	3	1	1	135	11.9					
2015-16	Minnesota	NHL	2	10:15	1	0	1	0	0	0	0	0	3	33.3	3	0	0	0	0
	lowa	AHL	8	n/a	3	1	4	1	24	0	0	1	26	11.5					
2016-17	Minnesota	NHL	9	8:33	1	2	3	0	9	0	0	0	8	12.5					
	lowa	AHL	12	n/a	2	0	2	0	0	0	0	0	40	5.0					
	Cleveland	AHL	20	n/a	8	6	14	-2	22	3	0	3	50	16.0					
NHL Totals			119	8:26	11	10	21	-28	14	1	0	1	138	8.0	3	0	0	0	0
AHL Totals			270		97	93	190	8	98	25	8	13	818	11.9	29	9	10	19	10
NCAA Totals	,		76		34	360	70	19	44	10	0	5	259	13.1					



POSITION
CENTER/LEFT WING
SHOOTS
LEFT
HEIGHT
6-3
WEIGHT
207
DOB
06/24/98
BIRTHPLACE
STE-AGATHE-DES-MONTS,

PIERRE-LUC DUBOIS

pee-AIHR-lewk doo-BWAH

18

CAREER HIGHLIGHTS

2016-17: Tallied 21-34-55 in 48 games split between Cape Breton and Blainville-Boisbriand of the Quebec Major Junior Hockey League... Collected 6-12-18 in 20 games, while serving as alternate captain of Cape Breton... Notched 15-22-37 in 28 games with Blainville-Boisbriand following a trade and added 9-13-22 in 19 postseason games to help club reach QMJHL final... Finished second in QMJHL playoff power play goals (six), fifth in points and seventh-T in goals and assists... Helped Canada capture a silver medal at the 2017 IIHF World Junior Championships with 0-5-5 in seven games... 2015-16: Finished third in the QMJHL in points, fifth in goals and sixth in assists and plus/minus ratingthe with 42-57-99, 112 penalty minutes and was +40 in 62 games with Cape Breton... Led the club in assists, points and plus/minus... Added 7-5-12 and 14 penalty minutes in 12 playoff games... Named to QMJHL Second All-Star Team and was awarded the Paul Dumont Trophy for Personality of the Year and the Mike Bossy Trophy as the Best Professional Prospect in the QMJHL... 2014-15: Posted 10-35-45, 58 penalty minutes and was +4 in 54 games with Cape Breton (QMJHL)... Finished ninth in rookie scoring... Helped Canada capture a gold medal at the Ivan Hlinka Memorial Tournament, posting 2-3-5 in five games... Registered 0-1-1 in six contests to help Canada capture bronze at IIHF U18 World Championships.

PERSONAL

Nickname is "Duby" or "PL"... Twitter handle is @18Dubois... Began playing hockey at the age of three and idolized Hall of Famer center Joe Sakic growing up... Most memorable hockey moment was being drafted by the Blue Jackets... Would attend a Champions League Final (soccer) if he could attend any sporting event in the world... Would like Tom Cruise to play him in a movie about his life... One thing that people would be surprised to know is that he has a dual citizenship (Canada/US).

CAREER TRANSACTIONS

Signed a three-year, entry level contract with the Blue Jackets on July 1, 2016... Columbus' first round selection, third overall, in the 2016 NHL Draft.



CARE	ER RECORI)					RE	GUL	AR S	EAS	ON					PL	AY.	OFF	FS
YEAR	TEAM	LEAGUE	G	Α	PTS	+/-	PIM	PP	SH	GW	S	S %	GP	G	Α	PTS	PIM		
2014-15	Cape Breton	QMJHL	54	n/a	10	35	45	4	58	3	1	1	106	9.4	7	2	3	5	6
2015-16	Cape Breton	QMJHL	62	n/a	42	57	99	40	112	10	3	6	236	17.8	12	7	5	12	14
2016-17	Cape Breton	QMJHL	20	n/a	6	12	18	4	33	3	0	1	68	8.8					
	Blainville-Boisbriand	QMJHL	28	n/a	15	22	37	13	45	5	0	4	98	15.3	19	9	13	22	26
QMJHL Tota	als		164		73	126	199	61	248	21	4	12	508	14.4	38	18	21	39	46



POSITION
DEFENSE
SHOOTS
LEFT
HEIGHT
6-2
WEIGHT
204
DOB
03/19/90
BIRTHPLACE
SUDBURY, ONTARIO



CAMERON GAUNCE

KAM-ruhn GAWNS



CAREER HIGHLIGHTS

2016-17: Tallied 1-3-4 in 12 games with Pittsburgh... Spent the majority of the season with Wilkes-Barre/Scranton (AHL), recording 2-11-13, 38 penalty minutes and was +15 in 49 contests... 2015-16: Notched 2-35-37 with 60 penalty minutes in 75 games with Portland (AHL)... Recorded AHL career highs in assists, points and shots (127)... 2014-15: Posted 4-10-14 and a career-high 113 penalty minutes in 73 games with Texas (AHL)... 2013-14: Skated in nine games with Dallas... Added 3-15-18 in 65 games with Texas (AHL), helping club to league's best regular season record... Registered 0-4-4 in 18 playoff games as the team captured a Calder Cup championship... 2012-13: Split the campaign between Lake Erie and Texas... Registered 1-10-11 in 61 games with Lake Erie and 1-4-5 in nine contests with Texas... 2011-12: Led Lake Erie defensemen in goals (six) and ranked second in assists (21) and points (27) in 75 games... Posted a team-high +17 plus/minus rating and finished second in power-play assists (nine)... 2010-11: Made his NHL debut with Colorado on Feb. 12 at Nashville and recorded a goal in 11 contests... Tallied first NHL goal on Feb. 16 vs. Pittsburgh... Spent majority of his first pro season with Lake Erie, collecting 2-20-22 with 84 penalty minutes and was +13 in 61 games... Led Monsters defensemen in assists and points... 2009-10: Earned Ontario Hockey League Second All-Star Team honors for the second-straight year after totaling 6-31-37 in 55 games with Mississauga... Finished third in voting for the Max Kaminsky Trophy as the OHL's top defenseman for the second consecutive season... Served as Mississauga's captain and finished second on the team in penalty minutes (112) and plus/minus (+29)... Named to the Eastern Conference squad for the 2010 OHL All-Star Classic, where he served as an assistant captain... Served as an assistant captain for Team OHL at the 2009 Subway Super Series... Posted a team-best 13 assists in 16 postseason contests... 2008-09: Named to the OHL Second All-Star Team after recording 17-47-64 and 110 penalty minutes in 67 games for Mississauga... Led the team in assists and plus/minus rating (+28) and finished second in points and fifth in goals... Finished third in voting for the Max Kaminsky Trophy as the OHL's most outstanding defenseman... Ranked fifth among league defensemen in points... Earned Mississauga's Most Valuable Player and Tim Horton Defenseman of the Year awards... Was tabbed by league coaches as the Eastern Conference's "Best Defensive Defenseman" and second-best "Offensive Defenseman"... Selected to the Eastern Conference All-Star Team for the 2009 OHL All-Star Classic... Led team defensemen in playoff points with 4-6-10 in 11 games... 2007-08: Was named to the OHL All-Rookie Team in his first season with Mississauga after leading all team defensemen in points with 10-30-40 in 63 contests...Recipient of the Majors' Tim Horton Defenseman of the Year Award.

PERSONAL

Began playing hockey at the age of five and grew up idolizing centers Eric Lindros and Mats Sundin... His most memorable hockey moment was winning the 2015 Calder Cup in overtime... Would be a lawyer if he wasn't a hockey player... Favorite TV Shows are The Wire, Rick & Morty and Veep... Would trade places for a day with LeBron James.

CAREER TRANSACTIONS

Signed two-year, two-way NHL/AHL contract with Columbus on July 1, 2017... Signed a one-year contract with Pittsburgh on July 1, 2016... Signed one-year, two-way NHL/AHL contract with Florida on July 1, 2015... Signed a one-year contract with Dallas on July 11, 2014... Signed by the Stars to a one-year, two-way NHL/AHL contract on June 24, 2013... Acquired by Dallas from Colorado in exchange for Tomas Vincour on Apr. 2, 2013... Signed a three-year, entry level contract with the Avalanche on May 11, 2009... Colorado's second round pick, 50th overall, in the 2008 NHL Draft.

CAREE	R RECORI	D					REC	GUL/	AR S	EAS	DN					PI	.AY	OFF	'S
YEAR	TEAM	LEAGUE	GP	TOI	G	Α	PTS	+/-	PIM	PP	SH	GW	S	S%	GP	G	Α	PTS	PIM
2007-08	Mississauga	OHL	63	n/a	10	30	40	-1	99	8	0	0			4	0	1	1	6
2008-09	Mississauga	OHL	67	n/a	17	47	64	28	110	6	1	0			11	4	6	10	20
2009-10	Mississauga	OHL	55	n/a	6	31	37	29	112	4	0	0			16	0	13	13	34
2010-11	Colorado	NHL	11	12:43	1	0	1	-3	16	0	0	0	4	25.0					
	Lake Erie	AHL	61	n/a	2	20	22	13	84	0	0	0	65	3.1					
2011-12	Lake Erie	AHL	75	n/a	6	21	27	17	90	1	0	1	89	6.7					
2012-13	Lake Erie	AHL	61	n/a	1	10	11	-8	98	0	0	0	62	1.6					
	Texas	AHL	9	n/a	1	4	5	7	0	0	0	0	7	14.3	9	0	0	0	0
2013-14	Dallas	NHL	9	13:50	0	0	0	1	7	0	0	0	9	0.0					
	Texas	AHL	65	n/a	3	15	18	15	73	0	0	1	87	3.5	18	0	4	4	12
2014-15	Texas	AHL	73	n/a	4	10	14	6	113	1	0	0	95	4.2	3	0	0	0	0
2015-16	Portland	AHL	75	n/a	2	35	37	1	60	0	0	0	127	1.6	5	0	0	0	4
2016-17	Pittsburgh	NHL	12	12:31	1	3	4	1	13	0	0	0	8	12.5					
	W-B/Scranton	AHL	49	n/a	2	11	13	15	38	0	0	1	71	2.8	4	0	1	1	0
NHL Totals			32	12:58	2	3	5	-1	36	0	0	0	21	9.5					
AHL Totals			468		21	126	147	66	556	2	0	3	603	3.5	39	0	5	5	16
OHL Totals			185		33	108	141	56	321	18	1	0			31	4	20	24	60

PLAYER PERSONNEI



DOB

03/28/95

BIRTHPLACE

BARRIE, ONTARIO

JACOB GRAVES

JAY-kuhb GRAVZ



CAREER HIGHLIGHTS

2016-17: Played in his first pro season with Cleveland (AHL) and Cincinnati (ECHL)... Collected 1-1-2 in 19 games with the Monsters and 0-1-1 in nine contests with the Cyclones... Recorded his first two pro points with a goal and an assist on Nov. 9 at Grand Rapids... Made his AHL debut with Cleveland on Oct. 28 vs. San Antonio... 2015-16: Split the campaign between Oshawa and London in the Ontario Hockey League, setting career highs in assists, points, plus/minus and games played with 1-20-21, 104 penalty minutes and +34 in 69 games... Posted 1-5-6 with 45 penalty minutes and was +21 in 31 games with London after the trade... Helped the Knights capture the OHL championship with 0-10-10, 29 penalty minutes and +26 in 18 postseason games... Finished third in the league in plus/minus in the playoffs... Skated in four games as London captured Memorial Cup championship... 2014-15: Registered 0-7-7 with 118 penalty minutes in 62 games with Kingston in the OHL... 2013-14: Registered career high in goals and penalty minutes with 2-9-11 and 130 penalty minutes in 62 games with Mississauga (OHL)... 2012-13: Completed first full season in the OHL, recording 0-1-1 and 78 penalty minutes in 54 games with Mississauga... 2011-12: Made OHL debut, collecting 0-2-2 and 22 penalty minutes in 34 games with Mississauga.

PERSONAL

Nickname is "Gravy"... Began playing hockey at the age of three... His most memorable hockey moment was winning the 2016 Memorial Cup with London (OHL)... Favorite app is Clash Royale and favorite person to follow on social media is Conor McGregor (also his favorite athlete)... Would like to be a teacher if he wasn't a hockey player... Likes to cook salmon with yam potatoes and brussel sprouts/onions.

CAREER TRANSACTIONS

Signed a three-year, entry level contract with Columbus on July 5, 2016.



CAREI	011-12 Mississauga OHJL 29 n/a 0 10 10 n/a 95 0 0 0 n/a n Mississauga OHL 34 n/a 0 2 2 -14 22 0 0 0 n/a n 012-13 Mississauga OHL 54 n/a 0 1 1 -9 78 0 0 0 n/a n/a 6 013-14 Mississauga OHL 62 n/a 2 9 11 -24 130 0 0 1 n/a n/a 4 014-15 Kingston OHL 62 n/a 0 7 7 -7 118 0 0 0 n/a n/a 4														PL	.AY	OFF	5	
YEAR	TEAM	LEAGUE	GP	TOI	G	Α	PTS	+/-	PIM	PP	SH	GW	S	S%	GP	G	Α	PTS	PIM
2011-12	Mississauga	OHJL	29	n/a	0	10	10	n/a	95	0	0	0	n/a	n/a					
	Mississauga	OHL	34	n/a	0	2	2	-14	22	0	0	0	n/a	n/a					
2012-13	Mississauga	OHL	54	n/a	0	1	1	-9	78	0	0	0	n/a	n/a	6	0	0	0	11
2013-14	Mississauga	OHL	62	n/a	2	9	11	-24	130	0	0	1	n/a	n/a	4	0	0	0	13
2014-15	Kingston	OHL	62	n/a	0	7	7	-7	118	0	0	0	n/a	n/a	4	0	0	0	0
2015-16	Oshawa	OHL	38	n/a	0	15	15	13	59	0	0	0	n/a	n/a					
	London	OHL	31	n/a	1	5	6	21	45	0	0	0	n/a	n/a	18	0	10	10	29
2016-17	Cleveland	AHL	19	n/a	1	1	2	-1	29	0	0	0	12	0.0					
	Cincinnati	ECHL	9	n/a	0	1	1	-1	9	0	0	0	5	0.0					
AHL Totals			19		1	1	2	-1	29	0	0	0	12	0.0					
ECHL Total	s		9		0	1	1	-1	9	0	0	0	5	0.0					
OHL Totals			281		3	39	42	-20	452	0	0	1			32	0	10	10	53





BIRTHPLACE

RIGA, LATVIA

MATISS KIVLENIEKS

ma-TEES kiv-LEN-icks



CAREER HIGHLIGHTS

2016-17: Went 36-7-6 with a 1.85 goals-against average, .932 save percentage and five shutouts in 49 games to help Sioux City capture the Anderson Cup as the USHL's regular season champions... Was named the USHL's Player of the Year and Goaltender of the Year and to the First All-Star Team after leading the league in wins, GAA, SV%, shutouts (tied) and finishing second in minutes played (2,991)... His GAA was the second-lowest mark for a season in USHL Tier 1 history [Green Bay's Adam Huska - 1.82, 2015-16] and his SV% was the second-highest mark (Lincoln's David Reekie - .935, 2007-08)... Led the club in the playoffs to Game 5 of the Clark Cup Final, going 8-5 with a 2.08 GAA, .925 SV% and two shutouts in 13 games, leading the USHL in minutes (807) and ranking second in shutouts and third in GAA and SV%... 2015-16: Spent the campaign with the Coulee Region Chill of the North American Hockey League, posting a 16-10-1 record with a 2.41 GAA, .925 SV% and two shutouts in 29 games... Finished fifth in the league in SV%... Was named the best goaltender at the 2016 IIHF Division I Group A World Junior Championships after leading Latvia to a gold medal with a tournament-best 1.71 GAA and .941 SV%... 2014-15: Went 21-12-0 with a 2.23 GAA, .930 SV% and four shutouts in 33 games with Forest Lake of the Minnesota Junior Hockey League... Made NAHL debut with Coulee Region... Was named the best goaltender at the 2015 IIHF Division I Group A World Junior Championships after leading Latvia to a bronze medal with a 1.75 GAA and .928 SV%.

PERSONAL

Nickname is "Kivls"... Twitter handle is @bertiss35... Started playing hockey at the age of three and grew up idolizing New York Rangers goaltender Henrik Lundqvist... Would attend the X Games if he could attend any sporting event in the world and would be a professional snowboarder if he wasn't a hockey player... Favorite activity away from the rink is table tennis... Would like his favorite actor, Johnny Depp, to play him in a movie about his life.

CAREER TRANSACTIONS

Signed a three-year, entry-level contract with Columbus on May 25, 2017.



CARE	ER RECOR	D				RE	GUL	AR S	SEAS	ON					PI	LAY	OFF	' S	
YEAR	TEAM	LEAGUE	GP	W	L	OT	50	GA	SA	SV%	GAA	MIN	GP	W-L	S0	GA	SV%	GAA	MIN
2013-14	Edina	MnJHL	40	11	27	1	2	n/a	n/a	.908	3.95	2,218	2	0-2	0	n/a	.911	4.50	120
2014-15	Forest Lake	MnJHL	33	21	12	0	4	n/a	n/a	.930	2.23	1,940	4	2-2	1	n/a	.950	1.75	240
	Coulee Region	NAHL	1	0	1	0	0	n/a	n/a	.902	4.05	59							
2015-16	Coulee Region	NAHL	29	16	10	1	2	n/a	n/a	.925	2.41	1,618	4	1-3	0	n/a	.893	3.42	210
2016-17	Sioux City	USHL	49	36	7	6	5	92	1,362	.932	1.85	2,991	13	8-5	2	28	.925	2.08	807
USHL Total	s		49	36	7	6	5	92	1,362	.932	1.85	2,991	13	8-5	2	28	.925	2.08	807
NAHL Total	ls		30	16	11	1	2			.924	2.47	1,677	4	1-3	0		.893	3.42	210
MnJHL Tota	als		73	32	39	1	6			.917	3.15	2,409	6	2-4	1		.933	2.67	360



POSITION
DEFENSE
SHOOTS
LEFT
HEIGHT
6-2
WEIGHT
186
DOB
07/08/93
BIRTHPLACE
VOLKETSWIL, SWITZERLAND

DEAN KUKAN

DEEN KOO-kahn



CAREER HIGHLIGHTS

2016-17: Collected 4-25-29 and 43 penalty minutes in 72 games with Cleveland (AHL)... Ranked third on the team in assists and led club defensemen in assists and points... Played for Switzerland in the 2017 IIHF World Championships, recording 0-1-1 in eight games... 2015-16: Was +9 in eight contests with Columbus... Tied franchise rookie record at +4 on Apr. 2 at Carolina and Apr. 6 at Toronto... Made his NHL debut on Mar. 26 at Nashville... Added 3-10-13 in 33 games with Lake Erie (AHL)... Notched 1-4-5 in 17 postseason contests to help the Monsters capture the Calder Cup... Scored a goal in his AHL debut on Oct. 9 at Rochester... 2014-15: Recorded 3-10-13 in 52 games in second full season with Luleå HF of the Swedish Hockey League... Helped Luleå capture the Champions Hockey League championship, a tournament featuring teams from several first-tier leagues in Europe... Represented Switzerland at the IIHF World Championships... 2013-14: Played in 54 games for Luleå HF (SHL), registering 4-8-12... Skated in seven games for Switzerland at the IIHF World Championships... 2012-13: Played for three different teams in Sweden's hockey system, including 16 games with Luleå HF... Suited up for Switzerland at IIHF World Junior Championships, recording 0-1-1 in six contests... 2011-12: Made SHL debut, skating in three games with Luleå HF... Spent most of season with Luleå J20, registering 5-16-21 in 42 games... Tallied 1-1-2 in six games for Switzerland at the IIHF World Junior Championships.

PERSONAL

Nickname is "Kuks"... Started playing hockey at the age of four and grew up idolizing Jaromir Jagr... Would be an accountant if he wasn't a hockey player... Would attend a Wimbledon final if he could attend any sporting event in the world... Would trade places for a day with Conor McGregor... One thing people might not know about him is that his father is from the Czech Republic.

CAREER TRANSACTIONS

Signed a one-year, two-way NHL/AHL contract extension with the Blue Jackets on June 9, 2017... Signed a two-year, entry level contract Columbus on June 1, 2015.



CARE	ER RECOR	D					RE	GUL	AR S	EAS	ON					PI	.AY	OFF	'S
YEAR	TEAM	LEAGUE	GP	TOI	G	Α	PTS	+/-	PIM	PP	SH	GW	S	S %	GP	G	Α	PTS	PIM
2011-12	Luleå HF	SHL	3	n/a	0	0	0	0	0	0	0	0	3	0.0					
	Luleå J20	SuperElit	42	n/a	5	16	21	5	8	n/a	n/a	n/a	n/a	n/a	3	0	2	2	2
2012-13	Luleå HF	SHL	16	n/a	1	3	4	9	0	0	0	0	11	9.1	15	0	1	1	0
	Asploven HC	Allsvenskan	2	n/a	0	0	0	-2	4	0	0	0	n/a	n/a					
	Tingsryds AIF	Allsvenskan	16	n/a	0	2	2	-6	2	0	0	0	n/a	n/a					
2013-14	Luleå HF	SHL	54	n/a	4	8	12	8	12	0	1	1	68	5.9	6	1	1	2	0
2014-15	Luleå HF	SHL	52	n/a	3	10	13	2	14	0	0	2	47	6.4	7	0	2	2	0
2015-16	Columbus	NHL	8	17:21	0	0	0	9	0	0	0	0	3	0.0					
	Lake Erie	AHL	33	n/a	3	10	13	3	8	1	0	0	41	7.3	17	1	4	5	2
2016-17	Cleveland	AHL	72	n/a	4	25	29	-7	43	2	0	95	0	4.2					
NHL/CBJ T	otals		8	17:21	0	0	0	9	0	0	0	0	3	0.0					
AHL Totals			105		7	35	42	-4	51	3	0	1	136	5.1	17	1	4	5	2
SHL Totals			125		8	21	29	19	26	0	1	3	129	6.2	28	1	4	5	0
HockeyAlls	venskan Totals		18		0	2	2	-8	6	0	0	0	22	9.1					
SuperElit			53		7	17	24	0	10						3	0	2	2	2

LAYER PERSONNEL



CENTER
SHOOTS
RIGHT
HEIGHT
6-3
WEIGHT
216
DOB
04/30/95
BIRTHPLACE
ST. CATHARINES, ONTARIO

JORDAN MALETTA

JOHR-duhn ma-LEH-tah



CAREER HIGHLIGHTS

2016-17: Collected 12-11-23 with 69 penalty minutes and was +3 in 76 games in first pro season with Cleveland (AHL)... Led club rookies in assists and points (tied) and ranked second in goals, while being the only player to play in all 76 contests... Notched his first AHL goal on Oct. 25 at Iowa... Made his AHL debut on Oct. 14 vs. Rockford and picked up his first point with an assist a day later vs. Rockford... 2015-16: Set career highs in goals, points and plus/minus with 34-25-59, +10 in 68 contests with the Ontario Hockey League's Niagara IceDogs... Led the club in goals (19th in OHL), games, game-winning goals (seven, eighth in OHL) and ranked second in power play goals (nine)... Serving as alternate captain was named Eastern Conference's best player on face-offs (848-of-1558; 54.4 pct.) and finished as second-most underrated player and third-best penalty killer via OHL's Coaches Poll... Added 2-9-11 in 17 playoff games, helping Niagara to OHL championship finals... 2014-15: Recorded 24-28-52 in 68 games with Niagara, setting a career high in games played and finishing fifth on the club in goals... Added 6-3-9 in 11 playoff contests... 2013-14: Set career high in assists with 12-28-40 in 59 games with Niagara... Finished fourth-T on the team in assists and fifth in points... 2012-13: Split the OHL campaign with Windsor and Niagara, registering 7-13-20 and a career-high 65 penalty minutes in 62 contests... 2011-12: Made OHL debut with Windsor, collecting 5-15-20 and 59 penalty minutes in 57 games... Helped Canada Ontario team capture bronze at World U-17 Hockey Challenge.

PERSONAL

Nickname is "Mals" or "Jordy"... Twitter handle is @maletta9... Began playing hockey at the age of four and idolized Blackhawks center Jonathan Toews growing up... Would attend a Formula 1 Grand Prix race if he could attend any sporting event in the world... Favorite holiday is Christmas... Favorite activities away from the rink are golf and playing Playstation 4... The person he would most like to have dinner with is Elon Musk.

CAREER TRANSACTIONS

Signed a three-year entry level contract with the Blue Jackets on Mar. 21, 2016.



CAREE	2011-12 Windsor OHL 57 n/a 5 15 20 -7 59 1 0 1 n/a n/a 4 2012-13 Windsor OHL 36 n/a 4 8 12 -16 38 2 0 0 n/a n/a Niagara OHL 26 n/a 3 5 8 -11 27 1 0 0 n/a n/a 5															PL	.AY	OFF	' S
YEAR	TEAM	LEAGUE	GP	TOI	G	Α	PTS	+/-	PIM	PP	SH	GW	S	S %	GP	G	Α	PTS	PIM
2011-12	Windsor	OHL	57	n/a	5	15	20	-7	59	1	0	1	n/a	n/a	4	1	1	2	6
2012-13	Windsor	OHL	36	n/a	4	8	12	-16	38	2	0	0	n/a	n/a					
	Niagara	OHL	26	n/a	3	5	8	-11	27	1	0	0	n/a	n/a	5	1	0	1	0
2013-14	Niagara	OHL	59	n/a	12	28	40	-4	58	5	0	1	n/a	n/a	7	2	1	3	4
2014-15	Niagara	OHL	68	n/a	24	28	52	7	41	8	0	5	n/a	n/a	11	6	3	9	2
2015-16	Niagara	OHL	68	n/a	34	25	59	10	55	9	2	7	n/a	n/a	17	2	9	11	15
2016-17	Cleveland	AHL	76	n/a	12	11	23	3	69	0	2	0	128	9.4					
AHL Totals			76		12	11	23	3	69	0	2	0	128	9.4					
OHL Totals			315		82	109	191	-21	278	26	2	14			44	12	14	26	27



SONNY MILANO

SUH-nee mih-LAHN-oh



CAREER HIGHLIGHTS

2016-17: Played in four regular season games with Columbus and made his Stanley Cup Playoffs debut on Apr. 16 vs. Pittsburgh... Spent the majority of the season with Cleveland (AHL), leading the team in points and assists and finishing second in goals with 18-29-47 and 24 penalty minutes in 64 games... Picked up at least three points on four separate occassions... Posted a career-high four-game goal streak from Dec. 22-Jan. 6... 2015-16: Had 0-1-1 and was +1 in three games with Columbus... Made his NHL debut on Mar. 31 at NY Islanders and picked up his first assist a game later on Apr. 2 at Carolina... Recorded 14-17-31 in 54 games with Lake Erie (AHL), finishing fifth on the club in goals... Added 4-4-8 in 17 postseason games to help the Monsters capture the Calder Cup... Tallied first pro goal on Oct. 31 vs. Charlotte... Helped the United States win a bronze medal at the IIHF World Junior Championships with 1-7-8 in seven contests... 2014-15: Made OHL debut, tallying 22-46-68 in 50 games with Plymouth... Led club in scoring, while serving as alternate captain... Also played in 10 games with Springfield (AHL), picking up 0-5-5... Recorded first pro point (assist) in AHL debut on Mar. 27 vs. Worcester... Notched 2-2-4 in five tournament appearances for Team USA at IIHF World Junior Championships... 2013-14: Playing with the United States National Development Program, finished second in scoring with 14-25-39 in 25 games... Helped Team USA capture a gold medal at IIHF World U18 Championships in Finland, posting 3-7-10 in seven games... 2012-13: Competed in first season with the U.S. National Team Development Program... Led Team USA in scoring at the IIHF U17 World Hockey Challenge... 2011-12: Skated for the Cleveland Barons midget minor team, posting 44-43-87 in 40 games.

PERSONAL

Twitter handle is @27SMilano... Started playing hockey at the age of one year and grew up idolizing Hall of Fame center Mario Lemieux... Favorite holiday is the Fourth of July... Would be a musician if he wasn't a hockey player... Favorite app is Instagram and favorite person to follow on social media is Alexa Chung.

CAREER TRANSACTIONS

Signed a three-year, entry-level contract with the Blue Jackets on Sept. 11, 2014... Columbus' first round pick, 16th overall, in the 2014 NHL Draft.



CARE	2-13 USNTDP USHL 38 n/a 3-14 USNTDP USHL 25 n/a 4-15 Plymouth OHL 50 n/a Springfield AHL 10 n/a 5-16 Columbus NHL 3 13:22 Lake Erie AHL 54 n/a					RE	GUL	AR S	EAS	ON					PI	.AY	OF	5	
YEAR	TEAM	LEAGUE	GP	TOI	G	Α	PTS	+/-	PIM	PP	SH	GW	S	S%	GP	G	Α	PTS	PIM
2012-13	USNTDP	USHL	38	n/a	10	12	22	-27	12	n/a	n/a	n/a	n/a	n/a					
2013-14	USNTDP	USHL	25	n/a	14	25	39	21	21	n/a	n/a	n/a	n/a	n/a					
2014-15	Plymouth	OHL	50	n/a	22	46	68	-17	24	7	0	1	n/a	n/a					
	Springfield	AHL	10	n/a	0	5	5	-7	0	0	0	0	10	0.0					
2015-16	Columbus	NHL	3	13:22	0	1	1	1	0	0	0	0	2	0.0					
	Lake Erie	AHL	54	n/a	14	17	31	12	22	6	0	3	98	14.3	17	4	4	8	4
2016-17	Columbus	NHL	4	11:41	0	0	0	-3	0	0	0	0	2	0.0	1	0	0	0	0
	Cleveland	AHL	63	n/a	18	29	47	-5	24	5	2	1	143	12.6					
CBJ/NHL T	otals		7	12:25	0	1	1	-2	0	0	0	0	4	0.0	1	0	0	0	0
AHL Totals			127		32	51	83	0	46	11	2	4	251	12.7	17	4	4	8	4
OHL Totals			50		22	46	68	-17	24	7	0	1							
USHL Total	.s		63		24	37	61	-6	33										





POSITION
LEFT WING
SHOOTS
LEFT
HEIGHT
6-3
WEIGHT
207
DOB
06/24/95
BIRTHPL ACE
TORONTO, ONTARIO

NICK MOUTREY

NIHK M00-tree



CAREER HIGHLIGHTS

2016-17: Recorded 8-9-17 and 42 penalty minutes in 61 contests with Cleveland (AHL)... Notched his first pro multi-goal game with two goals on Mar. 24 vs. Iowa... 2015-16: Registered 6-5-11 and 39 penalty minutes in 53 games in first pro season with Lake Erie (AHL)... Also skated in two postseason contests... Scored his first career AHL goal on Nov. 27 vs. Manitoba... Picked up his first point as a pro with an assist on Oct. 22 at Manitoba... Made his AHL debut on Oct. 9 at Rochester... 2014-15: Registered career highs in goals, assists, points and plus/minus with 25-38-63 and +19 in 62 games with Saginaw and North Bay (OHL)... Notched 7-6-13 in 15 playoff games with North Bay... Served as team captain for Saginaw... 2013-14: Ranked fifth on Saginaw in scoring with 15-26-41 in 68 games... Contributed three assists in five playoff games... 2012-13: Finished seventh on Saginaw in points with 16-27-43... Recorded first career OHL multi-goal game on Dec. 29 vs. Windsor (2-0-2)... 2011-12: Appeared in 66 games for Saginaw during rookie OHL season... Scored first career OHL goal on Oct. 23 at Oshawa... 2010-11: Recorded 43-46-89 in 40 appearances with the Midget AAA York Simcoe Express... Chosen by Saginaw in the first round, 15th overall, of the 2011 OHL Priority Selection Draft.

PERSONAL


Nickname is "Mouch"... Twitter handle is @NickMoutrey... Began playing hockey at the age of two and grew up idolizing Hall of Fame center Steve Yzerman... Most memorable hockey moment was winning the 2016 Calder Cup... Favorite actor is Gerald Butler, favorite TV show is Game of Thrones and favorite movie is Happy Gilmore... One thing on his Bucket List is to go skydiving.

CAREER TRANSACTIONS

Signed a three-year entry level contract with the Blue Jackets on Mar. 6, 2015... Columbus' fourth round pick, 105th overall, in the 2013 NHL Draft.



CAREE	011-12 Saginaw OHL 66 n/a 2 7 9 -12 46 0 0 0 n/a n/a 12 012-13 Saginaw OHL 65 n/a 16 27 43 2 44 1 1 3 n/a n/a 4 013-14 Saginaw OHL 68 n/a 15 26 41 13 82 1 0 1 n/a n/a 5															PL	.AY	OFF	' S
YEAR	TEAM	LEAGUE	GP	TOI	G	Α	PTS	+/-	PIM	PP	SH	GW	S	S%	GP	G	Α	PTS	PIM
2011-12	Saginaw	OHL	66	n/a	2	7	9	-12	46	0	0	0	n/a	n/a	12	0	0	0	4
2012-13	Saginaw	OHL	65	n/a	16	27	43	2	44	1	1	3	n/a	n/a	4	0	0	0	12
2013-14	Saginaw	OHL	68	n/a	15	26	41	13	82	1	0	1	n/a	n/a	5	0	3	3	2
2014-15	Saginaw	OHL	36	n/a	15	26	41	9	40	3	2	5	n/a	n/a					
	North Bay	OHL	26	n/a	10	12	22	10	14	1	1	1	n/a	n/a	15	7	6	13	12
2015-16	Lake Erie	AHL	53	n/a	6	5	11	-1	39	2	1	1	66	9.0	2	0	0	0	2
2016-17	Cleveland	AHL	61	n/a	8	9	17	-8	42	0	1	1	91	8.8					
AHL Totals			114		14	14	28	-9	81	2	2	2	157	8.9	2	0	0	0	2
OHL Totals			261		58	98	156	22	226	6	4	10			36	7	9	16	30



HEIGHT

WEIGHT

02/07/91

BIRTHPLACE

MISSISSAUGA, ONTARIO

6-0

190 **008**

JOHN RAMAGE

JAWN RAM-ihj

55

CAREER HIGHLIGHTS

2016-17: Posted 4-21-25 and 67 penalty minutes in 69 games with Cleveland (AHL)... Ranked second among club defensemen in assists and points... Recorded a career high three points (1-2-3) on Dec. 20 vs. Charlotte... Named AHL Player of the Week for the week ending on Dec. 25 when he recorded 1-3-4 with a +4 plus/minus rating in two games... 2015-16: Made his Blue Jackets debut on Mar. 17 vs. Detroit... Posted 8-19-27 with 67 penalty minutes in 68 contests with Lake Erie (AHL)... Led club defensemen in goals (tied), assists and points... Suffered an upper body injury in the first game of the playoffs and missed the rest of the postseason... 2014-15: Made NHL debut with Calgary on Apr. 11 at Winnipeg... Also registered 3-12-15 with 81 PIM in 57 games with Adirondack (AHL)... 2013-14: Posted 0-1-1 with 46 penalty minutes and +2 rating in 50 games with Abbotsford (AHL)....Played in six games with Alaska (ECHL), collecting 1-0-1 and a +6 plus/minus rating... Helped Alaska capture the Kelly Cup with 4-9-13 and 20 penalty minutes in 20 playoff games... 2012-13: Posted 8-12-20, 65 penalty minutes and was +15 in 42 games during his senior season at University of a Wisconsin (WCHA)... Captained his team to a WCHA championship... 2011-12: Picked up 3-7-10 in junior season at Wisconsin... 2010-11: Played in 37 games, registering 1-10-11 in sophomore season at Wisconsin... 2009-10: Made NCAA Debut, recording 2-10-12 in 41 games at Wisconsin..

PERSONAL


Nickname is "Rammer"... Twitter handle is @JohnRam55... Began playing hockey at the age of five and idolized Chris Pronger growing up... Would attend the Masters if he could attend any sporting event in the world... His first job was as a caddie... Favorite musical artist is the Red Hot Chili Peppers... One thing on his Bucket List is to travel the world.

CAREER TRANSACTIONS

Signed a two-year, two-way NHL/AHL contract extension with the Blue Jackets on Mar. 1, 2016... Signed a one-year two-way NHL/AHL contract with Columbus on July 3, 2015... Signed a two-year, entry level contract with the Flames on Apr. 18, 2013... Calgary's first fourth round pick, 103rd overall, in the 2010 NHL Draft.



CAREE	R RECOR	D					RE	GULI	AR S	EAS	ON					PL	.AY	OFF	15
YEAR	TEAM	LEAGUE	GP	TOI	G	Α	PTS	+/-	PIM	PP	SH	GW	S	S%	GP	G	Α	PTS	PII
2009-10	Wisconsin	WCHA	41	n/a	2	10	12	14	51	0	0	0	28	7.1					
2010-11	Wisconsin	WCHA	37	n/a	1	10	11	7	59	1	0	0	44	2.3					
2011-12	Wisconsin	WCHA	37	n/a	3	7	10	-10	62	0	1	0	34	8.8					
2012-13	Wisconsin	WCHA	42	n/a	8	12	20	15	65	2	1	5	84	9.5					
2013-14	Abbotsford	AHL	50	n/a	0	1	1	2	46	0	0	0	55	0.0					
	Alaska	ECHL	6	n/a	1	0	1	1	6	0	0	0	7	0.0	20	4	9	13	
2014-15	Calgary	NHL	1	18:10	0	0	0	-1	0	0	0	0	4	0.0					
	Adirondack	AHL	57	n/a	3	12	15	-3	81	1	0	1	98	3.1					
2015-16	Columbus	NHL	1	14:09	0	0	0	-2	0	0	0	0	0	0.0					
	Lake Erie	AHL	68	n/a	8	19	27	5	67	2	1	1	143	5.5	1	0	0	0	
2016-17	Cleveland	AHL	69	n/a	4	21	25	1	67	1	0	3	130	3.1					
CBJ Totals			1	14:09	0	0	0	-2	0	0	0	0	0	0.0					
NHL Totals			2	16:10	0	0	0	-3	0	0	0	0	4	0.0					
AHL Totals			244		15	53	68	5	261	4	1	5	416	3.6	1	0	0	0	
ECHL Totals			6		1	0	1	1	6	0	0	0	7	0.0	20	4	9	13	
NCAA Total:			157		14	39	53	26	237	3	2	5	190	7.4					



WEIGHT

08/13/95

BIRTHPLACE

BURLINGTON, ONTARIO

198

BORN

JUSTIN SCOTT

JUHS-tihn SKAWT

67

CAREER HIGHLIGHTS

2016-17: Made pro debut, recording 13-10-23 and 55 penalty minutes in 58 contests with Cleveland (AHL)... Led club rookies in goals and points (tied) and ranked second in assists... Finished fourth on the team in goals... Notched his first AHL goal on Oct. 28 vs. San Antonio... Made his pro debut on Oct. 14 vs. Rockford and tallied his first AHL point with assist a day later vs. Rockford... 2015-16: Notched 28-37-65, 60 penalty minutes and was +32 in 67 games with Barrie (OHL)... Serving as alternate captain, set career highs in assists, points, penalty minutes and plus/minus... Led club in games played and finished fourth in goals and plus/minus (tied) and fifth in assists and points... Ranked second in the OHL in the playoffs in goals and eighth in points with 17-3-20 in 15 contests... 2014-15: Posted career high in games played and goals with 30-23-53 in 68 contests for Barrie (OHL)... Added 1-6-7 in nine postseason games... 2013-14: Collected 7-13-20 in 61 regular season games and 2-1-3 in 11 postseason contests with Barrie (OHL)... 2012-13: Made OHL debut, registering 4-5-9 and 24 penalty minutes in 55 games with Barrie.

PERSONAL

Nickname is "Scotter"... Twitter handle is @JustinScott95... Began playing hockey at the age of five and grew up idolizing Capitals winger Alex Ovehckin... Would like Ryan Gosling to play him in a movie about his life... Would like to be a firefighter if he wasn't a hockey player... Favorite sport outside of hockey is baseball and favorite athlete is Marcus Stroman.

CAREER TRANSACTIONS

Signed a three-year, entry level contract with the Blue Jackets on Apr. 15, 2016.



CAREE	R RECOF	REC	REGULAR SEASON											PLAYOFFS					
YEAR	TEAM	LEAGUE	GP	TOI	G	Α	PTS	+/-	PIM	PP	SH	GW	S	5 %	GP	G	Α	PTS	PIM
2012-13	Barrie	OHL	55	n/a	4	5	9	-1	24	0	0	1	n/a	n/a	7	0	0	0	0
2013-14	Barrie	OHL	61	n/a	7	13	20	8	29	0	0	1	n/a	n/a	11	2	1	3	4
2014-15	Barrie	OHL	68	n/a	30	23	53	26	39	2	2	5	n/a	n/a	9	1	6	7	10
2015-16	Barrie	OHL	67	n/a	28	37	65	32	60	4	4	5	n/a	n/a	15	17	3	20	8
2016-17	Cleveland	AHL	58	n/a	13	10	23	0	55	1	0	1	110	11.8					
AHL Totals			58		13	10	23	0	55	1	0	1	110	11.8					
OHL Totals			251		69	78	147	65	152	6	6	12			42	20	10	30	22

PLAYER PERSONNEL



POSITION
RIGHT WING
SHOOTS
RIGHT
HEIGHT
6-1
WEIGHT
202
DOB
01/22/97
BIRTHPLACE
NEW ALBANY, OHIO

KOLE SHERWOOD

KOHL SHUHR-wud



CAREER HIGHLIGHTS

2016-17: Notched 33-52-85 in 60 OHL games with the Flint Firebirds before making his pro debut with Cleveland (AHL) at the end of the campaign... Made AHL debut on Apr. 2 at Iowa... Finished ninth-T in OHL in scoring and led the Firebirds in assists, while ranking second in points and third in goals... Posted 27 multi-point contests with Flint, including 5-2-7 on Jan. 10 at Saginaw, which was one goal shy of tying the OHL single-game mark... 2015-16: Made OHL debut, registering 12-22-34 in 63 regular season games with London... Skated in seven postseason games, helping Knights capture OHL championship... Club also captured the CHL Memorial Cup title... Tallied a goal and an assist in his OHL debut on Sept. 25 vs. Hamilton... 2014-15: Skated for Ohio AAA Blue Jackets U18 team (T1EHL U18), recording 22-26-48 and 29 penalty minutes in 31 games... Led T1EHL U18 in goals... Added 1-1-2 in three games with Youngstown (USHL)... 2013-14: Notched 24-18-42 and 17 penalty minutes in 34 games with Ohio AAA Blue Jackets U16 team (T1EHL U16)... 2012-13: Tallied 13-11-24 and 19 penalty minutes in 40 games with Ohio AAA Blue Jackets U16 team (T1EHL U16).

PERSONAL

Nickname is "Sherzy" or "Woody"... Twitter handle is @92ksherwood... Began playing hockey at the age of four and grew up idolizing Capitals winger Alex Ovechkin... Would be a Formula 1 racer if he wasn't a hockey player... Would trade places for a day with Neymar... Favorite app is Instagram and favorite person to follow on social media is Odell Beckham Jr.

CAREER TRANSACTIONS

Signed a three-year, entry level contract with the Blue Jackets on July 7, 2015.



CARE	ER RECORD						RE	GUL	PLAYOFFS										
YEAR	TEAM	LEAGUE	GP	TOI	G	Α	PTS	+/-	PIM	PP	SH	GW	S	S%	GP	G	Α	PTS	ΡI
2012-13	AAA Blue Jackets	T1EHL U16	40	n/a	13	11	24	n/a	19	4	0	3	n/a	n/a	4	1	3	4	
2013-14	AAA Blue Jackets	T1EHL U16	34	n/a	24	18	42	n/a	17	9	0	3	n/a	n/a					
2014-15	AAA Blue Jackets	T1EHL U18	31	n/a	22	26	48	n/a	29	2	2	3	n/a	n/a	4	1	3	4	
	Youngstown	USHL	3	n/a	1	1	2	2	0	0	0	0	3	33.3					
2015-16	London	OHL	63	n/a	12	22	34	9	53	2	0	0	143	8.4	7	0	0	0	
2016-17	Flint	OHL	60	n/a	33	52	85	13	60	5	0	6	292	11.3	5	4	1	5	
	Cleveland	AHL	2	n/a	0	0	0	0	2	0	0	0	3	0.0					
AHL Totals			2		0	0	0	0	2	0	0	0	3	0.0					
OHL Totals			123		45	74	119	22	113	7	0	6	435	10.3	12	4	1	5	
USHL Total	s		3		1	1	2	2	0	0	0	0	3	33.3					
T1EHL U18 Totals 31 .				22	26	48		29	2	2	3			4	1	3	4		
T1EHL U16 Totals 74					37	29	66		36	13	0	6			4	1	3	4	





BLAKE SIEBENALER

BLAYK SEE-beh-nay-luhr



CAREER HIGHLIGHTS

2016-17: Tallied 3-3-6 with 10 penalty minutes in his first pro campaign with Cleveland (AHL)... Led club rookie defensemen in goals, assists, points and games played... Scored his first AHL goal on Dec. 3 vs. Milwaukee... Recorded his first two pro assists on Oct. 25 at Iowa... Made his AHL debut on Oct. 14 vs. Rockford... 2015-16: Collected 7-22-29 with 15 penalty minutes and was +4 in 65 games with Niagara (OHL)... Finished second among club defensemen in goals, assists and points... Added 1-5-6 in 17 playoff games to help IceDogs reach OHL Championship finals... 2014-15: Recorded 12-25-37 with 30 penalty minutes and a +7 plus/minus rating in 66 games with Niagara... Finished second among club defensemen in goals, assists and points and third-T in plus/minus rating... Had 0-1-1 and eight penalty minutes in 11 playoff games... 2013-14: Notched 6-24-30 with 24 penalty minutes in first season with Niagara... 2012-13: Posted 9-9-18 in 39 games with Belle Tire U16 (T1EHL U16) and added 1-2-3 in 11 games with the Indiana Ice (USHL).

PERSONAL

Nickname is "Siebes"... Started playing hockey at the age of six and idolized Hall of Fame center Steve Yzerman growing up... Most memorable hockey moment was winning the OHL Eastern Conference championship in 2016... Would attend the Daytona 500 if he could attend any sporting event in the world... Favorite holiday is Halloween... Favorite actress is Jennifer Anniston and favorite TV show is The Office.

CAREER TRANSACTIONS

Signed a three-year, entry level contract with the Blue Jackets on June 1, 2015... Columbus' second third round selection, 77th overall, in the 2014 NHL Draft.



CARE	R RECOF	RD.					RE	REGULAR SEASON											PLAYOFFS					
YEAR	TEAM	LEAGUE	GP	TOI	G	Α	PTS	+/-	PIM	PP	SH	GW	S	S %	GP	G	Α	PTS	PIM					
2011-12	Cleveland	T1EHL U16	40	n/a	5	7	12	n/a	6															
2012-13	Belle Tire	T1EHL U16	39	n/a	9	9	18	n/a	22						11	4	3	7	0					
	Indiana	USHL	11	n/a	1	2	3	-11	8	1	0	0	13	7.7										
2013-14	Niagara	OHL	68	n/a	6	24	30	-16	24	3	0	0	n/a	n/a	7	1	3	4	2					
2014-15	Niagara	OHL	66	n/a	12	25	37	7	30	5	0	1	n/a	n/a	11	0	1	1	8					
2015-16	Niagara	OHL	65	n/a	7	22	29	4	15	1	0	3	n/a	n/a	17	1	5	6	2					
2016-17	Cleveland	AHL	43	n/a	3	3	6	-14	10	0	0	1	62	4.8										
AHL Totals			43		3	3	6	-14	10	0	0	1	62	4.8										
OHL Totals			199		25	71	96	-5	69	9	0	4			35	2	9	11	12					
USHL Total	s		11		1	2	3	-11	8	1	0	0	13	7.7										

PLATER PERSONNE



POSITION
DEFENSE
SHOOTS
LEFT
HEIGHT
6-6
WEIGHT
218
DOB
07/04/94
BIRTHPLACE
MARBLEHEAD, MASSACHUSETTS

DOYLE SOMERBY

DOIL SUH-muhr-bee

33

CAREER HIGHLIGHTS

2016-17: Recorded 1-2-3 and was a career-high +11 in 39 games in senior season at Boston University (Hockey East)... Served as team captain... 2015-16: Set collegiate career highs with 5-8-13 in 39 games as a junior at Boston (Hockey East)... Ranked second in the league with 77 blocked shots... 2014-15: Played in 39 games for Boston (Hockey East) in sophomore campaign, registering 1-6-7... Ranked second on the team in blocked shots (51) and penalty minutes (45)... Scored the game-winning goal in the NCAA national semifinal win on Apr. 9 vs. North Dakota... 2013-14: Collected 1-3-4 in 34 games as a freshman at Boston (Hockey East)... Led all freshmen skaters with 53 blocked shots... Registered first collegiate point (assist) on Oct. 26 vs. Michigan State... 2012-13: Serving as team captain, tallied 4-8-12 in 30 games at Kimball Union Academy (USHS)... Added 2-0-2 in 10 games with the Muskegon Lumberjacks in the USHL.

PERSONAL

Nickname is "Sums"... Twitter handle is @dsum27... Began playing hockey at the age of three and grew up idolizing Hall of Fame defenseman Scott Stevens... Would like to be a sports broadcaster if he wasn't a hockey player... His favorite activity away from the rink is being on a boat... Two things on his Bucket List are to win a Stanley Cup and to travel all of Europe.


CAREER TRANSACTIONS

Signed a two-year, entry level contract with the Blue Jackets on Aug. 21, 2017... NY Islanders' fifth-round pick, 125th overall, in the 2012 NHL Draft.



CARE	ER RECOR	D					RE	GUL	AR S	EAS	ON					PLAYOFFS					
YEAR	TEAM	LEAGUE	GP	TOI	G	Α	PTS	+/-	PIM	PP	SH	GW	S	S%	GP	G	Α	PTS	PIM		
2010-11	Kimball Union	USHS	33	n/a	2	5	7	n/a	n/a	n/a	n/a	n/a	n/a	n/a							
2011-12	Kimball Union	USHS	31	n/a	1	13	14	n/a	n/a	n/a	n/a	n/a	n/a	n/a							
2012-13	Kimball Union	USHS	30	n/a	4	8	12	n/a	n/a	n/a	n/a	n/a	n/a	n/a							
	Muskegon	USHL	10	n/a	2	0	2	0	6	0	0	0	9	22.2							
2013-14	Boston Univ.	H-East	34	n/a	1	3	4	-12	49	0	0	1	33	3.0							
2014-15	Boston Univ.	H-East	39	n/a	1	6	7	8	45	0	0	1	37	2.7							
2015-16	Boston Univ.	H-East	39	n/a	5	8	13	4	28	1	0	3	45	11.1							
2016-17	Boston Univ.	H-East	39	n/a	1	2	3	11	34	0	0	0	30	3.3							
NCAA Total	s		151		8	19	27	11	156	1	0	5	145	5.5							
USHL Total	S		10		2	0	2	0	6	0	0	0	9	22.2							
USHS Total	S		94		7	36	43														





POSITION
CENTER
SHOOTS
LEFT
HEIGHT
6-2
WEIGHT
212
DOB
06/27/97
BIRTHPLACE
ZUG, SWITZERLAND

CALVIN THURKAUF

KAL-vihn TUHR-KAWF



CAREER HIGHLIGHTS

2016-17: Recorded 33-37-70 in 60 regular season games with the Kelowna Rockets (WHL)... Led the club in goals and ranked second in points and fourth in assists... Added 8-13-21 in 17 postseason games to lead Rockets to WHL final vs. Seattle... Finished eighth-T in the WHL in postseason goals and assists and ranked 13th-T in points... Notched 2-2-4 in four games while serving as captain for Switzerland at the IIHF World Junior Championships... 2015-16: Tallied 18-27-45 with 54 penalty minutes and was +19 in 61 games with Kelowna... Led club rookies in goals and points and ranked second-T in assists... Added 2-6-8 and 16 penalty minutes in 18 playoff contests... Collected 1-1-2 in six games with Switzerland at the IIHF World Junior Championships... 2014-15: Recorded 11-10-21 and 54 penalty minutes in 38 games with Zug U20 team in the Elite Jr. A league in Switzerland.

PERSONAL

Nickname is "Turks"... Twitter handle is @calvinthurkauf... Started playing hockey at the age of three and grew up idolizing Pittsburgh center Sidney Crosby... Would like to be a pilot if he wasn't a hockey player... Favorite app is Snapchat... Would like Zac Efron to play him in a movie about his life... One thing that people would be surprised to know about him is that he doesn't like chocolate.


CAREER TRANSACTIONS

Signed three-year, entry level contract with the Blue Jackets on Dec. 30, 2016... Columbus' seventh round pick, 185th overall, in the 2016 NHL Draft.



CARE	R RECOR	D					RE	REGULAR SEASON										PLAYOFFS					
YEAR	TEAM	LEAGUE	GP	TOI	G	Α	PTS	+/-	PIM	PP	SH	GW	S	S %	GP	G	Α	PTS	PIM				
2012-13	Zug U17	Elite Novizen	27	n/a	21	17	38	n/a	70	n/a	n/a	n/a	n/a	n/a	10	8	5	13	10				
	Zug U20	Elite Jr. A	4	n/a	1	0	1	n/a	2	n/a	n/a	n/a	n/a	n/a	2	0	0	0	0				
2013-14	Zug U17	Eilite Novizen	4	n/a	3	4	7	n/a	16	n/a	n/a	n/a	n/a	n/a	4	1	3	4	35				
	Zug U20	Elite Jr. A	8	n/a	1	1	2	n/a	6	n/a	n/a	n/a	n/a	n/a	2	0	0	0	4				
2014-15	Zug U20	Elite Jr. A	38	n/a	11	10	21	n/a	54	n/a	n/a	n/a	n/a	n/a	12	1	1	2	20				
	SC Langenthal	NLB													1	0	0	0	4				
2015-16	Kelowna	WHL	61	n/a	18	27	45	19	54	8	0	2	n/a	n/a	18	2	6	8	16				
2016-17	Kelowna	WHL	60	n/a	33	37	70	34	87	9	0	6	n/a	n/a	17	8	13	21	24				
WHL Totals			121		51	64	115	53	141	17	0	8			35	10	19	29	40				
Elite Jr. A To	otals		50		13	11	24		62						16	1	1	2	0				

PLAYER PERSONNEL



CENTER
SHOOTS
LEFT
HEIGHT
6-5
WEIGHT
203
DOB
09/07/95
BIRTHPLACE
BAIE-COMEAU, QUEBEC

SAM VIGNEAULT

SAM VIHN-yoh

CAREER HIGHLIGHTS

2016-17: Posted 12-24-36 and 41 penalty minutes in 39 games in junior campaign at Clarkson University (ECAC)... Set career highs in assists, points, penalty minutes and games played, leading the team in assists and points and finishing second in goals... Made his pro debut with Cleveland (AHL) at the end of the campaign, recording 1-4-5 in 16 games... Recorded his first AHL goal and added an assist on Apr. 1 at Chicago... Made pro debut on Mar. 17 vs. Texas... 2015-16: Recorded 12-14-26 and 20 penalty minutes in 36 games as a sophomore at Clarkson (ECAC)... Led the club in goals and points and was eighth-T in the NCAA (second in the ECAC) in game-winning goals with six... Attended the Blue Jackets' 2016 Development Camp as an invite... 2014-15: Led Clarkson rookies in points with 6-7-13 in 31 contests... Notched game-winner in NCAA debut on Oct. 10 at Niagara... 2013-14: Finished second on Andre-Laurendeau (QCHL) in scoring with 28-32-60 in 37 games... Added 4-9-13 in 10 playoff contests.

PERSONAL

Nickname is "Sammy"... Twitter handle is @SamVigneault... Began playing hockey at the age of four and idolized Chicago center Jonathan Toews growing up... His most memorable hockey moment was signing his first professional contract... Favorite actor is Will Ferrell and favorite movie is Step Brothers... Would attend the Masters if he could attend any sporting event in the world.

CAREER TRANSACTIONS

Signed a two-year, entry level contract with the Blue Jackets on Mar. 16, 2017.



CARE	ER RECOR	D					RE	GUL	AR S	EAS	ON					PL	AY	OFF	' S
YEAR	TEAM	LEAGUE	GP	TOI	G	Α	PTS	+/-	PIM	PP	SH	GW	S	S %	GP	G	Α	PTS	PIM
2013-14	Andre-Laurd.	QCHL	37	n/a	28	32	60	32	70	n/a	n/a	n/a	n/a	n/a	10	4	9	13	10
2014-15	Clarkson	ECAC	31	n/a	6	7	13	-4	18	0	0	2	27	22.2					
2015-16	Clarkson	ECAC	36	n/a	12	14	26	0	20	4	0	6	65	18.5					
2016-17	Clarkson	ECAC	39	n/a	12	24	36	9	41	1	0	2	84	14.3					
	Cleveland	AHL	16	n/a	1	4	5	0	8	1	0	0	20	5.0					
AHL Totals			16		1	4	5	0	8	1	0	0	20	5.0					
NCAA Tota	ls		106		30	45	75	5	79	5	0	10	168	17.9					
QCHL Total	s		37		28	32	60	32	70						10	4	9	13	10



EMIL BEMSTROM

eh-MIHL BEHM-struhm

POSITION
CENTER/RIGHT WING
SHOOTS
RIGHT
DRAFTED

2017 (Round 4, 117th overall)

WEIGHT 181

HEIGHT

5-10

DOB 06/01/99 BIRTHPLACE NYKOPING, SWEDEN

CAREI	ER RECORD						RE	GUL	AR S	EAS	ON					PL	.AY	OFF	'S
YEAR	TEAM	LEAGUE	GP	TOI	G	Α	PTS	+/-	PIM	PP	SH	GW	S	S%	GP	G	Α	PTS	PIN
2015-16	Leksands IF J20	SuperElit	5	n/a	0	0	0	1	2	n/a	n/a	n/a	n/a	n/a					
	Leksands IF J18	J18 Elit	20	n/a	10	12	22	n/a	2	n/a	n/a	n/a	n/a	n/a					
	Leksands IF J18	J18 Allsven.	15	n/a	8	10	18	9	6	n/a	n/a	n/a	n/a	n/a	5	1	3	4	
2016-17	Leksands IF	SHL	5	n/a	0	0	0	-1	0	0	0	0	0	0					
	Leksands IF J20	SuperElit	28	n/a	21	12	33	3	35	n/a	n/a	n/a	n/a	n/a	3	0	0	0	
	Leksands IF J18	J18 Allsven.		n/a						n/a	n/a	n/a	n/a	n/a	1	1	0	1	
SHL Totals			5		0	0	0	-1	0	0	0	0	0	0					
SuperElit T	otals		33		21	12	33	4	37						3	0	0	0	
J18 Elit Tot	als		20		10	12	22	0	2										
J18 Allsven	skan Totals		15		8	10	18	9	6						6	2	3	5	



TYLER BIRD TIGH-luhr BUHRD

POSITION
RIGHT WING
SHOOTS
RIGHT
DRAFTED

T FN

2014 (Round 5, 137th Overall)

HEIGHT
6-2
WEIGHT
192

DOB 08/14/96 BIRTHPLACE BOSTON, MASSACHUSETTS

CARE	ER RECORI	D					RE	GUL	AR S	EAS	ON					PI	.AY	OFI	FS
YEAR	TEAM	LEAGUE	GP	TOI	G	Α	PTS	+/-	PIM	PP	SH	GW	S	S%	GP	G	Α	PTS	PIM
2012-13	St. John's Prep	USHS	24	n/a	12	15	27	n/a	n/a	n/a	n/a	n/a	n/a	n/a					
2013-14	Kimball Union	USHS	37	n/a	33	27	60	n/a	n/a	n/a	n/a	n/a	n/a	n/a					
2014-15	Brown Univ.	ECAC	27	n/a	2	2	4	-7	4	0	0	0	47	4.3					
2015-16	Brown Univ.	ECAC	31	n/a	6	2	8	-8	6	3	0	0	49	12.2					
2016-17	Brown Univ.	ECAC	31	n/a	7	5	12	-17	22	1	2	0	58	12.1					
NCAA Tota	ls		89		15	9	24	-32	32	4	2	0	154	9.7					
USHS Total	ls		61		45	42	87												



JONATHAN DAVIDSSON

JAWN-ah-thuhn DAY-vihn-suhn

POSITION
RIGHT WING
SHOOTS
RIGHT
DRAFTED

2017 (Round 6, 170th Overall)

HEIGHT 5-11 WEIGHT 185 DOB 3/12/97 BIRTHPLACE TYRESO, SWEDEN

CAREE	R RECORI						REC	GULI	AR S	EAS	ON					PL	.AY	OFF	' S
YEAR	TEAM	LEAGUE	GP	TOI	G	Α	PTS	+/-	PIM	PP	SH	GW	S	S %	GP	G	Α	PTS	PIM
2012-13	Djurgårdens J20	SuperElit	1	n/a	0	0	0	2	0	n/a	n/a	n/a	n/a	n/a					
	Djurgårdens J18	J18 Elit	18	n/a	6	5	11	12	0	n/a	n/a	n/a	n/a	n/a					
	Djurgårdens J18	J18 Allsven.	17	n/a	8	15	23	12	18	n/a	n/a	n/a	n/a	n/a	4	1	3	4	4
2013-14	Djurgårdens J20	SuperElit	11	n/a	1	0	1	-4	12	n/a	n/a	n/a	n/a	n/a					
	Djurgårdens J18	J18 Elit	18	n/a	14	25	39	29	16	n/a	n/a	n/a	n/a	n/a					
	Djurgårdens J18	J18 Allsven.	17	n/a	8	15	23	12	18	n/a	n/a	n/a	n/a	n/a	4	1	3	4	4
2014-15	Djurgårdens J20	SuperElit	39	n/a	17	28	45	24	18	n/a	n/a	n/a	n/a	n/a	5	0	2	2	(
	Djurgårdens J18	J18 Elit	5	n/a	4	3	7	6	2	n/a	n/a	n/a	n/a	n/a					
	Djurgårdens J18	J18 Allsven.	5	n/a	5	3	8	6	4	n/a	n/a	n/a	n/a	n/a	5	0	2	2	(
2015-16	Djurgårdens IF	SHL	12	2:43	0	0	0	-1	2	0	0	0	3	0.0					
	Djurgårdens J20	SuperElit	27	n/a	9	28	37	11	34	n/a	n/a	n/a	n/a	n/a	7	4	5	9	
	Asploven HC	Allsven.	9	n/a	0	0	0	-2	2	n/a	n/a	n/a	n/a	n/a					
2016-17	Djurgårdens IF	SHL	44	12:10	3	9	12	-6	16	0	0	2	67	4.5	2	0	0	0	(
	Djurgårdens J20	SuperElit	11	n/a	5	7	12	10	0	n/a	n/a	n/a	n/a	n/a	1	1	0	1	2
SHL Totals	, , , , , , , , , , , , , , , , , , , ,		56		3	9	12	-7	18	0	0	2	70	4.3	2	0	0	0	(
SuperElit Tot	tals		89		32	63	95	43	64						13	5	7	12	:
J18 Elit Total			41		24	33	57	47	18										
J18 Allsvens			40		17	23	40	22	26						18	5	8	13	1



VLADISLAV GAVRIKOV

vla-dih-SLAV GAV-rih-kawv

POSITION
DEFENSE
SHOOTS
LEFT
DRAFTED

RAFTED 2015 (Round 6, 159th overall) HEIGHT
6-3
WEIGHT
205

DOB 11/21/95 BIRTHPLACE YAROSLAVL, RUSSIA

CAREE	R RECORI	D					RE	GUL	AR S	EAS	ON					PI	.AY	OFF	' S
YEAR	TEAM	LEAGUE	GP	TOI	G	Α	PTS	+/-	PIM	PP	SH	GW	S	S%	GP	G	Α	PTS	PIM
2011-12	Loko Yaroslavl	MHL	8	n/a	1	1	2	0	4	n/a	n/a	n/a	n/a	n/a	2	0	0	0	0
2012-13	Loko Yaroslavl	MHL	47	n/a	3	3	6	-1	18	n/a	n/a	n/a	n/a	n/a					
2013-14	Loko Yaroslavl	MHL	45	n/a	3	9	12	33	28	n/a	n/a	n/a	n/a	n/a	7	0	2	2	4
2014-15	Yaroslavl	KHL	16	n/a	0	1	1	3	4	0	0	0	9	0.0	4	0	0	0	0
	HK Ryazan	VHL	11	n/a	1	2	3	3	4	n/a	n/a	n/a	n/a	n/a					
	Loko Yaroslavl	MHL	16	n/a	1	6	7	7	16	n/a	n/a	n/a	n/a	n/a	5	0	0	0	2
2015-16	Yaroslavl	KHL	42	n/a	3	4	7	17	18	0	0	0	49	6.1	5	1	0	1	2
2016-17	Yaroslavl	KHL	54	n/a	3	4	7	8	38	3	0	0	77	3.9	15	1	4	5	14
KHL Totals			112		6	9	15	28	60	3	0	0	135	4.4	24	2	4	6	16
VHL Totals			11		1	2	3	3	4										
MHL Totals			116		8	19	27	39	66						14	0	2	2	6



KALE HOWARTH

KALE HOW-wuhrth

POSITION CENTER **SHOOTS** LEFT

DRAFTED

2017 (Round 5, 148th overall)

HEIGHT 6-5 WEIGHT 207

DOB 06/10/97 **BIRTHPLACE RED DEER, ALBERTA**

CARE	ER RECOI	RD					RE	GUL	AR S	EAS	ON					PL	AY.	OFF	îS
YEAR	TEAM	LEAGUE	GP	TOI	G	Α	PTS	+/-	PIM	PP	SH	GW	S	S %	GP	G	Α	PTS	PIM
2014-15	Red Deer	AMHL	33	n/a	5	6	11	n/a	48	0	0	1	n/a	n/a					
2015-16	Trail	BCHL	53	n/a	12	15	27	n/a	62	5	0	n/a	n/a	n/a					
2016-17	Trail	BCHL	51	n/a	30	29	59	n/a	46	14	2	n/a	n/a	n/a	9	1	1	2	10
BCHL Total	ls		104		42	44	86		108	19	2	2			9	1	1	2	10
AMHL Tota	ls		33		5	6	11		48	0	0	1						•••	



ELVIS MERZLIKINS

EHL-vihs muhrz-LIGH-kihnz

POSITION GOALTENDER CATCHES LEFT

2014 (Round 3, 76th Overall)

HEIGHT 6-3 WEIGHT 187

DOB 04/13/94 BIRTHPLACE RIGA, LATVIA

CARE	ER RECOR	D				REC	ULA	R S	EAS(N					PL	AY()FF	5	
YEAR	TEAM	LEAGUE	GP	W	L	OT	50	GA	SA	SV%	GAA	MIN	GP	W-L	S0	GA	SV%	GAA	MIN
2011-12	Lugano U20	Swiss-Jr	8	n/a	n/a	n/a	n/a	n/a	n/a	n/a	3.52	n/a	3	n/a	n/a	n/a	n/a	5.07	n/a
2012-13	Lugano U20	Swiss-Jr	30	n/a	n/a	n/a	n/a	n/a	n/a	n/a	2.76	n/a	4	n/a	n/a	n/a	n/a	3.84	n/a
2013-14	HC Lugano	Swiss-A	22	11	10	0	1	45	596	.925	2.13	1,269	1	0-0	0	1	.976	.750	80
	Lugano U20	Swiss-Jr	12	n/a	n/a	n/a	n/a	n/a	n/a	n/a	2.07	n/a	10	n/a	n/a	n/a	n/a	1.68	n/a
2014-15	HC Lugano	Swiss-A	22	11	7	1	1	57	659	.913	2.61	1,309	1	0-1	0	2	.857	3.33	37
2015-16	HC Lugano	Swiss-A	46	23	13	4	1	125	1,609	.922	2.76	2,713	15	8-6	0	36	.937	2.32	930
2016-17	HC Lugano	Swiss-A	40	19	16	1	3	116	1,387	.916	2.89	2,408	11	5-5	0	25	.933	2.29	654
Swiss-A To	otals		132	64	46	6	6	343	4,251	.919	2.67	7,699	28	13-12	0	64	.931	2.25	1,701



CARSON MEYER

CAR-sun Mi-ur

POSITION
RIGHT WING
SHOOTS
RIGHT
DRAFTED

2017 (Round 6, 179th Overall)

HEIGHT 5-11 WEIGHT 185 DOB 08/18/97 BIRTHPLACE POWELL, OHIO

CARE	ER RECORI)					RE	GUL	AR S	EAS	ON					PL	.AY	OFF	'S
YEAR	TEAM	LEAGUE	GP	TOI	G	Α	PTS	+/-	PIM	PP	SH	GW	S	S%	GP	G	Α	PTS	PIN
2012-13	Blue Jackets U16	T1EHL U16	40	n/a	10	10	20	n/a	4	3	0	2	n/a	n/a					
2013-14	Blue Jackets U16	T1EHL U16	36	n/a	14	19	33	n/a	18	0	0	4	n/a	n/a					
2014-15	Blue Jackets U18	T1EHL U18	32	n/a	21	30	51	n/a	43	5	1	3	n/a	n/a	4	2	7	9	
	Tri-City	USHL	2	n/a	0	1	1	0	0	0	0	0	3	0.0					
2015-16	Tri-City	USHL	56	n/a	32	19	51	10	47	8	0	2	171	18.7	11	5	6	11	
2016-17	Miami	NCHC	32	n/a	10	16	26	-2	14	1	0	0	61	16.4					
NCAA Total	ls		32		10	16	26	-2	14	1	0	0	61	16.4					
USHL Total	s		58		32	20	52	10	47	8	0	2	174	18.4	11	5	6	11	
T1EHL U18	Totals		32		21	30	51		43	5	1	3			4	2	7	9	
T1EHL U16	Totals		76		24	29	53		22	3	0	6							



ANDREW PEEKE

AN-droo PEEK

POSITION
DEFENSE
SHOOTS
RIGHT
DRAFTED

2016 (Round 2, 34th Overall)

HEIGHT
6-3
WEIGHT
205

DOB 03/17/98 BIRTHPLACE PARKLAND, FLORIDA

CARE	R RECORI)					RE	GUL	AR S	EAS	ON					PL	.AY	OFF	FS
YEAR	TEAM	LEAGUE	GP	TOI	G	Α	PTS	+/-	PIM	PP	SH	GW	S	S %	GP	G	Α	PTS	PIM
2014-15	Selects Hockey	USPHL 18U	28	n/a	8	12	20	n/a	8	n/a	n/a	n/a	n/a	n/a	4	1	1	2	2
2015-16	Green Bay	USHL	56	n/a	4	26	30	7	30	1	0	0	88	4.5	4	1	1	2	2
2016-17	Notre Dame	Hockey East	40	n/a	4	10	14	9	16	0	0	1	56	7.1					
NCAA Total	S		40		4	10	14	9	16	0	0	1	56	7.1					
USHL Totals	5		56		4	26	30	7	30	1	0	0	88	4.5	4	1	1	2	2
USPHL 18U	Totals		28		8	12	20	n/a	8						4	1	1	2	2



KEVIN STENLUND

KEH-vihn STEHN-luhnd

POSITION CENTER SHOOTS RIGHT DRAFTED

2015 (Round 2, 58th overall)

HEIGHT 6-4 WEIGHT 210 DOB 9/20/96 BIRTHPLACE HUDDINGE, SWEDEN

CARE	ER RECORI	D					RE	GUL	AR S	EAS	ON					PI	.AY	OFF	' S
YEAR	TEAM	LEAGUE	GP	TOI	G	Α	PTS	+/-	PIM	PP	SH	GW	S	S%	GP	G	Α	PTS	PIM
2011-12	Botkyrka U20	SuperElit	2	n/a	0	0	0	n/a	0	n/a	n/a	n/a	n/a	n/a	5	3	0	3	4
	Botkyrka U18	Sweden-U18	16	n/a	24	15	39	n/a	44	n/a	n/a	n/a	n/a	n/a	5	4	4	8	20
2012-13	HV71 U18	Sweden-U18	5	n/a	1	2	3	-2	0	n/a	n/a	n/a	n/a	n/a					
2013-14	HV71 U18	Sweden-U18	9	n/a	8	3	11	n/a	4	n/a	n/a	n/a	n/a	n/a					
	HV71 U20	SuperElit	29	n/a	4	5	9	6	16	n/a	n/a	n/a	n/a	n/a	7	1	1	2	0
2014-15	HV71	SHL	17	n/a	1	0	1	-3	2	0	0	0	7	14.3					
	HV71 U20	SuperElit	36	n/a	14	22	36	4	16	n/a	n/a	n/a	n/a	n/a	6	1	3	4	4
2015-16	HV71	SHL	43	n/a	1	1	2	-6	20	0	0	0	26	3.8	6	1	0	1	2
	HC Vita Hasten	Allsvenskan	1	n/a	0	0	0	-1	0	n/a	n/a	n/a	n/a	n/a					
	HV71 Jr	SuperElit	17	n/a	5	19	24	11	31	n/a	n/a	n/a	n/a	n/a					
2016-17	HV71	SHL	48	n/a	13	7	20	9	16	2	0	2	75	17.3	16	4	6	10	6
	Vasterviks IK	Allsvenskan	2	n/a	1	3	4	2	2	n/a	n/a	n/a	n/a	n/a					
	HV71 J20	SuperElit	3	n/a	2	1	3	-4	12	n/a	n/a	n/a	n/a	n/a					
SHL Totals		-	108		15	8	23	0	38	2	0	2	108	13.9	22	5	9	14	10
Allsvenska	n Totals		3		1	3	4	1	2										
SuperElit To	otals		87		25	47	72	17	75						18	5	4	9	8
Sweden-U1	8 Totals		30		33	20	53		48						5	4	4	8	20





ROBBIE STUCKER

rah-BEE stuh-kur

POSITION
DEFENSE
SHOOTS
RIGHT
DRAFTED

2017 (Round 7, 210th overall)

HEIGHT
6-3
WEIGHT
179

DOB 09/30/98 BIRTHPLACE ST. PAUL, MINNESOTA

CARE	ER RECORI						RE	GUL	AR S	EAS	ON					PL	.AY	OFF	75
YEAR	TEAM	LEAGUE	GP	TOI	G	Α	PTS	+/-	PIM	PP	SH	GW	S	S%	GP	G	Α	PTS	PIM
2013-14	St. Thomas	USHS	12	n/a	0	1	1	n/a	0	n/a	n/a	n/a	n/a	n/a					
2014-15	St. Thomas	USHS	25	n/a	6	12	18	n/a	10	n/a	n/a	n/a	n/a	n/a	3	0	0	0	(
2015-16	St. Thomas	USHS	25	n/a	3	18	21	n/a	16	n/a	n/a	n/a	n/a	n/a	3	1	3	4	(
	Team Southeast	USHS	21	n/a	0	8	8	n/a	30	n/a	n/a	n/a	n/a	n/a					
2016-17	St. Thomas	USHS	25	n/a	8	32	40	n/a	20	n/a	n/a	n/a	n/a	n/a	3	2	5	7	2
	Team Southeast	USHS	19	n/a	0	13	13	n/a	40	n/a	n/a	n/a	n/a	n/a	3	1	3	4	4
USHS Total	.s		127		17	84	101	n/a	116						12	4	11	15	



DANIL TARASOV

DAN-ihl TAIR-ah-sawv

POSITION
GOALTENDER
CATCHES
LEFT
DRAFTED

2017 (Round 3, 86th overall)

HEIGHT
6-4
WEIGHT
181

DOB 03/27/99 BIRTHPLACE NOVOKUZNETSK, RUSSIA

CARE	ER RECOR	D				REC	ULA	R SE	:AS(N					PL	AY	OFF	5	
YEAR	TEAM	LEAGUE	GP	W	L	OT	S0	GA	SA	SV%	GAA	MIN	GP	W-L	S0	GA	SV%	GAA	MIN
2014-15	Salavat Yulaev	Russia U17	1	n/a	n/a	n/a	n/a	n/a	n/a	.848	n/a	n/a							
	Salavat Yulaev	Russia U16	23	n/a	n/a	n/a	n/a	n/a	n/a	.936	n/a	n/a							
2015-16	Tolpar Ufa	MHL	9	3	0	n/a	0	12	147	.918	2.55	282	2	0-2	0	2	.933	1.52	79
	Salavat Yulaev	Russia U17	20	n/a	n/a	n/a	n/a	n/a	n/a	.946	n/a	n/a							
2016-17	Tolpar Ufa	MHL	DNP	- Injure	ed														
MHL Totals	5		9	3	0		0	12	147	.918	2.55	282	2	0-2	0	2	.933	1.52	79
Russia U17	' Totals		21																
Russia U16	Totals		23							.936									



ALEXANDRE TEXIER

al-ehx-AN-duhr tehx-EE-ay

POSITION
CENTER
SHOOTS
LEFT
DRAFTED

2017 (Round 2, 45th overall)

HEIGHT 6-0 WEIGHT 185 DOB 09/13/99 BIRTHPLACE GRENOBLE, FRANCE

CARE	ER RECOR	D					RE	GUL	AR S	EAS	ON					PI	LAY	OFF	' S
YEAR	TEAM	LEAGUE	GP	TOI	G	Α	PTS	+/-	PIM	PP	SH	GW	S	S%	GP	G	Α	PTS	PIM
2013-14	Grenoble U18	France U18	8	n/a	7	4	11	n/a	4	n/a	n/a	n/a	n/a	n/a					
2014-15	Grenoble U18	France U18	17	n/a	16	18	34	n/a	32	n/a	n/a	n/a	n/a	n/a	6	6	6	12	6
2015-16	Grenoble U22	France U22	11	n/a	9	8	17	n/a	14	n/a	n/a	n/a	n/a	n/a					
	Grenoble U18	France U18	17	n/a	40	30	70	n/a	26	n/a	n/a	n/a	n/a	n/a	6	9	12	21	10
2016-17	Grenoble	France	40	n/a	10	9	19	-1	69	4	0	2	73	13.7	12	5	5	10	12
France Tot	als		40		10	9	19	-1	69	4	0	2	73	13.7	12	5	5	10	12
France U22	? Totals		11		9	8	17		14										
France U18	Totals		42		63	52	115		62						12	15	18	33	16



PETER THOME

PEE-tuhr TOW-mee

POSITION
GOALTENDER
CATCHES
LEFT
DRAFTED

2016 (Round 6, 155th overall)

HEIGHT
6-4
WEIGHT
202

DOB 5/24/97 BIRTHPLACE MINNEAPOLIS, MINNESOTA

CARE	ER RECOI	RD.				REG	ULA	R S	EAS(N					PL	AY	DFF	S	
YEAR	TEAM	LEAGUE	GP	W	L	ОТ	S0	GA	SA	SV%	GAA	MIN	GP	W-L	S0	GA	SV%	GAA	MIN
2013-14	Chicago	T1EHLU16	17	7	10	0	0	67	533	.874	4.10	883							
2014-15	Chicago	T1EHLU18	19	12	5	1	3	35	509	.931	1.90	996	2						2.39
2015-16	Aberdeen	NAHL	47	17	21	9	4	113	1,590	.929	2.43	2,788							
	Omaha	USHL	1	0	1	0	0	1	10	.900	1.89	32							
2016-17	Omaha	USHL	14	7	3	1	0	44	344	.872	3.56	741							
	Chicago	USHL	5	3	1	1	0	11	124	.911	2.37	278							
	Waterloo	USHL	15	11	4	0	1	41	410	.900	2.74	898	2	0-0	0	3	.800	4.89	37
USHL Total	S		35	21	9	2	1	97	888	.891	2.99	1,949	2	0-0	0	3	.800	4.89	37
NAHL Total	ls		47	17	21	9	4	113	1,590	.929	2.43	2,788							





VEETI VAINIO

vee-eh-TAY VIGH-n'yoh

POSITION
DEFENSE
SHOOTS
RIGHT
DRAFTED

2015 (Round 5, 141st overall)

HEIGHT 6-2 WEIGHT 181 DOB 6/16/97 BIRTHPLACE ESPOO, FINLAND

CARE	ER RECO	SD					RE	GUL	AR S	EAS	ON					PI	.AY	OFF	FS
YEAR	TEAM	LEAGUE	GP	TOI	G	Α	PTS	+/-	PIM	PP	SH	GW	S	S %	GP	G	Α	PTS	PIM
2012-13	Blues U18	Finland-U18	27	n/a	2	9	11	n/a	30	n/a	n/a	n/a	n/a	n/a					
2013-14	Blues U20	Jr. A SM-liiga	35	n/a	9	14	23	21	46	n/a	n/a	n/a	n/a	n/a	11	5	5	10	2
2014-15	Blues	Liiga	2	n/a	0	1	1	0	0	0	0	0	4	0.0	1	0	0	0	0
	Blues U20	Jr. A SM-liiga	42	n/a	13	31	44	22	42	n/a	n/a	n/a	n/a	n/a	5	2	5	7	4
2015-16	Blues	Liiga	30	n/a	0	4	4	-2	47	0	0	0	90	0.0					
	KeuPa HT	Mestis	6	n/a	1	4	5	2	18	n/a	n/a	n/a	n/a	n/a					
	Blues Jr.	Jr Liiga	1	n/a	0	0	0	0	0	n/a	n/a	n/a	n/a	n/a	2	2	0	2	2
2016-17	KooKoo	Liiga	7	n/a	0	1	1	-3	4	0	0	0	7	0.0					
	Peliitat	Mestis	2	n/a	1	1	2	2	2	n/a	n/a	n/a	n/a	n/a					
Liiga Totals	s		39		0	6	6	-5	51	0	0	0	101	0.0	1	0	0	0	0
Mestis Tota	als		8		2	5	7	4	20										
Jr. A SM-lii	iga Totals		78		22	45	67	43	88						18	9	10	19	8
Finland-U1	18 Totals		27		2	9	11	n/a	30										



DANIEL ZAAR

DAN-yehl ZAHR

POSITION
RIGHT WING
SHOOTS
RIGHT

DRAFTED

2012 (Round 6, 152nd overall)

HEIGHT 5-11 WEIGHT 177 DOB 04/24/94 BIRTHPLACE HELSINGBORG, SWEDEN

CARE	ER RECOR	D					RE	GULI	AR S	EAS	ON					PI	.AY	OFF	15
YEAR	TEAM	LEAGUE	GP	TOI	G	Α	PTS	+/-	PIM	PP	SH	GW	S	S%	GP	G	Α	PTS	PIM
2010-11	Rogle Jr.	Swe-Jr.	26	n/a	3	3	6	n/a	14	n/a	n/a	n/a	n/a	n/a	3	0	0	0	(
	Rogle U-18	Swe-U18	23	n/a	16	18	34	n/a	4	n/a	n/a	n/a	n/a	n/a					
2011-12	Rogle Jr.	Swe-Jr.	44	n/a	14	24	38	6	28	n/a	n/a	n/a	n/a	n/a	7	5	3	8	;
	Rogle U-18	Swe-U18	7	n/a	6	6	12	8	0	n/a	n/a	n/a	n/a	n/a					
2012-13	Rogle	SHL	25	n/a	2	1	3	-4	0	n/a	n/a	n/a	n/a	n/a	7	1	0	1	
	Karlskoga	Allsvenskan	21	n/a	2	8	10	3	4	n/a	n/a	n/a	n/a	n/a	6	2	1	3	
	Rogle Jr.	Swe-Jr.	17	n/a	11	8	19	7	6	n/a	n/a	n/a	n/a	n/a	1	0	0	0	
2013-14	Rogle	Allsvenskan	68	n/a	22	36	58	n/a	44	n/a	n/a	n/a	n/a	n/a	16	6	16	22	1
2014-15	Lulea	SHL	55	n/a	9	18	27	-4	18	n/a	n/a	n/a	n/a	n/a	9	2	2	4	
2015-16	Lake Erie	AHL	71	n/a	21	22	43	-6	22	4	0	2	207	10.1	17	7	5	12	
2016-17	Cleveland	AHL	55	n/a	8	22	30	-13	24	3	0	2	150	5.3					
AHL Totals			126		29	44	73	-19	46	7	0	4	357	8.1	17	7	5	12	
SHL Totals			80		11	19	30	-8	18						16	3	2	5	
Allsvenska	n Totals		89		24	44	68		48						22	8	17	25	1
Sweden Jr.	Totals		87		28	35	63		48						11	5	3	8	1
Sweden U-	18 Totals		30		22	24	46		4										



CLEVELAND MONSTERS

Quicken Loans Arena / 1 Center Ice / Cleveland, Ohio 44115 clevelandmonsters.com/ p: 413.739.4625 / f: 413.739.3389

DIRECTORY



Majority Owner:	Dan Gilbert
General Manager:	Bill Zito
Assistant General Manager:	Blake Geoffrion
Head Coach:	John Madden
Assistant Coach:	Steve McCarthy
Goaltending Coach:	Manny Legace
Strength & Conditioning Coach:	Kevin Schmalzried
Video Scout:	Austin Powell
Head Athletic Trainer:	Tom Bourdon
Equipment Manager:	Dustin Halstead
Head Team Physician:	
Head Orthopedic Surgeon:	

Director of Hockey Affairs, Team Services:	Jock Callander
VP of Marketing & Communications:	Pam Frasco
VP of Broadcasting:	Dave Dombrowski
Sr. Director of Game Presentation:	Matt Bettinger
Sr. Director of Ticket Sales & Service:	Matt Kalister
Director of Corporate Partnership Sales & Serv	ice: Greg Prymicz
Business Development Specialist:	Kent Petrunger

Home Arena: Quicken Loans Arena Capacity: 20,500

John Madden was named head coach of the Columbus Blue Jackets' American Hockey League affiliate, the Cleveland Monsters, on August 29, 2016 and led the club to a 39-29-4-4 record in his first season behind the bench.

He spent three seasons as an assistant coach with Florida and helped the Panthers win an Atlantic Division title in 2015-16 after posting franchise bests in wins and points with a 47-26-9 record (103 points). After going 29-45-8 (66 pts.) in 2013-14, Florida went 85-55-24 (.591 point percentage) over the past two seasons.

The Toronto, Ontario native was originally hired by Florida as a pro scout on September 26, 2013 before being named an assistant coach with the Panthers on November 8, 2013. Prior to joining the club, he served on the Montreal Canadiens scouting staff in 2012-13.

Madden completed a 13-year NHL playing career in 2011-12, helping the Panthers capture a Southeast Division championship. The center registered 165-183-348 with 219 penalty minutes and a +20 plus/minus rating in 898 career games with the Panthers, Minnesota Wild, Chicago Blackhawks and New Jersey Devils from 1998-2012. He helped the Devils capture Stanley Cups in 2000 and 2003 and won his third with the Blackhawks in 2010. He was awarded the Frank J. Selke Trophy as the NHL's best defensive forward in 2000-01 and was runner-up for the award in 2002-03, 2003-04 and 2007-08.

Madden also recorded 58-96-154 with 84 penalty minutes in 149 career AHL games with the Albany River Rats from 1997-99. Prior to turning pro, he collected 80-100-180 and 123 penalty minutes in 160 games at the University of Michigan from 1993-97. He helped the Wolverines capture the NCAA championship in 1996 and the CCHA championship in 1994, 1996 and 1997. He was named a Hobey Baker Award finalist in 1996-97 after tallying career highs in assists and points with 26-37-63 in 42 contests.

OPPONENT

DAY

OPPONENT

DEC DAY

2017-18 SCHEDULE

DAY OPPONENT

001	DAI	OI I OILLIAI	DLO	DAI	OI I OILLIAI	I LD	DAI	OI I OILLIAI
7	Sat.	ROCKFORD	23	Sat.	MILWAUKEE	23	Fri.	STOCKTON
13	Fri.	@ Manitoba	29	Fri.	@ Grand Rapids			
15	Sun	@ Manitoba	30	Sat.	GRAND RAPIDS	MAR	DAY	OPPONENT
21	Sat.	SAN JOSE				2	Fri.	TUCSON
22	Sun	SAN JOSE	JAN	DAY	OPPONENT	4	Sun	TUCSON
27	Fri.	ONTARIO	2	Tue.	@ Rockford	6	Tue.	@ San Diego
28	Sat.	ONTARIO	3	Wed.	@ Chicago	9	Fri.	@ San Jose
31	Tue.	ROCKFORD	6	Sat.	@ Rockford	10	Sat.	@ San Jose
			7	Sun	@ lowa	11	Sun	@ Stockton
NOV	DAY	OPPONENT	10	Wed.	@ Milwaukee	14	Wed.	@ Ontario
3	Fri.	@ Tucson	12	Fri.	@ Grand Rapids	16	Fri.	@ Texas
4	Sat.	@ Tucson	13	Sat.	@ Grand Rapids	18	Sun	@ San Antonio
11	Sat.	@ lowa	17	Wed.	ROCKFORD	20	Tue.	CHICAGO
12	Sun	@ Iowa	19	Fri.	ROCKFORD	22	Thu.	CHICAGO
15	Wed.	MILWAUKEE	21	Sun	@ Chicago	24	Sat.	SAN DIEGO
18	Sat.	MILWAUKEE	23	Tue.	@ Milwaukee	25	Sun	SAN DIEGO
22	Wed.	@ Milwaukee	25	Thu.	IOWA	28	Wed.	@ Stockton
24	Fri.	TEXAS	27	Sat.	IOWA	30	Fri.	@ San Diego
25	Sat.	TEXAS				31	Sat.	@ Ontario
30	Thu.	@ Manitoba	FEB	DAY	OPPONENT			
			1	Thu.	GRAND RAPIDS	APR	DAY	OPPONENT
DEC	DAY	OPPONENT	3	Sat.	GRAND RAPIDS	3	Tue.	@ lowa
2	Sat.	@ Manitoba	4	Sun	GRAND RAPIDS	4	Wed.	@ Milwaukee
8	Fri.	CHICAGO	9	Fri.	MANITOBA	6	Fri.	SAN ANTONIO
9	Sat.	CHICAGO	11	Sun	MANITOBA	8	Sun	SAN ANTONIO
14	Thu.	@ San Antonio	13	Tue.	@ Rockford	12	Thu.	MANITOBA
16	Sat.	@ Texas	15	Thu.	@ Chicago	13	Fri.	MANITOBA
18	Mon.	IOWA	17	Sat.	@ Rockford	14	Sat.	@ Grand Rapids
20	Wed.	IOWA	18	Sun	@ Chicago			
22	Fri.	MILWAUKEE	21	Wed.	STOCKTON			

2016-17 AHL STANDINGS

EASTERN CONFERENCE

ATLANTIC	GP	W	L	OTL	SOL	GF	GA	PTS
Wilkes-Barre/Scranton	76	51	20	3	2	247	170	107
Lehigh Valley	76	48	23	5	0	260	219	101
Hershey	76	43	22	8	3	252	211	97
Providence	76	43	23	6	4	229	188	96
Bridgeport	76	44	28	3	1	220	212	92
Springfield	76	32	33	9	2	197	206	75
Hartford	76	24	46	4	2	194	280	54
NORTH	GP	W	L	OTL	SOL	GF	GA	PTS
	OI.	VV		UIL	JUL	O1	07	
Syracuse	76	38	24	7	7	232	227	90
			_					
Syracuse	76	38	24	7	7	232	227	90
Syracuse Toronto	76 76	38 42	24 29	7 4	7	232 245	227 207	90 89
Syracuse Toronto Albany	76 76 76	38 42 39	24 29 32	7 4 2	7 1 3	232 245 204	227 207 206	90 89 83
Syracuse Toronto Albany St. John's	76 76 76 76	38 42 39 36	24 29 32 30	7 4 2 8	7 1 3 2	232 245 204 216	227 207 206 220	90 89 83 82

WESTERN CONFEDENCE

	MF2I	ERN	LU	NFEI	KENU	L		
CENTRAL	GP	W	L	OTL	SOL	GF	GA	PTS
Chicago	76	44	19	8	5	251	200	101
Grand Rapids	76	47	23	1	5	251	190	100
Milwaukee	76	43	26	4	3	225	215	93
Charlotte	76	39	29	7	1	212	208	86
CLEVELAND	76	39	29	4	4	195	198	86
lowa	76	36	31	7	2	182	196	81
Manitoba	76	29	37	5	5	197	242	68
Rockford	76	25	39	9	3	175	246	62
PACIFIC	GP	w	L	OTL	SOL	GF	GA	PTS
San Jose	68	43	16	4	5	232	176	95
San Diego	68	43	20	3	2	221	178	91
Ontario	68	36	21	10	1	199	190	83
Stockton	68	34	25	7	2	212	192	77
Bakersfield	68	33	29	5	1	200	188	72
Tucson	68	29	31	8	0	187	237	66
Texas	76	34	37	1	4	224	265	73
San Antonio	76	27	42	5	2	184	240	61

HL AFFILIATE

2016-17 FINAL STATISTICS - CLEVELAND MONSTERS

									-						
No.	Player		Pos	GP	G	Α	Р	+/-	PIM	PP	SH	GW	OT	S	S%
22	Sonny Milano		LW	63	18	29	47	-5	24	5	2	1	0	143	12.6
18	T.J. Tynan		С	72	12	29	41	14	34	5	2	2	1	113	10.6
37	Markus Hannikainen		LW	57	19	18	37	6	22	6	2	2	Ö	177	10.7
27	Daniel Zaar		RW	55	8	22	30	-13	24	3	0	2	Ö	150	5.3
14	Dean Kukan		D	72	4	25	29	-7	43	2	0	0	Ö	95	4.2
29	Oliver Biorkstrand +		RW	37	14	12	26	- <i>1</i>	6	4	0	2	0	105	13.3
										-			-		
25	Alex Broadhurst		C	52	11	14	25	0	23	5	0	2	0	74	14.9
5	John Ramage		D	69	4	21	25	1	67	1	0	3	1	130	3.1
20	Justin Scott *		C	58	13	10	23	0	55	1	0	1	0	110	11.8
64	Jordan Maletta *		С	76	12	11	23	3	69	0	2	0	0	128	9.4
12	Ryan Craig		LW	71	11	11	22	-6	25	5	0	3	0	86	12.8
2	Joe Pendenza		С	62	9	12	21	-6	6	0	1	2	0	93	9.7
26	Jaime Sifers		D	74	6	14	20	-5	74	0	0	3	2	112	5.4
7	Nick Moutrey		LW	61	8	9	17	-8	42	0	1	1	0	91	8.8
28	Zac Dalpe	IA	RW	12	2	0	2	0	0	0	0	0	0	40	5.0
		CLE		20	8	6	14	-2	22	3	Ö	3	1	50	16.0
		TOT		32	10	6	16	-2	22	3	Ö	3	1	90	11.1
23	Marc-Andre Bergeron	101	D	22	5	8	13	-2	8	2	0	2	i	45	11.1
8	Aaron Palushaj +		RW	28	3	9	12	3	24	0	0	0	Ö	50	6.0
		CA	D	26 15		3	4	3 7		0	-	_	0	22	4.5
6	Ryan Stanton	SA	U		1				29	-	0	0	-		
		CLE		33	1	7	8	12	40	0	0	0	0	41	2.4
		TOT		48	2	10	12	19	69	0	0	0	0	63	3.2
13	Alex Petan *+	IA	RW	5	1	1	2	1	0	0	0	0	0	9	11.1
		CLE		14	2	4	6	-2	6	0	0	0	0	21	9.5
		TOT		19	3	5	8	-1	6	0	0	0	0	30	10.0
19	Cody Goloubef +		D	16	2	5	7	4	22	0	0	0	0	38	5.3
4	Blake Siebenaler *		D	43	3	3	6	-14	10	0	0	1	0	62	4.8
3	Dillon Heatherington +		D	38	1	5	6	-8	30	0	0	0	0	72	1.4
24	Oleg Yevenko		D	49	0	6	6	6	90	0	0	0	0	29	0.0
11	Akim Aliu +		RW	13	3	2	5	1	19	Ō	Ö	Ō	Ō	20	15.0
44	Brett Gallant		LW	50	3	2	5	-7	128	Ö	Ö	Ö	Ö	40	7.5
19	Sam Vigneault *		C	16	1	4	5	ó	8	1	0	Ö	Ö	20	5.0
13	Vitaly Abramov *		RW	4	1	3	4	3	2	Ö	0	0	0	5	20.0
21			C		Ö	3	3	-11		0	0	_	0	32	0.0
	Paul Bittner *			31	-				10	-		0	-		
8	Kyle Thomas +		RW	12	1	1	2	-3	4	0	0	1	0	14	7.1
34	Jacob Graves		D	19	1	1	2	-1	29	0	0	0	0	12	8.3
17	Joe Devin +	SA	LW	3	0	0	0	0	4	0	0	0	0	0	0.0
		CLE		17	1	1	2	-1	2	0	0	0	0	16	6.3
		TOT		20	1	1	2	-1	6	0	0	0	0	16	6.3
11	Dalton Prout +		D	7	0	2	2	4	6	0	0	0	0	9	0.0
31	Anton Forsberg		G	51	0	2	2	0	4	0	0	0	0	0	0.0
96	Dante Salituro *+		RW	5	1	0	1	-3	2	0	0	1	0	4	25.0
19	Shawn Szydlowski +		RW	7	1	0	1	3	2	0	0	0	0	6	16.7
16	Miles Koules *	ONT	С	2	0	0	0	-1	2	0	0	0	0	1	0.0
		CLE		7	1	Ō	1	1	6	Ō	Ö	Ō	Ō	5	20.0
		TOT		9	i	Ö	1	Ö	8	Ö	Ö	Ö	Ö	6	16.7
11	Gabriel Carlsson *+	101	D	3	Ö	1	i	2	2	Ö	0	Ö	Ö	4	0.0
55	Frank Hora *+		D	3	0	1	1	0	4	0	0	0	0	1	0.0
17	Ryan Collins *		D	5	0	1	1	4	2	0	0	0	0	9	0.0
17	Sheldon Brookbank +		D	6	0	1	1		2	0	0	0	0	3	0.0
					_	-	-	-1		-			-		
41	Michael Houser +		G	1	0	0	0	0	0	0	0	0	0	0	0.0
2	Scott Harrington +		D	2	0	0	0	1	0	0	0	0	0	4	0.0
55	Kole Sherwood *		RW	2	0	0	0	0	2	0	0	0	0	3	0.0
6	Keith Aulie +		D	3	0	0	0	-1	2	0	0	0	0	4	0.0
3	Scott Savage *		D	3	0	0	0	-1	0	0	0	0	0	1	0.0
13	Mike Brown +		RW	11	0	0	0	-2	2	0	0	0	0	10	0.0
39	Brad Thiessen		G	12	0	0	0	0	0	0	0	0	0	0	0.0
70	Joonas Korpisalo +		G	16	0	0	0	0	2	0	0	0	0	0	0.0
	BENCH			76	7	0	0	0	22	0	0	0	0	7	100.0
	TOTALS			76	195	315	503	-42	1,028	43	10	32	6	2244	8.4
				. •	.,,	- 10			.,-=-			7=	•		31 -7
NO.	GOALTENDER	GP	MIN		w	L	ОТ	S0	SA		SV	SV%	GA	GAA	
31	Anton Forsberg	51	2976:		27	17	4	4	1526		1413	0.926	113	2.28	
39	Brad Thiessen	12	665:4		5	6	1	3	344		318	0.726	26	2.26	
70		16	935:2		5 7	6	3	0	344 451		409	0.924	42	2.69	
	Joonas Korpisalo +				-			-							
41	Michael Houser +	1	20:00		0	0	0	0	4		3	0.750	1	3.00	
	Empty Net	00	37:51		0	0	0	0	12		0	0	12	0.54	
	Totals	80	4636:0	JU	39	29	8	7	2337		2143	0.917	194	2.51	

+ Inactive * Rookie

2016-17 SEASON IN REVIEW



	EΔS	STF	RN	CC	אנ	661	ENG	Œ					WE	STE	RN	I CI	nN	FEF	REN	CE
ATLANTIC	RANK	GP	w	L	ОТ	GF	GA	PTS			CEN.	ΓRAL	RANK	GP	W	L	ОТ	GF	GA	PTS
Montreal	[4]	82	47	26	9	226	200	103			Chica		[1]	82	50	23	9	244	213	109
Ottawa Boston	[6] [7]	82 82	44 44	28 31	10 7	212 234	214 212	98 95			Minn St Lo	esota	[2] [5]	82 82	49 46	25 29	8 7	266 235	208 218	106 99
Toronto	[8]	82	40	27	15	251	242	95			Nash		[8]	82	41	29	12	240	224	94
Tampa Bay	[10]	82	42	30	10	234	227	94			Winn		[9]	82	40	35	7	249	256	87
Florida Detroit	[13] [14]	82 82	35 33	36 36	11 13	210 207	237 244	81 79			Dalla Colo		[11] [14]	82 82	34 22	37 56	11 4	223 166	262 278	79 48
Buffalo	[15]	82	33	37	12	201	237	78			Coto	auu	[14]	02	22	30	4	100	270	40
METROPOLIT		GP	W	L	ОТ	GF	GA	PTS			PACI	FIC	RANK	GP	w	L	ОТ	GF	GA	PTS
Washington Pittsburgh	[1] [2]	82 82	55 50	19 21	8 11	263 282	182 234	118 111			Anah		[3]	82	46	23	13	223	200	105
Columbus	[3]	82	50 50	24	8	249	195	108			Edm San .	onton Iose	[4] [6]	82 82	47 46	26 29	9 7	247 221	212 201	103 99
NY Rangers	[5]	82	48	28	6	256	220	102			Calg		[7]	82	45	33	4	226	221	94
NY Islanders	[9] [11]	82 82	41 39	29 33	12 10	241 219	242 236	94 88				Angeles	[10]	82	39	35	8	201	205	86
Philadelphia Carolina	[12]	82	36	აა 31	15	219	236	87			Arizo	na ouver	[12] [13]	82 82	30 30	42 43	10 9	197 182	260 243	70 69
New Jersey	[16]	82	28	40	14	183	244	70			Valic	ouvei	[13]	02	30	45	,	102	243	07
2016-17	7 NHL	. LE	AD	ER	5															
INDIVIDUAL S	CORING L		RS FEAM			GP	TOI/G		G	Α	PTS	+/-	PIM		P	SHG	G.	w	S	C 0/.
1 Connor M	1cDavid		EDM			82	21:07		30	70	100	27	26		3	1	- (5	251	<u>\$%</u> 12.0
2 Sidney Cı			PIT CHI			75 82	19:52		44	45 55	89 89	17	24 32		4	0		5 5	255 292	17.3
Patrick K 4 Nicklas E	ane Backstrom		WSH			82 82	21:23 18:15		34 23	55 63	89 86	11 17	32 38		7 8	0		5 5	162	11.6 14.2
5 Nikita Ku			TBL			74	19:26		40	45	85	13	38		7	0		7	246	16.3
Brad Mar 7 Mark Sch			BOS WPG			80 79	19:26 20:33		39 32	46 50	85 82	18 18	81 38		9 7	3 0		3 5	226 160	17.3 20.0
8 Leon Dra			EDM			82	18:53		29	48	77	7	20		0	0		5	172	16.9
9 Brent Bu 10 Vladimir	rns Tarasenko	ı	SJS STL			82 82	24:51 18:28		29 39	47 36	76 75	19 -1	40 12		8 9	0		5 3	320 286	9.1 13.6
11 Artemi P			CHI			82	19:28		31	43	74	1,8	21		9	0		5	211	14.7
Blake Wh 13 Ryan Get			WPG ANA			82 74	20:08 21:04		26 15	48 58	74 73	6 7	47 49		5 6	2		4 3	259 138	10.0 10.9
14 Evgeni M	alkin		PIT			62	18:37		33	39	72	18	77		1	0		5	191	17.3
Tyler Seg Victor He			DAL TBL			82 79	18:27 24:30		26 16	46 56	72 72	-15 3	22 47		1 4	0		4 5	301 166	8.6 9.6
17 Erik Karl	sson		OTT			77	26:50		17	54	71	10	28		4	Ō	į	5	218	7.8
18 David Pas Phil Kess			BOS PIT			75 82	17:58 17:56		34 23	36 47	70 70	11 3	34 20		0 8	0		6 4	262 229	13.0 10.0
20 Auston M	latthews *		TOR			82	17:37		40	29	69	2	14		8	Ō	8	3	279	14.3
Alex Ove Jamie Be			WSH DAL			82 77	18:21 19:22		33 26	36 43	69 69	6 -9	50 66		7	0 1		7 4	313 201	10.5 12.9
Mikael G	ranlund		MIN			81	18:49		26	43	69	23	12		7	3	4	4	177	14.7
24 Joe Pave Henrik Zo			SJS DET			81 82	19:07 19:43		29 17	39 51	68 68	11 15	34 22		7 2	1 0		7)	233 195	12.4 8.7
	J																			
DEFENSEMEN RK PLAYER	SCORING		ERS FEAM			GP	TOI/G		G		PTS	+/-	PIM		P	SHG	C	w		C0/
1 Brent Bu	rns		SJS			82	24:51		29	47	76	19	40		8	0	-	5	<u>S</u> 320	<u>S%</u> 9.1
2 Victor He 3 Erik Karl			TBL OTT			79 77	24:30 26:50		16 17	56 54	72 71	3 10	47 28		4 4	0		5 5	166 218	9.6
4 Kevin Sh			WSH			80	19:56		13	43	56	-7	26 47		8	0		2	161	7.8 8.1
5 Duncan M			CHI			80	25:37		6	47 39	53	22	16		2 1	0 0		2	183	3.3
6 Dustin By 7 Justin Sc			WPG PIT			80 78	27:26 20:26		13 12	39 39	52 51	10 27	117 34		3	0		1 1	241 154	5.4 7.8
Torey Kru	ıg		BOS			81	21:36		8	43	51	-10	37		6	0		1	208	3.8
9 Dougie H 10 John Klin			CGY DAL			81 80	19:41 23:21		13 13	37 36	50 49	12 2	64 34		2 4	0		5 3	222 124	5.9 10.5
Roman J	osi		NSH			72	25:04		12	37	49	7	18		7	Ō	•	1	217	5.5
12 Alex Piet 13 Zach Wer			STL CBJ			80 78	25:16 20:54		14 11	34 36	48 47	3 1 7	24 1 4		6 4	0		4 1	181 188	7.7 5.9
14 Nick Led	dy		NYI			81	22:43		11	35	46	-3	12	;	3	0	,	1	137	8.0
15 Rasmus I 16 Drew Dou	Ristolainer Jahty		BUF LAK			79 82	26:28 27:08		6 12	39 32	45 44	-9 8	58 46		1 5	0		2 1	186 181	3.2 6.6
17 Jake Gar	diner		TOR			82	21:32		9	34	43	24	34	:	2	Ō	2	2	127	7.1
18 Shea Wel			MTL			78 75	25:03		17	25	42 42	20	38 24		2	0		4 3	183 152	9.3
Seth Jon Ryan McI			CBJ NYR			75 77	23:24 24:21		12 6	30 36	42 42	6 20	24 37		1 1	U 1		3 1	1 52 153	7.9 3.9
21 Keith Yan	dle		FLA			82	22:02		5	36	41	-6	39	:	2	0	()	178	2.8
22 P.K. Subb Ryan Sub			NSH MIN			66 82	24:24 26:55		10 9	30 31	40 40	-8 34	44 36		3 4	0 1		<u>2</u> 1	142 164	7.0 5.5
,																				

GOALS

RK	PLAYER	TEAM	GP	G
1	Sidney Crosby	PIT	75	44
2	Auston Matthews *	TOR	82	40
	Nikita Kucherov	TBL	74	40
4	Vladimir Tarasenko	STL	82	39
	Brad Marchand	BOS	80	39
6	Jeff Skinner	CAR	79	37
7	Patrick Laine *	WPG	73	36
8	Cam Atkinson	CBJ	80	35
	Max Pacioretty	MTL	81	35
10	Anders Lee	NYI	81	34
	David Pastrnak	BOS	75	34
	Patrick Kane	CHI	82	34

ASSISTS

RK	PLAYER	TEAM	GP	Α
1	Connor McDavid	EDM	82	70
2	Nicklas Backstrom	WSH	82	63
3	Ryan Getzlaf	ANA	74	58
4	Victor Hedman	TBL	79	56
5	Patrick Kane	CHI	82	55
6	Erik Karlsson	OTT	77	54
7	Henrik Zetterberg	DET	82	51
8	Mark Scheifele	WPG	79	50
9	Blake Wheeler	WPG	82	48
	Leon Draisaitl	EDM	82	48
11	Duncan Keith	CHI	80	47
	Ryan Johansen	NSH	82	47
	Phil Kessel	PIT	82	47
	Brent Burns	SJS	82	47

+/- RATING

RK	PLAYER	TEAM	GP	+/-
1	Ryan Suter	MIN	82	34
	Jason Zucker	MIN	79	34
3	David Savard	CBJ	74	33
	Jared Spurgeon	MIN	76	33
5	Brooks Orpik	WSH	79	32
6	Dmitry Orlov	WSH	82	30
7	T.J. Oshie	WSH	68	28
8	Justin Schultz	PIT	78	27
	Mikko Koivu	MIN	80	27
	Connor McDavid	EDM	82	27
11	Ian Cole	PIT	81	26
12	Dennis Seidenberg	NYI	73	25
	Marcus Johansson	WSH	82	25
14	Jake Gardiner	TOR	82	24
	Conor Sheary	PIT	61	24

POWER PLAY GOALS

RK	PLAYER	TEAM	GP	PPG
1	Alex Ovechkin	WSH	82	17
	Brayden Schenn	PHI	79	17
	Nikita Kucherov	TBL	74	17
4	Wayne Simmonds	PHI	82	16
5	Sidney Crosby	NSH	75	14
6	Patrick Eaves	ANA	79	13
	Mike Hoffman	OTT	74	13
8	Nazem Kadri	TOR	82	12
	Shea Weber	MTL	78	12
	Milan Lucic	EDM	82	12
	Jamie Benn	DAL	77	12

POWER DI AV ASSIST

L	JWERFLAI	MODIO	13	
RK	PLAYER	TEAM	GP	PPA
1	Victor Hedman	TBL	79	29
2	Nicklas Backstrom	WSH	82	27
3	Claude Giroux	PHI	82	26
4	Rasmus Ristolainen	BUF	79	24
	Connor McDavid	EDM	82	24
6	Erik Karlsson	OTT	77	23
7	Phil Kessel	PIT	82	22
8	Shayne Gostisbehere	PHI	76	21
	Alexander Wennberg	CBJ	80	21
10	Ryan Johansen	NSH	82	19
	Torey Krug	BOS	81	19
	Kevin Shattenkirk	WSH	80	19

POWER PLAY POINTS

RK	PLAYER	TEAM	GP	PPP
1	Nicklas Backstrom	WSH	82	35
2	Victor Hedman	TBL	79	33
3	Nikita Kucherov	TBL	74	32
4	Claude Giroux	PHI	82	31
5	Phil Kessel	PIT	82	30
6	Tyler Seguin	DAL	82	29
7	Brayden Schenn	PHI	79	28
8	Connor McDavid	EDM	82	27
	Erik Karlsson	OTT	77	27
	Kevin Shattenkirk	WSH	80	27
	Leon Draisaitl	EDM	82	27

SHORTHANDED GOALS

RK	PLAYER	TEAM	GP	SHG
1	Viktor Arvidsson	NSH	80	5
2	Zack Smith	0TT	74	4
	Zach Hyman *	TOR	82	4
	Joel Armia	WPG	57	4
5	Cam Atkinson	CBJ	82	3
	Filip Forsberg	NSH	82	3
	Dominic Moore	BOS	82	3
	Andrew Cogliano	ANA	82	3
	Colton Sceviour	FLA	80	3
	Matt Calvert	CBJ	65	3
	Mikael Granlund	MIN	81	3
	J.T. Miller	NYR	82	3
	Brad Marchand	BOS	80	3

SHORTHANDED ASSISTS

RK	PLAYER	TEAM	GP	SHA
1	Kevin Hayes	NYR	76	6
2	Elias Lindholm	CAR	72	4
3	Patrice Bergeron	BOS	79	3
	Mikael Backlund	CGY	81	3
	Jaccob Slavin	CAR	82	3
	Derek MacKenzie	FLA	82	3

SHORTHANDED POINTS

RK	PLAYER	TEAM	GP	SHP
1	Kevin Hayes	NYR	76	7
	Viktor Arvidsson	NSH	80	7
3	Elias Lindholm	CAR	72	5
	Derek MacKenzie	FLA	82	5
	Brad Marchand	BOS	80	5
6	Jaccob Slavin	CAR	82	4
	Dominic Moore	BOS	82	4
	Andrew Cogliano	ANA	82	4
	Colton Sceviour	FLA	80	4
	Matt Calvert	CBJ	65	4
	Mikael Granlund	MIN	81	4
	J.T. Miller	NYR	82	4
	Zack Smith	OTT	74	4
14	Zach Hyman *	TOR	82	4
15	Joel Armia	WPG	57	4

GAME-WINNING GOALS

RK	PLAYER	TEAM	GP	G
1	Rickard Rakell	ANA	71	10
2	Jeff Carter	LAK	82	9
	Cam Atkinson	CBJ	82	9
	Filip Forsberg	NSH	82	9
5	Mike Hoffman	OTT	74	8
	Brad Marchand	BOS	80	8
	Eric Staal	MIN	82	8
	Vladimir Tarasenko	STL	82	8
	Auston Matthews *	TOR	82	8

SHOTS

RK	PLAYER	TEAM	GP	<u>S</u>
1	Brent Burns	SJS	82	320
2	Alex Ovechkin	WSH	82	313
3	Patrice Bergeron	BOS	79	302
4	Tyler Seguin	DAL	82	301
5	Patrick Kane	CHI	82	292
6	Vladimir Tarasenko	STL	82	286
7	Jeff Skinner	CAR	79	281
8	Auston Matthews *	TOR	82	279
9	Max Pacioretty	MTL	81	268
10	David Pastrnak	BOS	75	262

SHOOTING PERCENTAGE

RK	PLAYER	TEAM	GP	G	S	<u>S%</u>
1	T.J. Oshie	WSH	68	33	143	23.1
2	Paul Byron	MTL	81	22	96	22.9
3	Artem Anisimov	CHI	64	22	105	21.0
4	Mark Scheifele	WPG	79	32	160	20.0
5	Rickard Rakell	ANA	71	33	177	18.6
	Marcus Johansson	WSH	82	24	129	18.6
7	Anders Lee	NYI	81	34	191	17.8
8	Patrik Laine *	WPG	73	36	204	17.6
	Bryan Little	WPG	59	21	119	17.6
10	Brad Marchand	BOS	80	39	226	17.3

* = Rookie

2016-17 NHL ROOKIE LEADERS

INDIVIDUAL SCORING LEADERS

RK	PLAYER	TEAM	GP	TOI/G	G	Α	PTS	+/-	PIM	PP	SHG	GW	S	S%
1	Auston Matthews	TOR	82	17:37	40	29	69	2	14	8	0	8	279	14.3
2	Patrik Laine	WPG	73	17:54	36	28	64	7	26	9	0	5	204	17.6
3	William Nylander	TOR	81	16:00	22	39	61	-3	32	9	0	2	205	10.7
	Mitchell Marner	TOR	77	16:48	19	42	61	0	38	4	0	5	176	10.8
5	Sebastian Aho	CAR	82	16:47	24	25	49	-1	26	6	1	4	214	11.2
6	Matthew Tkachuk	CGY	76	14:39	13	35	48	14	105	3	0	2	142	9.2
7	Zach Werenski	CBJ	78	20:54	11	36	47	17	14	4	0	1	188	5.9
8	Brayden Point	TBL	68	17:07	18	22	40	4	14	5	0	2	122	14.8
9	Mikko Rantanen	COL	75	18:03	20	19	39	-25	22	4	0	2	133	15.0
	Brady Skjei	NYR	80	17:27	5	34	39	11	42	0	0	0	127	3.9
11	Connor Brown	TOR	82	16:12	20	16	36	3	10	2	1	4	139	14.4
	Anthony Mantha	DET	60	15:54	17	19	36	10	53	1	0	3	133	12.8
	Nikita Žaitsev	TOR	82	22:01	4	32	36	-22	38	1	0	0	106	3.8
14	Jake Guentzel	PIT	40	15:53	16	17	33	7	10	1	0	0	81	19.8
	Christian Dvorak	ARI	78	15:37	15	18	33	7	22	2	0	1	88	17.0
	Devin Shore	DAL	82	14:08	13	20	33	-4	14	1	0	0	115	11.3
17	Ryan Hartman	CHI	76	12:46	19	12	31	13	70	1	0	4	170	11.2
18	Ivan Provorov	PHI	82	21:58	6	24	30	-7	34	0	0	1	161	3.7
19	Artturi Lehkonen	MTL	73	13:51	18	10	28	-1	8	2	1	3	158	11.4
	Travis Konecny	PHI	70	14:05	11	17	28	-2	49	3	0	0	133	8.3
	Zach Hyman	TOR	82	16:41	10	18	28	2	30	0	4	3	156	6.4
	Nick Schmaltz	CHI	61	13:15	6	22	28	10	6	0	0	0	66	9.1

GOALS

RK	PLAYER	TEAM	GP	G
1	Auston Matthews	TOR	82	40
2	Patrik Laine	WPG	73	36
3	Sebastian Aho	CAR	82	24
4	William Nylander	TOR	81	22
5	Connor Brown	TOR	82	20
	Mikko Rantanen	COL	75	20
7	Ryan Hartman	CHI	76	19
	Mitchell Marner	TOR	77	19
9	Artturi Lehkonen	MTL	73	18
	Brayden Point	TBL	68	18

ASSISTS

RK	PLAYER	TEAM	GP	Α
1	Mitchell Marner	TOR	77	42
2	William Nylander	TOR	81	39
3	Zach Werenski	CBJ	78	36
4	Matthew Tkachuk	CGY	76	35
5	Brady Skjei	NYR	80	34
6	Nikita Zaitsev	TOR	82	32
7	Auston Matthews	TOR	82	29
8	Patrik Laine	WPG	73	28
9	Sebastian Aho	CAR	82	25
10	Ivan Provorov	PHI	82	24

+/- RATING

RK	PLAYER	TEAM	GP	+/-
1	Zach Werenski	CBJ	78	17
2	Tanner Kero	CHI	47	15
3	Matthew Tkachuk	CGY	76	14
4	Ryan Hartman	CHI	76	13
5	Brandon Montour	ANA	27	11
	Brady Skjei	NYR	80	11
7	Jake Dotchin	TBL	35	10
	Lukas Sedlak	CBJ	62	10
	Nick Schmaltz	CHI	61	10
	Anthony Mantha	DET	60	10

POWER PLAY GOALS

RK	PLAYER	TEAM	GP	PPG
1	Patrik Laine	WPG	73	9
	William Nylander	TOR	81	9
3	Auston Matthews	TOR	82	8
4	Sebastian Aho	CAR	82	6
5	Jimmy Vesey	NYR	80	5
	Brayden Point	TBL	68	5
	Pavel Zacha	NJD	70	5
8	Mikko Rantanen	COL	75	4
	Zach Werenski	CBJ	78	4
	Mitchell Marner	TOR	77	4

POWER PLAY ASSISTS

RK	PLAYER	TEAM	GP	PPA
1	Zach Werenski	CBJ	78	17
	Mitchell Marner	TOR	77	17
	William Nylander	TOR	81	17
4	Auston Matthews	TOR	82	13
5	Nikita Zaitsev	TOR	82	11
	Sebastian Aho	CAR	82	11
7	Matthew Tkachuk	CGY	76	10
8	Pavel Zacha	NJD	70	8
9	Brady Skjei	NYR	80	7
	Troy Stecher	VAN	71	7
	Brayden Point	TBL	68	7

POWER PLAY POINTS

_			_	
RK	PLAYER	TEAM	GP	PPP
1	William Nylander	TOR	81	26
2	Zach Werenski	CBJ	78	21
	Mitchell Marner	TOR	77	21
	Auston Matthews	TOR	82	21
5	Sebastian Aho	CAR	82	17
6	Patrik Laine	WPG	73	14
7	Matthew Tkachuk	CGY	76	13
	Pavel Zacha	NJD	70	13
9	Nikita Zaitsev	TOR	82	12
	Brayden Point	TBL	68	12

SHORTHANDED GOALS

RK	PLAYER	TEAM	GP	SHG
1	Zach Hyman	TOR	82	4
2	10 Players			1

SHORTHANDED ASSISTS

RK	PLAYER	TEAM	GP	SHA
1	Joseph Cramarossa	VAN	59	2
2	10 Players			1

SHORTHANDED POINTS

KK	PLAYER	IEAM	GP	SHP
1	Zach Hyman	TOR	82	4
2	Joseph Cramarossa	VAN	59	2
3	Sebastian Aho	CAR	82	2

GAME-WINNING GOALS

RK	PLAYER	TEAM	GP	(
1	Auston Matthews	TOR	82	- 1
2	Jimmy Vesey	NYR	80	
3	Patrik Laine	WPG	73	!
	Mitchell Marner	TOR	77	ļ
5	Ryan Hartman	CHI	76	
	Connor Brown	TOR	82	
	Sebastian Aho	CAR	82	

SHOTS

RK	PLAYER	TEAM	GP	<u>S</u>
1	Auston Matthews	TOR	82	279
2	Sebastian Aho	CAR	82	214
3	William Nylander	TOR	81	205
4	Patrik Laine	WPG	73	204
5	Zach Werenski	CBJ	78	188

SHOOTING PERCENTAGE

<u>RK</u>	PLAYER	TEAM	GP	G	<u> </u>	<u> </u>
1	Patrik Laine	WPG	73	36	204	17.6
2	Christian Dvorak	ARI	78	15	88	17.0
3	Brendan Perlini	ARI	57	14	92	15.2
4	Mikko Rantanen	COL	75	20	133	15.0
5	Brayden Point	TBL	68	18	122	14.8

GOALS-AGAINST AVERAGE

RK	PLAYER	TEAM	GP	MIN	GA	GAA	W	L	OT
1	Sergei Bobrovsky	CBJ	63	3,707:04	127	2.06	41	17	5
2	Braden Holtby	WSH	63	3,680:10	127	2.07	42	13	6
3	Jimmy Howard	DET	26	1,396:43	49	2.10	10	11	1
4	Peter Budaj	TBL	60	3,308:16	120	2.18	30	21	3
5	John Gibson	ANA	52	2,950:21	109	2.22	25	16	9
6	Carey Price	MTL	62	3,708:08	138	2.23	37	20	5
	Tuukka Rask	BOS	65	3,679:30	137	2.23	37	20	5
8	Devan Dubnyk	MIN	65	3,758:00	141	2.25	40	19	5
9	Antti Raanta	NYR	30	1,617:20	61	2.26	16	8	2
10	Craig Anderson	OTT	40	2,421:14	92	2.28	25	11	4
11	Scott Darling	CHI	32	1,688:35	67	2.38	18	5	5
	Carter Hutton	STL	30	1,459:03	58	2.38	13	8	2
13	Cam Talbot	EDM	73	4,294:00	171	2.39	42	22	8
14	Martin Jones	SJS	65	3,800:21	152	2.40	35	23	6
15	Matt Murray	PIT	49	2,765:48	111	2.41	32	10	4

+ MINIMUM 25 GAMES PLAYED

WINS

RK	PLAYER	TEAM	GP	MIN	W	L	ОТ
1	Braden Holtby	WSH	63	3,680:10	42	13	6
	Cam Talbot	EDM	73	4,294:00	42	22	8
3	Sergei Bobrovsky	CBJ	63	3,707:04	41	17	5
4	Devan Dubnyk	MIN	65	3,758:00	40	19	5
5	Carey Price	MTL	62	3,708:08	37	20	5
	Tuukka Rask	BOS	65	3,679:30	37	20	5
7	Martin Jones	SJS	65	3,800:21	35	23	6
8	Frederik Andersen	TOR	66	3,799:20	33	16	14
	Jake Allen	STL	61	3,418:19	33	20	5
10	Matt Murray *	PIT	49	2,765:48	32	10	4
	Corey Crawford	CHI	55	3,246:52	32	18	4
12	Henrik Lundqvist	NYR	57	3,240:26	31	20	4
	Pekka Rinne	NSH	61	3,567:47	31	19	9
14	Peter Budaj	LAK/TBL	60	3,308:16	30	21	3

SAVE PERCENTAGE

RK	PLAYER	TEAM	GP	MIN	GA	SA	SV%	W	L	OT
1	Sergei Bobrovsky	CBJ	63	3,707:04	127	1,854	0.931	41	17	5
2	Jimmy Howard	DET	26	1,396:43	49	675	0.927	10	11	1
3	Craig Anderson	OTT	40	2,421:14	92	1,247	0.926	25	11	4
	Braden Holtby	WSH	63	3,680:10	127	1,690	0.925	42	13	6
	John Gibson	ANA	52	2,950:21	109	1,437	0.924	25	16	9
6	Scott Darling	CHI	32	1,688:35	67	877	0.924	18	5	5
7	Devan Dubnyk	MIN	65	3,758:00	141	1,842	0.923	40	19	5
	* Matt Murray	PIT	49	2,765:48	111	1,450	0.923	32	10	4
	Carey Price	MTL	62	3,708:08	138	1,794	0.923	37	20	5
10	Anders Nilsson	BUF	26	1,484:15	66	857	0.923	10	10	4
11	Antti Raanta	NYR	30	1,617:20	61	782	0.922	16	8	2
12	Robin Lehner	BUF	59	3,405:28	152	1,910	0.920	23	26	8
13	James Reimer	FLA	43	2,324:35	98	1,222	0.920	18	16	5
14	Cam Talbot	EDM	73	4,294:00	171	2,117	0.919	42	22	8
+ MINIMU	JM 25 GAMES PLAYED									

SHUTOUTS

RK	PLAYER	TEAM	GP	MIN	S0	SA	W	L	<u> </u>
1	Braden Holtby	WSH	63	3,680:10	9	1690	42	13	6
2	Tuukka Rask	BOS	65	3,679:30	8	1610	37	20	5
3	Cam Talbot	EDM	73	4,294:00	7	2117	42	22	8
4	Sergei Bobrovsky	CBJ	63	3,707:04	7	1854	41	17	5
5	Peter Budaj	TBL	60	3,308:16	7	1414	30	21	3
6	John Gibson	ANA	52	2,950:21	6	1437	25	16	9
7	Devan Dubnyk	MIN	65	3,758:00	5	1842	40	19	5
8	Craig Anderson	OTT	40	2,421:14	5	1247	25	11	4
9	Mike Condon	OTT	41	2,324:25	5	1122	19	14	6
10	Frederik Andersen	TOR	66	3,799:20	4	2052	33	16	14

*= Rookie

GO /	ALS I	FOR			GO	ALS /	AGAIN	IST		PENALTY MINUTES				
RK	TEAM	TOTAL	GF/G		RK	TEAM	TOTAL	GA/G		RANK	TEAM	TOTAL	PIM/GP	
	PIT	278	3.39		1	WSH	177	2.16		1	CAR	476	5.8	
	MIN	263	3.21		2	CBJ	193	2.35		2	CHI	584	7.1	
	WSH	261	3.18		3	ANA	197	2.40		3	NYR	593	7.2	
	NYR	253	3.08		4	MTL	198	2.42		4	SJS	642	7.8	
	TOR	250	3.05		5	SJS	200	2.44		5	VAN	648	7.9	
	CBJ	247	3.01		6	LAK	201	2.45			NYI	648	7.9	
	WPG	246	3.00		7	MIN	206	2.51		7	MIN	669	8.2	
	EDM	243	2.96		8	EDM	207	2.52		8	PIT	703	8.6	
	CHI	240	2.93		9	BOS	209	2.55		9	CBJ	714	8.7	
0	NYI	239	2.92		10	0TT	210	2.56		10	DET	718	8.8	
1	NSH	238	2.90		11	CHI	212	2.58		11	STL	734	9.0	
2	STL	233	2.84		12	NYR	216	2.63			EDM	738	9.0	
3	BOS	232	2.83			STL	216	2.63			BUF	741	9.0	
4	TBL	230	2.80		14	CGY	219	2.67		14	WSH	750	9.1	
5	MTL	223	2.72		15	NSH	220	2.68		15	LAK	754	9.2	
6	CGY	222	2.71		16	TBL	224	2.73		16	MTL	759	9.3	
	DAL	222	2.71		17	PIT	229	2.79		17	COL	767	9.4	
В	ANA	220	2.68		18	CAR	230	2.80		18	TOR	799	9.7	
9	SJS	219	2.67		19	PHI	231	2.82		19	ARI	809	9.9	
0	PHI	212	2.58			FLA	231	2.82			DAL	810	9.9	
	CAR	212	2.58			BUF	231	2.82			FLA	813	9.9	
2	OTT	206	2.51		22	TOR	234	2.85		22	NJD	817	10.0	
3	FLA	205	2.50		23	NYI	238	2.90		23	BOS	831	10.1	
4	LAK	199	2.43		24	NJD	241	2.94		24	NSH	833	10.2	
	BUF	199	2.43			VAN	241	2.94			WPG	835	10.2	
6	DET	198	2.42		26	DET	244	2.98		26	PHI	844	10.3	
7	ARI	191	2.33		27	WPG	255	3.11			OTT	848	10.3	
8	NJD	180	2.20		28	ARI	258	3.15		28	TBL	875	10.7	
9	VAN	178	2.17		29	DAL	260	3.17		29	ANA	934	11.4	
)	COL	165	2.01		30	COL	276	3.37		30	CGY	956	11.7	
יחכ	WFD	PLAY		DFN/	LTY K	11.1		SH	GF		SH	CΔ		

PU	VEK	PLI	4 . Y		r	ENAL	III	\ LL	•	ЭП (Jľ		ЭП	UA	
RANK	TEAM	ADV	PPGF	%_	R	ANK TEAM	ADV	PPGF	%	RANK	TEAM	SHGF	RANK	TEAM	SHGA
1	BUF	233	57	24.5	1	BOS	265	38	85.7	1	NSH	12	1	CBJ	2
2	TOR	244	58	23.8	2	FLA	245	36	85.3	2	BOS	10		COL	2
3	WSH	247	57	23.1	3	STL	263	40	84.8		CAR	10	3	LAK	3
	PIT	260	60	23.1	4	ANA	281	43	84.7		CBJ	10		MIN	3
5	EDM	245	56	22.9	5	LAK	246	38	84.6		WPG	10		OTT	3
6	TBL	272	62	22.8	6	CAR	202	32	84.2	6	ANA	9		WSH	3
7	BOS	244	53	21.7	7	WSH	272	44	83.8		NYR	9	7	BUF	4
8	STL	235	50	21.3	8	MIN	217	37	83.0	8	FLA	8	8	CGY	5
9	MIN	224	47	21.0	9	CBJ	223	39	82.5		CGY	8		EDM	5
10	CGY	257	52	20.2		TOR	251	44	82.5		ARI	8		NYR	5
	NYR	233	47	20.2	11		227	41	81.9	11	SJS	7		STL	5
12	CBJ	211	42	19.9	12		277	51	81.6		OTT	7	12	BOS	6
13	MTL	229	45	19.6	13	TBL	258	48	81.4	13	TOR	6		CAR	6
14	PHI	277	54	19.5	14		249	47	81.1		NJD	6		MTL	6
15	LAK	241	46	19.1	15		241	46	80.9	15	LAK	5		NSH	6
16	NSH	259	49	18.9	16		235	45	80.8		WSH	5		SJS	6
17	ANA	251	47	18.7	17		223	43	80.7		MIN	5		VAN	6
18	WPG	264	48	18.2		SJS	212	41	80.7		NYI	5	18	ANA	7
19	CHI	233	42	18.0	19		223	45	79.8		MTL	5		ARI	7
20	DAL	257	46	17.9		PIT	257	52	79.8		PIT	5		CHI	7
21	CAR	231	41	17.8		PHI	247	50	79.8		COL	5		NYI	7
22	NJD	251	44	17.5	22		246	50	79.7		DAL	5		PIT	7
23	OTT	253	43	17.0	23		260	53	79.6	23	TBL	4		TOR	7
	FLA	265	45	17.0	24		211	47	77.7		EDM	4	24	FLA	8
25	SJS	246	41	16.7	25		237	53	77.6		PHI	4		TBL	8
26	ARI	235	38	16.2	26		275	62	77.4	26	STL	3	26	DET	9
27	DET	252	38	15.1	27		260	59	77.3		DET	3		PHI	9
28	NYI	234	35	15.0	28		223	52	76.7		BUF	3		WPG	9
29	VAN	227	32	14.1	29		274	64	76.6	29	VAN	2	29	DAL	11
30	COL	239	30	12.6	30	DAL.	249	65	73.9	30	CHI	1	30	NJD	12

TEAM NOTES

COLUMBUS BLUE JACKETS COMPLETE 16TH NHL SEASON: The Columbus Blue Jackets completed their 16th season in the National Hockey League with a 50-24-8 record (108 pts.), finishing third in the Metropolitan Division, third in the Eastern Conference and fourth overall in the NHL... The club established franchise records in both wins and points, surpassing the previous record of 43-32-7 (93 points) in 2013-14.

RETURN TO THE PLAYOFFS: Columbus punched its ticket to the 2017 Stanley Cup Playoffs with a 4-1 win on Mar. 19 at New Jersey, becoming the second team in the league to do so (Washington)... It was the third time in club history and the second time in the past four seasons that the franchise competed for the Stanley Cup in the postseason... The Jackets fell in the Eastern Conference Quarterfinals to eventual Stanley Cup champion Pittsburgh, 4-1.

BLUE JACKETS AT HOME: The Blue Jackets posted a 28-12-1 record (57 pts.) at Nationwide Arena, scoring 129 goals (3.15 per game) and allowing 87 (2.12 per game) in 41 games... Columbus set club records for wins and points at home, surpassing the 25 victories and 53 points posted during the 2008-09 campaign (25-13-3)... The Jackets set the franchise record for the longest home winning streak twice during the campaign, winning seven-straight games from Oct. 21-Nov. 18 and then posting an eight-game win streak from Nov. 29-Jan. 3... Columbus lost back-to-back home games in regulation three times from Oct. 13-15, Feb. 4-9 and Apr. 2-6... In 16 seasons, Columbus is 311-250-78 in 639 home games.

COLUMBUS ON THE ROAD: The Blue Jackets posted a 22-12-7 record (51 pts.) on the road, scoring 118 goals (2.88 per game) and allowing 106 (2.59 per game) in 41 games... The 51 points on the road set a new franchise record for a single season and the 22 wins was the second-most in club history (2014-15; 23-15-3)... Columbus tied the franchise record with wins in eight-straight road games from Dec. 1-31 and set a new club record with a 11-game road point streak from Nov. 20-Dec. 31 (10-0-1)... They swept a Western Canada road trip (Calgary, Edmonton and Vancouver) for the second time in club history from Dec. 13-18... In 16 NHL seasons, the Jackets are 224-339-76 in 639 road games.

GOALS FOR/GOALS AGAINST: Overall – The Blue Jackets scored 247 goals (not including SO goals) in 82 games to average 3.01 goals per game (sixth in NHL) ... Columbus set a new franchise mark for goals after previously posting 227 goals during the 2014-15 campaign... The Jackets scored a franchise-high 10 goals on Nov. 4 vs. Montreal (10-0 win) and recorded seven or more goals five times during the season after accomplishing the feat 11 times in the first 15 seasons... The Jackets were shut out five times... The Blue Jackets allowed 193 goals in 82 games, averaging 2.35 goals-against per game (second in NHL)... The club shut out its opponents on eight occasions and surrendered one goal in 18 games... The team recorded four shutouts over a seven-game stretch from Feb. 25-Mar. 7 and had a franchise-first three-straight shutouts at home from Feb. 25-Mar. 7... Home – Columbus scored 129 goals (3.15/fifth-T in NHL) and allowed 87 goals-against (2.12/third-T in the NHL) in 41 home games... Road – Columbus scored 118 goals (2.88/seventh in NHL) and allowed 106 goals-against (2.59/fourth in NHL) in 41 road games.

ON THE POWER PLAY: Columbus converted 42-of-211 power play opportunities (19.9 percent), which ranked 12th in the NHL... The club was 22-of-111 at home (19.8 pct./13th in NHL) and 20-of-100 on the road (20.0 pct./11th in NHL)... Columbus scored a power play goal in 30-of-82 games and was 23-6-1 in those contests... Columbus scored two or more power play goals in a game 10 times, including a season-high four power play goals on Nov. 4 vs. Montreal (4-of-5)... The club's season high for attempts was six on Dec. 5 vs. Arizona (2-of-6)... C Alexander Wennberg paced the club in PP scoring with 2-21-23. RW Cam Atkinson (10-11-21), RW Nick Foligno (11-10-21) and D Zach Werenski (4-17-21) all posted 21 PP points.

PENALTY KILLING: The Blue Jackets killed off 184-of-223 opponent power plays (82.5 pct.), which ranked ninth-T in the NHL... The club stopped 85-of-102 attempts at home (83.3 pct./10th in NHL) and 99-of-121 attempts on the road (81.8 pct./13th in NHL)... The club posted a 32-12-6 record in 50 games it did not allow a power play goal... The Blue Jackets didn't allow a power play goal in a season-high six-straight games from Oct. 28-Nov. 10 (18-of-18), Jan. 8-19 (15-of-15) and Feb. 13-26 (10-of-10)... Columbus was a season-best 5-of-5 in a 3-0 victory at Dallas on Oct. 22 and a 3-2 loss vs. the NY Rangers on Feb. 13.

SHORTHANDED SCORING: The Blue Jackets scored 10 shorthanded goals, which ranked second-T in the NHL and was tied for the second-most in a season in club history (12, 2005-06)... The club scored two shorthanded goals at home (15th-T in NHL) and eight shorthanded goals on the road (first-T in NHL)... Columbus tied a franchise mark with two shorthanded goals in a game at New Jersey on Mar. 19... LW Matt Calvert led the club in shorthanded scoring with 3-1-4, followed by RW Cam Atkinson (3-0-3), LW Boone Jenner (2-0-2), C William Karlsson (0-2-2) and D David Savard (0-2-2)... The Jackets allowed two shorthanded goals, which ranked 1st-T in the NHL... The club allowed one shorthanded goal at home (second-T in NHL) and one shorthanded goal on the road (first-T in NHL).

Date	Opponent	Goal Scorer	Assists	Goalie	Per.	Time	Result
Nov. 18	NY Rangers	Matt Calvert	Karlsson, Murray	Henrik Lundqvist	3rd	11:35	W, 4-2
Nov. 25	at Tampa Bay	Cam Atkinson		Ben Bishop	3rd	11:13	W, 5-3
Dec. 9	Detroit	Cam Atkinson		Petr Mrazek	1st	3:08	W, 4-1
Dec. 16	at Calgary	Matt Calvert		Chad Johnson	2nd	7:31	W, 4-1
Jan. 13	at Tampa Bay	Boone Jenner		Empty Net	3rd	18:55	W, 3-1
Feb. 4	New Jersey	Matt Calvert	Karlsson	Cory Schneider	3rd	11:35	L, 1-5
Feb. 13	NY Rangers	Dan Girardi (SH)	Hayes, Miller	Sergei Bobrovsky	2nd	0:12	L, 2-3
Mar. 4	at Ottawa	Zach Smith (SH)	Pageau	Empty Net	3rd	16:58	L, 2-3
Mar. 19	at New Jersey	Lukas Sedlak (penalty	shot)	Cory Schneider	1st	6:32	W, 4-1
Mar. 19	at New Jersey	Boone Jenner	Johnson, Savard	Cory Schneider	1st	10:23	W, 4-1
Apr. 4	at Pittsburgh	Brandon Dubinsky		Matt Murray	3rd	10:20	L, 1-4
Apr. 9	at Toronto	Cam Atkinson	Calvert, Savard	Curtis McElhinney	2nd	19:20	W, 3-2

IN THE PENALTY BOX: The Blue Jackets accumulated 714 penalty minutes in 82 games, averaging 8.7 penalty minutes per game (ninth in the NHL)... Columbus racked up a season-high 28 PIM in a 4-2 win at Minnesota on Dec. 31 (seven penalties) and 5-3 loss on Mar. 11 at Buffalo (10 penalties)... They posted a franchise-low 0 PIM for the third and fourth times in club history and the first time in back-to-back games in a 4-3 loss vs. Nashville on Feb. 19 and a 7-0 win vs. the NY Islanders on Feb. 25... C Brandon Dubinsky led the club with 91 PIM, while RW Josh Anderson ranked second with 89 PIM.

HISTORIC STREAKS: The Jackets set franchise records for the longest overall win and point streaks, home win streak and road win (tied) and point streaks during the 2016-17 campaign... Columbus posted the second-longest win streak in NHL history (Pittsburgh, 17-straight wins from Mar. 9-Apr. 10, 1993) with 16-straight victories from Nov. 29-Jan. 3, outscoring opponents 64-27 (incl. SO goals) with 10 different players recording a winning goal... The Blue Jackets also earned points in 18-straight games from Nov. 25-Jan. 3, going 17-0-1... During the streaks, Columbus set club records with an eight-game home win streak from Nov. 29-Jan. 3, and an 11-game road point streak (10-0-1) from Nov. 20-Dec. 31... They tied the franchise mark with an eight-game road win streak from Dec. 1-31... The Blue Jackets were a part of sports history on Dec. 31 at Minnesota as it was the first time in NHL, NBA, MLB and NFL history that two teams entered a game with win streaks of at least 12 games (CBJ-14; MIN-12). The previous high took place on Feb. 29, 2000 when the NBA's Los Angeles Lakers and Portland Trail Blazers with 11-game win streaks.

RECORD MONTHS: The Blue Jackets set a club record with a perfect December (14-0-0; 28 points), recording the second-most wins in a perfect single calendar month in NHL history (Pittsburgh; 15-0-0 in Mar. 2013)... The club previously had posted a high of 11 wins in a month in Mar. 2015 (11-4-0) and collected a club-high 24 points in Mar. 2013 (10-2-4)... The Jackets' best December entering the season was in Dec. 2014 (10-1-1; 21 points)... Columbus also had a record November after finishing 9-2-3 (21 points) in the month. It surpassed the 17 points recorded in Nov. 2009 (7-4-3) and eight wins in Nov. 2010 (8-4-0) and Nov. 2015 (8-5-0).

ATTENDANCE REPORT: Columbus averaged 15,857 fans per game (650,157 total) with 12 sellouts in 41 home games at Nationwide Arena (capacity – 18,144) this season... The home campaign featured 11 sellouts in the final 26 home games with seven crowds over 19,000... The Feb. 17 vs. Pittsburgh crowd of 19,188 was the second-largest crowd to attend a regular season game (fourth largest overall) at Nationwide Arena in club history... The 12 sellouts were the most in a season since 2003-04 (16)... The Jackets had a 8.13 percent year-over-year increase in attendance (601,293 total, 14,665 average in 2015-16), the second-largest increase in the NHL (Edmonton; 8.94 percent growth from 2015-16)... In 638 regular season games at Nationwide Arena since joining the NHL in 2000, the Blue Jackets have averaged 15,868 fans per game (10,123,994 total), which is 87.5 percent of capacity. There have been 175 sellouts.

CBJ VS. EASTERN/WESTERN CONFERENCE: The Blue Jackets posted a 33-16-5 record in games played against Eastern Conference opponents... The club was 18-9-3 within the Metropolitan Division and went 15-7-2 vs. the Atlantic Division... The club won eight-straight Metro Division games from Feb. 17-Mar. 19... In 402 games all-time vs. the Eastern Conference, Columbus is 192-163-48... The Blue Jackets also posted a 17-8-3 mark vs. Western Conference teams, including an 9-4-1 record vs. Pacific Division clubs and an 8-4-2 mark vs. the Central Division. Columbus began the campaign 7-0-2 against the Central Division.

BACK-TO-BACKS: The Blue Jackets played in a league-high 19 back-to-back sets in the NHL in 2016-17 (tied with Buffalo), finishing 12-5-2 in the first contest and 10-5-4 in the second... The club swept six of their back-to-back sets: vs. Chicago on Oct. 21 and at Dallas on Oct. 22; Dec. 9 at Detroit and Dec. 10 vs. NY Islanders; Dec. 22 vs. Pittsburgh and Dec. 23 vs. Montreal; Jan. 21 vs. Carolina and Jan. 22 at Ottawa; Feb. 25 vs. NY Islanders and Feb. 26 at NY Rangers; and Mar. 18 at NY Islanders and Mar. 19 at New Jersey... Columbus won six-straight first games from Nov. 4-Dec. 22 and went 6-2-0 in second games from Dec. 10-Mar. 5.

MISCELLANEOUS NEWS & NOTES: The Blue Jackets are 131-7-11 in their last 149 games when taking a lead into the third period, including a 33-1-3 mark in 2016-17... Columbus was second-T in the NHL in most games scoring the first goal (50; 35-10-5)... The Jackets tallied 78 goals in the first period (third in the NHL), 82 in the second (11th) and 78 in the third (11th-T)... The club allowed 49 goals in the first period (second fewest in the NHL), 75 in the second (11th-T) and 63 in the third (third-T)... The Blue Jackets recorded 2,541 shots on goal (31.0/ninth in the NHL) and allowed 2,488 shots-against (30.4/17th-T in the NHL)... Columbus finished 12-1-0 in matinee games (5 pm start or earlier local time)... The Jackets outscored the opposition 168-133 at 5-on-5 a season after being outscored 150-161... Columbus posted 1,654 hits (20.2 per game) and 1,179 blocked shots (14.4 per game)... The club had 536 giveaways (6.5 per game), which was the third-lowest total in the NHL (St. Louis – 431, Minnesota – 500)... The Blue Jackets won 48.6 pct. of their face-offs taken (2,402-of-4,939), which ranked 20th in the NHL.

BLUE JACKETS IN OVERTIME: Columbus went 9-6 in games decided in overtime this season (11-8 including shootouts)... The club was 5-1 at home (6-1 including shootouts) and 4-5 on the road (5-7 including shootouts)... Columbus played its first overtime game in the fifth game of the season, Oct. 25 at Los Angeles (3-2 OT loss) and didn't play in its first shootout game until game 20 on Nov. 26 at Florida (2-1 SOL)... The Blue Jackets are 126-121-33 (W-OTL/SOL-T) in 280 all-time OT games (including shootouts).

Overtime Wins – 9						
Date	Opponent	GWG	Assist(s)	Opp. Goaltender	Time	Score
Nov. 1, 2016	Dallas	Seth Jones	Saad, Wennberg	Antti Niemi	0:46	3-2
Nov. 9, 2016	Anaheim	Zach Werenski	Wennberg, Saad	John Gibson	1:21	3-2
Nov. 15, 2016	Washington	Cam Atkinson	Dubinsky	Philipp Grubauer	0:37	2-1
Dec. 18, 2016	at Vancouver	Seth Jones	Atkinson	Ryan Miller	0:46	4-3
Jan. 8, 2017	Philadelphia	Nick Foligno	Jones	Steve Mason	2:33	2-1
Jan. 22, 2017	at Ottawa	Cam Atkinson		Mike Condon	1:09	7-6
Feb. 7, 2017	at Detroit	Seth Jones	Dubinsky	Petr Mrazek	3:22	3-2
Feb. 17, 2017	Pittsburgh	Brandon Dubinsky	Jones	Matt Murray	1:04	2-1
Mar. 18, 2017	at NY Islanders	Cam Atkinson	Dubinsky, Werenski	Thomas Greiss	1:19	3-2
Overtime Losses – 6						
Date	Opponent	GWG	Assist(s)	CBJ Goaltender	Time	Score
Oct. 25, 2016	at Los Angeles	Alec Martinez	Pearson, Toffoli	Sergei Bobrovsky	1:14	2-3
Nov. 5, 2016	at St. Louis	Vladimir Tarasenko	Steen, Shattenkirk	Curtis McElhinney	4:17	1-2
Nov. 21, 2016	Colorado	Matt Duchene	Johnson	Curtis McElhinney	1:49	2-3
Feb. 3, 2017	at Pittsburgh	Phil Kessel (PP)	Letang, Schultz	Sergei Bobrovsky	3:15	3-4
Feb. 28, 2017	at Montreal	Alex Galchenyuk (PP)	Weber, Pacioretty	Sergei Bobrovsky	3:53	0-1
Mar. 30, 2017	at Carolina	Noah Hanifin	Skinner, Teravainen	Joonas Korpisalo	2:16	1-2

SHOOTOUT REPORT: Columbus went 2-2 in shootouts in 2016-17, converting 4-of-11 attempts (36.4 pt.) and stopping 7-of-10 (70.0 pt.)... The four shootouts were fourth-T fewest in the NHL... The Blue Jackets were 1-0 at home, converting 2-of-3 attempts (66.7 pct.) and stopping 2-of-3 attempts (66.7 pct.)... The Jackets were 1-2 on the road, converting 2-of-8 attempts (25.0 pct.) and stopping 5-of-7 opponent attempts (71.4 pct.).

SHOOTOUT RESUL	.TS: (Bold indicates g	oal; Underline indicates deciding goal)	
Date	Opponent	CBJ Shooters	
Nov. 27, 2017	at Flanida	00 12 10	

Date Nov. 26 Dec. 3,	, 2016 at l	ponent Florida Arizona	s goat, o	CBJ Shoo 89, 13, <u>13</u> , 89	ters 10	eciumy yo	OPP	Shooters 21, <u>16</u> 10, 17		CBJ Goa Bobrovs McElhin	,	ngo	Result L, 2-1 W, 3-2
Dec. 20 Mar. 23	,	Angeles shington		13 , <u>89,</u> 13, 89,				, 77 , 12 , 92, 19		McElhin Bobrovs	,	•	W, 3-2 L, 1-2
NO. 13 89 10	PLAYER Cam Atkinson Sam Gagner Alex Wennberg	RD. 1 2-3 0-1	RD. 2 0-1 2-3	RD. 3 0-3	RD. 4	RD. 5	RD. 6	RD. 7	RD. 8	RD. 9	TOTAL 2-4 2-4 0-3	S PCT. .500 .500 .000	GWG 1 1
NO. 30 72	GOALTENDER Curtis McElhinney Sergei Bobrovsky		RD. 2 1-2 1-2	RD. 3 1-1 1-1	RD. 4	RD. 5	RD. 6	RD. 7	RD. 8	RD. 9	TOTAL 4-5 3-5	SV PCT. .800 .600	REC 2-0 0-2

72 Sergei Bobrov	sky 1-2	1-2	1-1				3-5	.600	0-2
CBJ RECORD WHEN		2016-17 9	SEASON		BL	UE JACKETS	CAREER		
Player	Goal	Assist	Point	Multi-Point	Goal	Assist	Point	Multi-F	oint
Josh Anderson	12-2-1	10-1-0	19-3-1	4-0-0	12-2-2	12-3-0	21-5-2	4-0-0	
Cam Atkinson	20-5-3	19-2-1	35-7-4	13-0-1	66-24-10	73-19-4	119-41-13	38-3-2	
Oliver Bjorsktrand	4-2-0	4-1-0	7-3-0	2-1-0	7-2-0	6-3-0	11-5-0	4-1-0	
Matt Calvert	9-1-0	5-0-0	13-1-0	1-0-0	39-15-5	42-9-3	72-23-8	16-1-1	
Gabriel Carlsson	0-0-0	1-0-0	1-0-0	0-0-0	0-0-0	1-0-0	1-0-0	0-0-0	
Brandon Dubinsky	8-2-1	18-3-4	25-5-4	5-0-1	42-11-4	76-23-13	101-34-14	35-0-4	
Nick Foligno	18-6-0	13-4-1	26-10-1	9-1-0	52-23-3	65-31-11	103-50-12	30-7-4	
Sam Gagner	13-2-0	18-6-3	27-8-3	7-3-0	13-2-0	18-6-3	27-8-3	7-3-0	
Markus Hannikainen	1-0-0	1-0-0	2-0-0	0-0-0	1-0-0	1-0-0	2-0-0	0-0-0	
Scott Harrington	1-0-0	2-0-0	2-0-0	1-0-0	1-0-0	2-0-0	2-0-0	1-0-0	
Scott Hartnell	6-3-0	17-5-1	21-7-1	6-1-0	32-17-2	51-19-2	69-31-4	27-5-1	
Boone Jenner	14-3-0	10-3-2	21-5-2	5-1-0	46-20-1	33-12-5	66-28-6	20-6-1	
Jack Johnson	3-1-1	13-3-1	15-4-2	1-0-1	18-9-5	63-33-13	77-40-8	12-3-1	
Seth Jones	8-2-1	17-6-1	23-7-2	6-4-0	10-2-1	29-9-1	37-10-2	8-5-0	
William Karlsson	6-0-0	16-2-0	21-2-0	2-0-0	13-1-0	23-4-1	35-5-1	5-0-0	
Ryan Murray	1-1-0	6-2-0	7-3-0	1-0-0	8-3-0	34-12-1	39-15-1	5-0-0	
Markus Nutivaara	1-1-0	5-0-0	6-1-0	0-0-0	1-1-0	5-0-0	6-1-0	0-0-0	
Dalton Prout	0-0-0	2-0-0	2-0-0	1-0-0	4-1-1	17-7-1	21-8-2	2-0-0	
Kyle Quincey	1-1-0	1-0-0	2-1-0	0-0-0	1-1-0	1-0-0	2-1-0	0-0-0	
Brandon Saad	13-6-2	17-5-2	25-11-4	12-1-0	32-12-3	27-14-4	49-25-7	21-2-0	

1-0-0

2-0-0

9-3-0

12-2-0

David Savard

Lukas Sedlak

Zach Werenski

Alexander Wennberg

4-2-0

6-1-0

9-1-1

8-3-0

14-1-1

4-1-0

24-9-1

20-6-1

17-3-1

9-2-0

30-9-2

26-7-1

17-9-1

6-1-0

14-6-3

8-3-0

46-24-5

50-18-2

20-6-1

4-1-0

58-32-6

58-23-5

26-7-1

9-2-0

10-2-0

2-0-0

20-3-0

9-3-0

BLUE JACKETS MULTI-POINT GAMES

	GOALS				ASSISTS		POINTS			
	2	3+	TOTAL	2	3+	TOTAL	2	3+	TOTAL	
Josh Anderson	2	0	2	1	0	1	2	2	4	
Cam Atkinson	7	0	7	2	1	3	13	1	14	
Oliver Bjorkstrand	0	0	0	2	0	2	3	0	3	
Matt Calvert	0	0	0	0	0	0	1	0	1	
Brandon Dubinsky	1	0	1	4	0	4	5	1	6	
Nick Foligno	2	0	2	5	1	6	6	4	10	
Sam Gagner	3	0	3	5	0	5	9	1	10	
Scott Harrington	0	0	0	0	0	0	1	0	1	
Scott Hartnell	2	1	3	1	0	1	6	1	7	
Boone Jenner	1	0	1	1	0	1	6	0	6	
Jack Johnson	0	0	0	1	0	1	2	0	2	
Seth Jones	1	0	1	6	0	6	10	0	10	
William Karlsson	0	0	0	1	0	1	2	0	2	
Ryan Murray	0	0	0	1	0	1	1	0	1	
Dalton Prout	0	0	0	1	0	1	1	0	1	
Brandon Saad	3	0	3	5	0	5	13	0	13	
David Savard	0	0	0	1	0	1	0	1	1	
Lukas Sedlak	0	0	0	1	0	1	2	0	2	
Alexander Wennberg	2	0	2	7	2	9	11	3	14	
Zach Werenski	0	0	0	9	0	9	11	1	12	

BLUE JACKETS "THREE STARS OF THE GAME" AWARD

(1ST STAR-5 PTS.; 2ND STAR-3 PTS.; 3RD STAR-1 PT.)

PLAYER	1ST STAR	2ND STAR	3RD STAR	# OF STARS	PTS.
Sergei Bobrovsky	17	6	6	29	109
Cam Atkinson	6	5	2	13	47
Zach Werenski	2	6	3	11	31
Nick Foligno	3	2	7	12	28
Alexander Wennberg	3	3	3	9	27
Boone Jenner	3	3	2	8	26
Sam Gagner	2	4	2	8	24
Brandon Saad	1	5	2	8	22
Josh Anderson	2	2	2	6	18
Seth Jones	1	2	3	6	14
Scott Hartnell	2	1	1	4	14
Brandon Dubinsky	1	1	5	7	13
Matt Calvert	2	0	0	2	10
William Karlsson	1	1	1	3	9
Joonas Korpisalo	1	1	1	3	9
David Savard	0	1	4	5	7
Jack Johnson	1	0	2	3	7
Oliver Bjorkstrand	0	2	0	2	6
Kyle Quincey	0	1	1	2	4
Curtis McElhinney	0	1	1	2	4
Ryan Murray	0	0	1	1	1
Dalton Prout	0	0	1	1	1

SEASON NOTES

PLAYER NOTES

BOBROVSKY CAPTURES SECOND CAREER VEZINA TROPHY: G Sergei Bobrovsky captured his second career Vezina Trophy (2012-13) as the league's best goaltender after leading the NHL in goals-against average (2.06) and save percentage (.931) and finishing third in wins (41) and shutouts (tied, seven) while completing his campaign with a 41-18-5 record. The netminder, who was also a finalist for the Hart Memorial Trophy as the league's MVP, was named the NHL's First Star of the Month in December (12-0-0, 1.75 GAA and .939 SV%) and Second Star for March (9-1-1, 1.09 GAA, .967 SV% and four shutouts). He won 14-straight contests from Nov. 29-Jan. 3, tying for the second-longest winning streak in NHL history and also had a 12-game point streak (10-0-2) from Feb. 26-Mar. 28. He allowed two goals or less in 42 contests and set a career high with seven shutouts, including tying the club mark with a shutout in three-straight games from Mar. 2-7 (Steve Mason, 2008-09). Bobrovsky set the Jackets franchise record with his 34th win of the season on Mar. 5 at New Jersey (3-0 W). He also made his NHL All-Star debut at the STAPLES Center in Los Angeles on Jan. 29.

ATKINSON NETS 35 GOALS IN CAREER YEAR: RW Cam Atkinson tallied career highs with 35-27-62 and 22 PIM in 82 games, leading the team in points for the second-straight season. He also ranked eighth-T in the NHL in goals with his 35 goals the fourth-most in a single season in franchise history. Atkinson tied the franchise mark for multi-goal games with seven (Rick Nash; 2010-11) and set the club mark with nine game-winning goals, scoring his eighth game-winning goal on Mar. 28 vs. Buffalo and his ninth in the season finale on Apr. 9 at Toronto. He is the third Blue Jackets player to record four-straight 20-goal seasons and the seventh Jacket in club history to record 30 goals in a campaign. The winger set a career high with a nine-game point streak from Dec. 5-23 (7-7-14). He tallied 3-2-5 in two games for the Metropolitan Division in his NHL All-Star Game debut at STAPLES Center in Los Angeles on Jan. 29.

WERENSKI'S ROOKIE CAMPAIGN ONE FOR THE AGES: D Zach Werenski finished third in the Calder Memorial Trophy voting as the league's best first-year player after leading Jackets defensemen in assists, points and multi-point games with 11-36-47 and 12 multi-point outings in 78 contests. He posted the second-most points by a defenseman in a single season in club history, trailing only James Wisniewski's 51 points in 2013-14. At 19-years old, Werenski set the Jackets rookie records for the most assists and points in a season, surpassing Jakub Voracek's 29 assists (2008-09) and Rick Nash's 39 points (2002-03). His 47 points were the sixth-most by a teenage defenseman in his rookie season in NHL history, trailing players such as NHL Hall of Famers Larry Murphy, Phil Housley and Ray Bourque. He was named the NHL Rookie of the Month for November after recording 3-7-10 in 13 games and later had 3-13-16 in 17 games with five multi-point outings from Feb. 15-Mar. 22.

FOLIGNO LEADS THE WAY: RW Nick Foligno notched 26-25-51 in 79 games in 2016-17 for his second career 20-goal and 50-point campaign (31-42-73 in 2014-15). He finished second on the club in goals and fourth in points a season after registering 12-25-37 in 72 games. The Jackets' captain became the first player in NHL history to capture the Mark Messier Leadership Award and King Clancy Memorial Trophy in the same season. Off the ice, Foligno won the Blue Jackets Foundation Community MVP for the second time. He and his wife, Janelle, committed \$1 million to be split between Nationwide Children's Hospital and Boston Children's Hospital, teamed up with Papa John's Pizza for a promotion to benefit the Janis Foligno Foundation and was actively inolved with various other Jackets community initiatives.

JONES SETS NEW HIGHS FROM THE BLUELINE: In his first full season with the Blue Jackets, D Seth Jones set career highs in goals, assists and points with 12-30-42 and three overtime game-winners in 75 games. He tied Bryan Berard's franchise mark (2005-06) for the most goals by a defenseman in a single season with his 12th tally on Apr. 8 at Philadelphia. His 42 points were the fourth-most by a defenseman in a season in franchise history. Jones joined Werenski as the first pair of defensemen to record 40 points in a single campaign with a goal on Mar. 23 at Washington. Making his NHL All-Star debut at the STAPLES Center on Jan. 29, he registered 3-11-14 with five multi-point outings in 13 games from Jan. 22-Feb. 19.

WENNBERG LENDS A HELPING HAND: C Alexander Wennberg set career highs in his third NHL campaign with 13-46-59 in 80 games. He led the Blue Jackets in assists (15th-T in the NHL) for the second-straight season, posting the fourth-most assists in a season in franchise history. The center collected 4-15-19 in his first 19 games, including a career-high four assists on Nov. 4 vs. Montreal. He tallied his 100th career NHL point with an assist on Jan. 24 at the NY Islanders and skated in his 200th career NHL game on Mar. 4 at Ottawa.

MISCELLANEOUS PLAYER NEWS & NOTES: The Jackets had five 50-point scorers (Atkinson, Wennberg, Foligno, Brandon Saad & Sam Gagner) for the second time in franchise history (2009-10)... Saad tied his career high in assists (2014-15) and points (2015-16) with 24-29-53 in 82 games... Gagner set career high in points and tied his career high in goals with 18-32-50 in 81 contests... C Brandon Dubinsky (248, 7th in NHL) and C/LW Boone Jenner (216, 19th-T) led the Blue Jackets in hits... D Jack Johnson (134) and D David Savard (126) led the club in blocked shots... Atkinson, Jenner, Johnson and Saad played in all 82 games... Atkinson and LW Matt Calvert led the Blue Jackets with three shorthanded goals, finishing fifth-T in the NHL... Savard, who posted 6-17-23 in 74 games, set the club mark and finished 3rd-T in the NHL with a +33 plus/minus rating... C William Karlsson set career highs in assists and points with 6-19-25 in 81 games... Eight players made their Blue Jackets debut with Werenski (Oct. 13 vs. Boston), D Markus Nutivaara (Oct. 13 vs. Boston), C Lukas Sedlak (Oct. 21 vs. Chicago) and D Gabriel Carlsson (Apr. 8 at Philadelphia) making their NHL debuts in 2016-17.

18:22 23.7

18:05

TOI/G SFT/G F0%

24.0

66.7

47.4

S

240

109

S%

14.6

11.9

OT

3

0

	ACCAUTACT TETTINGCT	9	•	-			0,	,		_	·	•	•	,				77.7	
20	Brandon Saad		L	82	24	29	53	23	8	1	0	4	0	210	11.4	17:01	23.0	44.4	
71	Nick Foligno		L	79	26	25	51	-4	55	11	0	5	1	185	14.1	18:25	23.5	46.1	
89	Sam Gagner		С	81	18	32	50	10	22	8	0	1	0	178	10.1	13:42	17.6	47.5	
8	Zach Werenski *		D	78	11	36	47	17	14	4	0	1	1	188	5.9	20:54	26.5	0.0	
3	Seth Jones		D	75	12	30	42	6	24	1	0	3	3	152	7.9	23:24	30.0	0.0	
17	Brandon Dubinsky		С	80	12	29	41	16	91	1	1	5	1	115	10.4	17:53	24.4	51.7	
43	Scott Hartnell		L	78	13	24	37	14	63	2	0	1	0	104	12.5	12:03	17.4	50.0	
38	Boone Jenner		С		18	16	34	14	52	0	2	4	0	211	8.5	16:03	21.7	50.0	
34	Josh Anderson		R	78	17	12	29	12	89	0	0	3	0	119	14.3	12:01	17.5	27.6	
25	William Karlsson		С	81	6	19	25	10	10	1	0	3	0	96	6.3	13:23	19.6	45.3	
58	David Savard		D	74	6	17	23	33	44	0	0	0	0	135	4.4	21:50	27.8	0.0	
7	Jack Johnson		D	82	5	18	23	23	32	1	0	1	0	116	4.3	21:49	28.0	100.0	
29	Lauri Korpikoski	DAL	L	60	8	12	20	5	10	0	0	0	0	104	7.7	13:01	20.2	0.0	
		CBJ	L	9	0	0	0	0	0	0	0	0	0	4	0.0	8:14	12.7	0.0	
		TOT	L	69	8	12	20	5	10	0	0	0	0	108	7.4	12:24	19.2	0.0	
11	Matt Calvert		LW	65	10	5	15	-4	48	0	3	1	0	92	10.9	13:20	18.9	12.5	
26	Kyle Quincey	NJD	D	53	4	8	12	4	39	0	0	0	0	61	6.6	18:38	25.6	0.0	
		CBJ	D	20	2	1	3	0	12	0	0	0	0	18	11.1	15:55	22.0	0.0	
		TOT	D	73	6	9	15	4	51	0	0	0	0	79	7.6	17:53	24.6	0.0	
45	Lukas Sedlak *		С	62	7	6	13	10	25	0	1	0	0	57	12.3	9:43	14.4	52.4	
28	Oliver Bjorkstrand *		RW	26	6	7	13	4	6	0	0	2	0	55	10.9	14:05	18.6	100.0	
27	Ryan Murray		D	60	2	9	11	3	24	0	0	0	0	52	3.8	18:19	24.4	0.0	
65	Markus Nutivaara *		D	66	2	5	7	7	6	0	0	0	0	66	3.0	13:12	18.0	0.0	
54	Scott Harrington		D	22	1	2	3	3	10	0	0	0	0	16	6.3	13:00	18.4	0.0	
47	Dalton Prout +		D	15	0	3	3	4	14	0	0	0	0	6	0.0	13:03	19.0	0.0	
33	Markus Hannikainer	า *	L	10	1	1	2	0	6	0	0	0	0	8	12.5	9:07	13.5	0.0	
53	Gabriel Carlsson *		D	2	0	1	1	-2	0	0	0	0	0	3	0.0	17:07	23.0	0.0	
22	Sonny Milano *		L	4	0	0	0	-3	0	0	0	0	0	2	0.0	11:41	15.8	0.0	
49	TJ Tynan *		С	3	0	0	0	-1	0	0	0	0	0	3	0.0	7:29	11.3	0.0	
NO.	GOALTENDER		GP	MIN	W	L	ОТ	SO	SA	SV	SV%		GA	GAA		G	Α	PIM	
72	Sergei Bobrovsky		63	3.707:04		17	5	7	1.854	1.727	.931		127	2.06		0	0		
70	Joonas Korpisalo		14	790:31	7	5	1	1	401	363	.905		38	2.88		0	0	_	
30	Curtis McElhinney +		7	375:55	2	1	2	0	198	183	.924		15	2.39		0	0	-	
31	Anton Forsberg *		1	58:35	0	1	0	0	27	23	.852		4	4.10		0	0		
					•	•	-	_					•			•	·	-	

Р

62

59

+/-

13

9

PIM

22

21

PP

10

2

SH

3

0

GW

9

5

NO.

13

10

PLAYER

Cam Atkinson

Alexander Wennberg

POS

R

С

GP

82

80

G

35

13

Α

27

46

⁺ Traded or Claimed Player

^{*} Rookie

SCORING AND GOALTENDING BREAKDOWN

	EVE	N STREN	IGTH	PO	WER PI	_AY	SH0	RTHAN	DED			номе					ROAI)	
PLAYER	G	Α	Р	G	Α	Р	G	Α	Р	GP	G	Α	Р	+/-	GF	G	Α	Р	+/-
Cam Atkinson	22	16	38	10	11	21	3	0	3	41	15	18	33	10	41	20	9	29	3
Alexander Wennberg	11	25	36	2	21	23	0	0	0	41	4	25	29	4	39	9	21	30	5
Brandon Saad	23	27	50	1	2	3	0	0	0	41	10	17	27	16	41	14	12	26	7
Nick Foligno	15	15	30	11	10	21	0	0	0	40	15	12	27	-5	39	11	13	24	1
Sam Gagner	10	22	32	8	10	18	0	0	0	40	9	17	26	15	41	9	15	24	-5
Zach Werenski *	7	19	26	4	17	21	0	0	0	40	8	15	23	10	38	3	21	24	7
Seth Jones	11	24	35	1	6	7	0	0	0	37	5	16	21	8	38	7	14	21	-2
Brandon Dubinsky	10	26	36	1	3	4	1	0	1	40	5	15	20	11	40	7	14	21	5
Scott Hartnell	11	23	34	2	1	3	0	0	0	38	10	13	23	12	40	3	11	14	2
Boone Jenner	16	15	31	0	1	1	2	0	2	41	9	9	18	4	41	9	7	16	10
Josh Anderson	17	12	29	0	0	0	0	0	0	38	9	10	19	20	40	8	2	10	-8
William Karlsson	5	17	22	1	0	1	0	2	2	41	6	12	18	10	40	0	7	7	0
Jack Johnson	4	16	20	1	1	2	0	1	1	41	3	7	10	10	41	2	11	13	13
David Savard	6	15	21	0	0	0	0	2	2	38	5	8	13	17	36	1	9	10	16
Matt Calvert	7	4	11	0	0	0	3	1	4	34	4	3	7	0	31	6	2	8	-4
Oliver Bjorkstrand *	6	7	13	0	0	0	0	0	0	14	3	3	6	2	12	3	4	7	2
Lukas Sedlak *	6	6	12	0	0	0	1	0	1	31	3	3	6	6	31	4	3	7	4
Ryan Murray	2	7	9	0	1	1	0	1	1	32	1	5	6	5	28	1	4	5	-2
Markus Nutivaara *	2	5	7	0	0	0	0	0	0	34	2	3	5	9	32	0	2	2	-2
Kyle Quincey	2	1	3	0	0	0	0	0	0	9	2	1	3	2	11	0	0	0	-2
Scott Harrington	1	2	3	0	0	0	0	0	0	10	0	1	1	3	12	1	1	2	0
Markus Hannikainen	1	1	2	0	0	0	0	0	0	5	1	1	2	2	5	0	0	0	-2
Gabriel Carlsson *	0	1	1	0	0	0	0	0	0	0	0	0	0	0	2	0	1	1	-2
Sonny Milano *	0	0	0	0	0	0	0	0	0	1	0	0	0	-2	3	0	0	0	-1
Lauri Korpikoski	0	0	0	0	0	0	0	0	0	4	0	0	0	-1	5	0	0	0	1
TJ Tynan *	0	0	0	0	0	0	0	0	0	2	0	0	0	-1	1	0	0	0	0

		H0			RC	DAD		TOTAL				
GOALTENDER	GP	REC	GAA	SV%	GP	REC	GAA	SV%	GP	REC	GAA	SV%
Sergei Bobrovsky	34	25-9-0	1.83	.941	29	16-8-5	2.33	.918	63	41-17-5	2.06	.932
Joonas Korpisalo	4	2-2-0	2.78	.908	10	5-3-1	2.93	.904	10	7-5-1	2.88	.905
Curtis McElhinney	3	1-1-1	3.24	.907	4	1-0-1	1.57	.945	7	2-1-2	2.39	.924
Anton Forsberg *	0	0-0-0	0.00	.000	1	0-1-0	4.10	.852	1	0-1-0	4.10	.852

⁺ Traded or Claimed Player

^{*} Pookie

TIME ON ICE

		TOT	AL	EVEN STR	ENGTH	SHORTH	ANDED	POWER	PLAY		SHIFTS	
PLAYER	GP	TOI	TOI/G	TOI	TOI/G	TOI	TOI/G	TOI	TOI/G	SHIFTS	TOI/S	SFT/G
Jack Johnson	82	1789:26	21:49	1570:59	19:09	198:25	2:25	20:02	0:14	2296	0:46	28
Seth Jones	75	1755:15	23:24	1471:20	19:37	159:04	2:07	124:51	1:39	2247	0:46	30
Zach Werenski *	78	1631:04	20:54	1354:28	17:21	59:01	0:45	217:35	2:47	2069	0:47	26.5
David Savard	74	1615:40	21:50	1418:34	19:10	181:40	2:27	15:26	0:12	2056	0:47	27.8
Cam Atkinson	82	1482:52	18:05	1147:16	13:59	127:43	1:33	207:53	2:32	1966	0:45	24
Alexander Wennberg	80	1470:12	18:22	1208:08	15:06	50:39	0:37	211:25	2:38	1893	0:46	23.7
Nick Foligno	79	1455:36	18:25	1196:46	15:08	46:37	0:35	212:13	2:41	1854	0:47	23.5
Brandon Dubinsky	80	1431:38	17:53	1180:02	14:45	138:03	1:43	113:33	1:25	1954	0:43	24.4
Brandon Saad	82	1396:26	17:01	1226:41	14:57	40:42	0:29	129:03	1:34	1888	0:44	23
Boone Jenner	82	1317:02	16:03	1154:07	14:04	69:55	0:51	93:00	1:08	1780	0:44	21.7
Sam Gagner	81	1110:54	13:42	913:29	11:16	0:52	0:00	196:33	2:25	1428	0:46	17.6
Ryan Murray	60	1099:59	18:19	960:50	16:00	112:27	1:52	26:42	0:26	1463	0:45	24.4
William Karlsson	81	1084:23	13:23	935:58	11:33	131:54	1:37	16:31	0:12	1587	0:40	19.6
Scott Hartnell	78	940:50	12:03	830:35	10:38	0:26	0:00	109:49	1:24	1361	0:41	17.4
Josh Anderson	78	937:33	12:01	916:44	11:45	14:43	0:11	6:06	0:04	1364	0:41	17.5
Markus Nutivaara *	66	872:02	13:12	859:02	13:00	1:42	0:01	11:18	0:10	1187	0:44	18
Matt Calvert	65	867:34	13:20	748:23	11:30	110:14	1:41	8:57	0:08	1230	0:42	18.9
Lukas Sedlak *	62	602:50	9:43	565:01	9:06	35:36	0:34	2:13	0:02	893	0:40	14.4
Oliver Bjorkstrand *	26	366:20	14:05	322:10	12:23	0:04	0:00	44:06	1:41	483	0:45	18.6
Kyle Quincey	20	318:25	15:55	283:24	14:10	35:01	1:45	0:00	0:00	439	0:43	22
Scott Harrington	22	286:09	13:00	279:26	12:42	6:43	0:18	0:00	0:00	404	0:42	18.4
Dalton Prout +	15	195:53	13:03	173:45	11:35	22:08	1:28	0:00	0:00	285	0:41	19
Markus Hannikainen *	10	91:16	9:07	84:15	8:25	6:50	0:41	0:11	0:01	135	0:40	13.5
Lauri Korpikoski	9	74:12	8:14	73:23	8:09	0:49	0:05	0:00	0:00	114	0:39	12.7
Sonny Milano *	4	46:44	11:41	40:18	10:04	0:00	0:00	6:26	1:36	63	0:44	15.8
Gabriel Carlsson *	2	34:15	17:07	33:31	16:45	0:44	0:22	0:00	0:00	46	0:44	23
TJ Tynan *	3	22:27	7:29	22:27	7:29	0:00	0:00	0:00	0:00	34	0:39	11.3

FACE-OFF REPORT

		EV	EN STR	ENGTH	PO	WER P	LAY	SHO	DRTHAI	NDED		TOTAL	. FACE-OF	FS
PLAYER	GP	W	L	F0%	W	L	F0%	W	L	F0%	W	L	TOTAL	F0%
Brandon Dubinsky	80	653	606	51.9	37	19	66.1	80	93	46.2	770	718	1488	51.7
Alexander Wennberg	80	544	591	47.9	61	73	45.5	4	12	25.0	609	676	1285	47.4
William Karlsson	81	371	418	47.0	6	5	54.5	58	102	36.3	435	525	960	45.3
Lukas Sedlak *	62	217	200	52.0	3	0	100.0	12	11	52.2	232	211	443	52.4
Sam Gagner	81	147	170	46.4	55	53	50.9	0	0	0.0	202	223	425	47.5
Boone Jenner	82	69	67	50.7	9	5	64.3	14	20	41.2	92	92	184	50.0
Nick Foligno	79	25	35	41.7	6	1	85.7	10	12	45.5	41	48	89	46.1
Josh Anderson	78	8	19	29.6	0	2	0.0	0	0	0.0	8	21	29	27.6
Brandon Saad	82	3	4	42.9	0	1	0.0	1	0	100.0	4	5	9	44.4
Scott Hartnell	78	2	3	40.0	1	0	100.0	0	0	0.0	3	3	6	50.0
Matt Calvert	65	1	13	7.1	0	0	0.0	1	1	50.0	2	14	16	12.5
Cam Atkinson	82	1	1	50.0	0	0	0.0	1	0	100.0	2	1	3	66.7
Oliver Bjorkstrand *	26	1	0	100.0	0	0	0.0	0	0	0.0	1	0	1	100.0
Jack Johnson	82	1	0	100.0	0	0	0.0	0	0	0.0	1	0	1	100.0

⁺ Traded or Claimed Player

^{*} Rookie

014	DATE	ODDONENT	DEO	DECORD	COORE	ODLOGALC	01110	DD	DI	CE CA	WOOALIE	1 004115	ATT
GM 1	DATE 10/13	OPPONENT BOS	DEC L	RECORD 00-01-00	SCORE 3-6	CBJ GOALS 10,13p,3	GWG 63	PP 1-3	PK 2-2	SF-SA 31-37	W-GOALIE Rask	L-GOALIE Bobrovsky	ATT 18,144+
2	10/15	SJS	Ĺ	00-01-00	2-3	8p,34	12	1-3	4-5	28-38	Jones	Bobrovsky	16,144+
3	10/21	CHI	w	01-02-00	3-2	8p,71p,25	25	2-2	4-4	28-34	Bobrovsky	Crawford	15,789
4	10/22	at DAL	W	02-02-00	3-0	34,43,11	34	0-2	5-5	26-32	Bobrovsky	Lehtonen	18,532
5	10/25	at LAK	0*	02-02-01	2-3	20,13p	27	1-1	1-1	21-30	Budaj	Bobrovsky	18,230
6	10/27	at SJS	L	02-03-01	1-3	43	48	0-3	0-2	25-29	Jones	Bobrovsky	17,229
7	10/28	at ANA	W	03-03-01	4-0	89,20,20,89p	89	1-5	4-4	37-35	Bobrovsky	Gibson	15,841
8	11/1	DAL	W*	04-03-01	3-2	71,89p,3	3	1-2	4-4	28-38	Bobrovsky	Niemi	10,141
9	11/4	MTL	W	05-03-01	10-0	13p,3,58,13p,71p,43p,71,34		4-5	1-1	40-30	Bobrovsky	Montoya	14,436
10	11/5	at STL	0*	05-03-02	1-2	34	91	0-3	4-4	21-30	Hutton	McElhinney	18,245
11	11/9 11/10	ANA at BOS	W*	06-03-02 06-04-02	3-2 2-5	38,20,8 71,89	8 27	0-3 0-3	3-3 2-2	18-32	Bobrovsky Rask	Gibson	10,250
12 13	11/10	STL	L W	07-04-02	2-5 8-4	89,71,10,89,17,65,25,8p		0-3 1-2	2-2 1-5	17-32 30-37	Bobrovsky	Bobrovsky Hutton	17,565 15,788
14	11/12	WSH	W*	08-04-02	2-1	8,13	13	0-3	2-2	27-22	Bobrovsky	Grubauer	11,738
15	11/18	NYR	w	09-04-02	4-2	25,89,11s,38	11	0-2	2-2	24-27	Bobrovsky	Lundqvist	14,541
16	11/20	at WSH	w	10-04-02	3-2	71p,17,10p	10	2-3	0-1	23-21	Bobrovsky	Holtby	18,506
17	11/21	COL	0*	10-04-03	2-3	13,13	9	0-1	1-1	42-27	Varlamov [°]	McElhinney	10,063
18	11/23	CGY	L	10-05-03	0-2		36	0-4	2-3	34-20	Johnson	Bobrovsky	13,140
19	11/25	at TBL	W	11-05-03	5-3	10,71p,34,20,13s	20	1-2	1-1	38-28	Bobrovsky	Bishop	19,092
20	11/26	at FLA	0**	11-05-04	1-2	20	16	0-2	2-2	37-23	Luongo	Bobrovsky	13,573
21	11/29	TBL	W	12-05-04	5-1	25,10,34,43,89	10	0-1	1-1	38-27	Bobrovsky	Vasilevskiy	10,366
22	12/1	at COL	W	13-05-04	3-2	20,71,38	38	0-4	2-3	37-20	Bobrovsky	Varlamov	12,141
23	12/3	at ARI	W**	14-05-04	3-2	38,10	13	0-5	4-5	60-34	McElhinney	Smith	11,287
24 25	12/5	ARI	W	15-05-04	4-1 4-1	89p,71p,89,8	71 17	2-6	0-1 2-3	34-18	Bobrovsky	Domingue	11,091
25 26	12/9 12/10	at DET NYI	W W	16-05-04 17-05-04	4-1 6-2	13s,17,45,89 7p,13,34,20,45,3	34	0-0 1-4	2-3 3-3	25-33 39-30	Bobrovsky Bobrovsky	Mrazek Halak	20,027 16,928
27	12/13	at EDM	W	18-05-04	3-1	89p,13p,11	13	2-5	3-3 4-4	31-34	Bobrovsky	Talbot	18,347
28	12/16	at CGY	W	19-05-04	4-1	38,20,89p,11s	20	1-3	4-5	29-23	Bobrovsky	Johnson	18,045
29	12/18	at VAN	W*	20-05-04	4-3	13p,20p,20,3	3	2-2	3-4	25-17	Bobrovsky	Miller	18,113
30	12/20	LAK	W**	21-05-04	3-2	13,13	89	0-2	1-2	27-46	McElhinney	Budaj	16,568
31	12/22	PIT	W	22-05-04	7-1	13p,25,43,43,20,38,43	25	1-4	3-3	28-26	Bobrovsky	Murray	19,115+
32	12/23	MTL	W	23-05-04	2-1	89p,20	20	1-4	2-2	24-37	Bobrovsky	Montoya	18,147+
33	12/27	BOS	W	24-05-04	4-3	43,3,11,71p	71	1-3	3-3	22-40	Bobrovsky	Rask	19,005+
34	12/29	at WPG	W	25-05-04	5-3	20,71p,10,10p,45	10	2-4	2-4	35-34	Bobrovsky	Hutchinson	15,294
35	12/31	at MIN	W	26-05-04	4-2	13,7,13,3	13	0-2	2-3	25-31	Bobrovsky	Dubnyk	19,307
36 37	1/3 1/5	EDM at WSH	W L	27-05-04 27-06-04	3-1 0-5	13p,25p,71	25 26	2-4 0-5	3-3 4-4	35-22 29-27	Bobrovsky Holtby	Talbot Bobrovsky	17,169 18,506
38	1/7	NYR	Ĺ	27-08-04	4-5	65,13p,43,45	40	1-3	1-2	37-34	Lundgvist	McElhinney	19,001+
39	1/8	PHI	W*	28-07-04	2-1	58,71	71	0-2	1-1	25-26	Bobrovsky	Mason	17,962
40	1/10	at CAR	Ĺ	28-08-04	3-5	13,34,20	11	0-4	2-2	27-28	Ward	Forsberg	9,351
41	1/13	at TBL	W	29-08-04	3-1	34,71p,38s	71	1-4	3-3	31-32	Korpisalo	Vasilevskiy	19,092
42	1/14	at FLA	L	29-09-04	3-4	43p,13,38	68	1-3	3-3	33-32	Reimer	Korpisalo	14,795
43	1/17	CAR	W	30-09-04	4-1	38,17,17,45	17	0-4	2-2	36-25	Bobrovsky	Ward	14,724
44	1/19	OTT	L	30-10-04	0-2	00.40.40	7	0-3	4-4	42-28	Condon	Bobrovsky	15,823
45 46	1/21 1/22	CAR at OTT	W W*	31-10-04 32-10-04	3-2 7-6	33,43,43 71p,54,8p,45,11,13,13	43 13	0-2 2-4	5-6 2-3	20-37 29-34	Bobrovsky Korpisalo	Leighton	19,033+
46 47	1/24	at NYI	L	32-10-04	7-6 2-4	71p,54,6p,45,11,15,15	29	0-0	2-3 1-1	23-29	Greiss	Condon Bobrovsky	16,702 11,419
48	1/26	at NSH	Ĺ	32-12-04	3-4	20,8,27	15	0-2	2-3	33-32	Rinne	Bobrovsky	17,113
49	1/31	at NYR	W	33-12-04	6-4	3,20,10,3,71,11	71	0-0	1-1	26-37	Korpisalo	Raanta	18,006
50	2/3	at PIT	0*	33-12-05	3-4	17,10,13	81	0-0	0-1	31-33	Murray	Bobrovsky	18,649
51	2/4	NJD	L	33-13-05	1-5	11s	16	0-2	1-2	32-30	Schneider	Bobrovsky	18,566+
52	2/7	at DET	W*	34-13-05	3-2	17,13,3	3	0-2	1-2	27-26	Bobrovsky	Mrazek	20,027
53	2/9	VAN	L	34-14-05	0-3	00.40	22	0-2	1-2	33-24	Miller	Bobrovsky	13,979
54	2/11	DET	W	35-14-05	2-1	38,13	13	0-2 0-4	3-4	39-36	Bobrovsky	Mrazek	19,143+
55 56	2/13 2/15	NYR TOR	L W	35-15-05 36-15-05	2-3 5-2	17,71 34,38,28,71p,11	26 28	1-4	5-5 2-2	32-23 35-33	Raanta Korpisalo	Bobrovsky McElhinney	14,378 14,548
57	2/17	PIT	W*	37-15-05	2-1	27,17	17	0-3	1-1	39-39	Bobrovsky	Murray	19,188+
58	2/17	NSH	Ľ	37-13-05	3-4	20,28,8	14	0-3	0-0	38-32	Saros	Bobrovsky	17,100+
59	2/25	NYI	w	38-16-05	7-0	7,38,71,34,34,71,58	7	0-2	0-0	45-24	Korpisalo	Greiss	18,183+
60	2/26	at NYR	W	39-16-05	5-2	10,13p,10,13,34	10	1-2	2-2	26-30	Bobrovsky	Lundqvist	18,006
61	2/28	at MTL	0*	39-16-06	0-1	·	27	0-2	3-4	26-30	Price	Bobrovsky	21,288
62	3/2	MIN	W	40-16-06	1-0	20	20	0-4	4-4	40-38	Bobrovsky	Dubnyk	15,987
63	3/4	at OTT	L	40-17-06	2-3	20,89p	15	1-4	1-1	27-27	Anderson	Korpisalo	17,516
64	3/5	at NJD	W	41-17-06	3-0	38,28,89	38	0-1	3-3	22-20	Bobrovsky	Schneider	14,054
65	3/7	NJD	W	42-17-06	2-0	28,13	28	0-2	1-1	25-33	Bobrovsky	Kinkaid	15,947
66 67	3/10 3/11	BUF at BUF	W L	43-17-06 43-18-06	4-3 3-5	58,71p,89p,38 58,71,28	38 9	2-3 0-3	1-1 3-5	39-32 36-31	Bobrovsky Lehner	Lehner Korpisalo	17,530 18,744
67 68	3/11	at BUF at PHI	W	43-18-06 44-18-06	3-5 5-3	58,71,28 89,13,8,17p,13	9 17	0-3 1-2	3-5 7-8	36-31 29-26	Lenner Bobrovsky	Korpisalo Mason	18,744 19,447
69	3/16	FLA	W	45-18-06	2-1	8,34	34	0-3	2-2	34-34	Bobrovsky	Reimer	14,921
70	3/18	at NYI	W*	46-18-06	3-2	28,34,13	13	0-0	1-1	38-22	Korpisalo	Greiss	14,007
71	3/19	at NJD	w	47-18-06	4-1	45s,38s,17,38	38	0-1	2-3	27-36	Bobrovsky	Schneider	14,254
72	3/22	TOR	L	47-19-06	2-5	58,20	29	0-1	2-3	34-32	Andersen	Korpisalo	16,106
73	3/23	at WSH	0**	47-19-07	1-2	3	77	0-2	3-3	30-45	Holtby	Bobrovsky	18,506
74	3/25	PHI	W	48-19-07	1-0	10	10	0-2	3-3	21-36	Bobrovsky	Mason	19,052+
75	3/28	BUF	W	49-19-07	3-1	26,13,20	13	0-3	1-2	29-42	Bobrovsky	Nilsson	14,533
76	3/30	at CAR	0*	49-19-08	1-2	7	5 91	0-1	2-2	24-31	Ward	Korpisalo	11,881
77 78	3/31 4/2	at CHI WSH	L	49-20-08	1-3 2-3	71 7,26	81 2	0-4 0-2	2-3 2-2	33-24 37-30	Crawford	Bobrovsky Bobrovsky	22,112 18,247+
78 79	4/2 4/4	wsn at PIT	L L	49-21-08 49-22-08	2-3 1-4	7,26 17s	72	0-2 0-1	2-2 3-3	37-30 39-27	Holtby Murray	Bobrovsky Bobrovsky	18,247+
80	4/4	WPG	Ĺ	49-23-08	4-5	71,20,20,38	18	0-0	1-3	39-32	Comrie	Korpisalo	16,632
81	4/8	at PHI	Ĺ	49-24-08	2-4	3p,38	93	1-2	2-3	22-24	Mason	Bobrovsky	19,789
82	4/9	at TOR	w	50-24-08	3-2	11, 34, 13s	13	0-2	4-4	32-32	Korpisalo	McElhinney	19,369
	-											•	

^{*} Overtime ** Shootout + Home Sellou

HOME													
GM	DATE	OPPONENT	DEC	RECORD	SCORE	CBJ GOALS	GWG	PP	PK	SF-SA	W-GOALIE	L-GOALIE	ATT
1	10/13	BOS	L	00-01-00	3-6	10,13p,3	63	1-3	2-2	31-37	Rask	Bobrovsky	18,144+
2	10/15	SJS	L	00-02-00	2-3	8p,34	12	1-2	4-5	28-38	Jones	Bobrovsky	16,546
3	10/21	CHI	W	01-02-00	3-2	8p,71p,25	25	2-2	4-4	28-34	Bobrovsky	Crawford	15,789
4	11/1	DAL	W* W	02-02-00	3-2	71,89p,3	3	1-2	4-4	28-38	Bobrovsky	Niemi	10,141
5 6	11/4 11/9	MTL ANA	w W*	03-02-00 04-02-00	10-0 3-2	13p,3,58,13p,71p,43p,71,34,43,3 38,20,8	8	4-5 0-3	1-1 3-3	40-30 18-32	Bobrovsky	Montoya Gibson	14,436 10,250
7	11/12	STL	W	05-02-00	3-2 8-4	89,71,10,89,17,65,25,8p	17	1-2	3-3 1-5	30-37	Bobrovsky Bobrovsky	Hutton	15,788
8	11/15	WSH	W*	06-02-00	2-1	8,13	13	0-3	2-2	27-22	Bobrovsky	Grubauer	11,738
9	11/18	NYR	w	07-02-00	4-2	25,89,11s,38	11	0-2	2-2	24-27	Bobrovsky	Lundqvist	14,541
10	11/21	COL	0*	07-02-01	2-3	13,13	9	0-1	1-1	42-27	Varlamov	McElhinney	10,063
11	11/23	CGY	L	07-03-01	0-2	,	36	0-4	2-3	34-20	Johnson	Bobrovsky	13,140
12	11/29	TBL	W	08-03-01	5-1	25,10,34,43,89	10	0-1	1-1	38-27	Bobrovsky	Vasilevskiy	10,366
13	12/5	ARI	W	09-03-01	4-1	89p,71p,89,8	71	2-6	0-1	34-18	Bobrovsky	Domingue	11,091
14	12/10	NYI	W	10-03-01	6-2	7p,13,34,20,45,3	34	1-4	3-3	39-30	Bobrovsky	Halak	16,928
15	12/20	LAK	W**	11-03-01	3-2	13,13	89	0-2	1-2	27-46	McElhinney	Budaj	16,568
16	12/22	PIT	W	12-03-01	7-1	13p,25,43,43,20,38,43	25	1-4	3-3	28-26	Bobrovsky	Murray	19,115+
17	12/23	MTL	W	13-03-01	2-1	89p,20	20	1-4	2-2	24-37	Bobrovsky	Montoya	18,147+
18	12/27	BOS EDM	W W	14-03-01	4-3	43,3,11,71p	71 25	1-3	3-3 3-3	22-40	Bobrovsky	Rask	19,005+
19 20	1/3 1/7	NYR	L VV	15-03-01 15-04-01	3-1 4-5	13p,25p,71	40	2-4 1-3	3-3 1-2	35-22 37-34	Bobrovsky	Talbot McElhinney	17,169 19,001+
21	1/7	PHI	W*	16-04-01	2-1	65,13p,43,45 58,71	71	0-2	1-2	25-26	Lundqvist Bobrovsky	Mason	17,001+
22	1/17	CAR	W	17-04-01	4-1	38,17,17,45	17	0-4	2-2	36-25	Bobrovsky	Ward	14,724
23	1/19	OTT	Ë	17-05-01	0-2	55,17,17,45	7	0-3	4-4	42-28	Condon	Bobrovsky	15,823
24	1/21	CAR	W	18-05-01	3-2	33.43.43	43	0-2	5-6	20-37	Bobrovsky	Leighton	19,033+
25	2/4	NJD	L	18-06-01	1-5	11s	16	0-2	1-2	32-30	Schneider	Bobrovsky	18,566+
26	2/9	VAN	L	18-07-01	0-3		22	0-2	1-2	33-24	Miller	Bobrovsky	13,979
27	2/11	DET	W	19-07-01	2-1	38,13	13	0-2	3-4	39-36	Bobrovsky	Mrazek	19,143+
28	2/13	NYR	L	19-08-01	2-3	17,71	26	0-4	5-5	32-23	Raanta	Bobrovsky	14,378
29	2/15	TOR	W	20-08-01	5-2	34,38,28,71p,11	28	1-4	2-2	35-33	Korpisalo	McElhinney	14,548
30	2/17	PIT	W*	21-08-01	2-1	27,17	17	0-3	1-1	39-39	Bobrovsky	Murray	19,188+
31	2/19	NSH	L	21-09-01	3-4	20,28,8	14	0-1	0-0	38-32	Saros	Bobrovsky	17,894
32 33	2/25 3/2	NYI	W W	22-09-01	7-0 1-0	7,38,71,34,34,71,58 20	7 20	0-2 0-4	0-0	45-24 40-38	Korpisalo	Greiss	18,183+
33 34	3/2	MIN NJD	W	23-09-01 24-09-01	2-0	28,13	28	0-4 0-2	4-4 1-1	40-38 25-33	Bobrovsky Bobrovsky	Dubnyk Kinkaid	15,987 15,947
35	3/10	BUF	W	25-09-01	4-3	58,71p,89p,38	38	2-3	1-1	39-32	Bobrovsky	Lehner	17,530
36	3/16	FLA	W	26-09-01	2-1	8,34	34	0-3	2-2	34-34	Bobrovsky	Reimer	14,921
37	3/22	TOR	Ë	26-10-01	2-5	58,20	29	0-1	2-3	34-32	Andersen	Korpisalo	16,106
38	3/25	PHI	w	27-10-01	1-0	10	10	0-2	3-3	21-36	Bobrovsky	Mason	19,052+
39	3/28	BUF	W	28-10-01	3-1	26,13,20	13	0-3	1-2	29-42	Bobrovsky	Nilsson	14,533
40	4/2	WSH	L	28-11-01	2-3	7,26	2	0-2	2-2	37-30	Holtby	Bobrovsky	18,247+
41	4/6	WPG	L	28-12-01	4-5	71,20,20,38	18	0-0	1-3	39-32	Comrie	Korpisalo	16,447
ROAD													
GM	DATE	OPPONENT	DEC	RECORD	SCORE	CBJ GOALS	GWG	PP	PK	SF-SA	W-GOALIE	L-GOALIE	ATT
1	10/22	at DAL	W	01-00-00	3-0	34,43,11	34	0-2	5-5	26-32	Bobrovsky	Lehtonen	18,532
2	10/25	at LAK	0* L	01-00-01	2-3	20,13p	27	1-1	1-1 0-2	21-30	Budaj	Bobrovsky	18,230
3 4	10/27 10/28	at SJS at ANA	W	01-01-01 02-01-01	1-3 4-0	43 89,20,20,89p	48 89	0-3 1-5	0-2 4-4	25-29 37-35	Jones Bobrovsky	Bobrovsky Gibson	17,229 15,841
5	11/5	at STL	0*	02-01-01	1-2	34	91	0-3	4-4	21-30	Hutton	McElhinney	18,245
6	11/10	at BOS	Ľ	02-02-02	2-5	71,89	27	0-3	2-2	17-32	Rask	Bobrovsky	17,565
7	11/20	at WSH	W	03-02-02	3-2	71p,17,10p	10	2-3	0-1	23-21	Bobrovsky	Holtby	18,506
8	11/25	at TBL	W	04-02-02	5-3	10,71p,34,20,13s	20	1-2	1-1	38-28	Bobrovsky	Bishop	19,092
9	11/26	at FLA	0**	04-02-03	1-2	20	16	0-2	2-2	37-23	Luongo	Bobrovsky	13,573
10	12/1	at COL	W	05-02-03	3-2	20,71,38	38	0-4	2-3	37-20	Bobrovsky	Varlamov	12,141
11	12/3	at ARI	W**	06-02-03	3-2	38,10	13	0-5	4-5	60-34	McElhinney	Smith	11,287
12	12/9	at DET	W	07-02-03	4-1	13s,17,45,89	17	0-0	2-3	25-33	Bobrovsky	Mrazek	20,027
13	12/13	at EDM	W	08-02-03	3-1	89p,13p,11	13	2-5	4-4	31-34	Bobrovsky	Talbot	18,347
14 15	12/16	at CGY	W W*	09-02-03	4-1	38,20,89p,11s	20 3	1-3 2-2	4-5	29-23	Bobrovsky	Johnson	18,045
15 16	12/18 12/29	at VAN at WPG	W	10-02-03 11-02-03	4-3 5-3	13p,20p,20,3 20,71p,10,10p,45	ა 10	2-2	3-4 2-4	25-17 35-34	Bobrovsky Bobrovsky	Miller Hutchinson	18,113 15,294
17	12/31	at MIN	w	12-02-03	4-2	13,7,13,3	13	0-2	2-3	25-31	Bobrovsky	Dubnyk	19,307
18	1/5	at WSH	L	12-02-03	0-5	,0,7,10,0	26	0-2	4-4	29-27	Holtby	Bobrovsky	18,506
19	1/10	at CAR	Ē	12-04-03	3-5	13,34,20	11	0-4	2-2	27-28	Ward	Forsberg	9,351
20	1/13	at TBL	W	13-04-03	3-1	34,71p,38s	71	1-4	3-3	31-32	Korpisalo	Vasilevskiy	19,092
21	1/14	at FLA	L	13-05-03	3-4	43p,13,38	68	1-3	3-3	33-32	Reimer	Korpisalo	14,795
22	1/22	at OTT	W*	14-05-03	7-6	71p,54,8p,45,11,13,13	13	2-4	2-3	29-34	Korpisalo	Condon	16,702
23	1/24	at NYI	L	14-06-03	2-4	71,13	29	0-0	1-1	23-29	Greiss	Bobrovsky	11,419
24	1/26	at NSH	L	14-07-03	3-4	20,8,27	15	0-2	2-3	33-32	Rinne	Bobrovsky	17,113
25	1/31	at NYR	W	15-07-03	6-4	3,20,10,3,71,11	71	0-0	1-1	26-37	Korpisalo	Raanta	18,006
26	2/3	at PIT	0*	15-07-04	3-4	17,10,13	81	0-0	0-1	31-33	Murray	Bobrovsky	18,649
27	2/7	at DET	W* W	16-07-04	3-2	17,13,3	3	0-2	1-2	27-26	Bobrovsky	Mrazek	20,027
28	2/26	at NYR	0*	17-07-04 17-07-05	5-2	10,13p,10,13,34	10	1-2	2-2	26-30	Bobrovsky	Lundqvist	18,006
29 30	2/28 3/4	at MTL at OTT	U* L	17-07-05 17-08-05	0-1 2-3	20,89p	27 15	0-2 1-4	3-4 1-1	26-30 27-27	Price Anderson	Bobrovsky Korpisalo	21,288 17,516
31	3/4	at NJD	W	18-08-05	2-3 3-0	38,28,89	38	0-1	3-3	27-27	Bobrovsky	Schneider	14,054
32	3/11	at BUF	Ľ	18-09-05	3-5	58,71,28	9	0-3	3-5	36-31	Lehner	Korpisalo	18,744
33	3/13	at PHI	w	19-09-05	5-3	89,13,8,17p,13	17	1-2	7-8	29-26	Bobrovsky	Mason	19,447
34	3/18	at NYI	W*	20-09-05	3-2	28,34,13	13	0-0	1-1	38-22	Korpisalo	Greiss	14,007
35	3/19	at NJD	W	21-09-05	4-1	45s,38s,17,38	38	0-1	2-3	27-36	Bobrovsky	Schneider	14,254
36	3/23	at WSH	0**	21-09-06	1-2	3	77	0-2	3-3	30-45	Holtby	Bobrovsky	18,506
37	3/30	at CAR	0*	21-09-07	1-2	7	5	0-1	2-2	24-31	Ward	Korpisalo	11,881
38	3/31	at CHI	L	21-10-07	1-3	71	81	0-4	2-3	33-24	Crawford	Bobrovsky	22,112
39	4/4	at PIT	L	21-11-07	1-4	17s	72	0-1	3-3	39-27	Murray	Bobrovsky	18,632
40	4/8	at PHI	L	21-12-07	2-4	3p,38	93	1-2	2-3	22-24	Mason	Bobrovsky	19,789
41	4/9	at TOR	W	22-12-07	3-2	11, 34, 13s	13	0-2	4-4	32-32	Korpisalo	McElhinney	19,369

^{41 4/9} at TOR W
*Overtime **Shootout + Home Sellout

2016-17 SEASON

STATISTICAL BREAKDOWN

TEAM B	Y PER	IOD					RECOR	D BY N	HTNON
SCORING	1st	2nd	3rd	ОТ	TOT	AVG	MONTH	REC	PTS
COLUMBUS	78	82	78	9	247	3.01	October	3-3-1	7
Opponents	49	75	63	6	193	2.35	November	9-2-3	21
CHOTC					TOT	41/0	December	14-0-0	28
SHOTS	1st	2nd	3rd	OT	TOT	AVG	January	7-7-0	14
COLUMBUS	842	863	790	45	2,540	31.0	February	6-4-2	14
Opponents	782	907	766	34	2,489	30.4	March	10-4-2	22
							April	1-4-0	2
MISCELI	ANE	ile D	FCOD	n			TOTALS	50-24-8	108

MISCELLANEOUS RECORD 2016-17

3-9-8
1-8
6-7

RECORD VS. NHL vs. Metropolitan Division:

vs. Metropolitan Division:	18-9-3
vs. Atlantic Division:	15-7-2
vs. EASTERN CONFERENCE:	33-16-5

vs. Central Division:	8-4-2
vs. Pacific Division:	9-4-1
vs. WESTERN CONFERENCE:	17-8-3

RECORD BY DAY

DAY	REC	PTS
Monday	2-1-1	5
Tuesday	12-3-2	26
Wednesday	2-2-0	4
Thursday	5-8-2	12
Friday	11-1-1	23
Saturday	10-7-2	22
Sunday	8-2-0	16
TOTALS	50-24-8	108

BLUE JACKETS RECORD WHEN...

DECEMBERS RECORD	** 1121****		
PLAYING BACK-TO-BACK GAMES	OVERALL	HOME	AWAY
First Game:	12-5-2	7-2-0	5-3-2
Second Game:	10-5-4	3-1-1	7-4-3
SCORING (Includes SO Goals)			
One Goal or Less	2-8-5	2-4-0	0-4-5
Two Goals or Less	9-16-7	9-8-1	0-8-6
Three Goals	17-6-1	7-2-0	10-4-1
Four Goals or More	24-2-0	12-2-0	12-0-0
ALLOWING (Includes SO Goals)			
One Goal or Less	25-0-1	17-0-0	8-0-1
Two Goals or Less	41-2-5	25-2-0	16-0-5
Three Goals	6-7-2	2-4-1	4-3-1
Four Goals or More	3-15-1	1-6-0	2-9-1
In Overtime	11-8-0	6-1-0	5-7-0
Scoring a PP Goal	23-6-1	12-3-0	11-3-1
Shut out on the PP	27-18-7	16-9-1	11-9-6
Allowing a PP Goal	18-12-2	6-7-0	12-5-2
Killing All SH Situations	32-12-6	22-5-1	10-7-5
Scoring First Goal	35-10-5	21-4-1	14-6-4
Allowing First Goal	15-14-3	7-8-0	8-6-3
Leading After 1st Period	28-8-1	15-3-1	13-5-0
Tied After 1st Period	17-4-5	12-3-0	5-1-5
Trailing After 1st Period	5-12-2	1-6-0	4-6-2
Leading After 2nd Period	33-1-3	19-1-0	14-0-3
Tied After 2nd Period	13-5-2	8-3-0	5-2-2
Trailing After 2nd Period	4-18-3	1-8-1	3-10-2
Leading in Shots	25-16-2	13-10-1	12-6-1
Trailing in Shots	22-7-6	13-2-0	9-5-6
Shots Are Tied	3-1-0	2-0-0	1-1-0

HAT TRICKS FOR - 1

GOALS PLAYER DATE OPPONENT OPPOSING GOALTENDER RESULT
3 Scott Hartnell Dec. 22, 2016 Pittsburgh Matt Murray (2), Marc-Andre Fleury W, 7-1

HAT TRICKS AGAINST - 1

GOALS PLAYER DATE OPPONENT CBJ GOALTENDER RESULT
3 Michael Grabner Jan. 7, 2017 NY Rangers Curtis McElhinney (3) L, 4-5

EXTRA ATTACKER GOALS FOR - 4

DATE	OPPONENT	GOAL SCORER	TIME	PERIOD	RESULT
Nov. 1, 2016	Dallas	Sam Gagner (PP)	19:44	3rd	W, 3-2 (OT)
Nov. 21, 2016	Colorado	Cam Atkinson	19:53	3rd	L, 2-3 (OT)
Nov. 29, 2016	Tampa Bay	Josh Anderson	16:00	2nd	W, 5-1
Mar. 4. 2017	at Ottawa	Sam Gagner (PP)	17:38	3rd	L. 2-3

EXTRA ATTACKER GOALS AGAINST - 7

DATE	OPPONENT	GOAL SCORER	TIME	PERIOD	RESULT
Nov. 25, 2016	at Tampa Bay	Ondrej Palat	3:37	3rd	W, 5-3
Dec. 18, 2016	at Vancouver	Jannik Hansen	18:51	3rd	W, 4-3 (OT)
Dec. 29, 2016	at Winnipeg	Mathieu Perreault (PP)	18:27	3rd	W, 5-3
Jan. 8, 2017	Philadelphia	Brayden Schenn	19:43	3rd	W, 2-1 (OT)
Jan. 10, 2017	at Carolina	Brock McGinn	13:58	2nd	L, 3-5
Jan. 31, 2017	at NY Rangers	Kevin Klein	18:53	3rd	W, 6-4
Mar. 13. 2017	at Philadelphia	Travis Konecny	14:10	1st	W. 5-3

SPECIAL TEAMS

POWER PLAY	PPG	ATT	PCT	RANK	
Overall	42	211	19.9	12th	
Home:	22	111	19.8	13th	
Road:	20	100	20.0	11th	
2 shorthanded goals against					
PENALTY KILLING	GA	ATT	PCT	RANK	
Overall:	39	223	82.5	T-9th	
Home:	17	102	83.3	10th	
Road:	22	121	81.8	13th	
10 shorthanded goals scored					

PENALTIES

GP	PIM	AVG	RANK
22	71/	27	Q+h

SITUATIONAL SCORING

	GF	GA
5 ON 5	168	133
5 ON 4	39	2
5 ON 3	0	0
4 ON 4	7	2
4 ON 3	1	0
3 ON 3	9	4
3 ON 4	0	2
3 ON 5	0	2
4 ON 5	8	33
Empty Net	9	9
Penalty Shots	2	0
TOTALS	247	193

SHUTOUTS BY BLUE JACKETS - 8

21101001	O DI DEC	FAUCITEIA	•
DATE	OPPONENT	GOALTENDER	SV/SCORE
Oct. 22, 2016	at Dallas	Sergei Bobrovsky	32/W, 3-0
Oct. 28, 2016	at Anaheim	Sergei Bobrovsky	35/W, 4-0
Nov. 4, 2016	Montreal	Sergei Bobrovsky	30/W, 10-0
Feb. 25, 2017	NY Islanders	Joonas Korpisalo	24/W, 7-0
Mar. 2, 2017	Minnesota	Sergei Bobrovsky	38/W, 1-0
Mar. 5, 2017	at New Jersey	Sergei Bobrovsky	20/W, 3-0
Mar. 7, 2017	New Jersey	Sergei Bobrovsky	33/W, 2-0
Mar. 25, 2017	Philadelphia	Sergei Bobrovsky	36/W, 1-0

SHUTOUTS BY OPPONENTS - 5

DATE	OPPONENT	GOALTENDER	SV/SCORE
Nov. 23, 2016	Calgary	Chad Johnson	34/L, 0-2
Jan. 5, 2017	at Washington	Braden Holtby	29/L, 0-5
Jan. 19, 2017	Ottawa	Mike Condon	42/L, 0-2
Feb. 9, 2017	Vancouver	Ryan Miller	33/L, 0-3
Feb. 28, 2017	at Montreal	Carey Price	26/OTL, 0-1

HIGHS & LOWS

TEAM SCORING		2016-17 SEASON		FRANCHISE RECORD
Most goals – game:	10	Nov. 4 vs. Montreal	10	Nov. 4, 2016 vs. Montreal
Most goals – period:	5	2nd period, Nov. 4 vs. Montreal	5	2x, MR: 2nd period, Nov. 4, 2016 vs. Montreal
Most goals allowed – game:	6	2x, MR: Jan. 22 at Ottawa	10	Mar. 30, 2002 at San Jose
Most goals allowed – period:	4	2x, MR: 3rd period, Jan. 31 at NY Rangers	6	2nd period, Dec. 17, 2005 at Nashville
Fewest goals – game:	0	5x, MR: Feb. 28 at Montreal	0	111x, MR: Feb. 28, 2017 at Montreal
Fewest goals allowed – game:	0	8x, MR: Mar. 25 vs. Philadelphia	0	82x, MR: Mar. 25, 2017 vs. Philadelphia
Most PP goals – game:	4	Nov. 4 vs. Montreal	5	Dec. 10, 2006 vs. Ottawa
Most PP goals allowed – game:	4	Nov. 12 vs. St. Louis	5	3x, MR: Jan. 6, 2007 at San Jose
Most PP attempts – game:	6	Dec. 5 vs. Arizona	13	2x, MR: Jan. 24, 2004 vs. Chicago
Most PP attempts allowed – game:	8	Mar. 13 at Philadelphia	12	2x, MR: Oct. 26, 2005 vs. Nashville
Most SH goals – game:	2	Mar. 19 at New Jersey	2	3x, MR: Mar. 19, 2017 at New Jersey
Most SH goals allowed – game:	1	2x, MR: Mar. 4 at Ottawa	2	11x, MR: Mar. 13, 2016 vs. Tampa Bay
Best PP efficiency (multiple attempts):	2-of-2	2x, MR: Dec. 18 at Vancouver	2-of-2	5x, MR: Dec. 18, 2016 at Vancouver
Best PK efficiency:		2x, MR: Feb. 13 vs. NY Rangers		3x, MR: Mar. 12, 2011 at Carolina
Largest margin of victory:	10	Nov. 4 vs. Montreal (10-0)	10	Nov. 4, 2016 vs. Montreal (10-0)
Largest margin of defeat:	5	Jan. 5 at Washington (0-5)	8	3x, Nov. 11, 2009 vs. Detroit (1-9)
, , , , , , , , , , , , , , , , , , ,		3		
SHOTS				
Most shots – game:	60	Dec. 3 at Arizona	60	Dec. 3, 2016 at Arizona
Most shots – period:	23	3rd, period, Dec. 3 at Arizona	25	3rd period, Apr. 27, 2013 vs. Nashville
Most shots – overtime period:	10	Dec. 3 at Arizona	10	Dec. 3, 2016 at Arizona
Most shots allowed – game:	46	Dec. 20 vs. Los Angeles	55	Dec. 4, 2014 at Florida
Most shots allowed – period:	19	2x, MR: 3rd period, Jan. 31 at NY Rangers	27	1st period, Mar. 26, 2016 at Nashville
Most shots allowed - overtime period:	7	Dec. 3 at Arizona	11	Jan. 11, 2004 at Anaheim
Fewest shots – game:	17	Nov. 10 at Boston	10	Apr. 1, 2003 at Philadelphia
Fewest shots - period:	2	2x, MR: 2nd period, Jan. 21 vs. Carolina	0	2nd period, Nov. 5 at Los Angeles
Fewest shots – overtime period:	0	Oct. 25 at Los Angeles	0	32x, MR: Oct. 25, 2016 at Los Angeles
Fewest shots allowed – game:	17	Dec. 18 at Vancouver	13	Feb. 21, 2009 vs. Anaheim
Fewest shots allowed – period:	3	4x, MR: 3rd period, Feb. 7 at Detroit	0	3x, MR: Mar. 18, 2014 vs. Carolina
Fewest shots allowed – overtime period:	0	6x, MR: Mar. 18 at NY Islanders	0	29x, MR: Mar. 18, 2017 at NY Islanders
PENALTIES				
Most penalties – game:	10	Mar. 11 at Buffalo	21	Jan. 11, 2006 vs. Pittsburgh
Most penalties - period:	7	2x, MR: 2nd period, Mar. 13 at Philadelphia	13	3rd period, Feb. 7, 2006 at Vancouver
Most penalty minutes – game:	28	2x, MR: Mar. 11 at Buffalo	70	Feb. 21, 2003 at San Jose
Most penalty minutes – period:	22	2x, MR: 2nd period, Mar. 11 at Buffalo	52	2nd period, Mar. 26, 2009 vs. Calgary
Fewest penalties – game:	0	2x, MR: Feb. 25 vs. NY Islanders	0	4x, MR: Feb. 25, 2017 at NY Islanders
Fewest penalty minutes – game:	0	2x, MR: Feb. 25 vs. NY Islanders	0	4x, MR: Feb. 25, 2017 at NY Islanders
STREAKS				
Longest winning streak – overall:	16	Nov. 29-Jan. 3	16	Nov. 29, 2016-Jan. 3, 2017
Longest winning streak – home:	8	Nov. 29-Jan. 3	8	Nov. 29, 2016-Jan. 3, 2017
Longest winning streak – road:	8	Dec. 1-31	8	2x, MR: Dec. 1-31, 2016
Longest unbeaten streak (pt. earned):	18	Nov. 25-Jan. 3 (17-0-1)	18	Nov. 25, 2016-Jan. 3, 2017 (17-0-1)
Longest unbeaten streak (pt. earned) - home:		2x, MR: Nov. 29-Jan. 3 (8-0-0)	12	Feb. 11-Mar. 31, 2013 (9-0-3)
Longest unbeaten streak (pt. earned) – road:		Nov. 20-Dec. 31 (10-0-1)	11	Nov. 20-Dec. 31, 2016 (10-0-1)
Longest regulation losing streak – overall:		Mar. 31-Apr. 8	8	3x, MR: Oct. 9-22, 2015
Longest regulation losing streak – over att: Longest regulation losing streak – home:	2	3x, MR: Apr. 2-6	6	2x, MR: Oct. 7-22, 2015 2x, MR: Oct. 9-Nov. 10, 2015
Longest regulation losing streak – nome: Longest regulation losing streak – road:	3	Mar. 31-Apr. 8	9	Oct. 12-Nov. 20, 2005
Longest regulation to sing streak - road: Longest streak without a win - overall:	6	Mar. 30-Apr. 8 (0-5-1)	9	3x, MR: Oct. 24-Nov. 11, 2014 (0-8-1)
Longest streak without a win – over att: Longest streak without a win – home:	2	4x, MR: Apr. 2-6 (0-2-0)	8	2x, MR: Oct. 4-Nov. 9, 2001 (0-6-2-0)
Longest streak without a win – nome: Longest streak without a win – road:	5	Mar. 23-Apr. 8 (0-3-2)	o 14	Oct. 9-Dec. 23, 2003 (0-11-1-2)
Longest streak without a will - I dau:	J	ιται. 23-Aμι. ο (υ-3-2)	14	Oct. 7-Dec. 23, 2003 (0-11-1-2)

Bold indicates team record set in 2016-17 Bold italics indicates tied team record in 2016-17

INDIVIDUAL		2016-17 SEASON		FRANCHISE RECORD
Most goals – game:	3	Scott Hartnell, Dec. 22 vs. Pittsburgh	4	Geoff Sanderson, March 29, 2003 at Calgary
Most assists – game:	4	2x, MR: Cam Atkinson, Nov. 12 vs. St. Louis	5	Espen Knutsen, March 24, 2001 vs. Calgary
Most points – game:	4	3x, MR: Sam Gagner, Dec. 5 vs. Arizona	5	4x, MR: David Vyborny, Feb. 28, 2004 vs. Colorado
Most goals – period:	2	6x, MR: Brandon Saad,	3	3x, MR: Jeff Carter, 1st period,
Most assists – period:	3	2nd period, Apr. 6 vs. Winnipeg 3x, MR: Cam Atkinson,	3	Dec. 22, 2011 at Nashville 9x, MR: Cam Atkinson 2nd period,
Most points – period:	3	2nd period, Nov. 12 vs. St. Louis 4x, MR: Alexander Wennberg,	3	Nov. 12, 2016 vs. St. Louis 27x, MR: Alexander Wennberg, 2nd period
		2nd period, Jan. 31 at NY Rangers		Jan. 31, 2017 at NY Rangers
Most power play goals – game: Most shorthanded goals – game:	2 1	Cam Atkinson, Nov. 4 vs. Montreal 10x, MR: Cam Atkinson, Apr. 9 at Toronto	3 1	Bryan Berard, Jan. 9, 2006 at Phoenix 104x, MR: Cam Atkinson,
Most shots on goal – game:	9	Brandon Saad, Dec. 3 at Arizona	10	Apr. 9, 2017 at Toronto 9x, MR: Brandon Dubinsky
				Feb. 19, 2016 vs. Buffalo
Most shots on goal – period:	6	Brandon Saad, 1st period, Oct. 21 vs. Chicago	7	2x, MR: Cam Atkinson, 3rd period, Nov. 8, 2014 vs. Tampa Bay
Highest Plus/Minus:	+5	2x, MR: David Savard & Jack Johnson, Feb. 25 vs. NY Islanders	+5	3x, MR: David Savard & Jack Johnson, Feb. 25 vs. NY Islanders
Lowest Plus/Minus:	-5	Brandon Dubinsky, Oct. 13 vs. Boston	-5	4x, MR: Brandon Dubinsky,
Markanandhaminakan anan	417	Matt Calcart Day 24 at Minagesta	24	Oct. 13, 2016 vs. Boston
Most penalty minutes – game: Most penalty minutes – period:	17 16	Matt Calvert, Dec. 31 at Minnesota Scott Hartnell, 2nd period, Mar. 11 at Buffalo	31 31	Duvie Westcott, Apr. 13, 2006 vs. St. Louis
Most penatty minutes – periou:	10	Scott Har thett, Zhu periou, Mar. 11 at Burrato	31	Duvie Westcott, 2nd period, Apr. 13, 2006 vs. St. Louis
Most ice time - forward (regulation game):	22:58	Alexander Wennberg, Jan. 19 vs. Ottawa	27:19	Ray Whitney, Oct. 14, 2002 vs. Phoenix
Most ice time – def. (regulation game):	26:55	David Savard, Mar. 13 at Philadelphia	34:59	Jack Johnson, Feb. 2, 2013 vs. Detroit
Most ice time – forward (overtime game):	23:59	Brandon Dubinsky, Feb. 28 at Montreal	27:43	David Vyborny, Dec. 8, 2005 vs. NY Islanders
Most ice time – def. (overtime game):	27:22	Seth Jones, Feb. 3 at Pittsburgh	33:18	Deron Quint, Nov. 21, 2001 vs. Detroit
Longest point scoring streak:	9	Cam Atkinson, Dec. 5-23 (7-7-14)	13	Ryan Johansen, Dec. 18, 2014-Jan. 17, 2015 (8-8-16)
Longest goal-scoring streak:	3	3x, MR: Boone Jenner, Jan. 13-17 (3G)	7	Geoff Sanderson, Nov. 5-17, 2002 (8G)
Longest assist-scoring streak:	4	Seth Jones, Feb. 13-19 (6A)	8	R.J. Umberger, Nov. 10-26, 2010 (8A)
Most saves by a goalie – game:	44	2x, MR: Sergei Bobrovsky, Mar. 23 at Washington	52	Sergei Bobrovsky, Dec. 4 at Florida
Most saves by a goalie – period:	18	Joonas Korpisalo, 1st period, Jan. 13 at Tampa Bay	25	Joonas Korpisalo, 1st period, Mar. 26, 2016 at Nashville
MISCELLANEOUS				
Fastest goal to start – game:	0:13	Boone Jenner, Dec. 3 at Arizona	0:10	2x, MR: Cam Atkinson, Mar. 28, 2013 at Edmonton
Fastest goal to start allowed – game:	0:32	Artemi Panarin, Mar. 31 at Chicago	0:08	2x, MR: Antti Laaksonen, Feb. 10, 2006 vs. Colorado
Fastest goal to start – period:	0:13	Boone Jenner, 1st period, Dec. 3 at Arizona	0:10	2x, MR: Cam Atkinson, first period, Mar. 28, 2013 at Edmonton
Fastest goal to start allowed – period:	0:12	Dan Girardi, 2nd period, Feb. 13 vs. NY Rangers	0:08	2x, MR: Antti Laaksonen, Feb. 10, 2006 vs. Colorado
Fastest two goals:	0:15	Jack Johnson, 3:29 (2nd) & Cam Atkinson 3:44 (2nd)	0:08	2x, MR: Vinny Prospal 5:37 (2nd) & Mark
Fastest two goals against:	0:24	Dec. 31 at Minnesota Austin Czarnik 12:24 (1st) & Tim Schaller 12:48 (1st) Nov. 10 at Boston	0:05	Letestu 5:45 (2nd), Feb. 11, 2013 vs. San Jose Tomas Holmstrom 10:44 (2nd) & Pavel Datsyuk 10:49 (2nd) – Nov. 24, 2007 vs. Detroit
Fastest three goals:	0:51	Scott Hartnell 2:44 (3rd), Brandon Saad 3:01 (3rd) & Boone Jenner 3:35 (3rd), Dec. 22 vs. Pittsburgh	0:51	Scott Hartnell 2:44 (3rd), Brandon Saad 3:0' (3rd) & Boone Jenner 3:35 (3rd), Dec. 22, 2016 vs. Pittsburgh
Fastest three goals against:	2:53	Matt Beleskey 9:55 (1st), Austin Czarnik 12:24 (1st) & Tim Schaller 12:48 (1st), Nov. 10 at Boston	1:16	Tomas Holmstrom 8:05 (3rd), Holmstrom 8:45 (3rd) & Dan Cleary 9:21 (3rd), Apr.7, 2010 at Detroit

Bold indicates individual record set in 2016-17
Bold italics indicates tied individual record in 2016-17

INJURY REPORT/2016-17 TRANSACTIONS

The Blue Jackets lost 210 man games due to injury in 2016-17, the fifth-fewest in a single season in club history... The man games missed totals for the club's previous seasons were – 2015-16: 298; 2014-15: 508; 2013-14: 297; 2012-13: 137; 2011-12: 411; 2010-11: 244; 2009-10: 275; 2008-09: 343; 2007-08: 233; 2006-07: 290; 2005-06: 289; 2003-04: 213; 2002-03: 199; 2001-02: 155 and 2000-01: 176.


Player	Injury	Date of Injury/First Game Missed	First Game Back From Injury	Games Missed
Josh Anderson	Illness	Feb. 4 vs. New Jersey	Feb. 7 at Detroit	1
	Lower Body	Mar. 7 vs. New Jersey	Mar. 13 at Philadelphia	3
Oliver Bjorkstrand	Upper Body	Mar. 23 at Washington	Apr. 4 vs. Pittsburgh	6
Sergei Bobrovsky	Illness	Jan. 10 at Carolina	Jan. 17 vs. Carolina	3
Matt Calvert	Upper Body	Nov. 23 vs. Calgary	Dec. 3 at Arizona	5
	Illness	Jan. 10 at Carolina	Jan. 13 at Tampa Bay	1
	Oblique Strain	Feb. 25 vs. NY Islanders	Mar. 13 at Philadelphia	9
David Clarkson	Back	Oct. 13 vs. Boston		82
Brandon Dubinsky	Lower Body	Nov. 9 vs. Anaheim	Nov. 12 vs. St. Louis	2
Nick Foligno	Illness	Dec. 9 at Detroit	Dec. 13 at Edmonton	2
	Illness	Mar. 13 at Philadelphia	Mar. 16 vs. Florida	1
Cody Goloubef	Oblique	Oct. 13 vs. Boston	Oct. 21 vs. Chicago (assigned prior)	2
Scott Hartnell	Lower Body	Feb. 15 vs. Toronto	Feb. 19 vs. Nashville	2
Dillon Heatherington	Wrist	Oct. 13 vs. Boston	Nov. 18 vs. NY Rangers (assigned prior) 14
Seth Jones	Foot	Nov. 9 vs. Anaheim	Nov. 21 vs. Colorado	6
William Karlsson	Illness	Feb. 28 at Montreal	Mar. 2 vs. Minnesota	1
Joonas Korpisalo	Groin	Oct. 13 vs. Boston	Nov. 1 vs. Dallas (assigned prior)	7
Ryan Murray	Lower Body	Oct. 15 vs. San Jose	Oct. 21 5. Chicago	1
	Upper Body	Oct. 22 at Dallas	Nov. 1 vs. Dallas	4
	Lower Body	Mar. 7 vs. New Jersey	Mar. 11 at Buffalo	2
	Hand	Mar. 13 at Philadelphia		15
Markus Nutivaara	Body	Jan. 17 vs. Carolina	Feb. 4 vs. New Jersey	8
Dalton Prout	Upper Body	Nov. 15 vs. Washington	Nov. 23 vs. Calgary (healthy extra)	4
David Savard	Body	Jan. 21 vs. Carolina	Jan. 26 at Nashville	3
	Body	Jan. 31 at NY Rangers	Feb. 11 vs. Detroit	5
Lukas Sedlak	Oblique Strain	Feb. 19 vs. Nashville	Mar. 16 vs. Florida (healthy extra)	11
	Upper Body	Apr. 2 vs. Washington		5
Alexander Wennberg	Upper Body	Mar. 19 at New Jersey	Mar. 22 vs. Toronto	1
Zach Werenski	Upper Body	Apr. 4 vs. Pittsburgh		4

TOTAL MAN GAMES MISSED: 210

2016-17 TRANSACTIONS

DATE	TRANSACTION	DATE	TRANSACTION
Oct. 4, 2016	D Dean Kukan and D Oleg Yevenko assigned to Cleveland (AHL). LW Aaron Palushaj released from pro tryout	Oct. 21, 2016	RW Oliver Bjorkstrand assigned to Cleveland (AHL) and LW Sonny Milano recalled from Cleveland.
	contract.	Oct. 29, 2016	LW Sonny Milano assigned to Cleveland (AHL). D John
Oct. 5, 2016	LW Daniel Zaar assigned to Cleveland (AHL). D Keith Aulie, D Marc-Andre Bergeron, LW Mike Brown and C	,	Ramage activated off Injured Non-Roster list and assigned to Cleveland.
	Jarret Stoll released from pro tryout contracts.	Oct. 31, 2016	G Joonas Korpisalo activated off Injured Non-Roster list
Oct. 6, 2016	G Anton Forsberg, LW Markus Hannikainen and LW Sonny		and assigned to Cleveland (AHL).
,	Milano assigned to Cleveland (AHL).	Nov. 4, 2016	LW Sonny Milano recalled from Cleveland (AHL).
Oct. 11, 2016	C Gregory Campbell, C T.J. Tynan and C Alexander	Nov. 7, 2016	D Seth Jones placed on Injured Reserve (foot).
	Wennberg assigned to Cleveland (AHL). D Cody Goloubef	Nov. 10, 2016	LW Markus Hannikainen recalled from Cleveland (AHL).
	placed on Injured Reserve (oblique). D Jacob Graves	Nov. 11, 2016	LW Sonny Milano and LW Markus Hannikainen assigned to
	(knee), D Dillon Heatherington (wrist), RW Keegan	,	Cleveland (AHL).
	Kolesar, G Joonas Korpisalo (groin) and D John Ramage	Nov. 14, 2016	LW Keegan Kolesar activated off Injured Non-Roster list
	(shoulder) placed on Injured Non-Roster list.	·	and assigned to Seattle (WHL).
Oct 12, 2016	C Alexander Wennberg recalled from Cleveland (AHL). C	Nov. 16, 2016	D Dillon Heatherington activated off Injured Non-Roster
,	Pierre-Luc Dubois assigned to Cape Breton (QMJHL).	,	list and assigned to Cleveland (AHL).
Oct. 14, 2016	D Scott Harrington loaned to Cleveland (AHL) for	Nov. 19, 2016	LW Markus Hannikainen recalled from Cleveland (AHL).
•	conditioning purposes.	Nov. 21, 2016	D Seth Jones activated off Injured Reserve. LW Markus
Oct. 16, 2016	D Scott Harrington recalled from Cleveland (AHL) from		Hannikainen assigned to Cleveland (AHL).
	conditioning assignment.	Nov. 23, 2016	LW Markus Hannikainen recalled from Cleveland (AHL).
Oct. 20, 2016	D Jacob Graves activated off Injured Non-Roster list and	Nov. 25, 2016	LW Matt Calvert placed on Injured Reserve (upper body). C
,	assigned to Cleveland (AHL).	·	Justin Scott recalled from Cleveland (AHL).
Oct. 21, 2016	D Cody Goloubef activated off Injured Reserve and assigned to Cleveland (AHL).	Nov. 27, 2016	C Justin Scott assigned to Cleveland (AHL).

Nov. 28, 2016	D Ryan Stanton acquired from Colorado in exchange for D	Feb. 19, 2017	G Anton Forsberg recalled from Cleveland (AHL) and G Joonas Korpisalo and RW Oliver Bjorkstrand assigned to
Dec. 2, 2016	Cody Goloubef.		
•	LW Markus Hannikainan assigned to Claveland (AHL)	Eab 2/ 2017	AHL club.
Dec. 4, 2016 Dec. 8, 2016	LW Markus Hannikainen assigned to Cleveland (AHL). D Dalton Prout loaned to Cleveland (AHL) for conditioning	Feb. 24, 2017	C Lukas Sedlak placed on Injured Reserve retroactive to Feb. 17 (oblique strain). G Joonas Koprisalo and LW
Dec. 0, 2010			Markus Hannikainen (emergency conditions) recalled
Dec. 9, 2016	purposes. RW Oliver Bjorkstrand added to roster on emergency		from Cleveland (AHL). G Anton Forsberg assigned to AHL
Dec. 7, 2010	recall from Cleveland (AHL).		club.
Dec. 19, 2016	RW Oliver Bjorkstrand assigned to Cleveland (AHL).	Feb. 27, 2017	LW Matt Calvert placed on Injured Reserve (oblique
Dec. 21, 2016	RW Oliver Bjorkstrand added to roster on emergency	1 65. 27, 2017	strain).
Dec. 21, 2010	recall from Cleveland (AHL).	Feb. 27, 2017	C Zac Dalpe claimed off waivers from Minnesota and
Dec. 23, 2016	D Dalton Prout recalled from conditioning assignment		assigned to Cleveland (AHL).
Dec. 20, 2010	from Cleveland (AHL). RW Oliver Bjorkstrand assigned to	Feb. 28, 2017	D Marc-Andre Bergeron signed to one-year, two-way
	Cleveland.	. 02. 20, 20	NHL/AHL contract for rest of the season.
Dec. 23, 2016	RW Vitaly Abramov signed to three-year, entry level	Mar. 1, 2017	D Kyle Quincey acquired from New Jersey in exchange for
·	contract.	,	D Dalton Prout.
Dec. 29, 2016	LW Markus Hannikainen recalled from Cleveland (AHL).	Mar. 1, 2017	LW Lauri Korpikoski acquired from Dallas in exchange
Dec. 30, 2016	LW Markus Hannikainen assigned to Cleveland (AHL).		for D Dillon Heatherington.
Dec. 30, 2016	C Calvin Thurkauf signed to three-year, entry level	Mar. 1, 2017	LW Markus Hannikainen assigned to Cleveland (AHL).
	contract.	Mar. 3, 2017	C T.J. Tynan added to roster on emergency recall from
Dec. 31, 2016	LW Markus Hannikainen recalled from Cleveland (AHL).		Cleveland (AHL).
Jan. 9, 2017	G Anton Forsberg recalled from Cleveland (AHL) and LW	Mar. 4, 2017	C T.J. Tynan assigned to Cleveland (AHL).
	Markus Hannikainen assigned to AHL club.	Mar. 6, 2017	C T.J. Tynan added to roster on emergency recall from
Jan. 10, 2017	G Joonas Korpisalo recalled from Cleveland (AHL). G		Cleveland (AHL).
	Curtis McElhinney claimed off waivers by Toronto.	Mar. 8, 2017	C T.J. Tynan assigned to Cleveland (AHL).
Jan. 12, 2017	LW Markus Hannikainen recalled from Cleveland (AHL)	Mar. 9, 2017	C T.J. Tynan added to roster on emergency recall from
	and G Anton Forsberg assigned to AHL club.		Cleveland (AHL).
Jan. 14, 2017	G Anton Forsberg added to roster on goaltender	Mar. 13, 2017	LW Matt Calvert activated off Injured Reserve. C T.J.
	emergency conditions from Cleveland (AHL).		Tynan assigned to Cleveland (AHL).
Jan. 15, 2017	G Anton Forsberg assigned to Cleveland (AHL).	Mar. 16, 2017	C Sam Vigneault (Clarkson University) signed to two-
Jan. 18, 2017	LW Markus Hannikainen assigned to Cleveland (AHL).		year, entry level contract beginning with 2017-18 season.
Jan. 20, 2017	LW Markus Hannikainen recalled from Cleveland (AHL).	Mar. 16, 2017	C Lukas Sedlak activated off Injured Reserve.
Jan. 27, 2017	LW Markus Hannikainen assigned to Cleveland (AHL).	Mar. 21, 2017	C Lukas Sedlak, D Scott Harrington & LW Markus
Jan. 27, 2017	G Anton Forsberg recalled from Cleveland (AHL) and G		Hannikainen signed to two-year contract extensions.
	Joonas Korpisalo assigned to AHL club.	Mar. 30, 2017	D Gabriel Carlsson assigned from Linkoping HC (SHL) to
Jan. 29, 2017	G Joonas Korpisalo recalled from Cleveland (AHL) and G		Cleveland (AHL).
	Anton Forsberg assigned to AHL club.	Apr. 2, 2017	F Kole Sherwood assigned from Flint (OHL) to Cleveland
Jan. 30, 2017	D Dean Kukan recalled from Cleveland (AHL).		(AHL).
Feb. 1, 2017	D Dean Kukan assigned to Cleveland (AHL).	Apr. 3, 2017	F Sonny Milano recalled from Cleveland (AHL).
Feb. 4, 2017	LW Markus Hannikainen added to the roster on	Apr. 5, 2017	G Oscar Dansk assigned from Rogle BK (SHL) to
F F 004F	emergency recall from Cleveland (AHL).	A F 004F	Cleveland (AHL).
Feb. 5, 2017	LW Markus Hannikainen assigned to Cleveland (AHL).	Apr. 5, 2017	D Ryan Collins signed to three-year, entry level contract.
Feb. 8, 2017	RW Oliver Bjorkstrand added to the roster on emergency	Apr. 5, 2017	F Sonny Milano assigned to Cleveland (AHL).
Fab 10 2017	recall from Cleveland (AHL).	Apr. 7, 2017	D Gabriel Carlsson recalled from Cleveland (AHL).
Feb. 10, 2017	G Anton Forsberg recalled from Cleveland (AHL) and G	Apr. 7, 2017	F Vitaly Abramov assigned from Gatineau (QMJHL) to
	Joonas Korpisalo and RW Oliver Bjorkstrand assigned to	A 0 0017	Cleveland (AHL).
Eab 12 2017	AHL club.	Apr. 9, 2017	F Sonny Milano recalled from Cleveland (AHL).
Feb. 13, 2017	G Joonas Korpisalo recalled from Cleveland (AHL) and G	Apr. 10, 2017	F Sonny Milano assigned to Cleveland (AHL).
Eab 1/ 2017	Anton Forsberg assigned to AHL club.		
Feb. 14, 2017	RW Oliver Bjorkstrand added to the roster on emergency		



OFFICIAL HEALTHCARE PROVIDER OF

CROSS-CHECKING AND ANNUAL CHECKUPS

Official Healthcare Provider of Your Columbus Blue Jackets

BELIEVE IN WE™ 計畫 OhioHealth

VS. THE NHL



ALL-TIME RECORD VS. OTHER CLUBS

				TO	OTAL							AT I	НОМЕ							ON R	OAD			
	GP	W	L	Т	0L	GF*	GA*	PTS	∥ GP	W	L	Т	0L	GF*	GA*	PTS	GP	W	L	Т	0L	GF*	GA*	PTS
ANAHEIM	55	28	23	1	3	147	152	60	27	15	11	0	1	73	68	31	28	13	12	1	2	74	84	29
ARIZONA	55	23	26	4	2	136	152	52	27	14	11	1	1	71	66	30	28	9	15	3	1	65	86	22
BOSTON	24	9	9	0	6	60	75	24	13	5	5	0	3	33	44	13	11	4	4	0	3	27	31	11
BUFFALO	26	15	10	1	0	75	69	31	12	7	4	1	0	36	31	15	14	8	6	0	0	39	38	16
CALGARY	55	30	19	0	6	143	135	66	28	17	7	0	4	79	60	38	27	13	12	0	2	64	75	28
CAROLINA	30	14	13	0	3	82	77	31	14	7	6	0	1	38	33	15	16	7	7	0	2	44	44	16
CHICAGO	81	32	39	2	8	221	267	74	41	18	17	1	5	130	141	42	40	14	22	1	3	91	126	32
COLORADO	55	17	32	1	5	113	183	40	27	8	15	1	3	51	87	20	28	9	17	0	2	62	96	20
DALLAS	55	22	27	0	6	130	154	50	28	11	13	0	4	69	80	26	27	11	14	0	2	61	74	24
DETROIT	86	31	42	1	12	192	259	75	44	18	18	1	7	95	125	44	42	13	24	0	5	97	134	31
EDMONTON	55	21	28	3	3	139	191	48	28	14	10	3	1	79	90	32	27	7	18	0	2	60	101	16
FLORIDA	24	15	7	0	2	65	54	32	12	9	2	0	1	33	22	19	12	6	5	0	1	32	32	13
LOS ANGELES	55	23	26	1	5	128	160	52	27	14	10	0	3	72	81	31	28	9	16	1	2	56	79	21
MINNESOTA	54	28	22	1	3	128	127	60	26	17	8	1	0	67	52	35	28	11	14	0	3	61	75	25
MONTREAL	23	11	9	1	2	59	50	25	10	5	4	0	1	32	22	11	13	6	5	1	1	27	28	14
NASHVILLE	82	25	46	1	10	179	249	61	40	17	18	0	5	92	110	39	42	8	28	1	5	87	139	22
NEW JERSEY	29	15	12	1	1	73	67	32	15	9	6	0	0	44	38	18	14	6	6	1	1	29	29	14
NY ISLANDERS	31	17	8	1	5	98	87	40	17	11	2	1	3	60	39	26	14	6	6	0	2	38	48	14
NY RANGERS	29	12	13	1	3	88	87	28	16	7	9	0	0	47	43	14	13	5	4	1	3	41	44	14
OTTAWA	23	8	13	2	0	61	74	18	11	4	6	1	0	30	37	9	12	4	7	1	0	31	37	9
PHILADELPHIA	28	15	10	3	0	75	78	33	14	10	2	2	0	37	26	22	14	5	8	1	0	38	52	11
PITTSBURGH	31	12	15	0	4	84	97	28	16	8	5	0	3	49	45	19	15	4	10	0	1	35	52	9
ST. LOUIS	81	30	36	3	12	213	245	75	40	20	13	2	5	117	104	47	41	10	23	1	7	96	141	28
SAN JOSE	55	20	30	0	5	130	156	45	28	14	11	0	3	77	60	31	27	6	19	0	2	53	96	14
TAMPA BAY	25	10	12	1	2	55	61	23	12	6	5	1	0	29	28	13	13	4	7	0	2	26	33	10
TORONTO	22	11	10	1	0	63	64	23	10	4	6	0	0	31	36	8	12	7	4	1	0	32	28	15
VANCOUVER	55	19	27	2	7	132	186	47	28	10	13	2	3	63	91	25	27	9	14	0	4	69	95	22
WASHINGTON	32	11	14	1	6	86	103	29	17	7	7	0	3	53	56	17	15	4	7	1	3	33	47	12
WINNIPEG	22	11	11	0	0	60	57	22	11	5	6	0	0	28	28	10	11	6	5	0	0	32	29	12
TOTALS	1,278	535	589	33	121	3,215	3,716	1,224	639	311	250	18	60	1,715	1,743	700	639	224	339	15	61	1,500	1,973	524
*GOALS SCORED IN	REGULAT	ΓΙΟΝ Α	ND OVE	ERTIM	E																			

LAST 10 GAMES VS. OTHER CLUBS

MOST TO LEAS	ST RECENT		•	•	,	_	,	-	•	•	40	DECORD
ANAHEIM	OVERALL HOME ROAD	1 W W	2 W W L	3 W W L	4 L L W	5 W W W	6 L L L	7 W W W	8 L L L	9 W W L	10 W L W	RECORD 7-3-0 6-4-0 5-5-0
ARIZONA	OVERALL	W	W	W	W	L	L	W	W	W	L	7-3-0
	HOME	W	W	L	W	W	W	W	W	L	0	7-2-1
	ROAD	W	W	L	W	L	L	L	W	L	L	4-6-0
BOSTON	OVERALL	W	L	L	W	0	0	W	W	0	L	4-3-3
	HOME	W	L	0	W	0	L	L	O	W	W	4-3-3
	ROAD	L	W	0	W	L	0	O	W	L	L	3-4-3
BUFFALO	OVERALL	W	L	W	W	L	L	W	L	W	L	5-5-0
	HOME	W	W	L	W	L	L	W	L	W	W	6-4-0
	ROAD	L	W	L	W	W	W	L	L	W	W	6-4-0
CALGARY	OVERALL	W	L	W	L	W	W	W	L	W	W	7-3-0
	HOME	L	L	W	L	W	0	0	W	W	L	4-4-2
	ROAD	W	W	W	W	W	W	W	L	O	W	8-1-1
CAROLINA	OVERALL HOME ROAD	1 0 W 0	2 W W L	3 W L W	4 L O L	5 W L W	6 L L O	7 0 L W	8 L W L	9 L W W	10 W W W	RECORD 4-4-2 5-4-1 5-3-2
CHICAGO	OVERALL	L	W	W	L	W	W	L	L	0	0	4-4-2
	HOME	W	W	W	L	0	L	L	L	L	0	3-5-2
	ROAD	L	L	W	L	0	L	L	L	L	W	2-7-1
COLORADO	OVERALL	W	0	W	W	L	W	0	L	W	W	6-2-2
	HOME	O	W	L	0	W	L	0	W	L	L	3-4-3
	ROAD	W	W	W	L	W	L	W	W	O	L	6-3-1
DALLAS	OVERALL HOME ROAD	W W W	W W	W L W	L W W	W O W	L W W	W L	W L	W L W	0 W	7-2-1 5-4-1 6-4-0

LAST 10 GAMES VS. OTHER CLUBS


		4	_	•	,	-	,	-	_	_	40	DECORD
DETROIT	OVERALL	1 W	2 W	3 W	4 L	5 W	6 0	7 W	8 W	9 L	10 W	RECORD 7-2-1
DETROIT	HOME	W	Ľ	W	Ĺ	W	w	W	W	0	W	7-2-1
	ROAD	W	W	0	W	W	L	W	W	L	0	6-2-2
EDMONTON	OVERALL	W	W	W	L	W	W	W	L	L	W	7-3-0
	HOME	W	W	W	W	W	L	L	W	W	W	8-2-0
	ROAD	W	L	W	L	L	L	L	L	L	W	3-7-0
FLORIDA	OVERALL	W	L	0	W	L	0	L	W	W	W	5-3-2
	HOME	W	W	0	W	W	W	W	W	W	L	8-1-1
	ROAD	L	0	L	L	W	W	W	W	W	L	5-4-1
LOS ANGELES	OVERALL	W	0	0 L	W W	L	L	0	W	L	L	3-4-3
	HOME ROAD	W 0	0 W	L	0	L L	W L	L L	L W	0 L	L W	3-5-2 3-5-2
MINNESOTA	OVERALL	W	W	- L	L	W	w	W	W	W	L	7-3-0
MINNESUIA	HOME	W	L VV	W	W	L	W	L	W	L VV	W	6-4-0
	ROAD	W	Ĺ	W	W	w	Ĺ	w	Ĺ	w	W	7-3-0
						_				_		
MONTREAL	OVERALL	1 0	2 W	3 W	4 W	5 W	6 L	7 L	8 L	9 L	10 W	RECORD 5-4-1
MONTREAL	HOME	W	W	W	Ľ	L	0	W	W	Ĺ	Ľ	5-4-1
	ROAD	0	W	L	L	W	L	W	L	W	T	4-4-2
NASHVILLE	OVERALL	L	L	L	W	L	L	W	L	W	W	4-6-0
	HOME	L	W	L	L	W	W	L	0	L	W	4-5-1
	ROAD	L	L	L	W	W	L	W	L	L	W	4-6-0
NEW JERSEY	OVERALL	W	W	W	L	L	W	W	W	W	W	8-2-0
	HOME	W	L W	W	W W	W	L W	W	W	L W	L 0	6-4-0
	ROAD	W		L		W		L	L			6-3-1
NY ISLANDERS	OVERALL HOME	W W	W W	L 0	W 0	L L	0 W	L L	0 W	L W	W W	4-4-2 6-2-2
	ROAD	W	L VV	L	L	W	L VV	L	W	W	0	6-2-2 4-5-1
NY RANGERS	OVERALL	W	– L	W	L	W	- L	L	L	L	0	3-6-1
NT KANOLIS	HOME	Ľ	Ĺ	W	Ĺ	Ľ	Ĺ	w	Ĺ	Ĺ	W	3-7-0
	ROAD	W	W	L	L	0	0	W	W	0	L	4-3-3
		1	2	3	4	5	6	7	8	9	10	RECORD
OTTAWA	OVERALL	Ĺ	W	Ľ	W	Ĺ	Ĺ	w	Ĺ	Ĺ	L	3-7-0
	HOME	L	W	L	L	L	L	W	W	W	L	4-6-0
	ROAD	L	W	L	W	L	W	L	L	W	L	4-6-0
PHILADELPHIA	OVERALL	L	W	W	W	W	L	W	W	W	W	8-2-0
	HOME	W	W	W	W	W	W	W	W	W	W	10-0-0
	ROAD	L	W	L	W	W	L	W	W	L	L	5-5-0
PITTSBURGH	OVERALL HOME	L W	W W	0 L	W W	L W	L W	W L	W L	W L	L L	5-4-1 5-5-0
	ROAD	L	0	Ĺ	W	L VV	W	Ĺ	Ĺ	L	W	3-6-1
SAN JOSE	OVERALL	L	L	L	W	W	W	0	L	W	W	5-4-1
SAN JUSE	HOME	Ē	Ĺ	w	Ö	w	w	w	Ē	Ë	Ë	4-5-1
	ROAD	L	W	W	L	W	L	L	W	W	L	5-5-0
ST LOUIS	OVERALL	W	0	L	W	W	W	L	0	W	L	5-3-2
	HOME	W	W	W	0	W	L	L	W	L	L	5-4-1
	ROAD	0	L	W	L	L	L	W	L	L	0	2-6-2
		1	2	3	4	5	6	7	8	9	10	RECORD
TAMPA BAY	OVERALL	W	W	W	L	L	L	L	W	L	L	4-6-0
	HOME	W	L	L	L	W	W	L	W	W	L	5-5-0
	ROAD	W	W	L	L	W	L	L	0	0	L	3-5-2
TORONTO	OVERALL	W	L	W	W W	W	L	W	Ļ	L	W	6-4-0
	HOME ROAD	L W	W W	L W	L VV	L W	W W	L W	L W	L L	W L	4-6-0 7-3-0
VANCOUVER	OVERALL	L	W	W	L	W	L	L	W	0	0	4-4-2
VANCOUVER	HOME	Ĺ	Ľ	L	W	0	W	W	Ľ	Ĺ	Ĺ	3-6-1
	ROAD	W	W	W	L	0	L	L	0	0	L	3-4-3
WASHINGTON	OVERALL	L	0	L	W	W	L	L	W	L	L	3-6-1
	HOME	L	W	L	W	L	W	0	W	W	L	5-4-1
	ROAD	0	L	W	L	L	W	L	0	L	0	2-5-3
WINNIPEG	OVERALL	L	W	L	L	L	L	W	L	W	W	4-6-0
	HOME	L W	L	L	L W	W	W	W	W	L	W	5-5-0 5-5-0
	ROAD	W	L	L	W	W	W	W	L	L	L	5-5-0



ANAHEIM DUCKS

@AnaheimDucks

Honda Center / 2695 E. Katella Ave. / Anaheim, CA 92806 anaheimducks.com / p: 714.940.2900



DIRECTORY

First Season: 1993-94 Home Ice: Honda Center

Capacity: 17,174 (opened in 1993)

Playoff Appearances: 14 (most recent, 2016-17)

Stanley Cup Titles: 1 (2007)

EVP and General Manager: Bob Murray

Head Coach: Randy Carlyle

Assistant Coaches: Steve Konowalchuk, Mark Morrison, Rich Preston, Trent Yawney **Public Relations Contact:** Alex Gilchrist

TV Play-by-Play: John Ahlers TV Color Anaylst: Brian Hayward Radio Play-by-Play: Steve Carroll Radio Color Analyst: Dan Wood

2017-18 SCHEDULE

HOME/AWAY DATE START (ET) Dec. 1, 2017 at CBJ 7:00 PM Mar. 2, 2018 at ANA 10:00 PM

2016-17 SEASON

Record: 46-23-13, 105 pts. Home: 29-8-4, 62 pts. Away: 17-15-9, 43 pts.

Playoffs: Lost 4-2 (NSH) in West Finals

LEADERS

Points: Ryan Getzlaf, 73 Goals: Rickard Rackell, 33 Assists: Ryan Getzlaf, 58 +/-: Josh Manson, 14 Def. Points: Cam Fowler, 39

Goaltending: John Gibson, 25-16-9, 2.22 GAA

2016-17 RESULTS (2-0-0)

2010 17 KL			(, •,																				
DATE		ULT			ATTN					DALTENI						W GC								
Oct. 28, 2016	CB.	4, at A	NA 0		15,84	¥1		Se	rgei	Bobrovs	sky / John Gibson				S	am G	agner	•						
Nov. 9, 2016	at C	BJ 3, A	NA 2 (0	T)	10,25	50		Se	rgei	Bobrovs	sky / John Gibson				Z	ach V	Veren	ski						
GOALS BY PERIOD	1ST	2ND	31	RD	ОТ	. т	OTAL				SHOTS BY PERIO	D		1ST	2	ND	3R	D	ОТ	TO	ΓAL			
Columbus	6	0		0	1		7				Columbus			26		13	1	5	1		55			
Anaheim	0	1		1	0)	2				Anaheim			21		28	1	7	1		67			
POWER PLAY	GOALS	;	ATT	EMPTS	5		PCT				PENALTY KILLII	NG	K	(ILLS			ATTE	MPT	5	F	СТ			
Columbus	1			8			12.5				Columbus			7				7		10	0.0			
Anaheim	0			7			0.0				Anaheim			7				8		8	37.5			
COLUMBUS GP	G	Α	P +/-	PIM	PP	SH	GW	EN	S	%	ANAHEIM	GP	G	Α	Р	+/-	PIM	PP	SH	GW	EN	S	%	
Brandon Saad 2	3	1	4 3	0	0	0	0	0	4	75.0	Nick Ritchie	2	1	0	1	0	0	0	0	0	0	6	16.7	
Alexander Wennberg 2	0	3	3 4	0	0	0	0	0	1	0.0	Rickard Rakell	1	1	0	1	1	0	0	0	0	0	3	33.3	
Nick Foligno 2	0	3	3 3	2	0	0	0	0	5	0.0	Cam Fowler	2	0	1	1	1	0	0	0	0	0	4	0.0	
Sam Gagner 2	2	0	2 1	0	1	0	1	0	6	33.3	Josh Manson	2	0	1	1	1	5	0	0	0	0	2	0.0	
Zach Werenski 2	1	1	2 1	0	0	0	1	0	4	25.0	Joe Cramarossa	2	0	1	1	1	0	0	0	0	0	1	0.0	
COALTEND	INC																							

GOALTENDING

COLUMBUS	GP	MIN	GA	GAA	S0	W	L	0TL	SA	SV%	ANAHEIM	GP	MIN	GA	GAA	S0	W	L	0TL	SA	SV%
Sergei Bobrovsky	2	121	2	0.99	1	2	0	0	67	.970	Dustin Tokarski	1	10	0	0.00	0	0	0	0	5	1.000
											John Gibson	2	111	7	3.80	0	0	1	1	50	.860

UMBUS VS. ANAHEIM ALL-TIME

SEASON	W-L-T-O	HOME	AWAY	GF-GA	SF-SA	PP	PK	PIM
2000-01	3-0-0-1	2-0-0-0	1-0-0-1	16-10	84-121	8-of-19	13-of-16	36-44
2001-02	3-1-0-0	2-0-0-0	1-1-0-0	10-8	115-123	3-of-12	18-of-19	58-44
2002-03	0-4-0-0	0-2-0-0	0-2-0-0	5-14	113-125	1-of-18	12-of-15	49-55
2003-04	2-1-1-0	2-0-0-0	0-1-1-0	8-7	118-152	2-of-20	19-of-20	44-42
2005-06	2-2-0	1-1-0	1-1-0	9-10	123-150	5-of-37	19-of-22	70-110
2006-07	2-2-0	0-2-0	2-0-0	13-16	130-130	1-of-22	15-of-21	87-78
2007-08	1-1-2	1-0-1	0-1-1	9-7	119-124	6-of-31	20-of-24	99-104
2008-09	1-3-0	0-2-0	1-1-0	9-13	121-98	3-of-24	13-of-15	83-103
2009-10	3-1-0	1-1-0	2-0-0	14-11	131-133	4-of-16	13-of-16	65-79
2010-11	2-2-0	1-1-0	1-1-0	9-13	115-133	3-of-14	10-of-16	61-68
2011-12	2-2-0	1-1-0	1-1-0	13-15	87-117	5-of-15	11-of-17	101-90
2012-13	2-1-0	1-0-0	1-1-0	7-6	73-87	0-of-7	5-of-8	20-18
2013-14	1-1-0	0-1-0	1-0-0	7-6	54-68	2-of-6	6-of-7	25-12
2014-15	1-1-0	1-0-0	0-1-0	6-7	44-74	2-of-7	6-of-9	35-31
2015-16	1-1-0	1-0-0	0-1-0	5-7	70-61	1-of-6	4-of-5	19-21
2016-17	2-0-0	1-0-0	1-0-0	7-2	55-67	1-of-8	7-of-7	21-23
TOTAL	28-23-1-3	15-11-0-1	13-12-1-2	147-152	1,552-1,763	47-of-262	191-of-237	873-922

Current Streak: Last 10 Games: Last Win: **Last Regulation Loss:** Most Lopsided Win: **Most Lopsided Loss:** Last Tie: Last OT Game: OT Record (W-L-T): Most Goals Scored: Most Goals Allowed: Most Goals, Both Teams: Longest Win Streak:

Longest Pts. Streak: Longest Pointless Streak: Longest Winless Streak:

OVERALL 3-0-0 since 2/11/16 7-3-0

11/9/16 3-2 OT at CBJ 11/6/15, 2-4 at ANA

4, 2x [10/28/16 most recent, 4-0 at ANA) 4, 10/5/07 (4-0) 6, 1/7/11 (0-6 at ANA) 1/11/04, 2-2 at ANA

11/9/16, 3-2 OTW at CBJ 8-3-1 6, 10/24/09 at ANA (6-4 W) 7, 1/8/12 at ANA (4-7 L) 11, 1/8/12 at ANA (4-7 L) 5, 1/27/01 - 12/31/01

7. 12/6/00 - 12/31/01 (6-0-0-1) 5, 1/30/02 - 3/24/03

5, 2x, 11/1/07 - 12/7/08 (0-3-0-2)

AT CBJ 3-0-0 since 3/24/15

6-4-0 11/9/16 3-2 OT 10/27/13, 3-4

3, 2x (2/21/09 most recent, 2-5)

None 11/9/16, 3-2 OTW 4-1-0 5, 2x (3/24/15 most recent, 5-3 W) 5, 3x (2/12/12 most recent, 3-5 L) 8, 2x (3/24/15 most recent, 5-3 W)

4, 12/6/00 - 12/31/01 4. 12/6/00 - 12/31/01 (4-0-0-0) 3, 3/19/06 - 4/7/07

3, 2x, 12/10/07 - 2/21/09 most recent (0-2-0-1)

AT ANA

1-0-0 since 10/28/16 5-5-0 10/28/16 4-0 11/6/15, 2-4 4, 10/28/16 [4-0] 6, 1/7/11 (0-6)

1/11/04, 2-2 4/17/13, 3-2 OTW 4-2-1 6, 10/24/09 (6-4 W) 7, 1/8/12 (4-7 L) 11, 1/8/12 (4-7 L) 4, 12/31/08 - 11/19/10

4, 2x, 12/31/08 - 11/19/10, most recent (4-0-0-0)

3, 1/30/02 - 3/24/03

6, 1/30/02 - 10/14/05 (0-5-1-0)

ALL-TIME RESULTS

ANA 4, at CBJ 3

CBJ 4, at ANA 2

2000-01 (3-0	-0-1) 2001-0	2 (3-1-0-0)	2002-03	(0-4-0-0)	2003-04	(2-1-1-0)	2005-0	6 (2-2-0)	2006-0	17 (2-2-0)
12/6 at CBJ 5, A	NA 2 11/16	at CBJ 3, ANA 2	11/14	ANA 3, at CBJ 2	12/2	at CBJ 2, ANA 1	10/14	at ANA 4, CBJ 3	1/5	CBJ 4, at ANA 3
12/13 at ANA 5, CB.	4 OT 12/14	CBJ 3, at ANA 2	1/15	ANA 4, at CBJ 3	1/11 CI	BJ 2, at ANA 2 OT	12/28	at CBJ 1, ANA 0	3/14	CBJ 5, at ANA 4 SO
1/27 at CBJ 2, A	NA 1 12/31	at CBJ 3, ANA 1	2/19	at ANA 2, CBJ 0	2/18	at ANA 3, CBJ 1	3/5 (CBJ 3, at ANA 2 SO	3/29	ANA 5, at CBJ 2
2/25 CBJ 5, at A	NA 2 1/30	at ANA 3, CBJ 1	3/24	at ANA 5, CBJ 0	3/26	at CBJ 3, ANA 1	3/19	ANA 4, at CBJ 3	4/7	ANA 4, at CBJ 3
2007-08 (-1-2) 2008-0	9 (1-3-0)	2009-10	(3-1-0)	2010-11	(2-2-0)	2011-12	(2-2-0)	2012-1	3 (2-1-0)
10/5 at CBJ 4, A	NA 0 10/27	ANA 3, at CBJ 2	10/24	CBJ 6, at ANA 4	10/20	at CBJ 3, ANA 1	10/30	at CBJ 3, ANA 1	2/18	at ANA 3, CBJ 2
11/1 at ANA 2, CB.	1 SO 12/7	at ANA 5, CBJ 3	11/13 at	CBJ 3, ANA 2 SO	11/19	CBJ 4, at ANA 3	1/8	at ANA 7, CBJ 4	3/31 a	at CBJ 2, ANA 1 OT
12/10 ANA 4, at CB.	3 OT 12/31	CBJ 2, at ANA 0	12/12	ANA 3, at CBJ 1	1/7	at ANA 6, CBJ 0	2/3 (CBJ 3, at ANA 2 OT	4/17	CBJ 3, at ANA 2 OT
1/2 at ANA 2,	CBJ 1 2/21	ANA 5, at CBJ 2	3/9	CBJ 5, at ANA 2	1/25	ANA 3, at CBJ 2	2/12	ANA 5, at CBJ 3		
2013-14	-1-01 2014-1	5 (1-1-0)	2015-16	(1-1-0)	2016-17	(2-0-0)				

10/28

CBJ 4, at ANA 0

11/9 at CBJ 3, ANA 2 OT

SHUTOUTS

10/27

2/3

CBJ 4 12/28/05, Denis 40 saves (1-0 at CBJ); 10/5/07, Leclaire 28 saves (4-0 at CBJ); 12/31/08, Mason 27 saves (2-0 at ANA); 10/28/16, Bobrovsky 35 saves [4-0 at ANA]

at ANA 4, CBJ 2

ANA 3 2/19/03, Giguere 26 saves (0-2 at ANA); 3/24/03, Giguere 29 saves (0-5 at ANA); 1/7/11, Hiller 27 saves (0-6 at ANA)

2/11 at CBJ 4, ANA 3 SO

HAT TRICKS

CBJ 3/24/15, Hartnell against Gibson (2) and 1 EN (5-3 W at CBJ) 1

at ANA 4, CBJ 1

at CBJ 5, ANA 3

11/6

10/24

3/24

1/8/12, Perry against Sanford (3) (4-7 L at ANA); 2/12/12, Perry against Mason (3) (3-5 L at CBJ) 2

PENALTY SHOTS

ANA

CBJ U

3 ANA 3/5/06, S. Niedermayer unsuccessful against Leclaire (3-2 SOW at ANA); 1/5/07, Selanne unsuccessful against Norrena (4-3 W at ANA); 12/10/07, Pahlsson goal against Leclaire (3-4 OTL at CBJ)



ARIZONA COYOTES

@ArizonaCoyotes

Gila River Arena / 9400 W. Maryland Ave. / Glendale, AZ 85305 arizonacoyotes.com / p:623.772.3200



OLIVER EKMAN-LARSSON

DIRECTORY

First Season: 1979-80

(Relocated from Winnipeg in 1996, Changed name

from 'Phoenix' to 'Arizona' in 2014)
Home Ice: Gila River Arena
Capacity: 17,125 (opened in 2003)

Playoff Appearances: 19 (most recent, 2011-12)

Stanley Cup Titles: None

President/General Manager: John Chayka

Head Coach: Rick Tocchet

Assistant Coaches: Scott Allen, John MacLean
Public Relations Contact: Richard Nairn

TV Play-by-Play: Matt McConnell
TV Color Analyst: Tyson Nash
Radio Play-by-Play: Bob Heethuis
Radio Color Analyst: Paul Bissonnette

2017-18 SCHEDULE

 DATE
 HOME/AWAY
 START (ET)

 Dec. 9, 2017
 at CBJ
 7:00 PM

 Jan. 25, 2018
 at ARI
 9:00 PM

2016-17 SEASON

Record: 30-42-10, 70 pts. Home: 18-18-5, 41 pts. Away: 12-24-5, 29 pts. Playoffs: Did not qualify

LEADERS

Points: Radim Vrbata, 55 Goals: Radim Vrbata, 20 Assists: Radim Vrbata, 35 +/-: Christian Dvorak, 7

Def. Points: Oliver Ekman-Larsson, 39 Goaltending: Mike Smith, 19-26-9, 2.92 GAA

2016-17 RESULTS (2-0-0)

DATE Dec. 3, 2016 Dec. 5, 2016			3, at	: ARI , ARI	2 (SO) 1)	ATT 11,2 11,0	87		Ci	ırtis		DERS Iney / Mike Smith sky / Louis Domingue			Ca		AL kinso oligno							
GOALS BY PERIOD		1ST	21	ID	3R	D	0	т .	TOTAL				SHOTS BY PERIOD		1ST	2N	D	3R	D	ОТ	то	TAL			
Columbus		2		1		3		0	6				Columbus		23	2	2	3	39	10	1	94			
Arizona		1		2		0	1	0	3				Arizona		13	2	3		9	7	'	52			
POWER PLAY		GOALS			ATTI	EMPTS	5		PCT				PENALTY KILLING		KILLS			ATTE	EMPTS	;		PCT			
Columbus		2				11			18.2				Columbus		4				6			66.7			
Arizona		2				6			33.3				Arizona		9				11			81.8			
COLUMBUS (3P	G	Α	Р	+/-	PIM	PP	SH	GW	EN	S	%	ARIZONA	GP	G	A	P	+/-	PIM	PP	SH	GW	EN	S	%
	2	2	2	4	2	0	1	0	0	0	9	22.2	Oliver Ekman-Larsson	2	0	2	2	-2	2	0	0	0	0	2	0.0
Alexander Wennberg	2	1	1	2	0	0	0	0	0	0	4	25.0	Tobias Rieder	2	1	0	1	-2	2	1	0	0	0	5	20.0
Nick Foligno	2	1	1	2	1	4	1	0	1	0	7	14.3	Radim Vrbata	2	1	0	1	-1	0	1	0	0	0	3	33.3
Cam Atkinson	2	0	2	2	1	0	0	0	0	0	6	0.0	Shane Doan	2	1	0	1	-1	0	0	0	0	0	7	14.3
Brandon Saad	2	0	2	2	2	2	0	0	0	0	12	0.0	Michael Stone	2	0	1	1	0	0	0	0	0	0	5	0.0
GOALTEN	D	ING																							
COLUMBUS	GP	MIN	GA	G	AA	S0	W	L	0TL	SA	4	SV%	ARIZONA	GP	MIN	GA	GAA	4 5	50 N	N	L (OTL	SA		SV%
Curtis McElhinney	1	65	2		85	0	1	0	0	34		.941	Mike Smith	1	65	2	1.85		0	0	0	1	60		.967
Sergei Bobrovsky		60	1	1.	.01	0	1	0	0	18	3	.944	Louis Domingue	1	60	4	4.00)	0	0	1	0	34		.882

COLUMBUS VS. ARIZONA ALL-TIME

SEASON	W-L-T-0	HOME	AWAY	GF-GA	SF-SA	PP	PK	PIM
2000-01	2-1-1-0	2-0-0-0	0-1-1-0	10-7	132-125	3-of-25	11-of-13	48-80
2001-02	1-3-0-0	1-1-0-0	0-2-0-0	7-9	108-101	2-of-21	8-of-8	42-66
2002-03	1-2-1-0	1-1-0-0	0-1-1-0	9-12	95-135	3-of-26	22-of-27	94-112
2003-04	0-2-2-0	0-1-1-0	0-1-1-0	8-10	112-120	1-of-19	15-of-18	67-68
2005-06	2-2-0	1-1-0	1-1-0	13-16	102-136	5-of-21	23-of-28	64-48
2006-07	2-1-1	1-1-0	1-0-1	13-11	109-115	4-of-27	26-of-30	82-106
2007-08	3-1-0	1-1-0	2-0-0	11-8	122-122	2-of-11	19-of-23	62-46
2008-09	0-4-0	0-2-0	0-2-0	5-13	135-109	2-of-18	18-of-21	68-72
2009-10	1-2-1	0-1-1	1-1-0	6-10	117-109	2-of-16	18-of-22	95-61
2010-11	1-3-0	1-1-0	0-2-0	10-14	130-112	5-of-18	16-of-17	52-54
2011-12	3-1-0	2-0-0	1-1-0	12-9	144-129	0-of-15	10-of-11	34-42
2012-13	1-2-0	1-0-0	0-2-0	4-10	69-116	0-of-8	12-of-14	40-28
2013-14	2-0-0	1-0-0	1-0-0	6-3	61-66	2-of-5	7-of-7	24-20
2014-15	0-2-0	0-1-0	0-1-0	4-10	57-63	2-of-6	2-of-7	34-22
2015-16	2-0-0	1-0-0	1-0-0	12-7	42-61	2-of-5	7-of-8	41-45
2016-17	2-0-0	1-0-0	1-0-0	6-3	94-52	2-of-11	4-of-6	20-32
TOTAL	23-26-4-2	14-11-1-1	9-15-3-1	136-152	1,629-1,671	37-of-252	218-of-260	867-902

Current Streak: Last 10 Games: Last Win:

Last Regulation Loss: Most Lopsided Win:

Most Lopsided Loss:

Last Tie: Last OT Game: OT Record (W-L-T): Most Goals Scored:

Most Goals Allowed: Most Goals, Both Teams: Longest Win Streak: Longest Pts. Streak:

Longest Pointless Streak: Longest Winless Streak:

OVERALL 4-0-0 since 11/14/15

7-3-0 12/5/17, 4-1 at CBJ 2/3/15, 1-4 at CBJ

4, 10/9/06 (5-1 at CBJ)

4, 2x (1/23/13 most recent, 1-5 at PHX)

2/2/04, 3-3 at PHX 12/3/16, 3-2 SOW at ARI

3-2-4

7, 12/17/15 (7-5 at ARI) 6, 1/3/15 (3-6 L at ARI) 12, (12/17/15, 7-5 at ARI) 4, 11/14/15 - current

4. 11/14/15 - current (4-0-0-0) 4, 2x, 10/11/08 - 12/20/08, most recent

6, 2/18/03 - 11/20/05 (0-4-2-0)

AT CBJ

2-0-0 since 11/14/15 7-2-1 12/5/16, 4-1 2/3/15, 1-4 4, 10/9/06 (5-1)

3, 5x (2/3/15 most recent, 1-4)

11/16/03, 2-2 4/8/14, 4-3 OTW

2-1-1

5, 5x (11/14/15, most recent, 5-2) 5, 2x (11/12/08, most recent, 2-5)

9, 3/9/06 (5-4 W) 5, 2/25/11 - 4/8/14

5. 2/25/11 - 4/8/14 (5-0-0-0) 4, 1/29/08 - 10/28/09

6, 1/29/08 - 1/11/11 (0-5-0-1)

AT ARI

2-0-0 since 12/17/15

4-6-0 12/3/16, 3-2 SO 1/3/15, 3-6

3, 2x (3/3/12 most recent, 5-2) 4, 2x (1/23/13 most recent, 1-5)

2/2/04, 3-3 12/3/16, 3-2 SOW

1-1-3

7, 12/17/15 (7-5 W) 6, 1/3/15 (3-6 L) 12, 12/17/15 (7-5 W) 3, 3/3/07 - 2/7/08

5. 1/8/06 - 2/7/08 (4-0-0-1) 3, 3x, 4/3/12 - 2/16/13, most recent 9, 12/10/00 - 11/20/05 (0-6-3-0)

ALL-TIME RESULTS

at CBJ 4, PHX 3 OT

2000-01 (2-1-1-0)	2001-02 (1-3-0-0)	2002-03 (1-2-1-0)	2003-04 (0-2-2-0)	2005-06 (2-2-0)	2006-07 (2-1-1)
11/11 at CBJ 2, PHX 1	11/27 at CBJ 3, PHX 0	10/14 PHX 4, at CBJ 2	11/16 at CBJ 2, PHX 2 OT	11/20 at PHX 5, CBJ 1	10/9 at CBJ 5, PHX 1
12/10 CBJ 1, at PHX 1 OT	12/17 at PHX 4, CBJ 1	12/9 CBJ 3, at PHX 3 OT	12/23 PHX 2, at CBJ 1	1/8 CBJ 5, at PHX 2	12/14 at PHX 5, CBJ 4 SO
2/21 at PHX 3, CBJ 2	1/26 PHX 3, at CBJ 2	1/4 at CBJ 2, PHX 0	2/2 CBJ 3, at PHX 3 OT	3/9 at CBJ 5, PHX 4	2/6 PHX 3, at CBJ 0
2/28 at CBJ 5, PHX 2	3/3 at PHX 2, CBJ 1	2/18 at PHX 5, CBJ 2	2/20 at PHX 3, CBJ 2	3/21 PHX 5, at CBJ 2	3/3 CBJ 4, at PHX 3
2007-08 (3-1-0)	2008-09 (0-4-0)	2009-10 (1-2-1)	2010-11 (1-3-0)	2011-12 (3-1-0)	2012-13 (1-2-0)
10/10 at CBJ 3, PHX 0	10/11 at PHX 3, CBJ 1	10/10 CBJ 2, at PHX 0	1/4 at PHX 4, CBJ 2	1/13 at CBJ 4, PHX 3	1/23 at PHX 5, CBJ 1
1/17 CBJ 4, at PHX 3	11/12 PHX 5, at CBJ 2	10/28 PHX 4, at CBJ 1	1/11 PHX 4, at CBJ 3	3/3 CBJ 5, at PHX 2	2/16 at PHX 5, CBJ 3
1/29 PHX 4, at CBJ 2	11/26 PHX 3, at CBJ 2	12/17 PHX 2, at CBJ 1 SO	2/25 at CBJ 5, PHX 3	3/6 at CBJ 3, PHX 2	3/16 at CBJ 1, PHX 0 SO
2/7 CBJ 2, at PHX 1	12/20 at PHX 2, CBJ 0	12/21 at PHX 5, CBJ 2	3/24 at PHX 3, CBJ 0	4/3 at PHX 2, CBJ 0	
2013-14 (2-0-0)	2014-15 (0-2-0)	2015-16 (2-0-0)	2016-17 (2-0-0)		
1/2 CBJ 2, at PHX 0	1/3 at ARI 6, CBJ 3	11/14 at CBJ 5, ARI 2	12/3 CBJ 3, at ARI 2 SO		

12/5

at CBJ 4, ARI 1

SHUTOUTS

4/8

CBJ 11/27/01, Tugnutt 26 saves (3-0 at CBJ); 1/4/03, Denis 23 saves (2-0 at CBJ); 10/10/07, Leclaire 32 saves (3-0 at CBJ); 10/10/09, Garon 36 6

saves (2-0 at PHX); 3/16/13, Bobrovsky 39 saves (1-0 SO at CBJ); 1/2/14, McElhinney 34 saves (2-0 at PHX)

CBJ 7, at ARI 5

2/6/07, Joseph 28 saves (0-3 at CBJ); 12/20/08, Bryzgalov 33 saves (0-2 at PHX); ARI 5

ARI 4, at CBJ 1

3/24/11, Bryzgalov 28 saves (0-3 at PHX); 4/3/12, Smith 54 saves (0-3 at PHX); 3/16/13, Smith 23 saves (0-1 SO at CBJ)

HAT TRICKS

CBJ 2 1/8/06, Berard against Joseph (3) (5-2 W at PHX); 2/25/11, Calvert against Bryzgalov (3) (5-3 W at CBJ)

12/17

ARI 1 1/23/13, Sullivan against Mason (1-5 L at PHX)

PENALTY SHOTS

CBJ 2 2/2/04, Vyborny goal against Boucher (3-3 T at PHX); 2/25/11, Umberger unsuccessful against Bryzgalov (5-3 W at CBJ) ΔRI

1 2/28/01, Roenick unsuccessful against Denis (5-2 W at CBJ)



BOSTON BRUINS

@NHLBruins

SV%

.871

TD Garden / 100 Legends Way / Boston, MA 02114 bostonbruins.com / p: 617.624.1900



BRAD MARCHAND

GOALTENDING

Curtis McElhinney 1 47

Sergei Bobrovsky 3 131

GP MIN

GA GAA

12 5.50

1.27

COLUMBUS

DIRECTORY

First Season: 1924-25 Home Ice: TD Garden

Capacity: 17,565 (opened in 1995)

Playoff Appearances: 70 (most recent, 2016-17)

Stanley Cup Titles: 6 (most recent, 2011)

President: Cam Neely

General Manager: Don Sweeney **Head Coach:** Bruce Cassidy

Assistant Coaches:

Jay Pandolfo, Joe Sacco, Kevin Dean

Public Relations Contact: Matthew Chmura

TV Play-by-Play: Jack Edwards TV Color Analyst: Andy Brickley Radio Play-by-Play: TBA

Radio Color Analyst: Bob Beers

2017-18 SCHEDULE

 DATE
 HOME/AWAY
 START (ET)

 Oct. 30, 2017
 at CBJ
 7:00 PM

 Dec. 18, 2017
 at BOS
 7:00 PM

 Mar. 19, 2018
 at BOS
 7:00 PM

2016-17 SEASON

Record: 44-31-7, 95 pts. **Home:** 23-17-1, 47 pts. **Away:** 21-14-6, 48 pts.

Playoffs: Lost 4-2 (OTT) in First Round

LEADERS

Points: Brad Marchand, 85 Goals: Brad Marchand, 39 Assists: Brad Marchand, 46

+/-: Brad Marchand & Zdeno Chara, 18

Def. Points: Torey Krug, 51

Goaltending: Tuukka Rask, 37-20-5, 2.23 GAA

2016-17 RESULTS (1-2-0)

DATE Oct. 13, 2016 Nov. 10, 2016 Dec. 27, 2016		BOS at B	0LT 6 6, a 0S 5 BJ 4	t CB.	J 2		18,14 17,56 19,00	4 5		Tu Tu	ukka ukka	Rask /	DERS Sergei Bobrovsky Sergei Bobrovsky sky / Tuukka Rask			Brac Aus	GOAL d Marc in Cza : Foligr	rnik							
GOALS BY PERIOD Columbus Boston		1ST 6 6	21	ND 1 5		D 2 3	0T		OTAL 9 14				SHOTS BY PERIOD Columbus Boston	1	1ST 24 35	2ND 28 45		RD 18 29	OT -	то	TAL 70 109				
POWER PLAY Columbus Boston		GOALS 2 0	;			MPTS 9 7	;		PCT 22.2 0.0				PENALTY KILLING Columbus Boston)	KILLS 7 7		ATT	EMPTS 7 9	5	10	PCT 00.0 77.8				
COLUMBUS Nick Foligno Alexander Wennberg Seth Jones Scott Hartnell Sam Gagner	GP 3 3 2 3	G 2 1 2 1	A 2 3 1 1	P 4 4 3 2 2	+/- -1 0 1 1 2	PIM 0 0 2 0	PP 1 0 0 0	SH 0 0 0 0	GW 1 0 0 0 0	EN 0 0 0 0 0 0 0	S 6 3 4 3 4	% 33.3 33.3 50.0 33.3 25.0	BOSTON David Backes Brad Marchand David Krejci David Pastrnak Austin Czarnik	GP 3 3 3 3 3	G 4 2 1 2 2	A F 3 7 3 5 4 5 2 4 1 3	8 4 3 5	PIM 2 0 0 0 2	PP 0 0 0 0	SH 0 0 0 0	GW 0 1 0 0	EN 0 0 0 1 0	9 11 12 12 3	% 44.4 18.2 8.3 16.7 66.7	

SV%

.957

.859

ROSTON

Tuukka Rask

GP MIN

GAA

OTI

SA

85

LUMBUS VS. BOSTON ALL-TIME

SEASON	W-L-T-0	HOME	AWAY	GF-GA	SF-SA	PP	PK	PIM
2000-01	1-0-0-0	1-0-0-0	0-0-0-0	3-2	34-28	0-of-2	3-of-4	33-9
2001-02	1-1-0-0	0-1-0-0	1-0-0-0	5-9	48-62	0-of-7	7-of-8	19-19
2002-03	0-1-0-0	0-0-0-0	0-1-0-0	2-7	24-45	1-of-4	3-of-6	19-15
2003-04	0-1-0-0	0-1-0-0	0-0-0-0	0-4	24-27	0-of-3	1-of-2	14-26
2005-06	DID NOT PLA	Υ						
2006-07	1-0-0	1-0-0	0-0-0	5-4	42-26	1-of-6	5-of-6	12-12
2007-08	0-1-0	0-0-0	0-1-0	0-2	32-18	0-of-5	2-of-3	11-13
2008-09	1-0-0	1-0-0	0-0-0	2-0	34-35	1-of-3	3-of-3	13-13
2009-10	1-0-0	0-0-0	1-0-0	3-2	25-34	1-of-4	2-of-2	11-13
2010-11	0-0-1	0-0-1	0-0-0	2-2	36-29	0-of-6	1-of-1	2-10
2011-12	0-1-1	0-1-0	0-0-1	4-6	67-56	2-of-9	5-of-8	28-30
2012-13	DID NOT PLA	Υ						
2013-14	0-2-1	0-1-0	0-1-1	4-9	75-103	2-of-10	10-of-11	42-32
2014-15	2-0-1	1-0-1	1-0-0	12-6	89-104	2-of-7	6-of-6	21-33
2015-16	1-0-2	0-0-1	1-0-1	9-8	97-94	2-of-10	11-of-11	25-35
2016-17	1-2-0	1-1-0	0-1-0	9-14	70-109	2-of-9	7-of-7	18-22
TOTAL	9-9-0-6	5-5-0-3	4-4-0-3	60-75	697-770	14-of-85	66-of-78	268-282

OVERALL Current Streak: 1-0-0 since 12/27/16 Last 10 Games: 4-3-3 Last Win: 12/27/16, 4-3 at CBJ

Last Regulation Loss: 11/10/16, 2-5 at BOS Most Lopsided Win: 4, 2x (12/27/14 most recent, 6-2 at CBJ)

Most Lopsided Loss: 8, 2/4/02 (0-8 at CBJ) Last Tie: None

Last OT Game: 2/16/16, 1-2 OTL at CBJ OT Record (W-L-T):

2-6-0 Most Goals Scored: 6, 2x (2/22/16, most recent, 6-4 W at BOS)

Most Goals Allowed: 8, 2/4/02 (0-8 L at CBJ) Most Goals, Both Teams: 10, 2/22/16 (6-4 W at BOS) Longest Win Streak: 2, 3x, 12/27/14 - 1/17/15, most recent

6, 11/21/14 - 2/22/16 (2-0-0-2) Longest Pts. Streak: 3, 2/4/02 - 11/14/03

Longest Pointless Streak:

7, 3/15/11 - 11/21/14 (0-3-0-4) Longest Winless Streak:

AT CBJ AT BOS

1-0-0 since 12/27/16 0-0-1 since 11/10/16 4-3-3 3-4-3 12/27/16, 4-3 2/22/16, 6-4 10/13/16, 3-6 11/10/16, 2-5 4, 12/27/14 (6-2) 4, 11/10/01 (5-1) 8, 2/4/02 (0-8) 5, 1/18/03 (2-7) None None 2/16/16, 1-2 OTL 1/23/16, 2-3 SOL

2-3-0 0-3-0

6, 12/27/14 (6-2 W) 6, 2/22/16, (6-4 W) 8, 2/4/02 (0-8 L) 7, 1/18/03 (2-7 L) 9, 2x, 10/13/16 most recent [3-6 L] 10, 2/22/16 (6-4 W)

2, 12/26/06 - 3/10/09 1, 4x, 2/22/16, most recent 3, 2x, 11/21/14 - 2/16/16, most recent (1-0-2) 3, 2x, 1/17/15 - 2/22/16, most recent (2-0-1)

2, 2x, 12/10/11 - 10/12/13, most recent 2, 1/18/03 - 12/15/07

4, 3/15/11 - 11/21/14 (0-2-0-2) 3, 11/17/11 - 11/30/13 (0-1-0-2)

ALL-TIME RESULTS

2000-01 (1-0-0-0) 12/8 at CBJ 3, BOS 2 OT	2001-02 (1-1-0-0) 11/10 CBJ 5, at BOS 1 2/4 BOS 8, at CBJ 0	2002-03 (0-1-0-0) 1/18 at BOS 7, CBJ 2	2003-04 (0-1-0-0) 11/14 BOS 4, at CBJ 0	2005-06 (0-0-0) DID NOT PLAY	2006-07 (1-0-0) 12/26 at CBJ 5, BOS 4 OT
2007-08 (0-1-0) 12/15 at BOS 2, CBJ 0	2008-09 (1-0-0) 3/10 at CBJ 2, BOS 0	2009-10 (1-0-0) 1/21 CBJ 3, at BOS 2	2010-11 (0-0-1) 3/15 BOS 3, at CBJ 2 SO	2011-12 (0-1-1) 11/17 at BOS 2, CBJ 1 SO 12/10 BOS 5, at CBJ 3	2012-13 (0-0-0) DID NOT PLAY
2013-14 (0-2-1) 10/12 BOS 3 at CBJ 1 11/14 at BOS 3, CBJ 2 OT 11/30 at BOS 3, CBJ 1	2014-15 (2-0-1) 11/21 BOS 4, at CBJ 3 OT 12/27 at CBJ 6, BOS 2 1/17 CBJ 3, at BOS 1	2015-16 (1-0-2) 1/23 at BOS 3, CBJ 2 SO 2/16 BOS 2, at CBJ 1 OT 2/22 CBJ 6, at BOS 4	2016-17 (1-2-0) 10/13 BOS 6, at CBJ 3 11/10 at BOS 5, CBJ 2 12/27 at CBJ 4, BOS 3		

SHUTOUTS

CRI 1 3/10/09, Mason 35 saves (2-0 at CBJ)

BOS 3 2/4/02, Grahame 30 saves (0-8 at CBJ); 11/14/03, Potvin 24 saves (0-4 at CBJ); 12/15/07, Auld 32 saves (0-2 at BOS)

HAT TRICKS

CBJ 0 None

BOS 2/4/02, Guerin against Denis (3) (0-8 L at CBJ) 1

PENALTY SHOTS

2/16/16, Wennberg successful against Rask (1-2 OTL at CBJ) CBJ 1

BOS None



BUFFALO SABRES

@BuffaloSabres

SV%

.937

.875

KeyBank Center / One Seymour H. Knox III Plaza / Buffalo, NY 14203 buffalosabres.com / p: 716.855.4100



DIRECTORY

First Season: 1970-71 Home Ice: KeyBank Center Capacity: 19,070 (opened in 1996)

Playoff Appearances: 29 (most recent, 2010-11)

Stanley Cup Titles: None

General Manager: Jason Botterill

Head Coach: Phil Housley **Associate Coach:** Davis Payne

Assistant Coaches: Chris Hajt, Tom Ward Public Relations Contact: Chris Bandura

Play-by-Play: Rick Jeanneret

Play-By-Play/Reporter: Dave Dunleavy

Color Analyst: Rob Ray

2017-18 SCHEDULE

DATE	HOME/AWAY	START (ET)
Oct. 25, 2017	at CBJ	8:00 PM
Nov. 20, 2017	at BUF	7:00 PM
Jan. 11, 2018	at BUF	7:00 PM

2016-17 SEASON

Record: 33-37-12, 78 pts. Home: 20-15-6, 46 pts. Away: 13-22-6, 32 pts. Playoffs: Did not qualify

LEADERS

Points: Jack Eichel, 57 Goals: Evander Kane, 28 Assists: Rasmus Ristolainen, 39

+/-: Taylor Fedun, 3

Def. Points: Rasmus Ristolainen, 45

Goaltending: Robin Lehner, 23-26-8, 2.68 GAA

2016-17 RESULTS (2-1-0)

GP MIN

GA GAA

2.00

4.06

0 2

0

74

DATE Mar. 10, 2017 Mar. 11, 2017 Mar. 28, 2017	at at	BUF!	f 4, BUI 5, CB. 8, BUI	J 3		ATTN 17,53 18,74 14,53	0 4		Se Ro	rgei bin l	_ehner/	DERS sky / Robin Lehner Joonas Korpisalo sky / Anders Nilsson			Boo Eva	G GO/ one Je nder n Atki	nne Kan	ie						
GOALS BY PERIOD Columbus Buffalo	1ST 7 1	2	ND 1 5	3R	D 2 3	0T		10 9				SHOTS BY PERIOD Columbus Buffalo		1 ST 37 29	2N 3 4	7	3R I 3 3	0	OT -		TAL 104 105			
POWER PLAY Columbus Buffalo	GOAL 2 3	S			MPTS 9 8	i		PCT 22.2 37.5				PENALTY KILLING Columbus Buffalo		KILLS 5 7		A [·]	8	MPTS 8 9		6	PCT 52.5 77.8			
COLUMBUS GF Sam Gagner 3 David Savard 3 Nick Foligno 3 Cam Atkinson 3 Brandon Saad 3	1	A 2 0 0 1	P 3 2 2 2 2	+/- -1 2 -2 3 0	PIM 0 2 4 0	PP 1 0 1 0 0 0 0	SH 0 0 0 0	GW 0 0 0 1	EN 0 0 0 0 1	\$ 10 8 7 8 10	% 10.0 25.0 28.6 12.5 10.0	BUFFALO Jake McCabe Rasmus Ristolainen Evan Rodrigues Evander Kane Jack Eichel	GP 3 2 3 3	G 1 1 2 1		3 3 2	/- 2 3 ·1 ·3	PIM 0 2 0 2 2	PP 0 0 1 1 1 0	SH 0 0 0 0	GW 0 0 0 1	EN 0 0 0 0 1	S 5 2 7 18 12	% 20.0 50.0 28.6 5.6 8.3
GOALTEND	ING	· ·					-					2231 23312				_				-	-			

COLUMBUS

Sergei Bobrovsky 2 120

Joonas Korpisalo 1 59

SV%

.946

.867

BUFFALO

Robin Lehner

Anders Nilsson

GP MIN

2 98

2 78

GA

GAA

2.45

3.85

0

0

63

COLUMBUS VS. BUFFALO ALL-TIME

... - - - 1-

SEASON	W-L-T/O	HOME	AWAY	GF-GA	SF-SA	PP	PK	PIM
2000-01	1-0-0-0	0-0-0-0	1-0-0-0	2-1	18-23	0-of-2	2-of-2	4-4
2001-02	1-0-1-0	0-0-1-0	1-0-0-0	5-3	44-62	2-of-9	7-of-7	16-20
2002-03	1-1-0-0	1-0-0-0	0-1-0-0	7-7	47-65	2-of-13	11-of-11	37-41
2003-04	0-1-0-0	0-0-0-0	0-1-0-0	0-6	23-39	0-of-5	3-of-3	8-12
2005-06	DID NOT PLAY	•						
2006-07	1-0-0	1-0-0	0-0-0	3-2	26-38	1-of-6	4-of-6	21-23
2007-08	1-0-0	0-0-0	1-0-0	3-0	29-21	1-of-6	5-of-5	10-14
2008-09	1-0-0	0-0-0	1-0-0	6-1	25-37	0-of-2	7-of-8	16-6
2009-10	1-0-0	1-0-0	0-0-0	4-0	25-28	2-of-6	5-of-5	20-22
2010-11	0-2-0	0-1-0	0-1-0	4-10	55-67	1-of-10	5-of-10	68-73
2011-12	1-1-0	1-0-0	0-1-0	7-5	77-55	1-of-11	4-of-6	26-34
2012-13	DID NOT PLAY	•						
2013-14	2-1-0	0-1-0	2-0-0	9-9	106-78	1-of-10	5-of-6	32-42
2014-15	2-1-0	1-1-0	1-0-0	9-7	127-78	1-of-9	5-of-7	18-22
2015-16	1-2-0	0-1-0	1-1-0	6-9	92-103	3-of-11	11-for-16	55-25
2016-17	2-1-0	2-0-0	0-1-0	10-9	104-105	2-of-9	5-of-8	34-46
TOTAL	15-10-1-0	7-4-1-0	8-6-0-0	75-69	798-799	17-of-109	79-of-100	365-384

Current Streak: Last 10 Games: Last Win:

Last Regulation Loss: Most Lopsided Win: Most Lopsided Loss: Last Tie:

Last Tie: Last OT Game: OT Record (W-L-T): Most Goals Scored: Most Goals Allowed:

Most Goals, Both Teams: Longest Win Streak:

Longest Win Streak: Longest Pts. Streak:

Longest Pointless Streak: Longest Winless Streak: **OVERALL** 1-0-0 since 3/28/17

5-5-0 3/28/17, 3-1 at CBJ

3/11/17, 3-5 at BUF 5, 11/14/08 (6-1 at BUF) 6, 3/29/04 (0-6 at BUF) 12/29/01, 2-2 at CBJ 1/18/14, 4-3 SOW at BUF

1-0-1

6, 11/14/08 (6-1 W at BUF) 6, 3/29/04 (0-6 L at BUF)

9, 2x (4/9/11 most recent, 4-5 L at CBJ)

4, 1/26/07 - 2/6/10

4, 2x, 1/26/07 - 2/6/10 most recent (4-0-0-0)

3, 12/3/10 - 10/27/11

3, 12/3/10 - 10/27/11 (0-3-0-0)

AT CBJ

2-0-0 since 3/10/17 6-4-0 3/28/17, 3-1 2/19/16, 0-4

4, 2x (11/25/11 most recent, 5-1) 4, 2/19/16 (0-4)

12/29/01, 2-2 12/29/01, 2-2 T

0-0-1

5, 11/25/11 (5-1 W) 5, 2x (1/25/14 most recent, 2-5 L)

9, 4/9/11 (4-5 L) 3, 11/3/02 - 2/6/10

4, 12/29/01 - 2/6/10 (3-0-1-0)

2, 1/25/14 - 2/24/15 2, 1/25/14 - 2/24/15 (0-2-0-0) None 1/18/14, 4-3 SOW 1-0-0

AT BUF

6-4-0

4/8/16, 4-1

3/11/17, 3-5

5, 11/14/08 (6-1)

6, 3/29/04 (0-6)

0-1-0 since 3/11/17

6, 11/14/08 (6-1 W) 6, 3/29/04 (0-6 L) 9, 11/22/02 (4-5 L) 3, 10/10/13 - 10/9/14

3, 10/10/13 - 10/9/14 (3-0-0-0) 2, 2x, 12/3/10 - 10/27/11, most recent 2, 2x, 12/3/10 - 10/27/11, most recent (0-2-0)

ALL-TIME RESULTS

2000-01 (1-0-0-0)	2001-02 (1-0-1-0)	2002-03 (1-1-0-0)	2003-04 (0-1-0-0)	2005-06 (0-0-0)	2006-07 (1-0-0)
1/23 CBJ 2, at BUF 1	10/19 CBJ 3, at BUF 1 12/29 BUF 2, at CBJ 2 OT	11/3 at CBJ 3, BUF 2 11/22 at BUF 5, CBJ 4	3/29 at BUF 6, CBJ 0	DID NOT PLAY	1/26 at CBJ 3, BUF 2
2007-08 (1-0-0)	2008-09 (1-0-0)	2009-10 (1-0-0)	2010-11 (0-2-0)	2011-12 (1-1-0)	2012-13 (0-0-0)
10/19 CBJ 3, at BUF 0	11/14 CBJ 6, at BUF 1	2/6 at CBJ 4, BUF 0	12/3 at BUF 5, CBJ 0	10/27 at BUF 4, CBJ 2	DID NOT PLAY
			4/9 BUF 5, at CBJ 4	11/25 at CBJ 5, BUF 1	
2013-14 (2-1-0)	2014-15 (2-1-0)	2015-16 (1-2-0)	2016-17 (2-1-0)		
10/10 CBJ 4 at BUF 1	10/9 CBJ 3, at BUF 1	10/12 at BUF 4, CBJ 2	3/10 at CBJ 4, BUF 3		
1/18 CBJ 4 at BUF 3 SO	2/24 BUF 4, at CBJ 2	2/19 BUF 4, at CBJ 0	3/11 at BUF 5, CBJ 3		
1/25 BUF 5 at CBJ 2	4/10 at CBJ 4, BUF 2	4/8 CBJ 4, at BUF 1	3/28 at CBJ 3, BUF 1		

SHUTOUTS

CBJ 2 10/19/07, Leclaire 21 saves (3-0 at BUF); 2/6/10, Mason 28 saves (4-0 at CBJ)

BUF 3 3/29/04, Biron 23 saves (0-6 at BUF); 12/3/10, Miller 19 saves (0-5 at BUF); 2/19/16, Lehner 38 Saves (0-4 at CBJ)

HAT TRICKS

CBJ 0 None BUF 0 None

PENALTY SHOTS

CBJ 1 10/19/07, Nash unsuccessful against Miller (3-0 W at BUF)
BUF 1 1/26/07, Paille unsuccessful against Norrena (3-2 W at CBJ)




CALGARY FLAMES

@NHLFlames

SV%

.937

Scotiabank Saddledome / 555 Saddledome Rise S.E. / Calgary, AB T2G 2WI calgaryflames.nhl.com / p: 403.777.2177



DIRECTORY

First Season: 1972-73

Home Ice: Scotiabank Saddledome Capacity: 19,289 (opened in 1983)

Playoff Appearances: 28 (most recent, 2016-17)

Stanley Cup Titles: 1 (1989)
President and CEO: Ken King

President of Hockey Operations: Brian Burke

General Manager: Brad Treliving Head Coach: Glen Gulutzan

Assistant Coaches:

Dave Cameron, Martin Gelinas, Paul Jerrard

Public Relations Contact: Peter Hanlon

TV Play-by-Play: Rick Ball
TV Color Analyst: Kelly Hrudey
Radio Play-by-Play: Derek Wills
Radio Color Analyst: Peter Loubardias

2017-18 SCHEDULE

 DATE
 HOME/AWAY
 START (ET)

 Nov. 22, 2017
 at CBJ
 7:00 PM

 Mar. 29, 2018
 at CGY
 9:00 PM

2016-17 SEASON

Record: 45-33-4, 94 pts. Home: 24-17-0, 48 pts. Away: 21-16-4, 46 pts.

Playoffs: Lost 4-0 (ANA) in First Round

LEADERS

Points: Johnny Gaudreau, 61 Goals: Sean Monahan, 27 Assists: Johnny Gaudreau, 43 +/-: Mark Giordano, 22

Def. Points: Dougie Hamilton, 50

Goaltending: Brian Elliott, 26-18-3, 2.55 GAA

2016-17 RESULTS (1-1-0)

GP MIN

1.53

DATE Nov. 23, 2016 Dec. 16, 2016		RESU CGY CBJ	2, at				ATTN 13,14 18,04	0		Ch	ad J		DERS / Sergei Bobrovsky sky / Chad Johnson			Tr	•	OAL Frouwe on Sa								
GOALS BY PERIOD Columbus Calgary	19	2 1	2N	D 2	3R	D 0 1	0T	Т	OTAL 4 3				SHOTS BY PERIOD Columbus Calgary		1 ST 23 12		1 D 27 12		D 3	0T -	TO	63 43				
POWER PLAY Columbus Calgary	GC	1 2				MPTS 7 8	i		PCT 14.3 25.0				PENALTY KILLING Columbus Calgary		KILLS 6 6				MPTS 8 7		7	PCT 75.0 35.7				
COLUMBUS Zach Werenski 2 Matt Calvert 1 Brandon Saad 2 Boone Jenner 2 Sam Gagner 2		0 1 1 1 1	A 2 0 0 0 0	P 2 1 1 1 1 1	+/- 0 1 1 1 0	PIM 0 2 0 0	PP 0 0 0 0 0	SH 0 1 0 0	GW 0 0 1 0	EN 0 0 0 0 0 0 0	\$ 4 2 6 6 4	% 0.0 50.0 16.7 16.7 25.0	CALGARY Kris Versteeg Sean Monahan Troy Brouwer Micheal Ferland Dennis Wideman	GP 2 2 2 2 2 2	G 0 1 1 1 0	A 2 0 0 0 1	P 2 1 1 1 1 1	+/1 -1 -1 0	PIM 2 0 0 0 2	PP 0 1 0 1 0 1 0	SH 0 0 0 0	GW 0 0 1 0 0	EN 0 0 0 0 0 0 0	S 3 3 1 2	% 0.0 33.3 33.3 100.0 0.0	3 3 0
GOALTEND		IG																								

COLUMBUS

Sergei Bobrovsky 2 117

.930

CALGARY

Chad Johnson

GP MIN

120

2.00

COLUMBUS VS. CALGARY ALL-TIME

SEASON	W-L-T-0	HOME	AWAY	GF-GA	SF-SA	PP	PK	PIM
2000-01	3-1-0-0	2-0-0-0	1-1-0-0	12-9	92-109	6-of-21	14-of-16	85-111
2001-02	2-2-0-0	2-0-0-0	0-2-0-0	9-12	96-134	2-of-20	12-of-14	66-76
2002-03	3-0-0-1	1-0-0-1	2-0-0-0	18-9	106-127	5-of-21	20-of-22	93-87
2003-04	1-3-0-0	1-1-0-0	0-2-0-0	5-10	100-135	3-of-33	17-of-18	69-95
2005-06	2-2-0	1-1-0	1-1-0	6-8	85-134	2-of-21	24-of-25	62-52
2006-07	2-2-0	2-0-0	0-2-0	9-13	109-112	5-of-25	17-of-23	73-87
2007-08	2-2-0	1-1-0	1-1-0	8-7	140-96	1-of-18	15-of-17	83-85
2008-09	2-1-1	2-0-0	0-1-1	13-9	126-115	3-of-21	18-of-21	141-132
2009-10	2-1-1	1-0-1	1-1-0	11-12	117-99	4-of-15	11-of-12	36-46
2010-11	1-2-1	1-1-0	0-1-1	10-14	123-106	1-of-11	17-of-20	49-35
2011-12	3-0-1	1-0-1	2-0-0	9-6	109-120	1-of-13	8-of-10	39-49
2012-13	2-0-1	1-0-1	1-0-0	14-9	82-88	1-of-9	8-of-10	25-23
2013-14	1-1-0	0-1-0	1-0-0	5-5	50-54	1-of-6	3-of-3	4-10
2014-15	2-0-0	1-0-0	1-0-0	6-4	52-71	1-of-5	8-of-9	34-26
2015-16	1-1-0	0-1-0	1-0-0	4-5	47-58	0-of-1	1-for1	6-6
2016-17	1-1-0	0-1-0	1-0-0	4-3	63-43	1-of-7	6-of-8	21-21
TOTAL	30-19-0-6	17-7-0-4	13-12-0-2	143-135	1,497-1,601	37-of-247	199-of-229	886-941

Current Streak: Last 10 Games: Last Win: Last Regulation Loss: Most Lopsided Win:

Most Lopsided Win: Most Lopsided Loss: Last Tie:

Last OT Game:
OT Record (W-L-T):
Most Goals Scored:
Most Goals Allowed:
Most Goals, Both Teams:
Longest Win Streak:
Longest Pts. Streak:

Longest Pointless Streak: Longest Winless Streak: AT CBJ

1-0-0 since 12/16/16 7-3-0 12/16/16, 4-1 at CGY 11/23/16, 0-2 at CBJ 5, 2x (3/26/09, 5-0 at CBJ) 5, 3/25/02 (1-6 at CGY) None

3/21/15, 3-2 OTW at CGY 7-6-0

OVERALL

7-6-0
7, 1/11/03 (7-2 W at CGY)
6, 4x (10/22/10, 2-6 L at CBJ)
10, 3x (3/29/13, 6-4 W at CGY)
3, 3x, 11/20/13 - 3/21/15
7, 11/21/11 - 3/29/13 (5-0-0-2)

4, 12/19/03 - 11/3/05 4, 12/19/03 - 11/3/05 (0-4-0-0) 0-2-0 since 1/21/16

4-4-2 10/17/14, 3-2 11/23/16, 0-2 5, 3/26/09 (5-0) 4, 10/22/10 (2-6) None

2/7/13, 3-4 OTL 1-4-0

6, 3/24/01 (6-4 W) 6, 10/22/10 (2-6 L) 10, 3/24/01 (6-4 W) 5, 3/14/01 - 12/19/02 7, 3/14/01 - 11/9/03 (6-0-0-1) 2, 2x, 1/21/16 - current

2, 4x, 1/21/16 - current, most recent (0-2-0-0)

AT CGY

7-0-0 since 12/1/11 8-1-1 12/16/16, 4-1 3/4/11, 3-4 5, 1/11/03 (7-2) 5, 3/25/02 (1-6) None

3/21/15, 3-2 OTW 6-2-0 7, 1/11/03 (7-2 W)

6, 3x (10/20/09 most recent, 3-6 L) 10, 2x (3/29/13 most recent, 6-4 W)

7, 12/1/11 - current

7, 12/1/11 - current (7-0-0-0) 3, 2x, 11/1/03 - 11/3/05, most recent 4, 3/4/08 - 10/20/09 (0-3-0-1)

ALL-TIME RESULTS

CGY 4, at CBJ 3

11/20 CBJ 2, at CGY 1 OT

10/17

2000-01 (3-	-0-0) 2001-0	2 (2-2-0-0)	2002-03	(3-0-0-1)	2003-04	(1-3-0-0)	2005-0	6 (2-2-0)	2006-	07 (2-2-0)
10/12 CBJ 3, at	GY 2 11/1	at CGY 2, CBJ 1	12/19	at CBJ 3, CGY 0	11/1	at CGY 3, CBJ 0	10/7	CGY 3, at CBJ 1	11/3	at CBJ 5, CGY 4 SO
3/14 at CBJ 3,	CGY 0 11/25	at CBJ 4, CGY 3	1/11	CBJ 7, at CGY 2	11/9	at CBJ 4, CGY 3	11/3	at CGY 2, CBJ 1	12/1	at CGY 2, CBJ 1
3/24 at CBJ 6,	CGY 4 3/16	at CBJ 3, CGY 1	3/8 CG	Y 3, at CBJ 2 OT	12/19	CGY 2, at CBJ 1	2/1 (CBJ 2, at CGY 1 SO	2/2	at CGY 6, CBJ 2
3/27 at CGY 3,	CBJ 0 3/25	at CGY 6, CBJ 1	3/29	CBJ 6, at CGY 4	3/18	at CGY 2, CBJ 0	3/24	at CBJ 3, CGY 2	2/8	at CBJ 2, CGY 1
2007-08	-2-0) 2008-0	9 (2-1-1)	2009-10	(2-1-1)	2010-11	(1-2-1)	2011-12	(3-0-1)	2012-	13 (2-0-1)
12/1 CBJ 4, at CG	3 OT 11/8	at CBJ 3, CGY 1	10/13	at CBJ 2, CGY 1	10/22	CGY 6, at CBJ 2	11/21	at CBJ 4, CGY 1	2/7	CGY 4, at CBJ 3 OT
12/18 CGY 3, at	BJ 1 1/21	at CGY 5, CBJ 4 SO	10/20	at CGY 6, CBJ 3	12/13 at	CGY 3, CBJ 2 OT	12/1	CBJ 4, at CGY 3 SO	3/22	at CBJ 5, CGY 1
3/4 at CGY 1,	CBJ 0 2/24	at CGY 4, CBJ 1	11/28 CG	Y 4, at CBJ 3 SO	12/21	at CBJ 3, CGY 1	12/27 (CGY 2, at CBJ 1 SO	3/29	CBJ 6, at CGY 4
3/18 at CBJ 3,	GY 0 3/26	at CBJ 5, CGY 0	1/8	CBJ 3, at CGY 2	3/4	at CGY 4, CBJ 3	3/18 (CBJ 2, at CGY 1 SO		
2013-14	-1-0) 2014-19	5 (2-0-0)	2015-16	(1-1-0)	2016-17	(1-1-0)				

11/23

12/16

CGY 2, at CBJ 0

CBJ 4, at CGY 1

SHUTOUTS

10/4

CBJ 4 3/14/01, Tugnutt 30 saves (3-0 at CBJ); 12/19/02, Denis 29 saves (3-0 at CBJ); 3/18/08, Norrena 18 saves (3-0 at CBJ); 3/26/09, Mason 33 saves (5-0 at CBJ) CGY 5 3/27/01, Brathwaite 19 saves (0-3 at CGY); 11/1/03, McLennan 15 saves (0-3 at CGY);

1/21

3/18/04, Kiprusoff 23 saves (0-2 at CGY); 3/4/08, Kiprusoff 39 saves (0-1 at CGY); 11/23/16, Johnson 34 saves (0-2 at CBJ)

HAT TRICKS

CBJ 1 3/29/03, Sanderson against Turek (3) and 1 EN (6-4 W at CGY)
CGY 1 10/22/10, Bourque against Mason (3) (2-6 L at CBJ)

at CBJ 3, CGY 2

3/21 CBJ 3, at CGY 2 OT

PENALTY SHOTS

CBJ 2 3/4/11, Calvert unsuccessful against Kiprusoff (3-4 L at CGY); 3/4/11, Vermette unsuccessful against Kiprusoff (3-4 L at CGY)
CGY 0 None

CGY 4, at CBJ 2

CBJ 2, at CGY 1



CAROLINA HURRICANES

@NHLCanes

.886

PNC Arena / 1400 Edwards Mill Rd. / Raleigh, NC 27607 carolinahurricanes.com / p: 919.467.7825



DIRECTORY

First Season: 1979-80

(Relocated from Hartford in 1997)

Home Ice: PNC Arena

Capacity: 18,680 (opened in 1999)

Playoff Appearances: 13 (most recent, 2008-09)

Stanley Cup Titles: 1 (2006)

EVP and General Manager: Ron Francis

Head Coach: Bill Peters **Assistant Coaches:**

Rod Brind'Amour, Steve Smith

Public Relations Contact: Mike Sundheim

TV Play-by-Play/Radio Analyst: John Forslund

TV Color Analyst: Tripp Tracy Radio Play-by-Play: Chuck Kaiton

2017-18 SCHEDULE

DATE	HOME/AWAY	START (ET)
Oct. 10, 2017	at CAR	7:00 PM
Nov. 10, 2017	at CBJ	7:00 PM
Nov. 28, 2017	at CBJ	7:00 PM
Dec. 16, 2017	at CAR	7:00 PM

2016-17 SEASON

Record: 36-31-15, 87 pts. Home: 23-12-6, 52 pts. Away: 13-19-9, 35 pts. Playoffs: Did not qualify

LEADERS

Points: Jeff Skinner, 63 Goals: Jeff Skinner, 37 Assists: Elias Lindholm, 34

+/-: Jaccob Slavin & Brett Pesce, 23

Def. Points: Justin Faulk, 37

Goaltending: Cam Ward, 26-22-12, 2.69 GAA

2016-17 RESULTS (2-1-1)

2010-17 RE	301	13	(4-1	-1)																				
DATE		ULT	0010		ATTN	-				DALTENI				_	W GO									
Jan. 10, 2017			CBJ 3		9,351						ton Forsberg					ı Staa	-							
Jan. 17, 2017		,	CAR 1		14,72 19,03						sky / Cam Ward	_				on Du Iartne		y						
Jan. 21, 2017 Mar. 30, 2017			CAR 2 CBJ 1 (0	ודו	11,88						sky / Michael Leighto onas Korpisalo	11				lanifii								
Mai. 30, 2017	att	ΑΚ Ζ,	ין נפט	ווע	11,00)		Ca	1111 VV	aru / Ju	ulias Kui pisatu			IN	oan r	Танны	11							
GOALS BY PERIOD	1ST	2NI	D 3	RD	ОТ	. 1	TOTAL				SHOTS BY PERIOD		1ST	21	ND	3R	D	01	ТО	TAL				
Columbus	5		5	1	0)	11				Columbus		40		27	3	9	1	l	107				
Carolina	1		5	3	1		10				Carolina		33		42	4	5	1		121				
POWER PLAY	GOALS	5	AT.	TEMPT	S		РСТ				PENALTY KILLING		KILLS			ATTE	MPTS	5		РСТ				
Columbus	0			11	_		0.0				Columbus		11				12			91.7				
Carolina	1			12			8.3				Carolina		11			•	11		1	0.00				
COLUMBUS GP	G	Α	P +/	- PIM	PP	SH	GW	EN	S	%	CAROLINA	GP	G	Α	Р	+/-	PIM	PP	SH	GW	EN	S	%	
Scott Hartnell 4	2	2	4 2	0	0	0	1	0	8	25.0	Jeff Skinner	4	2	3	5	5	4	0	0	0	0	19	10.5	
Cam Atkinson 4	1	2	3 2	0	0	0	0	0	9	11.1	Victor Rask	4	1	2	3	5	0	0	0	0	1	11	9.1	
Boone Jenner 4	1	2	3 4	2	0	0	0	0	9	11.1	Teuvo Teravainen	3	0	3	3	-1	0	0	0	0	0	4	0.0	
Sam Gagner 4	0	3	3 2	2	0	0	0	0	10	0.0	Sebastian Aho	4	2	0	2	-2	2	1	0	0	0	8	25.0	
Brandon Dubinsky 4	2	0	2 3	4	0	0	1	0	6	33.3	Noah Hanifin	3	1	1	2	4	0	0	0	1	0	6	16.7	
GOALTEND	ING																							
COLUMBUS GP	MIN	GA	GAA	S0	W	L	0TL	SA	١	SV%	CAROLINA	GP	MIN	GA	GA.	A S	io 1	N	L (OTL	SA		SV%	
Sergei Bobrovsky 2	120	3	1.50	0	2	0	0	62	2	.952	Alex Nedeljkovic	1	30	0	0.0	0	0	0	0	0	17	1	1.000	
Joonas Korpisalo 1	62	2	1.93	0	0	0	1	31		.935	Michael Leighton	1	57	3	3.1	4	0	0	1	0	20		.850	

Anton Forsberg

Cam Ward

UMBUS VS. CAROLINA ALL-TIME

.....

... - - - 1-

SEASON	W-L-T/0	HOME	AWAY	GF-GA	SF-SA	PP	PK	PIM
2000-01	1-1-0-0	1-0-0-0	0-1-0-0	4-3	40-58	2-of-11	5-of-6	28-36
2001-02	0-1-0-0	0-0-0-0	0-1-0-0	2-5	18-38	1-of-4	6-of-6	10-10
2002-03	0-2-0-0	0-1-0-0	0-1-0-0	7-10	67-66	2-of-7	7-of-10	27-21
2003-04	1-1-0-0	0-1-0-0	1-0-0-0	4-4	45-63	2-of-9	7-of-8	20-22
2005-06	0-1-0	0-0-0	0-1-0	1-2	26-32	0-of-4	6-of-7	14-8
2006-07	DID NOT PLAY	1						
2007-08	1-0-0	1-0-0	0-0-0	4-1	23-24	1-of-6	3-of-4	13-17
2008-09	1-0-0	0-0-0	1-0-0	5-1	20-27	2-of-4	3-of-3	6-8
2009-10	1-0-0	1-0-0	0-0-0	3-2	26-26	0-of-3	5-of-5	10-6
2010-11	1-0-0	0-0-0	1-0-0	3-2	28-31	0-of-5	9-of-9	18-12
2011-12	1-0-0	1-0-0	0-0-0	5-1	26-40	1-of-3	5-of-5	10-6
2012-13	DID NOT PLAY	1						
2013-14	3-2-0	1-1-0	2-1-0	13-11	152-151	2-of-11	14-of-18	38-26
2014-15	1-2-1	0-2-0	1-0-1	9-13	106-131	5-of-16	19-of-23	51-35
2015-16	1-2-1	0-1-1	1-1-0	11-12	131-110	2-of-14	9-of-11	43-37
2016-17	2-1-1	2-0-0	0-1-1	11-10	107-121	0-of-11	11-of-12	26-24
TOTAL	14-13-0-3	7-6-0-1	7-7-0-2	82-77	815-918	20-of-108	109-of-127	314-268

AT CBJ

1/21/17, 3-2

5-4-1

2-0-0 since 1/17/17

__ _ .

Current Streak: Last 10 Games: Last Win:

Last Regulation Loss: Most Lopsided Win: Most Lopsided Loss:

Last Tie: Last OT Game: OT Record (W-L-T): Most Goals Scored: Most Goals Allowed: Most Goals, Both Teams: Longest Win Streak:

Longest Pts. Streak: Longest Pointless Streak: Longest Winless Streak:

OVERALL 2-0-1 since 1/17/17

4-4-2 1/21/17, 3-2 at CBJ 1/10/17, 3-5 at CAR

4, 3x (4/2/16, most recent, 5-1 at CAR) 4, 3/23/12 (5-1) 3, 3x (1/8/16 most recent, 1-4 at CAR) 3, 3/8/04 (1-4)

None 3/30/17, 1-2 OTL at CAR

2-3-0 5, 4x (4/2/16, most recent, 5-1 W at CAR) 5, 3/23/12 (5-1 W)

6, 3/10/03 (5-6 L at CAR) 11, 3/10/03 (5-6 L at CAR)

7, 12/29/07 - 1/10/14 7, 12/29/07 - 1/10/14 (7-0-0-0)

4. 3/7/01 - 3/10/03

3/24/16, 2-3 None 1/9/16, 3-4 OTL 0-1-0

4, 4x (1/9/16 most recent, 3-4 OTL) 7, 1/9/16 (3-4 OTL)

4, 12/29/07 - 1/10/14 4, 12/29/07 - 1/10/14 (4-0-0-0)

3. 3/18/14 - 3/15/15

4, 2x, 3/15/15 - 3/24/16, most recent (0-3-0-1) 5, 3/18/14 - 3/24/16 (0-4-0-1)

AT CAR

0-1-1 since 1/10/17 5-3-2 4/2/16, 5-1 1/10/17, 3-5

4, 2x (4/2/16, most recent, 5-1) 3, 2x (1/8/16, most recent, 1-4)

None

3/30/17, 1-2 OTL

2-2-0

5, 3x (4/2/16, most recent, 5-1 W)

6, 3/10/03 (5-6 L) 11, 3/10/03 (5-6 L) 3, 2/14/09 - 12/23/13

3, 2x, 3/29/14 - 3/10/15, most recent (2-0-0-1)

3. 3/7/01 - 3/10/03

3, 3/7/01 - 3/10/03 (0-3-0-0)

ALL-TIME RESULTS

2000-01	(1-1-0-0)	2001-02 (0-1-0-0)	2002-03 (0-2-0-0)	2003-04 (1-1-0-0)	2005-06 (0-1-0)	2006-07 (0-0-0)
12/29	at CBJ 3, CAR 1	11/19 at CAR 5, CBJ 2	11/30 CAR 4, at CBJ 2	3/2 CBJ 3, at CAR 0	12/15 at CAR 2, CBJ 1	DID NOT PLAY
3/7	at CAR 2, CBJ 1		3/10 at CAR 6, CBJ 5	3/8 CAR 4, at CBJ 1		
2007-08	(1-0-0)	2008-09 (1-0-0)	2009-10 (1-0-0)	2010-11 (1-0-0)	2011-12 (1-0-0)	2012-13 (0-0-0)
12/29	at CBJ 4, CAR 1	2/14 CBJ 5, at CAR 1	11/7 at CBJ 3, CAR 2	3/12 CBJ 3, at CAR 2	3/23 at CBJ 5, CAR 1	DID NOT PLAY
2013-14	(3-2-0)	2014-15 (1-2-1)	2015-16 (1-2-1)	2016-17 (2-1-1)		
12/23	CBJ 4, at CAR 3	11/4 CAR 4, at CBJ 2	1/8 at CAR 4, CBJ 1	1/10 at CAR 5, CBJ 3		
1/10	at CBJ 3, CAR 0	11/7 at CAR 3, CBJ 2 OT	1/9 CAR 4, at CBJ 3 OT	1/17 at CBJ 4, CAR 1		
1/27	at CAR 3, CBJ 2	3/10 CBJ 4, at CAR 3 SO	3/24 CAR 3, at CBJ 2	1/21 at CBJ 3, CAR 2		
3/18	CAR 3, at CBJ 1	3/15 CAR 3, at CBJ 2	4/2 CBJ 5, at CAR 1	3/30 at CAR 2, CBJ 1 0T		

SHUTOUTS

CBJ 2 3/2/04, Denis 25 saves (3-0 at CAR); 1/10/14, Bobrovsky 36 saves (3-0 W at CBJ)

CAR 0 None

3/29 CBJ 3, at CAR 2 OT

HAT TRICKS

3/23/12, Umberger against Ward (3) (5-1 W at CBJ); 4/2/16, Saad against Lack (3) (5-1 W at CAR) CBJ 2

CAR 0 None

PENALTY SHOTS

CBJ 0 None CAR 0 None



CHICAGO BLACKHAWKS

@NHLBlackhawks

SV%

.934

United Center / 1901 W. Madison St. / Chicago, IL 60612 chicagoblackhawks.com / p: 312.455.7000



DIRECTORY

First Season: 1926-27 Home Ice: United Center

Capacity: 19,717 (opened in 1994)

Playoff Appearances: 62 (most recent, 2016-17) Stanley Cup Titles: 6 (most recent, 2015) President and CEO: John F. McDonough

Senior VP and General Manager: Stan Bowman

Head Coach: Joel Quenneville

Assistant Coaches:

Kevin Dineen, Don Granato, Ulf Samuelsson Public Relations Contact: Adam Rogowin

TV Play-by-Play: Pat Foley
TV Color Analyst: Eddie Olczyk
Radio Play-by-Play: John Wiedeman
Radio Color Analyst: Troy Murray

2017-18 SCHEDULE

 DATE
 HOME/AWAY
 START (ET)

 Oct. 7, 2017
 at CHI
 8:30 PM

 Feb. 24, 2018
 at CBJ
 7:00 PM

2016-17 SEASON

Record: 50-23-9, 109 pts. **Home:** 26-10-5, 57 pts. **Away:** 24-13-4, 52 pts.

Playoffs: Lost 4-0 (NSH) in First Round

LEADERS

Points: Patrick Kane, 89 Goals: Patrick Kane, 34 Assists: Patrick Kane, 55 +/-: Duncan Keith, 22

Def. Points: Duncan Keith, 53

Goaltending: Corey Crawford, 32-18-4, 2.55 GAA

2016-17 RESULTS (1-1-0)

GP MIN

2.03

DATE Oct. 21, 2016 Mar. 31, 2017	а		.T 3, CH 3, CB.			ATTN 15,789 22,112	9		Sei	rgei		DERS sky / Corey Crawford d / Sergei Bobrovsky			Wil	GOAL iam K ian H	arl							
GOALS BY PERIOD Columbus Chicago	1ST 2 2		2ND 2 1	3R	0 2	OT -	Т	OTAL 4 5				SHOTS BY PERIOD Columbus Chicago		1ST 28 19	2NI 1: 2	5	3RI 18 18	8	OT -	ТО	FAL 61 58			
POWER PLAY Columbus Chicago	GOA 2 1			ATTE	6 7	;		PCT 33.3 14.3				PENALTY KILLING Columbus Chicago		KILLS 6 4		AT	TEI 7	MPTS 7 S		8	PCT 85.7 66.7			
COLUMBUS GF Nick Foligno 2 Zach Werenski 2 William Karlsson 2 Jack Johnson 2 Alexander Wennberg 2	2 1 1 0 0	·	3 2	+/- -1 -2 1 1 -1	PIM 2 0 0 0 0 0 0	PP 1 1 0 0	SH 0 0 0 0	GW 0 0 1 0	EN 0 0 0 0 0 0 0	S 6 6 1 0 3	% 33.3 16.7 100.0 0.0	CHICAGO Patrick Kane Artemi Panarin Richard Panik Jonathan Toews Tyler Motte	GP 2 2 2 2 1	G 0 2 1 0 1	3 0 1	3 : 2 ! 2 :	/- 2) 2)	PIM 0 0 2 0	PP 0 1 0 0 0 0	SH 0 0 0 0	GW 0 0 0 0 0	EN 0 1 0 0 0 0	S 5 7 1 8 1	% 0.0 28.6 100.0 0.0 100.0
GOALTEND	IN	G																						

COLUMBUS

Sergei Bobrovsky 2 118

SV%

.930

CHICAGO

Corey Crawford

2 117

COLUMBUS VS. CHICAGO ALL-TIME

SEASON	W-L-T/0	HOME	AWAY	GF-GA	SF-SA	PP	PK	PIM
2000-01	1-4-0-0	1-2-0-0	0-2-0-0	9-18	118-137	2-of-25	18-of-23	86-80
2001-02	1-2-2-0	1-0-1-0	0-2-1-0	10-12	124-154	6-of-26	17-of-19	121-135
2002-03	2-3-0-0	2-1-0-0	0-2-0-0	11-15	141-153	2-of-25	21-of-23	105-152
2003-04	4-2-0-0	2-1-0-0	2-1-0-0	17-19	204-188	6-of-34	21-of-25	106-120
2005-06	5-3-0	3-1-0	2-2-0	26-21	212-299	5-of-40	42-of-48	106-100
2006-07	4-4-0	2-2-0	2-2-0	27-26	220-192	11-of-43	26-of-31	116-130
2007-08	4-3-1	2-2-0	2-1-1	27-28	229-217	6-of-38	28-of-35	107-129
2008-09	3-1-2	1-0-2	2-1-0	16-16	175-164	2-of-22	19-of-26	69-59
2009-10	2-2-2	1-1-1	1-1-1	24-21	153-206	3-of-21	17-of-23	54-62
2010-11	2-3-1	0-2-1	2-1-0	17-24	202-193	5-of-28	16-of-21	54-69
2011-12	0-6-0	0-3-0	0-3-0	10-31	190-176	2-of-20	14-of-19	90-92
2012-13	0-2-2	0-1-1	0-1-1	6-9	106-126	1-of-13	9-of-9	46-52
2013-14	0-2-0	0-1-0	0-1-0	4-10	50-71	1-of-7	4-of-6	17-19
2014-15	2-0-0	1-0-0	1-0-0	7-4	46-74	0-of-3	9-of-9	22-10
2015-16	1-1-0	1-0-0	0-1-0	6-8	48-56	1-of-4	7-of-10	39-15
2016-17	1-1-0	1-0-0	0-1-0	4-5	61-58	2-of-6	6-of-7	16-14
TOTAL	32-39-2-8	18-17-1-5	14-22-1-3	221-267	2,279-2,464	55-of-355	274-of-334	1,154-of-1,238

Current Streak:
Last 10 Games:
Last Win:
Last Regulation Loss:
Most Lopsided Win:
Most Lopsided Loss:
Last Tie:
Last OT Game:
OT Record (W-L-T):
Most Goals Scored:
Most Goals Allowed:
Most Goals, Both Teams:
Longest Win Streak:
Longest Pts. Streak:
Longest Pointless Streak:

Longest Winless Streak:

OVERALL 0-1-0 since 3/31/17 4-4-2 10/21/16, 3-2 at CBJ 3/31/17, 1-3 at CHI 5, 3/25/10 (8-3 at CBJ) 7. 1/22/04 (0-7 at CHI) 11/23/01, 2-2 at CBJ 4/9/16, 5-4 OTW at CBJ 7-8-2 8, 3/25/10 (8-3 W at CBJ) 7, 4x (2/1/11 most recent, 4-7 L at CBJ) 11, 4x (2/1/11 most recent, 4-7 L at CBJ) 4, 2/27/04 - 12/30/05 5, 3/13/09 - 12/1/09 (3-0-0-2) 8, 10/29/11 - 2/24/13 13, 4/1/11 - 4/4/14 (0-10-0-3)

AT CBJ
3-0-0 since 12/20/14
3-5-2
10/21/16, 3-2
4/4/14, 3-4
5, 3/25/10 (8-3)
6, 2/15/03 (1-7)
11/23/01, 2-2
4/9/16, 5-4 OTW
5-5-1
8, 3/25/10 (8-3 W)
7, 3x (2/1/11 most rec

7, 3x (2/1/11 most recent, 4-7 L)
11, 3x (2/1/11 most recent, 4-7 L)
3, 2x (12/20/14 - current, most recent)
5, 4/8/01 - 1/20/03 (4-0-1-0)
4, 11/10/11 - 1/26/13
9, 10/15/10 - 4/4/14 (0-7-0-2)

AT CHI 0-2-0 since 10/17/15

2-7-1 3/27/15, 5-2 3/31/17, 1-3

3, 3x (3/27/15 most recent, 5-2) 7, 1/22/04 (0-7)

10/14/01, 2-2 3/1/13, 3-4 OTL 2-3-1 7, 10/23/07 (7-4 W) 7, 1/22/04 (0-7 L) 11, 10/23/07 (7-4 W)

3, 2/27/04 - 12/30/05 3, 2x, 3/13/09 - 12/1/09, most recent (2-0-0-1) 4, 2x, 10/29/11 - 2/24/13, most recent 7, 10/15/00 - 12/20/02 (0-6-1-0)

ALL-TIME RESULTS

2000-01 (1-4-0-0) 10/7 CHI 5, at CBJ 3 10/15 at CHI 2, CBJ 1 12/3 at CHI 5, CBJ 0 1/12 CHI 3, at CBJ 1 4/8 at CBJ 4, CHI 3 OT	2001-02 [1-2-2-0] 10/14 CBJ 2, at CHI 2 OT 11/23 CHI 2, at CBJ 2 OT 1/10 at CHI 2, CBJ 1 1/12 at CBJ 5, CHI 4 4/14 at CHI 2, CBJ 0	2002-03 [2-3-0-0] 10/10 at CBJ 2, CHI 1 10/29 at CHI 3, CBJ 2 12/20 at CHI 3, CBJ 1 1/20 at CBJ 5, CHI 1 2/15 CHI 7, at CBJ 1	2003-04 [4-2-0-0] 10/16 at CBJ 2, CHI 1 12/26 CBJ 4, at CHI 1 1/22 at CHI 7, CBJ 0 1/24 at CBJ 4, CHI 3 2/25 CHI 4, at CBJ 3 2/27 CBJ 4, at CHI 3	2005-06 [5-3-0] 10/9 CBJ 3, at CHI 2 12/26 at CBJ 4, CHI 3 OT 12/30 CBJ 3, at CHI 2 3/7 CHI 3, at CBJ 1 3/15 at CHI 3, CBJ 2 4/1 at CBJ 5, CHI 2 4/15 at CBJ 5, CHI 2 4/16 at CHI 4, CBJ 3	2006-07
2007-08 (4-3-1) 10/23 CBJ 7, at CHI 4 11/7 at CHI 5, CBJ 2 11/14 at CBJ 4, CHI 2 1/24 CBJ 1, at CHI 0 2/13 CHI 7, at CBJ 2 3/14 CHI 6, at CBJ 3 3/26 at CBJ 4, CHI 0 3/30 at CHI 5, CBJ 4 SO	2008-09 (3-1-2) 11/1 CHI 4, at CBJ 3 SO 12/14 at CHI 3, CBJ 1 3/13 CBJ 5, at CHI 3 3/18 at CBJ 4, CHI 3 OT 4/5 CHI 1, at CBJ 0 OT 4/8 CBJ 4, at CHI 3 SO	2009-10 (2-2-2) 12/1 at CHI 4, CBJ 3 SO 1/14 at CHI 3, CBJ 0 1/16 CHI 6, at CBJ 5 2/14 CHI 5, at CBJ 4 SO 3/25 at CBJ 8, CHI 3 3/28 CBJ 4, at CHI 2	2010-11 (2-3-1) 10/15 CHI 5, at CBJ 2 10/23 CBJ 3, at CHI 2 12/26 at CHI 4, CBJ 1 2/1 CHI 7, at CBJ 4 2/18 CBJ 4, at CHI 3 4/1 CHI 4, at CBJ 3 SO	2011-12 (0-6-0) 10/29 at CHI 5, CBJ 2 11/10 CHI 6, at CBJ 3 12/26 at CHI 4, CBJ 1 1/10 at CHI 5, CBJ 2 2/18 CHI 6, at CBJ 1 3/20 CHI 5, at CBJ 1	2012-13 (0-2-2) 1/26 CHI 3, at CBJ 2 2/24 at CHI 1, CBJ 0 3/1 at CHI 4, CBJ 3 0T 3/14 CHI 2, at CBJ 1 SO
2013-14 (0-2-0) 3/6 at CHI 6, CBJ 1 4/4 CHI 4, at CBJ 3	2014-15 (2-0-0) 12/20 at CBJ 3, CHI 2 SO 3/27 CBJ 5, at CHI 2	2015-16 (1-1-0) 10/17 at CHI 4, CBJ 1 4/9 at CBJ 5, CHI 4 0T	2016-17 (1-1-0) 10/21 at CBJ 3, CHI 2 3/31 at CHI 3, CBJ 1		

SHUTOUTS

CBJ 2 1/24/08, Leclaire 30 saves (1-0 at CHI); 3/26/08, Norrena 17 saves (4-0 at CBJ)
CHI 7 12/3/00, Thibault 29 saves (0-5 at CHI); 4/14/02, Thibault 28 saves (0-2 at CHI);

12/3/00, Thibault 29 saves (0-5 at CHI); 4/14/02, Thibault 28 saves (0-2 at CHI); 1/22/04, Anderson 30 saves (0-7 at CHI); 1/12/06, Boucher 28 saves (0-1 at CHI); 4/5/09, Khabibulin 20 saves (0-1 OT at CBJ); 1/14/10, Huet 24 saves (0-3 at CHI);

2/24/13, Crawford 28 saves (0-1 at CHI)

HAT TRICKS

CBJ 1 3/27/15, Atkinson against Crawford (2) and 1 EN (5-2 W at CHI)

CHI 1 1/10/12, Stalberg against Sanford (3) (2-5 L at CHI)

PENALTY SHOTS
CBJ 5

10/15/00, Vyborny goal against Tallas (1-2 L at CHI); 3/15/06, Fritsche unsuccessful against Khabibulin (2-3 L at CHI); 12/31/06, Nash unsuccessful against Khabibulin (3-1 W at CBJ); 4/8/09, Nash unsuccessful against Khabibulin (4-3 SOW at CHI); 3/25/10, Voracek goal against Huet (8-3 W at CBJ)

CHI 2 3/30/07, Keith unsuccessful against Boucher (1-3 L at CHI); 12/26/10, Skille unsuccessful against Garon (1-4 L at CHI)



COLORADO AVALANCHE

@Avalanche

Pepsi Center / 1000 Chopper Cir. / Denver, CO 80204 coloradoavalanche.com / p: 303.405.1100



NATHAN MACKINNON

DIRECTORY

First Season: 1979-80

(Relocated from Quebec City in 1995)

Home Ice: Pepsi Center

Capacity: 18,007 (opened in 1999)

Playoff Appearances: 22 (most recent, 2013-14)

Stanley Cup Titles: 2 (1996 and 2001)
President & Governor: Josh Kroenke
EVP & General Manager: Joe Sakic

Head Coach: Jared Bednar

Assistant Coaches: Ray Bennett, Nolan Pratt Public Relations Contact: Jean Martineau

TV Play-by-Play: Michael Haynes TV Color Analyst: Peter McNab Radio Play-by-Play: Marc Moser

2017-18 SCHEDULE

 DATE
 HOME/AWAY
 START (ET)

 Jan. 4, 2018
 at COL
 9:00 PM

 Mar. 8, 2018
 at CBJ
 7:00 PM

2016-17 SEASON

Record: 22-56-4, 48 pts. Home: 13-26-2, 28 pts. Away: 9-30-2, 20 pts. Playoffs: Did not qualify

LEADERS

Points: Nathan MacKinnon, 53 Goals: Mikko Rantanen, 20 Assists: Nathan MacKinnon, 37

+/-: Sven Andrighetto & J.T. Compher, 0

Def. Points: Tyson Barrie, 38

Goaltending: Calvin Pickard, 15-31-2, 2.98 GAA

2016-17 RESULTS (1-0-1)

DATE Nov. 21, 2016 Dec. 1, 2016		CO	SULT L 3, at J 3, at		J 2 (OT . 2)	ATTN 10,06 12,14	3		Se	myo		DERS mov / Curtis McElhinr sky / Semyon Varlam	•		Mat	GOAL t Duche ne Jen							
GOALS BY PERIOD Columbus Colorado)	1ST 3 0	2N	D 0 4	3R	D 2 0	01 0)	FOTAL 5 5				SHOTS BY PERIOD Columbus Colorado)	1 ST 27 15	2NI 22 22	2	RD 27 9	OT 3	T0	TAL 79 47			
POWER PLAY Columbus Colorado		GOAL : 0 1	5			MPTS 5 4	;		9CT 0.0 25.0				PENALTY KILLING Columbus Colorado	3	KILLS 3 5		ATT	EMPT ! 4 5	5	7	PCT 75.0 00.0			
COLUMBUS Cam Atkinson Brandon Saad Boone Jenner Nick Foligno Seth Jones	GP 2 2 2 2 2	G 2 1 1 1 0	A 1 2 0 1	P 3 3 1 1	+/- 2 2 1 0 -1	PIM 0 0 2 7 0	PP 0 0 0 0 0 0 0 0	SH 0 0 0 0	GW 0 0 1 0	EN 0 0 0 0 0 0 0	\$ 9 5 5 4 7	% 22.2 20.0 20.0 25.0 0.0	COLORADO Erik Johnson Tyson Barrie Matt Duchene Blake Comeau Samuel Henley	GP 2 2 2 2 2	G 1 1 1 1	2	9 +/- 3 0 2 1 1 -1 1 -1	PIM 0 4 0 2 2	PP 0 0 0 1 1 0	SH 0 0 0 0	GW 0 0 1 0 0	EN 0 0 0 0 0 0 0	S 7 3 4 3 1	% 14.3 33.3 25.0 33.3 100.0
GOALTEN COLUMBUS	ID GP	ING MIN	GA	G	AA	S0	W	L	OTL	SA	١	SV%	COLORADO	GP	MIN	GA	BAA	S0 '	W	L (OTL	SA		SV%

Sergei Bobrovsky 1

Curtis McElhinney 1

60

60

2

2.00

2.98

Ω

0

20

27

.900

.889

Semyon Varlamov 2 120

5

2.51

.937

OLUMBUS VS. COLORADO ALL-TIME

SEASON	W-L-T-0	HOME	AWAY	GF-GA	SF-SA	PP	PK	PIM
2000-01	0-4-0-0	0-2-0-0	0-2-0-0	6-17	84-114	2-of-12	15-of-21	100-62
2001-02	0-4-0-0	0-2-0-0	0-2-0-0	2-16	103-113	1-of-17	8-of-11	43-75
2002-03	0-3-1-0	0-1-1-0	0-2-0-0	7-17	93-155	2-of-15	21-of-25	86-66
2003-04	1-3-0-0	1-1-0-0	0-2-0-0	8-19	154-150	4-of-25	9-of-15	66-78
2005-06	0-3-1	0-2-0	0-1-1	3-12	109-149	0-of-11	14-of-21	59-37
2006-07	1-3-0	0-2-0	1-1-0	8-11	113-115	1-of-19	11-of-14	49-49
2007-08	2-2-0	2-0-0	0-2-0	11-13	99-105	1-of-12	13-of-16	70-54
2008-09	4-0-0	2-0-0	2-0-0	17-6	104-113	2-of-10	14-of-17	66-44
2009-10	0-4-0	0-2-0	0-2-0	7-16	110-113	3-of-15	11-of-14	44-44
2010-11	1-2-1	1-1-0	0-1-1	9-15	128-124	1-of-10	11-of-13	60-56
2011-12	2-1-1	0-1-1	2-0-0	9-9	117-127	2-of-13	9-of-10	58-54
2012-13	2-1-0	1-0-0	1-1-0	6-8	97-79	2-of-12	7-of-8	51-57
2013-14	0-1-1	0-0-1	0-1-0	5-8	64-51	0-of-5	0-of-4	19-15
2014-15	1-1-0	0-1-0	1-0-0	4-7	71-62	0-of-5	8-of-10	20-8
2015-16	2-0-0	1-0-0	1-0-0	6-4	57-64	1-of-8	8-of-9	21-21
2016-17	1-0-1	0-0-1	1-0-0	5-5	79-47	0-of-5	3-of-4	15-17
TOTAL	17-32-1-5	8-15-1-3	9-17-0-2	113-183	1,582-1,681	22-of-194	162-of-212	827-737

Current Streak: Last 10 Games: Last Win:

Last Regulation Loss:

Longest Pts. Streak: Longest Pointless Streak: Longest Winless Streak:

Most Lopsided Win: Most Lopsided Loss: Last Tie: Last OT Game: OT Record (W-L-T): Most Goals Scored: Most Goals Allowed: Most Goals, Both Teams: Longest Win Streak:

3-0-1 since 10/24/15

OVERALL

6-2-2 12/1/16, 3-2 at COL 3/7/15, 0-4 at CBJ 5, 1/2/09 (6-1 at COL) 6, 1/6/04 (0-6 at COL) 1/28/03, 2-2 at CBJ 11/21/16, 2-3 OTL at CBJ

3-5-1 6, 1/2/09 (6-1 W at COL)

6, 1/6/04 (0-6 L at COL) 9, 4x (3/22/11, 4-5 SOL at COL) 4, 10/30/08 - 2/10/09

4, 2x, 10/24/15 - current, most recent (3-0-0-1) 4, 12/5/07 - 2/10/09 (4-0-0-0) 10. 10/14/00 - 1/23/03

14, 10/14/00 - 1/6/04 (0-13-1-0)

AT CBJ

1-0-1 since 1/16/16 3-4-3 1/16/16, 2-1 3/7/15, 0-4

3, 2x (2/10/09 most recent, 3-0) 5, 3x (2/24/12 most recent, 0-5)

1/28/03, 2-2 11/21/16, 2-3 OTL

2-3-1

5, 2x (12/5/07 most recent, 5-4 W) 5, 7x (2/24/12 most recent, 0-5 L) 9, 2x (12/5/07 most recent, 5-4 W)

4, 12/5/07 - 2/10/09

5. 4/2/04 - 11/17/06

6, 10/18/00 - 3/13/03 (0-5-1-0)

AT COL

3-0-0 since 1/4/15 6-3-1 12/1/16, 3-2 12/31/13, 3-5 5, 1/2/09 (6-1) 6, 1/6/04 (0-6) None

4/15/13, 4-3 OTW 1-2-0

6, 1/2/09 (6-1 W) 6, 1/6/04 (0-6 L)

9, 2x (3/22/11 most recent, 4-5 SOL)

3, 1/4/15 - current

3, 2x, 1/4/15 - current, most recent

8. 10/14/00 - 1/6/04

10, 10/14/00 - 3/2/06 (0-9-0-1)

ALL-TIME RESULTS

COL 3, at CBJ 2 OT

3/7

2000-01	(0-4-0-0)	2001-02	(0-4-0-0)	2002-03	(0-3-1-0)	2003-04	4 (1-3-0-0)	2005-	06 (0-3-1)	2006-0	7 (1-3-0)
10/14	at COL 3, CBJ 1	10/20	COL 5, at CBJ 0	11/12	at COL 5, CBJ 4	12/6	at COL 5, CBJ 1	11/25	COL 5, at CBJ 0	11/1	COL 5, at CBJ 3
10/18	COL 5, at CBJ 1	12/8	COL 2, at CBJ 0	1/23	at COL 5, CBJ 0	1/6	at COL 6, CBJ 0	1/7	at COL 3, CBJ 2 SO	11/17	COL 3, at CBJ 0
11/22	at COL 5, CBJ 2	12/12	at COL 5, CBJ 1	1/28 at	CBJ 2, COL 2 OT	2/28 a	at CBJ 5, COL 4 OT	2/10	COL 4, at CBJ 1	12/5	CBJ 3, at COL 0
1/10	COL 4, at CBJ 2	3/6	at COL 4, CBJ 1	3/13	COL 5, at CBJ 1	4/2	COL 4, at CBJ 2	3/2	at COL 1, CBJ 0	2/27	at COL 3, CBJ 2
2007-08	(2-2-0)	2008-09	(4-0-0)	2009-10	(0-4-0)	2010-11	(1-2-1)	2011-1	2 (2-1-1)	2012-13	3 (2-1-0)
10/13	at COL 5, CBJ 1	10/30	CBJ 4, at COL 2	12/5	COL 3, at CBJ 2	10/30	at COL 5, CBJ 1	10/12	COL 3, at CBJ 2 SO	1/24	at COL 4, CBJ 0
12/5	at CBJ 5, COL 4	1/2	CBJ 6, at COL 1	12/19	at COL 5, CBJ 2	11/12	COL 5, at CBJ 1	2/24	COL 5, at CBJ 0	3/3 a	at CBJ 2, COL 1 OT
12/12	at CBJ 4, COL 1	1/13	at CBJ 4, COL 3	1/2	COL 3, at CBJ 2	2/11	at CBJ 3, COL 1	3/1	CBJ 2, at COL 0	4/15 (CBJ 4, at COL 3 OT
1/20	at COL 3, CBJ 1	2/10	at CBJ 3, COL 0	2/2	at COL 5, CBJ 1	3/22 a	nt COL 5, CBJ 4 SO	4/5	CBJ 5, at COL 2		
2013-14	(0-1-1)	2014-15	(1-1-0)	2015-16	(2-0-0)	2016-17	(1-0-1)				
12/31	at COL 5, CBJ 3	1/4	CBJ 4, at COL 3	10/24	CBJ 4, at COL 3	11/21 (COL 3, at CBJ 2 OT				

SHUTOUTS

CBJ 3 12/5/06, Norrena 42 saves (3-0 at COL); 2/10/09, LaCosta 31 saves (3-0 at CBJ); 3/1/12, Mason 33 saves (2-0 at COL) COL 10 10/20/01, Roy 24 saves (0-5 at CBJ); 12/8/01, Roy 26 saves (0-2 at CBJ); 1/23/03, Roy 18 saves (0-5 at COL);

at CBJ 2, COL 1

1/6/04, Aebischer 35 saves (0-6 at COL); 11/25/05, Aebischer 35 saves (0-5 at CBJ); 3/2/06, Aebischer 24 saves (0-1 at COL); 11/17/06, Budaj 25 saves (0-3 at CBJ); 2/24/12, Varlamov 28 saves (0-5 at CBJ); 1/24/13, Varlamov 33 saves (0-4 at COL);

12/1

CBJ 3, at COL 2

3/7/15, Varlamov 44 Saves (0-4 at CBJ)

COL 4, at CBJ 0

HAT TRICKS

4/5/12. Atkinson against Varlamov (3) (5-2 W at COL)

CBJ COL 2 3/13/03, Sakic against Denis (3) (1-5 L at CBJ); 10/13/07, Sakic against Leclaire (3) (1-5 L at COL)

1/16

PENALTY SHOTS

1/2/09, Nash goal against Budaj (6-1 W at COL) CBJ 1

COL 3 12/12/01, Podein unsuccessful against Denis (1-5 L at COL); 1/23/03, McAmmond unsuccessful against Denis (0-5 L at COL); 2/28/04, Kariya unsuccessful against Denis (5-4 OTW at CBJ)



DALLAS STARS

@DallasStars

American Airlines Center / 2500 Victory Ave. / Dallas, TX 75219 dallasstars.com / p: 214.387.5500



DIRECTORY

First Season: 1967-68

(Relocated from Minneapolis-St. Paul in 1993)

Home Ice: American Airlines Center Capacity: 18,532 (opened in 2001)

Playoff Appearances: 31 (most recent, 2015-16)

Stanley Cup Titles: 1 (1999) General Manager: Jim Nill Head Coach: Ken Hitchcock

Assistant Coaches:

Stu Barnes, Curt Fraser, Rick Wilson Public Relations Contact: Tom Holy

Play-by-Play: Dave Strader / Daryl Reaugh

TV Color Analyst: Craig Ludwig

2017-18 SCHEDULE

 DATE
 HOME/AWAY
 START (ET)

 Jan. 2, 2018
 at DAL
 8:30 PM

 Jan. 18, 2018
 at CBJ
 7:00 PM

2016-17 SEASON

Record: 34-37-11, 79 pts. Home: 22-13-6, 50 pts. Away: 12-24-5, 29 pts. Playoffs: Did not qualify

LEADERS

Points: Tyler Seguin, 72

Goals: Tyler Seguin & Jamie Benn, 26

Assists: Tyler Seguin, 46 +/-: Brett Ritchie, 11

Def. Points: John Klingberg, 49

Goaltending: Kari Lehtonen, 22-25-7, 2.85 GAA

2016-17 RESULTS (2-0-0)

DATE Oct. 22, 2016 Nov. 1, 2016		RES CBJ	ULT 3, at	DAL			ATTI 18,5 10,14	32		Se	rgei		DERS sky / Kari Lehtonen sky / Antti Niemi			Jo	sh A	OAL Anders	son						
GOALS BY PERIOD)	1ST	2N	D	3R	D	01	г -	ΓΟΤΑL				SHOTS BY PERIOD)	1ST	21	ID	3R	RD	ОТ	т	OTAL			
Columbus		0		2		3	•	l	6				Columbus		16		19	1	18	1		54			
Dallas		0		1		1	()	2				Dallas		27	:	25	1	18	0)	70			
POWER PLAY		GOALS			ATTE	MPTS	5		PCT				PENALTY KILLING	;	KILLS			ATTE	EMPTS	5		PCT			
Columbus		1				4			25.0				Columbus		9				9			100.0			
Dallas		0				9			0.0				Dallas		3				4			75.0			
COLUMBUS	GP	G	A	Р	+/-	PIM	PP	SH	GW	EN	S	%	DALLAS	GP	G	Α	P	+/-	PIM	PP	SH	i GW	EN	S	%
Zach Werenski	2	0	3	3	2	0	0	0	0	0	2	0.0	Jason Spezza	2	1	0	1	-2	0	0	0		0	8	12.5
Seth Jones	2	1	1	2	2	0	0	0	1	0	3	33.3	Tyler Seguin	2	1	0	1	-3	0	0	0	0	0	9	11.1
Brandon Saad	2	0	2	2	2	0	0	0	0	0	3	0.0	John Klingberg	2	0	1	1	-2	0	0	0		0	2	0.0
Matt Calvert	2	1	0	1	0	Ō	0	0	0	1	3	33.3	Jamie Benn	2	0	1	1	-3	5	0	0		0	6	0.0
Josh Anderson	2	1	0	1	2	2	0	0	1	0	5	20.0	Stephen Johns	2	0	1	1	-1	0	0	0	0	0	2	0.0
GOALTEN	ID	ING																							
COLUMBUS	GP	MIN	GA	G	AA	S0	w	L	OTL	SA		SV%	DALLAS	GP	MIN	GA	GA	Δ 9	50 ۱	N	L	OTL	SA		SV%
Sergei Bobrovsky		119	2		00	1	2	0	0	70	-	.971	Kari Lehtonen	1	59	2	2.0			0	1	0	25		.920
g	_		_		-	•	-	-	-				Antti Niemi	1	61	3	2.9			0	0	1	28		.893

COLUMBUS VS. DALLAS ALL-TIME

SEASON	W-L-T/0	HOME	AWAY	GF-GA	SF-SA	PP	PK	PIM
2000-01	1-3-0-0	1-1-0-0	0-2-0-0	5-13	88-106	2-of-9	13-of-16	41-29
2001-02	0-4-0-0	0-2-0-0	0-2-0-0	8-16	102-116	2-of-11	11-of-14	49-43
2002-03	1-2-0-1	1-1-0-0	0-1-0-1	8-11	87-144	3-of-16	20-of-20	65-68
2003-04	0-4-0-0	0-2-0-0	0-2-0-0	7-12	86-117	3-of-18	10-of-11	40-62
2005-06	1-3-0	1-1-0	0-2-0	13-18	92-126	4-of-24	20-of-27	54-50
2006-07	3-1-0	1-1-0	2-0-0	7-7	105-101	0-of-13	18-of-22	50-32
2007-08	1-1-2	0-0-2	1-1-0	8-8	121-111	4-of-19	17-of-17	55-58
2008-09	1-1-2	0-1-1	1-0-1	15-18	136-101	3-of-17	14-of-17	95-65
2009-10	3-1-0	2-0-0	1-1-0	9-5	129-103	4-of-16	16-of-16	58-69
2010-11	2-2-0	1-1-0	1-1-0	5-8	127-101	1-of-12	18-of-21	78-50
2011-12	1-3-0	0-2-0	1-1-0	10-12	112-123	4-of-15	11-of-12	33-39
2012-13	2-0-1	1-0-1	1-0-0	9-7	82-96	2-of-12	6-of-8	32-40
2013-14	2-0-0	1-0-0	1-0-0	7-3	45-67	2-of-5	5-of-7	16-12
2014-15	1-1-0	0-1-0	1-0-0	6-6	55-61	2-of-9	6-of-6	24-24
2015-16	1-1-0	1-0-0	0-1-0	7-8	68-77	1-of-4	6-of-6	29-25
2016-17	2-0-0	1-0-0	1-0-0	6-2	54-70	1-of-4	9-of-9	28-18
TOTAL	22-27-0-6	11-13-0-4	11-14-0-2	130-154	1,489-1,620	38-of-204	200-of-229	747-684

Current Streak: Last 10 Games:

Last Win:

Last Regulation Loss: Most Lopsided Win:

Most Lopsided Loss:

Last Tie:

Last OT Game: OT Record (W-L-T):

Most Goals Scored: Most Goals Allowed: Most Goals, Both Teams:

Longest Win Streak: Longest Pts. Streak:

Longest Pointless Streak: Longest Winless Streak: **OVERALL** 3-0-0 since 12/29/15

7-2-1 11/1/16, 3-2 (OT) at CBJ 12/29/15, 1-5 at DAL

3, 4x (10/22/16 most recent, 3-0 at DAL) 3, 12/29/15 (6-3) 4, 3x (12/15/15 most recent, 1-5 at DAL) 4, 1/31/09 (3-7)

None

11/1/16, 3-2 OTW at CBJ

6-6-0

6, 12/29/15 (6-3 W at CBJ) 7, 1/31/09 (3-7 L at CBJ) 11, 12/18/08 (5-6 SOL at DAL) 3, 4x, 12/29/15 - current, most recent

5, 1/28/13 - 4/9/14 (4-0-0-1) 9, 1/22/03 - 4/11/06

10, 11/17/02 - 4/11/06 (0-9-0-1)

AT CBJ

2-0-0 since 12/29/15

5-4-1

11/1/16, 3-2 (OT) 10/14/14, 2-4 3, 12/29/15 (6-3) 4, 1/31/09 (3-7)

None

11/1/16, 3-2 OTW

4-4-0

6, 12/29/15 (6-3 W) 7, 1/31/09 (3-7 L) 10, 1/31/09 (3-7 L) 3, 1/10/10 - 12/6/10

4, 2/16/09 - 12/6/10 (3-0-0-1) 4, 3/11/03 - 12/21/05

4, 2x, 10/17/07 - 2/16/09, most recent (0-1-0-3)

CBJ 3, at DAL 0

11/1 at CBJ 3, DAL 2 OT

AT DAL

1-0-0 since 10/22/16

6-4-0 10/22/16, 3-0 12/29/15, 1-5

3, 3x (10/22/16 most recent, 3-0) 4, 2x, (12/15/15 most recent, 1-5)

None

12/18/08, 5-6 SOL

2-2-0

5, 2x (12/18/08 most recent, 5-6 SOL) 6, 2x (12/18/08 most recent, 5-6 SOL)

11, 12/18/08 (5-6 SOL) 4, 12/29/11 - 1/6/15

4, 2x, 12/29/11 - 1/6/15, most recent (4-0-0-0)

5, 1/22/03 - 4/11/06

10, 11/1/00 - 4/11/06 (0-9-0-1)

ALL-TIME RESULTS

2000-01	(1-3-0-0)	2001-02 (0-4-0-0)	2002-03	(1-2-0-1)	2003-04	(0-4-0-0)	2005-0	6 (1-3-0)	2006-0	7 (3-1-0)
11/1	at DAL 4, CBJ 0	12/22 DAL 4, at CBJ 2	11/1 a	at CBJ 4, DAL 2	10/25	DAL 3, at CBJ 2	11/18	at DAL 6, CBJ 3	12/12	CBJ 3, at DAL 1
11/14	at CBJ 3, DAL 2	1/21 DAL 5, at CBJ 3	11/17 at D	OAL 3, CBJ 2 OT	12/27	DAL 4, at CBJ 3	12/21	DAL 5, at CBJ 3	3/2	CBJ 3, at DAL 2 SO
11/24	at DAL 3, CBJ 0	1/28 at DAL 4, CBJ 2	1/22 a	at DAL 4, CBJ 2	2/4	at DAL 1, CBJ 0	4/11	at DAL 3, CBJ 2	3/9	DAL 3, at CBJ 0
11/25	DAL 4, at CBJ 2	4/1 at DAL 3, CBJ 1	3/11 [DAL 2, at CBJ 0	3/3	at DAL 4, CBJ 2	4/18 a	at CBJ 5, DAL 4 OT	4/5	at CBJ 2, DAL 1 OT
2007-08	(1-1-2)	2008-09 (1-1-2)	2009-10	(3-1-0)	2010-11	(2-2-0)	2011-12	(1-3-0)	2012-1	3 (2-0-1)
10/17 DA	AL 3, at CBJ 2 SO	10/10 CBJ 5, at DAL 4 OT	11/19 (CBJ 4, at DAL 1	12/6 at	t CBJ 3, DAL 2 SO	10/15	at DAL 4, CBJ 2	1/28	at CBJ 2, DAL 1
12/3 DA	AL 2, at CBJ 1 SO	12/18 at DAL 6, CBJ 5 SO	12/23 a	at DAL 3, CBJ 1	12/18	DAL 2, at CBJ 1	10/18	DAL 3, at CBJ 2	2/26	DAL 5, at CBJ 4 OT
1/19	at DAL 3, CBJ 1	1/31 DAL 7, at CBJ 3	1/10 a	at CBJ 2, DAL 0	2/13	CBJ 2, at DAL 1	12/29	CBJ 4, at DAL 1	4/25	CBJ 3, at DAL 1
1/22	CBJ 4, at DAL 2	2/16 DAL 3, at CBJ 2 SO	2/4 a	at CBJ 2, DAL 1	4/5	at DAL 3, CBJ 0	2/9	DAL 4, at CBJ 2		
2013-14	(2-0-0)	2014-15 (1-1-0)	2015-16	(1-1-0)	2016-17	(2-0-0)				

SHUTOUTS

3/4

4/9

CBJ 2 1/10/10, Garon 26 saves (2-0 at CBJ); 10/22/16, Bobrovsky 32 saves (3-0 at DAL)

12/15

12/29

DAL 6 11/1/00, Belfour 14 saves (0-4 at DAL); 11/24/00, Belfour 23 saves (0-3 at DAL); 3/11/03, Tugnutt 25 saves (0-2 at CBJ);

at DAL 5, CBJ 1

at CBJ 6, DAL 3

2/4/04, Turco 18 saves (0-1 at DAL); 3/9/07, Turco 30 saves (0-3 at CBJ); 4/5/11, Lehtonen 23 saves (0-3 at DAL)

HAT TRICKS

CBJ 0 Non

at CBJ 4, DAL 2

CBJ 3, at DAL 1

10/14

1/6

DAL 3 3/3/04, Guerin against against Denis (3) (2-4 L at DAL); 12/18/08, Eriksson against Leclaire (3) (5-6 SOL at DAL); 10/14/14, Seguin against Bobrovsky (2) and 1 EN (2-4 L at CBJ)

PENALTY SHOTS

CBJ 1 10/22/16, Atkinson unsuccessful against Lehtonen (3-0 W at DAL)

DAL 4, at CBJ 2

CBJ 4, at DAL 2

DAL 0 None



DETROIT RED WINGS

@DetroitRedWings

Little Caesars Arena / 2645 Woodward Ave. / Detroit, MI 48226 detroitredwings.com / p: 313.471.7000



DIRECTORY

First Season: 1926-27

Home Ice: Little Caesars Arena Capacity: 20,000 (opened in 2017)

Playoff Appearances: 64 (most recent, 2015-16) Stanley Cup Titles: 11 (most recent, 2008) EVP and General Manager: Ken Holland

Head Coach: Jeff Blashill **Assistant Coaches:**

John Torchetti, Doug Houda, Pat Ferschweiler

Public Relations Contact: Todd Beam

TV Play-by-Play: Ken Daniels
TV Color Analyst: Mickey Redmond
Radio Play-by-Play: Ken Kal
Radio Color Analyst: Paul Woods

2017-18 SCHEDULE

 DATE
 HOME/AWAY
 START (ET)

 Nov. 11, 2017
 at DET
 7:00 PM

 Mar. 9, 2018
 at CBJ
 7:00 PM

 Apr. 3, 2018
 at CBJ
 7:00 PM

2016-17 SEASON

Record: 33-36-13, 79 pts. Home: 17-17-7, 41 pts. Away: 16-19-6, 38 pts. Playoffs: Did not qualify

LEADERS

Points: Henrik Zetterberg, 68 Goals: Tomas Tatar, 25 Assists: Henrik Zetterberg, 51 +/-: Henrik Zetterberg, 15 Def. Points: Mike Green, 36

Goaltending: Petr Mrazek, 18-21-9, 3.04

0.00

3.10

8

3 155

1.000

.904

2016-17 RESULTS (3-0-0)

DATE Dec. 9, 2016 Feb. 7, 2017 Feb. 11, 2017	RES CB. CB.	SULT J 4, at J 3, at CBJ 2,	DET 1 DET 2	2 (OT))	ATTN 20,02 20,02 19,14	27 27		Sei Sei	rgei rgei	Bobrov	DERS sky / Petr Mrazek sky / Petr Mrazek sky / Petr Mrazek			Bi Se	eth J		binsky on	/					
GOALS BY PERIOD Columbus	1ST 4	2N	D 3	3RI	D	OT 1		TOTAL 9				SHOTS BY PERIOD Columbus		1 ST 34		ND 34	3R	2 D	OT 3	TO	TAL 91			
Detroit	2		2		0	Ċ)	4				Detroit		37		31		25	2		95			
POWER PLAY	GOALS	5	,	ATTE	MPTS	;		PCT				PENALTY KILLING		KILLS				EMPTS	;		СТ			
Columbus Detroit	0 3				4 9			0.0 33.3				Columbus Detroit		6 4				9 4			66.7 10.0			
COLUMBUS GP	G	Α	P	+/-	PIM	PP	SH	GW	EN	S	%	DETROIT	GP	G	A	Р	+/-	PIM	PP	SH	GW	EN	S	%
Brandon Dubinsky 3	2	4	6	6	0	0	0	1	0	5	40.0	Thomas Vanek	3	2	1	3	-3	0	2	0	0	0	8	25.0
Cam Atkinson 3	3	1	4	5	2	0	1	1	0	9	33.3	Dylan Larkin	3	1	1	2	-3	0	1	0	0	0	8	12.5
Boone Jenner 3	1	2	3	4	0	0	0	0	0	5	20.0	Nick Jensen	2	1	0	1	1	2	0	0	0	0	1	100.0
Seth Jones 3	1	1	2	3	0	0	0	1	0	7	14.3	Justin Abdelkade	r 2	0	1	1	-2	0	0	0	0	0	5	0.0
Lukas Sedlak 3	1	1	2	2	0	0	0	0	0	3	33.3	Riley Sheahan	3	0	1	1	-2	0	0	0	0	0	6	0.0
GOALTEND	ING																							
COLUMBUS GF	MIN	GA	GA	Α :	S0	w	L	OTL	SA		SV%	DETROIT	GP	MIN	GA	GΑ	A 9	50 V	v 1	L C	TL	SA		SV%

Sergei Bobrovsky 3

.958

Jimmy Howard

Petr Mrazek

COLUMBUS VS. DETROIT ALL-TIME

SEASON	W-L-T-0	HOME	AWAY	GF-GA	SF-SA	PP	PK	PIM
2000-01	1-2-0-2	1-0-0-2	0-2-0-0	8-14	133-177	4-of-21	19-of-22	58-60
2001-02	1-2-0-2	0-0-0-2	1-2-0-0	9-15	135-157	1-of-19	13-of-17	48-67
2002-03	0-4-1-0	0-2-1-0	0-2-0-0	13-19	147-155	1-of-28	17-of-19	75-73
2003-04	2-4-0-0	1-2-0-0	1-2-0-0	13-17	163-193	2-of-25	17-of-19	54-74
2005-06	1-5-2	0-4-0	1-1-2	18-37	203-305	3-of-39	35-of-44	105-80
2006-07	3-5-0	2-2-0	1-3-0	14-28	219-260	6-of-51	36-of-40	86-108
2007-08	3-4-1	2-1-1	1-3-0	20-24	181-250	8-of-41	28-of-40	94-98
2008-09	3-3-0	2-1-0	1-2-0	17-18	138-208	2-of-22	20-of-26	71-65
2009-10	1-4-1	1-1-1	0-3-0	8-18	163-212	1-of-16	19-of-25	88-60
2010-11	2-3-1	1-2-0	1-1-1	13-16	187-197	3-of-28	20-of-22	51-59
2011-12	2-3-1	2-1-0	0-2-1	16-22	172-190	4-of-26	19-of-28	77-76
2012-13	4-0-1	2-0-1	2-0-0	15-9	130-159	5-of-24	24-of-25	83-81
2013-14	2-1-0	2-0-0	0-1-0	9-5	102-105	3-of-10	9-of-10	24-22
2014-15	2-1-0	0-1-0	2-0-0	3-6	83-112	1-of-9	9-of-12	34-29
2015-16	1-1-1	1-1-0	0-0-1	7-7	89-85	3-of-11	8-of-9	27-27
2016-17	3-0-0	1-0-0	2-0-0	9-4	91-95	0-of-4	6-of-9	32-22
TOTAL	31-42-1-12	18-18-1-7	13-24-0-5	192-259	2,336-2,860	47-of-374	299-367	1,007-1,001

OVERALL AT CBJ AT DET **Current Streak:** 3-0-0 since 12/9/16 1-0-0 since 2/11/17 4-0-1 since 12/16/14 Last 10 Games: 7-2-1 7-2-1 6-2-2 **Last Win:** 2/11/17, 2-1 at CBJ 2/11/17, 2-1 2/7/17, 3-2 OTW **Last Regulation Loss:** 3/17/16, 1-3 at CBJ 3/17/16, 1-3 10/15/13, 1-2 Most Lopsided Win: 6, 3/7/09 (8-2 at DET) 3, 4x (3/11/14 most recent, 4-1) 6, 3/7/09 (8-2) Most Lopsided Loss: 8, 11/11/09 (1-9 at CBJ) 8, 11/11/09 (1-9) 5, 2x (3/26/12 most recent, 2-7) Last Tie: 4/4/03, 5-5 at CBJ 4/4/03, 5-5 None Last OT Game: 2/7/17, 3-2 OTW at DET 1/21/13, 3-4 SOL 2/7/17, 3-2 OTW OT Record (W-L-T): 4-7-1 9-12-1 5-5-0 8, 3/7/09 (8-2 W) Most Goals Scored: 8, 3/7/09 (8-2 W at DET) 5, 2x (3/8/16, most recent, 5-3 W) Most Goals Allowed: 9, 11/11/09 (1-9 L at CBJ) 9, 11/11/09 (1-9 L) 7, 3/26/12 (2-7 L) 11, 3x (1/15/11 most recent, 5-6 OTL at DET) 11, 12/28/06 (4-7 L) 11, 2x (1/15/11 most recent, 5-6 OTL) Most Goals, Both Teams: Longest Win Streak: 4, 2/2/13 - 3/10/13 4, 2/2/13 - 3/25/14 2, 3x, 12/9/16 - current most recent Longest Pts. Streak: 6, 3/28/12 - 3/10/13 (5-0-0-1) 6, 3/28/12 - 3/25/14 (5-0-0-1) 5, 12/16/14 - current (4-0-0-1) Longest Pointless Streak: 5, 3/19/08 - 1/6/09 6, 3/11/04 - 4/8/06 4, 4x, 12/26/09 - 11/28/10 most recent 5, 12/26/09 - 1/15/11 (0-4-0-1) Longest Winless Streak: 8, 3/21/02 - 11/19/03 (0-6-1-1) 6, 3/11/04 - 4/8/06 (0-6-0-0)

ALL-TIME RESULTS

2000-01 (1-2-0-2) 10/22 DET 2, at CBJ 1 OT 10/28 at DET 4, CBJ 1 1/31 DET 3, at CBJ 2 OT 2/16 at DET 4, CBJ 2 4/3 at CBJ 2, DET 1	2001-02 (1-2-0-2) 10/16 at DET 4, CBJ 3 11/21 DET 1, at CBJ 0 0T 12/27 at DET 5, CBJ 1 2/8 CBJ 3, at DET 2 3/21 DET 3, at CBJ 2 0T	2002-03	2003-04 [2-4-0-0] 10/22 at DET 4, CBJ 1 11/19 at DET 5, CBJ 1 11/20 at CBJ 3, DET 0 3/11 DET 4, at CBJ 2 3/31 DET 3, at CBJ 2 4/3 CBJ 4, at DET 1	2005-06 [1-5-2] 10/22 DET 6, at CBJ 0 10/24 DET 6, at CBJ 2 12/20 at DET 4, CBJ 3 SO 12/31 at DET 5, CBJ 2 1/18 DET 4, at CBJ 0 3/25 CBJ 5, at DET 4 SO 4/7 at DET 6, CBJ 5 SO 4/8 DET 4, at CBJ 2	2006-07 (3-5-0) 11/4 at DET 4, CBJ 1 12/18 at CBJ 4, DET 3 12/20 at DET 5, CBJ 0 12/28 DET 7, at CBJ 4, 1/19 at CBJ 3, DET 1 3/22 CBJ 2, at DET 1 SO 4/1 DET 4, at CBJ 1 4/3 at DET 3, CBJ 0
2007-08 (3-4-1) 11/9 at DET 4, CBJ 1 11/18 DET 5, at CBJ 4 SO 11/24 at CBJ 3, DET 2 SO 2/15 CBJ 5, at DET 1 3/16 at CBJ 4, DET 3 3/19 at DET 3, CBJ 1 3/22 DET 4, at CBJ 1 4/3 at DET 3, CBJ 2	2008-09 [3-3-0] 11/28 at DET 5, CBJ 3 1/6 at DET 3, CBJ 0 1/27 at CBJ 3, DET 2 0T 2/13 at CBJ 3, DET 2 3/7 CBJ 8, at DET 2 3/15 DET 4, at CBJ 0	2009-10 [1-4-1] 11/11 DET 9, at CBJ 1 12/26 at DET 2, CBJ 1 12/28 at CBJ 1, DET 0 OT 4/1 at DET 3, CBJ 2 4/7 at DET 4, CBJ 3 4/9 DET 1, at CBJ 0 SO	2010-11 [2-3-1] 11/26 DET 2, at CBJ 1 11/28 at DET 4, CBJ 2 1/14 at CBJ 3, DET 2 SO 1/15 at DET 6, CBJ 5 OT 2/4 CBJ 3, at DET 0 3/17 DET 2, at CBJ 0	2011-12 (2-3-1) 10/21 at DET 5, CBJ 2 10/25 at CBJ 4, DET 1 1/21 at DET 3, CBJ 2 SO 2/28 DET 5, at CBJ 2 3/26 at DET 7, CBJ 2 3/28 at CBJ 4, DET 2	2012-13 (4-0-1) 1/21 DET 4, at CBJ 3 SO 2/2 at CBJ 4, DET 2 2/21 CBJ 3, at DET 2 3/9 at CBJ 3, DET 0 3/10 CBJ 3, at DET 2 SO
2013-14 (2-1-0) 10/15 at DET 2, CBJ 1 3/11 at CBJ 4, DET 1 3/25 at CBJ 4, DET 2	2014-15 (2-1-0) 11/18 DET 5, at CBJ 0 12/16 CBJ 1, at DET 0 SO 3/12 CBJ 3, at DET 1	2015-16 (1-1-1) 2/23 at DET 2, CBJ 1 SO 3/8 at CBJ 5, DET 3 3/17 DET 3, at CBJ 1	2016-17 (3-0-0) 12/9 CBJ 4, at DET 1 2/7 CBJ 3, at DET 2 OT 2/11 at CBJ 2, DET 1		

SHUTOUTS

CBJ	6	11/20/03, Denis 25 saves (3-0 at CBJ); 12/28/09, Mason 34 saves (1-0 OT at CBJ); 4/9/10, Mason 45 saves (0-1 SO at CBJ);
		2/4/11, Mason 34 saves (3-0 at DET); 3/9/13, Bobrovsky 30 saves (3-0 at CBJ); 12/16/14, Bobrovsky 30 Saves (1-0 SO at DET)
DET	12	11/21/01, Legace 38 saves (0-1 OT at CBJ); 12/23/02, Jóseph 33 saves (0-1 at CBJ); 10/22/05, Legace 17 saves (0-6 at CBJ);
		1/18/06, Osgood 26 saves [0-4 at CBJ]; 12/20/06, Hasek 27 saves [0-5 at DET]; 4/3/07, Hasek 35 saves [0-3 at DET]; 1/6/09, Conklin 23 saves [0-3 at
		DET); 3/15/09, Osgood 23 saves (0-4 at CBJ); 4/9/10, Howard 22 saves (0-1 SO at CBJ); 3/17/11, MacDonald 37 saves (0-2 at CBJ);

11/18/14, Howard 28 Saves (0-5 at CBJ); 12/16/14, Howard 29 Saves (1-0 SO at DET)

HAT TRICKS

CBJ 3 4/7/06, Nash against Legace (3) (5-6 SOL at DET); 1/27/09, Nash against Osgood (3) (3-2 OTW at CBJ); 3/7/09, Nash against Osgood (2) and Conklin (1) (8-2 W at DET)

DET 3 10/22/05, Williams against Denis (3) (0-6 L at CBJ); 12/28/06, Cleary against Norrena (3) (4-7 L at CBJ); 3/19/08, Zetterberg against Norrena (3) (1-3 L at DET)

PENALTY SHOTS

CBJ 1 11/26/10, Boll unsuccessful against Howard (1-2 L at CBJ)
DET 1 4/9/10, Bertuzzi unsuccessful against Mason (0-1 SOL at CBJ)



EDMONTON OILERS

@EdmontonOilers

SV%

.909

Rogers Place / 102 St NW / Edmonton, AB T5J 448 edmontonoilers.com / p: 780.414.4000



CONNOR MCDAVID

DIRECTORY

First Season: 1979-80 Home Ice: Rogers Place

Capacity: 18,641 (opened in 2016)

Playoff Appearances: 21 (most recent, 2016-17) Stanley Cup Titles: 5 (most recent, 1990) President & General Manager: Peter Chiarelli Senior VP of Hockey Operations: Craig MacTavish

Head Coach: Todd McLellan

Assistant Coaches:

Jay Woodcroft, Jim Johnson, lan Herbers Public Relations Contact: J.J. Hebert

TV Play-by-Play: Kevin Quinn TV Color Analyst: Louie DeBrusk Radio Play-by-Play: Jack Michaels Radio Color Analyst: Bob Stauffer

2017-18 SCHEDULE

DATE HOME/AWAY START (ET) Dec. 12, 2017 at CBJ 7:00 PM Mar. 27, 2018 at EDM 9:00 PM

2016-17 SEASON

Record: 47-26-9, 103 pts. Home: 25-12-4, 54 pts. Away: 22-14-5, 49 pts.

Playoffs: Lost 4-3 (ANA) in West Semifinals

LEADERS

Points: Connor McDavid, 100 Goals: Connor McDavid, 30 Assists: Connor McDavid, 70 +/-: Connor McDavid. 27 Def. Points: Oscar Klefbom, 38

Goaltending: Cam Talbot, 42-22-8, 2.39 GAA

2016-17 RESULTS (2-0-0)

GP MIN

GΔΔ

1.00

DATE Dec. 13, 2016 Jan. 3, 2017	CB.	SULT J 3, at E CBJ 3, E			ATTN 18,34 17,169	7		Se	rgei		DERS sky / Cam Talbot sky / Cam Talbot			Can	GOAL Atkins am Ka							
GOALS BY PERIOD Columbus Edmonton	1ST 1 1	2NE		RD 3 0	0T -	Т	OTAL 6 2				SHOTS BY PERIOD Columbus Edmonton		1ST 17 15	2ND 25 23		RD 24 18	0T -	ТО	TAL 66 56			
POWER PLAY Columbus Edmonton	GOALS 4 0	5	AT	EMPT : 9 7	5		PCT 44.4 0.0				PENALTY KILLING Columbus Edmonton		7 5		ATT	EMPTS 7 9	;	10	PCT 10.0 55.6			
COLUMBUS GF Alexander Wennberg 2 Cam Atkinson 2 Sam Gagner 2 Zach Werenski 2 Matt Calvert 2	0 2 1 0	A 3 0 1 2	P +/-3 0 2 0 2 -1 2 0 1 1	PIM 0 2 2 0 0	PP 0 2 1 0	SH 0 0 0 0	GW 0 1 0 0	EN 0 0 0 0 0 0 0 0	S 5 8 4 1 5	% 0.0 25.0 25.0 0.0 20.0	EDMONTON Tyler Pitlick Oscar Klefbom Jordan Eberle Patrick Maroon Zack Kassian	GP 1 2 2 2 2	G 1 1 0 0	A I 0 0 0 1 1 1 1 1 1 1 1 1 1 1 1 1 1 1 1	1 0 1 -1	PIM 2 0 0 7 0	PP 0 0 0 0	SH 0 0 0 0	GW 0 0 0 0 0	EN 0 0 0 0 0 0 0	\$ 2 3 1 3 4	% 50.0 33.3 0.0 0.0
GOALTEND	ING	i																				

COLUMBUS.

Sergei Bobrovsky 2 120

SV%

.964

EDMONTON

Cam Talbot

GP MIN

2 116

COLUMBUS VS. EDMONTON ALL-TIME

SEASON	W-L-T/O	HOME	AWAY	GF-GA	SF-SA	PP	PK	PIM
2000-01	1-3-0-0	1-1-0-0	0-2-0-0	11-14	92-114	2-of-13	12-of-18	50-40
2001-02	1-3-0-0	0-2-0-0	1-1-0-0	5-12	98-113	2-of-18	13-of-14	68-97
2002-03	0-3-1-0	0-1-1-0	0-2-0-0	9-18	85-122	1-of-15	7-of-11	36-44
2003-04	0-1-2-1	0-0-2-0	0-1-0-1	12-14	117-132	5-of-20	15-of-16	38-48
2005-06	2-2-0	1-1-0	1-1-0	7-12	104-111	1-of-19	15-of-19	54-54
2006-07	1-3-0	0-2-0	1-1-0	7-13	100-115	3-of-15	15-of-19	91-84
2007-08	1-1-2	1-0-1	0-1-1	9-10	139-94	2-of-18	13-of-15	39-80
2008-09	2-2-0	1-1-0	1-1-0	11-15	132-86	2-of-19	8-of-12	35-49
2009-10	3-1-0	2-0-0	1-1-0	15-13	122-115	4-of-13	15-of-20	61-47
2010-11	2-2-0	2-0-0	0-2-0	11-15	143-127	1-of-18	16-of-19	59-59
2011-12	1-3-0	1-1-0	0-2-0	10-17	118-122	4-of-17	10-of-13	35-43
2012-13	1-2-0	1-1-0	0-1-0	8-12	108-68	1-of-13	9-of-9	48-18
2013-14	1-1-0	1-0-0	0-1-0	4-9	42-59	2-of-6	7-of-11	29-19
2014-15	2-0-0	1-0-0	1-0-0	7-7	51-82	1-of-5	7-of-11	29-17
2015-16	1-1-0	1-0-0	0-1-0	7-8	64-71	1-of-8	3-for-6	22-30
2016-17	2-0-0	1-0-0	1-0-0	6-2	66-56	4-of-9	7-of-7	19-23
TOTAL	21-28-3-3	14-10-3-1	7-18-0-2	139-191	1,581-1,587	36-of-226	172-220	713-752

Current Streak: Last 10 Games; Last Win:

Last Regulation Loss: Most Lopsided Win:

Most Lopsided Loss: Last Tie: Last OT Game: OT Record (W-L-T):

Most Goals Scored: Most Goals Allowed: Most Goals, Both Teams: Longest Win Streak:

Longest Pts. Streak:

Longest Pointless Streak: Longest Winless Streak: **OVERALL** 3-0-0 since 3/4/16

7-3-0 1/3/17, 3-1 at CBJ 2/2/16, 1-5 at EDM 4, 12/2/06 (4-0 at EDM) 7, 11/19/13 (0-7 at EDM) 1/18/04, 4-4 at CBJ

3/18/15, 4-3 SOW at EDM 7-3-3

6, (3/4/16, 6-3 at CBJ) 8, 1/13/03 (5-8 L at EDM) 13, 1/13/03 (5-8 L at EDM) 4, 11/16/09 - 10/28/10

4, 2x, 11/16/09 - 10/28/10 (4-0-0-0)

4, 11/9/01 - 1/13/03

12, 11/9/01 - 11/11/05 (0-8-3-1)

AT CBJ

5-0-0 since 3/5/13 8-2-0 1/3/17, 3-1 2/10/13, 1-3

3, 2x (3/4/16, most recent, 6-3)

5, 11/18/08 (2-7) 1/18/04, 4-4 3/13/15, 5-4 SOW 5-1-3 6, 3/4/16 (6-3)

7, 11/18/08 (2-7 L)
9, 5x, 3/4/16 most recent (6-3 W)
5, 2x, 3/5/13 - current most recent
5, 2x, 3/5/13 - current most recent (5-0-0-0)

3, 10/25/01 - 11/27/02

7, 10/25/01 - 11/11/05 (0-4-3-0)

AT EDM

1-0-0 since 12/13/16

3-7-0 12/13/16, 3-1 2/2/16, 1-5 4, 12/2/06 (4-0) 7, 11/19/13 (0-7)

None

3/18/15, 4-3 SOW

2-2-0

5, 1/13/03 (5-8 L) 8, 1/13/03 (5-8 L) 13, 1/13/03 (5-8 L) 2, 2/2/06 - 12/2/06

2, 2/2/06 - 12/2/06 (2-0-0-0)

6, 12/16/10 - 11/19/13

6, 2x, 12/16/10 - 11/19/13 most recent (0-6-0-0)

ALL-TIME RESULTS

at EDM 7, CBJ 0

at CBJ 4, EDM 2

2000-01	(1-3-0-0)	2001-02	(1-3-0-0)	2002-03	(0-3-1-0)	2003-04	(0-1-2-1)	2005-06	(2-2-0)	2006-0	7 (1-3-0)
11/5	EDM 4, at CBJ 2	10/25	EDM 5, at CBJ 2	11/27	EDM 3, at CBJ 1	10/30 at	EDM 4, CBJ 3 OT	11/1	at EDM 5, CBJ 1	11/10	EDM 4, at CBJ 1
1/3	at CBJ 5, EDM 2	11/2	CBJ 2, at EDM 1	1/13	at EDM 8, CBJ 5	11/25 at	CBJ 3, EDM 3 OT	11/11	EDM 3, at CBJ 1	12/2	CBJ 4, at EDM 0
1/7	at EDM 4, CBJ 2	11/9	EDM 3, at CBJ 0	3/1 at 0	CBJ 3, EDM 3 OT	1/18 at	CBJ 4, EDM 4 OT	2/2 C	BJ 2, at EDM 1 SO	1/31	at EDM 5, CBJ 2
3/26	at EDM 4, CBJ 2	3/26	at EDM 3, CBJ 1	3/28	at EDM 4, CBJ 0	3/16	at EDM 3, CBJ 2	3/11 a	t CBJ 4, EDM 3 OT	2/22	EDM 4, at CBJ 0
2007-08	(1-1-2)	2008-09	(2-2-0)	2009-10	(3-1-0)	2010-11	(2-2-0)	2011-12	(1-3-0)	2012-13	(1-2-0)
11/26	at EDM 3, CBJ 1	11/5	at CBJ 5, EDM 4	10/22	at EDM 6, CBJ 4	10/28 at	CBJ 3, EDM 2 SO	12/2	at EDM 6, CBJ 3	2/10	EDM 3, at CBJ 1
12/31	at CBJ 4, EDM 2	11/18	EDM 7, at CBJ 2	11/16 at 0	CBJ 3, EDM 2 SO	12/16	at EDM 6, CBJ 3	1/17	at CBJ 4, EDM 2	3/5 a	t CBJ 4, EDM 3 SO
3/2 at	EDM 4, CBJ 3 SO	1/20	at EDM 4, CBJ 3	1/7	CBJ 4, at EDM 2	2/5	at CBJ 4, EDM 3	3/14	at EDM 3, CBJ 0	3/28	at EDM 6, CBJ 4
3/7 ED	M 2, at CBJ 1 0T	2/26	CBJ 1, at EDM 0	3/15	at CBJ 5, EDM 3	3/3	at EDM 4, CBJ 2	3/25	EDM 6, at CBJ 3		
2013-14	(1-1-0)	2014-15	(2-0-0)	2015-16	(1-1-0)	2016-17	(2-0-0)				

12/13

1/3

CBJ 3, at EDM 1

at CBJ 3, EDM 1

SHUTOUTS

11/19

11/29

CBJ 2 12/2/06, Norrena 21 saves (4-0 at EDM); 2/26/09, Mason 19 saves (1-0 at EDM)
EDM 5 11/9/01, Salo 23 saves (0-3 at CBJ); 3/28/03, Markkanen 26 saves (0-4 at EDM);

2/2

3/4

3/13 at CBJ 5, EDM 4 SO

3/18 CBJ 4, at EDM 3 SO

2/22/07, Roloson 28 saves (0-4 at CBJ); 3/14/12, Dubnyk 22 saves (0-3 at EDM); 11/19/13, Dubnyk 14 saves (0-7 at EDM)

HAT TRICKS

CBJ 2 12/31/07, Nash against Roloson (2) and 1 EN (4-2 W at CBJ); 12/16/10, Huselius against Khabibulin (3) (3-6 L at EDM) 12/2/11, Jones against Sanford (3) (3-6 L at EDM)

PENALTY SHOTS

CBJ 3 11/26/07, Nash unsuccessful against Roloson (1-3 L at EDM); 3/3/11, Umberger unsuccessful against Dubnyk (2-4 L at EDM); 3/25/12, Nash goal against Dubnyk (3-6 L at CBJ)

at EDM 5, CBJ 1

at CBJ 6, EDM 3

EDM 0 None



FLORIDA PANTHERS

@FlaPanthers

SV%

.973 .925

37

BB&T Center / 1 Panther Pkwy. / Sunrise, FL 33323 floridapanthers.com / p: 954.835.7000



DIRECTORY

First Season: 1993-94 Home Ice: BB&T Center

Capacity: 17,040 (opened in 1998)

Playoff Appearances: 5 (most recent, 2015-16)

Stanley Cup Titles: None

President, Hockey Operations & GM: Dale Tallon

Head Coach: Bob Boughner Associate Coach: Jack Capuano Assistant Coach: Paul McFarland

Public Relations Contact: Thomas Drance

TV Play-by-Play: Steve Goldstein TV Color Analyst: Denis Potvin Radio Play-by-Play: Doug Plagens

Radio Analyst: Bill Lindsay

2017-18 SCHEDULE

DATE	HOME/AWAY	START (ET)
Nov. 2, 2017	at FLA	7:30 PM
Jan. 7, 2018	at CBJ	5:00 PM
Mar. 22, 2018	at CBJ	7:00 PM

2016-17 SEASON

Record: 35-36-11, 81 pts. Home: 19-19-3, 41 pts. Away: 16-17-8, 40 pts. Playoffs: Did not qualify

LEADERS

Points: Vincent Trocheck, 54 Goals: Jonathan Marchessault, 30 Assists: Keith Yandle, 36

+/-: Aleksander Barkov, 13

Def. Points: Keith Yandle, 41

Goaltending: James Reimer, 18-16-5, 2.53 GAA

2016-17 RESULTS (1-1-1)

GP MIN

GAA

0.96

4.12

O

OTL

0

57

VINCENT TROCHECK

DATE Nov. 26, 2016 Jan. 14, 2017 Mar 16, 2017	at F at F	SULT FLA 2, FLA 4, CBJ 2,	CBJ)	ATTN 13,57 14,79 14,92	73 95		Ro Ja	bert mes	Reimer	DERS o / Sergei Bobrovsky / Joonas Korpisalo sky / James Reimer			Ale Jar	GOAL ksand omir J h And	er E agr	•	v						
GOALS BY PERIOD	1ST	2N	ID	3R	D	ОТ	. 1	OTAL				SHOTS BY PERIOD		1ST	2NI		3R[)	ОТ	TO	ΓAL				
Columbus	2		2		2	0		6				Columbus		38	3		2		4		104				
Florida	3		2		1	0	1	6				Florida		27	3	5	24	4	3		89				
POWER PLAY	GOALS	5		ATTE	MPTS	5		PCT				PENALTY KILLING		KILLS		AT	TEI	MPTS		F	СТ				
Columbus	1				8			12.5				Columbus		7			7	7		10	0.0				
Florida	0				7			0.0				Florida		7			8	3		8	37.5				
COLUMBUS GP Cam Atkinson 3 Josh Anderson 3 Seth Jones 3 Brandon Dubinsky 3 Zach Werenski 3	G 1 1 0 0	A 1 1 2 2 0	P 2 2 2 1	+/- 0 2 1 0 2	PIM 2 2 2 2 0	PP 0 0 0 0	SH 0 0 0 0	GW 0 1 0 0	EN 0 0 0 0 0 0 0	S 9 7 8 4 6	% 11.1 14.3 0.0 0.0 16.7	FLORIDA Jaromir Jagr Jonathan Marchessault Vincent Trocheck Shawn Thornton Thomas Vanek	GP 3 3 3 1	G 2 2 1 1 0	0 0 1	2 - 2 -	3 1 I 2	PIM 2 0 0 0 0 0 0	PP 0 0 0 0 0 0 0 0	SH 0 0 0 0	GW 1 0 0 0	EN 0 0 0 0 0 0 0	\$ 8 9 7 1	% 25.0 22.2 14.3 100.0 0.0	
GOALTEND	ING																								

COLUMBUS

Sergei Bobrovsky 2 124

Joonas Korpisalo 1 58

SV%

.965

.875

FLORIDA

Roberto Luongo

James Reimer

GP MIN

1 65

2 119

0.92

Ω

0

UMBUS VS. FLORIDA ALL-TIME

... - - - 1-

SEASON	W-L-T/0	HOME	AWAY	GF-GA	SF-SA	PP	PK	PIM
2000-01	1-1-0-0	0-1-0-0	1-0-0-0	7-9	64-50	1-of-13	8-of-8	32-42
2001-02	0-1-0-0	0-0-0-0	0-1-0-0	0-2	23-29	0-of-4	2-of-2	9-13
2002-03	1-0-0-0	1-0-0-0	0-0-0-0	4-1	22-27	2-of-4	6-of-6	19-26
2003-04	0-1-0-0	0-0-0-0	0-1-0-0	0-1	42-34	0-of-4	3-of-3	11-13
2005-06	1-0-0	0-0-0	1-0-0	5-4	23-52	1-of-8	6-of-7	14-16
2006-07	DID NOT PLAY	′						
2007-08	0-1-0	0-1-0	0-0-0	2-5	36-29	1-of-6	3-of-6	17-17
2008-09	1-0-0	0-0-0	1-0-0	3-1	37-23	0-of-1	3-of-3	6-2
2009-10	1-0-0	1-0-0	0-0-0	3-0	32-32	0-of-2	3-of-3	6-14
2010-11	2-0-0	1-0-0	1-0-0	5-4	70-62	1-of-6	6-of-7	19-17
2011-12	1-0-0	1-0-0	0-0-0	4-1	29-31	1-of-5	3-of-3	8-12
2012-13	DID NOT PLAY	′						
2013-14	3-0-0	2-0-0	1-0-0	13-6	105-91	5-of-10	11-of-11	29-40
2014-15	2-1-0	1-0-0	1-1-0	7-7	76-111	0-of-5	9-of-11	31-29
2015-16	1-1-1	1-0-1	0-1-0	6-7	65-95	2-of-12	13-of-14	36-28
2016-17	1-1-1	1-0-0	0-1-1	6-6	104-89	1-of-8	7-of-7	18-20
TOTAL	15-7-0-2	9-2-0-1	6-5-0-1	65-54	728-755	15-of-88	83-of-91	255-289

Current Streak: Last 10 Games: Last Win: Last Regulation Loss:

Most Lopsided Win: Most Lopsided Loss:

Last Tie: Last OT Game: OT Record (W-L-T): Most Goals Scored: Most Goals Allowed: Most Goals, Both Teams: Longest Win Streak:

Longest Pts. Streak: Longest Pointless Streak: Longest Winless Streak:

OVERALL 1-0-0 since 3/16/17

5-3-2 3/16/17, 2-1 at CBJ 1/14/17, 3-4 at FLA

3, 5x (3/1/14 most recent, 6-3 at CBJ) 3, 5x (3/1/14 most recent, 6-3) 3, 2x (11/21/07 most recent, 2-5 at CBJ) 3, 2x (11/21/07 most recent, 2-5)

None 11/26/16, 1-2 SOL at FLA 6-2-0

7, 3/9/01 (7-6 OTW at FLA) 6, 3/9/01 (7-6 OTW at FLA) 13, 3/9/01 (7-6 OTW at FLA) 10, 3/21/09 - 12/4/14

10, 3/21/09 - 12/4/14 (10-0-0-0) 1. 7x. 1/14/17. most recent 3, 1/29/15 - 12/27/15 (0-2-0-1)

at FLA 3, CBJ 2

AT CBJ

8-0-1 since 12/9/09 8-1-1 3/16/17, 2-1 11/21/07, 2-5

None

2/27/16, 4-3 SOW 2-1-0

6, 3/1/14 (6-3 W) 5, 11/21/07 (2-5 L) 9, 3/1/14 (6-3 W) 6, 12/9/09 - 12/1/14

9, 12/9/09 - current (8-0-0-1) 1. 2x. 11/21/07. most recent 1, 3x, 12/4/15, most recent (0-0-0-1)

at CBJ 2, FLA 1

AT FLA

0-3-1 since 1/29/15 5-4-1 12/4/14, 4-3 SOW 1/14/17, 3-4 2, 3/21/09 (3-1) 2, 12/5/01 (0-2) None

11/26/16, 1-2 SOL 4-1-0 7, 3/9/01 (7-6 OTW) 6, 3/9/01 (7-6 OTW) 13, 3/9/01 (7-6 OTW) 5, 1/14/06 - 12/4/14

5, 1/14/06 - 12/4/14 (5-0-0-0) 2. 2x. 1/29/15 - 12/27/15, most recent 4, 1/29/15 - current, most recent (0-3-0-1)

ALL-TIME RESULTS

2000-01 (1-1-0 11/17 FLA 3, at CB 3/9 CBJ 7, at FLA 6	J 0 12/5 at FLA 2, CBJ 0	2002-03 (1-0-0-0) 10/19 at CBJ 4, FLA 1	2003-04 (0-1-0-0) 1/3 at FLA 1, CBJ 0	2005-06 (1-0-0) 1/14 CBJ 5, at FLA 4 OT	2006-07 (0-0-0) DID NOT PLAY
2007-08 (0-1 11/21 FLA 5, at CB		2009-10 (1-0-0) 12/9 at CBJ 3, FLA 0	2010-11 (2-0-0) 1/19 CBJ 3, at FLA 2 OT 3/29 at CBJ 3, FLA 2 SO	2011-12 (1-0-0) 3/30 at CBJ 4, FLA 1	2012-13 (0-0-0) DID NOT PLAY
2013-14 (3-0	0) 2014-15 (2-1-0)	2015-16 (1-1-1)	2016-17 (1-1-1)		
2/1 at CBJ 4, FL	1 12/1 at CBJ 2, FLA 1	12/4 FLA 2, at CBJ 1 SO	11/26 at FLA 2, CBJ 1 SO		
3/1 at CBJ 6, FL	3 12/4 CBJ 4, at FLA 3 SO	12/27 at FLA 3, CBJ 2	1/14 at FLA 4, CBJ 3		

3/16

SHUTOUTS

4/12

CBJ 12/9/09, Mason 32 saves (3-0 at CBJ)

1/29

FLA 3 11/17/00, Kidd 30 saves (0-3 at CBJ); 12/5/01, Luongo 23 saves (0-2 at FLA); 1/3/04, Luongo 42 saves (0-1 at FLA)

2/27 at CBJ 4, FLA 3 SO

HAT TRICKS

CBJ 3/9/01, Quint against Kidd (3) (7-6 OTW at FLA) 1

FLA 0 None

CBJ 3, at FLA 2

PENALTY SHOTS

CBJ None FLA O None



LOS ANGELES KINGS

@LAKings

STAPLES Center / 1111 S. Figueroa St. / Los Angeles, CA 90015 lakings.com / p: 310.535.4500



DIRECTORY

First Season: 1967-68
Home Ice: STAPLES Center
Capacity: 18,230 (opened in 1999)

Playoff Appearances: 29 (most recent, 2015-16)

Stanley Cup Titles: 2, 2012 & 2014

President: Luc Robbitaille

VP and General Manager: Rob Blake

Head Coach: John Stevens

Assistant Coaches:

Dave Lowry, Don Nachbaur, Pierre Turgeon

Public Relations Contact: Jeff Moeller

TV Play-by-Play: Alex Faust TV Color Analyst: Jim Fox

Radio Play-by-Play: Nick Nickson Radio Color Analyst: Daryl Evans

2017-18 SCHEDULE

 DATE
 HOME/AWAY
 START (ET)

 Oct. 21, 2017
 at CBJ
 7:00 PM

 Mar. 1, 2018
 at LAK
 10:30 PM

2016-17 SEASON

Record: 39-35-8, 86 pts. Home: 23-16-2, 48 pts. Away: 16-19-6, 38 pts. Playoffs: Did not qualify

LEADERS

Points: Jeff Carter, 66
Goals: Jeff Carter, 32
Assists: Anze Kopitar, 40
+/-: Drew Doughty, 8

Def. Points: Drew Doughty, 44

CW COAL

Goaltending: Jonathan Quick, 8-5-2, 2.26 GAA

2016-17 RESULTS (1-0-1)

Oct. 25, 2016 Dec. 20, 2016		at L	AK 3, BJ 3,				18,23 16,56	30		Pe	ter E	•	DERS Sergei Bobrovsky Iney / Peter Budaj			Α		artine agner							
GOALS BY PERIOD Columbus Los Angeles)	1 ST 0 0		D 3	3R	D 1 2	01 0)	OTAL 4 5				SHOTS BY PERIOD Columbus Los Angeles)	1ST 14 23		ND 17 21		13 28	OT 4 4	TO	TAL 48 76			
POWER PLAY Columbus Los Angeles	GO/	ALS 1 1		AT 1		TS 3 3			PCT 33.3 33.3				PENALTY KILLING Columbus Los Angeles	9	KILLS 2 2		AT		PTS 3 3		6	PCT 66.7 66.7			
COLUMBUS Cam Atkinson Brandon Dubinsky David Savard Brandon Saad Alexander Wennberg	2 2	G 3 0 1 0	A 0 2 2 0 1	P 3 2 2 1	+/- 0 0 2 0	PIM 0 0 2 0	PP 1 0 0 0	SH 0 0 0 0	GW 0 0 0 0 0	EN 0 0 0 0	\$ 8 4 1 2 4	% 37.5 0.0 0.0 50.0	LOS ANGELES Jeff Carter Drew Doughty Alec Martinez Tyler Toffoli Anze Kopitar	GP 2 2 2 2 2	G 2 1 1 0	A 0 1 1 2 0	P 2 2 2 2 1	+/2 1 -1 1	PIM 0 0 0 0	PP 1 0 0 0 0 0 0	SH 0 0 0 0	GW 0 0 1 0	EN 0 0 0 0	\$ 8 6 7 5 3	% 25.0 16.7 14.3 0.0 33.3
GOALTEN COLUMBUS Curtis McElhinney	GP	NG MIN 65	GA 2	G A 1.8		SO 0	w 1	L 0	OTL 0	SA 46		SV % .957	LOS ANGELES Peter Budaj	GP 2	MIN 126	GA 4	GA .		50 V	V I		TL 1	SA 48		SV % .917

W/L COALTENDEDC

Sergei Bobrovsky 1

2.94

.900

LUMBUS VS. LOS ANGELES ALL-TIME

SEASON	W-L-T/0	HOME	AWAY	GF-GA	SF-SA	PP	PK	PIM
2000-01	1-3-0-0	1-1-0-0	0-2-0-0	6-14	103-148	2-of-18	15-of-18	52-52
2001-02	1-3-0-0	0-2-0-0	1-1-0-0	6-15	85-119	0-of-16	10-of-18	69-78
2002-03	4-0-0-0	2-0-0-0	2-0-0-0	14-5	110-123	5-of-25	20-of-21	58-76
2003-04	2-1-1-0	2-0-0-0	0-1-1-0	11-10	119-130	3-of-19	7-of-10	32-52
2005-06	1-3-0	1-1-0	0-2-0	12-18	111-121	2-of-22	22-of-27	75-78
2006-07	2-2-0	2-0-0	0-2-0	8-10	104-119	1-of-20	29-of-33	107-61
2007-08	3-0-1	1-0-1	2-0-0	12-7	132-135	2-of-14	18-of-21	42-28
2008-09	2-2-0	1-1-0	1-1-0	7-10	97-110	2-of-13	11-of-12	34-36
2009-10	1-3-0	1-1-0	0-2-0	7-17	92-106	3-of-17	12-of-18	71-38
2010-11	1-2-1	0-1-1	1-1-0	14-16	118-123	0-of-12	11-of-15	42-40
2011-12	2-2-0	1-1-0	1-1-0	7-6	101-135	0-of-17	12-of-14	39-45
2012-13	0-3-0	0-1-0	0-2-0	4-8	54-76	0-of-9	7-of-10	57-46
2013-14	1-0-1	1-0-0	0-0-1	6-5	59-49	2-of-8	9-of-9	18-18
2014-15	0-2-0	0-1-0	0-1-0	5-9	50-71	1-of-4	4-of-5	20-28
2015-16	1-0-1	0-0-1	1-0-0	5-5	48-74	2-of-6	6-of-7	30-28
2016-17	1-0-1	1-0-0	0-0-1	4-5	48-76	1-of-3	2-of-3	11-11
TOTAL	23-26-1-5	14-10-0-3	9-16-1-2	128-160	1,431-1,715	26-of-223	195-of-241	757-715

Current Streak: Last 10 Games:

Last Win:

Last Regulation Loss: Most Lopsided Win:

Most Lopsided Loss:

Last Tie: Last OT Game: OT Record (W-L-T): Most Goals Scored: Most Goals Allowed:

Most Goals, Both Teams: Longest Win Streak: Longest Pts. Streak: Longest Pointless Streak:

Longest Winless Streak:

OVERALL 2-0-2 since 11/5/15

3-4-3 12/20/16, 3-2 SOW at CBJ 2/9/15, 3-4 at CBJ

4, 10/27/02 (5-1 at CBJ)

1/10/04, 2-2 at LAK 12/20/16, 3-2 SOW at CBJ

5-5-1

7, 2/8/06 (7-4 W at CBJ) 8, 11/13/05 (2-8 L at CBJ) 11, 2/8/06 (7-4 W at CBJ)

5, 3/2/02 - 3/25/03 8. 3/2/02 - 2/11/04 (7-0-1-0) 5, 2/24/01 - 2/26/02 5, 2/24/01 - 2/26/02 (0-5-0-0) 3-5-2

AT CBJ

12/20/16, 3-2 SOW 2/9/15, 3-4 4, 10/27/02 (5-1)

1-0-0 since 12/20/16

6, 4x (3/8/10 most recent, 0-6 at LAK) 6, 3x (11/13/05 most recent, 2-8)

None

12/20/16, 3-2 SOW

4-3-0

7, 2/8/06 (7-4 W) 8, 11/13/05 (2-8 L) 11, 2/8/06 (7-4 W)

4, 2x, 2/8/06 - 12/21/07, most recent 5. 2/8/06 - 2/10/08 [4-0-0-1] 2, 2x, 3/11/11 - 12/15/11, most recent 4, 1/28/10 - 12/15/11 (0-3-0-1)

10/25 at LAK 3, CBJ 2 OT

12/20 at CBJ 3, LAK 2 SO

AT LAK

1-0-1 since 11/5/15 3-5-2 11/5/15, 3-2 10/26/14, 2-5

3, 10/31/07 (4-1) 6, 3/8/10 (0-6) 1/10/04, 2-2

10/25/16, 2-3 OTL 1-2-1

5, 11/17/10 (5-3 W)

6, 3x (1/8/11 most recent, 4-6 L)

10, 1/8/11 (4-6 L) 3, 3/2/02 - 3/25/03 4, 3/2/02 - 1/10/04 (3-0-1-0)

5, 2/21/04 - 3/17/07 6, 1/10/04 - 3/17/07 (0-5-1-0)

ALL-TIME RESULTS

at CBJ 5, LAK 3

at LAK 2, CBJ 1 0T

10/26

2/9

2000-01	(1-3-0-0)	2001-02	(1-3-0-0)	2002-03	(4-0-0-0)	2003-	-04	(2-1-1-0)	2005-06	(1-3-0)	2006-07	(2-2-0)
10/9	LAK 7, at CBJ 1	10/23	LAK 7, at CBJ 1	10/27	at CBJ 5, LAK 1	1/10	CBJ 2, a	t LAK 2 OT	10/16	at LAK 3, CBJ 1	10/27	at CBJ 2, LAK 0
10/31	at CBJ 4, LAK 1	12/15	at LAK 3, CBJ 2	12/7	CBJ 4, at LAK 2	1/16	at CBJ 3	, LAK 2 OT	11/13	LAK 8, at CBJ 2	1/3	at LAK 3, CBJ 0
2/24	at LAK 3, CBJ 1	2/26	LAK 5, at CBJ 1	2/27	at CBJ 3, LAK 1	2/11	at CBJ 3	, LAK 2 OT	2/8	at CBJ 7, LAK 4	3/7 at	CBJ 3, LAK 2 OT
3/29	at LAK 3, CBJ 0	3/2	CBJ 2, at LAK 0	3/25 CI	BJ 2, at LAK 1 0T	2/21	at LA	K 4, CBJ 3	3/4	at LAK 3, CBJ 2	3/17	at LAK 5, CBJ 3
2007-08	(3-0-1)	2008-09	(2-2-0)	2009-10	(1-3-0)	2010-	11	(1-2-1)	2011-12	(2-2-0)	2012-13	(0-3-0)
10/31	CBJ 4, at LAK 1	12/6	at LAK 3, CBJ 0	10/17	at CBJ 4, LAK 1	11/17	CBJ !	5, at LAK 3	12/15	LAK 2, at CBJ 1	2/5	LAK 4, at CBJ 2
12/21	at CBJ 2, LAK 1	12/23	LAK 3, at CBJ 0	10/25	at LAK 6, CBJ 2	1/8	at LA	K 6, CBJ 4	1/7	CBJ 1, at LAK 0	2/15	at LAK 2, CBJ 1
1/3	CBJ 4, at LAK 3	12/29	CBJ 2, at LAK 0	1/28	LAK 4, at CBJ 1	2/16	LAK 4, a	t CBJ 3 SO	2/1	at LAK 3, CBJ 2	4/18	at LAK 2, CBJ 1
2/10 LA	K 3, at CBJ 2 SO	3/3	at CBJ 5, LAK 4	3/8	at LAK 6, CBJ 0	3/11	LAK	4, at CBJ 2	3/8	at CBJ 3, LAK 1		
2013-14	(1-0-1)	2014-15	(0-2-0)	2015-16	(1-0-1)	2016-	17	(1-0-1)				

SHUTOUTS

1/21

2/6

CBJ	4	3/2/02, Tugnutt 30 saves (2-0 at LAK); 10/27/06, Leclaire 38 saves (2-0 at CBJ);
		12/29/08 Mason 24 saves (2-0 at L AK): 1/7/12 Sanford 31 saves (1-0 at L AK)

at LAK 5, CBJ 2

LAK 4, at CBJ 3

11/5

3/29/01, Potvin 27 saves (0-3 at LAK); 1/3/07, Garon 26 saves (0-3 at LAK); 12/6/08, LaBarbera 23 saves (0-3 at LAK); LA 12/23/08, Quick 24 saves (0-3 at CBJ); 3/8/10, Quick 11 saves (0-6 at LAK)

12/8 LAK 3, at CBJ 2 OT

CBJ 3, at LAK 2

HAT TRICKS

CBJ 2 10/27/02, Wright against Storr (3) (5-1 W at CBJ); 2/27/03, Whitney against Storr (2) and 1 EN (3-1 W at CBJ)

11/13/05, Conroy against Denis (2) and Prusek (1) (2-8 L at CBJ); 11/13/05, Frolov against Prusek (2) and Denis (1) (2-8 L at CBJ); LA 3 3/11/11, Kopitar against Mason (2-4 L at CBJ)

PENALTY SHOTS

3/25/03, Nedorost unsuccessful against Huet (2-1 OTW at LAK); 10/25/09, Nash unsuccessful against Quick (2-6 L at LAK) **CBJ** LA 12/6/08, O'Sullivan unsuccessful against Mason (0-3 L at CBJ)



MINNESOTA WILD

@mnwild

Xcel Energy Center / 199 W. Kellogg Blvd. / St. Paul, MN 55102 minnesotawild.com / p: 651.602.6000



DIRECTORY

First Season: 2000-01 Home Ice: Xcel Energy Center Capacity: 17,954 (opened in 2000)

Playoff Appearances: 8 (most recent, 2016-17)

Stanley Cup Titles: None

General Manager & EVP: Chuck Fletcher

Head Coach: Bruce Boudreau

Assistant Coaches:

John Anderson, Darby Hendrickson

Public Relations Contact: Aaron Sickman

TV Play-by-Play: Anthony LaPanta TV Color Analyst: Mike Greenlay Radio Play-by-Play: Bob Kurtz Radio Color Analyst: Tom Reid

2017-18 SCHEDULE

 DATE
 HOME/AWAY
 START (ET)

 Oct. 14, 2017
 at MIN
 8:00 PM

 Jan. 30, 2018
 at CBJ
 7:00 PM

2016-17 SEASON

Record: 49-25-8, 106 pts. **Home:** 27-12-2, 56 pts. **Away:** 22-13-6, 50 pts.

Playoffs: Lost 4-1 (STL) in First Round

LEADERS

Points: Mikael Granlund, 69

Goals: Eric Staal, 28

Assists: Mikael Granlund, 43 +/-: Jason Zucker & Ryan Suter, 34

Def. Points: Ryan Suter, 40

Goaltending: Devan Dubnyk, 40-19-5, 2.25 GAA

2016-17 RESULTS (2-0-0)

DATE Dec. 31, 2016	Dec. 31, 2016 CBJ 4, at M				12		ATTN 19,30			-		ALTENI Robrove	DERS sky / Devan Dubnyk					OAL Atkins	nn						
Mar. 2, 2017			,	I, MIN			15,98				•		sky / Devan Dubnyk					lon Sa							
GOALS BY PERIO	D	1ST	2	ND	3R	D	ОТ	т	OTAL				SHOTS BY PERIOD		1ST	21	ND	3R	D	ОТ	TO	TAL			
Columbus		1		3		1	-		5				Columbus		21		24	2	20	-		65			
Minnesota		0		1		1	-		2				Minnesota		17		18	3	34	-		69			
POWER PLAY		GOAL	.S		ATTE	EMPTS	;		PCT				PENALTY KILLING		KILLS			ATTE	MPTS	;		РСТ			
Columbus		0				6			0.0				Columbus		6				7		8	35.7			
Minnesota		1				7			14.3				Minnesota		6				6		10	0.00			
COLUMBUS	GP	G	Α	Р	+/-	PIM	PP	SH	GW	EN	S	%	MINNESOTA	GP	G	Α	Р	+/-	PIM	PP	SH	GW	EN	S	%
Brandon Saad	2	1	2	3	2	0	0	0	1	0	8	12.5	Mikael Granlund	2	1	1	2	0	2	1	0	0	0	7	14.3
Cam Atkinson	2	2	0	2	2	0	0	0	1	0	5	40.0	Jared Spurgeon	2	0	2	2	-1	0	0	0	0	0	4	0.0
Nick Foligno	2	0	2	2	2	0	0	0	0	0	8	0.0	Jason Zucker	2	1	0	1	0	2	0	0	0	0	1	100.0
Seth Jones	2	1	0	1	1	2	0	0	0	0	5	20.0	Mikko Koivu	2	0	1	1	1	0	0	0	0	0	3	0.0
Jack Johnson	2	1	0	1	1	0	0	0	0	0	4	25.0	Charlie Coyle	2	0	0	0	-2	0	0	0	0	0	6	0.0

COLUMBUS	GP	MIN	GA	GAA	S0	W	L	OTL	SA	SV%	MINNESOTA	GP	MIN	GA	GAA	S0	W	L	OTL	SA	SV%
Sergei Bobrovsky	2	120	2	1.00	1	2	0	0	69	.971	Devan Dubnyk	2	117	5	2.57	0	0	2	0	65	.923

JMBUS VS. MINNESOTA ALL-TIME

... - - - 1-

SEASON	W-L-T/0	HOME	AWAY	GF-GA	SF-SA	PP	PK	PIM
2000-01	1-1-0-1	1-0-0-0	0-1-0-1	7-6	75-96	2-of-15	10-of-11	32-40
2001-02	1-2-1-0	0-1-1-0	1-1-0-0	7-12	92-111	5-of-21	20-of-25	69-75
2002-03	3-1-0-0	2-0-0-0	1-1-0-0	13-5	102-93	5-of-18	19-of-20	75-77
2003-04	2-2-0-0	2-0-0-0	0-2-0-0	8-9	102-117	3-of-12	20-of-20	86-61
2005-06	3-1-0	2-0-0	1-1-0	8-9	125-114	2-of-27	17-of-21	47-55
2006-07	2-1-1	2-0-0	0-1-1	11-14	108-113	4-of-19	24-of-31	76-50
2007-08	1-3-0	0-2-0	1-1-0	8-9	116-109	3-of-11	20-of-20	77-53
2008-09	1-2-1	1-1-0	0-1-1	10-12	112-104	0-of-8	13-of-16	35-21
2009-10	2-2-0	2-0-0	0-2-0	9-9	117-104	0-of-11	12-of-13	38-34
2010-11	3-1-0	1-1-0	2-0-0	13-12	117-123	0-of-8	14-of-17	82-55
2011-12	2-2-0	1-1-0	1-1-0	10-10	132-114	3-of-20	9-of-12	56-72
2012-13	1-2-0	0-1-0	1-1-0	4-8	65-91	1-of-10	6-of-9	57-46
2013-14	2-0-0	1-0-0	1-0-0	5-1	70-53	1-of-3	5-of-5	12-10
2014-15	2-0-0	1-0-0	1-0-0	6-2	49-55	2-of-4	6-of-8	16-8
2015-16	0-2-0	0-1-0	0-1-0	4-7	60-56	1-of-3	3-of-4	10-6
2016-17	2-0-0	1-0-0	1-0-0	5-2	65-69	0-of-6	6-of-7	36-34
TOTAL	28-22-1-3	17-8-1-0	11-14-0-3	128-127	1,507-1,522	32-of-196	204-of-239	804-697

Current Streak: Last 10 Games: Last Win:

Last Regulation Loss: Most Lopsided Win:

Most Lopsided Loss:

Last Tie: Last OT Game: OT Record (W-L-T): Most Goals Scored: Most Goals Allowed: Most Goals, Both Teams:

Longest Win Streak: Longest Pts. Streak: Longest Pointless Streak:

Longest Winless Streak:

OVERALL 2-0-0 since 12/31/16

7-3-0 3/2/17, 1-0 at CBJ 1/5/16, 2-4 at CBJ 5, 3/15/03 (5-0 at CBJ)

2/12/02, 3-3 at CBJ 3/15/14, 2-1 SOW at MIN

7-3-1 5, 3x (3/19/11 most recent, 5-4 OTW at MIN) 5, 2x (11/25/06 most recent, 5-3 W)

6, 4/11/09 (3-6 L at CBJ) 9, 2x (3/19/11 most recent, 5-4 OTW at MIN) 9, 4/11/09 (3-6 L) 5, 4/13/13 - 1/19/15

5. 4/13/13 - 1/19/15 (5-0-0-0) 3, 12/8/07 - 10/25/08

5, 1/17/01 - 3/10/02 (0-3-1-1)

CBJ 3, at MIN 1

AT CBJ

1-0-0 since 3/2/17 6-4-0 3/2/17, 1-0 1/5/16, 2-4 5, 3/15/03 (5-0)

5, 2x (10/14/06 most recent, 0-5 at MIN) 3, 3x (4/7/13 most recent, 0-3) 2/12/02, 3-3

12/27/10, 4-3 SOW 3-0-1

6, 4/11/09 (3-6 L) 8, 3/15/03 - 1/27/07

9. 2/12/02 - 1/27/07 (8-0-1-0) 2, 12/8/07 - 2/2/08

2, 2x, 12/8/07 - 2/2/08 most recent (0-2-0-0) 4, 2x, 10/25/08 - 1/23/10 most recent (0-3-0-1)

at CBJ 1, MIN 0

AT MIN

1-0-0 since 12/31/16 7-3-0 12/31/16, 4-2 10/22/15, 2-3 4, 11/23/07 (4-0)

5, 2x (10/14/06 most recent, 0-5)

None

3/15/14, 2-1 SOW

4-3-0

5, 3/19/11 (5-4 OTW)

5, 3x (10/14/06 most recent, 0-5 L)

9, 3/19/11 (5-4 OTW) 3, 4/13/13 - 1/19/15

3. 4/13/13 - 1/19/15 (3-0-0-0)

4, 4/6/03 - 10/29/05

ALL-TIME RESULTS

2000-01	(1-1-0-1)	2001-02	(1-2-1-0)	2002-03	(3-1-0-0)	2003-0)4 (2-2-0-0)	2005-06	(3-1-0)	2006-07	7 (2-1-1)
1/15 at C	BJ 3, MIN 0	1/18	MIN 3, at CBJ 1	1/8	CBJ 2, at MIN 1	12/20	at MIN 5, CBJ 2	10/28 a	t CBJ 2, MIN 1 SO	10/14	at MIN 5, CBJ 0
1/17 at MIN 3	3, CBJ 2 OT	2/12 at	CBJ 3, MIN 3 OT	3/15	at CBJ 5, MIN 0	1/31	at CBJ 2, MIN 1 OT	10/29	at MIN 3, CBJ 1	11/25	at CBJ 5, MIN 3
4/6 at M	IIN 3, CBJ 2	3/10	at MIN 5, CBJ 0	4/2	at CBJ 3, MIN 0	3/14	at MIN 3, CBJ 2	11/30 C	BJ 3, at MIN 2 SO	12/29 a	it MIN 4, CBJ 3 OT
		3/20	CBJ 3, at MIN 1	4/6	at MIN 4, CBJ 3	3/24	at CBJ 2, MIN 0	1/27	at CBJ 4, MIN 3	1/27	at CBJ 3, MIN 2
2007-08	(1-3-0)	2008-09	(1-2-1)	2009-10	(2-2-0)	2010-1	1 (3-1-0)	2011-12	(2-2-0)	2012-13	(1-2-0)
10/6 at M	IN 3, CBJ 2	10/25	at MIN 2, CBJ 1	10/3	at CBJ 2, MIN 1	10/16	CBJ 3, at MIN 2	10/8	at MIN 4, CBJ 2	1/29	at MIN 3, CBJ 2
11/23 CBJ	4, at MIN 0	11/15 at	MIN 3, CBJ 2 SO	12/15	at MIN 2, CBJ 1	11/6	MIN 3, at CBJ 2	11/15	MIN 4, at CBJ 2	4/7	MIN 3, at CBJ 0
12/8 MIN	2, at CBJ 1	1/10	at CBJ 4, MIN 2	1/23	at MIN 4, CBJ 2	12/27	at CBJ 4, MIN 3 SO	2/7	at CBJ 3, MIN 1	4/13	BJ 3, at MIN 2 SO
2/2 MIN	4, at CBJ 1	4/11	MIN 6, at CBJ 3	3/19	at CBJ 4, MIN 2	3/19	CBJ 5, at MIN 4 OT	2/11	CBJ 3, at MIN 1		
2013-14	(2-0-0)	2014-15	(2-0-0)	2015-16	(0-2-0)	2016-1	7 (2-0-0)				
12/6 at CI	BJ 4, MIN 0	12/31	at CBJ 3, MIN 1	10/22	At MIN 3, CBJ 2	12/31	CBJ 4, at MIN 2				

SHUTOUTS

3/15

7 1/15/01, Tugnutt 31 saves (3-0 at CBJ); 3/15/03, Denis 24 saves (5-0 at CBJ); 4/2/03, Denis 27 saves (3-0 at CBJ); **CBJ**

1/5

3/24/04, Denis 20 saves (2-0 at CBJ); 11/23/07, Leclaire 32 saves (4-0 at MIN); 12/6/13, McElhinney 20 saves (4-0 at CBJ); 3/2/17, Bobrovsky 38 saves (1-0 at CBJ)

MIN 3 3/10/02, Roloson 14 saves (0-5 at MIN); 10/14/06, Fernandez 24 saves (0-5 at MIN); 4/7/13, Backstrom 24 saves (3-0 at CBJ)

MIN 4, at CBJ 2

HAT TRICKS

CBJ 1 1/10/09. Filatov against Harding (3) (4-2 W at CBJ)

1/19

3/10/02, Gaborik against Tugnutt (3) (0-5 L at MIN); 1/5/16, Parise against Forsberg (2) and EN (2-4 L at CBJ) MIN 2

PENALTY SHOTS

CBJ 0 None

CBJ 2, at MIN 1 S0

1/29/13, Bouchard unsuccessful against Mason (2-3 at MIN); 1/29/15, Parise unsuccessful against Bobrovsky (3-1 W at MIN) MIN 2



MONTREAL CANADIENS

@CanadiensMTL

26

0 0

1.000

.812

Bell Centre / 1909 Avenue des Canadiens-de-Montreal / Montreal, QC H4B 5G0 montrealcanadiens.com / p: 514.932.2582



DIRECTORY

First Season: 1909-10 Home Ice: Bell Centre

Capacity: 21,273 (opened in 1996)

Playoff Appearances: 83 (most recent, 2016-17) Stanley Cup Titles: 24 (most recent, 1993) EVP and General Manager: Marc Bergevin

Head Coach: Claude Julien **Associate Coach:** Kirk Muller

Assistant Coaches:

Dan Lacroix, Jean-Jacques Daigneault

Public Relations Contact: Donald Beauchamp

TSN Play-by-Play: TBA TSN Color Analyst: TBA

TSN 690 Play-by-Play: Dan Robertson TSN 690 Color Analyst: Sergio Momesso

RDS Play-by-Play: Pierre Houde RDS Color Analyst: Marc Denis

98.5 FM Cogeco Play-by-Play: Martin McGuire 98.5 FM Cogeco Color Analyst: Danny Dubé

2017-18 SCHEDULE

 DATE
 HOME/AWAY
 START (ET)

 Nov. 14, 2017
 at MTL
 7:30 PM

 Nov. 27, 2017
 at MTL
 7:30 PM

 Mar. 12, 2018
 at CBJ
 7:00 PM

2016-17 SEASON

Record: 47-26-9, 103 pts. Home: 24-12-5, 53 pts. Away: 23-14-4, 50 pts.

Playoffs: Lost 4-2 (NYR) in First Round

LEADERS

Points: Max Pacioretty, 67 Goals: Max Pacioretty, 35 Assists: Alexander Radulov, 36

+/-: Paul Byron, 21

Def. Points: Shea Weber, 42

Goaltending: Carey Price, 37-20-5, 2.23 GAA

2016-17 RESULTS (2-0-1)

DATE Nov. 4, 2016 Dec. 23, 2016 Feb. 28, 2017		at C at C	BJ 10 BJ 2, ITL 1,	MTL	1		14,4 18,14 21,2	36 47		Se Se	rgei rgei	Bobrov	DERS sky / Al Montoya sky / Al Montoya Gergei Bobrovsky			Ca Br	and	OAL atkins on Sa alche	ad							
GOALS BY PERIOR Columbus Montreal	D	1ST 4 0		D 6 0	3R	D 2	01	-	TOTAL 12 2				SHOTS BY PERIOD Columbus Montreal)	1 ST 32 29		ID 32 37		R D 21 27	OT 5 4	TO	FAL 90 97				
POWER PLAY Columbus Montreal		GOALS 5 1			•	MPTS 11 7	i		PCT 45.5 14.3				PENALTY KILLING Columbus Montreal		KILLS 6 6				EMPTS 7 11	i	8	PCT 85.7 4.5				
COLUMBUS	GP	G	Α	Р	+/-	PIM	PP	SH	GW	EN	S	%	MONTREAL	GP	G	Α	Р	+/-	PIM	PP	SH	GW	EN	S	%	
Nick Foligno	3	2	3	5	2	0	1	0	0	0	4	50.0	Jeff Petry	3	1	0	1	-4	0	0	0	0	0	9	11.1	
Alexander Wennberg	q 3	0	5	5	2	0	0	0	0	0	4	0.0	Alex Galchenyuk	2	1	0	1	-2	0	1	0	1	0	5	20.0	
Cam Atkinson	3	2	1	3	0	0	2	0	1	0	13	15.4	Shea Weber	3	0	1	1	0	0	0	0	0	0	10	0.0	
Josh Anderson	3	2	1	3	4	0	0	0	0	0	4	50.0	Chris Terry	1	0	1	1	1	0	0	0	0	0	3	0.0	
Scott Hartnell	3	2	0	2	0	0	1	0	0	0	3	66.7	Mark Barberio	1	0	1	1	0	0	0	0	0	0	1	0.0	
GOALTEN	U	ING																								
COLUMBUS	GP	MIN	GA	GΑ	AA	S0	w	L	0TL	SA	1	SV%	MONTREAL	GP	MIN	GA	GA	A 9	50 V	V	LC	TL	SA		SV%	

Sergei Bobrovsky 3 184

0.65

Carey Price

Al Montoya

1 63

119

0.00

.UMBUS VS. MONTREAL ALL-TIME

... - - - 1-

SEASON	W-L-T/0	HOME	AWAY	GF-GA	SF-SA	PP	PK	PIM
2000-01	1-0-0-0	0-0-0-0	1-0-0-0	2-0	16-27	0-of-4	6-of-6	17-15
2001-02	0-2-0-0	0-1-0-0	0-1-0-0	2-7	49-42	0-of-10	4-of-5	10-20
2002-03	1-0-0-0	0-0-0-0	1-0-0-0	2-1	26-39	2-of-4	5-of-5	16-14
2003-04	0-0-1-0	0-0-0-0	0-0-1-0	1-1	36-31	1-of-3	5-of-5	15-11
2005-06	DID NOT PLA	Υ						
2006-07	0-1-0	0-1-0	0-0-0	2-3	33-28	0-of-4	5-of-7	14-8
2007-08	1-0-0	0-0-0	1-0-0	3-0	22-31	0-of-3	6-of-6	21-15
2008-09	1-0-0	1-0-0	0-0-0	3-3	28-37	0-of-8	5-of-7	14-16
2009-10	0-1-0	0-0-0	0-1-0	3-5	36-29	2-of-4	3-of-3	6-8
2010-11	1-0-0	1-0-0	0-0-0	3-0	24-29	1-of-3	3-of-3	6-6
2011-12	1-0-0	0-0-0	1-0-0	2-2	28-20	0-of-4	3-of-3	6-8
2012-13	DID NOT PLA	Υ						
2013-14	1-1-1	0-0-1	1-1-0	8-9	98-103	2-of-17	8-of-11	34-46
2014-15	0-3-0	0-2-0	0-1-0	5-11	75-82	1-of-7	8-of-12	36-28
2015-16	2-1-0	1-0-0	1-1-0	11-6	74-90	2-of-6	610-of-13	29-30
2016-17	2-0-1	2-0-0	0-0-1	12-2	90-97	5-of-11	6-of-7	16-24
TOTAL	11-9-1-2	5-4-0-1	6-5-1-1	59-50	635-685	16-of-88	77-of-93	240-249

Current Streak: Last 10 Games: Last Win: **Last Regulation Loss:** Most Lopsided Win: Most Lopsided Loss: Last Tie: Last OT Game: OT Record (W-L-T): Most Goals Scored:

Most Goals Allowed: Most Goals, Both Teams: Longest Win Streak: Longest Pts. Streak: Longest Pointless Streak: Longest Winless Streak:

OVERALL 4-0-1 since 1/25/16

5-4-1 12/23/16, 2-1 at CBJ 12/1/15, 1-2 at MTL 10, 11/4/16 (10-0 at CBJ) 3, 2x (2/26/15 most recent, 2-5 at CBJ) 3, 2/26/15 (2-5)

11/11/03, 1-1 at MTL 2/28/17, 0-1 OTL at MTL 3-2-1

10, 11/4/16 (10-0 W at CBJ) 5, 3x (2/26/15 most recent, 2-5 L at CBJ) 5, 2/26/15 (2-5 L) 10, 11/4/16 (10-0 W at CBJ) 4, 1/25/16 - 12/23/16

5, 1/25/16 - current, (4-0-0-1) 4, 1/14/15 - 12/1/15

4, 1/14/15 - 12/1/15 (0-4-0-0)

AT CBJ

3-0-0 since 1/25/16 5-4-1 12/23/16, 2-1 2/26/15, 2-5 10, 11/4/16 (10-0)

None 11/15/13, 2-3 SOL 1-1-0

10, 11/4/16 (10-0 W) 10, 11/4/16 (10-0 W) 3, 1/25/16 - current

3, 2x, 1/25/16 - current, most recent (3-0-0-0) 2, 2x, 1/14/15 - 2/26/15, most recent 3, 11/15/13 - 2/26/15 (0-2-0-1)

AT MTL

1-0-1 since 1/26/16 4-4-2 1/26/16, 5-2 12/1/15, 1-2

3, 2x (1/26/16 most recent, 5-2)

3, 4/6/02 (1-4) 11/11/03, 1-1 2/28/17, 0-1 OTL 2-1-1

5, 1/26/16 (5-2 W)

5, 2x (10/17/13 most recent, 3-5 L) 8, 2x (10/17/13 most recent, 3-5 L) 1, 6x, 1/26/16, most recent

3, 2/13/03 - 2/23/08 (2-0-1-0) 2, 2/21/15 - 12/1/15

2, 2/21/15 - 12/1/15 (0-2-0-0)

ALL-TIME RESULTS

2000-01	1 (1-0-0-0)	2001-02 (0-2-0-0)	2002-03 (1-0-0-0)	2003-04 (0-0-1-0)	2005-06 (0-0-0)	2006-07 (0-1-0)
12/18	CBJ 2, at MTL 0	10/12 MTL 3, at CBJ 1	2/13 CBJ 2, at MTL 1 0T	11/11 CBJ 1, at MTL 1 OT	DID NOT PLAY	2/18 MTL 3, at CBJ 2
		4/6 at MTL 4, CBJ 1				
2007-08	3 (1-0-0)	2008-09 (1-0-0)	2009-10 (0-1-0)	2010-11 (1-0-0)	2011-12 (1-0-0)	2012-13 (0-0-0)
2/23	CBJ 3, at MTL 0	11/7 at CBJ 4, MTL 3 S0	11/24 at MTL 5, CBJ 3	11/2 at CBJ 3, MTL 0	12/6 CBJ 3, at MTL 2 SO	DID NOT PLAY
2013-14	(1-1-1)	2014-15 (0-3-0)	2015-16 (2-1-0)	2016-17 (2-0-1)		
10/17	at MTL 5, CBJ 3	1/14 MTL 3, at CBJ 2	12/1 at MTL 2, CBJ 1	11/4 at CBJ 10, MTL 0		
11/15 M	ATL 3, at CBJ 2 SO	2/21 at MTL 3, CBJ 1	1/25 at CBJ 5, MTL 2	12/23 at CBJ 2, MTL 1		
3/20	CBJ 3, at MTL 2	2/26 MTL 5, at CBJ 2	1/26 CBJ 5, at MTL 2	2/28 at MTL 1, CBJ 0 OT		

SHUTOUTS

12/18/00, Tugnutt 27 saves (2-0 at MTL); 2/23/08, Leclaire 31 saves (3-0 at MTL); 11/2/10, Garon 29 saves (3-0 at CBJ); **CBJ** 4 11/4/16, Bobrovsky 30 saves (10-0 at CBJ)

MTL 2/28/17, Price 26 saves (0-1 OT at MTL) 1

HAT TRICKS

CBJ 1/25/16, Cam Atkinson against Condon (3) (5-2 W at CBJ) 1

MTL 0 None

PENALTY SHOTS

CBJ

MTL 3/20/14, Eller unsuccessful against Bobrovsky (3-2 W at MTL)



NASHVILLE PREDATORS

@PredsNHL

Bridgestone Arena / 501 Broadway / Nashville, TN 37203 nashvillepredators.com / p: 615.770.2100



DIRECTORY

First Season: 1998-99 Home Ice: Bridgestone Arena Capacity: 17,113 (opened in 1996)

Playoff Appearances: 10 (most recent, 2016-17)

Stanley Cup Titles: None

Pres. of Hockey Operations and GM: David Poile

Head Coach: Peter Laviolette
Associate Coach: Kevin McCarthy
Assistant Coach: Dan Muse

Public Relations Contact: Kevin Wilson

TV Play-by-Play: Willy Daunic TV Color Analyst: Chris Mason Radio Play-by-Play: Pete Weber

Radio Color Analysts: Hal Gill / Brent Peterson

2017-18 SCHEDULE

 DATE
 HOME/AWAY
 START (ET)

 Nov. 7, 2017
 at CBJ
 7:00 PM

 Apr. 7, 2018
 at NSH
 8:00 PM

2016-17 SEASON

Record: 41-29-12, 94 pts. Home: 24-9-8, 56 pts. Away: 17-20-4, 38 pts.

Playoffs: Lost 4-2 (PIT) in Stanley Cup Final

LEADERS

Points: Viktor Arvidsson & Ryan Johansen, 61 Goals: Filip Forsberg & Viktor Arvidsson, 31

Assists: Ryan Johansen, 47

+/-: Ryan Ellis, 17

Def. Points: Roman Josi, 49

Goaltending: Pekka Rinne, 31-19-9, 2.42 GAA

2016-17 RESULTS (0-2-0)

DATE Jan. 26, 2017 Feb. 19, 2017	at N	SULT ISH 4, H 4, at				ATTN 17,11 17,89	3		Pel	kka		DERS Sergei Bobrovsky Sergei Bobrovsky			Cra	•	AL Smith							
GOALS BY PERIOD Columbus	1ST 1	2N	D 2	3R	D	01		OTAL 6				SHOTS BY PERIOD Columbus		1 ST 33	2N 1		3R	D	0T	TO	TAL 71			
Nashville	1		4		3	-		8				Nashville		16	3	0	1	8	-		64			
POWER PLAY Columbus Nashville	GOALS 0 1	5			3 3	5		PCT 0.0 33.3				PENALTY KILLING Columbus Nashville		KILLS 2 3				MPTS 3 3	;	6	PCT 86.7 00.0			
COLUMBUS GP	G	A	Р	+/-	PIM	PP	SH	GW	EN	S	%	NASHVILLE	GP	G	A	P	+/-	PIM	PP	SH	GW	EN	s	%
Zach Werenski 2	2	3	5	4	0	0	0	0	0	6	33.3	Mattias Ekholm	2	1	2	3	3	0	0	0	1	0	8	12.5
Seth Jones 2	0	4	4	2	0	0	0	0	0	5	0.0	Mike Fisher	2	0	3	3	2	2	0	0	0	0	3	0.0
Brandon Saad 2	2	0	2	4	0	0	0	0	0	6	33.3	P.K. Subban	2	0	3	3	2	0	0	0	0	0	6	0.0
Alexander Wennberg 2	0	2	2	1	0	0	0	0	0	3	0.0	Craig Smith	2	2	0	2	1	0	0	0	1	0	9	22.2
Ryan Murray 2	1	0	1	-1	2	0	0	0	0	2	50.0	Calle Jarnkrok	2	2	0	2	0	0	1	0	0	0	3	66.7
GOALTEND	ING																							
COLUMBUS GF	MIN	GA	G/	AA	S0	W	L	OTL	SA		SV%	NASHVILLE	GP	MIN	GA	GA	A 5	60 V	V	L C	TL	SA		SV%
Sergei Bobrovsky 2	117	8	4.	11	0	0	2	0	64		.875	Juuse Saros Pekka Rinne	1 1	60 60	3 3	3.00 3.0		0	-	0 0	0 0	38 33		.921 .909

LUMBUS VS. NASHVILLE ALL-TIME

SEASON	W-L-T/0	HOME	AWAY	GF-GA	SF-SA	PP	PK	PIM
2000-01	3-2-0-0	1-1-0-0	2-1-0-0	15-10	136-149	2-of-20	21-of-26	71-63
2001-02	2-2-0-1	2-0-0-1	0-2-0-0	9-10	126-133	2-of-24	21-of-22	103-90
2002-03	1-3-1-0	1-1-0-0	0-2-1-0	6-15	102-168	2-of-17	17-of-23	72-62
2003-04	2-4-0-0	1-2-0-0	1-2-0-0	17-21	181-192	6-of-27	29-of-33	159-141
2005-06	3-5-0	2-2-0	1-3-0	23-34	242-267	7-of-45	52-of-68	148-108
2006-07	0-7-1	0-3-1	0-4-0	12-27	245-203	3-of-38	33-of-40	116-124
2007-08	1-6-1	1-3-0	0-3-1	11-24	280-231	4-of-30	33-of-39	142-120
2008-09	3-2-1	3-0-0	0-2-1	17-19	179-164	3-of-20	22-of-23	72-68
2009-10	1-1-4	1-1-1	0-0-3	13-16	173-210	5-of-21	22-of-24	46-40
2010-11	2-3-1	2-0-1	0-3-0	13-14	183-155	4-of-23	17-of-19	56-62
2011-12	1-4-1	0-2-1	1-2-0	15-23	182-175	6-of-22	8-of-17	63-70
2012-13	4-1-0	2-0-0	2-1-0	14-12	167-152	5-of-12	3-of-6	33-60
2013-14	1-1-0	0-1-0	1-0-0	1-4	55-57	0-of-7	3-of-4	13-19
2014-15	0-2-0	0-1-0	0-1-0	2-7	53-77	2-of-6	8-of-8	16-12
2015-16	1-1-0	1-0-0	0-1-0	5-5	37-87	0-of-2	5-of-6	14-6
2016-17	0-2-0	0-1-0	0-1-0	6-8	71-64	0-of-3	2-of-3	8-10
TOTAL	25-46-1-10	17-18-0-5	8-28-1-5	179-249	2,412-2,484	51-of-317	296-361	1,132-1,055

Current Streak: Last 10 Games: Last Win: Last Regulation Loss: Most Lopsided Win: Most Lopsided Loss: Last Tie: Last OT Game: OT Record (W-L-T): Most Goals Scored: Most Goals Allowed: Most Goals. Both Teams: Longest Win Streak: Longest Pts. Streak: Longest Pointless Streak:

Longest Winless Streak:

OVERALL 0-3-0 since 3/26/16 4-6-0 11/20/15, 4-0 at CBJ 2/19/17, 3-4 at CBJ 4, 3x (11/20/15, most recent 4-0 at CBJ) 5, 2x (1/21/06 most recent, 2-7 at NSH) 11/16/02, 1-1 at NSH 1/19/13, 3-2 SOW at NSH 6-10-1 5, 4x (12/22/11 most recent, 5-6 L at NSH) 7, 2x (1/21/06 most recent, 2-7 L at NSH) 11. 12/22/11 (5-6 L at NSH) 3, 2/16/04 - 10/26/05 5. 12/31/09 - 12/1/10 (2-0-0-3) 6, 2x, 11/15/06 - 1/18/07, most recent 12, 11/15/06 - 12/27/07 (0-10-0-2)

AT CR I 0-1-0 since 2/19/17 4-5-1 11/20/15, 4-0 2/19/17, 3-4 4, 2x, (11/20/15, most recent 4-0) 4, 3x (12/22/14 most recent, 1-5) None 12/8/11, 3-4 OTL 3-5-0 5, 10/17/08 (5-3 W)

6, 1/29/04 (4-6 L) 10. 1/29/04 (4-6 L) 3, 10/17/08 - 3/31/09 5, 12/31/09 - 2/22/11 (3-0-0-2) 3, 11/15/06 - 1/13/07 6, 11/15/06 - 12/23/07 (0-5-0-1) **AT NSH** 0-3-0 since 11/29/14

4-6-0 3/8/14, 1-0 1/26/17, 3-4 4, 11/16/00 (5-1)

5, 2x (1/21/06 most recent, 2-7) 11/16/02, 1-1

1/19/13, 3-2 SOW 3-5-1

5, 3x (12/22/11 most recent, 5-6 L) 7, 2x (1/21/06 most recent, 2-7 L)

11, 12/22/11 (5-6 L) 2, 4/4/13 - 3/8/14 4. 4/4/09 - 3/20/10 (0-0-0-4) 5, 12/27/07 - 3/05/09 17, 11/18/06 - 4/8/11 (0-12-0-5)

ALL-TIME RESULTS

(1-1-0)

NSH 4, at CBJ 0

CBJ 1, at NSH 0

2014-15

11/29

12/22

2000-01 (3-2-0-0)	2001-02 (2-2-0-1)	2002-03 (1-3-1-0)	2003-04 (2-4-0-0)	2005-06 (3-5-0)	2006-07 (0-7-1)
11/16 CBJ 5, at NSH 1	11/17 at NSH 3, CBJ 2	11/16 CBJ 1, at NSH 1 OT	10/18 at NSH 3, CBJ 2	10/26 at CBJ 3, NSH 2 0T	11/15 NSH 5, at CBJ 4
2/8 at NSH 3, CBJ 1	1/6 at CBJ 4, NSH 3	1/6 NSH 5, at CBJ 1	11/26 at NSH 4, CBJ 2	11/23 NSH 4, at CBJ 2	11/18 at NSH 4, CBJ 2
2/10 at CBJ 3, NSH 2	1/19 at NSH 2, CBJ 1	1/30 at CBJ 2, NSH 1	12/4 NSH 4, at CBJ 2	12/17 at NSH 7, CBJ 3	11/20 NSH 3, at CBJ 1
3/1 CBJ 5, at NSH 2	2/9 NSH 1, at CBJ 0 0T	2/8 at NSH 3, CBJ 2	1/29 NSH 6, at CBJ 4	12/23 NSH 5, at CBJ 4	1/12 at NSH 2, CBJ 0
3/19 NSH 2, at CBJ 1	4/4 at CBJ 2, NSH 1	2/25 at NSH 5, CBJ 0	2/16 at CBJ 4, NSH 2	1/21 at NSH 7, CBJ 2	1/13 NSH 4, at CBJ 1
			3/27 CBJ 3, at NSH 2 OT	1/28 at CBJ 4, NSH 3	1/18 at NSH 4, CBJ 0
				2/11 at NSH 5, CBJ 2	2/25 NSH 4, at CBJ 3 SO
				4/3 CBJ 3, at NSH 1	3/10 at NSH 2, CBJ 1
2007-08 (1-6-1)	2008-09 (3-2-1)	2009-10 (1-1-4)	2010-11 (2-3-1)	2011-12 (1-4-1)	2012-13 (4-1-0)
2007-08 (1-6-1) 11/10 at NSH 4, CBJ 3 SO	2008-09 (3-2-1) 10/17 at CBJ 5, NSH 3	2009-10 (1-1-4) 11/21 at NSH 4, CBJ 3 SO	2010-11 (2-3-1) 11/22 at CBJ 2, NSH 0	2011-12 (1-4-1) 10/7 NSH 3, at CBJ 2	2012-13 (4-1-0) 1/19 CBJ 3, at NSH 2 SO
11/10 at NSH 4, CBJ 3 SO	10/17 at CBJ 5, NSH 3	11/21 at NSH 4, CBJ 3 SO	11/22 at CBJ 2, NSH 0	10/7 NSH 3, at CBJ 2	1/19 CBJ 3, at NSH 2 SO
11/10 at NSH 4, CBJ 3 SO 11/12 NSH 4, at CBJ 1	10/17 at CBJ 5, NSH 3 10/18 at NSH 6, CBJ 3	11/21 at NSH 4, CBJ 3 SO 12/10 at NSH 4, CBJ 3 SO	11/22 at CBJ 2, NSH 0 12/1 NSH 4, at CBJ 3 SO	10/7 NSH 3, at CBJ 2 11/19 CBJ 4, at NSH 3 OT	1/19 CBJ 3, at NSH 2 SO 3/19 at CBJ 4, NSH 3
11/10 at NSH 4, CBJ 3 SO 11/12 NSH 4, at CBJ 1 12/23 NSH 3, at CBJ 1	10/17 at CBJ 5, NSH 3 10/18 at NSH 6, CBJ 3 12/11 at CBJ 2, NSH 1 SO	11/21 at NSH 4, CBJ 3 SO 12/10 at NSH 4, CBJ 3 SO 12/14 NSH 5, at CBJ 3	11/22 at CBJ 2, NSH 0 12/1 NSH 4, at CBJ 3 SO 1/2 at NSH 4, CBJ 1	10/7 NSH 3, at CBJ 2 11/19 CBJ 4, at NSH 3 0T 12/8 NSH 4, at CBJ 3 0T	1/19 CBJ 3, at NSH 2 SO 3/19 at CBJ 4, NSH 3 3/23 at NSH 5, CBJ 2
11/10 at NSH 4, CBJ 3 SO 11/12 NSH 4, at CBJ 1 12/23 NSH 3, at CBJ 1 12/27 at NSH 4, CBJ 3	10/17 at CBJ 5, NSH 3 10/18 at NSH 6, CBJ 3 12/11 at CBJ 2, NSH 1 SO 3/05 at NSH 4, CBJ 2	11/21 at NSH 4, CBJ 3 SO 12/10 at NSH 4, CBJ 3 SO 12/14 NSH 5, at CBJ 3 12/31 NSH 2, at CBJ 1 OT	11/22 at CBJ 2, NSH 0 12/1 NSH 4, at CBJ 3 SO 1/2 at NSH 4, CBJ 1 2/22 at CBJ 4, NSH 0	10/7 NSH 3, at CBJ 2 11/19 CBJ 4, at NSH 3 OT 12/8 NSH 4, at CBJ 3 OT 12/22 at NSH 6, CBJ 5	1/19 CBJ 3, at NSH 2 SO 3/19 at CBJ 4, NSH 3 3/23 at NSH 5, CBJ 2 4/4 CBJ 3, at NSH 1
11/10 at NSH 4, CBJ 3 SO 11/12 NSH 4, at CBJ 1 12/23 NSH 3, at CBJ 1 12/27 at NSH 4, CBJ 3 1/12 at CBJ 2, NSH 1 SO	10/17 at CBJ 5, NSH 3 10/18 at NSH 6, CBJ 3 12/11 at CBJ 2, NSH 1 SO 3/05 at NSH 4, CBJ 2 3/31 at CBJ 2, NSH 1 4/4 at NSH 5, CBJ 4 SO	11/21 at NSH 4, CBJ 3 SO 12/10 at NSH 4, CBJ 3 SO 12/14 NSH 5, at CBJ 3 12/31 NSH 2, at CBJ 1 OT 1/26 at CBJ 3, NSH 2	11/22 at CBJ 2, NSH 0 12/1 NSH 4, at CBJ 3 SO 1/2 at NSH 4, CBJ 1 2/22 at CBJ 4, NSH 0 2/27 at NSH 3, CBJ 2	10/7 NSH 3, at CBJ 2 11/19 CBJ 4, at NSH 3 OT 12/8 NSH 4, at CBJ 3 OT 12/22 at NSH 6, CBJ 5 1/19 NSH 3, at CBJ 0	1/19 CBJ 3, at NSH 2 SO 3/19 at CBJ 4, NSH 3 3/23 at NSH 5, CBJ 2 4/4 CBJ 3, at NSH 1

SHUTOUTS

2013-14

11/27

3/8

CBJ 4 11/22/10, Mason 27 saves (2-0 at CBJ); 2/22/11, Mason 20 saves (4-0 at CBJ); 3/8/14, Bobrovsky 28 saves (1-0 at NSH); 11/20/15, Bobrovsky 39 saves (4-0 at CBJ)

(1-1-0)

at CBJ 4, NSH 0

at NSH 5, CBJ 1

2016-17

1/26

2/19

(0-2-0)

at NSH 4, CBJ 3

at CBJ 3, NSH 4

9 **NSH** 2/9/02, Vokoun 25 saves (0-1 OT at CBJ); 2/25/03, Vokoun 19 saves (0-5 at NSH); 1/12/07, Vokoun 22 saves (0-2 at NSH); 1/18/07, Mason 33 saves (0-4 at NSH); 3/25/08, Ellis 36 saves (0-3 at NSH); 3/28/08, Ellis 43 saves (0-2 at CBJ); 3/20/10, Rinne 33 saves (0-1 OT at NSH); 1/19/12, Rinne 38 saves (0-3 at CBJ); 11/27/13, Mazanec 19 saves (0-4 at CBJ)

HAT TRICKS

CBJ 2 2/10/01, Sanderson against Dunham (3) (3-2 W at CBJ); 12/22/11, Carter against Rinne (3) (5-6 L at NSH) 12/14/09, Sullivan against Mason (3) (3-5 L at CBJ) **NSH** 1

2015-16

11/20

3/26

PENALTY SHOTS

3/19/01, Vyborny goal against Vokoun (1-2 L at CBJ); 12/17/05, Vyborny goal against Vokoun (3-7 L at NSH); **CBJ** 3 1/21/06, Letowski unsuccessful against Vokoun (2-7 L at NSH)

NSH 1 12/23/05, Sullivan unsuccessful against Denis (4-5 L at CBJ)

(0-2-0)

at NSH 2, CBJ 1

NSH 5, at CBJ 1



NEW JERSEY DEVILS

@NJDevils

Prudential Center / 25 Lafayette St. / Newark, NJ 07102 newjerseydevils.com / p: 973.757.6100



DIRECTORY

First Season: 1974-75

(Relocated from Denver in 1982) Home Ice: Prudential Center Capacity: 17,625 (opened in 2007)

Playoff Appearances: 22 (most recent, 2011-12) Stanley Cup Titles: 3 (most recent, 2003)

EVP & General Manager: Ray Shero

Head Coach: John Hynes **Assistant Coaches:**

Geoff Ward, Alain Nasreddine, Ryan Clowe **Public Relations Contact:** Peter Albietz

TV Play-by-Play: Steve Cangialosi
TV Color Analyst: Ken Daneyko
Radio Play-by-Play: Matt Loughlin

2017-18 SCHEDULE

DATE	HOME/AWAY	START (ET)
Dec. 5, 2017	at CBJ	7:00 PM
Dec. 8, 2017	at NJD	7:00 PM
Feb. 10, 2018	at CBJ	7:00 PM
Feb. 20, 2018	at NJD	7:00 PM

2015-16 SEASON

Record: 28-40-14, 70 pts. Home: 16-17-8, 40 pts. Away: 12-23-6, 30 pts. Playoffs: Did not qualify

LEADERS

Points: Kyle Palmieri & Taylor Hall, 53

Goals: Kyle Palmieri, 26 Assists: Taylor Hall, 33 +/-: Stefan Noesen, 4

Def. Points: Damon Severson, 31

Goaltending: Cory Schneider, 20-27-11, 2.82 GAA

2016-17 RESULTS (3-1-0)

Mar. 19, 2017 CBJ 4, at NJD 1 14,254 Sergei Bobrovsky / Cory Schneider Boone Jenner GOALS BY PERIOD 1ST 2ND 3RD OT TOTAL SHOTS BY PERIOD 1ST 2ND 3RD OT TOTAL Columbus 2 3 5 - 10 Columbus 32 39 35 - 106 New Jersey 2 2 2 2 - 6 New Jersey 39 45 35 - 119	
Columbus 2 3 5 - 10 Columbus 32 39 35 - 106	
POWER PLAY GOALS ATTEMPTS PCT PENALTY KILLING KILLS ATTEMPTS PCT Columbus 0 6 0.0 Columbus 7 9 77.8	
New Jersey 2 9 22.2 New Jersey 6 6 100.0	
COLUMBUS GP G A P +/- PIM PP SH GW EN S % NEWJERSEY GP G A P +/- PIM PP SH GW EN S	%
Boone Jenner 4 3 0 3 4 4 0 1 2 1 13 23.1 Adam Henrique 4 1 2 3 -1 4 1 0 0 0 6	16.7
Oliver Bjorkstrand 3 2 1 3 3 0 0 0 1 0 4 50.0 Taylor Hall 4 2 0 2 -2 0 0 0 0 1 20	10.0
Brandon Dubinsky 4 1 2 3 4 10 0 0 0 0 6 16.7 Travis Zajac 4 1 1 2 -3 0 1 0 0 0 5	20.0
Sam Gagner 4 1 2 3 2 2 0 0 0 0 2 50.0 Jacob Josefson 1 1 0 1 1 2 0 0 1 0 2	50.0
Cam Atkinson 4 1 1 2 1 2 0 0 0 1 13 7.7 Seth Helgeson 1 1 0 1 2 5 0 0 0 0 1	100.0
GOALTENDING	
COLUMBUS GP MIN GA GAA SO W L OTL SA SV% NEW JERSEY GP MIN GA GAA SO W L OTL SA	SV%
Sergei Bobrovsky 4 239 5 1.25 2 3 1 0 118 .958 Keith Kinkaid 1 60 1 1.00 0 0 1 0 24	.958

UMBUS VS. NEW JERSEY ALL-TIME

... . -.-

SEASON	W-L-T/0	HOME	AWAY	GF-GA	SF-SA	PP	PK	PIM
2000-01	0-1-1-0	0-1-0-0	0-0-1-0	5-8	39-75	0-of-8	5-of-9	25-33
2001-02	1-0-0-0	1-0-0-0	0-0-0-0	3-1	23-30	0-of-0	1-of-1	9-7
2002-03	1-1-0-0	1-0-0-0	0-1-0-0	6-5	49-65	3-of-11	12-of-12	34-32
2003-04	0-1-0-0	0-1-0-0	0-0-0-0	3-4	31-39	1-of-5	2-of-3	11-15
2005-06	1-0-0	1-0-0	0-0-0	3-2	39-30	1-of-5	7-of-7	21-17
2006-07	0-1-0	0-0-0	0-1-0	0-1	22-21	0-of-4	5-of-5	27-15
2007-08	DID NOT PLAY	Y						
2008-09	0-1-0	0-1-0	0-0-0	1-2	27-28	0-of-3	0-of-1	2-of-6
2009-10	0-1-0	0-0-0	0-1-0	3-6	22-30	0-of-3	3-of-6	19-23
2010-11	0-1-0	0-1-0	0-0-0	0-3	13-31	0-of-1	4-of-4	8-0
2011-12	0-0-1	0-0-0	0-0-1	1-1	36-24	0-of-6	3-of-3	6-12
2012-13	DID NOT PLAY	Y						
2013-14	3-1-0	2-0-0	1-1-0	12-11	96-111	1-of-12	9-of-12	32-30
2014-15	2-2-0	1-1-0	1-1-0	8-9	122-97	2-of-13	13-of-17	48-38
2015-16	4-1-0	2-0-0	2-1-0	18-8	125-130	2-of-14	17-of-20	49-33
2016-17	3-1-0	1-1-0	2-0-0	10-6	106-119	0-of-6	7-of-9	31-19
TOTAL	15-12-1-1	9-6-0-0	6-6-1-1	73-67	750-830	10-of-91	88-of-109	322-280

Current Streak: Last 10 Games: Last Win: **Last Regulation Loss:** Most Lopsided Win:

Most Lopsided Loss: Last Tie: Last OT Game: OT Record (W-L-T): Most Goals Scored: Most Goals Allowed: Most Goals, Both Teams: Longest Win Streak: Longest Pts. Streak: Longest Pointless Streak: Longest Winless Streak:

3-0-0 since 3/5/17 8-2-0 3/19/17, 4-1 at NJD

OVERALL

2/4/17, 1-5 at CBJ 5, 2/25/16 (6-1 at CBJ) 4, 2/4/17 (1-5 at CBJ) 12/27/00, 2-2 at NJD 3/31/15, 3-2 OTW at CBJ

3-1-1

6, 2x (3/19/16 most recent, 6-3 W at CBJ) 6, 2x (3/23/10 most recent, 3-6 L at NJD)

9, 4x (3/19/16 most recent, 6-3 W at CBJ)

6, 3/6/15 - 3/19/16 6, 3/6/15 - 3/19/16 (6-0-0-0)

4, 10/28/06 - 3/20/11

5, 10/28/06 - 11/23/11 (0-4-0-1)

AT CBJ

1-0-0 since 3/7/17 6-4-0 3/7/17, 2-0 2/4/17, 1-5 5, 2/25/16 (6-1) 4, 2/4/17 (1-5) None

3/31/15, 3-2 OTW 2-0-0

6, 2x (3/19/16 most recent, 6-3 W)

6, 12/31/00 (3-6 L) 9, 3x (3/19/16 most recent, 6-3 W)

3, 3/31/15 - 3/19/16 3, 3/31/15 - 3/19/16 (3-0-0-0) 2, 1/16/09 - 3/20/11

2, 1/16/09 - 3/20/11 (0-2-0-0)

AT NJD

2-0-0 since 3/5/17 6-3-1 3/19/17, 4-1 3/20/16, 1-2

3, 2x (3/19/17 most recent, 4-1) 3, 2x, (2/27/14 most recent, 2-5)

12/27/00, 2-2 12/27/13, 2-1 SOW

1-1-1

4, 3/19/17 (4-1 W) 6, 3/23/10 (3-6 L) 9, 3/23/10 (3-6 L) 3, 3/6/15 - 11/25/15

3, 3/6/15 - 11/25/15 (3-0-0-0) 3, 10/12/02 - 3/23/10

5, 12/27/00 - 11/23/11 (0-3-1-1)

ALL-TIME RESULTS

2000-01 (0-1-1-0)	2001-02 (1-0-0-0)	2002-03 (1-1-0-0)	2003-04 (0-1-0-0)	2005-06 (1-0-0)	2006-07 (0-1-0)
12/27 CBJ 2, at NJD 2 OT	12/10 at CBJ 3, NJD 1	10/12 at NJD 3, CBJ 2	1/27 NJD 4, at CBJ 3	12/11 at CBJ 3, NJD 2 OT	10/28 at NJD 1, CBJ 0
12/31 NJD 6, at CBJ 3		12/12 at CBJ 4, NJD 2			
2007-08 (0-0-0)	2008-09 (0-1-0)	2009-10 (0-1-0)	2010-11 (0-1-0)	2011-12 (0-0-1)	2012-13 (0-0-0)
DID NOT PLAY	1/16 NJD 2, at CBJ 1	3/23 at NJD 6, CBJ 3	3/20 NJD 3, at CBJ 0	11/23 at NJD 2, CBJ 1 SO	DID NOT PLAY
2013-14 (3-1-0)	2014-15 (2-2-0)	2015-16 (4-1-0)	2016-17 (3-1-0)		
10/22 at CBJ 4, NJD 1	11/1 at NJD 3, CBJ 2	10/27 CBJ 3, at NJD 1	2/4 NJD 5, at CBJ 1		
12/10 at CBJ 5, NJD 4	2/28 NJD 2, at CBJ 0	11/25 CBJ 2, at NJD 1	3/5 CBJ 3, at NJD 0		
12/27 CBJ 2, at NJD 1 SO	3/6 CBJ 3, at NJD 2	2/25 at CBJ 6, NJD 1	3/7 at CBJ 2, NJD 0		
2/27 at NJD 5, CBJ 2	3/31 at CBJ 3, NJD 2 0T	3/19 at CBJ 6, NJD 3	3/19 CBJ 4, at NJD 1		
		3/20 at NJD 2, CBJ 1			

SHUTOUTS

3/5/17, Bobrovsky 20 saves (3-0 at NJD); 3/7/17, Bobrovsky 33 saves (2-0 at CBJ) **CBJ** 2 NJ 3

10/28/06, Brodeur 22 saves (0-1 at NJD); 3/20/11, Brodeur 13 saves (0-3 at CBJ); 2/28/15, Schneider 33 Saves (0-2 at CBJ)

HAT TRICKS

CBJ 2/25/16, Nick Foligno against Schneider (2) & Kinkaid (1) (6-1 W at CBJ)

NJ 0 None

PENALTY SHOTS

CBJ 3 3/31/15, Dubinsky goal against Schneider (3-2 OTW at CBJ); 3/19/17, Sedlak goal against Schneider (4-1 W at NJD);

3/19/17, Dubinsky goal against Schneider (4-1 W at NJD)

NJ 0



NEW YORK ISLANDERS

@NYIslanders

Barclays Center / 620 Atlantic Ave. / Brooklyn, NY 11217 newyorkislanders.com / p: 516.501.6700



DIRECTORY

First Season: 1972-73 Home Ice: Barclays Center Capacity: 15,795 (opened in 2012)

Playoff Appearances: 24 (most recent, 2015-16) Stanley Cup Titles: 4 (most recent, 1983) President & General Manager: Garth Snow Asst. GM & Head Coach: Doug Weight

Associate Coach: Greg Cronin

Assistant Coaches:

Matt Bertani, Kelly Buchberger, Scott Gomez, Luke Richardson

Public Relations Contact: Kimber Auerbach

TV Play-by-Play: Brendan Burke TV Color Analyst: Butch Goring Radio Play-by-Play: Chris King Radio Analyst: Greg Picker

2017-18 SCHEDULE

DATE	HOME/AWAY	START (ET)
Oct. 6, 2017	at CBJ	7:00 PM
Dec. 14, 2017	at CBJ	7:00 PM
Feb. 3, 2018	at NYI	7:00 PM
Feb. 13, 2018	at NYI	7:00 PM

2016-17 SEASON

Record: 41-29-12, 94 pts. Home: 22-12-7, 51 pts. Away: 19-17-5, 43 pts. Playoffs: Did not qualify

LEADERS

Points: John Tavares, 66 Goals: Anders Lee, 34 Assists: Josh Bailey, 43 +/-: Dennis Seidenberg, 25 Def. Points: Nick Leddy, 46

Goaltending: Thomas Greiss, 26-18-5, 2.69 GAA

2016-17 RESULTS (3-1-0)

				(=		υ,																					
DATE		RESULT					ATTN				W/L GOALTENDERS						GW GOAL										
Dec. 10, 2016		at C	CBJ 6, NYI 2				16,928				Sergei Bobrovsky / Jaroslav Halak						Josh Anderson										
Jan. 24, 2017	at NYI 4, CBJ 2					11,419 18,183 14,007				Thomas Greiss / Sergei Bobrovsky							Nelso	n									
Feb. 25, 2017	at CBJ 7, NYI 0 CBJ 3, at NYI 2 (OT)										onas	Korpis	alo / Thomas Greiss	Jack Johnson													
Mar. 18, 2017)	Joonas Korpisalo / Thomas Greiss					С	am At	kinso	on								
GOALS BY PERIOD)	1ST	2N	D	3R	D	01	1	TOTAL				SHOTS BY PERIOD		1ST	2	ND	3R	D	ОТ	T0	TAL					
Columbus		5		5		7	1		18				Columbus		44		58	4		2		145					
NY Islanders		2		3		3	C)	8				NY Islanders		33		41	3	81	0		105					
POWER PLAY	GOALS ATTEMP					EMPTS	TS PCT						PENALTY KILLING		KILLS			ATTEMPTS				PCT					
Columbus		1 6				6	16.7				Columbus			5		5				100.0							
NY Islanders	0 5					5	0.0						NY Islanders		5		6				:	33.3					
OOL LIMBUS	0.0	•		_	,	DIM	-	cu	0111		_	0/	NEWYORK	0.0	•		_	,	DIM		CII	0011/	-N	•	0/		
COLUMBUS	GP	G	A	P	+/-	PIM		SH	GW	EN	5	%	NEW YORK	GP	_	A	P	+/-	PIM	PP		GOW		S	%		
Cam Atkinson	4	3	2	5	4	2	0	0	1	0	10	30.0	John Tavares	4	2	2	4	2	4	0	0	0	0	8	25.0		
Josh Anderson	4	4	0	4	3	0	0	0	1	0	14	28.6	Josh Bailey	4	2	0	2	-1	0	0	0	0	0	11	18.2		
Nick Foligno	3	3	1	4	4	2	0	0	0	0	9	33.3	Travis Hamonic	2	1	1	2	-2	5	0	0	0	0	7	14.3		
David Savard	3	1	3	4	6	2	0	0	0	0	9	11.1	Jason Chimera	4	1	1	2	-3	5	0	0	0	0	6	16.7		
Jack Johnson	4	2	1	3	5	0	1	0	1	0	5	40.0	Brock Nelson	4	1	0	1	-2	0	0	0	1	0	9	11.1		
GOALTEN	וחו	ING																									
			•							-		61/0/	NEWYORK			•									61/0 /		
COLUMBUS	GP	MIN	GA	G/			W	L	OTL	SA	-	SV%		GP	MIN	GA	GAA	-	-	N 1	L (OTL 1	SA		SV%		
Joonas Korpisalo	3	134	2		89	1	2	0	0	51		.961	Thomas Greiss	ა ე	141	8	3.40 5.26		0	I .	1 0	0	78 29		.897		
Sergei Bobrovsky	2	105	6	3.	42	0	1	T	0	54	٠	.889	Jean-Francois Berube	1	46 54	4 6	6.62		-	0 0	U 1	0	38		.862 .842		
													Jaroslav Halak	1	34	6	0.62	<u>′</u>	0	U	ı	U	38		.042		

LUMBUS VS. NY ISLANDERS ALL-TIME

SEASON	W-L-T/0	HOME	AWAY	GF-GA	SF-SA	PP	PK	PIM
2000-01	1-0-1-0	0-0-1-0	1-0-0-0	10-8	60-52	3-of-15	5-of-8	24-37
2001-02	1-0-0-0	1-0-0-0	0-0-0-0	4-2	17-41	1-of-3	4-of-4	17-15
2002-03	2-0-0-0	1-0-0-0	1-0-0-0	8-3	54-61	3-of-8	6-of-8	35-35
2003-04	1-0-0-0	1-0-0-0	0-0-0-0	2-1	29-25	0-of-5	6-of-6	17-13
2005-06	1-0-0	1-0-0	0-0-0	3-3	27-40	3-of-7	8-of-10	27-21
2006-07	0-1-0	0-0-0	0-1-0	0-4	26-23	0-of-9	4-of-5	19-27
2007-08	DID NOT PLA	Y						
2008-09	1-0-1	1-0-0	0-0-1	6-5	69-54	2-of-9	5-of-5	12-20
2009-10	0-0-2	0-0-1	0-0-1	4-5	79-53	1-of-7	4-of-4	8-14
2010-11	1-0-0	0-0-0	1-0-0	4-3	38-24	1-of-4	2-of-2	13-27
2011-12	1-0-0	1-0-0	0-0-0	7-3	37-38	2-of-3	2-of-2	19-21
2012-13	DID NOT PLA	′						
2013-14	3-1-0	2-0-0	1-1-0	11-6	132-119	6-of-18	7-of-9	48-76
2014-15	2-2-0	1-1-0	1-1-0	12-18	131-166	2-of-12	15-of-15	50-44
2015-16	0-3-2	0-1-2	0-2-0	9-18	142-154	1-of-16	12-of-16	48-53
2016-17	3-1-0	2-0-0	1-1-0	18-8	145-105	1-of-6	5-of-5	27-29
TOTAL	17-8-1-5	11-2-1-3	6-6-0-2	98-87	986-955	26-of-122	85-of-99	364-432

Current Streak: Last 10 Games: Last Win:

Last Regulation Loss: Most Lopsided Win:

Most Lopsided Loss:

Last Tie: Last OT Game:

Most Goals Allowed:

Longest Win Streak: Longest Pts. Streak:

Longest Pointless Streak:

OT Record (W-L-T): Most Goals Scored: Most Goals, Both Teams:

Longest Winless Streak:

OVERALL 2-0-0 since 2/25/17

4-4-2

3/18/17, 3-2 OTW at NYI 1/24/17, 2-4 at NYI 7, 2/25/17 (7-0 at CBJ)

4, 2x (10/20/15 most recent, 0-4 at CBJ)

3/17/01, 3-3 at CBJ 3/18/17, 3-2 OTW at NYI

6-5-1

7, 3x (2/25/17 most recent, 7-0 W at CBJ)

6, 2/14/15 (3-6 L at NYI) 12, 12/23/00 (7-5 W at NYI) 5, 3/8/02 - 12/8/05

8. 11/3/08 - 11/9/13 (5-0-0-3) 2, 1/10/15 - 2/14/15

5, 10/20/15 - 3/31/16 (0-3-0-2)

AT CBJ

2-0-2 since 12/12/15 6-2-2 2/25/17, 7-0 10/20/15, 0-4 7, 2/25/17 (7-0) 4, 10/20/15 (0-4)

3/17/01, 3-3 2/9/16, 2-3 SOL

2-3-1

7, 2x (2/25/17 most recent, 7-0 W)

5, 1/10/15 (2-5 L) 10, 4/7/12 (7-3 W) 5, 3/8/02 - 12/13/08 10. 3/17/01 - 4/6/14 (8-0-1-1)

1, 2x, 10/20/15, most recent 3, 10/20/15 - 2/9/16 (0-1-0-2) AT NYI

1-0-0 since 3/18/17 4-5-1

3/18/17, 3-2 OTW 1/24/17, 2-4

2, 2x (11/29/02 most recent, 4-2)

4, 12/23/06 (0-4)

None

3/18/17, 3-2 OTW

4-2-0

7, 12/23/00 (7-5 W) 6, 2/14/15 (3-6 L) 12, 12/23/00 (7-5 W)

2, 2x, 11/24/10 - 10/5/13, most recent

4. 11/3/08 - 10/5/13 (2-0-0-2)

3, 1/12/16 - 1/24/17

3, 2x, 1/12/16 - 1/24/17 most recent (0-3-0-0)

ALL-TIME RESULTS

2000-01 (1-0-1-0) 12/23 CBJ 7, at NYI 5 3/17 at CBJ 3, NYI 3 OT	2001-02 (1-0-0-0) 3/8 at CBJ 4, NYI 2	2002-03 (2-0-0-0) 11/29 CBJ 4, at NYI 2 1/25 at CBJ 4, NYI 1	2003-04 (1-0-0-0) 11/22 at CBJ 2, NYI 1	2005-06 (1-0-0) 12/8 at CBJ 4, NYI 3 SO	2006-07 (0-1-0) 12/23 at NYI 4, CBJ 0
2007-08 (0-0-0) DID NOT PLAY	2008-09 (1-0-1) 11/3 at NYI 4, CBJ 3 0T 12/13 at CBJ 3, NYI 1	2009-10 (0-0-2) 12/29 at NYI 2, CBJ 1 SO 3/27 NYI 4, at CBJ 3 OT	2010-11 (1-0-0) 11/24 CBJ 4, at NYI 3 OT	2011-12 (1-0-0) 4/7 at CBJ 7, NYI 3	2012-13 (0-0-0) DID NOT PLAY
2013-14 (3-1-0) 10/5 CBJ 3, at NYI 2 SO 11/9 at CBJ 5, NYI 2 3/23 at NYI 2, CBJ 0 4/6 at CBJ 4, NYI 0	2014-15 (2-2-0) 1/10 NYI 5, at CBJ 2 2/14 at NYI 6, CBJ 3 4/2 at CBJ 4, NYI 3 SO 4/11 CBJ 5, at NYI 4 SO	2015-16 (0-3-2) 10/20 NYI 4, at CBJ 0 12/12 NYI 3, at CBJ 2 OT 1/12 at NYI 5, CBJ 2 2/9 NYI 3, at CBJ 2 SO 3/31 at NYI 4, CBJ 3	2016-17 (3-1-0) 12/10 at CBJ 6, NYI 2 1/24 at NYI 4, CBJ 2 2/25 at CBJ 7, NYI 0 3/18 CBJ 3, at NYI 2 OT		

SHUTOUTS

CBJ 2 4/6/14, Bobrovsky 31 saves (4-0 at CBJ); 2/25/17, Korpisalo 24 saves (7-0 at CBJ)

12/23/06, DiPietro 26 saves (0-4 at NYI); 3/23/14, Nabokov 41 saves (0-2 at NYI); 10/20/15, Halak 37 saves (0-4 at CBJ) NYI 3

HAT TRICKS

CBJ 0 None

NYI 1/12/16, Nelson against Forsberg (3) (2-5 L at NYI)

PENALTY SHOTS

CBJ 0 None NYI 0 None



NEW YORK RANGERS

@NYRangers

Madison Square Garden / 2 Pennsylvania Plz. / New York, NY 10121 newyorkrangers.com / p: 212.465.6486



HENRIK LUNDQVIST

DIRECTORY

First Season: 1926-27

Home Ice: Madison Square Garden Capacity: 18,006 (opened in 1968)

Playoff Appearances: 59 (most recent, 2016-17)

Stanley Cup Titles: 4 (most recent, 1994)

President: Glen Sather General Manager: Jeff Gorton Head Coach: Alain Vigneault Associate Coach: Scott Arniel

Assistant Coaches: Jeff Beukeboom, Lindy Ruff,

Darryl Williams, Benoit Allaire

Public Relations Contact: John Rosasco

TV Play-by-Play: Sam Rosen
TV Color Analyst: Joe Micheletti
Radio Play-by-Play: Kenny Albert
Radio Color Analyst: Dave Maloney

2017-18 SCHEDULE

DATE	HOME/AWAY	START (ET)
Oct. 13, 2017	at CBJ	7:00 PM
Nov. 6, 2017	at NYR	7:00 PM
Nov. 17, 2017	at CBJ	7:00 PM
Mar. 20, 2018	at NYR	7:00 PM

2016-17 SEASON

Record: 48-28-6, 102 pts. **Home:** 21-16-4, 46 pts. **Away:** 27-12-2, 56 pts.

Playoffs: Lost 4-2 (OTT) in East Semifinals

LEADERS

Points: Mats Zuccarello, 59
Goals: Chris Kreider, 28
Assists: Mats Zuccarello, 44
+/-: Michael Grabner, 22

Def. Points: Ryan McDonagh, 42

Goaltending: Henrik Lundqvist, 31-20-4, 2.74 GAA

2016-17 RESULTS (3-2-0)

2010-17 KE	7	JUL		(J	-2-	رں-																				
DATE		RESU	ILT				ATTN	ı		W/	L GC	DALTENI	DERS			G\	W GO	AL								
Nov. 18, 2016		at CB	J 4,	NYR	2		14,54	4 1		Se	rgei	Bobrov	sky / Henrik Lundqvis	st		М	att Ca	alver	t							
Jan. 7, 2017		NYR	5, at	CBJ	4		19,00	11		He	nrik	Lundqv	ist / Curtis McElhinn	ey		М	ichae	l Gra	bner							
Jan. 31, 2017		CBJ (s, at	NYR	4		18,00)6		Joo	onas	Korpis	alo / Antti Raanta			N	ick Fo	oligno	0							
Feb. 13, 2017		NYR:	3, at	CBJ	2		14,37	78		An	tti R	aanta / 🤈	Sergei Bobrovsky			Ji	mmy	Vese	y							
Feb. 26, 2017		CBJ 5	ō, at	NYR	2		18,00)6		Se	rgei	Bobrov	sky / Henrik Lundqvis	st		Al	lexan	der V	Vennb	erg						
GOALS BY PERIOD		1ST	2N	D	3R	D	01	. 1	TOTAL				SHOTS BY PERIOD	1	1ST	21	ND	3R	D	ОТ	TO	ΓAL				
Columbus		8		7		6	-		21				Columbus		46		58	4	41	-		145				
NY Rangers		2		3	1	11	-		16				NY Rangers		42		46	6	3	-		151				
POWER PLAY	(GOALS			ATTE	MPTS	;		PCT				PENALTY KILLING	;	KILLS			ATTE	EMPTS	5	F	СТ				
Columbus		2			1	11			18.2				Columbus		11				12		9	71.7				
NY Rangers		1			1	12			8.3				NY Rangers		9				11		8	81.8				
COLUMBUS GF	,	G	A	Р	+/-	PIM	PP	SH	GW	EN	S	%	NEW YORK	GP	G	A	Р	+/-	PIM	PP	SH	GW	EN	S	%	
Alexander Wennberg 5			2	5	1	0	0	0	1	0	9	33.3	Michael Grabner	5	5	1	6	4	0	0	0	1	0	14	35.7	
Sam Gagner 5		1	4	5	1	2	0	0	0	0	6	16.7	Nick Holden	5	0	4	4	-3	0	0	0	0	0	3	0.0	
Cam Atkinson 5		3	1	4	-3	0	2	0	0	0	18	16.7	Jimmy Vesey	5	2	1	3	1	0	0	0	1	0	7	28.6	
William Karlsson 5		1	3	4	3	0	0	0	0	0	3	33.3	Kevin Hayes	4	1	2	3	1	0	0	0	0	0	11	9.1	
Scott Hartnell 5		1	3	4	2	2	0	0	0	0	2	50.0	Oscar Lindberg	4	1	2	3	1	4	0	0	0	0	5	20.0	
GOALTEND	I	NG																								
COLUMBUS GF	•	MIN	GA	G/	Δ	S0	w	L	0TL	SA		SV%	NEW YORK	GP	MIN	GA	GA	Δ 9	50 \	N L	. 0	TL	SA		SV%	
Sergei Bobrovsky 3		178	7	2.		0	2	1	0	80		.912	Antti Raanta	2	92	5	3.2	-	0	1 1		0	42		.881	
Joonas Korpisalo 1		60	4	4.		0	1	0	0	37		.892	Henrik Lundqvist	4	203	15	4.4		0	1 2		0	102		.853	
Curtis McElhinney 1		60	5	5.		0	0	1	0	34		.853	'													
•																										

UMBUS VS. NY RANGERS ALL-TIME

... - - - 1-

SEASON	W-L-T/0	HOME	AWAY	GF-GA	SF-SA	PP	PK	PIM
2000-01	0-1-0-0	0-1-0-0	0-0-0-0	3-4	40-24	2-of-4	5-of-5	24-14
2001-02	1-0-1-0	1-0-0-0	0-0-1-0	4-2	66-61	2-of-12	5-of-6	24-36
2002-03	1-1-0-0	1-0-0-0	0-1-0-0	9-8	56-69	1-of-8	10-of-10	86-96
2003-04	1-0-0-0	1-0-0-0	0-0-0-0	5-0	36-25	3-of-11	3-of-3	15-29
2005-06	1-0-0	1-0-0	0-0-0	4-3	32-36	1-of-3	1-of-1	7-11
2006-07	1-0-0	0-0-0	1-0-0	3-2	25-42	0-of-2	4-of-5	15-9
2007-08	DID NOT PLAY	1						
2008-09	0-1-0	0-1-0	0-0-0	1-3	26-32	0-of-6	7-of-8	18-14
2009-10	0-1-0	0-0-0	0-1-0	4-7	30-33	0-of-1	3-of-4	18-12
2010-11	1-0-0	1-0-0	0-0-0	3-1	23-33	1-of-2	4-of-5	10-4
2011-12	0-0-1	0-0-0	0-0-1	2-3	23-35	1-of-4	2-of-2	4-8
2012-13	DID NOT PLAY	1						
2013-14	2-2-0	0-2-0	2-0-0	10-12	126-143	0-of-10	13-of-16	56-53
2014-15	1-1-2	1-1-0	0-0-2	12-11	122-131	0-of-13	11-of-11	41-55
2015-16	0-4-0	0-2-0	0-2-0	7-15	128-107	2-of-15	5-of-6	21-39
2016-17	3-2-0	1-2-0	2-0-0	21-16	145-151	2-of-11	11-of-12	30-28
TOTAL	12-13-1-3	7-9-0-0	5-4-1-3	88-87	878-922	15-of-102	84-of-94	369-408

Current Streak: Last 10 Games: Last Win: **Last Regulation Loss:** Most Lopsided Win: Most Lopsided Loss: Last Tie: Last OT Game: OT Record (W-L-T):

Most Goals Scored: Most Goals Allowed: Most Goals, Both Teams: Longest Win Streak: Longest Pts. Streak: Longest Pointless Streak: Longest Winless Streak:

OVERALL 1-0-0 since 2/26/17 3-6-1 2/26/17, 5-2 at NYR

2/13/17, 2-3 at CBJ 5, 10/11/03 (5-0 at CBJ) 3, 2x (10/10/15 most recent, 2-5 at NYR) 2, 5x (4/4/16 most recent, 2-4) 1/14/02, 2-2 at NYR

4/6/15, 3-4 OTL at NYR 1-3-1 6, 2x (1/31/17 most recent, 6-4 W at NYR) 6, 11/9/02 (6-3 W)

7, 11/23/09 (4-7 L at NYR) 11, 11/23/09 (4-7 L at NYR) 3, 10/11/03 - 2/24/07 3, 2x, 10/11/03 - 2/24/07 (3-0-0-0)

4, 10/9/15 - 4/4/16 7, 1/16/15 - 4/4/16 (0-5-0-2) **AT CBJ** 0-2-0 since 1/7/17

3-7-0 11/18/16, 4-2 2/13/17, 2-3 5, 10/11/03 (5-0)

None None 0-0-0

5, 1/7/17 (4-5 L) 9, 2x (1/7/17 most recent, 4-5 L)

4, 1/16/02 - 1/16/06 4. 1/16/02 - 1/16/06 (4-0-0-0) 3, 1/16/15 - 4/4/16

3, 1/16/15 - 4/4/16 (0-3-0-0)

AT NYR

2-0-0 since 1/31/17 4-3-3 2/26/17, 5-2 2/29/16, 1-2 3, 2/26/17 (5-2)

3, 2x (10/10/15 most recent, 2-5) 1/14/02, 2-2

4/6/15, 3-4 OTL 1-3-1 6, 1/31/17 (6-4 W) 7, 11/23/09 (4-7 L)

11, 11/23/09 (4-7 L) 2, 2x (1/31/17 - current most recent) 5. 2/19/12 - 4/6/15 (2-0-0-3)

2, 10/10/15 - 2/29/16

4, 2/22/15 - 2/29/16, most recent (0-2-0-2)

ALL-TIME RESULTS

2000-01 (0-1-0-0)	2001-02 (1-0-1-0)	2002-03 ((1-1-0-0) 2003-04	(1-0-0-0)	2005-06 (1-0-0)	2006-07 (1-0-0)
2/12 NYR 4, at CBJ 3	1/14 CBJ 2, at NYR 2 OT	11/9 at CBJ	6, NYR 3 10/11	at CBJ 5, NYR 0	1/16 at CBJ 4, NYR 3	2/24 CBJ 3, at NYR 2
	1/16 at CBJ 2, NYR 0	12/3 at NYR	5, CBJ 3			
2007-08 (0-0-0)	2008-09 (0-1-0)	2009-10	(0-1-0) 2010-11	(1-0-0)	2011-12 (0-0-1)	2012-13 (0-0-0)
DID NOT PLAY	10/24 NYR 3, at CBJ 1	11/23 at NYR	7, CBJ 4 12/11	at CBJ 3, NYR 1	2/19 at NYR 3, CBJ 2 0T	DID NOT PLAY
2013-14 (2-2-0)	2014-15 (1-1-2)	2015-16	(0-4-0) 2016-17	(3-2-0)		
11/7 NYR 4, at CBJ 2	10/11 at CBJ 5, NYR 2	10/9 NYR 4,	at CBJ 2 11/18	at CBJ 4, NYR 2		
12/12 CBJ 4, at NYR 2	1/16 NYR 2, at CBJ 1	10/10 at NYR	5, CBJ 2 1/7	NYR 5, at CBJ 4		
1/6 CBJ 4, at NYR 3 SO	2/22 at NYR 4, CBJ 3 SO	2/29 at NYR	2, CBJ 1 1/31	CBJ 6, at NYR 4		
3/21 NYR 3, at CBJ 1	4/6 at NYR 4, CBJ 3 OT	4/4 NYR 4,	at CBJ 2 2/13	NYR 3, at CBJ 2		
			2/26	CBJ 5, at NYR 2		

SHUTOUTS

1/16/02. Denis 31 saves (2-0 at CBJ): 10/11/03. Denis 25 saves (5-0 at CBJ) CBJ 2

NYR 0 None

HAT TRICKS

CBJ 0

NYR 2 12/3/02, Bure against Denis (3) (3-5 L at NYR); 1/7/17, Grabner against McElhinney (3) (4-5 L at CBJ)

PENALTY SHOTS

CBJ 2/26/17, Saad unsuccessful against Lundqvist (5-2 at NYR) 1

NYR 1/14/02, Malhotra unsuccessful against Denis (2-2 T at NYR); 10/10/15, Nash unsuccessful against Bobrovsky (2-5 L at NYR)



OTTAWA SENATORS

@Senators

Canadian Tire Centre / 1000 Palladium Dr. / Ottawa, ON K2V 1A5 ottawasenators.com / p: 613.599.0250



ERIK KARLSSON

DIRECTORY

First Season: 1992-93

Home Ice: Canadian Tire Centre Capacity: 17,000 (opened in 1996)

Playoff Appearances: 16 (most recent, 2016-17)

Stanley Cup Titles: None General Manager: Pierre Dorion Head Coach: Guy Boucher Associate Coach: Marc Crawford

Assistant Coaches: Rob Cookson, Martin Raymond

Public Relations Contact: Brian Morris

TSN Play-by-Play: Gord Miller / Chris Cuthbert

TSN Color Analysts:

Ray Ferraro / Jamie McLennan / Mike Johnson

TSN 1200 Play-by-Play: Dean Brown TSN 1200 Color Analyst: Gord Wilson RDS Play-by-Play: Michel Lacroix RDS Color Analyst: Norman Flynn

94.5 Unique FM Play-by-Play: Nicholas St. Pierre

2017-18 SCHEDULE

 DATE
 HOME/AWAY
 START (ET)

 Nov. 24, 2017
 at CBJ
 7:00 PM

 Dec. 29, 2017
 at OTT
 7:30 PM

 Mar. 17, 2018
 at CBJ
 7:00 PM

2016-17 SEASON

Record: 44-28-10, 98 pts. **Home:** 22-11-8, 52 pts. **Away:** 22-17-2, 46 pts.

Playoffs: Lost 4-3 (PIT) in East Finals

LEADERS

Points: Erik Karlsson, 71
Goals: Kyle Turris, 27
Assists: Erik Karlsson, 54
+/-: Mike Hoffman, 17

Def. Points: Erik Karlsson, 71

Goaltending: Craig Anderson, 25-11-4, 2.28 GAA

2016-17 RESULTS (1-2-0)

DATE Jan. 19, 2017 Jan. 22, 2017 Mar. 4, 2017	01 CE	SULT T 2, at BJ 7, at OTT 3,	0T1	Г 6 (ОТ)		15,82 16,70 17,51	3 2		Mi Jo	ke C onas	Korpis	DERS Sergei Bobrovsky alo / Mike Condon n / Joonas Korpisalo			Kyle Cam	OAL Turris Atkins Smith	on						
GOALS BY PERIOD Columbus Ottawa	1 ST 3 4	2N	1 5		D 4 2	OT 1 0	Т	OTAL 9 11				SHOTS BY PERIOD Columbus Ottawa		1ST 32 30	2ND 27 37		RD 38 22	OT 1 0		TAL 98 89			
POWER PLAY Columbus Ottawa	GOAL 3 1	.S		1	MPTS 11 8	i		PCT 27.3 12.5				PENALTY KILLING Columbus Ottawa		KILLS 7 8		ATTI	EMPTS 8 11	5		PCT 87.5 72.7			
COLUMBUS GF Cam Atkinson 3 Zach Werenski 3 Seth Jones 3 Alexander Wennberg 3 Scott Harrington 1	2 1 0	A 1 2 3 3 1	P 3 3 3 3 2	+/- -1 0 1 -3 2	PIM 0 0 0 2 2	PP 0 1 0 0	SH 0 0 0 0	GW 1 0 0 0 0	EN 0 0 0 0 0 0 0	\$ 10 8 5 6 1	% 20.0 12.5 0.0 0.0 100.0	OTTAWA Zack Smith Erik Karlsson Cody Ceci Derick Brassard Jean-Gabriel Pagea	GP 3 3 3 4 3	G 3 1 0 0	A P 1 4 2 3 3 3 3 3 3 3	4 0 4	PIM 0 4 2 0 2	PP 0 0 0 0 0	SH 1 0 0 0	GW 1 0 0 0 0	EN 1 0 0 0	S 8 9 3 6 5	% 37.5 11.1 0.0 0.0

GOALTENDING

COLUMBUS	GP	MIN	GA	GAA	S0	W	L	OTL	SA	SV%	OTTAWA	GP	MIN	GA	GAA	SO	W	L	OTL	SA	SV%
Sergei Bobrovsky	1	57	2	2.10	0	0	1	0	28	.929	Craig Anderson	1	60	2	2.00	0	1	0	0	27	.926
Joonas Korpisalo	2	119	8	4.03	0	1	1	0	60	.867	Mike Condon	2	121	7	3.47	1	1	0	1	71	.901

COLUMBUS VS. OTTAWA ALL-TIME

SEASON	W-L-T-0	HOME	AWAY	GF-GA	SF-SA	PP	PK	PIM
2000-01	0-0-2-0	0-0-1-0	0-0-1-0	5-5	52-53	2-of-11	8-of-11	35-27
2001-02	0-1-0-0	0-1-0-0	0-0-0-0	4-6	28-30	1-of-5	3-of-4	24-36
2002-03	0-1-0-0	0-0-0-0	0-1-0-0	2-5	39-30	0-of-2	3-of-3	8-6
2003-04	0-1-0-0	0-0-0-0	0-1-0-0	2-5	17-35	1-of-9	7-of-12	34-30
2005-06	DID NOT PLAY	1						
2006-07	1-0-0	1-0-0	0-0-0	6-2	31-33	5-of-11	6-of-7	21-38
2007-08	1-0-0	0-0-0	1-0-0	2-2	24-29	0-of-1	3-of-4	25-9
2008-09	1-0-0	1-0-0	0-0-0	1-0	26-17	0-of-6	5-of-5	15-39
2009-10	0-1-0	0-0-0	0-1-0	1-2	33-36	1-of-6	3-of-4	8-12
2010-11	1-0-0	1-0-0	0-0-0	4-3	23-38	0-of-4	3-of-3	13-15
2011-12	0-1-0	0-0-0	0-1-0	3-4	21-27	1-of-4	0-of-2	4-18
2012-13	DID NOT PLAY	Y						
2013-14	1-2-0	0-2-0	1-0-0	7-8	91-82	6-of-14	11-of-14	69-70
2014-15	1-2-0	0-1-0	1-1-0	8-9	111-104	1-of-10	7-of-9	50-55
2015-16	1-2-0	1-1-0	0-1-0	7-12	106-91	1-of-9	8-of-11	52-45
2016-17	1-2-0	0-1-0	1-1-0	9-11	98-89	3-of-11	7-of-8	41-47
TOTAL	8-13-2-0	4-6-1-0	4-7-1-0	61-74	700-694	22-of-103	74-of-97	399-447

Current Streak: Last 10 Games: Last Win:

Last Regulation Loss: Most Lopsided Win: Most Lopsided Loss:

Last Tie: Last OT Game: OT Record (W-L-T): Most Goals Scored:

Most Goals Allowed: Most Goals, Both Teams: Longest Win Streak:

Longest Pts. Streak: Longest Pointless Streak: Longest Winless Streak:

OVERALL 0-1-0 since 3/4/17

3-7-0 1/22/17, 7-6 OT at OTT 3/4/17, 2-3 at OTT 4, 12/10/06 (6-2, at CBJ) 4, 10/14/15 (3-7 at CBJ) 12/21/00, 3-3 at CBJ

1/22/17, 7-6 OTW at OTT 3-0-2

7, 1/22/17 (7-6 OTW at OTT) 7, 10/14/15 (3-7 L at CBJ) 13, 1/22/17 (7-6 OTW at OTT) 3. 12/10/06 - 1/30/09

3, 12/10/06 - 1/30/09 (3-0-0-0) 3, 2x, 1/28/14 - 10/28/14, most recent

5, 11/4/00 - 11/13/03 (0-3-2-0)

AT CBJ

0-1-0 since 1/19/17 4-6-0 2/13/16, 4-2 1/19/17, 0-2 4, 12/10/06 (6-2) 4, 10/14/15 (3-7) 12/21/00, 3-3 12/31/10, 4-3 OTW

1-0-1

6, 12/10/06 (6-2 W) 7, 10/14/15 (3-7 L)

10, 2x, (10/14/15 most recent, 3-7 L) 3. 12/10/06 - 12/31/10

3, 12/10/06 - 12/31/10 (3-0-0-0) 4, 11/5/13 - 10/14/15

4, 11/5/13- 10/14/15 (0-4-0-0)

AT OTT

0-1-0 since 3/4/17 4-6-0 1/22/17, 7-6 OT 3/4/17, 2-3

3, 2x (2/7/15 most recent, 4-1) 3, 3x (11/19/15 most recent, 0-3)

11/4/00, 2-2 1/22/17, 7-6 OTW

2-0-1

7, 1/22/17 (7-6 OTW) 6, 1/22/17 (7-6 OTW) 13, 1/22/17 (7-6 OTW) 1, 4x, 1/22/17 most recent 1, 5x, 1/22/17 most recent (1-0-0-0)

2, 2x, 11/26/09 - 10/22/11 most recent

3, 11/4/00 - 11/13/03 (0-2-1-0)

ALL-TIME RESULTS

	(0-0-2-0) BJ 2, at OTT 2 OT t CBJ 3, OTT 3 OT	2001-02 2/6	(0-1-0-0) OTT 6, at CBJ 4	2002-03 11/23	(0-1-0-0) at OTT 5, CBJ 2	2003-04 11/13	(0-1-0-0) at OTT 5, CBJ 2	2005-06 DID NOT P	(0-0-0) LAY	2006-07 12/10 at 0	(1-0-0) CBJ 6, OTT 2
2007-08 2/21 C	(1-0-0) BJ 3, at OTT 2 SO	2008-09 1/30	(1-0-0) at CBJ 1, OTT 0	2009-10 11/26	(0-1-0) at OTT 2, CBJ 1	2010-11 12/31 at	(1-0-0) CBJ 4, OTT 3 OT	2011-12 10/22	(0-1-0) at OTT 4, CBJ 3	2012-13 DID NOT PLAY	(0-0-0)
2013-14	(1-2-0)	2014-15	(1-2-0)	2015-16	(1-2-0)	2016-17	(1-2-0)				
11/5	OTT 4, at CBJ 1	10/18	at OTT 3, CBJ 2	10/14	OTT 7, at CBJ 3	1/19	OTT 2, at CBJ 0				
11/17	CBJ 4, at OTT 1	10/28	OTT 5, at CBJ 2	11/19	at OTT 3, CBJ 0	1/22 CI	BJ 7, at OTT 6 OT				
1/28	OTT 3, at CBJ 2	2/7	CBJ 4, at OTT 1	2/13	at CBJ 4, OTT 2	3/4	at OTT 3, CBJ 2				

SHUTOUTS

CBJ 1/30/09, Mason 17 saves (1-0 at CBJ) 1 OTT

11/19/16, Anderson 25 saves (0-3 at OTT); 1/19/17, Condon 42 saves (0-2 at CBJ)

HAT TRICKS

CBJ

2

OTT 11/23/02, Hossa against Labbe (3) (3-5 L at OTT) 1

PENALTY SHOTS

CBJ 0

12/10/06, Schaefer unsuccessful against Leclaire (6-2 W at CBJ); 10/18/14, Hoffman unsuccessful against McElhinney (2-3 L at OTT); **OTT** 3


11/19/15, Hoffman unsuccessful against McElhinney (1-4 L at OTT)



PHILADELPHIA FLYERS

@NHLFlyers

Wells Fargo Center / 3601 S. Broad St. / Philadelphia, PA 19148 philadelphiaflyers.com / p: 215.465.4500



DIRECTORY

First Season: 1967-68

Home Ice: Wells Fargo Center Capacity: 19,541 (opened in 1996)

Playoff Appearances: 38 (most recent, 2015-16)

Stanley Cup Titles: 2 (most recent, 1975)

President: Paul Holmgren

EVP & General Manager: Ron Hextall

Head Coach: Dave Hakstol

Assistant Coaches:

Kris Knoblauch, Ian Laperriere, Gord Murphy

Public Relations Contact: Zack Hill

TV Play-By-Play: Jim Jackson

TV Color Analyst: Keith Jones / Bill Clement

Radio Play-By-Play: Tim Saunders Radio Color Analyst: Steve Coates

2017-18 SCHEDULE

DATE	HOME/AWAY	START (ET)
Dec. 23, 2017	at CBJ	7:00 PM
Feb. 16, 2018	at CBJ	7:00 PM
Feb. 22, 2018	at PHI	7:00 PM
Mar. 15, 2018	at PHI	7:00 PM

2016-17 SEASON

Record: 39-33-10, 88 pts. Home: 25-11-5, 55 pts. Away: 14-22-5, 33 pts. Playoffs: Did not qualify

LEADERS

Points: Jakub Voracek, 61
Goals: Wayne Simmonds, 31
Assists: Claude Giroux, 44
+/-: Sean Couturier, 12

Def. Points: Shayne Gostisbehere, 39

Goaltending: Steve Mason, 26-21-8, 2.66 GAA

2016-17 RESULTS (3-1-0)

DATE Jan. 8, 2017 Mar. 13, 2017 Mar. 25, 2017 Apr. 8, 2017		RESI	JLT 3J 2, 5, at 3J 1,	PHI PHI PHI	1 (OT 3 0)	ATTI 17,99 19,49 19,09 19,78	62 47 52		Se Se	rgei ergei ergei	Bobrov Bobrov	IDERS sky / Steve Mason sky / Steve Mason sky / Michal Neuvirt Sergei Bobrovsky	h		Nic Br	k Fo ando exan		ıbinsk Vennb	•					
GOALS BY PERIOD		1ST	2N		3R		01		TOTAL				SHOTS BY PERIO	D	1ST	2N		3R		OT	TO	TAL			
Columbus Philadelphia		2 3		5 4		2 1	1		10 8				Columbus Philadelphia		30 36		2		33 34	2 0		97 112			
POWER PLAY Columbus Philadelphia		GOALS 2 2				MPTS 8 15	6		PCT 25.0 13.3				PENALTY KILLING Columbus Philadelphia	9	KILLS 13 6			•	MPTS 15 8	5	8	PCT 36.7 75.0			
COLUMBUS GI	D	G	A	Р	+/-	PIM	PP	SH	GW	EN	S	%	PHILADELPHIA	GP	G	A	P	+/-	PIM	PP	SH	GW	EN	S	%
Seth Jones 4		-	3	4	- /-	6	1	0	0	0	11	9.1	Brayden Schenn	4	2	1	3	1	0	1	0	0	0	11	18.2
Alexander Wennberg 4		1	2	3	1	0	0	0	1	0	5	20.0	Travis Konecny	4	2	0	2	-1	4	0	0	0	0	8	25.0
Cam Atkinson 4		2	0	2	-2	0	0	0	0	1	10	20.0	Sean Couturier	4	1	1	2	2	0	0	0	0	0	9	11.1
Zach Werenski 3	}	1	1	2	3	0	0	0	0	0	7	14.3	Ivan Provorov	4	Ó	2	2	1	2	Ō	0	0	0	5	0.0
Boone Jenner 4	•	1	1	2	0	9	0	0	0	0	10	10.0	Claude Giroux	4	0	2	2	-2	0	0	0	0	0	10	0.0
GOALTENE		ING																							
COLUMBUS G	P	MIN	GA	G	AA	S0	W	L	OTL	SA	4	SV%	PHILADELPHIA	GP	MIN	GA	GA	4 5	50 V	V	L (TL	SA		SV%

Sergei Bobrovsky 4 240

2.00

Michal Neuvirth

Steve Mason

59

3 179

1.02

2.68

.952

.893

112

.929

COLUMBUS VS. PHILADELPHIA ALL-TIME

SEASON	W-L-T/0	HOME	AWAY	GF-GA	SF-SA	PP	PK	PIM
2000-01	0-1-0-0	0-1-0-0	0-0-0-0	3-4	26-31	1-of-2	2-of-2	9-9
2001-02	0-0-2-0	0-0-1-0	0-0-1-0	5-5	48-72	2-of-8	10-of-11	34-26
2002-03	0-1-0-0	0-0-0-0	0-1-0-0	0-4	10-29	0-of-3	7-of-7	21-13
2003-04	0-0-1-0	0-0-1-0	0-0-0-0	1-1	20-41	0-of-2	5-of-5	8-4
2005-06	0-1-0	0-1-0	0-0-0	1-3	24-31	1-of-8	5-of-5	12-16
2006-07	0-1-0	0-0-0	0-1-0	2-3	41-22	1-of-6	4-of-5	10-12
2007-08	DID NOT PLA	Υ						
2008-09	1-0-0	1-0-0	0-0-0	3-0	33-20	1-of-6	3-of-3	15-21
2009-10	0-1-0	0-0-0	0-1-0	3-5	28-37	2-of-3	4-of-5	15-11
2010-11	1-0-0	1-0-0	0-0-0	2-1	25-29	1-of-4	2-of-2	6-22
2011-12	0-1-0	0-0-0	0-1-0	2-9	35-33	0-of-2	4-of-5	27-23
2012-13	DID NOT PLA	Υ						
2013-14	3-1-0	2-0-0	1-1-0	17-10	124-140	3-of-17	18-of-19	43-39
2014-15	4-1-0	2-0-0	2-1-0	18-14	142-154	7-of-13	11-of-16	39-33
2015-16	3-1-0	2-0-0	1-1-0	8-11	143-129	2-of-15	12-of-13	69-68
2016-17	3-1-0	2-0-0	1-1-0	10-8	97-112	2-of-8	13-of-15	55-41
TOTAL	15-10-3-0	10-2-2-0	5-8-1-0	75-78	796-880	23-of-97	100-of-113	363-338

Current Streak: Last 10 Games: Last Win:

Last Win: Last Regulation Loss: Most Lopsided Win:

Most Lopsided Loss: Last Tie: Last OT Game:

OT Record (W-L-T):
Most Goals Scored:
Most Goals Allowed:
Most Goals, Both Teams:
Longest Win Streak:

Longest Pts. Streak: Longest Pointless Streak: Longest Winless Streak: **OVERALL** 0-1-0 since 4/8/17

8-2-0 3/25/17, 1-0 at CBJ 4/8/17, 2-4 at PHI

3, 5x (12/5/15 most recent, 4-1 at PHI)

7, 11/5/11 (2-9 at PHI) 12/10/03, 1-1 at CBJ 1/8/17, 2-1 OTW at CBJ

5-0-3 6, 12/21/13 (6-3 W at CBJ) 9, 11/5/11 (2-9 L at PHI)

CBJ 5, at PHI 2

11, 11/5/11 (2-9 L at PHI) 5, 12/9/14 - 12/19/15 5, 12/9/14 - 12/19/15 (5-0-0-0) 2, 2x, 11/5/11 - 12/19/13 most recent

7, 11/29/00 - 11/24/06 (0-4-3-0)

AT CBJ

10-0-0 since 12/27/08 10-0-0 3/25/17, 1-0 12/13/05, 1-3

3, 3x (1/23/14 most recent, 5-2)

2, 12/13/05 (1-3) 12/10/03, 1-1 1/8/17, 2-1 OTW 5-0-2

6, 12/21/13 (6-3 W) 4, 11/29/00 (3-4 L) 9, 12/21/13 (6-3 W) 10, 12/7/08 - current

10, 12/7/08 - current (10-0-0-0)
1, 2x, 12/13/05, most recent

1, 2x, 12/13/05, most recent 4, 11/29/00 - 12/13/05 (0-2-2-0) AT PHI

0-1-0 since 4/8/17 5-5-0 3/13/17, 5-3 4/8/17, 2-4

3, 2x, (12/5/15, most recent, 4-1)

7, 11/5/11 (2-9) 10/6/01, 3-3 10/6/01, 3-3 T 0-0-1

5, 2x (3/13/17 most recent, 5-2 W)

9, 11/5/11 (2-9 L) 11, 11/5/11 (2-9 L)

2, 2x, 2/17/15 - 12/5/15 most recent 2, 2x, 2/17/15 - 12/5/15 most recent (2-0-0-0)

5, 4/1/03 - 12/19/13

6, 10/6/01 - 12/19/13 (0-5-1-0)

ALL-TIME RESULTS

2000-01	(0-1-0-0)	2001-02 (0-0-2-0)	2002-03 (0-1-0-0) 2003-04 (0-0-1-0)	2005-06	(0-1-0) 2006-07 (0-1-0)
11/29	PHI 4, at CBJ 3	10/6 CBJ 3, at PHI 3 OT	4/1 at PHI 4, CBJ) 12/10 at CBJ 1, PHI 1 OT	12/13 PHI 3, a	at CBJ 1 11/24 at PHI 3, CBJ 2
		10/8 at CBJ 2, PHI 2 OT				
2007-08	(0-0-0)	2008-09 (1-0-0)	2009-10 (0-1-0) 2010-11 (1-0-0)	2011-12	(0-1-0) 2012-13 (0-0-0)
DID NOT F	PLAY	12/27 at CBJ 3, PHI 0	1/19 at PHI 5, CBJ	3 10/25 at CBJ 2, PHI 1	11/5 at PHI 9	9, CBJ 2 DID NOT PLAY
2013-14	(3-1-0)	2014-15 (4-1-0)	2015-16 (3-1-6) 2016-17 (3-1-0)		
12/19	at PHI 5, CBJ 4	11/14 CBJ 4, at PHI 3	12/5 CBJ 4, at PHI	I 1/8 at CBJ 2, PHI 1 OT		
12/21	at CBJ 6, PHI 3	11/22 at PHI 4, CBJ 2	12/19 at CBJ 3, PHI 2 S) 3/13 CBJ 5, at PHI 3		
1/23	at CBJ 5, PHI 2	12/9 at CBJ 3, PHI 2 OT	3/5 at PHI 6, CBJ	3/25 at CBJ 1, PHI 0		
4/3	CBJ 2, at PHI 0	2/13 at CBJ 4, PHI 3 OT	3/22 at CBJ 3, PHI 2 S) 4/8 at PHI 4, CBJ 2		

SHUTOUTS

CBJ 3 12/27/08, Mason 20 saves (3-0 at CBJ); 4/3/14, Bobrovsky 37 saves (2-0 at PHI); 3/25/17, Bobrovsky 36 saves (1-0 at CBJ) PHI 2 4/1/03, Cechmanek 10 saves (0-4 at PHI); 3/5/16, Mason 19 saves (0-6 at PHI)

HAT TRICKS

CBJ 0 None PHI 0 None

2/17

PENALTY SHOTS


CBJ 0 None PHI 0 None



PITTSBURGH PENGUINS

@penguins

PPG Paints Arena / 1001 Fifth Ave. / Pittsburgh, PA 15219 pittsburghpenguins.com / p: 412.642.1300



DIRECTORY

First Season: 1967-68

Home Ice: PPG Paints Arena

Capacity: 18,387 (opened in 2010)

Playoff Appearances: 32 (most recent, 2016-17)
Stanley Cup Titles: 5 (most recent, 2017)
Co-Owner and Chairman: Mario Lemieux
EVP and General Manager: Jim Rutherford

Head Coach: Mike Sullivan
Assistant Coaches:

Sergei Gonchar, Jacques Martin, Mark Recchi

Public Relations Contact: Jennifer Bullano Ridgley

TV Play-By-Play: Steve Mears TV Color Analyst: Bob Errey

Radio Play-By-Play: Mike Lange / Josh Getzoff

Radio Color Analyst: Phil Bourque

2017-18 SCHEDULE

DATE	HOME/AWAY	START (ET)
Dec. 21, 2017	at PIT	7:00 PM
Dec. 27, 2017	at PIT	7:00 PM
Feb. 18, 2018	at CBJ	6:00 PM
Apr. 5, 2018	at CBJ	7:00 PM

2016-17 SEASON

Record: 50-21-11, 111 pts. **Home:** 31-6-4, 66 pts. **Away:** 19-15-7, 45 pts.

Playoffs: Won Stanley Cup, 4-2 (NSH)

LEADERS

Points: Sidney Crosby, 89 Goals: Sidney Crosby, 44 Assists: Phil Kessel, 47 +/-: Justin Schultz, 27

Def. Points: Justin Schultz, 51

Goaltending: Matt Murray, 32-10-4, 2.41 GAA

2016-17 RESULTS (2-1-1)

2010-17 KI	:5U		3	(2 -)	I - I)																				
DATE	R	ESUL	.T				ATTN	1		W/L GOALTENDERS						G'	W GO	AL							
Dec. 22, 2016		t CBJ	,				19,11						sky / Matt Murray						lsson						
Feb. 3, 2017				37 3 (C			18,64						Sergei Bobrovsky					essel							
Feb. 17, 2017			,	IT 1 (C	T)		19,18						sky / Matt Murray						ıbinsk	y					
Apr. 4, 2017	a	t PIT	4, CI	3J 1			18,63	32		Ma	att M	urray / S	Sergei Bobrovsky			P	atric	Horn	qvist						
GOALS BY PERIOD	1ST		2ND		3RD		01		ΓΟΤΑL				SHOTS BY PERIOD		1ST	2	ND	3R	RD	01	ГТ	DTAL			
Columbus	1		4		7		1		13				Columbus		40		53		43	1	l	137			
Pittsburgh	4		4		1		1		10				Pittsburgh		48		34	3	38	Ę	5	125			
POWER PLAY	GOA	LS		A1	ТЕМ	PTS			PCT				PENALTY KILLING		KILLS			ATTI	EMPTS	5		PCT			
Columbus	1				8				12.5				Columbus		7				8			87.5			
Pittsburgh	1				8				12.5				Pittsburgh		7				8			87.5			
COLUMBUS GF	G	A		P +	/- P	PIM	PP	SH	GW	EN	S	%	PITTSBURGH	GP	G	A	Р	+/-	PIM	PP	SH	GW	EN	S	%
Brandon Dubinsky 4	3	3		6 :	2	0	0	1	1	0	5	60.0	Phil Kessel	4	2	1	3	0	0	1	0	1	0	18	11.1
Scott Hartnell 3	3	0		3 :	2	4	0	0	0	0	6	50.0	Jake Guentzel	3	1	2	3	2	0	0	0	0	0	3	33.3
Cam Atkinson 4	2	1		3		2	1	0	0	0	16	12.5	Sidney Crosby	4	1	2	3	-2	0	0	0	0	0	17	5.9
Alexander Wennberg 4	1	2				2	0	0	0	0	6	16.7	Patric Hornqvist	4	2	0	2	1	2	0	0	1	0	9	22.2
Brandon Saad 4	1	2		3 ;	3	0	0	0	0	0	9	11.1	Brian Dumoulin	4	1	1	2	-1	0	0	0	0	0	3	33.3
GOALTEND	IN	G																							
COLUMBUS GI	P MIN	. (GA	GAA	SO)	W	L	OTL	SA	1	SV%	PITTSBURGH	GP	MIN	GA	GA	Δ 9	so 1	N	L	OTL	SA		SV%
Sergei Bobrovsky 4			10	2.46	0		2	1	1	12		.920	Matthew Murray	4	228	12	3.1			2	1	1	132		.909
J													Marc-Andre Fleury	1	16	1	3.6			0	0	0	5		.800

MBUS VS. PITTSBURGH ALL-TIME

SEASON	W-L-T/0	HOME	AWAY	GF-GA	SF-SA	PP	PK	PIM
2000-01	0-1-0-1	0-0-0-1	0-1-0-0	4-8	71-63	1-of-12	8-of-11	49-51
2001-02	1-0-0-1	0-0-0-1	1-0-0-0	7-6	44-69	1-of-7	4-of-6	26-28
2002-03	1-0-0-0	1-0-0-0	0-0-0-0	5-2	34-32	3-of-8	5-of-6	12-16
2003-04	0-1-0-0	0-0-0-0	0-1-0-0	3-5	26-25	1-of-4	3-of-5	15-13
2005-06	1-0-0	1-0-0	0-0-0	6-1	32-29	2-of-6	8-of-8	64-84
2006-07	0-1-0	0-0-0	0-1-0	3-5	39-34	2-of-11	6-of-9	27-41
2007-08	DID NOT PLAY	′						
2008-09	1-1-0	1-0-0	0-1-0	4-7	62-66	1-of-11	3-of-5	20-32
2009-10	0-0-1	0-0-1	0-0-0	3-3	32-32	1-of-7	5-of-5	12-16
2010-11	1-1-0	0-1-0	1-0-0	6-8	48-68	1-of-7	2-of-6	36-39
2011-12	0-1-0	0-0-0	0-1-0	2-4	24-40	0-of-2	3-of-5	10-4
2012-13	DID NOT PLAY	,						
2013-14	0-5-0	0-3-0	0-2-0	7-16	155-145	1-of-14	14-of-19	79-59
2014-15	3-1-0	2-0-0	1-1-0	13-12	117-143	2-of-15	12-of-15	80-79
2015-16	2-2-0	1-1-0	1-1-0	8-10	122-120	1-of-13	13-of-17	49-49
2016-17	2-1-1	2-0-0	0-1-1	13-10	137-125	1-of-8	7-of-8	29-29
TOTAL	12-15-0-4	8-5-0-3	4-10-0-1	84-97	943-991	18-of-125	93-of-125	508-540

OVERALL

Current Streak: Last 10 Games: Last Win:

Last Regulation Loss: Most Lopsided Win:

Most Lopsided Loss:

Most Goals Allowed: Most Goals, Both Teams:

Longest Pointless Streak: Longest Winless Streak:

Last Tie: Last OT Game: OT Record (W-L-T): Most Goals Scored: Longest Win Streak: Longest Pts. Streak: 0-1-0 since 4/4/17

5-4-1 2/17/17, 2-1 OT at CBJ 4/4/17, 1-4 at PIT 6, 12/22/16 (7-1 at CBJ) 5, 12/4/10 (2-7 at CBJ)

None

2/17/17, 2-1 OTW at CBJ

4-4-0

7, 12/22/16 (7-1 W at CBJ) 7, 12/4/10 (2-7 L at CBJ) 9, 12/4/10 (2-7 L at CBJ) 3, 4/4/15 - 11/27/15

4, 2/17/01 - 12/31/02 (2-0-0-2)

6, 2/26/12 - 3/28/14

6, 2/26/12 - 3/28/14 (0-6-0-0)

AT CBJ

2-0-0 since 12/22/16 5-5-0 2/17/17, 2-1 OT 3/11/16, 2-3 6, 12/22/16 (7-1) 5, 12/4/10 (2-7)

None

2/17/17, 2-1 OTW 4-3-0

7, 12/22/16 (7-1 W) 7, 12/4/10 (2-7 L) 9, 12/4/10 (2-7 L)

3, 2x, 12/13/14 - 11/27/15, most recent 6, 2/17/01 - 10/30/09 (3-0-0-3)

4, 12/4/10 - 3/28/14

5, 10/30/09 - 3/28/14 (0-4-0-1)

AT PIT

0-2-1 since 12/21/15 3-6-1 11/13/15, 2-1 4/4/17, 1-4 3, 2/8/11 (4-1)

3, 4x (4/4/17 most recent, 1-4)

None 2/3/17, 3-4 OTL 0-1-0

4, 2x (2/8/11 most recent, 4-1 W) 5, 5x (12/21/15 most recent, 2-5 L) 8, 3x (3/1/15 most recent, 3-5 L)

1, 4x, 11/13/15 most recent 1, 5x, 2/3/17 most recent (0-0-0-1)

3, 2x, 2/26/12 - 12/9/13 most recent

3, 3x, 12/21/15 - current most recent (0-2-0-1)

ALL-TIME RESULTS

2000-01 10/21	(0-1-0-1) at PIT 5, CBJ 2	2001-02 (1-0-0-1) 2/28 PIT 4, at CBJ 3 0T	2002-03 (1-0-0-0) 12/31 at CBJ 5, PIT 2	2003-04 (1-0-0-0) 12/13 at PIT 5, CBJ 3	2005-06 1/11	(1-0-0) at CBJ 6, PIT 1	2006-07 (0-1-0) 10/21 at PIT 5, CBJ 3
2/17 PI	T 3, at CBJ 2 OT	3/11 CBJ 4, at PIT 2					
2007-08	(0-0-0)	2008-09 (1-1-0)	2009-10 (0-0-1)	2010-11 (1-1-0)	2011-12	(0-1-0)	2012-13 (0-0-0)
DID NOT P	LAY	2/6 at PIT 4, CBJ 1	10/30 PIT 4, at CBJ 3 SO	12/4 PIT 7, at CBJ 2	2/26	at PIT 4, CBJ 2	DID NOT PLAY
		3/12 at CBJ 4, PIT 3 SO		2/8 CBJ 4, at PIT 1			
2013-14	(0-5-0)	2014-15 (3-1-0)	2015-16 (2-2-0)	2016-17 (2-1-1)			
11/1	at PIT 4, CBJ 2	12/13 at CBJ 4, PIT 3 SO	11/13 CBJ 2, at PIT 1	12/22 at CBJ 7, PIT 1			
11/2	PIT 3, at CBJ 0	2/19 CBJ 2, at PIT 1	11/27 at CBJ 2, PIT 1 OT	2/3 at PIT 4, CBJ 3 OT			
12/9	at PIT 2, CBJ 1	3/1 at PIT 5, CBJ 3	12/21 at PIT 5, CBJ 2	2/17 at CBJ 2, PIT 1 0T			
12/29	PIT 5, at CBJ 3	4/4 at CBJ 5, PIT 3	3/11 PIT 3, at CBJ 2	4/4 at PIT 4, CBJ 1			
3/28	PIT 2, at CBJ 1						

SHUTOUTS

CBJ 0 None

PIT 11/2/13, Zatkoff 19 saves (0-3 at CBJ)

HAT TRICKS

4/4/15, Foligno against Fleury (2) and 1 EN (5-3 W at CBJ); 12/22/16, Hartnell against Murray (2) and Fleury (1) (7-1 W at CBJ) **CBJ** 2 PIT 12/29/13, Neal against McElhinney (3) (3-5 L at CBJ)

PENALTY SHOTS

CBJ 12/13/14, Jenner goal against Greiss (4-3 SOW at CBJ) PIT 10/21/06, Staal goal against Norrena (3-5 L at PIT) 1



ST. LOUIS BLUES

@StLouisBlues

.667

Scottrade Center / 1401 Clark Ave. at Brett Hull Way / St. Louis, MO 63103 stlouisblues.com / p: 314.622.2500



DIRECTORY

First Season: 1967-68 Home Ice: Scottrade Center Capacity: 19,150 (opened in 1994)

Playoff Appearances: 41 (most recent, 2016-17)

Stanley Cup Titles: None

Chairman and Governor: Tom Stillman President Hockey Ops. & GM: Doug Armstrong

Head Coach: Mike Yeo

Associate Coach: Craig Berube

Assistant Coaches:

Darryl Sydor, Steve Ott, Daniel Tkaczuk

Public Relations Contact: Mike Caruso

TV Play-By-Play: John Kelly

TV Color Analyst: Darren Pang / Bernie Federko

Radio Play-By-Play: Chris Kerber Radio Color Analyst: Kelly Chase

2017-18 SCHEDULE

 DATE
 HOME/AWAY
 START (ET)

 Oct. 28, 2017
 at STL
 8:00 PM

 Mar. 24, 2018
 at CBJ
 7:00 PM

2016-17 SEASON

Record: 46-29-7, 99 pts. **Home:** 24-12-5, 53 pts. **Away:** 22-17-2, 46 pts.

Playoffs: Lost 4-2 (NSH) in West Semifinals

LEADERS

Points: Vladimir Tarasenko, 75 Goals: Vladimir Tarasenko, 39

Assists: Vladimir Tarasenko & Jaden Schwartz, 36

+/-: Jaden Schwartz, 14

Def. Points: Alex Pietrangelo, 48

Goaltending: Jake Allen, 33-20-5, 2.42 GAA

2016-17 RESULTS (1-0-1)

DATE Nov. 5, 2016 Nov. 12, 2016		at S	ULT TL 2, BJ 8,		1 (OT 4)	18,2 15,78	45		W/L GOALTENDERS Carter Hutton / Curtis McElhinney Sergei Bobrovsky / Carter Hutton				Vla		ir Tar	rasenl binsk								
GOALS BY PERIOR	D	1ST	2N	D	3R	D	01	г :	ΓΟΤΑL				SHOTS BY PERIOD		1ST	2N	D	3R	D	0.	г т	TAL			
Columbus		3		5		1	()	9				Columbus		12		7		21		1	51			
St. Louis		1		1		3	•	1	6				St. Louis		17	3	12	1	16	:	2	67			
POWER PLAY		GOALS	;		ATTE	EMPTS	;		PCT				PENALTY KILLING		KILLS			ATTE	EMPTS	5		PCT			
Columbus		1				5			20.0				Columbus		5				9			55.6			
St. Louis		4				9			44.4				St. Louis		4				5			80.0			
COLUMBUS	GP	G	Α	Р	+/-	PIM	PP	SH	GW	EN	S	%	ST. LOUIS	GP	G	Α	Р	+/-	PIM	PP	SH	GW	EN	S	%
Cam Atkinson	2	0	4	4	2	2	0	0	0	0	8	0.0	Vladimir Tarasenko	2	2	3	5	0	0	1	0	1	0	9	22.2
Nick Foligno	2	1	2	3	2	7	0	0	0	0	2	50.0	Kevin Shattenkirk	2	1	2	3	1	0	1	0	0	0	3	33.3
Sam Gagner	2	2	0	2	0	0	0	0	0	0	7	28.6	David Perron	2	0	3	3	-1	2	0	0	0	0	1	0.0
Brandon Saad	2	0	2	2	0	0	0	0	0	0	4	0.0	Robby Fabbri	2	2	0	2	-1	2	2	0	0	0	7	28.6
Boone Jenner	2	0	2	2	4	2	0	0	0	0	4	0.0	Jay Bouwmeester	2	1	0	1	-3	0	0	0	0	0	7	14.3
GOALTEN	1D	ING																							
COLUMBUS	GP	MIN	GA	G	AA	S0	W	L	0TL	SA	١	SV%	ST. LOUIS	GP	MIN	GA	GA/	4 5	٥0 ا	W	L	0TL	SA		SV%
Curtis McElhinney	y 1	64	2	1.	87	0	0	0	1	30)	.933	Carter Hutton	2	99	5	3.02	2	0	1	1	0	39		.872

Sergei Bobrovsky 1

4.00

.892

Jake Allen

MBUS VS. ST. LOUIS ALL-TIME

SEASON	W-L-T/0	HOME	AWAY	GF-GA	SF-SA	PP	PK	PIM
2000-01	1-2-2-0	1-0-1-0	0-2-1-0	7-14	110-172	3-of-24	20-of-24	63-63
2001-02	1-3-1-0	1-1-1-0	0-2-0-0	12-16	108-161	3-of-24	13-of-16	54-72
2002-03	2-3-0-0	1-1-0-0	1-2-0-0	12-22	127-159	5-of-26	21-of-28	97-93
2003-04	1-3-0-2	1-1-0-1	0-2-0-1	14-19	162-190	6-of-30	18-of-25	74-84
2005-06	5-2-1	3-1-0	2-1-1	21-19	220-251	5-of-38	48-of-55	190-138
2006-07	4-1-3	1-1-2	3-0-1	29-19	211-211	9-of-37	38-of-45	127-127
2007-08	3-5-0	3-1-0	0-4-0	17-25	218-213	4-of-31	26-of-34	165-153
2008-09	1-4-1	1-2-0	0-2-1	14-23	150-153	3-of-20	27-of-35	105-80
2009-10	3-2-1	2-1-0	1-1-1	15-17	156-181	4-of-31	17-of-25	95-94
2010-11	2-2-2	1-1-1	1-1-1	22-21	167-170	4-of-26	8-of-15	128-166
2011-12	2-4-0	1-2-0	1-2-0	14-17	178-186	4-of-32	19-of-22	104-146
2012-13	1-3-0	1-1-0	0-2-0	7-10	91-99	1-of-11	13-of-16	82-74
2013-14	0-1-1	0-0-1	0-1-0	5-10	57-68	1-of-8	3-of-4	22-30
2014-15	2-0-0	1-0-0	1-0-0	11-3	50-64	1-of-2	8-of-10	21-9
2015-16	1-1-0	1-0-0	0-1-0	4-4	62-52	0-of-5	4-of-5	10-8
2016-17	1-0-1	1-0-0	0-0-1	9-6	51-67	1-of-5	5-of-9	33-25
TOTAL	30-36-3-12	20-13-2-5	10-23-1-7	213-245	2,118-2,397	54-of-350	288-of-368	1,370-1,362

Current Streak: Last 10 Games: Last Win: Last Regulation Loss: Most Lopsided Win: **Most Lopsided Loss:** Last Tie: Last OT Game: OT Record (W-L-T): Most Goals Scored: Most Goals Allowed:

Most Goals, Both Teams: Longest Win Streak: Longest Pts. Streak: Longest Pointless Streak: Longest Winless Streak:

OVERALL 1-0-1 since 11/5/16 5-3-2

11/12/16, 8-4 at CBJ 11/28/15, 1-3 at STL 7, 11/10/10 (8-1 at CBJ) 6, 10/17/02 (1-7 at STL) 10/4/01, 3-3 at CBJ 11/5/16, 1-2 OTL at STL 3-12-3

7, 10/17/02 (1-7 L at STL) 12, 11/12/16 (8-4 W at CBJ) 4, 3/25/07 - 11/4/07 8, 1/20/06 - 1/9/07 (5-0-0-3) 5, 2/17/08 - 2/3/09

6, 12/28/02 - 1/15/04 (0-4-0-2)

AT CBJ

4-0-1 since 4/12/13 5-4-1 11/12/16, 8-4 1/31/13, 1-4 7, 11/10/10 (8-1) 5, 2x (4/3/11 most recent, 1-6) 10/4/01, 3-3

12/14/13, 3-4 OTL 2-5-2

8, 2x (11/12/16 most recent, 8-1 W at CBJ) 8, 2x, (11/12/16 most recent, 8-4 W) 6, 2x (4/3/11 most recent, 1-6 L) 12, 11/12/16 (8-4 W) 4, 3/25/07 - 1/11/08 5, 4/12/13 - current, (4-0-0-1)

2, 3x, 3/11/12 - 1/31/13 most recent 3, 3x, 3/9/11 - 11/27/11 most recent (0-2-0-1)

11/5 at STL 2, CBJ 1 OT

at CBJ 8, STL 4

11/12

AT STL

0-1-1 since 11/28/15 2-6-2 3/28/15, 4-2 11/28/15, 1-3 4, 12/9/06 (5-1) 6, 10/17/02 (1-7) 2/1/01, 2-2 11/5/16, 1-2 OTL 1-7-1

5, 4x (3/31/12 most recent, 5-2 W) 7, 10/17/02 (1-7 L) 10, 12/18/11 (4-6 L) 3, 3/31/06 - 12/9/06 6, 3/13/06 - 3/27/07 (4-0-0-2) 5, 11/16/07 - 1/3/09 8, 11/16/07 - 1/12/10 (0-7-0-1)

ALL-TIME RESULTS

2000-01	(1-2-2-0)	2001-02 (1-3-1-0)	2002-03 (2-3-0-0)	2003-04 (1-3-0-2)	2005-06 (5-2-1)	2006-07 (4-1-3)
12/26	at STL 5, CBJ 0	10/4 at CBJ 3, STL 3 0T	10/17 at STL 7, CBJ 1	12/12 STL 3, at CBJ 2 0T	11/9 at CBJ 3, STL 1	11/9 CBJ 4, at STL 2
2/1 CE	3J 2, at STL 2 0T	11/13 at CBJ 3, STL 2 0T	11/7 CBJ 5, at STL 2	12/16 at STL 2, CBJ 1 0T	11/16 STL 2, at CBJ 0	11/22 STL 4, at CBJ 3 SO
2/6 at	CBJ 2, STL 2 OT	11/29 STL 3, at CBJ 1	11/20 at CBJ 3, STL 2	12/29 STL 3, at CBJ 2	11/26 CBJ 4, at STL 3	12/9 CBJ 5, at STL 1
4/1	at CBJ 2, STL 1	12/1 at STL 4, CBJ 3	12/28 STL 6, at CBJ 1	1/15 at STL 5, CBJ 3	12/1 at STL 4, CBJ 1	1/9 STL 4, at CBJ 3 SO
4/5	at STL 4, CBJ 1	1/3 at STL 4, CBJ 2	12/29 at STL 5, CBJ 2	1/21 at CBJ 3, STL 1	1/20 at CBJ 4, STL 3 SO	2/14 STL 4, at CBJ 2
				3/13 at STL 5, CBJ 3	3/13 at STL 3, CBJ 2 0T	2/20 at STL 5, CBJ 4 SO
					3/31 CBJ 4, at STL 2	3/25 at CBJ 4, STL 1
					4/13 at CBJ 4, STL 1	3/27 CBJ 4, at STL 1
2007-08	(3-5-0)	2008-09 (1-4-1)	2009-10 (3-2-1)	2010-11 (2-2-2)	2011-12 (2-4-0)	2012-13 (1-3-0)
10/25	at CBJ 3, STL 0	1/3 at STL 5, CBJ 2	11/30 at CBJ 5, STL 2	11/10 at CBJ 8, STL 1	11/27 STL 2, at CBJ 1	1/31 STL 4, at CBJ 1
11/4	at CBJ 3, STL 0	2/3 STL 4, at CBJ 2	1/12 at STL 4, CBJ 1	12/9 at STL 4, CBJ 1	12/18 at STL 6, CBJ 4	2/23 at STL 2, CBJ 1
11/16	at STL 3, CBJ 2	2/18 at CBJ 4, STL 3	1/18 at CBJ 4, STL 2	1/22 CBJ 5, at STL 2	2/14 at CBJ 2, STL 1	4/5 at STL 3, CBJ 1
1/8	at STL 6, CBJ 1	3/28 at STL 4, CBJ 3 SO	1/30 CBJ 3, at STL 2 OT	3/7 at STL 5, CBJ 4 SO	3/10 at STL 4, CBJ 1	4/12 at CBJ 4, STL 1
1/11	at CBJ 6, STL 4	3/29 STL 5, at CBJ 2	3/13 STL 5, at CBJ 1	3/9 STL 4, at CBJ 3 OT	3/11 STL 2, at CBJ 1	
2/17	at STL 5, CBJ 1	4/10 at STL 3, CBJ 1	4/5 at STL 2, CBJ 1 0T	4/3 STL 6, at CBJ 1	3/31 CBJ 5, at STL 2	
4/5	at STL 3, CBJ 0					
4/6	STL 4, at CBJ 1					
2013_1/	(0-1-1)	201/-15 (2-0-0)	2015_16 (1_1_0)	2014_17 (1_0_1)		

SHUTOUTS

1/4

CBJ 2 10/25/07, Leclaire 36 saves (3-0 at CBJ); 11/4/07, Leclaire 21 saves (3-0 at CBJ)

11/17

11/28

STL 3 12/26/00, Johnson 24 saves (0-5 at STL); 11/16/05, Sanford 36 saves (0-2 at CBJ); 4/5/08, Legace 25 saves (0-3 at STL)

at CBJ 3, STL 1

at STL 3, CBJ 1

HAT TRICKS

CBJ 1 11/30/09, Umberger against Mason (2) and 1 EN (5-2 W at CBJ)

at CBJ 7, STL 1

CBJ 4, at STL 2

2/6

3/28

STL O None

12/14 STL 4, at CBJ 3 OT

at STL 6, CBJ 2

PENALTY SHOTS

CBJ U None

STL 12/16/03, Demitra unsuccessful against Denis (1-2 OTL at STL)



SAN JOSE SHARKS

@SanJoseSharks

SAP Center at San Jose / 525 W. Santa Clara St. / San Jose, CA 95113 sanjosesharks.com / p: 408.999.5757



DIRECTORY

First Season: 1991-92

Home Ice: SAP Center at San Jose Capacity: 17,562 (opened in 1993)

Playoff Appearances: 19 (most recent, 2016-17)

Stanley Cup Titles: None General Manager: Doug Wilson Head Coach: Peter DeBoer Assistant Coaches: Dave Barr,

Johan Hedberg, Steve Spott, Rob Zettler

Public Relations Contact: Scott Emmert

TV Play-By-Play: Randy Hahn TV Color Analyst: Jamie Baker

Radio Play-By-Play: Dan Rusanowsky

Radio Color Analyst: Bret Hedican / Daavid Maley

2017-18 SCHEDULE

 DATE
 HOME/AWAY
 START (ET)

 Feb. 2, 2018
 at CBJ
 7:00 PM

 Mar. 4, 2018
 at SJS
 9:00 PM

2016-17 SEASON

Record: 46-29-7, 99 pts. **Home:** 26-11-4, 56 pts. **Away:** 20-18-3, 43 pts.

Playoffs: Lost 4-2 (EDM) in First Round

LEADERS

2 120

1.50

943

Points: Brent Burns, 76

Goals: Brent Burns & Joe Pavelski, 29

Assists: Brent Burns, 47 +/-: Brent Burns, 19

Def. Points: Brent Burns, 76

Goaltending: Martin Jones 35-23-6, 2.40 GAA

2016-17 RESULTS (0-2-0)

DATE Oct. 15, 2016 Oct. 27, 2016	SJ	SULT S 3, at SJS 3,		•	ATTN 16,54 17,22	46		Ma	rtin		DERS Sergei Bobrovsky Sergei Bobrovsky			Pat	GOAI rick I nas H	4arl							
GOALS BY PERIOD Columbus San Jose	1ST 0 3		D 0	3RD 3 3	01	-	TOTAL 3 6				SHOTS BY PERIOD Columbus San Jose		1ST 15 21	2N I 1 2	6	3R 2		OT	TO	TAL 53 67			
POWER PLAY Columbus San Jose	GOAL 1 3			TTEMP1 5 7			PCT 20.0 42.9				PENALTY KILLING Columbus San Jose		KILLS 4 4	2		TTE	, MPTS 7 5		ļ	PCT 57.1 80.0			
COLUMBUS GP Scott Hartnell 2 Zach Werenski 2 Josh Anderson 2	G 1 1 1 1	A 1 0 0	2	-/- PII 1 0 -1 2 1 0	1 PP 0 1 0	SH 0 0	GW 0 0	EN 0 0 0	S 2 8 3	% 50.0 12.5 33.3	SAN JOSE Tomas Hertl David Schlemko Marc-Edouard Vlasic	GP 2 2 2	G 2 0 0	0	2 2	•/- -1 0	PIM 2 0 0	PP 1 0	SH 0 0	GW 1 0	EN 1 0 0	S 5 4 3	% 40.0 0.0 0.0
Alexander Wennberg 2 Cam Atkinson 2	0	1		0 0 -1 0	0	0	0	0	3 4	0.0 0.0	Brent Burns Patrick Marleau	2	0 1	0	2 1	1 -1	2 0	0 1	0	0 1	0 1	13 4	0.0 25.0
GOALTEND COLUMBUS GF		GA	GAA	50	w	1	OTL	SA		SV%	SAN JOSE	GP	MIN	GA	GAA	9	50 V	v		TL	SA		SV%

Sergei Bobrovsky 2 117

2.05

.938

Martin Jones

COLUMBUS VS. SAN JOSE ALL-TIME

SEASON	W-L-T/0	HOME	AWAY	GF-GA	SF-SA	PP	PK	PIM
2000-01	1-2-0-1	1-1-0-0	0-1-0-1	9-10	110-125	2-of-23	17-of-20	54-58
2001-02	1-3-0-0	1-1-0-0	0-2-0-0	11-19	109-107	6-of-22	9-of-16	67-69
2002-03	1-3-0-0	1-1-0-0	0-2-0-0	7-14	111-136	3-of-21	16-of-20	105-86
2003-04	1-2-0-1	0-1-0-1	1-1-0-0	6-9	101-153	2-of-17	14-of-15	50-52
2005-06	2-2-0	2-0-0	0-2-0	12-12	106-130	4-of-19	22-of-25	54-46
2006-07	1-3-0	1-1-0	0-2-0	5-11	96-118	3-of-22	20-of-27	72-62
2007-08	1-2-1	1-1-0	0-1-1	7-10	92-90	2-of-14	12-of-15	46-44
2008-09	2-2-0	2-0-0	0-2-0	9-11	116-125	2-of-12	14-of-18	58-46
2009-10	1-2-1	1-0-1	0-2-0	9-10	98-150	2-of-12	15-of-17	61-61
2010-11	2-2-0	0-2-0	2-0-0	10-8	128-130	5-of-19	18-of-22	63-57
2011-12	1-3-0	1-1-0	0-2-0	8-13	115-156	3-of-10	13-of-17	91-91
2012-13	3-0-0	2-0-0	1-0-0	14-5	88-92	3-of-8	4-of-6	26-28
2013-14	0-1-1	0-0-1	0-1-0	5-6	59-74	0-of-7	7-of-8	16-14
2014-15	2-0-0	1-0-0	1-0-0	7-5	56-74	2-of-8	7-of-8	21-21
2015-16	1-1-0	0-1-0	1-0-0	8-7	55-72	1-of-5	8-of-9	41-25
2016-17	0-2-0	0-1-0	0-1-0	3-6	53-67	1-of-5	4-of-7	14-10
TOTAL	20-30-0-5	14-11-0-3	6-19-0-2	130-156	1,493-1,799	41-of-224	200-of-250	839-770

Current Streak: Last 10 Games: Last Win:

Last Regulation Loss:

Most Lopsided Win:

Most Lopsided Loss: Last Tie: Last OT Game: OT Record (W-L-T): Most Goals Scored:

Most Goals Scored:
Most Goals Allowed:
Most Goals, Both Teams:
Longest Win Streak:
Longest Pts. Streak:

Longest Pts. Streak: Longest Pointless Streak: Longest Winless Streak: **OVERALL** 0-3-0 since 11/22/15

5-4-1

11/3/15, 5-2 at SJS 10/27/16, 1-3 at SJS

4, 3x (4/9/13 most recent, 4-0 at CBJ)

8, 3/30/02 (2-10 at SJS)

None

3/13/14, 3-4 SOL at CBJ

4-5-0

6, 3x (2/11/13 most recent, 6-2 W at CBJ)

10, 3/30/02 (2-10 L at SJS) 12, 3/30/02 (2-10 L at SJS) 4, 2/21/12 - 4/21/13

4, 2x, 3/13/14 - 11/3/15 (3-0-0-1) 4, 2x, 2/9/11 - 1/31/12, most recent 5, 1/5/08 - 12/4/08 (0-4-0-1) AT CBJ

0-2-0 since 11/22/15 4-5-1 11/15/14, 2-1 10/15/16, 2-3 at CBJ

4, 3x (4/9/13 most recent, 4-0)

3, 10/23/06 (0-3)

None

3/13/14, 3-4 SOL

2-3-0

6, 3x (2/11/13 most recent, 6-2 W) 5, 3x (11/22/15 most recent, 3-5 L) 9, 2x (2/21/12 most recent, 6-3 W)

3, 2/21/12 - 4/9/13

5, 2/21/12 - 11/15/14 (4-0-0-1)

3, 10/8/10 - 1/14/12

3, 10/8/10 - 1/14/12 (0-3-0-0)

AT SJS

0-1-0 since 10/27/16

5-5-0 11/3/15, 5-2 10/27/16, 1-3 3, 2x (11/3/15, 5-2) 8, 3/30/02 (2-10)

None

10/9/10, 3-2 OTW

2-2-0

5, 2x (11/3/15 most recent, 5-2 W)

10, 3/30/02 (2-10 L) 12, 3/30/02 (2-10 L)

2, 2x, 10/23-14 - 11/3/15 most recent 2, 2x, 10/23-14 - 11/3/15 most recent (2-0-0-0)

6, 2/23/04 - 1/5/08

11, 2/23/04 - 3/6/10 (0-10-0-1)

ALL-TIME RESULTS

at SJS 3, CBJ 2

SJS 4 at CBJ 3 SO

10/23

11/15

CBJ 5, at SJS 4

at CBJ 2, SJS 1

2000-01	(1-2-0-1) 20	001-02	(1-3-0-0)	2002-03	(1-3-0-0)	2003-0	04 (1-2-0-1)	2005-06	(2-2-0)	2006-07	(1-3-0)
10/25 SJS 3	3, at CBJ 1 10,	0/27 at	SJS 2, CBJ 0	10/25	SJS 5, at CBJ 4	12/31	SJS 1, at CBJ 0	10/12	at SJS 4, CBJ 1	10/23	SJS 3, at CBJ 0
11/9 at CE	3J 5, SJS 2 1/2	'24 at	CBJ 6, SJS 2	12/6	at SJS 3, CBJ 2	1/8	CBJ 3, at SJS 2 OT	10/21	at CBJ 4, SJS 1	1/6	at SJS 5, CBJ 2
12/14 at SJ	S 2, CBJ 1 3/3	/30 at S	JS 10, CBJ 2	2/12	at CBJ 1, SJS 0	2/14	SJS 2, at CBJ 1 0T	1/5	at SJS 6, CBJ 3	2/16	at CBJ 3, SJS 0
2/20 at SJS 3	, CBJ 2 OT 4/°	/10 SJ:	S 5, at CBJ 3	2/21	at SJS 6, CBJ 0	2/23	at SJS 4, CBJ 2	3/28	at CBJ 4, SJS 1	3/16	at SJS 3, CBJ 0
2007-08	(1-2-1) 20	008-09	(2-2-0)	2009-10	(1-2-1)	2010-1	1 (2-2-0)	2011-12	(1-3-0)	2012-13	(3-0-0)
10/27 at CE	3J 2, SJS 1 10,	0/14 at:	SJS 5, CBJ 2	10/8	at SJS 6, CBJ 3	*10/8	SJS 3, at CBJ 2	1/5	at SJS 2, CBJ 1	2/11	at CBJ 6, SJS 2
1/5 at SJ	S 3, CBJ 2 12,	2/4 at:	SJS 3, CBJ 2	11/4 S	SJS 3, at CBJ 2 SO	*10/9	CBJ 3, at SJS 2 OT	1/14	SJS 2, at CBJ 1	4/9	at CBJ 4, SJS 0
2/8 at SJS 2	, CBJ 1 OT 12,	2/17 at CB.	J 2, SJS 1 0T	2/10	at CBJ 3, SJS 0	11/20	CBJ 3, at SJS 0	1/31	at SJS 6, CBJ 0	4/21	CBJ 4, at SJS 3
2/27 SJS 4	4, at CBJ 2 2/	7 at CB.	J 3, SJS 2 OT	3/6	at SJS 2, CBJ 1	2/9	SJS 3, at CBJ 2	2/21	at CBJ 6, SJS 3		
2013-14	(0-1-1) 20	014-15	(2-0-0)	2015-16	(1-1-0)	2016-1	7 (0-2-0)				

10/15

10/27

SJS 3, at CBJ 2

at SJS 3, CBJ 1

SHUTOUTS

2/7

3/13

CBJ 5 2/12/03, Denis 38 saves (1-0 at CBJ); 2/16/07, Norrena 29 saves (3-0 at CBJ); 2/10/10, Mason 40 saves (3-0 at CBJ); 11/20/10, Garon 35 saves (3-0 at SJS); 4/9/13, Bobrovsky 30 saves (4-0 at CBJ)

SJ 6 10/27/01, Nabokov 16 saves (0-2 at SJS); 2/21/03, Nabokov 29 saves (0-6 at SJS); 12/31/03, Nabokov 26 saves (0-1 at CBJ); 10/23/06, Toskala 23 saves (0-3 at CBJ); 3/16/07, Toskala 35 saves (0-3 at SJS); 1/31/12, Niemi 30 saves (0-6 at SJS)

CBJ 5, at SJS 2

SJS 5, at CBJ 3

HAT TRICKS

CBJ 3 1/24/02, Knutsen against Nabokov (2) and Kiprusoff (1) (6-2 W at CBJ); 11/20/10, Nash against Nittymaki (2) and 1 EN (3-0 W at SJS); 2/21/12, Carter against Niemi (2) and Greiss (1) (6-3 W at CBJ)

SJ 3 1/5/06, Cheechoo against Denis (3) (3-6 L at SJS); 1/6/07, Clowe against Norrena (3) (2-5 L at SJS); 10/8/09, Heatley against Mason (2) and Garon (1) (3-6 L at SJS)

11/22

PENALTY SHOTS

CBJ 2 11/9/00, Kron unsuccessful against Shields (5-2 W at CBJ); 2/8/08, Nash unsuccessful against Nabokov (1-2 OTL at SJS) 5J 2 2/23/04, Cheechoo goal against Leclaire (2-4 L at SJS); 10/8/09, Heatley goal against Garon (3-6 L at SJS)



TAMPA BAY LIGHTNING

@TBLightning

SV%

.897

.868

OTI

2 0

SA

68

Amalie Arena / 401 Channelside Dr. / Tampa, FL 33602 tampabaylightning.com / p: 813.301.6500



DIRECTORY

First Season: 1992-93 Home Ice: Amalie Arena

Capacity: 19,204 (opened in 1995)

Playoff Appearances: 9 (most recent, 2015-16)

Stanley Cup Titles: 1 (2004) Chairman and Governor: Jeff Vinik

VP and General Manager: Steve Yzerman

Head Coach: Jon Cooper

Associate Coach: Rick Bowness

Assistant Coaches: Brad Lauer, Todd Richards
Public Relations Contact: Brian Breseman

TV Play-By-Play: Rick Peckham TV Color Analyst: Brian Engblom Radio Play-By-Play: Dave Mishkin Radio Color Analyst: Phil Esposito

2017-18 SCHEDULE

 DATE
 HOME/AWAY
 START (ET)

 Oct. 19, 2017
 at CBJ
 7:00 PM

 Nov. 4, 2017
 at TBL
 7:00 PM

 Dec. 31, 2017
 at CBJ
 6:00 PM

2016-17 SEASON

Record: 42-30-10, 94 pts. Home: 23-14-4, 50 pts. Away: 19-16-6, 44 pts. Playoffs: Did not qualify

LEADERS

Points: Nikita Kucherov, 85 Goals: Nikita Kucherov, 40 Assists: Victor Hedman, 56 +/-: Nikita Kucherov, 13 Def. Points: Victor Hedman, 72

Goaltending: Andrei Vasilevskiy, 23-17-7, 2.61 GAA

2016-17 RESULTS (3-0-0)

GP MIN

GΔ

GAA

1.00

2.00

S₀

OTI

0

SΔ

32

55

DATE Nov. 25, 2016 Nov. 29, 2016 Jan. 13, 2017	RESULT CBJ 5, at TBL 3 at CBJ 5, TBL 1 CBJ 3, at TBL 1					19,09 10,36 19,09	2		Se Se	rgei rgei	Bobrove	DERS sky / Ben Bishop sky / Andrei Vasilevsk alo / Andrei Vasilevsk	•		B A	lexa	on Sa	Vennb	erg						
GOALS BY PERIOD Columbus	1 ST 3	2NI		3R		ОТ	т	OTAL 13			, ,	SHOTS BY PERIOD	•	1 ST 32		ND 40	3R		0T -		TAL 107				
Tampa Bay	1		2		2	-		5				Tampa Bay		29		23		35	-		87				
POWER PLAY	GOALS	5			MPTS	,		PCT				PENALTY KILLING		KILLS				MPTS	i		PCT				
Columbus	2				7			28.6				Columbus		5				5			0.0				
Tampa Bay	0				5			0.0				Tampa Bay		5				7		7	71.4				
COLUMBUS GP	G	Α	Ρ	+/-	PIM	PP	SH	GW	EN	S	%	TAMPA BAY	GP	G	Α	Р	+/-	PIM	PP	SH	GW	EN	S	%	
Josh Anderson 3	3	2	5	3	9	0	0	0	0	15	20.0	Ondrej Palat	3	1	2	3	1	2	0	0	0	0	5	20.0	
Alexander Wennberg 3	2	2	4	0	0	0	0	1	0	5	40.0	Valtteri Filppula	3	1	2	3	-2	4	0	0	0	0	3	33.3	
Scott Hartnell 3	1	2	3	2	0	0	0	0	0	7	14.3	Nikita Kucherov	3	1	1	2	-2	0	0	0	0	0	10	10.0	
Nick Foligno 3	2	0	2	1	2	2	0	1	0	9	22.2	Jason Garrison	3	1	0	1	0	0	0	0	0	0	4	25.0	
Cam Atkinson 3	1	1	2	1	0	0	1	0	0	8	12.5	Jonathan Drouin	3	1	0	1	-4	0	0	0	0	0	7	14.3	
GOALTEND	ING																								

COLUMBUS

Joonas Korpisalo 1 60

Sergei Bobrovsky 2 120

SV%

.969

.927

ΤΔΜΡΔ ΒΔΥ

Ben Bishop

Andrei Vasilevskiv 2 119

GP MIN

1 55

GΑ

GAA

3.54

5.49

LUMBUS VS. TAMPA BAY ALL-TIME

SEASON	W-L-T/0	HOME	AWAY	GF-GA	SF-SA	PP	PK	PIM
2000-01	1-1-0-0	1-0-0-0	0-1-0-0	4-5	52-60	1-of-12	9-of-12	28-24
2001-02	0-1-0-0	0-0-0-0	0-1-0-0	0-1	27-24	0-of-1	3-of-3	16-2
2002-03	0-0-1-0	0-0-1-0	0-0-0-0	2-2	26-27	1-of-8	5-of-6	12-16
2003-04	1-1-0-0	0-1-0-0	1-0-0-0	2-1	35-65	0-of-5	3-of-3	8-12
2005-06	0-1-0	0-0-0	0-1-0	2-4	24-39	1-of-3	6-of-6	12-6
2006-07	DID NOT PLAY	1						
2007-08	1-0-0	1-0-0	0-0-0	5-3	25-27	1-of-4	7-of-7	24-18
2008-09	0-0-1	0-0-0	0-0-1	1-2	34-17	0-of-3	0-of-1	2-6
2009-10	1-0-0	1-0-0	0-0-0	3-2	25-18	1-of-6	3-of-4	18-22
2010-11	0-0-1	0-0-0	0-0-1	2-2	30-22	0-of-4	3-of-4	8-6
2011-12	0-2-0	0-1-0	0-1-0	4-7	52-59	1-of-7	6-of-7	14-14
2012-13	DID NOT PLAY	1						
2013-14	2-1-0	2-0-0	0-1-0	6-5	87-76	3-of-10	7-of-9	20-22
2014-15	1-2-0	0-1-0	1-1-0	8-11	87-106	4-of-12	7-of-9	30-32
2015-16	0-3-0	0-2-0	0-1-0	3-11	95-91	0-of-10	10-of-13	71-36
2016-17	3-0-0	1-0-0	2-0-0	13-5	107-87	2-of-7	5-of-5	19-23
TOTAL	10-12-1-2	6-5-1-0	4-7-0-2	55-61	706-718	15-of-92	74-of-89	282-239

Current Streak: Last 10 Games: Last Win:

Last Regulation Loss: Most Lopsided Win: Most Lopsided Loss:

Last Tie: Last OT Game:

Longest Pointless Streak: Longest Winless Streak:

OT Record (W-L-T): Most Goals Scored: Most Goals Allowed: Most Goals, Both Teams: Longest Win Streak: Longest Pts. Streak:

1/18/11, 2-3 SOL at TBL 0-2-1

7, 11/8/14 (4-7 L at CBJ) 11, 11/8/14 (4-7 L at CBJ) 3, 11/25/16 - current 4, 3/9/08 - 1/18/11 (2-0-0-2)

4, 1/31/15-3/13/16

OVERALL

4-6-0

3-0-0 since 11/25/16

1/13/17, 3-1 at TBL

3/13/16, 0-4 at CBJ

4, 11/29/16 (5-1 at CBJ)

4, 3/13/16, 0-4 at CBJ

10/23/02, 2-2 at CBJ

4, 2x, 1/31/15 - 3/13/16 (0-4-0-0)

AT CBJ

1-0-0 since 11/29/16 5-5-0 11/29/16, 5-1 3/13/16, 0-4 4, 11/29/16 (5-1) 4, 3/13/16, (0-4) 10/23/02, 2-2

10/23/02, 2-2 T 0-0-1

5, 3x (11/29/16 most recent, 5-1 W at CBJ) 5, 2x (11/29/16 most recent, 5-1 W) 7, 11/8/14 (4-7 L) 11, 11/8/14 (4-7 L)

> 2, 2x, 12/3/13 - 1/13/14, most recent 2. 3x. 12/3/13 - 1/13/14. most recent (2-0-0-0) 3, 11/8/14 - 3/13/16

3, 11/8/14 - 3/13/16 (0-3-0-0)

AT TBL

2-0-0 since 11/25/16 3-5-2 1/13/17, 3-1 12/26/15, 2-5

> 2, 4x (1/13/17 most recent, 3-1) 3, 2x (12/26/15, most recent, 2-5)

None 1/18/11, 2-3 SOL 0-2-0 5, 11/25/16 (5-3 W)

5, 12/26/15 (2-5 L) 8, 11/25/16 (5-3 W) 2, 11/25/16 - current

2, 2x, 11/25/16 - current most recent (2-0-0-0) 2, 3x, 1/31/15 - 12/26/15 most recent 5, 1/13/06 - 4/11/14 (0-3-0-2)

ALL-TIME RESULTS

2000-01	(1-1-0-0)	2001-02	(0-1-0-0)	2002-03	(0-0-1-0)	2003-04	(1-1-0-0)	2005-06	(0-1-0)	2006-07	(0-0-0)
1/21	at CBJ 3, TBL 1	12/6	at TBL 1, CBJ 0	10/23 at	CBJ 2, TBL 2 OT	10/23	TBL 1, at CBJ 0	1/13	at TBL 4, CBJ 2	DID NOT PLAY	
3/10	at TBL 4, TBL 1					1/2	CBJ 2, at TBL 0				
2007-08	(1-0-0)	2008-09	(0-0-1)	2009-10	(1-0-0)	2010-11	(0-0-1)	2011-12	(0-2-0)	2012-13	(0-0-0)
3/9	at CBJ 5, TBL 3	3/24 at	t TBL 2, CBJ 1 OT	3/30	at CBJ 3, TBL 2	1/18 a	t TBL 3, CBJ 2 SO	12/17	TBL 3, at CBJ 2	DID NOT PLAY	
								1/24	at TBL 4, CBJ 2		
2013-14	(2-1-0)	2014-15	(1-2-0)	2015-16	(0-3-0)	2016-17	(3-0-0)				
12/3	at CBJ 1, TBL 0	11/8	TBL 7, at CBJ 4	12/14	TBL 2, at CBJ 1	11/25	CBJ 5, at TBL 3				
1/13	at CBJ 3, TBL 2	12/6	CBJ 3, at TBL 1	12/26	at TBL 5, CBJ 2	11/29	at CBJ 5, TBL 1				
4/11	at TBL 3, CBJ 2	1/31	at TBL 3, CBJ 1	3/13	TBL 4, at CBJ 0	1/13	CBJ 3, at TBL 1				
4/11	at IBL 3, CBJ 2	1/31	at IBL 3, CBJ 1	3/13	IBL 4, at CBJ 0	1/13	CBJ 3, at IBL 1				

SHUTOUTS

1/2/04, Denis 37 saves (2-0 at TBL); 12/3/13, Bobrovsky/McElhinney 26 saves (1-0 at CBJ) **CBJ** 2

TBL 12/6/01, Khabibulin 27 saves (0-1 at TBL); 10/23/03, Grahame 20 saves (0-1 at CBJ); 3/13/16, Bishop 37 saves (0-4 at CBJ) 3

HAT TRICKS

CBJ O None TB None

PENALTY SHOTS

CBJ 0 None

TB 2 3/9/08, Lecavalier goal against Leclaire (5-3 W at CBJ); 11/8/14, Kucherov unsuccessful against Forsberg (4-7 L at CBJ)



TORONTO MAPLE LEAFS

@MapleLeafs

Air Canada Centre / 40 Bay St. / Toronto, ON M5J 2X2 torontomapleleafs.com / p: 416.815.5700



AUSTON MATTHEWS

DIRECTORY

First Season: 1917-18
Home Ice: Air Canada Centre
Capacity: 18,819 (opened in 1999)

Playoff Appearances: 66 (most recent, 2016-17)

Stanley Cup Titles: 13 (most recent, 1967)

President: Brendan Shanahan General Manager: Lou Lamoriello

Head Coach: Mike Babcock

Assistant Coaches:

Jim Hiller, D.J. Smith, Andrew Brewer Public Relations Contact: Steve Keogh

TV Play-By-Play:

Jim Hughson / Dave Randorf / Paul Romanuk

TV Color Analyst: Greg Millen / Craig Simpson

Radio Play-By-Play: Joe Bowen Radio Color Analyst: Jim Ralph

2017-18 SCHEDULE

 DATE
 HOME/AWAY
 START (ET)

 Dec. 20, 2017
 at CBJ
 7:30 PM

 Jan. 8, 2018
 at TOR
 7:00 PM

 Feb. 14, 2018
 at TOR
 7:00 PM

2016-17 SEASON

Record: 40-27-15, 95 pts. **Home:** 21-13-7, 49 pts. **Away:** 19-14-8, 46 pts.

Playoffs: Lost 4-2 (WSH) in First Round

LEADERS

Points: Auston Matthews, 69
Goals: Auston Matthews, 40
Assists: Mitchell Marner, 42
+/-: Jake Gardiner, 24

Def. Points: Jake Gardiner, 43

Goaltending: Frederik Andersen, 33-16-14, 2.67 GAA

2016-17 RESULTS (2-1-0)

DATE Feb. 15, 2017 Mar. 22, 2017 Apr. 9, 2017	at C	₹ 5, at	TOR 2 CBJ 2 TOR 2		14,54 16,10 19,36	.8 6		Jo Fr	onas eder	ik Ande	DERS alo / Curtis McElhinne rsen / Joonas Korpisal alo / Curtis McElhinne	lo		Oliv Will	•	kstran lander son						
GOALS BY PERIOD	1ST	2NI	D 3	RD	ОТ	1	TOTAL				SHOTS BY PERIOD		1ST	2ND	3	RD	01	т	TAL			
Columbus	2		7	1	-		10				Columbus		37	43		21	-		101			
Toronto	2		4	3	-		9				Toronto		37	32		28	-		97			
POWER PLAY	GOALS	;	AT	TEMPT:	S		PCT				PENALTY KILLING		KILLS		AT	TEMPTS	5		PCT			
Columbus	1			7			14.3				Columbus		8			9			88.9			
Toronto	1			9			11.1				Toronto		6			7			85.7			
COLUMBUS GP	G	A	P +/	- PIM	PP	SH	GW	EN	S	%	TORONTO	GP	G	A F	+/-	- PIM	PP	SH	GW	EN	S	%
Matt Calvert 3	2	1	3 0	0	0	0	0	1	4	50.0	Nazem Kadri	3	3	1 4	. 0	2	0	0	0	0	9	33.3
Boone Jenner 3	1	2	3 3	2	0	0	0	0	12	8.3	Leo Komarov	3	1	2 3	3 1	0	0	0	0	0	9	11.1
Zach Werenski 2	0	3	3 0	0	0	0	0	0	9	0.0	Jake Gardiner	3	0	3 3	3 2	0	0	0	0	0	2	0.0
Josh Anderson 3	2	0	2 3	0	0	0	0	0	6	33.3	James van Riemsdyk	3	2	0 2	2 -2	0	0	0	0	0	8	25.0
Brandon Saad 3	1	1	2 0	0	0	0	0	0	12	8.3	Nikita Zaitsev	3	1	1 2	2 0	2	0	0	0	1	6	16.7
GOALTEND	ING																					
COLUMBUS GF	MIN	GA	GAA	S0	W	L	0TL	S	Δ.	SV%	TORONTO	GP	MIN	GA (BAA	SO '	W	L	0TL	SA		SV%
Joonas Korpisalo 3	179	8	2.68	0	2	1	0	96		.917	Frederik Andersen	1	60		2.00	0	1	0	0	34		.941
											Curtis McElhinney	2	117		3.60	0	0	2	0	66		.894

COLUMBUS VS. TORONTO ALL-TIME

SEASON	W-L-T/0	HOME	AWAY	GF-GA	SF-SA	PP	PK	PIM
2000-01	0-0-1-0	0-0-0-0	0-0-1-0	2-2	24-29	0-of-4	5-of-6	19-15
2001-02	0-1-0-0	0-0-0-0	0-1-0-0	1-4	30-34	0-of-3	5-of-5	22-18
2002-03	1-0-0-0	1-0-0-0	0-0-0-0	4-3	32-32	2-of-9	4-of-5	22-40
2003-04	0-1-0-0	0-0-0-0	0-1-0-0	1-4	19-28	0-of-3	3-of-5	12-8
2005-06	DID NOT PLAY	,						
2006-07	0-1-0	0-1-0	0-0-0	2-4	25-27	0-of-7	3-of-4	10-16
2007-08	0-1-0	0-0-0	0-1-0	1-3	27-25	0-of-4	4-of-5	10-8
2008-09	1-0-0	0-0-0	1-0-0	3-3	34-35	0-of-2	4-of-5	15-9
2009-10	0-1-0	0-1-0	0-0-0	3-6	36-25	2-of-5	3-of-3	13-17
2010-11	1-0-0	0-0-0	1-0-0	3-2	32-22	1-of-2	0-of-1	2-4
2011-12	0-1-0	0-1-0	0-0-0	1-4	39-18	0-of-4	2-of-2	4-8
2012-13	DID NOT PLAY	′						
2013-14	3-0-0	1-0-0	2-0-0	13-3	91-72	3-of-11	6-of-6	26-36
2014-15	1-2-0	1-1-0	0-1-0	8-9	82-94	3-of-8	7-of-10	16-16
2015-16	2-1-0	0-1-0	2-0-0	11-8	81-103	2-of-8	6-of-6	14-18
2016-17	2-1-0	1-1-0	1-0-0	10-9	101-97	1-of-7	8-of-9	20-29
TOTAL	11-10-1-0	4-6-0-0	7-4-1-0	63-64	653-641	14-of-77	60-of-72	205-242

Current Streak: Last 10 Games:

Last Win: Last Regulation Loss: Most Lopsided Win:

Most Lopsided Loss:

Last Tie: Last OT Game: OT Record (W-L-T): Most Goals Scored: Most Goals, Both Teams:

Longest Win Streak:
Longest Pts. Streak:

Longest Pointless Streak: Longest Winless Streak: **OVERALL** 1-0-0 since 4/9/17

6-4-0 4/9/17, 3-2 at TOR 3/22/17, 2-5 at CBJ 6, 11/25/13 (6-0 at TOR)

3, 8x (3/22/17, most recent, 2-5 at CBJ)

2/14/01, 2-2 at TOR 2/19/09, 4-3 SOW at TOR

2-0-1

6, 11/25/13, 6-0 W at TOR

6, 2x (10/16/15 most recent, 3-6 L at CBJ) 9, 2x (10/16/15, most recent, 3-6 L at CBJ) 3, 2x, 1/13/16 - 2/15/17 most recent

3, 2x, 1/13/16 - 2/15/17 most recent 3, 2x, 1/13/16 - 2/15/17 most recent (3-0-0-0) 3. 2/12/04 - 2/19/08

3, 2/12/04 - 2/19/08 (0-3-0-0)

AT CBJ

0-1-0 since 3/22/17 4-6-0 2/15/17, 5-2 3/22/17, 2-5 5, 4/8/15 (5-0)

3, 5x (3/22/17 most recent, 2-5)

None

3/20/03, 4-3 OTW

1-0-0

5, 3x (2/15/17 most recent, 5-2 W) 6, 2x, 10/16/15 most recent, (3-6 L) 9, 2x, 10/16/15 most recent, (3-6 L)

1, 4x, 2/15/17, most recent 1, 4x, 4/8/15 most recent (1-0-0-0)

3. 10/20/06 - 11/3/11

3, 10/20/06 - 11/3/11 (0-3-0-0)

AT TOR

3-0-0 since 1/13/16 7-3-0 4/9/17, 3-2 1/9/15, 2-5

6, 11/25/13 (6-0) 3, 3x (1/9/15 most recent, 2-5)

2/14/01, 2-2 2/19/09, 4-3 SOW

1-0-1

6, 11/25/13 (6-0 W) 5, 1/9/15 (2-5 L)

7, 2x (1/9/15 most recent, 2-5 L)

4, 2/19/09 - 3/3/14

4, 2/19/09 - 3/3/14 (4-0-0-0)

3, 4/8/02 - 2/19/08

4, 2/14/01 - 2/19/08 (0-3-1-0)

ALL-TIME RESULTS

2000-01 (0-0-1-0) 2/14 CBJ 2, at TOR 2 OT	2001-02 (0-1-0-0) 4/8 at TOR 4, CBJ 1	2002-03 (1-0-0-0) 3/20 at CBJ 4, TOR 3 OT	2003-04 (0-1-0-0) 2/12 at TOR 4, CBJ 1	2005-06 (0-0-0) DID NOT PLAY	2006-07 (0-1-0) 10/20 TOR 4, at CBJ 2
2007-08 (0-1-0) 2/19 at TOR 3, CBJ 1	2008-09 (1-0-0) 2/19 CBJ 4, at TOR 3 SO	2009-10 (0-1-0) 12/3 TOR 6, at CBJ 3	2010-11 (1-0-0) 12/30 CBJ 3, at TOR 2	2011-12 (0-1-0) 11/3 TOR 4, at CBJ 1	2012-13 (0-0-0) DID NOT PLAY
2013-14 (3-0-0)	2014-15 (1-2-0)	2015-16 (2-1-0)	2016-17 (2-1-0)		
10/25 at CBJ 5, TOR 2	10/31 TOR 4, at CBJ 1	10/16 TOR 6, at CBJ 3	2/15 at CBJ 5, TOR 2		
11/25 CBJ 6, at TOR 0	1/9 at TOR 5, CBJ 2	1/13 CBJ 3, at TOR 1	3/22 TOR 5, at CBJ 2		
3/3 CBJ 2, at TOR 1	4/8 at CBJ 5, TOR 0	4/6 CBJ 5, at TOR 1	4/9 CBJ 3, at TOR 2		

SHUTOUTS

CBJ 2 11/25/13, Bobrovsky 18 saves (6-0 at TOR); 4/8/15, Bobrovsky 35 Saves (5-0 at CBJ)

TOR 0 None

HAT TRICKS

CBJ 1 10/27/02, Wright against Kidd (3) (4-3 OTW at CBJ)

TOR 0 None

PENALTY SHOTS

CBJ 0 None TOR 0 None



VANCOUVER CANUCKS

@Canucks

SV%

.931

Rogers Arena / 800 Griffiths Way / Vancouver, BC V6B 6G1 vancouvercanucks.com / p: 604.899.4600



DIRECTORY

First Season: 1970-71 Home Ice: Rogers Arena

Capacity: 18,910 (opened in 1995)

Playoff Appearances: 27 (most recent, 2014-15)

Stanley Cup Titles: None

President of Hockey Operations: Trevor Linden

General Manager: Jim Benning **Head Coach:** Travis Green

Assistant Coaches: Nolan Baumgartner, Newell Brown, Doug Jarvis, Manny Malhotra

Public Relations Contact: Ben Brown

TV Play-By-Play: John Shorthouse TV Color Analyst: John Garrett Radio Play-By-Play: Jon Abbott Radio Color Analyst: Corey Hirsch

2017-18 SCHEDULE

 DATE
 HOME/AWAY
 START (ET)

 Jan. 12, 2018
 at CBJ
 7:00 PM

 Mar. 31, 2018
 at VAN
 4:00 PM

2016-17 SEASON

Record: 30-43-9, 69 pts. Home: 18-17-6, 42 pts. Away: 12-26-3, 27 pts. Playoffs: Did not qualify

LEADERS

Points: Bo Horvat, 52
Goals: Bo Horvat, 20
Assists: Henrik Sedin, 35
+/-: Christopher Tanev, 3
Def. Points: Troy Stecher, 24

Goaltending: Ryan Miller, 18-29-6, 2.80 GAA

2016-17 RESULTS (1-1-0)

GP MIN

2.98

DATE Dec. 18, 2016 Feb. 9, 2017		CB.			13 (OT 10	.)	ATTN 18,11 13,97	3		Se	rgei		DERS sky / Ryan Miller ergei Bobrovsky			S	eth J	30AL Iones I Sedir	า							
GOALS BY PERIOD Columbus Vancouver)	1ST 0 0	21	ND 2 2	3R	D 1 4	OT 1		OTAL 4 6				SHOTS BY PERIOD Columbus Vancouver		1 ST 15 12	2	ND 22 14		20 14	OT 1	TO	TAL 58 41				
POWER PLAY Columbus Vancouver		GOALS ATTEM 2 4 2 6			4	i		PCT 50.0 33.3				PENALTY KILLING Columbus Vancouver		KILLS 4 2			ATTE	EMPTS 6 4	i	6	PCT 66.7 60.0					
COLUMBUS Brandon Saad Cam Atkinson Seth Jones Zach Werenski Alexander Wennberg	GP 2 2 2 2 2 2	G 2 1 1 0	A 0 1 0 1	P 2 2 1 1 1 1	+/1 0 0 0 0	PIM 2 0 2 2 2	PP 1 1 0 0	SH 0 0 0 0	GW 0 0 1 0 0	EN 0 0 0 0 0 0 0 0	S 9 6 4 2 0	% 22.2 16.7 25.0 0.0	VANCOUVER Daniel Sedin Henrik Sedin Troy Stecher Brandon Sutter Loui Eriksson	GP 2 2 2 2 2	G 2 0 0 1 1	A 1 3 3 0 0	P 3 3 3 1 1	+/- 2 2 1 1	PIM 0 0 2 0 0	PP 0 0 0 1	SH 0 0 0 0	GW 1 0 0 0 0	EN 0 0 0 0 0 0 0	S 5 2 4 1 2	% 40.0 0.0 0.0 100.0 50.0	
GOALTEN	ID	ING																								

COLUMBUS

Sergei Bobrovsky 2 121

SV%

.854

VANCOUVER

Ryan Miller

GP MIN

2 120

OLUMBUS VS. VANCOUVER ALL-TIME

SEASON	W-L-T/0	HOME	AWAY	GF-GA	SF-SA	PP	PK	PIM
2000-01	0-3-1-0	0-1-1-0	0-2-0-0	8-15	114-116	1-of-19	8-of-12	45-47
2001-02	0-3-0-1	0-2-0-0	0-1-0-1	7-15	98-136	1-of-19	13-of-17	70-64
2002-03	2-1-1-0	1-0-1-0	1-1-0-0	14-17	114-133	7-of-26	17-of-22	89-98
2003-04	2-2-0-0	1-1-0-0	1-1-0-0	11-16	100-112	2-of-18	13-of-14	61-71
2005-06	1-3-0	1-1-0	0-2-0	15-20	124-130	8-of-30	17-of-28	84-80
2006-07	2-1-1	1-0-1	1-1-0	7-8	94-147	4-of-21	14-of-18	49-53
2007-08	2-2-0	1-1-0	1-1-0	7-10	116-90	3-of-25	15-of-17	70-86
2008-09	3-1-0	2-0-0	1-1-0	13-12	109-117	3-of-19	12-of-17	90-84
2009-10	1-2-1	0-1-1	1-1-0	14-18	121-133	1-of-16	12-of-15	34-38
2010-11	0-2-2	0-2-0	0-0-2	7-15	128-110	1-of-13	13-of-17	40-32
2011-12	1-3-0	1-1-0	0-2-0	7-12	139-129	1-of-13	10-of-13	30-30
2012-13	1-0-2	1-0-1	0-0-1	3-2	71-107	0-of-7	6-of-6	12-14
2013-14	1-1-0	1-0-0	0-1-0	5-7	45-73	0-of-10	6-of-7	23-29
2014-15	1-1-0	0-1-0	1-0-0	6-7	64-70	1-of-4	4-of-4	13-13
2015-16	1-1-0	0-1-0	1-0-0	4-6	73-68	3-of-6	5-of-6	12-10
2016-17	1-1-0	0-1-0	1-0-0	4-6	58-41	2-of-4	4-of-6	16-12
TOTAL	19-27-2-7	10-13-2-3	9-14-0-4	132-186	1,568-1,712	38-of-250	169-of-219	738-761

Current Streak: Last 10 Games: Last Win:

Last Regulation Loss: Most Lopsided Win:

Most Lopsided Loss: Last Tie: Last OT Game: OT Record (W-L-T): Most Goals Scored: Most Goals Allowed: Most Goals, Both Teams:

Longest Win Streak: Longest Pts. Streak: Longest Pointless Streak:

Longest Winless Streak:

OVERALL AT CBJ

0-1-0 since 2/9/17 0-3-0 since 11/28/14 4-4-2 3-6-1 12/18/16, 4-3 OT at VAN 10/20/13, 3-1 2/9/17, 0-3 at CBJ 2/9/17, 0-3

4, 3/19/15 (6-2 at VAN) 2, 2x (10/20/13 most recent, 3-1) 5, 3x (11/28/14 most recent, 0-5 at CBJ) 5, 2x (11/28/14 most recent, 0-5) 2/5/03, 4-4 at CBJ 2/5/03, 4-4

3/12/13, 1-2 SOL 12/18/16, 4-3 OTW at VAN 8-7-2 3-3-2 6, 3x (3/19/15 most recent, 6-2 W at VAN) 6, 1/24/06 (6-5 W)

7, 4x (12/23/10 most recent, 3-7 L at CBJ) 7, 12/23/10 (3-7 L) 11, 3x (1/18/09 most recent, 6-5 SOW at VAN) 11, 1/24/06 (6-5 W)

5, 1/15/08 - 1/18/09 3, 1/15/08 - 12/1/08 5, 1/15/08 - 1/18/09 (5-0-0-0) 4, 12/13/11 - 10/20/13 (3-0-0-1)

3, 3x, 3/27/11 - 11/29/11, most recent 3, 2x, 11/28/14 - current most recent (0-3-0-0) 9, 1/5/10 - 11/29/11 (0-6-0-3) 5, 2x, 2/12/10 - 10/10/11 most recent (0-4-0-1)

AT VAN 3-0-0 since 3/19/15

3-4-3 12/18/16, 4-3 OT 11/22/13, 2-6 4, 3/19/15 (6-2) 5, 2/23/03 (2-7) None

12/18/16, 4-3 OTW

5-4-0

6, 2x (3/19/15 most recent, 6-2 W) 7, 3x (1/5/10 most recent, 3-7 L) 11, 2x (1/18/09 most recent, 6-5 SOW)

3, 3/19/15 - current 3, 3/19/15 - current (3-0-0-0) 3, 2x, 11/4/05 - 11/28/06, most recent

7, 1/5/10 - 11/22/13 (0-4-0-3)

ALL-TIME RESULTS

2000-01 (0-3-1-0)	2001-02 (0-3-0-1)	2002-03 (2-1-1-0)	2003-04 (2-2-0-0)	2005-06 (1-3-0)	2006-07 (2-1-1)
11/19 VAN 6, at CBJ 1	10/30 at VAN 3, CBJ 1	1/10 CBJ 3, at VAN 2	10/13 at CBJ 3, VAN 2	11/4 at VAN 5, CBJ 3	10/6 VAN 3, at CBJ 2 OT
12/16 at VAN 4, CBJ 3	11/6 VAN 3, at CBJ 2	2/5 at CBJ 4, VAN 4 OT	10/28 at VAN 6, CBJ 3	1/24 at CBJ 6, VAN 5	11/28 at VAN 1, CBJ 0
1/6 at VAN 4, CBJ 3	3/14 VAN 5, at CBJ 1	2/23 at VAN 7, CBJ 2	3/6 VAN 4, at CBJ 0	2/6 at VAN 7, CBJ 4	12/22 at CBJ 3, VAN 2
3/21 at CBJ 1, VAN 1 0T	3/28 at VAN 4, CBJ 3 0T	3/6 at CBJ 5, VAN 4 OT	3/21 CBJ 5, at VAN 4	3/17 VAN 3, at CBJ 2	1/30 CBJ 3, at VAN 2 SO
2007-08 (2-2-0)	2008-09 (3-1-0)	2009-10 (1-2-1)	2010-11 (0-2-2)	2011-12 (1-3-0)	2012-13 (1-0-2)
10/21 VAN 4, at CBJ 1	10/21 at CBJ 4, VAN 2	10/5 CBJ 5, at VAN 3	12/15 at VAN 3, CBJ 2 OT	10/10 VAN 3, at CBJ 2	3/7 at CBJ 2, VAN 1 0T
11/29 at VAN 2, CBJ 0	12/1 at CBJ 3, VAN 2	1/5 at VAN 7, CBJ 3	12/23 VAN 7, at CBJ 3	11/29 at VAN 4, CBJ 1	3/12 VAN 2, at CBJ 1 SO
1/15 at CBJ 3, VAN 2	1/18 CBJ 6, at VAN 5 SO	2/12 VAN 4, at CBJ 3	3/1 at VAN 2, CBJ 1 SO	12/13 at CBJ 2, VAN 1 SO	3/26 at VAN 1, CBJ 0 SO
2/29 CBJ 3, at VAN 2 OT	3/1 at VAN 3, CBJ 1	3/2 VAN 4, at CBJ 3 0T	3/27 VAN 4, at CBJ 1	3/17 at VAN 4, CBJ 3	
2013-14 (1-1-0)	2014-15 (1-1-0)	2015-16 (1-1-0)	2016-17 (1-1-0)		

2/9

12/18 CBJ 4, at VAN 3 OT

VAN 3, at CBJ 0

SHUTOUTS

10/20

11/22

CBJ 3/26/13, Bobrovsky 34 saves (0-1 SO at VAN)

11/28

3/19

VAN 6 3/6/04, Hedberg 32 saves (0-4 at CBJ); 11/28/06, Luongo 24 saves (0-1 at VAN); 11/29/07, Luongo 26 saves (0-2 at VAN); 3/26/13, Schneider 17 saves (0-1 SO at VAN); 11/28/14, Miller 31 saves (0-5 at CBJ); 2/9/17, Miller 33 saves (0-3 at CBJ)

2/4 CBJ 2, at VAN 1 SO

VAN 5, at CBJ 3

HAT TRICKS

CBJ 0

at CBJ 3, VAN 1

at VAN 6, CBJ 2

VAN 2 1/5/10, Burrows against Mason (2) and Garon (1) (3-7 L at VAN); 12/15/10, Kesler against Garon (3) (2-3 L at VAN)

PENALTY SHOTS

CBJ 3/14/02, Sillinger unsuccessful against Cloutier (1-5 L at CBJ); 2/6/06, Nash unsuccessful against Auld (4-7 L at VAN); 3

10/10/11, Mayorov unsuccessful against Schneider (2-3 L at CBJ)

11/10

VAN 1 11/22/13, Hansen unsuccessful against Bobrovsky (2-6 L at VAN)

VAN 5, at CBJ 0

CBJ 6, at VAN 2

VEGAS GOLDEN KNIGHTS

@GoldenKnights

T-Mobile Arena / 37880 S Las Vegas Blvd / Las Vegas, NV 89158 vegasgoldenknights.com / p: 702.692.1600



DIRECTORY

Assistant Coaches:

First Season: 2017-18
Home Ice: T-Mobile Arena
Capacity: 17,500 (opened in 2016)
Playoff Appearances: None
Stanley Cup Titles: None
General Manager: George McPhee
Head Coach: Gerard Gallant

Ryan Craig, Mike Kelly, Ryan McGill Public Relations Contact: Eric Tosi

TV Play-By-Play: Dave Goucher TV Color Analyst: Shane Hnidy Radio Play-By-Play: Dan D'Uva

2017-18 SCHEDULE

 DATE
 HOME/AWAY
 START (ET)

 Jan. 23, 2018
 at VGK
 10:00 PM

 Mar. 6, 2018
 at CBJ
 7:00 PM

2016-17 SEASON

Record: N/A Home: N/A Away: N/A Playoffs: N/A

LEADERS

Points: Jonathan Marchessault (FLA), 51 Goals: Jonathan Marchessault (FLA), 30 Assists: Jonathan Marchessault (FLA), 21

+/-: Nate Schmidt (WSH), 22

Def. Points: Colin Miller (BOS), 29

Goaltending: Marc-Andre Fleury (PIT), 18-10-7, 3.02 GAA

2017 NHL EXPANSION DRAFT

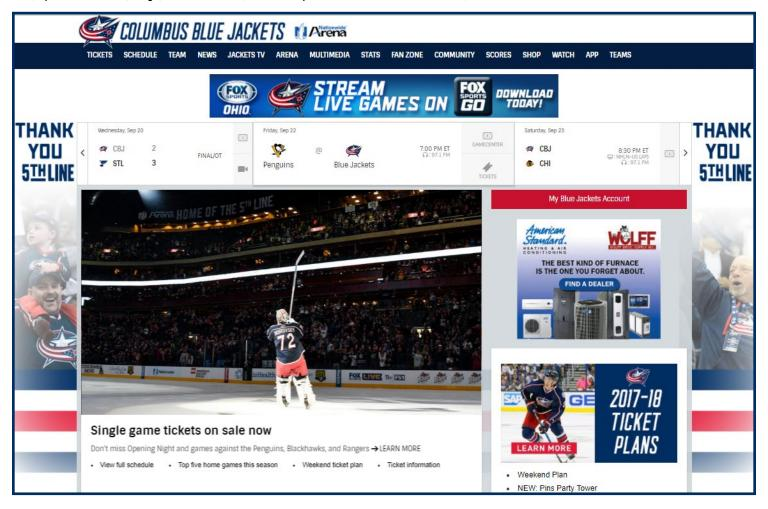
PICK	PLAYER	POSITION
1	Calvin Pickard	Goalie
2	Luca Sbisa	Defenseman
3	Teemu Pulkkinen	Forward
4	Jon Merrill	Defenseman
5	William Carrier	Forward
6	Tomas Nosek	Forward
7	Cody Eakin	Forward
8	Jonathan Marchessault	Forward
9	Brayden McNabb	Defenseman
10	Connor Brickley *	Forward
11	Chris Thorburn *	Forward
12	Pierre-Eduoard Bellemare	Forward
13	Jason Garrison	Defenseman
14	Jean-Francois Berube *	Goalie
15	James Neal	Forward
16	Deryk Engelland	Defenseman
17	Brendan Leipsic	Forward
18	Colin Miller	Defenseman
19	Marc Methot *	Defenseman
20	David Schlemko *	Defenseman
21	David Perron	Forward
22	Oscar Lindberg	Forward
23	Griffin Reinhart	Defenseman
24	Alexei Emelin *	Defenseman
25	Clayton Stoner	Defenseman
26	Erik Haula	Forward
27	William Karlsson	Forward
28	Trevor van Riemsdyk *	Defenseman
29	Marc-Andre Fleury	Goalie
30	Nate Schmidt	Defenseman
ACRES 100 TOTAL CONTRACTOR CONTRA		

TEAM

Colorado Avalanche

Vancouver Canucks Arizona Coyotes **New Jersey Devils Buffalo Sabres Detroit Red Wings Dallas Stars** Florida Panthers Los Angeles Kings Carolina Hurricanes Winnipeg Jets Philadelphia Flyers Tampa Bay Lightning New York Islanders Nashville Predators Calgary Flames Toronto Maple Leafs **Boston Bruins** Ottawa Senators San Jose Sharks St. Louis Blues **New York Rangers Edmonton Oilers** Montreal Canadiens Anaheim Ducks Minnesota Wild Columbus Blue Jackets Chicago Blackhawks Pittsburgh Penguins Washington Capitals

The official web site of the Columbus Blue Jackets, BlueJackets.com, is the ULTIMATE source for all things Blue Jackets. The home for everything Blue Jackets with a mobile friendly design, BlueJackets.com offers fans a comprehensive menu of feature stories, video and audio content, player bios, updated statistics, blogs, an on-line store, the most up to date news about the Jackets, the NHL and much more.



JACKETS TV

Jackets TV, presented by OhioHealth, offers fans exclusive content including: inside access off-ice player features, insider interviews with players, coaches, team management and broadcasters, extensive game day coverage, game highlights, live press conferences and more. If it is happening with the Blue Jackets, it is happening on Jackets TV.

EXTENSIVE GAME DAY COVERAGE

On game days, there is no better place for coverage before and after the action on the ice. Before the game, fans can read team game notes and BlueJackets.com's exclusive game preview, as well as watch team interviews with players and coaches. During the game, fans can listen or watch the game via FOX Sports Go (in market) or NHL.tv (out of market), while keeping track of real time game statistics and scoring throughout. After the final horn sounds, Jackets TV goes into the dressing room for player reaction and Head Coach John Tortorella's post game comments.

LATEST BLUE JACKETS NEWS

Fans and media who log on to BlueJackets.com will also find all team press releases and announcements, as well as feature stories on players and prospects in the minor pro, major junior and college ranks, exclusive blogs, promotions, ticket and schedule information, as well as the latest news from around the NHL and world of hockey.

SOCIAL MEDIA PLATFORMS

Stay connected to the Blue Jackets, receive exclusive offers and enter special contests to win tickets, autographed merchandise and more through the team's official pages on Facebook, Twitter, Instagram, Snapchat and Youtube. Visit the Social Media page on BlueJackets.com to learn more or follow us on our accounts @BlueJacketsNHL:













WASHINGTON CAPITALS

@Capitals

Capital One Arena / 601 F Street NW / Washington, DC 20004 washingtoncapitals.com / p: 202.266.2200



DIRECTORY

First Season: 1974-75 Home Ice: Verizon Center

Capacity: 18,506 (opened in 1997)

Playoff Appearances: 27 (most recent, 2016-17)

Stanley Cup Titles: None

Majority Owner, Chairman and CEO: Ted Leonsis Sr. VP and General Manager: Brian MacLellan

Head Coach: Barry Trotz **Associate Coach:** Todd Reirden

Assistant Coaches:

Blaine Forsythe, Lane Lambert

Public Relations Contact: Sergey Kocharov

TV Play-By-Play: Joe Beninati
TV Color Analyst: Craig Laughlin
Radio Play-By-Play: John Walton
Radio Color Analyst: Ken Sabourin

2017-18 SCHEDULE

DATE	HOME/AWAY	START (ET)
Dec. 2, 2017	at WSH	7:00 PM
Feb. 6, 2018	at CBJ	7:00 PM
Feb. 9, 2018	at WSH	7:00 PM
Feb. 26, 2018	at CBJ	7:00 PM

2016-17 SEASON

Record: 55-19-8, 118 pts. **Home:** 32-7-2, 66 pts. **Away:** 23-12-6, 52 pts.

Playoffs: Lost 4-3 (PIT) in East Semifinals

LEADERS

Points: Nicklas Backstrom, 86 Goals: Alex Ovechkin & T.J. Oshie, 33 Assists: Nicklas Backstrom, 63

+/-: Brooks Orpik, 32

Def. Points: Matt Niskanen, 39

CW COAL

Goaltending: Braden Holtby, 42-13-6, 2.07 GAA

2016-17 RESULTS (2-2-1)

Nov. 15, 2016 Nov. 20, 2016 Jan. 5, 2017 Mar. 23, 2017 Apr. 2, 2017		CBJ at W	3J 2, 3, at SH 5 SH 2	WSI , CB , CB	J 0 J 1 (S0	·)	11,73 18,50 18,50 18,50 18,50 18,24	8 6 6 6		Se Se Br Br	rgei rgei ader ader	Bobrov Holtby Holtby	DERS sky / Philipp Grubauer sky / Braden Holtby / Sergei Bobrovsky / Sergei Bobrovsky / Sergei Bobrovsky	•		Cam Alex Dani T.J.	Atkins ander V el Wini Oshie	Wennb nik	erg						
GOALS BY PERIOD Columbus Washington	15	0 3	2N	D 1 7		D 6 2	OT 1 0		T OTAL 8 12				SHOTS BY PERIOD Columbus Washington		1ST 47 48	2ND 39 58		R D 55 36	OT 5 3		TAL 146 145				
POWER PLAY Columbus Washington	G	2 1			1	MPTS 5 2			PCT 13.3 8.3				PENALTY KILLING Columbus Washington		11 13		ATT	EMPTS 12 15	;	9	PCT 91.7 36.7				
COLUMBUS 5 Sam Gagner 5 Alexander Wennberg 5 Brandon Dubinsky 5 Zach Werenski 5 Cam Atkinson 5		G 0 1 1 1 1	A 4 2 2 1 1	P 4 3 3 2 2	+/- 2 0 -4 0 -2	PIM 2 0 2 0 0 0	PP 0 1 0 0 0 0	SH 0 0 0 0	GW 0 1 0 0	EN 0 0 0 0 0 0 0	\$ 10 7 8 13 17	% 0.0 14.3 12.5 7.7 5.9	WASHINGTON Nicklas Backstrom Andre Burakovsky Matt Niskanen Alex Ovechkin Justin Williams		G 2 2 1 1 1	A F 3 5 1 3 1 2 1 2 1 2 2	0	PIM 4 0 4 2 2	PP 0 0 0 1	SH 0 0 0 0	GW 0 0 1 0	EN 0 0 0 0 0 0 0	\$ 10 7 8 20 8	% 20.0 28.6 12.5 5.0 12.5	

GOALTENDING

COLUMBUS	GP	MIN	GA	GAA	S0	W	L	0TL	SA	SV%	WASHINGTON	GP	MIN	GA	GAA	S0	W	L	OTL	SA	SV%
Curtis McElhinney	y 1	14	0	0.00	0	0	0	0	4	1.000	Braden Holtby	4	244	6	1.47	1	3	1	0	119	.950
Sergei Bobrovsky	5	290	12	2.49	0	2	2	1	141	.915	Philipp Grubauer	1	61	2	1.98	0	0	0	1	27	.926

MBUS VS. WASHINGTON ALL-TIME

... - - - 1-

SEASON	W-L-T/0	HOME	AWAY	GF-GA	SF-SA	PP	PK	PIM
2000-01	1-0-0-0	1-0-0-0	0-0-0-0	3-1	19-33	1-of-9	6-of-7	34-36
2001-02	0-2-0-0	0-1-0-0	0-1-0-0	5-11	51-66	1-of-9	4-of-5	10-16
2002-03	0-0-1-1	0-0-0-1	0-0-1-0	5-6	57-69	3-of-14	5-of-7	27-39
2003-04	0-1-0-0	0-1-0-0	0-0-0-0	3-5	28-24	1-of-4	1-of-2	4-8
2005-06	0-1-0	0-0-0	0-1-0	2-3	37-19	0-of-9	6-of-8	18-18
2006-07	DID NOT PLAY	′						
2007-08	0-0-1	0-0-1	0-0-0	3-4	31-37	0-of-4	3-of-3	6-8
2008-09	2-0-0	1-0-0	1-0-0	6-0	54-71	2-of-10	11-of-11	20-20
2009-10	1-1-0	0-1-0	1-0-0	7-7	68-63	2-of-9	9-of-11	34-20
2010-11	0-0-1	0-0-0	0-0-1	3-4	23-33	0-of-2	1-of-1	7-9
2011-12	0-1-0	0-1-0	0-0-0	2-4	37-26	0-of-1	0-of-1	6-6
2012-13	DID NOT PLAY	′						
2013-14	2-1-1	2-0-0	0-1-1	14-11	130-132	2-of-17	16-of-18	68-56
2014-15	2-2-1	1-1-1	1-1-0	16-19	135-170	4-of-18	16-of-19	93-93
2015-16	1-3-0	1-1-0	0-2-0	9-16	116-129	3-of-12	10-of-15	37-31
2016-17	2-2-1	1-1-0	1-1-1	8-12	146-145	2-of-15	11-of-12	38-44
TOTAL	11-14-1-6	7-7-0-3	4-7-1-3	86-103	932-917	21-of-133	99-of-120	402-404

Current Streak: Last 10 Games: Last Win: Last Regulation Loss:

Last OT Game:

Most Lopsided Win: **Most Lopsided Loss: Last Tie:**

OT Record (W-L-T): **Most Goals Scored:** Most Goals Allowed: Most Goals, Both Teams: Longest Win Streak:

Longest Pts. Streak: Longest Pointless Streak: Longest Winless Streak:

OVERALL

0-2-1 since 1/5/17 3-6-1 11/20/16, 3-2 at WSH 4/2/17, 2-3 at CBJ 4, 1/17/14 (5-1 at CBJ) 5, 1/5/17 (0-5 at WSH) 1/3/03, 2-2 at WSH

3/23/17, 1-2 SOL at WSH 4-6-1

5, 4x (1/2/16 most recent, 5-4 SOW at CBJ) 6, 2x (1/19/16 most recent, 3-6 L at CBJ)

9, 5x (1/19/16 most recent, 3-6 L at CBJ)

3, 11/29/08 - 11/1/09 4, 2/5/08 - 11/1/09 (3-0-0-1) 2. 5x. 1/19/16 - 3/28/16 most recent

7, 1/9/02 - 2/5/08 (0-4-1-2)

AT CBJ

0-1-0 since 4/2/17 5-4-1 11/15/16, 2-1 OT 4/2/17, 2-3 4, 1/17/14 (5-1)

3, 2x (1/19/16 most recent, 3-6)

None

11/15/16, 2-1 SOW

2-3-0

5, 3x (1/2/16 most recent, 5-4 SOW)

6, 1/19/16 (3-6)

9, 3x, (1/19/16 most recent, 3-6 L)

2, 1/17/14 - 1/30/14

4, 1/17/14 - 1/27/15 (3-0-0-1) 2. 4/3/10 - 12/31/11

4, 3/23/02 - 2/5/08 (0-2-0-2)

AT WSH

0-1-1 since 1/5/17 2-5-3 11/20/16, 3-2 1/5/17, 0-5 3, 1/9/09 (3-0) 5, 1/5/17 (0-5) 1/3/03, 2-2 3/23/17, 1-2 SOL

2-3-1

5, 11/1/09 (5-4 OTW) 6, 1/9/02 (3-6 L)

9, 2x (11/1/09 most recent, 5-4 OTW)

2, 1/9/09 - 11/1/09 3, 1/9/09 - 3/31/11 (2-0-0-1) 2. 10/30/15 - 11/20/16

4, 3/31/11 - 11/11/14 (0-2-0-2)

ALL-TIME RESULTS (1 0 0 0)

2000-01 (1-0-0-0) 10/27 at CBJ 3, WSH 1	2001-02 (0-2-0-0) 1/9 at WSH 6, CBJ 3 3/23 WSH 5, at CBJ 2	2002-03 (0-0-1-1) 11/5 WSH 4, at CBJ 3 0T 1/3 CBJ 2, at WSH 2 0T	2003-04 (0-1-0-0) 11/29 WSH 5, at CBJ 3	2005-06 (0-1-0) 10/5 at WSH 3, CBJ 2	2006-07 (0-0-0) DID NOT PLAY
2007-08 (0-0-1) 2/5 WSH 4, at CBJ 3 OT	2008-09 (2-0-0) 11/29 at CBJ 3, WSH 0 1/9 CBJ 3, at WSH 0	2009-10 (1-1-0) 11/1 CBJ 5, at WSH 4 0T 4/3 WSH 3, at CBJ 2	2010-11 (0-0-1) 3/31 at WSH 4, CBJ 3 OT	2011-12 (0-1-0) 12/31 WSH 4, at CBJ 2	2012-13 (0-0-0) DID NOT PLAY
2013-14 (2-1-1) 10/19 at WSH 4, CBJ 1 11/12 at WSH 4, CBJ 3 OT 1/17 at CBJ 5, WSH 1 1/30 at CBJ 5, WSH 2	2014-15 [2-2-1] 11/11 at WSH 4, CBJ 2 12/11 CBJ 3, at WSH 2 OT 12/18 WSH 5, at CBJ 4 OT 1/27 at CBJ 4, WSH 3 3/3 WSH 5, at CBJ 3	2015-16 (1-3-0) 10/30 at WSH 2, CBJ 1 1/2 at CBJ 5, WSH 4 SO 1/19 WSH 6, at CBJ 3 3/28 at WSH 4, CBJ 1	2016-17 (2-2-1) 11/15 at CBJ 2, WSH 1 0T 11/20 CBJ 3, at WSH 2 1/5 at WSH 5, CBJ 0 3/23 at WSH 2, CBJ 1 SO 4/2 WSH 3, at CBJ 2		

SHUTOUTS

11/29/08, Mason 26 saves (3-0 at CBJ); 1/9/09, Mason 45 saves (3-0 at WSH) CBJ 2

WSH 1/5/17, Holtby 29 saves (0-5 at WSH) 1

HAT TRICKS

CBJ 0 None

WSH 1 11/29/03, Bondra against Denis (2) and Brathwaite (1) (3-5 L at CBJ)

PENALTY SHOTS

CBJ 1 3/3/15, Hartnell unsuccessful against Holtby (3-5 L at CBJ) **WSH** 1/20/16, Ovechkin unsuccessful against Bobrovsky (3-6 L at CBJ) 1



WINNIPEG JETS

@NHLJets

Bell MTS Place / 345 Graham Ave. / Winnipeg, MB R3C 5S6 winnipegjets.com / p: 204.987.7825



PATRIK LAINE

DIRECTORY

First Season: 1999-2000 (Relocated from Atlanta in 2011) Home Ice: Bell MTS Place Capacity: 15,004 (opened in 2004)

Playoff Appearances: 2 (most recent 2014-15)

Stanley Cup Titles: None

Executive VP & General Manager: Kevin Cheveldayoff

Head Coach: Paul Maurice

Assistant Coaches:

Charlie Huddy, Jamie Kompon, Todd Woodcroft

Public Relations Contact: Scott Brown

TV Play-By-Play: Dennis Beyak

TV Color Analyst: Ray Ferraro / Jamie McLennan Radio Play-By-Play: Dennis Beyak / Paul Edmonds Radio Color Analyst: Brian Munz / Shane Hnidy

2017-18 SCHEDULE

DATE HOME/AWAY START (ET) at WPG Oct. 17, 2017 8:00 PM Oct. 27, 2017 at CBJ 7:00 PM

2016-17 SEASON

Record: 40-35-7, 87 pts. Home: 22-18-1, 45 pts. Away: 18-17-6, 42 pts. Playoffs: Did not qualify

LEADERS

Points: Mark Scheifele, 82 Goals: Patrik Laine, 36 Assists: Mark Scheifele, 50 +/-: Mark Scheifele, 18

Def. Points: Dustin Byfuglien, 52

Goaltending: Connor Hellebuyck, 26-19-4, 2.89 GAA

2016-17 RESULTS (1-1-0)

DATE Dec. 29, 2016 Apr. 6, 2017		RES CBJ WPG	5, at		G 3		ATT 15,2 16,4	94		Se	rgei		DERS sky / Michael Hutchins Joonas Korpisalo	son		Ale	G GO cand an Li	er V	Vennb	erg					
GOALS BY PERIOD		1ST	2N	ID	3R	D	0	т .	TOTAL				SHOTS BY PERIOD		1ST	2NI)	3R	D	ОТ	TO	TAL			
Columbus		3		3		3		-	9				Columbus		27	24		2	23	-		74			
Winnipeg		3		1		4		-	8				Winnipeg		22	20)	2	24	-		66			
POWER PLAY		GOALS			ATTI	EMPTS	5		PCT				PENALTY KILLING		KILLS		A	TTE	MPTS	;	(PCT			
Columbus		2				4			50.0				Columbus		3				7		1	42.9			
Winnipeg		4				7			57.1				Winnipeg		2				4		į	50.0			
COLUMBUS	GP	G	A	Р	+/-	PIM	PP	SH	GW	EN	S	%	WINNIPEG	GP	G	A		+/-	PIM	PP	SH	GW	EN	S	%
Nick Foligno	2	2	2	4	2	0	1	0	0	0	8	25.0	Bryan Little	2	2			-2	0	1	0	1	0	5	40.0
Brandon Saad	2	3	0	3	2	0	0	0	0	0	11	27.3	Mathieu Perreault	2	2	2	4	-2	0	1	0	0	0	6	33.3
Alexander Wennberg	2	2	1	3	1	0	1	0	1	0	6	33.3	Jacob Trouba	2	2	1	3	-1	0	2	0	0	0	7	28.6
Boone Jenner	2	1	1	2	2	0	0	0	0	0	5	20.0	Blake Wheeler	2	0	3	3	-4	0	0	0	0	0	6	0.0
Zach Werenski	1	0	2	2	-1	2	0	0	0	0	1	0.0	Shawn Matthias	1	1	0	I	1	0	0	0	0	0	5	20.0
GOALTEN	D	ING																							
COLUMBUS	GP	MIN	GA	G	AA	S0	W	L	OTL	SA	1	SV%	WINNIPEG	GP	MIN	GA	BAA	9	50 V	V	L (DTL	SA		SV%
Sergei Bobrovsky	1	59	3		.03	0	1	0	0	34		.912	Eric Comrie	1	59		4.05		0		0	0	39		.897
Joonas Korpisalo	1	58	5	5	.18	0	0	1	0	32	2	.844	Michael Hutchinson	1	58	5	5.19		0 (0	1	0	35		.857

LUMBUS VS. WINNIPEG ALL-TIME

SEASON	W-L-T/0	HOME	AWAY	GF-GA	SF-SA	PP	PK	PIM
2000-01	1-1-0-0	0-1-0-0	1-0-0-0	4-2	56-60	1-of-8	10-of-10	32-41
2001-02	1-0-0-0	1-0-0-0	0-0-0-0	5-4	31-31	3-of-4	3-of-3	11-13
2002-03	0-2-0-0	0-1-0-0	0-1-0-0	4-6	67-57	1-of-10	10-of-11	32-40
2003-04	1-1-0-0	1-0-0-0	0-1-0-0	5-4	50-41	0-of-12	11-of-13	52-50
2005-06	0-1-0	0-0-0	0-1-0	2-5	28-31	1-of-5	5-of-6	31-19
2006-07	DID NOT PLAY	1						
2007-08	1-0-0	1-0-0	0-0-0	2-0	28-21	1-of-4	2-of-2	9-13
2008-09	1-0-0	0-0-0	1-0-0	2-0	31-15	0-of-3	2-of-2	11-13
2009-10	2-0-0	1-0-0	1-0-0	6-4	42-64	1-of-6	8-of-10	22-14
2010-11	1-0-0	0-0-0	1-0-0	3-0	42-25	0-of-1	2-of-2	4-2
2011-12	1-0-0	1-0-0	0-0-0	2-1	27-36	0-of-4	5-of-5	15-13
2012-13	DID NOT PLAY	1						
2013-14	1-1-0	0-1-0	1-0-0	8-6	50-63	0-of-6	7-of-9	50-4
2014-15	0-2-0	0-1-0	0-1-0	2-8	63-61	1-of-9	5-of-7	21-40
2015-16	0-2-0	0-1-0	0-1-0	6-9	50-62	1-of-9	4-of-6	34-30
2016-17	1-1-0	0-1-0	1-0-0	9-8	74-66	2-of-4	3-of-7	18-12
TOTAL	11-11-0-0	5-6-0-0	6-5-0-0	60-57	639-633	12-of-85	77-of-93	342-304

Current Streak: Last 10 Games:

Last Win: Last Regulation Loss: Most Lopsided Win:

Most Lopsided Loss:

Last Tie: Last OT Game: OT Record (W-L-T): Most Goals Scored:

Most Goals Allowed: Most Goals, Both Teams: Longest Win Streak: Longest Pts. Streak:

Longest Pointless Streak: Longest Winless Streak:

OVERALL 0-1-0 since 4/6/17

4-6-0 12/29/16, 5-3 at WPG 4/6/17, 4-5 at CBJ

3, 3x (1/11/14 most recent, 6-3 at WPG)

4, 1/21/15 (0-4 at WPG)

None

4/12/02, 5-4 OTW at CBJ

1-0-0

6, 1/11/14 (6-3 W at WPG) 6, 12/10/15 (4-6 L at WPG) 10, 12/10/15 (4-6 L) 6, 12/26/07 - 11/12/11 6, 12/26/07 - 11/12/11 (6-0-0-0)

4. 11/25/14 - 12/10/15

4, 11/25/14 - 12/10/15 (0-4-0-0)

AT CBJ

0-4-0 since 12/16/13 5-5-0 11/12/11, 2-1 4/6/17, 4-5

2, 2x (12/26/07 most recent, 2-0)

2, 11/25/14 (2-4)

None

4/12/02, 5-4 OTW

1-0-0

5, 4/12/02 (5-4 OTW) 5, 4/6/17 (4-5 L)

9, 2x (4/6/17 most recent, 4-5 L) 4, 11/7/03 - 11/12/11

4. 11/7/03 - 11/12/11 (4-0-0-0) 4. 12/16/13 - current

4, 12/16/13 - current (0-4-0-0)

AT WPG/ATL

1-0-0 since 12/29/16 5-5-0

12/29/16, 5-3 12/10/15, 4-6

3, 3x (1/11/14 most recent, 6-3)

4, 1/21/15 (0-4)

None None 0-0-0

6, 1/11/14 (6-3 W) 6, 12/10/15 (4-6 L) 10, 12/10/15 (4-6 L) 4, 11/22/08 - 1/11/14

4, 11/22/08 - 1/11/14 (4-0-0-0)

3. 3/17/03 - 12/9/05

3, 3/17/03 - 12/9/05 (0-3-0-0)

ALL-TIME RESULTS

2000-01	(1-1-0-0)	2001-02	(1-0-0-0)	2002-03	(0-2-0-0)	2003-04	(1-1-0-0)	2005-06	(0-1-0)	2006-07	(0-0-0)
12/2	ATL 2, at CBJ 1	4/12 a	t CBJ 5, ATL 4 OT	3/17	at ATL 3, CBJ 2	10/9	at ATL 2, CBJ 1	12/9	at ATL 5, CBJ 2	DID NOT PLAY	
3/16	CBJ 3, at ATL 0			3/22	ATL 3, at CBJ 2	11/7	at CBJ 4, ATL 2				
2007-08	(1-0-0)	2008-09	(1-0-0)	2009-10	(2-0-0)	2010-11	(1-0-0)	2011-12	(1-0-0)	2012-13	(0-0-0)
12/26	at CBJ 2, ATL 0	11/22	CBJ 2, at ATL 0	11/5	CBJ 4, at ATL 3	11/4	CBJ 3, at ATL 0	11/12	at CBJ 2, WPG 1	DID NOT PLAY	
				3/11	at CBJ 2, ATL 1						
2013-14	(1-1-0)	2014-15	(0-2-0)	2015-16	(0-2-0)	2016-17	(1-1-0)				
12/16	WPG 3, at CBJ 2	11/25	WPG 4, at CBJ 2	10/31	WPG 3, at CBJ 2	12/29	CBJ 5, at WPG 3				
1/11	CBJ 6, at WPG 3	1/21	at WPG 4, CBJ 0	12/10	at WPG 6, CBJ 4	4/6	WPG 5, at CBJ 4				

SHUTOUTS

CBJ 3/16/01, Tugnutt 34 saves (3-0 at ATL); 12/26/07, Leclaire 21 saves (2-0 at CBJ); 11/22/08, Mason 15 saves (2-0 at ATL); 4

11/4/10. Garon 25 saves (3-0 at ATL)

WPG 1/21/15, Hutchinson 29 saves (0-4 at WPG) 1

HAT TRICKS

2 3/16/01, Wright against Maracle (2) and 1 EN (3-0 W at ATL); 11/7/03, Vyborny against Dafoe (2) and 1 EN (4-2 W at CBJ) CBJ

WPG 12/9/05, Petrovicky against Leclaire (2) and 1 EN (2-5 L at ATL) 1

PENALTY SHOTS

CBJ 1/11/14, Jenner goal against Pavelec (6-3 W at WPG) 1 **WPG** 1 4/12/02, Hrkac goal against Denis (5-4 OTW at CBJ)

RECORD BOOK



TEAM TOTALS

Ties:

Ties, Home:

Ties, Road:

Games Played:	1,278	Goals:	3,215	Overtime Wins:	126	Shootout Losses:	60
Wins:	535	Goals, Home:	1,715	Overtime Wins, Home:	67	Shootout Losses, Home:	29
Wins, Home:	311	Goals, Road:	1,500	Overtime Wins, Road:	59	Shootout Losses, Road:	31
Wins, Road:	224	Goals Against:	3,716	Overtime Losses:	61	Shutouts For:	82
Losses:	589	Goals Against, Home:	1,743	Overtime Losses, Home:	31	Shutouts Against:	111
Losses, Home:	250	Goals Against, Road:	1,973	Overtime Losses, Road:	30		
Losses, Road:	339	Penalty Minutes:	17,859	Shootout Games:	120		

Shootout Wins:

Shootout Wins, Home:

Shootout Wins, Road:

60

29

31

819

104

280

TEAM TOTALS BY SEASON

33

18

15

Power Play Goals:

Overtime Games:

Shorthanded Goals:

GOALS SC	ORED			SHOTS				SHUTOUTS	
YEAR	G	AVG.	RANK	YEAR	SF	AVG.	RANK	YEAR	S0
2000-01	190	2.32 avg.	26th	2000-01	2,082	25.4 avg.	27th	2000-01	4
2001-02	164	2.00 avg.	30th	2001-02	2,046	25.0 avg.	27th	2001-02	3
2002-03	213	2.60 avg.	16th	2002-03	2,143	26.1 avg.	27th	2002-03	5
2003-04	177	2.16 avg.	29th	2003-04	2,280	27.8 avg.	18th	2003-04	5
2005-06	215	2.62 avg.	28th	2005-06	2,250	27.4 avg.	29th	2005-06	1
2006-07	196	2.39 avg.	28th	2006-07	2,273	27.7 avg.	25th	2006-07	4
2007-08	190	2.32 avg.	29th	2007-08	2,378	29.0 avg.	14th	2007-08	11
2008-09	220	2.68 avg.	21st	2008-09	2,370	28.9 avg.	20th-T	2008-09	11
2009-10	214	2.61 avg.	20th-T	2009-10	2,338	28.5 avg.	26th	2009-10	6
2010-11	210	2.56 avg.	24th	2010-11	2,506	30.6 avg.	14th	2010-11	6
2011-12	198	2.42 avg.	26th	2011-12	2,454	29.9 avg.	14th	2011-12	2
2012-13	115	2.40 avg.	25th	2012-13	1,283	26.7 avg.	27th	2012-13	4
2013-14	226	2.76 avg.	12th	2013-14	2,431	29.6 avg.	19th	2013-14	8
2014-15	227	2.77 avg.	12th	2014-15	2,366	28.9 avg.	24th	2014-15	2
2015-16	213	2.60 avg.	18th-T	2015-16	2,387	29.1 avg.	21st-T	2015-16	1
2016-17	247	3.01 avg.	6th	2016-17	2,540	31.0 avg	9th	2016-17	8

GOALS A	GOALS AGAINST			SHOTS AG	AINST			SHUTOUTS	S AGAINS	Г
VEAR	GΛ	AVG	BANK	VEAD	SA	VAC	DANK	VEAD	SN	

ILAN	UA	AVO.	NAIM	IEAR	JA	AVG.	KANK	IEAR	30
2000-01	233	2.84 avg.	19th	2000-01	2,475	30.2 avg.	26th	2000-01	7
2001-02	255	3.11 avg.	28th	2001-02	2,469	30.1 avg.	25th	2001-02	11
2002-03	263	3.21 avg.	29th	2002-03	2,641	32.2 avg.	28th	2002-03	9
2003-04	238	2.90 avg.	24th	2003-04	2,623	32.0 avg.	28th	2003-04	11
2005-06	276	3.37 avg.	26th	2005-06	2,762	33.7 avg.	28th	2005-06	5
2006-07	244	2.98 avg.	16th	2006-07	2,345	28.6 avg.	10th	2006-07	16
2007-08	210	2.56 avg.	8th	2007-08	2,247	27.4 avg.	6th-T	2007-08	6
2008-09	223	2.72 avg.	9th-T	2008-09	2,281	27.8 avg.	3rd	2008-09	6
2009-10	249	3.04 avg.	24th	2009-10	2,514	30.7 avg.	17th	2009-10	4
2010-11	250	3.05 avg.	26th	2010-11	2,447	29.8 avg.	11th	2010-11	6
2011-12	257	3.13 avg.	28th	2011-12	2,537	30.9 avg.	25th	2011-12	5
2012-13	115	2.40 avg.	9th-T	2012-13	1,436	26.7 avg.	19th	2012-13	5
2013-14	214	2.61 avg.	13th	2013-14	2,524	30.8 avg.	20th	2013-14	4
2014-15	248	3.02 avg.	25th	2014-15	2,742	33.4 avg.	28th	2014-15	6
2015-16	248	3.02 avg.	29th	2015-16	2,550	31.1 avg.	26th-T	2015-16	5
2016-17	193	2.35 avg.	2nd	2016-17	2,489	30.4 avg.	17th-T	2016-17	5

FACE-OFF PERCENTAGE PENALTY MINUTES

FACE-UFF	PERCEI	TIAGE	PENALITI	IINUIES)	
YEAR	PCT.	RANK	YEAR	PIM	AVG.	RANK
2000-01	51.2	9th	2000-01	1,234	15.0 avg.	15th
2001-02	50.1	15th-T	2001-02	1,198	14.6 avg.	20th
2002-03	48.6	23rd	2002-03	1,505	18.4 avg.	2nd
2003-04	47.8	25th	2003-04	1,209	14.7 avg.	17th-T
2005-06	49.4	20th	2005-06	1,396	17.0 avg.	12th
2006-07	50.2	14th	2006-07	1,357	16.5 avg.	28th
2007-08	52.3	4th	2007-08	1,301	16.2 avg.	25th
2008-09	51.2	11th-T	2008-09	1,207	15.0 avg.	21st
2009-10	51.0	9th	2009-10	1,070	13.2 avg.	18th
2010-11	51.2	8th-T	2010-11	1,127	13.6 avg	22nd-T
2011-12	50.9	9th	2011-12	1,053	12.6 avg.	23rd-T
2012-13	52.0	4th-T	2012-13	605	12.6 avg.	23rd
2013-14	51.6	8th-T	2013-14	910	11.1 avg.	10th
2014-15	49.3	17th	2014-15	978	11.9 avg.	28th
2015-16	49.0	24th	2015-16	995	12.1 avg.	28th
2016-17	48.6	20th	2016-17	714	8.7 avg.	9th

2017-18 COLUMBUS BLUE JACKETS MEDIA GUIDE / BLUEJACKETS.COM

RECORD		SON												
YEAR	W L T 19 15 4 14 18 5 20 14 5 17 18 4 23 18 18 19 20 14 25 13 20 12 17 19 17 21 14 5 22 15 19 20 18 17 28 12	4 40 7 47 3 53 9 49 5 39 3 37 5 33 4 48 2 40 6 42	GP W 41 9 41 8 41 1 41 1 41 1 41 1 41 1 41 1 41 1	24 5 3 29 3 5 28 3 6 27 4 25 23 6 18 2 23 7 16 2 25 1 17 1 17 3 15 6 23	OTL 3 1 1 2 4 3 5 7 6 8 4 2 3 3 2 7	PTS 26 20 22 28 33 39 30 42 28 22 45 49 34 51		GP W 82 28 82 29 82 29 82 35 82 35 82 34 82 34 82 41 82 32 82 34 82 43 82 43 82 42 82 34 82 50	36 12 31 10 35 15 35 13 46 7 17 7 32 7 35 5 40 8	71 57 69 62 74 73 80	4th 5th 5th 4th 3rc 4th 4th 5th 5th 5th 4th 8th	Central Central Central Central Central Central Central Central Central Central Metrop Metrop Metrop	olitan/11 olitan/15	stern stern stern stern stern stern tern stern stern stern
ATTENDA	ANCE													
YEAR 2000-01 2001-02 2002-03 2003-04 2005-06 2006-07 2007-08 2008-09 2009-10 2010-11 2011-12 2012-13 2013-14 2014-15 2015-16 2016-17	GP 41 41 41 41 41 41 41 41 41 41 41 41 41	TOTAL ATTENI 715,513 743,576 727,522 712,415 688,655 672,443 592,824 637,334 632,086 546,350 601,071 349,558 602,619 635,973 601,293		AVERAGE 17,452 18,136 17,744 17,376 16,401 14,459 15,545 15,417 13,659 14,660 14,564 14,698 15,512 14,666 15,857		18, 18, 18, 18, 18, 18, 18, 18, 18, 18,	ACITY 136 136 136 136 136 136 134 144 144 144 144 144 144 144	%	96.2 pct. 100 pct. 97.8 pct. 95.8 pct. 92.6 pct. 90.4 pct. 79.7 pct. 85.7 pct. 85.0 pct. 75.3 pct. 80.8 pct. 81.0 pct. 85.5 pct. 80.8 pct. 87.4 pct.	SELL(2 4 2 2 1 1 5 5 5 6 4 4 3 3 6 4 4 4 4 1 1 1 1 1 1 1 1 1 1 1 1 1 1 1	6113366			
SPECIAL	TEAMS		50N					DOAD				0/	/EDALI	
POWER PLAY YEAR 2000-01 2001-02 2002-03 2003-04 2005-06 2006-07 2007-08 2008-09 2009-10 2010-11 2011-12 2012-13 2013-14 2014-15 2015-16 2016-17	G 37 29 41 38 34 41 29 23 27 21 28 14 32 27 21 22	HOME ATT PCT 219 16.9 188 15.4 216 19.0 227 16.7 236 14.4 224 18.3 176 16.5 188 12.2 164 16.5 166 12.6 163 17.2 86 16.3 142 22.5 123 22.0 131 16.0 111 19.8	RANK 20th 20th 7th 17th 30th 16th 19th 30th 25th 30th 16th-T 23rd 4th 9th 28th 13th			G 19 21 30 20 30 24 24 21 8 29 21 21 8 22 26 22 20	ATT 162 168 194 174 215 214 180 134 144 135 154 69 138 121 117	PCT 11.7 12.5 15.5 11.5 14.0 11.2 13.3 13.4 20.1 15.6 13.6 11.6 21.5 18.8 20.0	RANK 26th 26th 15th 27th 27th 27th 27th-T 30th 7th 18th 23rd 27th 20th 6th 15th 11th		G 56 50 71 58 64 65 53 41 56 42 49 22 54 53 43	ATT 381 356 410 401 451 438 356 322 308 301 317 155 280 244 248 211	/ERALL PCT 14.7 14.0 17.3 14.5 14.2 14.8 14.9 12.7 18.2 14.0 15.5 14.2 19.3 21.7 17.3 19.9	RANK 22nd 25th 12th 24th 28th 26th 30th 14th 29th 28th 28th 10th 5th 21st 12th
PENALTY KILL YEAR 2000-01 2001-02 2002-03 2003-04 2005-06 2006-07 2007-08 2008-09 2009-10 2010-11 2011-12 2012-13 2013-14 2014-15 2015-16 2016-17	GA 30 26 26 18 41 37 31 27 25 25 25 21 30 22	HOME ATT PCT 179 83.2 143 81.8 193 86.5 152 88.2 207 82.1 170 81.8 174 84.5 153 83.7 154 83.8 128 80.5 67 88.1 143 85.3 142 78.9 126 82.5 102 83.3	RANK 21st 27th 4th 4th 17th 20th 22nd 8th 11th-T 12th 26th 6th 4th 27th 16th 10th			GA 40 26 32 54 48 32 35 36 37 39 17 29 30 31 22	ATT 184 163 216 185 279 246 208 172 181 160 146 77 137 161 153 121	PCT 78.3 84.0 84.3 82.7 80.6 80.5 84.6 79.6 80.1 76.9 73.3 77.9 78.8 81.4 79.7 81.8	RANK 27th 16th 9th 17th 18th-T 18th 5th 21st 20th 26th 30th 21st 25th-T 12th 19th		GA 70 52 60 50 95 85 63 62 61 62 64 25 50 60 53	ATT 363 306 409 337 523 453 378 346 334 274 144 280 303 279 223	PCT 80.7 83.0 85.3 85.2 81.8 81.2 83.3 82.1 81.7 76.6 82.6 82.1 80.2 81.0 82.5	RANK 27th 22nd 8th 9th 17th 21st 9th 13th 17th 22nd 30th 11th 14th-T 23rd-T 19th 9th-T

Note				SEASON	(COM I	•)	_					01//			
2000-01 1 2 28th-T 5 20th-T 2 2 22nd-T 3 9th-T 2 2001-02 2 2 22nd-T 3 7th-T 2 2002-03 4 9th-T 3 7th-T 3 7th-T 3 22th-T 8 14t 2002-03 4 9th-T 3 7th-T 3 7th-T 3 22th-T 6 26th 12 2nd-T 7 2th-T 2002-04 2 20th-T 7 2th-T 3 22td-T 3 7th-T 2005-06 6 10th-T 6 19th-T 4 15th-T 7 2rth-T 2006-07 2 22nd-T 3 7th-T 4 15th-T 7 2rth-T 2007-08 2 22nd-T 3 7th-T 4 15th-T 7 2rd-T 6 21st-T 10 17t 2008-09 4 12th-T 6 26th-T 3 16th-T 3 16t						05			DANIZ		•				,
2001-02															
002-03															
003-04								-							
005-06 6 10th-T 6 19th-T															
1006-07 2 22nd-T 3 7th-T 4 15th-T 7 23rd-T 6 21st-T 10 17t								-							
007-08						-									
1008-09						=		-							
1009-10		_				_		•					-		
1001-11		-				-		-							
2011-12													-		
1		-				_		-							
2013-144		_				-		-					-		
1 22nd-T 4 20th-T 5 25th-T 0 28th-T 3 13th-T 3 24th-T 8 22nd-T 2 15th-T 1 2nd-T 2 2 2 2 2 2 2 2 2								-							
2015-16 3 12th-T 5 26th-T 2 15th-T 1 2nd-T 8 1st-T 1 1st-T 1 1st-T 3 24th-T 8 22nd-T 2 1st-T 1 2nd-T 2 1st-T 1 1st-T 1 1st-T 10 2nd-T 2 1st-T 2 1st-T 1 1st-T 10 2nd-T 2 1st-T 10 2nd-T 2 2 2 2 2 2 2 2 2		_				=		-					-		
SITUATIONAL SCORING BY SEASON YEAR 5-0N-5 5-0N-4 5-0N-3 4-0N-4 4-0N-3 3-0N-3 3-0N-4 3-0N-5 4-0N-5 EMPTY NET PEN. SH 2000-01 116-139 47-8 7-0 6-9 1-0 0-0 1-0 0-2 1-68 9-7 2-0 2001-02 100-173 43-7 4-0 7-13 3-0 0-0 0-1 0-3 3-48 4-9 0-1 2002-03 117-182 63-8 4-0 5-9 4-0 0-0 0-1 0-5 11-54 9-4 0-0 2003-04 103-158 48-11 8-0 8-8 2-0 0-0 0-0 0-1 0-5 11-54 9-4 0-0 2005-06 131-160 53-8 8-0 7-6 3-0 0-0 1-1 0-10 8-83 3-8 1-0 2006-07 113-133 52-7 11-0 10-13 2-0 0-0 0-3 0-12 6-70 2-5 0-1 2007-08 113-126 45-1 6-0 10-10 1-0 0-0 0-2 1-7 5-53 9-9 0-2 2008-09 155-134 39-9 1-0 9-8 1-0 0-1 0-1 0-6 7-55 7-9 1-0 2009-01 137-168 48-8 5-0 5-9 1-0 0-0 0-1 1-4 5-55 11-3 1-1 2011-12 132-166 42-6 6-0 2-9 0-0 0-0 0-1 0-4 6-56 9-7 0-0 2011-12 132-166 42-6 6-0 2-9 0-0 0-0 0-0 0-1 0-3 3-19 2-6 0-0 2011-12 132-166 42-6 6-0 2-9 0-0 0-0 0-1 0-3 3-19 2-6 0-0 2011-12 132-166 42-6 6-0 2-9 0-0 0-0 0-1 0-3 3-19 2-6 0-0 2011-12 132-166 42-6 6-0 2-9 0-0 0-0 0-1 0-3 3-19 2-6 0-0 2011-12 132-166 42-6 6-0 2-9 0-0 0-0 0-1 0-3 3-19 2-6 0-0 2011-12 132-166 38-9 4-0 1-2 1-0 0-0 0-1 0-1 0-4 6-56 9-7 0-0 2011-13 84-81 19-1 1-0 4-4 2-0 0-0 0-1 1-1 0-2 8-47 8-8 1-0 2011-11 143-163 37-10 4-0 10-9 1-0 0-0 0-1 0-1 0-3 3-19 2-6 0-0 2011-12 132-166 138-9 4-0 1-2 1-0 1-4 0-1 0-4 2-44 11-18 1-0 2011-11 168-133 39-2 0-0 7-2 1-0 9-4 0-2 0-2 8-33 9-9 2-0 2011-12 132-166 138-9 4-0 1-2 1-0 1-4 0-1 0-4 2-44 11-18 1-0 2011-11 168-133 39-2 0-0 7-2 1-0 9-4 0-2 0-2 8-33 9-9 2-0 2011-12 132-166 138-9 4-0 1-2 1-0 1-4 0-1 0-4 2-44 11-18 1-0 2011-11 168-133 39-2 0-0 7-2 1-0 9-4 0-2 0-2 8-33 9-9 2-0 2011-12 200-PLUS GOAL SEASONS		-						-					-		
SITUATIONAL SCORING BY SEASON YEAR 5-0N-5 5-0N-4 5-0N-3 4-0N-4 4-0N-3 3-0N-3 3-0N-4 3-0N-5 4-0N-5 EMPTY NET PEN. SH 2000-01 116-139 47-8 7-0 6-9 1-0 0-0 1-0 0-2 1-68 9-7 2-0 2001-02 100-173 43-7 4-0 7-13 3-0 0-0 0-1 0-3 3-48 4-9 0-1 2002-03 117-182 63-8 4-0 5-9 4-0 0-0 0-1 0-5 11-54 9-4 0-0 2003-04 103-158 48-11 8-0 8-8 2-0 0-0 0-0 0-3 3-47 4-10 1-1 2005-06 131-160 53-8 8-0 7-6 3-0 0-0 1-1 0-10 8-83 3-8 1-0 2006-07 113-133 52-7 11-0 10-13 2-0 0-0 0-3 0-12 6-70 2-5 0-1 2007-08 113-126 45-1 6-0 10-10 1-0 0-0 0-2 1-7 5-53 9-9 0-2 2008-09 155-134 39-9 1-0 9-8 1-0 0-1 0-1 0-6 7-55 7-9 1-0 2009-10 137-168 48-8 5-0 5-9 1-0 0-1 0-1 0-6 7-55 7-9 1-0 2009-10 137-168 48-8 5-0 5-9 1-0 0-0 0-1 1-4 5-55 11-3 1-1 2010-11 143-163 37-10 4-0 10-9 1-0 0-0 0-1 0-4 6-56 9-7 0-0 2011-12 132-166 42-6 6-0 2-9 0-0 0-0 0-1 0-4 6-56 9-7 0-0 2012-13 84-81 19-1 1-0 4-4 2-0 0-0 0-1 0-1 0-4 6-56 9-7 0-0 2013-14 149-141 46-7 5-0 4-8 3-0 0-0 1-1 0-4 2-44 11-18 1-0 2016-17 168-133 39-2 0-0 7-2 1-0 9-4 0-2 0-2 8-33 9-9 2-0 2015-16 150-161 38-9 4-0 1-2 1-0 1-4 0-1 0-4 2-44 11-18 1-0 2016-17 168-133 39-2 0-0 7-2 1-0 9-4 0-2 0-2 8-33 9-9 2-0 200-PLUS GOAL SEASONS			. —			_		-			-		•		
CEAR 5-ON-5 5-ON-4 5-ON-3 4-ON-4 4-ON-3 3-ON-3 3-ON-4 3-ON-5 4-ON-5 EMPTY NET PEN. SH. 2000-01 116-139 47-8 7-O 6-9 1-O 0-O 1-O 0-2 1-68 9-7 2-O 2001-02 100-173 43-7 4-O 7-13 3-O 0-O 0-1 0-3 3-48 4-9 0-1 2002-03 117-182 63-8 4-O 5-9 4-O 0-O 0-1 0-5 11-54 9-4 0-O 2003-04 103-158 48-11 8-8 2-O 0-O 0-O 0-O 0-3 3-47 4-IO 1-1 2005-06 131-160 53-8 8-O 7-6 3-O 0-O 1-1 0-IO 8-83 3-8 1-O 2007-08 113-133 52-7 11-O 10-13 2-O 0-O 0-3 0-12 6-70 2-5 0-1 2008-09 155-134 <td></td> <td>_</td> <td></td> <td></td> <td></td> <td>J</td> <td>151-1</td> <td>'</td> <td>151-1</td> <td></td> <td>I</td> <td>U ZIIU-I</td> <td>2</td> <td>151-</td> <td></td>		_				J	151-1	'	151-1		I	U ZIIU-I	2	151-	
2000-01 116-139 47-8 7-0 6-9 1-0 0-0 1-0 0-2 1-68 9-7 2-0 2001-02 100-173 43-7 4-0 7-13 3-0 0-0 0-1 0-3 3-48 4-9 0-1 2002-03 117-182 63-8 4-0 5-9 4-0 0-0 0-1 0-5 11-54 9-4 0-0 2003-04 103-158 48-11 8-0 8-8 2-0 0-0 0-0 0-1 0-5 11-54 9-4 10 1-1 2005-06 131-160 53-8 8-0 7-6 3-0 0-0 1-1 0-10 1-0 10-10 8-83 3-8 1-0 2006-07 113-133 52-7 11-0 10-13 2-0 0-0 0-3 0-12 6-70 2-5 0-1 2007-08 113-126 45-1 6-0 10-10 1-0 0-0 0-2 1-7 5-53 9-9 0-2 2008-09 155-134 39-9 1-0 9-8 1-0 0-1 0-1 0-1 0-6 7-55 7-9 1-0 2009-10 137-168 48-8 5-0 5-9 1-0 0-0 0-1 1-4 5-55 11-3 1-1 2010-11 143-163 37-10 4-0 10-9 1-0 0-0 0-1 0-4 6-56 9-7 0-0 2011-12 132-166 42-6 6-0 2-9 0-0 0-0 0-0 0-1 0-4 6-56 9-7 0-0 2011-12 132-166 42-6 6-0 2-9 0-0 0-0 0-0 0-1 0-4 6-56 9-7 0-0 2011-13 84-81 19-1 1-0 4-4 2-0 0-0 0-1 0-3 3-19 2-6 0-0 2011-12 132-166 138-9 4-0 1-2 11-0 1-0 1-0 0-0 0-1 0-4 2-44 11-18 1-0 2014-15 149-170 50-4 1-0 7-3 2-0 0-0 0-0 0-1 0-4 2-44 11-18 1-0 2015-16 150-161 38-9 4-0 1-2 1-0 1-4 0-1 0-4 2-44 11-18 1-0 2015-16 150-161 38-9 4-0 1-2 1-0 1-4 0-1 0-4 2-44 11-18 1-0 2016-17 168-133 39-2 0-0 7-2 1-0 9-4 0-2 0-2 8-33 9-9 2-0 10TAL 2,060-2,388 709-106 75-0 102-122 28-0 10-9 3-17 2-74 87-847 117-136 13-6															
2001-02 100-173 43-7 4-0 7-13 3-0 0-0 0-1 0-3 3-48 4-9 0-1 2002-03 117-182 63-8 4-0 5-9 4-0 0-0 0-1 0-5 11-54 9-4 0-0 2003-04 103-158 48-11 8-0 8-8 2-0 0-0 0-0 0-1 0-5 11-54 9-4 1-0 1-1 0-5 06 131-160 53-8 8-0 7-6 3-0 0-0 1-1 0-10 8-83 3-8 1-0 2006-07 113-133 52-7 11-0 10-13 2-0 0-0 0-3 0-12 6-70 2-5 0-1 2007-08 113-126 45-1 6-0 10-10 1-0 0-0 0-2 1-7 5-53 9-9 0-2 2008-09 155-134 39-9 1-0 9-8 1-0 0-1 0-1 0-6 7-55 7-9 1-0 2009-10 137-168 48-8 5-0 5-9 1-0 0-0 0-1 1-4 5-55 11-3 1-1 2010-11 143-163 37-10 4-0 10-9 1-0 0-0 0-1 0-1 0-4 6-56 9-7 0-0 2011-12 132-166 42-6 6-0 2-9 0-0 0-0 0-0 0-1 0-4 6-63 9-12 1-0 2011-12 132-166 42-6 6-0 2-9 0-0 0-0 0-0 0-1 0-3 3-19 2-6 0-0 2013-14 149-141 46-7 5-0 4-8 3-0 0-0 1-1 0-2 8-47 8-8 1-0 2013-14 149-170 50-4 1-0 7-3 2-0 0-0 0-1 0-4 6-552 11-12 2-0 2015-16 150-161 38-9 4-0 1-2 1-0 1-4 0-1 0-4 2-44 11-18 1-0 2016-17 168-133 39-2 0-0 7-2 1-0 9-4 0-2 0-2 8-33 9-9 2-0 1001-12 2006-17 168-133 39-2 0-0 7-2 1-0 9-4 0-2 0-2 8-33 9-9 2-0 1001-12 2006-17 168-133 39-2 0-0 7-2 1-0 9-4 0-2 0-2 8-33 9-9 2-0 1001-12 2006-17 168-133 39-2 0-0 7-2 1-0 9-4 0-2 0-2 8-33 9-9 2-0 1001-12 2006-17 168-133 39-2 0-0 7-2 1-0 9-4 0-2 0-2 8-33 9-9 2-0 1001-12 2006-17 168-133 39-2 0-0 7-2 1-0 9-4 0-2 0-2 8-33 9-9 2-0 1001-12 2006-17 168-133 39-2 0-0 7-2 1-0 9-4 0-2 0-2 8-33 9-9 2-0 1001-12 2006-17 168-133 39-2 0-0 7-2 1-0 9-4 0-2 0-2 8-33 9-9 2-0 1001-12 2006-17 168-133 39-2 0-0 7-2 1-0 9-4 0-2 0-2 8-33 9-9 2-0 1001-12 2006-17 168-133 39-2 0-0 7-2 1-0 9-4 0-2 0-2 8-33 9-9 2-0 1001-12 2006-17 168-133 39-2 0-0 7-2 1-0 9-4 0-2 0-2 8-33 9-9 2-0 1001-12 2006-17 168-133 39-2 0-0 7-2 1-0 9-4 0-2 0-2 8-33 9-9 2-0 1001-12 2006-17 168-133 39-2 0-0 7-2 1-0 9-4 0-2 0-2 8-33 9-9 2-0 1001-12 2006-17 168-133 39-2 0-0 7-2 1-0 9-4 0-2 0-2 8-33 9-9 2-0 1001-12 2006-17 168-133 39-2 0-0 7-2 1-0 9-4 0-2 0-2 8-33 9-9 2-0 1001-12 2006-17 168-133 39-2 0-0 7-2 1-0 10-9 3-17 2-74 87-847 117-136 13-6								3					T PE		Γ
2002-03															
2003-04 103-158 48-11 8-0 8-8 2-0 0-0 0-0 0-3 3-47 4-10 1-1 2005-06 131-160 53-8 8-0 7-6 3-0 0-0 1-1 0-10 8-83 3-8 1-0 2006-07 113-133 52-7 11-0 10-13 2-0 0-0 0-3 0-12 6-70 2-5 0-1 2007-08 113-126 45-1 6-0 10-10 1-0 0-0 0-2 1-7 5-53 9-9 0-2 2008-09 155-134 39-9 1-0 9-8 1-0 0-1 0-1 0-6 7-55 7-9 1-0 2009-10 137-168 48-8 5-0 5-9 1-0 0-0 0-1 1-4 5-55 11-3 1-1 2010-11 143-163 37-10 4-0 10-9 1-0 0-0 0-1 0-4 6-56 9-7 0-0 2011-12 132-166 42-6 6-0 2-9 0-0 0-0 0-0 0-1 6-63 9-12 1-0 2011-12 132-166 42-6 6-0 2-9 0-0 0-0 0-0 0-1 0-4 6-56 9-7 0-0 2012-13 84-81 19-1 1-0 4-4 2-0 0-0 0-1 0-3 3-19 2-6 0-0 2013-14 149-141 46-7 5-0 4-8 3-0 0-0 1-1 0-2 8-47 8-8 1-0 2014-15 149-170 50-4 1-0 7-3 2-0 0-0 0-1 0-6 5-52 11-12 2-0 2015-16 150-161 38-9 4-0 1-2 1-0 1-4 0-1 0-4 2-44 11-18 1-0 2016-17 168-133 39-2 0-0 7-2 1-0 9-4 0-2 0-2 8-33 9-9 2-0 107AL 2,060-2,388 709-106 75-0 102-122 28-0 10-9 3-17 2-74 87-847 117-136 13-6															
2005-06															
2006-07 113-133 52-7 11-0 10-13 2-0 0-0 0-3 0-12 6-70 2-5 0-1 2007-08 113-126 45-1 6-0 10-10 1-0 0-0 0-2 1-7 5-53 9-9 0-2 2008-09 155-134 39-9 1-0 9-8 1-0 0-1 0-1 0-6 7-55 7-9 1-0 2009-10 137-168 48-8 5-0 5-9 1-0 0-0 0-1 1-4 5-55 11-3 1-1 2010-11 143-163 37-10 4-0 10-9 1-0 0-0 0-1 0-4 6-56 9-7 0-0 2011-12 132-166 42-6 6-0 2-9 0-0 0-0 0-0 0-1 6-63 9-12 1-0 2012-13 84-81 19-1 1-0 4-4 2-0 0-0 0-1 0-3 3-19 2-6 0-0 2013-14 149-141 46-7 5-0 4-8 3-0 0-0 1-1 0-2 8-47 8-8 1-0 2014-15 149-170 50-4 1-0 7-3 2-0 0-0 0-1 0-6 5-52 11-12 2-0 2015-16 150-161 38-9 4-0 1-2 1-0 1-4 0-1 0-4 2-44 11-18 1-0 2016-17 168-133 39-2 0-0 7-2 1-0 9-4 0-2 0-2 8-33 9-9 2-0 10-9 10-9 3-17 2-74 87-847 117-136 13-6 20-1-10 1-10 10-1 10-1 10-1 10-1 10-1 1															
2007-08															
2008-09 155-134 39-9 1-0 9-8 1-0 0-1 0-1 0-6 7-55 7-9 1-0 2009-10 137-168 48-8 5-0 5-9 1-0 0-0 0-1 1-4 5-55 11-3 1-1 2010-11 143-163 37-10 4-0 10-9 1-0 0-0 0-1 0-4 6-56 9-7 0-0 2011-12 132-166 42-6 6-0 2-9 0-0 0-0 0-0 0-1 6-63 9-12 1-0 2012-13 84-81 19-1 1-0 4-4 2-0 0-0 0-1 0-3 3-19 2-6 0-0 2013-14 149-141 46-7 5-0 4-8 3-0 0-0 1-1 0-2 8-47 8-8 1-0 2014-15 149-170 50-4 1-0 7-3 2-0 0-0 0-1 0-6 5-52 11-12 2-0 2015-16 150-161 38-9 4-0 1-2 1-0 1-4 0-1 0-4 2-44 11-18 1-0 2016-17 168-133 39-2 0-0 7-2 1-0 9-4 0-2 0-2 8-33 9-9 2-0 TOTAL 2,060-2,388 709-106 75-0 102-122 28-0 10-9 3-17 2-74 87-847 117-136 13-6															
2009-10 137-168 48-8 5-0 5-9 1-0 0-0 0-1 1-4 5-55 11-3 1-1 2010-11 143-163 37-10 4-0 10-9 1-0 0-0 0-1 0-4 6-56 9-7 0-0 2011-12 132-166 42-6 6-0 2-9 0-0 0-0 0-0 0-1 6-63 9-12 1-0 2012-13 84-81 19-1 1-0 4-4 2-0 0-0 0-1 0-3 3-19 2-6 0-0 2013-14 149-141 46-7 5-0 4-8 3-0 0-0 1-1 0-2 8-47 8-8 1-0 2014-15 149-170 50-4 1-0 7-3 2-0 0-0 0-1 0-6 5-52 11-12 2-0 2015-16 150-161 38-9 4-0 1-2 1-0 1-4 0-1 0-4 2-44 11-18 1-0 2016-17 168-133 39-2 0-0 7-2 1-0 9-4 0-2 0-2 8-33 9-9 2-0 FOTAL 2,060-2,388 709-106 75-0 102-122 28-0 10-9 3-17 2-74 87-847 117-136 13-6											5-53				
2010-11 143-163 37-10 4-0 10-9 1-0 0-0 0-1 0-4 6-56 9-7 0-0 2011-12 132-166 42-6 6-0 2-9 0-0 0-0 0-0 0-1 6-63 9-12 1-0 2012-13 84-81 19-1 1-0 4-4 2-0 0-0 0-1 0-3 3-19 2-6 0-0 2013-14 149-141 46-7 5-0 4-8 3-0 0-0 1-1 0-2 8-47 8-8 1-0 2014-15 149-170 50-4 1-0 7-3 2-0 0-0 0-1 0-6 5-52 11-12 2-0 2015-16 150-161 38-9 4-0 1-2 1-0 1-4 0-1 0-4 2-44 11-18 1-0 2016-17 168-133 39-2 0-0 7-2 1-0 9-4 0-2 0-2 8-33 9-9 2-0 TOTAL 2,060-2,388 709-106 75-0 102-122 28-0 10-9 3-17 2-74 87-847 117-136 13-6															
2011-12 132-166 42-6 6-0 2-9 0-0 0-0 0-0 0-1 6-63 9-12 1-0 2012-13 84-81 19-1 1-0 4-4 2-0 0-0 0-1 0-3 3-19 2-6 0-0 2013-14 149-141 46-7 5-0 4-8 3-0 0-0 1-1 0-2 8-47 8-8 1-0 2014-15 149-170 50-4 1-0 7-3 2-0 0-0 0-1 0-6 5-52 11-12 2-0 2015-16 150-161 38-9 4-0 1-2 1-0 1-4 0-1 0-4 2-44 11-18 1-0 2016-17 168-133 39-2 0-0 7-2 1-0 9-4 0-2 0-2 8-33 9-9 2-0 TOTAL 2,060-2,388 709-106 75-0 102-122 28-0 10-9 3-17 2-74 87-847 117-136 13-6															
2012-13 84-81 19-1 1-0 4-4 2-0 0-0 0-1 0-3 3-19 2-6 0-0 2013-14 149-141 46-7 5-0 4-8 3-0 0-0 1-1 0-2 8-47 8-8 1-0 2014-15 149-170 50-4 1-0 7-3 2-0 0-0 0-1 0-6 5-52 11-12 2-0 2015-16 150-161 38-9 4-0 1-2 1-0 1-4 0-1 0-4 2-44 11-18 1-0 2016-17 168-133 39-2 0-0 7-2 1-0 9-4 0-2 0-2 8-33 9-9 2-0 TOTAL 2,060-2,388 709-106 75-0 102-122 28-0 10-9 3-17 2-74 87-847 117-136 13-6															
2013-14 149-141 46-7 5-0 4-8 3-0 0-0 1-1 0-2 8-47 8-8 1-0 2014-15 149-170 50-4 1-0 7-3 2-0 0-0 0-1 0-6 5-52 11-12 2-0 2015-16 150-161 38-9 4-0 1-2 1-0 1-4 0-1 0-4 2-44 11-18 1-0 2016-17 168-133 39-2 0-0 7-2 1-0 9-4 0-2 0-2 8-33 9-9 2-0 TOTAL 2,060-2,388 709-106 75-0 102-122 28-0 10-9 3-17 2-74 87-847 117-136 13-6 20-PLUS GOAL SEASONS															
2014-15 149-170 50-4 1-0 7-3 2-0 0-0 0-1 0-6 5-52 11-12 2-0 2015-16 150-161 38-9 4-0 1-2 1-0 1-4 0-1 0-4 2-44 11-18 1-0 2016-17 168-133 39-2 0-0 7-2 1-0 9-4 0-2 0-2 8-33 9-9 2-0 TOTAL 2,060-2,388 709-106 75-0 102-122 28-0 10-9 3-17 2-74 87-847 117-136 13-6 20-PLUS GOAL SEASONS															
2015-16 150-161 38-9 4-0 1-2 1-0 1-4 0-1 0-4 2-44 11-18 1-0 2016-17 168-133 39-2 0-0 7-2 1-0 9-4 0-2 0-2 8-33 9-9 2-0 TOTAL 2,060-2,388 709-106 75-0 102-122 28-0 10-9 3-17 2-74 87-847 117-136 13-6 20-PLUS GOAL SEASONS															
2016-17 168-133 39-2 0-0 7-2 1-0 9-4 0-2 0-2 8-33 9-9 2-0 TOTAL 2,060-2,388 709-106 75-0 102-122 28-0 10-9 3-17 2-74 87-847 117-136 13-6 20-PLUS GOAL SEASONS															
TOTAL 2,060-2,388 709-106 75-0 102-122 28-0 10-9 3-17 2-74 87-847 117-136 13-6 20-PLUS GOAL SEASONS															
20-PLUS GOAL SEASONS															
	TOTAL	2,060-2,388	709-106	75-0	102-122	28-0	10-9		3-17	2-74	87-847	117-136		13-6	
	20-PLU	S GOAL	SEAS	ONS											
Geoff Sanderson 2000-01 Jan. 21 vs. Tampa Bay 48 48 30 Antoine Vermette 2009-10 Mar. 2 vs. Vancouver 64 64	PLAYER	SEASON	N DATE	E/OPPONENT	TGM	PGM TOT	PLAYE	R		EASON	DATE/OPPOR	NENT	TGM	PGM	T

PLAYER	SEASON	DATE/OPPONENT	TGM	PGM	TOT	PLAYER	SEASON	DATE/OPPONENT	TGM	PGM	тот
Geoff Sanderson	2000-01	Jan. 21 vs. Tampa Bay	48	48	30	Antoine Vermette	2009-10	Mar. 2 vs. Vancouver	64	64	27
Steve Heinze*	2000-01	Feb. 28 vs. Phoenix	64	61	22*	R.J. Umberger	2009-10	Mar. 11 vs. Atlanta	68	68	23
Ray Whitney	2001-02	Mar. 21 vs. Detroit	70	57	21	Kristian Huselius	2009-10	Mar. 19 vs. Minnesota	71	63	23
Mike Sillinger	2001-02	Apr. 6 at Montreal	78	76	20	Rick Nash	2010-11	Jan. 8 at Los Angeles	42	41	32
Geoff Sanderson	2002-03	Dec. 31 vs. Pittsburgh	37	37	34	R.J. Umberger	2010-11	Feb. 25 vs. Phoenix	60	60	25
Ray Whitney	2002-03	Mar. 6 vs. Vancouver	66	65	24	Rick Nash	2011-12	Feb. 21 vs. San Jose	60	60	30
Andrew Cassels	2002-03	Apr. 4 vs. Detroit	81	78	20	R.J. Umberger	2011-12	Apr. 7 at NY Islanders	82	77	20
David Vyborny	2002-03	Apr. 6 at Minnesota	79	82	20	Ryan Johansen	2013-14	Jan. 30 vs. Washington	54	54	33
Rick Nash	2003-04	Dec. 19 vs. Calgary	31	31	41	Artem Anisimov	2013-14	Mar. 29 at Carolina	74	73	22
David Vyborny	2003-04	Mar. 14 at Minnesota	72	72	22	Cam Atkinson	2013-14	Apr. 1 vs. Colorado	75	72	21
Nikolai Zherdev	2005-06	Mar. 4 at Los Angeles	60	59	27	Ryan Johansen	2014-15	Feb. 6 vs. St. Louis	50	50	26
Rick Nash	2005-06	Mar. 15 at Chicago	66	38	31	Nick Foligno	2014-15	Feb. 6 vs. St. Louis	50	49	31
David Vyborny	2005-06	Apr. 15 vs. Chicago	80	78	22	Scott Hartnell	2014-15	Mar. 13 vs. Edmonton	68	63	28
Rick Nash	2006-07	Mar. 3 at Phoenix	66	59	27	Cam Atkinson	2014-15	Mar. 28 at St. Louis	75	71	22
Fredrik Modin	2006-07	Mar. 25 at St. Louis	75	72	22	Brandon Saad	2015-16	Feb. 11 vs. Anaheim	56	55	31
Rick Nash	2007-08	Dec. 31 vs. Edmonton	39	37	38	Boone Jenner	2015-16	Feb. 22 at Boston	60	60	30
Nikolai Zherdev	2007-08	Jan. 19 at Dallas	48	48	26	Scott Hartnell	2015-16	Feb. 27 vs. Florida	63	61	23
Rick Nash	2008-09	Jan. 27 vs. Detroit	48	44	40	Cam Atkinson	2015-16	Feb. 29 at NY Rangers	64	63	27
R.J. Umberger	2008-09	Feb. 19 at Toronto	59	59	26	Cam Atkinson	2016-17	Jan. 10 at Carolina	40	40	35
Kristian Huselius	2008-09	Mar. 13 at Chicago	66	65	21	Nick Foligno	2016-17	Feb. 15 vs. Toronto	56	54	26
Rick Nash	2009-10	Jan. 16 vs. Chicago	50	50	33	Brandon Saad	2016-17	Mar. 4 at Ottawa	63	63	24

 $^{^*}$ Had 22 goals in 65 games with Columbus before being traded to Buffalo. Finished the season with 27 goals in 79 games.

TGM - Team Game Played PGM - Player Game Played TOT - Season Total

ALL-TIME STATISTICS

HAT TRICKS

LIAT TRIOKS F	'OD 00				
HAT TRICKS F	PLAYER	DATE	OPPONENT	GOALTENDER	RESULT
3	Geoff Sanderson	Feb. 10, 2001	Nashville	Mike Dunham	W, 3-2
3 3	Deron Quint	•	at Florida	Trevor Kidd	w, 3-2 W, 7-6
3	Tyler Wright *	Mar. 9, 2001 Mar. 16, 2001	at Atlanta	Norm Maracle (2. EN)	W, 7-6 W, 3-0
3	Espen Knutsen		San Jose		W, 6-2
3	•	Jan. 24, 2002		Evgeni Nabokov (2), Miikka Kiprusoff	
3	Tyler Wright	Oct. 27, 2002	Los Angeles	Jamie Storr	W, 5-1 W, 3-1
	Ray Whitney	Feb. 27, 2003	Los Angeles	Jamie Storr (2, EN)	W, 3-1 W, 4-3 OT
3	Tyler Wright	Mar. 20, 2003	Toronto	Trevor Kidd	,
4	Geoff Sanderson *	Mar. 29, 2003	at Calgary	Roman Turek (3, EN)	W, 6-4
3 3	David Vyborny Bryan Berard	Nov. 7, 2003	Atlanta at Phoenix	Byron Dafoe (2, EN)	W, 4-2 W, 5-2
3	•	Jan. 8, 2006		Curtis Joseph	,
	Rick Nash	Apr. 7, 2006	at Detroit	Manny Legace	L, 6-5 SO
3	Rick Nash	Dec. 31, 2007	Edmonton	Dwayne Roloson (2, EN)	W, 4-2
3	Nikita Filatov	Jan. 10, 2009	Minnesota	Josh Harding	W, 4-2
3	Rick Nash	Jan. 27, 2009	Detroit	Chris Osgood	W, 3-2 OT
3	Rick Nash	Mar. 7, 2009	at Detroit	Chris Osgood	W, 8-2
3	R.J. Umberger	Nov. 30, 2009	St. Louis	Chris Mason (2, EN)	W, 5-2
3	Rick Nash *	Nov. 20, 2010	at San Jose	Antero Nittymaki	W, 3-0
3	Kristian Huselius	Dec. 16, 2010	at Edmonton	Nikolai Khabibulin	L, 3-6
3	Matt Calvert *	Feb. 25, 2011	Phoenix	Ilya Bryzgalov	W, 5-3
3	Jeff Carter	Dec. 22, 2011	at Nashville	Pekka Rinne	L, 5-6
3	Jeff Carter	Feb. 21, 2012	San Jose	Antti Niemi (2), Thomas Greiss	W, 6-3
3	R.J. Umberger	Mar. 23, 2012	Carolina	Cam Ward	W, 5-1
3	Cam Atkinson	Apr. 5, 2012	at Colorado	Semyon Varlamov	W, 5-2
3	Scott Hartnell	Mar. 24, 2015	Anaheim	John Gibson (2, EN)	W, 5-3
3	Cam Atkinson	Mar. 27, 2015	at Chicago	Corey Crawford (2, EN)	W, 5-2
3	Nick Foligno	Apr. 4, 2015	Pittsburgh	Marc-Andre Fleury (2, EN)	W, 5-3
3	Cam Atkinson	Jan. 25, 2016	Montreal	Mike Condon	W, 5-2
3	Nick Foligno	Feb. 25, 2016	New Jersey	Cory Schneider (2), Keith Kinkaid	W, 6-1
3	Brandon Saad *	Apr. 2, 2016	at Carolina	Eddie Lack	W, 5-1
3	Scott Hartnell	Dec. 22, 2016	Pittsburgh	Matt Murray (2), Marc-Andre Fleury	W, 7-1
HAT TRICKS A	AGAINST - 33				
GOALS	PLAYER	DATE	OPPONENT	GOALTENDER	RESULT
3	Bill Guerin	Feb. 4, 2002	Boston	Marc Denis	L, 0-8
3	Marian Gaborik	Mar. 10, 2002	at Minnesota	Ron Tugnutt	L, 0-5
3	Marian Hossa	Nov. 23, 2002	at Ottawa	J.F. Labbe	L, 2-5
3	Pavel Bure	Dec. 3, 2002	at NY Rangers	Marc Denis	L, 3-5
3	Joe Sakic *	Mar. 13, 2003	Colorado	Marc Denis	L, 1-5
3	Peter Bondra	Nov. 29, 2003	Washington	Marc Denis (2), Fred Brathwaite	L, 3-5
3	Bill Guerin	Mar. 3, 2004	at Dallas	Marc Denis	L, 2-4
3	Jason Williams	Oct. 22, 2005	Detroit	Marc Denis	L, 0-6
3	Alexander Frolov *	Nov. 13, 2005	Los Angeles	Martin Prusek (2), Marc Denis	L, 2-8
3	Craig Conroy	Nov. 13, 2005	Los Angeles	Martin Prusek, Marc Denis (2)	L, 2-8
3	Ronald Petrovicky	Dec. 9, 2005	at Atlanta	Pascal Leclaire (2, EN)	L, 2-5
3	Jonathan Cheechoo	Jan. 5, 2006	at San Jose	Marc Denis	L, 3-6
3	Dan Cleary	Dec. 28, 2006	Detroit	Fredrik Norrena	L, 4-7
3	Ryane Clowe	Jan. 6, 2007	at San Jose	Fredrik Norrena	L, 2-5
3	Joe Sakic	Oct. 13, 2007	at Colorado	Pascal Leclaire	L, 1-5
3	Henrik Zetterberg *	Mar. 19, 2008	at Detroit	Fredrik Norrena	L, 1-3
3	Loui Eriksson	Dec. 18, 2008	at Dallas	Pascal Leclaire	L, 5-6 SO
3	Dany Heatley	Oct. 8, 2009	at San Jose	Steve Mason (2), Mathieu Garon	L, 3-6
3	Steve Sullivan	Dec. 14, 2009	Nashville	Steve Mason	L, 3-5
3	Alexandre Burrows	Jan. 5, 2010	at Vancouver	Steve Mason (2), Mathieu Garon	L, 3-7
3	Rene Bourque	Oct. 22, 2010	Calgary	Steve Mason	L, 2-6
3	Ryan Kesler	Dec. 15, 2010	at Vancouver	Mathieu Garon	L, 2-3
3	Anze Kopitar	Mar. 11, 2011	Los Angeles	Steve Mason	L, 2-3 L, 2-4
3	Ryan Jones	Dec. 2, 2011	at Edmonton	Curtis Sanford	L, 3-6
3	Corey Perry	Jan. 8, 2012	at Anaheim	Curtis Sanioru Curtis Sanford	L, 3-6 L, 4-7
3	Viktor Stalberg	Jan. 10, 2012	at Chicago	Curtis Sanford	L, 2-5
ง ว	Corey Perry	Feb 12 2012	Δnaheim	Steve Mason	L, 2-5 I 3-5

Corey Perry

James Neal Tyler Seguin

Zach Parise

Brock Nelson

Michael Grabner

Stevé Sullivan

Feb. 12, 2012

Jan. 23, 2013

Dec. 29, 2013

Oct. 14, 2014

Jan. 5, 2016

Jan. 12, 2016

Jan. 7, 2017

Anaheim

at Phoenix

Pittsburgh

Minnesota

NY Rangers

at NY Islanders

Dallas

Steve Mason

Steve Mason

Curtis McElhinney Sergei Bobrovsky (2, EN)

Anton Forsberg (2, EN)

Anton Forsberg (2, EN)

Curtis McElhinney

L, 3-5 L, 1-5

L, 3-5

L, 2-4

L, 2-4

L, 2-5

L, 4-5

EXTRA ATTACKER GOALS

GOALS FOR - 63

DATE	OPPONENT	GOAL SCORER	TIME	PERIOD	RESULT
Oct. 22, 2000	Detroit	Steve Heinze	19:00	3rd	L, 1-2 OT
Jan. 6, 2001	at Vancouver	Chris Nielsen	19:17	3rd	L, 3-4
Feb. 12, 2001	NY Rangers	Steve Heinze	17:43	3rd	L, 3-4
Feb. 16, 2001	at Detroit	Steve Heinze	18:25	3rd	L, 2-4
Oct. 14, 2001	at Chicago	Grant Marshall	16:18	1st	т. 2-2
Nov. 13, 2001	St. Louis	David Vyborny	18:45	3rd	W, 3-2 OT
Jan. 14, 2002	at NY Rangers	Tyler Wright	18:51	3rd	T, 2-2
Dec. 14, 2002	at Detroit	Jody Shelley	1:40	3rd	L, 4-6
Dec. 4, 2003	Nashville	Rick Nash	19:39	3rd	L, 2-4
Jan. 8, 2004	at San Jose	Mark Hartigan	14:11	2nd	W, 3-2 OT
Feb. 21, 2004	at Los Angeles	Rick Nash	18:32	3rd	L, 3-4
Oct. 9, 2005	at Chicago	Jason Chimera	4:31	1st	W, 3-2
Oct. 28, 2005	Minnesota	Adam Foote	19:18	3rd	W, 2-1 S0
Nov. 26, 2005	at St. Louis	Luke Richardson	13:52	2nd	W, 4-3
Dec. 9, 2005	at Atlanta	Nikolai Zherdev	5:16	3rd	L, 2-5
Dec. 26, 2005	Chicago	Nikolai Zherdev	19:36	3rd	W, 4-3 OT
Mar. 4, 2006	at Los Angeles	Nikolai Zherdev	4:35	3rd	L, 2-3
Apr. 7, 2006	at Detroit	Rick Nash	19:27	3rd	L, 5-6 SO
Apr. 11, 2006	at Dallas	Sergei Fedorov	18:26	3rd	L, 2-3
Apr. 18, 2006	Dallas	Mark Hartigan	19:03	3rd	W, 5-4 OT
Oct. 21, 2006	at Pittsburgh	Nikolai Zherdev	15:25	3rd	L, 3-5
Nov. 25, 2006	Minnesota	Sergei Fedorov	14:46	3rd	W, 5-3
Dec. 26, 2006	Boston	Sergei Fedorov	19:37	3rd	W, 5-4 OT
Feb. 20, 2007	at St. Louis at Colorado	Rick Nash Rick Nash	19:46 19:31	3rd 3rd	L, 4-5 SO L, 2-3
Feb. 27, 2007 Mar. 7, 2007	Los Angeles	Geoff Platt	16:34	1st	L, 2-3 W, 3-2
Mar. 30, 2007	at Chicago	Jason Chimera	11:56	2nd	vv, 3-2 L, 1-3
Nov. 4, 2007	St. Louis	Manny Malhotra	15:41	1st	W, 3-0
Mar. 7, 2008	Edmonton	Dan Fritsche	19:59	3rd	L, 1-2 OT
Dec. 7, 2008	at Anaheim	Fredrik Modin	19:14	3rd	L, 3-5
Dec. 18, 2008	at Dallas	Rick Nash	1:34	1st	L, 5-6 OT
Oct. 8, 2009	at San Jose	Raffi Torres	3:35	3rd	L, 3-6
Nov. 1, 2009	at Washington	Raffi Torres	19:37	3rd	W, 5-4 OT
Mar. 9, 2010	at Anaheim	Derek Dorsett	8:55	1st	W, 5-2
Apr. 1, 2010	at Detroit	R.J. Umberger	18:47	3rd	L. 2-3
Nov. 28, 2010	at Detroit	R.J. Umberger	18:29	3rd	L, 2-4
Dec. 6, 2010	Dallas	Rick Nash	19:13	3rd	W, 3-2
Jan. 15, 2011	at Detroit	Rick Nash	18:56	3rd	L, 5-6
Jan. 19, 2011	at Florida	Antoine Vermette	19:07	3rd	W, 3-2
Feb. 8, 2011	at Pittsburgh	Samuel Pahlsson	8:08	2nd	W, 4-1
Feb. 16, 2011	Los Angeles	Kris Russell	18:37	3rd	L, 3-4
Mar. 12, 2011	at Carolina	Derek MacKenzie	18:59	3rd	W, 3-2
Apr. 9, 2011	Buffalo	Kristian Huselius	19:37	3rd	L, 4-5
Dec. 1, 2011	at Calgary	Rick Nash	19:02	3rd	W, 4-3 SO
Feb. 7, 2012	Minnesota	David Savard	8:59	1st	W, 3-1
Feb. 19, 2012	NY Rangers	Rick Nash	18:27	3rd	L, 2-3 OT
Jan. 26, 2013	Chicago	Artem Anisimov	17:41	3rd	L, 2-3
Dec. 9, 2013	at Pittsburgh	Matt Calvert Boone Jenner	19:04	3rd	L, 1-2
Mar. 18, 2014 Jan. 31, 2015	Carolina		19:10	3rd	L, 1-3
	at Tampa Bay	Ryan Johansen David Savard	16:34 18:07	3rd 3rd	L, 1-3 L, 3-4
Feb. 9, 2015 Apr. 11, 2015	Los Angeles at NY Islanders	Alexander Wennberg	11:11	3rd	L, 3-4 W, 5-4 S0
Apr. 11, 2015 Apr. 11, 2015	at NY Islanders	Scott Hartnell	18:25	3rd	W, 5-4 SO W, 5-4 SO
Nov. 6, 2015	at Anaheim	Scott Hartnell	19:00	3rd	L, 2-4
Dec. 10, 2015	at Winnipeg	Cam Atkinson	18:16	3rd	L, 4-6
Jan. 2, 2016	Washington	Brandon Saad	18:52	3rd	W, 5-4 (SO)
Jan. 5, 2016	Minnesota	Nick Foligno	19:44	3rd	L, 2-4
Mar. 22, 2016	Philadelphia	Boone Jenner	18:56	3rd	W, 3-2 (SO)
Mar. 22, 2016	Philadelphia	Cam Atkinson	19:52	3rd	W, 3-2 (SO)
Nov. 1, 2016	Dallas	Sam Gagner (PP)	19:44	3rd	W, 3-2 (OT)
Nov. 21, 2016	Colorado	Cam Atkinson	19:53	3rd	L, 2-3 (OT)
Nov. 29, 2016	Tampa Bay	Josh Anderson	16:00	2nd	W, 5-1
Mar. 4, 2017	at Ottawa	Sam Gagner (PP)	17:38	3rd	L, 2-3

EXTRA ATTACKER GOALS

		- 70

DATE	ODDONENT	COAL SCOPER	TIME	DEDIOD	DECILIT
DATE	OPPONENT	GOAL SCORER	TIME 18:51	PERIOD	RESULT
Dec. 27, 2000	at New Jersey	Jason Arnott		3rd	T, 2-2 OT
Feb. 6, 2001	St. Louis	Scott Young	19:51	3rd	T, 2-2 OT
Feb. 17, 2001	Pittsburgh	Robert Lang	19:10	3rd	L, 2-3 OT
Dec. 31, 2001	Anaheim	Oleg Tverdovsky	18:26	3rd	W, 3-1
Jan. 6, 2002	Nashville	Greg Johnson	19:15	3rd	W, 4-3
Jan. 12, 2002	Chicago	Eric Daze	18:48	3rd	W, 5-4
Feb. 28, 2002	Pittsburgh	Alexei Morozov	19:28	3rd	L, 3-4 OT
Mar. 28, 2002	at Vancouver	Henrik Sedin	8:14	1st	L, 3-4 OT
Nov. 17, 2002	at Dallas	Scott Young	18:56	3rd	L, 2-3 OT
Nov. 22, 2002	at Buffalo	Taylor Pyatt	2:35	2nd	L, 4-5
Feb. 21, 2003	at San Jose	Jonathan Cheechoo	16:30	1st	L, 0-6
Apr. 4, 2003	Detroit	Pavel Datsyuk	19:48	3rd	T, 5-5 OT
Nov. 22, 2003	NY Islanders	Oleg Kvasha	19:19	3rd	W, 2-1
Dec. 2, 2003	Anaheim	Vinny Prospal	19:28	3rd	W, 2-1
Jan. 8, 2004	at San Jose	Scott Thornton	19:03	3rd	W, 3-2 OT
Jan. 24, 2004	Chicago	Steve Sullivan	19:19	3rd	W, 4-3
Oct. 26, 2005	Nashville	Adam Hall	19:40	3rd	W, 3-2 OT
Dec. 8, 2005	NY Islanders	Mark Parrish	19:23	3rd	W, 4-3 SO
Jan. 14, 2006	at Florida	Nathan Horton	19:13	3rd	W, 5-4 OT
Mar. 9, 2006	Phoenix	Dave Scatchard	18:13	3rd	W, 5-4
Oct. 7, 2006	at Chicago	Patrick Sharp	15:41	3rd	W, 5-4
Nov. 20, 2006	Nashville	Martin Erat	18:28	2nd	L, 1-3
Dec. 22, 2006	Vancouver	Daniel Sedin	18:45	3rd	W, 3-2
Jan. 6, 2007	at San Jose	Ryane Clowe	5:24	3rd	L, 2-5
Feb. 24, 2007	at NY Rangers	Blair Betts	2:46	1st	W, 3-2
Oct. 17, 2007	Dallas	Brenden Morrow	18:49	3rd	L, 2-3 S0
Jan. 17, 2008	at Phoenix	Martin Hanzal	18:22	3rd	W, 4-3
Nov. 3, 2008	at NY Islanders	Chris Campoli	14:15	2nd	L, 3-4 OT
	Montreal	Sergei Kostitsyn	19:19	3rd	W, 4-3 SO
Nov. 7, 2008		,	7:41	3rd	L, 2-3
Dec. 4, 2008	at San Jose	Joe Thornton	7:41 15:12		
Feb. 24, 2009	at Calgary at Atlanta	Mike Cammalleri		2nd	L, 1-4
Nov. 5, 2009		Pavel Kubina	2:06	3rd	W, 4-3
Nov. 26, 2009	at Ottawa	Jason Spezza	18:34	1st	L, 1-2
Jan. 23, 2010	at Minnesota	Robbie Earl	18:52	3rd	L, 2-4
Feb. 4, 2010	Dallas	Brad Richards	19:13	3rd	W, 2-1
Oct. 28, 2010	Edmonton	Taylor Hall	9:57	3rd	W, 3-2 SO
Dec. 31, 2010	Ottawa	Daniel Alfredsson	18:49	3rd	W, 4-3
Mar. 9, 2011	St. Louis	Chris Stewart	6:23	3rd	L, 3-4
Mar. 12, 2011	at Carolina	Tuomo Ruutu	19:25	3rd	W, 3-2
Mar. 22, 2011	at Colorado	Daniel Winnik	19:56	3rd	L, 4-5 S0
Oct. 12, 2011	Colorado	Gabriel Landeskog	19:19	3rd	L, 2-3 S0
Oct. 22, 2011	at Ottawa	Jason Spezza	19:24	3rd	L, 3-4
Dec. 8, 2011	Nashville	Patric Hornqvist	18:24	3rd	L, 3-4 OT
Dec. 8, 2011	Nashville	Sergei Kostitsyn	19:47	3rd	L, 3-4 OT
Jan. 10, 2012	at Chicago	Viktor Stalberg	6:32	3rd	L, 2-5
Mar. 26, 2012	at Detroit	Nicklas Lidstrom	6:17	2nd	L, 2-7
Mar. 19, 2013	Nashville	Mike Fisher	18:46	3rd	W, 4-3
Dec. 21, 2013	Philadelphia	Wayne Simmons	18:19	3rd	W, 6-3
Jan. 18, 2014	at Buffalo	Tyler Myers	19:35	3rd	W, 4-3 S0
Jan. 21, 2014	Los Angeles	Robyn Regehr	16:30	3rd	W, 5-3
Apr. 9, 2014	at Dallas	Trevor Daley	8:39	3rd	W, 3-1
Dec. 6, 2014	at Tampa Bay	Ondrej Palat	18:47	3rd	W, 3-1
Dec. 9, 2014	Philadelphia	Brayden Schenn	19:04	3rd	W, 3-2 OT
Dec. 13, 2014	Pittsburgh	Kris Letang	19:49	3rd	W, 4-3 S0
Apr. 6, 2015	at NY Rangers	Derek Stepan	19:32	3rd	L, 3-4 OT
Oct. 27, 2015	at New Jersey	Kyle Palmieri (PP)	17:32	3rd	W, 3-1
Nov. 5, 2015	at Los Angeles	Jeff Carter	19:00	3rd	W, 3-2
Dec. 8, 2015	Los Angeles	Jeff Carter	18:33	3rd	L, 2-3 (OT)
Jan. 5, 2016	Minnesota	Zach Parise	17:22	1st	L, 2-4
Jan. 13, 2016	at Toronto	Brad Boyes	17:33	3rd	W, 3-1
Feb. 22, 2016	at Boston	Loui Eriksson	17:03	3rd	W, 6-4
Mar. 8, 2016	Detroit	Tomas Tatar	15:44	3rd	W, 5-3
Mar. 8, 2016	Detroit	Andreas Athanasiou	16:30	3rd	W, 5-3
Nov. 25, 2016	at Tampa Bay	Ondrej Palat	3:37	3rd	W, 5-3
Dec. 18, 2016	at Vancouver	Jannik Hansen	18:51	3rd	W, 4-3 (OT)
Dec. 29, 2016	at Winnipeg	Mathieu Perreault (PP)	18:27	3rd	W, 5-3
Jan. 8, 2017	Philadelphia	Brayden Schenn	19:43	3rd	W, 2-1 (OT)
Jan. 10, 2017	at Carolina	Brock McGinn	13:58	2nd	L, 3-5
Jan. 31, 2017	at NY Rangers	Kevin Klein	18:53	3rd	W, 6-4
Mar. 13, 2017	at Philadelphia	Travis Konecny	14:10	1st	W, 5-3
· · · · · · · · · · · · · · · · · · ·		· · · · · · · · · · · · · · · · · · ·	•	-	,

PENALTY SHOTS

PENALTY SHOTS	FOR - 34 (13 GOALS)						
DATE	OPPONENT	PLAYER	GOALTENDER	RESULT	TIME	PER.	SCORE
Oct. 15, 2000	at Chicago	David Vyborny	Robbie Tallas	Goal	7:16	2nd	L, 1-2
Nov. 9, 2000	San Jose	Robert Kron	Steve Shields	Unsuccessful	5:34	1st	W, 5-2
Mar. 19, 2001	Nashville	David Vyborny	Tomas Vokoun	Goal	18:01	3rd	L, 1-2
Mar. 14, 2002	Vancouver	Mike Sillinger	Dan Cloutier	Unsuccessful	11:38	3rd	L, 1-5
Mar. 25, 2003	at Los Angeles	Andrej Nedorost	Cristobal Huet	Unsuccessful	16:09	2nd	W, 2-1 OT
Feb. 2, 2004	at Phoenix	David Vyborny	Brian Boucher	Goal	1:23	2nd	T, 3-3
Dec. 17, 2005	at Nashville	David Vyborny	Tomas Vokoun	Goal	14:50	3rd	L, 7-3
Jan. 21, 2006	at Nashville	Trevor Letowski	Tomas Vokoun	Unsuccessful	0:28	3rd	L, 7-2
Feb. 6, 2006	at Vancouver	Rick Nash	Alex Auld	Unsuccessful	13:09	2nd	L, 4-7
Mar. 15, 2006	at Chicago	Dan Fritsche	Nikolai Khabibulin	Unsuccessful	6:06	2nd	L, 2-3
Dec. 31, 2006	Chicago	Rick Nash	Nikolai Khabibulin	Unsuccessful	19:54	2nd	W, 3-1
Oct. 19, 2007	at Buffalo	Rick Nash	Ryan Miller	Unsuccessful	12:08	2nd	W, 3-0
	at Edmonton		•	Unsuccessful	14:04		
Nov. 26, 2007		Rick Nash	Dwayne Roloson			1st	L, 1-3
Feb. 8, 2008	at San Jose	Rick Nash	Evgeni Nabokov	Unsuccessful	13:03	2nd	L, 2-1 0T
Jan. 2, 2009	at Colorado	Rick Nash	Peter Budaj	Goal	12:33	2nd	W, 6-1
Apr. 8, 2009	at Chicago	Rick Nash	Nikolai Khabibulin	Unsuccessful	8:59	1st	W, 4-3 SO
Oct. 25, 2009	at Los Angeles	Rick Nash	Jonathan Quick	Unsuccessful	13:15	1st	L, 2-6
Mar. 25, 2010	Chicago	Jakub Voracek	Cristobal Huet	Goal	11:02	2nd	W, 8-3
Nov. 26, 2010	Detroit	Jared Boll	Jimmy Howard	Unsuccessful	8:53	2nd	L, 1-2
Feb. 25, 2011	Phoenix	R.J. Umberger	Ilya Bryzgalov	Unsuccessful	3:19	1st	W, 5-3
Mar. 3, 2011	at Edmonton	R.J. Umberger	Devan Dubnyk	Unsuccessful	10:15	1st	L, 2-4
Mar. 4, 2011	at Calgary	Matt Calvert	Miikka Kiprusoff	Unsuccessful	12:02	2nd	L, 3-4
Mar. 4, 2011	at Calgary	Antoine Vermette	Miikka Kiprusoff	Unsuccessful	9:25	3rd	L, 3-4
Oct. 10, 2011	Vancouver	Maksim Mayorov	Cory Schneider	Unsuccessful	19:09	3rd	L, 2-3
Mar. 25, 2012	Edmonton	Rick Nash	Devan Dubnyk	Goal	7:42	2nd	L, 3-6
Jan. 11, 2014	at Winnipeg	Boone Jenner	Ondrej Pavelec	Goal	9:07	2nd	W, 6-3
Dec. 13, 2014	Pittsburgh	Boone Jenner	Thomas Greiss	Goal	12:05	3rd	W, 4-3 SO
Mar. 3, 2015	Washington	Scott Hartnell	Braden Holtby	Unsuccessful	8:47	2nd	L, 3-5
Mar. 31, 2015	New Jersey	Brandon Dubinsky	Cory Schneider	Goal	4:40	2nd	W, 3-2 OT
	Boston	Alexander Wennberg	Tuukka Rask	Goal	9:54	1st	L, 2-1 0T
Feb. 16, 2016							
Oct. 22, 2016	at Dallas	Cam Atkinson	Kari Lehtonen	Unsuccessful	9:39	3rd	W, 3-0
Feb. 26, 2017	at NY Rangers	Brandon Saad	Henrik Lundqvist	Unsuccessful	19:07	1st	W, 5-2
Mar. 19, 2017	at New Jersey	Lukas Sedlak	Cory Schneider	Goal	6:32	1st	W, 4-1
Mar. 19, 2017	at New Jersey	Brandon Dubinsky	Cory Schneider	Goal	6:28	2nd	W, 4-1
PENALTY SHOTS	AGAINST - 30 (24 SAVES)						
DATE	OPPONENT	PLAYER	GOALTENDER	RESULT	TIME	PER.	SCORE
Feb. 28, 2001	Phoenix	Jeremy Roenick	Marc Denis	Unsuccessful	17:06	2nd	W, 5-2
Dec. 12, 2001	at Colorado	Shjon Podein	Marc Denis	Unsuccessful	13:42	2nd	L, 1-5
Jan. 14, 2002	at NY Rangers	Manny Malhotra	Marc Denis	Unsuccessful	3:07	2nd	T, 2-2
Apr. 12, 2002	Atlanta	Tony Ĥrkac	Marc Denis	Goal	16:23	3rd	W, 5-4 OT
Jan. 23, 2003	at Colorado	Dean McAmmond	Marc Denis	Unsuccessful	7:52	1st	L, 0-5
Dec. 16, 2003	at St. Louis	Pavol Demitra	Marc Denis	Unsuccessful	18:12	2nd	L, 1-2 OT
Feb. 23, 2004	at San Jose	Jonathan Cheechoo	Pascal Leclaire	Goal	0:32	3rd	L, 2-4
Feb. 28, 2004	Colorado	Paul Kariya	Marc Denis	Unsuccessful	10:27	2nd	W, 5-4 OT
Dec. 23, 2005	Nashville	Steve Sullivan	Marc Denis	Unsuccessful	9:07	2nd	L, 4-5
Mar. 5, 2006	at Anaheim	Scott Niedermayer	Pascal Leclaire	Unsuccessful	12:14	3rd	W, 3-2 SO
Oct. 21, 2006			Fredrik Norrena	Goal	7:49	3rd	L, 3-5
	at Pittsburgh	Jordan Staal	Pascal Leclaire				
Dec. 10, 2006	Ottawa	Peter Schaefer		Unsuccessful	3:55	2nd	W, 6-2
Jan. 5, 2007	at Anaheim	Teemu Selanne	Fredrik Norrena	Unsuccessful	19:39	3rd	W, 4-3
Jan. 26, 2007	Buffalo	Daniel Paille	Fredrik Norrena	Unsuccessful	19:42	2nd	W, 3-2
Dec. 10, 2007	Anaheim	Samuel Pahlsson	Pascal Leclaire	Goal	18:44	2nd	L, 3-4 OT
Mar. 9, 2008	Tampa Bay	Vincent Lecavalier	Pascal Leclaire	Goal	17:37	2nd	W, 5-3
Mar. 30, 2007	at Chicago	Duncan Keith	Brian Boucher	Unsuccessful	9:39	3rd	L, 1-3
Dec. 6, 2008	at Los Angeles	Patrick O'Sullivan	Steve Mason	Unsuccessful	6:43	2nd	L, 0-3
Oct. 8, 2009	at San Jose	Dany Heatley	Mathieu Garon	Goal	7:08	3rd	L, 3-6
Apr. 9, 2010	Detroit	Darren Helm	Steve Mason	Unsuccessful	7:26	3rd	L, 0-1 S0
Dec. 26, 2010	at Chicago	Jack Skille	Mathieu Garon	Unsuccessful	16:44	2nd	L, 1-4
Jan. 29, 2013	at Minnesota	Pierre-Marc Bouchard	Steve Mason	Unsuccessful	15:49	3rd	L, 2-3
Nov. 22, 2013	at Vancouver	Jannik Hansen	Sergei Bobrovsky	Unsuccessful	16:33	3rd	L, 2-6
Mar. 20, 2014	at Montreal	Lars Eller	Sergei Bobrovsky	Unsuccessful	3:21	3rd	W, 3-2
Oct. 18, 2014	at Ottawa	Mike Hoffman	Curtis McElhinney	Unsuccessful	11:56	1st	L, 2-3
Nov. 8, 2014	Tampa Bay	Nikita Kucherov	Anton Forsberg	Unsuccessful	16:10	1st	L, 4-7
Jan. 19, 2015	at Minnesota	Zach Parise	Sergei Bobrovsky	Unsuccessful	9:02	2nd	W, 3-1
Oct. 10, 2015	at NY Rangers	Rick Nash	Sergei Bobrovsky	Unsuccessful	17:09	1st	L, 5-2
Nov. 19, 2015	at Ottawa	Mike Hoffman	Curtis McElhinney	Unsuccessful	14:09	1st	L, 3-2 L, 1-4
		Alex Ovechkin	Sergei Bobrovsky	Unsuccessful	10:40	3rd	L, 1-4 L, 3-6
Jan. 20, 2016	Washington	ALEX OVECHKIII	Serger bour ovsky	Unauccessiul	10:40	31 u	∟, 3-0

SHUTOUTS FOR - 82

DATE	OPPONENT	GOALTENDER	SAVES	SCORE	DATE	OPPONENT	GOALTENDER	SAVES	SCORE
Dec. 18, 2000	at Montreal	Ron Tugnutt	27	2-0	Feb. 26, 2009	at Edmonton	Steve Mason	19	1-0
Jan. 15, 2001	Minnesota	Ron Tugnutt	31	3-0	Mar. 10, 2009	Boston	Steve Mason	35	2-0
Mar. 14, 2001	Calgary	Ron Tugnutt	30	3-0	Mar. 26, 2009	Calgary	Steve Mason	33	5-0
Mar. 16, 2001	at Atlanta	Ron Tugnutt	34	3-0	Oct. 10, 2009	at Phoenix	Mathieu Garon	36	2-0
Nov. 27, 2001	Phoenix	Ron Tugnutt	26	3-0	Dec. 9, 2009	Florida	Steve Mason	32	3-0
Jan. 16, 2002	NY Rangers	Marc Denis	31	2-0	Dec. 28, 2009	Detroit	Steve Mason	34	1-0 OT
Mar. 2, 2002	at Los Angeles	Ron Tugnutt	30	2-0	Jan. 10, 2010	Dallas	Mathieu Garon	26	2-0
Dec. 19, 2002	Calgary	Marc Denis	29	3-0	Feb. 6, 2010	Buffalo	Steve Mason	28	4-0
Jan. 4, 2003	Phoenix	Marc Denis	23	2-0	Feb. 10, 2010	San Jose	Steve Mason	40	3-0
Feb. 12, 2003	San Jose	Marc Denis	38	1-0	Apr. 9, 2010	Detroit	Steve Mason	45	0-1 SO
Mar. 15, 2003	Minnesota	Marc Denis	24	5-0	Nov. 2, 2010	Montreal	Mathieu Garon	29	3-0
Apr. 2, 2003	Minnesota	Marc Denis	27	3-0	Nov. 4, 2010	at Atlanta	Mathieu Garon	25	3-0
Oct. 11, 2003	NY Rangers	Marc Denis	25	5-0	Nov. 20, 2010	at San Jose	Mathieu Garon	35	3-0
Nov. 20, 2003	Detroit	Marc Denis	25	3-0	Nov. 22, 2010	Nashville	Steve Mason	27	2-0
Jan. 2, 2004	at Tampa Bay	Marc Denis	37	2-0	Feb. 4, 2011	at Detroit	Steve Mason	34	3-0
Mar. 2, 2004	at Carolina	Marc Denis	25	3-0	Feb. 22, 2011	Nashville	Steve Mason	20	4-0
Mar. 24, 2004	Minnesota	Marc Denis	20	2-0	Jan. 7, 2012	at Los Angeles	Curtis Sanford	31	1-0
Dec. 28, 2005	Anaheim	Marc Denis	40	1-0	Mar. 1, 2012	at Colorado	Steve Mason	33	2-0
Oct. 27, 2006	Los Angeles	Pascal Leclaire	38	2-0	Mar. 9, 2013	Detroit	Sergei Bobrovsky	30	3-0
Dec. 2, 2006	at Edmonton	Fredrik Norrena	21	4-0	Mar. 16, 2013	Phoenix	Sergei Bobrovsky	39	1-0 SO
Dec. 5, 2006	at Colorado	Fredrik Norrena	42	3-0	Mar. 26, 2013	at Vancouver	Sergei Bobrovsky	34	0-1 SO
Feb. 16, 2007	San Jose	Fredrik Norrena	29	3-0	Apr. 9, 2013	San Jose	Sergei Bobrovsky	30	4-0
Oct. 5, 2007	Anaheim	Pascal Leclaire	28	4-0	Nov. 25, 2013	at Toronto	Sergei Bobrovsky	18	6-0
Oct. 10, 2007	Phoenix	Pascal Leclaire	32	3-0	Dec. 3, 2013	Tampa Bay	Bobrovsky/McElhinney	26	1-0
Oct. 19, 2007	at Buffalo	Pascal Leclaire	21	3-0	Dec. 6, 2013	Minnesota	Curtis McElhinney	20	4-0
Oct. 25, 2007	St. Louis	Pascal Leclaire	36	3-0	Jan. 2, 2014	at Phoenix	Curtis McElhinney	34	2-0
Nov. 4, 2007	St. Louis	Pascal Leclaire	21	3-0	Jan. 10, 2014	Carolina	Sergei Bobrovsky	36	3-0
Nov. 23, 2007	at Minnesota	Pascal Leclaire	32	4-0	Mar. 8, 2014	at Nashville	Sergei Bobrovsky	28	1-0
Dec. 26, 2007	Atlanta	Pascal Leclaire	21	2-0	Apr. 3, 2014	at Philadelphia	Sergei Bobrovsky	37	2-0
Jan. 24, 2008	at Chicago	Pascal Leclaire	30	1-0	Apr. 6, 2014	NY Islanders	Sergei Bobrovsky	31	4-0
Feb. 23, 2008	at Montreal	Pascal Leclaire	31	3-0	Dec. 16, 2014	at Detroit	Sergei Bobrovsky	30	1-0 SO
Mar. 18, 2008	Calgary	Fredrik Norrena	18	3-0	Apr. 8, 2015	Toronto	Sergei Bobrovsky	35	5-0
Mar. 26, 2008	Chicago	Fredrik Norrena	17	4-0	Nov. 20, 2015	Nashville	Sergei Bobrovsky	39	4-0
Nov. 22, 2008	at Atlanta	Steve Mason	15	2-0	Oct. 22, 2016	at Dallas	Sergei Bobrovsky	32	3-0
Nov. 29, 2008	Washington	Steve Mason	26	3-0	Oct. 28, 2016	at Anaheim	Sergei Bobrovsky	35	4-0
Dec. 27, 2008	Philadelphia	Steve Mason	20	3-0	Nov. 4, 2016	Montreal	Sergei Bobrovsky	30	10-0
Dec. 29, 2008	at Los Angeles	Steve Mason	24	2-0	Feb. 25, 2017	NY Islanders	Joonas Korpisalo	24	7-0
Dec. 31, 2008	at Anaheim	Steve Mason	27	2-0	Mar. 2, 2017	Minnesota	Sergei Bobrovsky	38	1-0
Jan. 9, 2009	at Washington	Steve Mason	45	3-0	Mar. 5, 2017	at New Jersey	Sergei Bobrovsky	20	3-0
Jan. 30, 2009	Ottawa	Steve Mason	17	1-0	Mar. 7, 2017	New Jersey	Sergei Bobrovsky	33	2-0
Feb. 10, 2009	Colorado	Daniel LaCosta	31	3-0	Mar. 25, 2017	Philadelphia	Sergei Bobrovsky	36	1-0



RON TUGNUTT



SERGEI BOBROVSKY

SHUTOUTS AGAINST - 111

DATE	OPPONENT	GOALTENDER	SAVES	SCORE	DATE	OPPONENT	GOALTENDER	SAVES	SCORE
Nov. 1, 2000	at Dallas	Ed Belfour	14	0-4	Mar. 9, 2007	Dallas	Marty Turco	30	0-3
Nov. 17, 2000	Florida	Trevor Kidd	30	0-3	Mar. 16, 2007	at San Jose	Vesa Toskala	35	0-3
Nov. 24, 2000	at Dallas	Ed Belfour	23	0-3	Apr. 3, 2007	at Detroit	Dominik Hasek	35	0-3
Dec. 3, 2000	at Chicago	Jocelyn Thibault	29	0-5	Nov. 29, 2007	at Vancouver	Roberto Luongo	26	0-2
Dec. 26, 2000	at St. Louis	Brent Johnson	24	0-5	Dec. 15, 2007	at Boston	Alexander Auld	32	0-2
Mar. 27, 2001	at Calgary	Fred Brathwaite	19	0-3	Mar. 4, 2008	at Calgary	Miikka Kiprusoff	39	0-1
Mar. 29, 2001	at Los Angeles	Felix Potvin	27	0-3	Mar. 25, 2008	at Nashville	Dan Ellis	36	0-3
Oct. 20, 2001	Colorado	Patrick Roy	24	0-5	Mar. 28, 2008	Nashville	Dan Ellis	43	0-2
Oct. 27, 2001	at San Jose	Evgeni Nabokov	16	0-2	Apr. 5, 2008	at St. Louis	Manny Legace	25	0-3
Nov. 9, 2001	Edmonton	Tommy Salo	23	0-3	Dec. 6, 2008	at Los Angeles	Jason LaBarbera	23	0-3
Nov. 21, 2001	Detroit	Manny Legace	38	0-1 OT	Dec. 20, 2008	at Phoenix	Ilya Bryzgalov	33	0-2
Dec. 5, 2001	at Florida	Roberto Luongo	23	0-2	Dec. 23, 2008	Los Angeles	Jonathan Quick	24	0-3
Dec. 6, 2001	at Tampa Bay	Nikolai Khabibulin	27	0-1	Jan. 6, 2009	at Detroit	Ty Conklin	23	0-3
Dec. 8, 2001	Colorado	Patrick Roy	26	0-2	Mar. 15, 2009	Detroit	Chris Osgood	23	0-4
Feb. 4, 2002	Boston	John Grahame	30	0-8	Apr. 5, 2009	Chicago	Nikolai Khabibulin	20	0-1 OT
Feb. 9, 2002	Nashville	Tomas Vokoun	25	0-1 OT	Jan. 14, 2010	at Chicago	Cristobal Huet	24	0-3
Mar. 10, 2002	at Minnesota	Dwayne Roloson	14	0-5	Mar. 8, 2010	at Los Angeles	Jonathan Quick	11	0-6
Apr. 14, 2002	at Chicago	Jocelyn Thibault	28	0-2	Mar. 20, 2010	at Nashville	Pekka Rinne	33	0-1 OT
Dec. 23, 2002	Detroit	Curtis Joseph	33	0-1	Apr. 9, 2010	Detroit	Jimmy Howard	22	0-1 SO
Jan. 23, 2003	at Colorado	Patrick Roy	18	0-5	Dec. 3, 2010	at Buffalo	Ryan Miller	19	0-5
Feb. 19, 2003	at Anaheim	J-S Giguere	26	0-2	Jan. 7, 2011	at Anaheim	Jonas Hiller	27	0-6
Feb. 21, 2003	at San Jose	Evgeni Nabokov	29	0-6	Mar. 17, 2011	Detroit	Joey MacDonald	37	0-2
Feb. 25, 2003	at Nashville	Tomas Vokoun	19	0-5	Mar. 20, 2011	New Jersey	Martin Brodeur	13	0-3
Mar. 11, 2003	Dallas	Ron Tugnutt	25	0-2	Mar. 24, 2011	at Phoenix	Ilya Bryzgalov	28	0-3
Mar. 24, 2003	at Anaheim	J-S Giguere	29	0-5	Apr. 5, 2011	at Dallas	Kari Lehtonen	23	0-3
Mar. 28, 2003	at Edmonton	Jussi Markkanen	26	0-4	Jan. 19, 2012	Nashville	Pekka Rinne	38	0-3
Apr. 1, 2003	at Philadelphia	Roman Cechmanek		0-4		at San Jose	Antti Niemi	30	0-6
Oct. 23, 2003	Tampa Bay	John Grahame	20	0-1	Feb. 24, 2012	Colorado	Semyon Varlamov	28	0-5
Nov. 1, 2003	at Calgary	Jamie McLennan	15	0-3	•	at Edmonton	Devan Dubnyk	22	0-3
Nov. 14, 2003	Boston	Felix Potvin	24	0-4	Apr. 3, 2012	at Phoenix	Mike Smith	54	0-2
Dec. 31, 2003	San Jose	Evgeni Nabokov	26	0-1	Jan. 24, 2013	at Colorado	Semyon Varlamov	33	0-4
Jan. 3, 2004	at Florida	Roberto Luongo	42	0-1	Feb. 24, 2013	at Chicago	Corey Crawford	28	0-1
Jan. 6, 2004	at Colorado	David Aebischer	35	0-6	Mar. 16, 2013	Phoenix	Mike Smith	23	1-0 SO
Jan. 22, 2004	at Chicago	Craig Anderson	30	0-7	Mar. 26, 2013	at Vancouver	Cory Schneider	17	0-1 SO
Feb. 4, 2004	at Dallas	Marty Turco	18	0-1	Apr. 7, 2013	Minnesota	Niklas Backstrom	24	0-3
Mar. 6, 2004	Vancouver	Johan Hedberg	32	0-4	Nov. 2, 2013	Pittsburgh	Jeff Zatkoff	19	0-3
	at Calgary	Miikka Kiprusoff	23	0-2	Nov. 19, 2013	at Edmonton	Devan Dubynk	14	0-7
Mar. 29, 2004	at Buffalo	Martin Biron	23	0-6	Nov. 27, 2013	Nashville	Marek Mazanec	19	0-4
Oct. 22, 2005	Detroit	Manny Legace	17	0-6		at NY Islanders	Evgeni Nabokov	41	0-2
Nov. 16, 2005	St. Louis	Curtis Sanford	36	0-2	Nov. 18, 2014		Jimmy Howard	28	0-5
Nov. 25, 2005	Colorado	David Aebischer	35	0-5	Nov. 28, 2014		Ryan Miller	31	0-5
Jan. 18, 2006		Chris Osgood	26	0-4	Dec. 16, 2014		Jimmy Howard	29	1-0 SO
Mar. 2, 2006	Detroit	David Aebischer	24	0-4	,	at Winnipeg	Michael Hutchinson		0-4
	at Colorado					, ,			
Oct. 14, 2006	at Minnesota	•	24	0-5		New Jersey	Cory Schneider	33 44	0-2 0-4
Oct. 23, 2006	San Jose	Vesa Toskala	23	0-3	Mar. 7, 2015	Colorado	,		
Oct. 28, 2006	at New Jersey	Martin Brodeur	22	0-1	Oct. 22, 2015	NY Islanders	Jaroslav Halak	37	0-4
Nov. 12, 2006		Brian Boucher	28	0-1		at Ottawa	Craig Anderson	25	0-3
Nov. 17, 2006		Peter Budaj	25	0-3	Feb. 19, 2016		Robin Lehner	38	0-4
Nov. 28, 2006		Roberto Luongo	24	0-1	Mar. 5, 2016	at Philadelphia	Steve Mason	19	0-6
Dec. 20, 2006		Dominik Hasek	27	0-5	Mar. 13, 2016	Tampa Bay	Ben Bishop	37	0-4
•	at NY Islanders	Rick DiPietro	26	0-4	•	Calgary	Chad Johnson	34	0-2
Jan. 3, 2007	at Los Angeles	Mathieu Garon	26	0-3	Jan. 5, 2017	at Washington	Braden Holtby	29	0-5
	at Nashville	Tomas Vokoun	22	0-2	Jan. 19, 2017	Ottawa	Mike Condon	42	0-2
Jan. 18, 2007		Chris Mason	33	0-4	Feb. 9, 2017	Vancouver	Ryan Miller	33	0-3
Feb. 6, 2007	Phoenix	Curtis Joseph	28	0-3	Feb. 28, 2017	at Montreal	Carey Price	26	0-1 OT
Feb. 22, 2007	Edmonton	Dwayne Roloson	28	0-4					

OVERTIME RECORD BY SEASON

			HOME		
YEAR	GP	W	L	Т	PTS
2000-01	9	2	3	4	11
2001-02	11	2	4	5	13
2002-03	9	2	2	5	11
2003-04	10	4	2	4	14
	GP	W	L	SOL	PTS
2005-06	8	8	0	0	16
2006-07	8	4	1	3	12
2007-08	9	2	3	4	11
2008-09	10	7	1	2	17
2009-10	12	3	3	6	15
2010-11	11	6	1	4	17
2011-12	4	1	1	2	5
2012-13	10	5	2	3	15
2013-14	5	1	2	2	6
2014-15	9	7	1	1	16
2015-16	13	7	4	2	20
2016-17	7	6	1	0	13
TOTALS	145	67	31	47	212

		ROAD		
GP	W	L	Т	PTS
9	1	3	5	10
4	0	1	3	4
6	2	1	3	8
8	2	2	4	10
GP	2 W	L	SOL	PTS
10	6	1	3	16
8	5	1	2	13
8	3	1	4 5	11
11	4	2		15
8	2	2	4	10
12	4	4	4	16
9	5	1	3	14
7	5	1	1	12
10	7	3	0	17
10	7	2	1	17
3	1	0	2	4
12	5	5	2	17
135	59	30	46	194

	0	VERAL	L	
GP	W	L	T	PTS
18	3	6	9	21
15	2	5	8	17
15	4	3	8	19
18	6	4	8	24
GP	W	L	SOL	PTS
18	14	1	3	32
16	9	2	5	25
17	5	4	8	22
21	11	3	7	32
20	5	5	10	25
23	10	5	8	33
13	6	2	5	19
17	10	3	4	27
15	8	5	2	23
19	14	3	2	33
16	8	4	4	24
19	11	6	2	30
280	126	61	93	406

OVERTIME RECORD BY TEAM

	HOME						
TEAM	GP	W	L	Т	SOL	PTS	
ANA	5	4	1	0	0	9	
ARI	4	2	0	1	1	6	
BOS	5	2	1	0	2	7	
BUF	1	0	0	1	0	1	
CGY	5	1	2	0	2	6	
CAR	1	0	1	0	0	1	
CHI	11	5	1	1	4	16	
COL	6	2	2	1	1	8	
DAL	8	4	1	0	3	12	
DET	12	4	4	1	3	16	
EDM	9	5	1	3	0	14	
FLA	3	2	0	0	1	5	
LAK	7	4	1	0	2	11	
MIN	4	3	0	1	0	7	
MTL	2	1	0	0	1	3	
NSH	8	3	3	0	2	11	
NJD	2	2	0	0	0	4	
NYI	6	2	2	1	1	8	
NYR	0	0	0	0	0	0	
OTT	2	1	0	1	0	3	
PHI	7	5	0	2	0	12	
PIT	7	4	2	0	1	11	
STL	9	2	3	2	2	11	
SJS	5	2	1	0	2	7	
TBL	1	0	0	1	0	1	
TOR	1	1	0	0	0	2	
VAN	8	3	2	2	1	11	
WSH	5	2	3	0	0	7	
WPG	1	1	0	0	0	2	

145 67 31 18 29 212

ROAD							
GP	W	L	Т	S0L	PTS		
7	4	1	1	1	11		
5	1	0	3	1	6		
3	0	1	0	2	3		
1	1	0	0	0	2		
8	6	1	0	1	14		
4	2	2	0	0	14 6		
6	2	1	1	2	8		
3	2 1	0	0	2	4		
4	2	1	0	1	6		
10	5	1	0	4	15		
4	2	1	0	1	6		
5	4	0	0	1	9		
4	1		1	0	5		
7	4	2 2	0	1	11		
4	2	1	1	0	6		
9	3	1	1	4	12		
3	1	0	1	1	4		
6	4	1	0	1	10		
5	1	2	1	1	6		
3	2	0	1	0	5		
1	0	0	1	0	1		
1	0	1	0	0	1		
9	1	4	1	3	10		
4	2	2	0	0	6		
2	0	1	0	1	2		
2	1	0	1	0	3		
9	5	2	0	2	14		
6	2	2	1	1	8		
0	0	0	0	0	0		
135	59	30	15	31	194		

		OVE	RALL		
CD	W		T	SOL	PTS
GP 12		L	1	30L	
12	8	2	-	-	20
9	3	0	4	2	12
8	2	2	0	4	10
2	1	0	1	0	3
13	7	3	0	3	20
5	2	3	0	0	7
17	7	2	2	6	24
9	3	2	1	3	12
12	6	2	0	4	18
22	9	5	1	7	31
13	7	2	3	1	20
8	6	0	0	2	14
11	5	3	1	2	16
11	7	2	1	1	18
6	3	1	1	1	9
17	6	4	1	6	23
5	3	0	1	1	8
12	6	3	1	2	18
5	1	2	1	1	6
5	3	0	2	0	8
8	5	0	3	0	13
8	4	3	0	1	12
18	3	7	3	5	21
9	4	3	0	2	13
3	0	1	1	1	3
3	2	0	1	0	5
17	8	4	2	3	25
11	4	5	1	1	15
1	1	0	0	0	2
280	126	61	33	60	406

TOTALS

OVERTIME WINS - 66

			4.00107(0)			
DATE	OPPONENT	GAME-WINNING GOAL	ASSIST(S)	GOALTENDER	TIME	RESULT
Dec. 8, 2000	Boston	Geoff Sanderson	Frantisek Kucera, Lyle Odelein	Peter Skudra	4:51	3-2
Mar. 9, 2001	at Florida	Robert Kron (SH)	Jamie Pushor	Trevor Kidd	0:43	7-6
Apr. 8, 2001	Chicago	Tyler Wright	Deron Quint	Steve Passmore	2:41	4-3
Nov. 13, 2001	St. Louis	Ray Whitney (PP)	Robert Kron, Marc Denis	Brent Johnson	4:55 0:29	3-2 5-4
Apr. 12, 2002	Atlanta	Jaroslav Spacek (PP)	Mike Sillinger, Ray Whitney	Milan Hnilicka	0:29	2-1
Feb. 13, 2003	at Montreal	Jaroslav Spacek (PP)	Andrew Cassels, Ray Whitney	Jose Theodore	0:28 2:02	2-1 5-4
Mar. 6, 2003	Vancouver	Rick Nash	Jaroslav Spacek	Alexander Auld	4:16	5-4 4-3
Mar. 20, 2003	Toronto	Tyler Wright Andrew Cassels	Ray Whitney	Trevor Kidd	4:10 4:12	4-3 2-1
Mar. 25, 2003	at Los Angeles	Rick Nash (PP)	Unassisted	empty net	4:12 4:57	3-2
Jan. 8, 2004	at San Jose		David Vyborny, Anders Eriksson	Evgeni Nabokov		
Jan. 16, 2004	Los Angeles	Rick Nash Anders Eriksson	Darryl Sydor	Roman Cechmanek	2:58 2:59	3-2 2-1
Jan. 31, 2004	Minnesota		Manny Malhotra, Jaroslav Spacek	Dwayne Roloson		3-2
Feb. 11, 2004	Los Angeles	David Vyborny	Unassisted	Roman Cechmanek	1:58	3-2 5-4
Feb. 28, 2004	Colorado at Nashville	Jaroslav Spacek (PP)	Andrew Cassels, David Vyborny	Philippe Sauve	3:24 2:03	3-4 3-2
Mar. 27, 2004		Tyler Wright	Trevor Letowski, Jaroslav Spacek	Tomas Vokoun		
Oct. 26, 2005	Nashville	Adam Foote (SH)	Radoslav Suchy, Todd Marchant	Tomas Vokoun	0:35 4:46	3-2 3-2
Dec. 11, 2005	New Jersey	Bryan Berard	Sergei Fedorov, Ron Hainsey	Martin Brodeur	4:46 2:35	3-2 4-3
Dec. 26, 2005	Chicago	Jaroslav Balastik	Radoslav Suchy, Jan Hrdina	Nikolai Khabibulin		4-3 5-4
Jan. 14, 2006	at Florida	David Vyborny (PP)	Jan Hrdina, Duvie Westcott	Roberto Luongo	4:48	
Mar. 11, 2006	Edmonton	Rostislav Klesla	Nikolai Zherdev, Sergei Fedorov	Dwayne Roloson	4:06	4-3 5-4
Apr. 18, 2006	Dallas	Sergei Fedorov (PP)	David Vyborny, Mark Hartigan	Johan Hedberg	0:35	5-4 5-4
Dec. 26, 2006	Boston	David Vyborny	Ron Hainsey, Alexander Svitov	Tim Thomas	3:06	
Jan. 16, 2007	at Chicago	Jason Chimera	Manny Malhotra	Nikolai Khabibulin	2:31	5-4
Mar. 7, 2007	Los Angeles	David Vyborny (PP)	Ron Hainsey, Rick Nash	Mathieu Garon	4:38	3-2
Apr. 5, 2007	Dallas	Rick Nash	Geoff Platt, Sergei Fedorov	Mike Smith	1:04	2-1
Dec. 1, 2007	at Calgary	Curtis Glencross	Kris Beech, Kris Russell	Miikka Kiprusoff	2:03	4-3
Feb. 29, 2008	at Vancouver	Jason Chimera	Nikolai Zherdev, Dick Tarnstrom	Roberto Luongo	1:07	3-2 5-4
Oct. 10, 2008	at Dallas	Rick Nash	Jason Chimera, Christian Backman	Marty Turco	4:39	5-4 2-1
Dec. 17, 2008	San Jose	R.J. Umberger	Kristian Huselius, Fedor Tyutin	Evgeni Nabokov	2:55	
Jan. 27, 2009	Detroit	Rick Nash	Mike Commodore, Fedor Tyutin	Chris Osgood	3:27	3-2
Feb. 7, 2009	San Jose	Christian Backman	R.J. Umberger, Jan Hejda	Evgeni Nabokov	1:33	3-2
Mar. 18, 2009	Chicago	Antoine Vermette	R.J. Umberger, Rostislav Klesla	Cristobal Huet	2:38	4-3
Nov. 1, 2009	at Washington	R.J. Umberger (PP)	Rick Nash, Jakub Voracek	Jose Theodore	1:45	5-4
Dec. 28, 2009	Detroit	Fredrik Modin	Fedor Tyutin, Samuel Pahlsson	Jimmy Howard	3:12	1-0
Jan. 30, 2010	at St. Louis	Kris Russell	Derick Brassard, Marc Methot	Chris Mason	1:32	3-2
Oct. 9, 2010	at San Jose	Ethan Moreau	Fedor Tyutin	Antero Nittymaki	1:56	3-2
Nov. 24, 2010	at NY Islanders	Jakub Voracek	Kris Russell	Rick DiPietro	2:31	4-3
Dec. 31, 2010	Ottawa	Jakub Voracek	Unassisted	Brian Elliott	2:06	4-3 3-2
Jan. 19, 2011	at Florida	R.J. Umberger (PP)	Grant Clitsome, Rick Nash	Tomas Vokoun	4:06	
Mar. 19, 2011	at Minnesota	Antoine Vermette	Unassisted	Niklas Backstrom	4:26	5-4
Nov. 19, 2011	at Nashville	James Wisniewski	Antoine Vermette	Pekka Rinne	2:43	4-3
Feb. 3, 2012	at Anaheim	Derick Brassard	Unassisted	Jonas Hiller	3:55	3-2
Mar. 3, 2013	Colorado	Artem Anisimov (PP)	Tim Erixon, Mark Letestu	Semyon Varlamov	2:26	2-1
Mar. 7, 2013	Vancouver	Matt Calvert	Fedor Tyutin, Jack Johnson	Cory Schneider	4:03	2-1
Mar. 31, 2013	Anaheim	Mark Letestu	Nikita Nikitin, Dalton Prout	Jonas Hiller	4:00	2-1
Apr. 15, 2013	at Colorado	Nick Foligno	Fedor Tyutin Nick Foligno, Marian Gaborik	Jean-Sebastien Giguere		4-3
Apr. 17, 2013	at Anaheim	Fedor Tyutin	3 ,	Viktor Fasth	2:19	3-2
Nov. 20, 2013	at Calgary	Nikita Nikitin Ryan Johansen (PP)	David Savard, Cam Atkinson	Reto Berra Anton Khubodin	2:25	2-1 3-2
Mar. 29, 2014	at Carolina		Artem Anisimov, James Wisniewski		2:40	
Apr. 8, 2014	Phoenix	Ryan Johansen	James Wisniewski	Thomas Greiss	3:33	4-3
Dec. 9, 2014	Philadelphia	Kevin Connauton	Ryan Johansen	Steve Mason Braden Holtby	1:58	3-2 3-2
Dec. 11, 2014	at Washington	Nick Foligno (PP)	Jack Johnson, Ryan Johansen	•	4:41	
Feb. 13, 2015	Philadelphia	Artem Anisimov	James Wisniewski, Nick Foligno	Ray Emery	2:17	4-3
Mar. 21, 2015	at Calgary	Rene Bourque	Kevin Connauton, Fedor Tyutin	Karri Ramo	4:01	3-2
Mar. 31, 2015	New Jersey	Jack Johnson	David Savard, Ryan Johansen	Cory Schneider	0:56	3-2
Nov. 27, 2015	Pittsburgh	Cam Atkinson	Brandon Dubinsky, Jack Johnson	Marc-Andre Fleury	2:42	2-1 5-4
Apr. 9, 2016	Chicago	Scott Hartnell (PP)	Cam Atkinson, Seth Jones	Corey Crawford	2:28	
Nov. 1, 2016	Dallas	Seth Jones	Brandon Saad, Alexander Wennberg	Antti Niemi	0:46	3-2
Nov. 9, 2016	Anaheim	Zach Werenski	Alexander Wennberg, Brandon Saad	John Gibson	1:21	3-2
Nov. 15, 2016	Washington	Cam Atkinson	Brandon Dubinsky	Philipp Grubauer	0:37	2-1
Dec. 18, 2016	at Vancouver	Seth Jones	Cam Atkinson	Ryan Miller	0:46	4-3 2-1
Jan. 8, 2017	Philadelphia	Nick Foligno	Seth Jones	Steve Mason	2:33	
Jan. 22, 2017	at Ottawa	Cam Atkinson	Unassisted	Mike Condon	1:09	7-6
Feb. 7, 2017	at Detroit	Seth Jones	Brandon Dubinsky	Petr Mrazek	3:22	3-2
Feb. 17, 2017	Pittsburgh	Brandon Dubinsky	Cam Atkinson, Seth Jones	Matt Murray	1:04	2-1
Mar. 18, 2017	at NY Islanders	Cam Atkinson	Brandon Dubinsky, Zach Werenski	Thomas Greiss	1:19	3-2

OVERTIME LOSSES - 61

DATE	OPPONENT	GAME-WINNING GOAL	ASSIST(S)	GOALTENDER	TIME	RESULT
Oct. 22, 2000	Detroit	Kirk Maltby	Sergei Fedorov, Jiri Fischer	Ron Tugnutt	2:01	1-2
Dec. 13, 2000	at Anaheim	Niclas Havelid	Marty McInnis, Anthony Hrkac	Marc Denis	2:13	4-5
Jan. 17, 2001	at Minnesota	Sean O'Donnell	Scott Pellerin, Brad Bombardir	Ron Tugnutt	3:53	2-3
Jan. 31, 2001	Detroit	Steve Yzerman	Igor Larionov	Ron Tugnutt	1:00	2-3
Feb. 17, 2001	Pittsburgh	Alexei Kovalev	Martin Straka	Ron Tugnutt	1:19	2-3
Feb. 20, 2001	at San Jose	Marco Sturm	Bryan Marchment, Jeff Friesen	Ron Tugnutt	4:18	2-3
Nov. 21, 2001	Detroit	Luc Robitaille (PP)	Nicklas Lidstrom, Igor Larionov	Ron Tugnutt	4:17	0-1
Feb. 9, 2002	Nashville	Denis Arkhipov	Vladimir Orszagh, Andy Delmore	Marc Denis	2:45	0-1
Feb. 28, 2002	Pittsburgh	Michal Rozsival	Jan Hrdina, Kris Beech	Ron Tugnutt	1:42	3-4
Mar. 21, 2002	Detroit	Sergei Fedorov	Brendan Shanahan, Nicklas Lidstrom	Marc Denis	0:25	2-3
Mar. 28, 2002	at Vancouver	Andrew Cassels	Todd Bertuzzi, Mattias Ohlund	Marc Denis	4:20	3-4
Nov. 5, 2002	Washington	Peter Bondra	Michael Nylander, Kip Miller	Marc Denis	4:56	3-4
Nov. 17, 2002	at Dallas	Pierre Turgeon	Scott Young, Sergei Zubov	Marc Denis	3:19	2-3
Mar. 8, 2003	Calgary	Jarome Iginla	Craig Conroy	Marc Denis	4:52	2-3
Oct. 30, 2003	at Edmonton	Brad Isbister	Mike York, Marc-Andre Bergeron Pavol Demitra, Keith Tkachuk	Marc Denis	2:29 4:51	3-4 2-3
Dec. 12, 2003 Dec. 16, 2003	St. Louis at St. Louis	Doug Weight Keith Tkachuk	Chris Pronger, Pavol Demitra	Fred Brathwaite Marc Denis	4:31 4:17	2-3 1-2
Feb. 14, 2004	San Jose	Marco Sturm	Patrick Marleau, Brad Stuart	Marc Denis	4:17	1-2
Mar. 13, 2006	at St. Louis	Christian Backman	Keith Tkachuk, Jay McClement	Pascal Leclaire	3:49	2-3
Oct. 6, 2006	Vancouver	Daniel Sedin	Henrik Sedin	Pascal Leclaire	0:31	2-3
Dec. 29, 2006	at Minnesota	Wes Walz	Martin Skoula, Pavol Demitra	Ty Conklin	1:29	3-4
Dec. 10, 2007	Anaheim	Chris Pronger (PP)	Ryan Getzlaf, Mathieu Schneider	Pascal Leclaire	3:14	3-4
Feb. 5, 2008	Washington	Alex Ovechkin	Tom Poti, Shaone Morrisonn	Fredrik Norrena	2:28	3-4
Feb. 8, 2008	at San Jose	Joe Thornton (PP)	Sandis Ozolinsh, Patrick Marleau	Fredrik Norrena	1:49	1-2
Mar. 7, 2008	Edmonton	Andrew Cogliano	Robert Nilsson	Pascal Leclaire	1:53	1-2
Nov. 3, 2008	at NY Islanders	Chris Campoli	Mike Comrie	Fredrik Norrena	3:13	3-4
Mar. 24, 2009	at Tampa Bay	Martin St. Louis	Steven Stamkos, Richard Petiot	Steve Mason	3:04	1-2
Apr. 5, 2009	Chicago	Kris Versteeg	Andrew Ladd	Steve Mason	3:10	0-1
Dec. 31, 2009	Nashville	David Legwand	Joel Ward	Mathieu Garon	0:28	1-2
Mar. 2, 2010	Vancouver	Christian Ehrhoff	Ryan Kesler, Alexandre Burrows	Steve Mason	1:33	3-4
Mar. 20, 2010	at Nashville	Cody Franson	Martin Erat, Colin Wilson	Steve Mason	1:54	0-1
Mar. 27, 2010	NY Islanders	Josh Bailey	John Tavares, Mark Streit	Mathieu Garon	2:58	3-4 1-2
Apr. 5, 2010	at St. Louis	Erik Johnson (PP)	Andy McDonald, David Perron	Mathieu Garon Mathieu Garon	3:59 3:49	1-2 2-3
Dec. 13, 2010 Dec. 15, 2010	at Calgary at Vancouver	Jarome Iginla Ryan Kesler (PP)	Alex Tanguay, Cory Sarich Daniel Sedin, Henrik Sedin	Mathieu Garon	3:47	2-3 2-3
Jan. 15, 2011	at Detroit	Johan Franzen	Henrik Zetterberg, Niklas Kronwall	Steve Mason	0:45	2-3 5-6
Mar. 9, 2011	St. Louis	Chris Stewart	Carlo Colaiacovo, Kevin Shattenkirk	Mathieu Garon	0:54	3-4
Mar. 31, 2011	at Washington	Jason Chimera	Brooks Laich, John Carlson	Steve Mason	2:30	3-4
Dec. 8, 2011	Nashville	Colin Wilson	Martin Erat	Curtis Sanford	1:45	3-4
Feb. 19, 2012	at NY Rangers	Derek Stepan	Michael Del Zotto, Marian Gaborik	Steve Mason	0:22	2-3
Feb. 7, 2013	Calgary	Alex Tanguay	Jarome Iginla, T.J. Brodie	Sergei Bobrovsky	1:07	3-4
Feb. 26, 2013	Dallas	Loui Eriksson	Derek Roy, Brenden Dillon	Sergei Bobrovsky	3:03	4-5
Mar. 1, 2013	at Chicago	Brent Seabrook	Jonathan Toews, Viktor Stalberg	Steve Mason	3:23	3-4
Nov. 12, 2013	at Washington	Alex Ovechkin	Marcus Johansson, John Carlson	Sergei Bobrovsky	1:34	3-4
Nov. 14, 2013	at Boston	Milan Lucic	Unassisted	Sergei Bobrovsky	4:11	2-3
Dec. 14, 2013	St. Louis	David Backes	Unassisted	Mike McKenna	0:22	3-4
Feb. 6, 2014	at Los Angeles	Robyn Regehr	Mike Richards, Jeff Carter	Sergei Bobrovsky	2:33	1-2
Apr. 1, 2014	Colorado	Gabriel Landeskog (PP)	Tyson Barrie, Nathan MacKinnon	Sergei Bobrovsky	4:27	2-3
Nov. 7, 2014	at Carolina	Elias Lindholm (PP)	Eric Staal, Victor Rask	Curtis McElhinney	4:22	2-3
Dec. 18, 2014	Washington	Eric Fehr	Mike Green	Sergei Bobrovsky	0:42	4-5 2 /
Apr. 6, 2015 Dec. 8, 2015	at NY Rangers	Derek Stepan Alec Martinez	Keith Yandle	Sergei Bobrovsky Curtis McElhinney	4:10 4:33	3-4 2-3
Dec. 12, 2015	Los Angeles NY Islanders	Kyle Okposo	Nick Shore, Dustin Brown Josh Bailey	Curtis McElhinney	4:33 2:16	2-3 2-3
Jan. 9, 2016	Carolina	Jordan Staal	Jaccob Slavin	Joonas Korpisalo	2:16	2-3 3-4
Feb. 16, 2016	at Boston	Loui Eriksson	Torey Krug, David Krejci	Joonas Korpisalo	0:33	1-2
Oct. 25, 2016	at Los Angeles	Alec Martinez	Tanner Pearson, Tyler Toffoli	Sergei Bobrovsky	1:14	2-3
Nov. 5, 2016	at St. Louis	Vladimir Tarasenko	Alexander Steen, Kevin Shattenkirk	Curtis McElhinney	4:17	1-2
Nov. 21, 2016	Colorado	Matt Duchene	Erik Johnson	Curtis McElhinney	1:49	2-3
Feb. 3, 2017	at Pittsburgh	Phil Kessel (PP)	Kris Letang, Justin Schultz	Sergei Bobrovsky	3:15	3-4
Feb. 28, 2017	at Montreal	Alex Galchenyuk (PP)	Shea Weber, Max Pacioretty	Sergei Bobrovsky	3:53	0-1
Mar. 30, 2017	at Carolina	Noah Hanifin	Jeff Skinner, Teuvo Teravainen	Joonas Korpisalo	2:16	1-2
,			•			

SHOOTOUT RECORD BY SEASON

		H0	ME			R	OAD			OVE	RALL	
SEASON	GP	W	L	PTS	GP	W	L	PTS	GP	W	L	PTS
2005-06	3	3	0	6	8	5	3	13	11	8	3	19
2006-07	4	1	3	5	6	4	2	10	10	5	5	15
2007-08	6	2	4	8	5	1	4	6	11	3	8	14
2008-09	5	3	2	8	8	3	5	11	13	6	7	19
2009-10	8	2	6	10	4	0	4	4	12	2	10	14
2010-11	9	5	4	14	4	0	4	4	13	5	8	18
2011-12	3	1	2	4	6	3	3	9	9	4	5	13
2012-13	5	2	3	7	4	3	1	7	9	5	4	14
2013-14	2	0	2	2	5	5	0	10	7	5	2	12
2014-15	5	4	1	9	6	5	1	11	11	9	2	20
2015-16	7	5	2	12	3	1	2	4	10	6	4	16
2016-17	1	1	0	2	3	1	2	4	4	2	2	6
TOTALS	58	29	29	87	62	31	31	93	120	60	60	180

^{*}Shootout began in 2005-06

SHOOTOUT RECORD BY TEAM

		НО	ME			RO	AD			OVE	RALL	
Team	GP	W	L	PTS	GP	W	L	PTS	GP	W	L	PTS
Anaheim	2	2	0	4	3	2	1	5	5	4	1	9
Arizona	2	1	1	3	2	1	1	3	4	2	2	6
Boston	2	0	2	2	2	0	2	2	4	0	4	4
Buffalo	0	0	0	0	1	1	0	2	1	1	0	2
Calgary	3	1	2	4	4	3	1	7	7	4	3	11
Carolina	0	0	0	0	1	1	0	2	1	1	0	2
Chicago	5	1	4	6	3	1	2	4	8	2	6	10
Colorado	1	0	1	1	2	0	2	2	3	0	3	3
Dallas	4	1	3	5	2	1	1	3	6	2	4	8
Detroit	5	2	3	7	8	4	4	12	13	6	7	19
Edmonton	4	4	0	8	3	2	1	5	7	6	1	13
Florida	3	2	1	5	2	1	1	3	5	3	2	8
Los Angeles	3	1	2	4	0	0	0	0	3	1	2	4
Minnesota	2	2	0	4	4	3	1	7	6	5	1	11
Montreal	2	1	1	3	1	1	0	2	3	2	1	5
Nashville	4	2	2	6	5	1	4	6	9	3	6	12
New Jersey	0	0	0	0	2	1	1	3	2	1	1	3
NY Islanders	3	2	1	5	3	2	1	5	6	4	2	10
NY Rangers	0	0	0	0	2	1	1	3	2	1	1	3
Ottawa	0	0	0	0	1	1	0	2	1	1	0	2
Philadelphia	2	2	0	4	0	0	0	0	2	2	0	4
Pittsburgh	3	2	1	5	0	0	0	0	3	2	1	5
St. Louis	3	1	2	4	3	0	3	3	6	1	5	7
San Jose	2	0	2	2	0	0	0	0	2	0	2	2
Tampa Bay	0	0	0	0	1	0	1	1	1	0	1	1
Toronto	0	0	0	0	1	1	0	2	1	1	0	2
Vancouver	2	1	1	3	5	3	2	8	7	4	3	11
Washington	1	1	0	2	1	0	1	1	2	1	1	3
Winnipeg	0	0	0	0	0	0	0	0	0	0	0	0
TOTALS	58	29	29	87	62	31	31	93	120	60	60	180

SHOOTOUT WINS - 60

DATE	OPPONENT	SHOOTOUT DECIDING GOAL	GOALTENDER	ROUND	SHOOTOUT SCORE	GAME SCORE
Oct. 28, 2005	Minnesota	Trevor Letowski	Dwayne Roloson	8th	2-1	2-1
Nov. 30, 2005	at Minnesota	Jaroslav Balastik	Manny Fernandez	3rd	1-0	3-2
Dec. 8, 2005	NY Islanders	David Vyborny	Rick DiPietro	1st	1-0	4-3
Jan. 20, 2006	St. Louis	Rick Nash	Curtis Sanford	2nd	1-0	4-3
Feb. 1, 2006	at Calgary	Jaroslav Balastik	Miikka Kiprusoff	1st	2-0	2-1
Feb. 2, 2006	at Edmonton	Jason Chimera	Jussi Markkanen	8th	4-3	2-1
Mar. 5, 2006	at Anaheim	Rick Nash	Jean-Sebastien Giguere	3rd	1-0	3-2
Mar. 25, 2006	at Detroit	Jaroslav Balastik	Chris Osgood	1st	1-0	5-4
Nov. 3, 2006	Calgary	Manny Malholtra	Jamie McLennan	11th	4-3	5-4
Jan. 30, 2007	at Vancouver	Nikolai Zherdev	Roberto Luongo	3rd	2-1	3-2
	at Dallas	Jason Chimera	3	1st	1-0	3-2
Mar. 2, 2007	at Anaheim		Marty Turco		1-0	5-4
Mar. 14, 2007		David Vyborny	Jean-Sebastien Giguere	5th		
Mar. 22, 2007	at Detroit	Sergei Fedorov	Chris Osgood	6th	3-2	2-1
Nov. 24, 2007	Detroit	Rick Nash	Chris Osgood	2nd	3-1	3-2
Jan. 12, 2008	Nashville	Nikolai Zherdev	Chris Mason	1st	1-0	2-1
Feb. 21, 2008	at Ottawa	Rick Nash	Ray Emery	1st	2-0	3-2
Nov. 7, 2008	Montreal	Kristian Huselius	Jaroslav Halak	1st	2-0	4-3
Dec. 11, 2008	Nashville	Jakub Voracek	Dan Ellis	3rd	2-1	2-1
Jan. 18, 2009	at Vancouver	Jason Williams	Roberto Luongo	1st	2-0	6-5
Feb. 19, 2009	at Toronto	Rick Nash	Justin Pogge	2nd	2-1	4-3
Mar. 12, 2009	Pittsburgh	Kristian Huselius	Marc-Andre Fleury	3rd	1-0	4-3
Apr. 8, 2009	at Chicago	Fedor Tyutin	Nikolai Khabibulin	2nd	1-0	4-3
Nov. 13, 2009	Anaheim	Kristian Huselius	Jean-Sebastien Giguere	1st	2-0	3-2
Nov. 16, 2009	Edmonton	Jakub Voracek	Nikolai Khabibulin	4th	2-1	3-2
Oct. 28, 2010	Edmonton	Rick Nash	Devan Dubnyk	1st	2-0	3-2
Dec. 6, 2010	Dallas	Kyle Wilson	Kari Lehtonen	3rd	2-1	3-2
Dec. 27, 2010	Minnesota	Kyle Wilson	Jose Theodore	2nd	3-1	4-3
Jan. 14, 2011	Detroit	Antoine Vermette	Joey MacDonald	4th	1-0	3-2
Mar. 29, 2011	Florida	Maksim Mayorov	Scott Clemmensen	2nd	1-0	3-2
Dec. 1, 2011	at Calgary	Rick Nash	Miikka Kiprusoff	3rd	1-0	4-3
Dec. 6, 2011	at Montreal	Rick Nash	Carey Price	2nd	1-0	3-2
Dec. 13, 2011	Vancouver	Rick Nash	Roberto Luongo	2nd 2nd	3-1	2-1
•			•	4th	1-0	2-1 2-1
Mar. 18, 2012	at Calgary	Cam Atkinson	Miikka Kiprusoff	4th 6th	2-1	3-2
Jan. 19, 2013	at Nashville	Derek Brassard	Pekka Rinne		2-1 2-0	3-2 4-3
Mar. 5, 2013	Edmonton	Artem Anisimov	Devan Dubnyk	1st		
Mar. 10, 2013	at Detroit	Matt Calvert	Jimmy Howard	2nd	2-1	3-2
Mar. 16, 2013	Phoenix	Artem Anisimov	Mike Smith	1st	2-0	1-0
Apr. 13, 2013	at Minnesota	Mark Letestu	Niklas Backstrom	1st	2-0	3-2
Oct. 5, 2013	at NY Islanders	Cam Atkinson	Evgeni Nabokov	4th	2-1	3-2
Dec. 27, 2013	at New Jersey	Cam Atkinson	Martin Brodeur	3rd	1-0	2-1
Jan. 6, 2014	at NY Rangers	Mark Letestu	Henrik Lundqvist	1st	2-0	4-3
Jan. 18, 2014	at Buffalo	Ryan Johansen	Ryan Miller	3rd	1-0	4-3
Mar. 15, 2014	at Minnesota	Ryan Johansen	Darcy Kuemper	4th	3-2	2-1
Dec. 4, 2014	at Florida	Ryan Johansen	Roberto Luongo	4th	1-0	4-3
Dec. 13, 2014	Pittsburgh	Ryan Johansen	Thomas Greiss	2nd	2-1	4-3
Dec. 16, 2014	at Detroit	Boone Jenner	Jimmy Howard	3rd	2-1	1-0
Dec. 20, 2014	Chicago	Jack Johnson	Corey Crawford	9th	2-1	3-2
Mar. 10, 2015	at Carolina	Ryan Johansen	Cam Ward	3rd	1-0	4-3
Mar. 13, 2015	Edmonton	Alexander Wennberg	Ben Scrivens	5th	1-0	5-4
Mar. 18, 2015	at Edmonton	Alexander Wennberg	Ben Scrivens	3rd	2-1	4-3
Apr. 2, 2015	NY Islanders	Mark Letestu	Jaroslav Halak	1st	2-0	4-3
Apr. 11, 2015	at NY Islanders	Cam Atkinson	Jaroslav Halak	4th	2-1	5-4
Dec. 19, 2015	Philadelphia	Brandon Dubinsky	Steve Mason	6th	2-1	3-2
Jan. 2, 2016	Washington	Ryan Johansen	Braden Holtby	3rd	2-1	5-4
Feb. 4, 2016	at Vancouver	Alexander Wennberg	Ryan Miller	3rd	1-0	2-1
Feb. 11, 2016	Anaheim	Cam Atkinson	Frederik Andersen	1st	2-0	4-3
Feb. 27, 2016	Florida	Brandon Dubinsky	Roberto Luongo	3rd	1-0	4-3
Mar. 22, 2016	Philadelphia	Boone Jenner	Steve Mason	5th	1-0	3-2
Dec. 3, 2016	at Arizona	Cam Atkinson	Mike Smith	1st	2-0	3-2
Dec. 20, 2016	Los Angeles	Sam Gagner	Peter Budaj	2nd	2-1	3-2
DCC. 20, 2010	Lus Allycics	Jain Jugner	i etci Duduj	LIIU	6 - 1	U-Z

SHOOTOUT LOSSES - 60

DATE	OPPONENT	SHOOTOUT DECIDING GOAL	GOALTENDER	ROUND	SHOOTOUT SCORE	GAME SCORE
Dec. 20, 2005	at Detroit	Jason Williams	Pascal Leclaire	2nd	1-2	3-4
Jan. 7, 2006	at Colorado	Alex Tanguay	Pascal Leclaire	4th	1-2	2-3
Apr. 7, 2006	at Detroit	Tomas Holmstrom	Marc Denis	5th	0-1	5-6
Nov. 22, 2006	St. Louis	Bill Guerin	Pascal Leclaire	4th	0-1	3-4
Dec. 14, 2006	at Phoenix	Mike Comrie	Fredrik Norrena	3rd	0-1	4-5
Jan. 9, 2007	St. Louis	Lee Stempniak	Fredrik Norrena	3rd	2-3	3-4
Feb. 20, 2007	at St. Louis	Lee Stempniak	Fredrik Norrena	1st	0-2	4-5
Feb. 25, 2007	Nashville	Alexander Radulov	Ty Conklin	1st	0-1	3-4
Oct. 17, 2007	Dallas	Jussi Jokinen	Fredrik Norrena	2nd	0-1	2-3
Nov. 1, 2007	at Anaheim	Mathieu Schneider	Fredrik Norrena	2nd	0-1	1-2
Nov. 10, 2007	at Nashville	Martin Erat	Fredrik Norrena	2nd	0-1	3-4
Nov. 18, 2007	Detroit	Johan Franzen	Pascal Leclaire	5th	2-3	4-5
Dec. 3, 2007	Dallas	Niklas Hagman	Pascal Leclaire	5th	2-3	1-2
Feb. 10, 2008	Los Angeles	Patrick O'Sullivan	Pascal Leclaire	4th	1-2	2-3
Mar. 2, 2008	at Edmonton	Ales Hemsky	Pascal Leclaire	2nd	0-1	3-4
Mar. 30, 2008	at Chicago	Patrick Kane	Fredrik Norrena	1st	0-1	4-5
Nov. 1, 2008	Chicago	Jonathan Toews	Fredrik Norrena	1st	0-1	3-4
Nov. 15, 2008	at Minnesota	Marek Zidlicky	Steve Mason	2nd	0-2	2-3
Dec. 18, 2008	at Dallas	Brad Richards	Pascal Leclaire	1st	0-2	5-6
Jan. 21, 2009	at Calgary	Todd Bertuzzi	Steve Mason	3rd	0-2 0-1	3-6 4-5
Feb. 16, 2009	Dallas	James Neal	Steve Mason	2nd	0-1 0-1	2-3
	at St. Louis	David Perron	Steve Mason Steve Mason	4th	1-2	2-3 3-4
Mar. 28, 2009				4th 3rd	1-2 0-1	3-4 4-5
Apr. 4, 2009	at Nashville	Ville Koistinen	Steve Mason			4-5 3-4
Oct. 30, 2009	Pittsburgh	Sidney Crosby	Steve Mason	2nd	0-1	
Nov. 4, 2009	San Jose	Dan Boyle	Steve Mason	2nd	0-1	2-3
Nov. 21, 2009	at Nashville	David Legwand	Steve Mason	2nd	1-2	3-4
Nov. 28, 2009	Calgary	Jamie Lundmark	Steve Mason	4th	2-3	3-4
Dec. 1, 2009	at Chicago	Brent Seabrook	Steve Mason	11th	1-2	3-4
Dec. 10, 2009	at Nashville	Steve Sullivan	Mathieu Garon	5th	2-3	3-4
Dec. 17, 2009	Phoenix	Robert Lang	Mathieu Garon	3rd	1-2	1-2
Dec. 29, 2009	at NY Islanders	Rob Schremp	Steve Mason	3rd	0-1	1-2
Feb. 14, 2010	Chicago	Troy Brouwer	Mathieu Garon	4th	1-2	4-5
Apr. 9, 2010	Detroit	Todd Bertuzzi	Steve Mason	4th	1-2	0-1
Dec. 1, 2010	Nashville	Steve Sullivan	Steve Mason	2nd	0-1	3-4
Jan. 18, 2011	at Tampa Bay	Ryan Malone	Mathieu Garon	4th	0-1	2-3
Feb. 16, 2011	Los Angeles	Jarrett Stoll	Mathieu Garon	2nd	0-1	3-4
Mar. 1, 2011	at Vancouver	Raffi Torres	Steve Mason	8th	2-3	1-2
Mar. 7, 2011	at St. Louis	Alexander Steen	Steve Mason	4th	2-3	4-5
Mar. 15, 2011	Boston	Tyler Seguin	Steve Mason	1st	0-1	2-3
Mar. 22, 2011	at Colorado	Milan Hejduk	Steve Mason	1st	0-1	4-5
Apr. 1, 2011	Chicago	Viktor Stalberg	Mathieu Garon	3rd	0-1	3-4
Oct. 12, 2011	Colorado	Matt Duchene	Steve Mason	2nd	1-2	2-3
Nov. 17, 2011	at Boston	David Krejci	Curtis Sanford	3rd	1-2	1-2
Nov. 23, 2011	at New Jersey	Ilya Kovalchuk	Curtis Sanford	1st	0-2	1-2
Dec. 27, 2011	Calgary	Jarome Iginla	Steve Mason	1st	0-1	1-2
Jan. 21, 2012	at Detroit	Valtteri Filppula	Curtis Sanford	4th	0-1	2-3
Jan. 21, 2013	Detroit	Damien Brunner	Sergei Bobrovsky	4th	0-1	3-4
Mar. 12, 2013	Vancouver	Mason Raymond	Sergei Bobrovsky	3rd	0-1	1-2
Mar. 14, 2013	Chicago	Patrick Kane	Sergei Bobrovsky	2nd	1-2	1-2
Mar. 26, 2013	at Vancouver	Maxim Lapierre	Sergei Bobrovsky	3rd	0-1	0-1
Nov. 15, 2013	Montreal	David Desharnais	Curtis McElhinney	2nd	0-1	2-3
Mar. 13, 2014	San Jose	Joe Pavelski	Sergei Bobrovsky	2nd	0-1	3-4
Nov. 21, 2014	Boston	Alex Khokhlachev	Sergei Bobrovsky	7th	0-1	3-4
Feb. 22, 2015	at NY Rangers	Rick Nash	Curtis McElhinney	3rd	1-2	3-4
Dec. 4, 2015	Florida	Aleksander Barkov	Sergei Bobrovsky	4th	1-2	1-2
Jan. 23, 2016	at Boston	Ryan Spooner	Joonas Korpisalo	1st	0-2	2-3
Feb. 9, 2016	NY Islanders	Cal Clutterbuck	Joonas Korpisalo	4th	1-2	2-3
Feb. 23, 2016	at Detroit	Riley Sheahan	Curtis McElhinney	2nd	0-2	1-2
Nov. 26, 2016	at Florida	Aleksander Barkov	Sergei Bobrovsky	2nd	0-1	1-2
Mar. 23, 2017	at Washington	T.J. Oshie	Sergei Bobrovsky	1st	0-1	1-2

ALL-TIM	E IND	IVIDI	IALS	ноот	TUO	STATIS	STICS							
PLAYER	RD. 1	RD. 2	RD. 3	RD. 4	RD. 5	RD. 6	RD. 7	RD. 8	RD. 9	RD. 10	RD. 11	TOTAL	S PCT.	GWG
A. Anisimov	3-5	2-5	0-2									5-of-12	.417	2
C. Atkinson J. Balastik	5-20 5-8	2-5	1-3 1-1	3-3					•••	•••		11-of-31 6-of-9	.355 .667	6 3
B. Berard	J-0 						 0-1					0-01-7 0-of-1	.000	0
O. Bjorkstrand				0-1								0-of-1	.000	Ö
D. Brassard		1-2	0-3	0-1		1-1						2-of-7	.286	1
G. Brule M. Calvert		0-1 1-4	0-1 0-2	 0-3	0-1	0-1	 0-1					0-of-4 1-of-10	.000 .100	0 1
A. Carter				u-s 			1-1					1-01-10 1-of-1	1.000	0
J. Carter	0-1		0-1									0-of-2	.000	Ö
J. Chimera	1-1	0-2		0-1	0-1	<u></u> .		1-2			0-1	2-of-8	.250	2
K. Connauton D. Dorsett		 0-1	•••			0-1			•••	•••		0-of-1 0-of-1	.000 .000	0 0
B. Dubinsky		1-4	 1-2			 1-1	 0-1					3-of-8	.375	2
A. Eriksson										0-1		0-of-1	.000	Ō
S. Fedorov	0-1	0-2	0-2	0-1	1-2	1-1						2-of-9	.222	1
N. Filatov N. Foligno	0-1	1-3	 0-3	 0-1	 0-1							1-of-4 0-of-5	.250 .000	0 0
A. Foote			0-3 0-1									0-01-3 0-of-1	.000	0
D. Fritsche						0-1						0-of-1	.000	0
S. Gagner	0-1	2-3										2-of-4	.500	1
C. Glencross R. Hainsey	 0-1	•••		1-1 	•••						•••	1-of-1 0-of-1	1.000 .000	0 0
M. Hartigan			 1-2									1-of-2	.500	0
J. Hrdina				0-1		0-1						0-of-2	.000	Ō
K. Huselius	4-14	0-1	3-8									7-of-23	.304	3
B. Jenner R. Johansen	 1-5	 5-14	1-1 3-6	0-3 2-3	1-1 0-1							2-of-5 11-of-29	.400 .379	2 6
J. Johnson			0-2	0-1					 1-1			1-of-4	.250	1
Z. Konopka		0-1										0-of-1	.000	0
T. Kubalik		0-1										0-of-1	.000	0
M. Letestu T. Letowski	5-13 0-1	3-6 	2-3 	 0-1			 1-1	 1-1				10-of-22 2-of-4	.455 .500	3 1
J. Lindstrom	0-1											0-of-1	.000	Ö
D. MacKenzie							0-1					0-of-1	.000	0
M. Malhotra				0-1							1-1	1-of-2	.500	1
M. Mayorov F. Modin	0-1 0-1	1-1 0-1	 0-1									1-of-2 0-of-3	.500 .000	1 0
J. Morin					 1-1							1-of-1	1.000	0
R. Nash	8-20	13-33	4-13	1-1								26-of-67	.388	9
J. Novotny	0-1	0-1	0-1									0-of-3	.000	0
S. Pahlsson M. Peca	 1-2	 0-1	 0-1						0-1 			0-of-1 1-of-4	.000 .250	0 0
A. Picard	· -		0-1									0-of-1	.000	Ö
G. Platt		0-1										0-of-1	.000	0
V. Prospal K. Russell		0-1							•••	 0-1		0-of-1 0-of-1	.000 .000	0 0
B. Saad					 0-1					U- I		0-01-1 0-of-1	.000	0
A. Stralman		0-1		0-1								0-of-2	.000	Ō
A. Svitov									0-1			0-of-1	.000	0
R. Torres F. Tyutin		 2-4	 1-4	 1-1		 0-2		0-1				0-of-1 4-of-11	.000 .364	0 1
R. Umberger	 0-1			0-1			 0-1	 0-1				0-of-4	.000	Ó
S. Upshall		0-1	0-1									0-of-2	.000	0
A. Vermette	0-1		0-2	1-5	1-3							2-of-11	.182	1
J. Voracek D. Vyborny	0-2 4-8	0-1 0-3	2-8 0-4	1-1 1-1	 1-3							3-of-12 6-of-19	.250 .316	2 2
A. Wennberg		1-4	4-9		1-3	 0-1		 0-1				6-of-16	.375	3
J. Williams	2-5	0-1	0-1									2-of-7	.286	1
K. Wilson		1-4	1-1									2-of-5	.400	2
J. Wisniewski T. Wright			1-2 	0-1 	 0-1							1-of-3 0-of-1	.333 .000	0 0
N. Zherdev	2-5	3-7	2-4	1-3								8-of-19	.421	2
Total	41-120	39-120	28-96	12-37	6-17	3-10	2-7	2-6	1-3	0-2	1-2	135-of-420	.321	60
GOALTENDER	RD. 1	RD. 2	RD. 3	RD. 4	RD. 5	RD. 6	RD. 7	RD. 8	RD. 9	RD. 10	RD. 11	TOTAL	SV PCT.	
S. Bobrovsky	21-26	20-26	13-17	8-10	4-5	3-3	1-2	1-1	1-1	кр. 10 	кр. 11 	72-of-91	.791	17-9
T. Conklin	1-2	1-2	1-1									3-of-5	.600	1-1
M. Denis	3-4	4-4	3-3	1-2	1-2	1-1	0-1	1-1				14-of-18	.778	3-1
A. Forsberg M. Garon	0-1 8-9	1-1 5-9	1-1 4-7	 1-4	 0-1							2-of-3 18-of-30	.667 .600	1-0 3-6
J. Korpisalo	4-6	6-6	3-5	1-2	1-1	 1-1						16-01-30 16-of-21	.762	4-2
P. Leclaire	11-16	13-16	9-12	1-6	0-3	1-1	0-1	1-1	1-1	1-1	1-1	39-of-59	.661	8-8
S. Mason	23-31	16-31	14-19	4-8 1 1	1-2	2-2	2-2	1-2	1-1	1-1	0-1	65-of-100	.650	12-19
C. McElhinney F. Norrena	6-8 6-11	4-8 6-11	4-6 5-7	1-1 1-2	 2-2	 1-1						15-of-23 21-of-34	.652 .618	5-3 3-8
M. Prusek	1-1	0-1	1-1	1-1	1-1	1-1	1-1	1-1				7-of-8	.875	1-0
C. Sanford	4-5	3-5	3-4	0-1				<u></u> .				10-of-15	.667	2-3
Total	88-120	79-120	61-83	19-37	10-17	10-10	4-7	5-6	3-3	2-2	1-2	282-of-407	.693	60-60

DECO	DD DV	DIVISI	ON							
YEAR		CENTRAL	PACIFIC	NORTHWEST	VS. WEST	NORTHEAST	ATLANTIC	SOUTHEA	ST / METRO*	VS. EAST
2000-01		6-10-2-2	8-9-1-2	5-12-1-1	19-31-4-5	3-0-3-0	1-4-2-1	5-4	4-0-0	9-8-5-1
2001-02 2002-03		5-9-3-3 5-13-2-0	6-14-0-0 7-11-1-1	4-14-1-1 8-8-3-1	15-37-4-4 20-32-6-2	2-5-1-0 3-3-0-0	4-0-3-1 5-3-0-0		5-0-0 4-2-1	7-10-4-1 9-10-2-1
2003-04		9-13-0-2	5-10-4-1	6-11-2-1	20-34-6-4	0-4-1-0	2-2-1-0		5-0-0	5-11-2-0
2005-06		14-15-3	8-12-0	8-11-1	30-38-4	0-0-0	4-1-0		-4-0	5-5-0
2006-07 2007-08		11-17-4 11-18-3	10-9-1 9-5-6	8-10-2 8-10-2	29-36-7 28-33-11	3-2-0 3-2-0	1-4-0 0-0-0		-0-0 -1-1	4-6-0 6-3-1
2008-09		10-10-4	6-12-2	12-6-2	28-28-8	5-0-0	3-3-1	5-	-0-1	13-3-2
2009-10 2010-11		7-9-8 8-11-5	9-9-2 8-11-1	8-10-2 7-9-4	24-28-12 23-31-10	2-3-0 3-2-1	0-3-3 4-2-0		-1-0 -0-2	8-7-3 11-4-3
2011-12		5-17-2	9-11-0	9-9-2	23-37-4	2-4-1	1-2-2		-3-0	6-9-3
2012-13 2013-14		9-6-3 6-6-2	8-6-1 7-5-2	7-5-3	24-17-7 13-11-4		 14-8-2	14	 13-1*	 30-21-3
2013-14		8-6-0	8-6-0		16-12-0		11-12-1		11-4*	26-23-5
2015-16		6-8-0	8-5-1		14-13-1	•••	9-11-4		16-3*	20-27-7
2016-17 TOTAL	1	8-4-2 28-172-50	9-4-1 125-139-27	90-115-29	17-8-3 43-426-106	 26-25-7	15-7-2 74-62-23		-9-3* 76-18	33-16-5 1 92-163-48
RECO	RD BY	MONT	н							
YEAR		OCTOBER	NOVEMBE	R DECEMBE	R J	ANUARY	FEBRUARY	MAF		APRIL
2000-01		3-8-0-1 1-7-4-0	4-8-1-0 6-6-1-1	5-6-3-1 3-9-1-0		5-4-0-2 4-9-1-0	3-5-3-2 1-3-1-2	5-6- 5-8-		3-2-0-0 2-5-0-0
2001-02 2002-03		3-5-1-0	6-6-1-2	3-9-1-0 4-8-1-0		4-9-1-0 7-6-2-0	3-7-1-0	5-8-		2-5-0-0 1-2-1-0
2003-04		3-6-0-1	4-6-3-0	2-9-1-2		6-6-3-0	4-7-1-1	5-10-		1-1-0-0
2005-06 2006-07		4-8-0 3-5-1	3-10-0 3-10-1	5-8-1 9-5-2		8-4-1 6-6-1	3-3-0 3-7-2	7-7 8-6		5-3-1 1-3-0
2007-08		7-3-1	4-7-3	7-5-2		7-7-0	5-5-3	4-6	-3	0-3-0
2008-09 2009-10		4-6-0 6-5-1	6-4-3 7-4-3	7-6-1 2-9-5		7-5-1 7-8-0	7-4-1 3-2-1	9-4 7-4		1-2-2 0-3-2
2010-11		6-4-0	8-4-0	6-7-3		3-6-2	8-3-1	3-7		0-3-2
2011-12 2012-13		2-9-1 0-0-0	4-6-2 0-0-0	4-8-2 0-0-0		3-8-1 2-5-1	5-7-1	9-7 10-		2-1-0 9-3-0
2012-13		5-6-0	5-8-3	7-5-1		10-4-0	3-7-2 2-2-1	9-5		9-3-0 5-2-1
2014-15		4-6-0	2-9-2	10-1-1		5-8-0	5-7-1	11-4	4-0	5-0-1
2015-16 2016-17		2-10-0 3-3-1	8-5-0 9-2-3	4-7-3 14-0-0		5-5-2 7-7-0	7-3-3 6-4-2	4-9 10-		4-1-0 1-4-0
TOTAL		56-91-12	79-95-29	89-93-30	9	2-98-17	68-76-29	111-9		40-39-9
RECO	RD BY		F THE WEE							
YEAR 2000-01		MONDAY 2-4-0-0	TUESDAY 4-2-1-1	WEDNESD 4-8-3-3		HURSDAY 4-4-2-0	FRIDAY 5-5-0-0	SATU 5-10		SUNDAY 4-6-1-1
2001-02		3-8-2-0	2-6-1-0	2-7-0-1		2-8-1-3	7-3-1-0	4-12	-2-1	2-3-1-0
2002-03 2003-04		1-8-1-0 2-4-1-0	2-7-1-1 2-5-2-1	4-4-2-0 3-9-1-0		9-5-0-0 3-10-0-1	3-6-2-0 6-4-0-1	8-9- 7-12		2-3-0-1 2-1-3-0
2005-04		3-2-1	3-5-1	7-7-0	٠	4-5-0	7-11-1	7-12		4-5-0
2006-07		2-2-0	7-4-2	2-6-1		4-4-1	8-10-2	7-12		3-4-1
2007-08 2008-09		1-2-2 2-1-2	4-6-1 7-7-1	7-6-1 6-2-1		6-4-1 6-2-1	7-4-2 9-5-0	6-9 10-		3-5-4 1-5-1
2009-10		6-4-1	4-8-3	2-4-1		7-7-3	3-1-2	7-10)-4	3-1-1
2010-11 2011-12		4-0-2 1-4-0	5-5-4 8-9-1	5-1-4 1-2-2		3-6-1 5-8-2	7-10-1 5-4-0	9-6 7-1:		1-7-0 2-7-1
2012-13		3-1-1	3-2-3	1-1-0		4-4-2	3-2-1	6-4		4-3-0
2013-14		6-3-0	8-6-2	2-1-0		7-5-3	6-8-1	11-0		3-3-0
2014-15 2015-16		2-2-1 2-6-0	8-9-0 7-8-4	3-2-0 3-1-0		8-2-1 5-7-0	8-5-2 6-7-1	12-1 11-		1-3-1 0-4-0
2016-17		2-1-1	12-3-2	2-2-0		5-8-2	11-1-1	10-		8-2-0
TOTAL		42-52-15	86-92-32		J &	2-89-24	101-86-18	127-14	45-29	43-62-16
KEUU	HOME	BAUN-	ro-back G	ROAD				OVERALL		
YEAR	1ST GAME	2ND GAME	TOTAL	1ST GAM				1ST GAME	2ND GAME	TOTAL
2000-01 2001-02	3-1-0-1 1-2-0-0	0-3-1-2 0-1-0-2	3-4-1-3 1-3-0-2	3-9-1-2 5-5-0-0	2-10-2-0 3-7-0-0	5-19-3-2 8-12-0-0		6-10-1-3 6-7-0-0	2-13-3-2 3-8-0-2	8-23-4-5 9-15-0-2
2001-02	2-1-0-0	2-2-0-0	4-3-0-0	2-8-2-0	5-5-0-1	7-13-2-1		4-9-2-0	7-7-0-1	11-16-2-1
2003-04	3-2-1-1	3-3-0-0	6-5-1-1	4-6-1-0	2-9-1-0	6-15-2-0		7-8-2-1	5-12-1-0	12-20-3-1
2005-06 2006-07	7-2-0 4-5-1	2-3-0 4-2-1	9-5-0 8-7-2	4-3-3 6-5-0	6-8-0 3-10-1	10-11-3 9-15-1		11-5-3 10-10-1	8-11-0 7-12-2	19-16-3 17-22-3
2007-08	4-0-0	3-1-0	7-1-0	3-5-0	1-4-3	4-9-3		7-5-0	4-5-3	11-10-3
2008-09 2009-10	8-1-0 5-1-2	4-3-1 0-0-0	12-4-1 5-1-2	4-5-2 2-2-0	3-6-3 4-4-4	7-11-5 6-6-4		12-6-2 7-3-2	7-9-4 4-4-4	19-15-6 11-7-6
2010-11	1-4-0	3-4-1	4-8-1	5-5-3	6-3-1	11-8-4		6-9-3	9-7-2	15-16-5
2011-12	2-4-0	1-3-1 1-0-0	3-7-1 5-1-0	3-7-0 2-4-0	2-8-1 3-7-0	5-15-1 5-11-0		5-11-0 6-5-0	3-11-2 4-7-0	8-22-2 10-12-0
2012-13					3-7-U	7-11-11		ი-ე-Ս	/1 = / = []	
2013-14	4-1-0 4-2-0	3-4-1	7-6-1	3-6-2	7-2-0	10-8-2		7-8-2	10-6-1	17-14-3
2014-15	4-2-0 4-4-1	3-4-1 2-3-0	7-6-1 6-7-1	3-6-2 6-3-1	7-2-0 6-7-1	10-8-2 12-10-2		7-8-2 10-7-2	10-6-1 8-10-1	17-14-3 18-17-3
	4-2-0	3-4-1	7-6-1	3-6-2	7-2-0	10-8-2		7-8-2	10-6-1	17-14-3

RECO	DRD WI	HEN									* Includes SO Goal
	1 GOAL OR LE			ALLOWIN	G 1 GOAL OR	LESS *		SCORING	1ST GOAL		
Year	Home	Road	Total	Year	Home	Road	Total	Year	Home	Road	Total
2000-01	0-8-1-1	0-15-1-0	0-23-2-1	2000-01	10-0-1-0	4-0-1-0	14-0-2-0	2000-01	13-7-1-2	6-7-4-3	19-14-5-5
2001-02	0-10-0-2	0-20-0-0	0-30-0-2	2001-02	6-0-0-2	5-1-0-0	11-1-0-2	2001-02	9-6-5-2	8-5-2-0	17-11-7-2
2002-03	1-7-0-0	0-9-1-0	1-16-1-0	2002-03	12-1-0-0	3-0-1-0	15-1-1-0	2002-03 2003-04	12-3-2-0 12-7-3-1	5-9-2-1 3-9-1-1	17-12-4-1 15-16-4-2
2003-04 2005-06	0-7-1-1 1-9-0	0-13-1-1 0-9-0	0-20-2-2 1-18-0	2003-04 2005-06	9-2-1-0 7-0-0	4-2-1-0 3-1-0	13-4-2-0 10-1-0	2005-04	13-6-0	6-8-1	19-14-1
2003-00	0-9-0	0-15-0	0-24-0	2006-07	8-0-0	6-3-0	14-3-0	2006-07	14-3-2	9-2-3	23-5-5
2007-08	0-9-2	1-15-2	1-24-4	2007-08	12-0-0	7-1-0	19-1-0	2007-08	15-3-5	10-3-1	25-6-6
2008-09	1-4-1	1-10-1	2-14-2	2008-09	11-0-1	9-0-0	20-0-1	2008-09	17-5-0	11-4-4	28-9-4
2009-10	1-5-3	0-9-3	1-14-6	2009-10	10-0-1	2-0-1	12-0-2	2009-10	13-3-5	7-9-2	20-12-7
2010-11	0-7-0	0-9-1 1-8-2	0-16-1 1-17-3	2010-11 2011-12	9-0-0 11-0-0	5-0-0 5-0-0	14-0-0 16-0-0	2010-11 2011-12	12-5-2 14-8-2	10-4-3 9-5-2	22-9-5 23-13-4
2011-12 2012-13	0-9-1 1-3-2	1-8-2 0-7-1	1-17-3	2011-12	10-0-0	2-1-1	12-1-1	2011-12	8-2-1	9-5-2 5-4-1	23-13-4 13-6-2
2012-13	1-7-0	1-7-1	2-14-1	2013-14	9-0-0	11-0-0	20-0-0	2012-13	18-5-3	16-5-3	34-10-6
2014-15	0-8-0	1-5-0	1-13-0	2014-15	5-0-0	8-0-0	13-0-0	2014-15	13-4-1	14-5-0	27-9-1
2015-16	0-5-2	0-13-1	0-18-3	2015-16	5-0-0	10-0-0	15-0-0	2015-16	11-6-2	11-4-1	22-10-3
2016-17	2-4-0	0-4-5	2-8-5	2016-17	17-0-0	8-0-1	25-0-1	2016-17	21-4-1	14-6-4	35-10-5
Total	8-111-17	5-168-21	13-279-38	Total	151-3-6	92-9-6	243-12-12	Total	215-77-40	144-89-39	359-166-79
SCODING	2 GOALS OR L	ECC *		ALLOWIA	G 2 GOALS OF	DIECC*		ALLOWIN	G 1ST GOAL		
Year	Home	Road	Total	Year	Home	Road	Total	Year	Home	Road	Total
2000-01	4-11-2-3	2-22-5-2	6-33-7-5	2000-01	17-2-2-1	7-3-5-0	24-5-7-1	2000-01	6-8-3-1	3-17-1-0	9-25-4-1
2001-02	2-15-3-3	2-26-2-0	4-41-5-3	2001-02	10-1-3-2	8-8-2-0	18-9-5-2	2001-02	5-12-0-2	0-24-1-1	5-36-1-3
2002-03	4-12-2-1	3-21-2-1	7-33-4-2	2002-03	17-2-2-0	8-1-2-0	25-3-4-0	2002-03	8-11-3-2	4-19-1-0	12-30-4-2
2003-04	5-13-2-2	1-22-3-1	6-35-5-3	2003-04	14-4-2-1	6-4-3-1	20-8-5-2	2003-04	5-11-1-1	5-18-3-1	10-29-4-2
2005-06 2006-07	2-15-0 3-13-1	2-18-2 1-21-0	4-33-2 4-34-1	2005-06 2006-07	12-1-0 14-0-0	9-3-0 10-6-0	21-4-0 24-6-0	2005-06 2006-07	10-12-0 4-16-2	6-17-3 6-21-0	16-29-3 10-37-2
2007-08	4-13-4	2-21-2	6-34-6	2007-08	16-2-2	10-6-0	26-6-4	2007-08	5-11-2	4-19-4	9-30-6
2008-09	5-11-2	4-14-2	9-25-4	2008-09	17-1-1	11-2-1	28-3-2	2008-09	8-8-3	5-14-3	13-22-6
2009-10	6-8-4	1-14-3	7-22-7	2009-10	18-0-3	8-4-3	26-4-6	2009-10	7-9-4	5-14-4	12-23-8
2010-11	2-15-1	1-13-4	3-28-5	2010-11	13-3-0	12-0-1	25-3-1	2010-11	5-14-3	7-12-5	12-26-8
2011-12	3-17-2 5-5-2	3-19-4	6-36-6 5-15-3	2011-12	14-4-1	10-2-2 7-4-1	24-6-3 19-4-3	2011-12 2012-13	3-13-1 6-3-4	3-20-2 5-8-1	6-33-3 11-11-5
2012-13 2013-14	5-5-2 1-11-2	0-10-1 7-14-2	8-25-4	2012-13 2013-14	12-0-2 17-1-0	7-4-1 17-3-1	34-4-1	2012-13	6-3-4 4-10-1	5-8-1 5-12-0	9-22-1
2014-15	2-17-0	2-12-1	4-29-1	2014-15	12-2-0	16-1-0	28-3-0	2014-15	6-16-1	9-10-3	15-26-4
2015-16	2-12-5	4-21-2	6-33-7	2015-16	10-1-2	13-4-1	23-5-3	2015-16	7-11-4	5-19-1	12-30-5
2016-17	9-8-1	0-8-6	9-16-7	2016-17	25 2 0	1/ O E	41-2-5	2016-17	7-8-0	0 / 0	15-14-3
					25-2-0	16-0-5				8-6-3	
Total	59-196-42	35-276-45	94-472-87	Total	238-26-24	168-49-30	406-75-54	Total	96-173-38	80-250-37	176-423-75
Total	59-196-42			Total	238-26-24			Total	96-173-38	80-250-37	
Total SCORING	59-196-42 3 GOALS *	35-276-45	94-472-87	Total ALLOWIN	238-26-24 IG 3 GOALS *	168-49-30	406-75-54	Total LEADING	96-173-38 AFTER 1ST PI	80-250-37 ERIOD	176-423-75
Total	59-196-42			Total	238-26-24			Total LEADING Year 2000-01	96-173-38 AFTER 1ST PI Home 11-1-0-2	80-250-37 ERIOD Road 6-3-2-2	176-423-75 Total 17-4-2-4
Total SCORING Year 2000-01 2001-02	59-196-42 3 GOALS * Home 8-4-2-0 6-2-2-1	35-276-45 Road 2-2-0-0 4-3-1-1	74-472-87 Total 10-6-2-0 10-5-3-2	Total ALLOWIN Year 2000-01 2001-02	238-26-24 IG 3 GOALS * Home 1-3-2-2 2-6-2-1	Road 0-8-0-2 0-6-1-0	Total 1-11-2-4 2-12-3-1	Total LEADING Year 2000-01 2001-02	96-173-38 AFTER 1ST PI Home 11-1-0-2 6-3-3-0	80-250-37 ERIOD Road 6-3-2-2 5-0-0-1	Total 17-4-2-4 11-3-3-1
Total SCORING Year 2000-01 2001-02 2002-03	59-196-42 3 GOALS * Home 8-4-2-0 6-2-2-1 5-1-1-1	Road 2-2-0-0 4-3-1-1 1-2-1-0	74-472-87 Total 10-6-2-0 10-5-3-2 6-3-2-1	Total ALLOWIN Year 2000-01 2001-02 2002-03	238-26-24 IG 3 GOALS * Home 1-3-2-2 2-6-2-1 2-4-1-1	Road 0-8-0-2 0-6-1-0 0-6-1-1	Total 1-11-2-4 2-12-3-1 2-10-2-2	Total LEADING Year 2000-01 2001-02 2002-03	96-173-38 AFTER 1ST PI Home 11-1-0-2 6-3-3-0 11-1-2-0	80-250-37 ERIOD Road 6-3-2-2 5-0-0-1 3-6-1-1	Total 17-4-2-4 11-3-3-1 14-7-3-1
Total SCORING Year 2000-01 2001-02 2002-03 2003-04	59-196-42 3 GOALS * Home 8-4-2-0 6-2-2-1 5-1-1-1 6-4-1-0	Road 2-2-0-0 4-3-1-1 1-2-1-0 3-5-1-1	74-472-87 Total 10-6-2-0 10-5-3-2 6-3-2-1 9-9-2-1	Total ALLOWIN Year 2000-01 2001-02 2002-03 2003-04	238-26-24 16 3 GOALS * Home 1-3-2-2 2-6-2-1 2-4-1-1 2-3-1-1	Road 0-8-0-2 0-6-1-0 0-6-1-1 1-6-1-0	Total 1-11-2-4 2-12-3-1 2-10-2-2 3-9-2-1	Total LEADING Year 2000-01 2001-02 2002-03 2003-04	96-173-38 AFTER 1ST PI Home 11-1-0-2 6-3-3-0 11-1-2-0 8-1-2-0	80-250-37 ERIOD Road 6-3-2-2 5-0-0-1 3-6-1-1 1-1-0-0	Total 17-4-2-4 11-3-3-1 14-7-3-1 9-2-2-0
Total SCORING Year 2000-01 2001-02 2002-03 2003-04 2005-06	59-196-42 3 GOALS * Home 8-4-2-0 6-2-2-1 5-1-1-1 6-4-1-0 4-2-0	Road 2-2-0-0 4-3-1-1 1-2-1-0 3-5-1-1 5-6-1	70tal 10-6-2-0 10-5-3-2 6-3-2-1 9-9-2-1 9-8-1	Total ALLOWIN Year 2000-01 2001-02 2002-03 2003-04 2005-06	238-26-24 IG 3 GOALS * Home 1-3-2-2 2-6-2-1 2-4-1-1 2-3-1-1 7-5-0	Road 0-8-0-2 0-6-1-0 0-6-1-1 1-6-1-0 1-6-2	Total 1-11-2-4 2-12-3-1 2-10-2-2 3-9-2-1 8-11-2	Total LEADING Year 2000-01 2001-02 2002-03 2003-04 2005-06	96-173-38 AFTER 1ST PI Home 11-1-0-2 6-3-3-0 11-1-2-0 8-1-2-0 8-3-0	80-250-37 ERIOD Road 6-3-2-2 5-0-0-1 3-6-1-1 1-1-0-0 4-4-1	Total 17-4-2-4 11-3-3-1 14-7-3-1 9-2-2-0 12-7-1
Total SCORING Year 2000-01 2001-02 2002-03 2003-04	59-196-42 3 GOALS * Home 8-4-2-0 6-2-2-1 5-1-1-1 6-4-1-0	Road 2-2-0-0 4-3-1-1 1-2-1-0 3-5-1-1	74-472-87 Total 10-6-2-0 10-5-3-2 6-3-2-1 9-9-2-1	Total ALLOWIN Year 2000-01 2001-02 2002-03 2003-04	238-26-24 16 3 GOALS * Home 1-3-2-2 2-6-2-1 2-4-1-1 2-3-1-1	Road 0-8-0-2 0-6-1-0 0-6-1-1 1-6-1-0	Total 1-11-2-4 2-12-3-1 2-10-2-2 3-9-2-1	Total LEADING Year 2000-01 2001-02 2002-03 2003-04 2005-06 2006-07 2007-08	96-173-38 AFTER 1ST PI Home 11-1-0-2 6-3-3-0 11-1-2-0 8-1-2-0	80-250-37 ERIOD Road 6-3-2-2 5-0-0-1 3-6-1-1 1-1-0-0	Total 17-4-2-4 11-3-3-1 14-7-3-1 9-2-2-0 12-7-1 16-1-3 21-2-4
Total SCORING Year 2000-01 2001-02 2002-03 2003-04 2005-06 2006-07	59-196-42 3 GOALS * Home 8-4-2-0 6-2-2-1 5-1-1-1 6-4-1-0 4-2-0 7-2-3	Road 2-2-0-0 4-3-1-1 1-2-1-0 3-5-1-1 5-6-1 5-2-1	70tal 10-6-2-0 10-5-3-2 6-3-2-1 9-9-2-1 9-8-1 12-4-4	Total ALLOWIN Year 2000-01 2001-02 2002-03 2003-04 2005-06 2006-07	238-26-24 IG 3 GOALS * Home 1-3-2-2 2-6-2-1 2-4-1-1 2-3-1-1 7-5-0 2-6-1 2-2-2 6-4-1	Road 0-8-0-2 0-6-1-0 0-6-1-1 1-6-1-0 1-6-2 2-6-0 3-11-0 3-7-1	Total 1-11-2-4 2-12-3-1 2-10-2-2 3-9-2-1 8-11-2 4-12-1 5-13-2 9-11-2	Total LEADING Year 2000-01 2001-02 2002-03 2003-04 2005-06 2006-07 2007-08 2008-09	96-173-38 AFTER 1ST PI Home 11-1-0-2 6-3-3-0 11-1-2-0 8-1-2-0 8-3-0 10-0-1 13-2-3 12-3-0	80-250-37 ERIOD Road 6-3-2-2 5-0-0-1 3-6-1-1 1-1-0-0 4-4-1 6-1-2	Total 17-4-2-4 11-3-3-1 14-7-3-1 9-2-2-0 12-7-1 16-1-3 21-2-4 20-6-2
Total SCORING Year 2000-01 2001-02 2002-03 2003-04 2005-06 2006-07 2007-08 2008-09 2009-10	59-196-42 3 GOALS * Home 8-4-2-0 6-2-2-1 5-1-1-1 6-4-1-0 4-2-0 7-2-3 6-1-2 9-2-1 7-3-4	Road 2-2-0-0 4-3-1-1 1-2-1-0 3-5-1-1 5-6-1 5-2-1 4-1-2 2-4-2 3-7-3	74-472-87 Total 10-6-2-0 10-5-3-2 6-3-2-1 9-9-2-1 9-8-1 12-4-4 10-2-4 11-6-3 10-10-7	Total ALLOWIN Year 2000-01 2001-02 2002-03 2003-04 2005-06 2006-07 2007-08 2008-09 2009-10	238-26-24 IG 3 GOALS * Home 1-3-2-2 2-6-2-1 2-4-1-1 2-3-1-1 7-5-0 2-6-1 2-2-2 6-4-1 2-4-1	Road 0-8-0-2 0-6-1-0 0-6-1-1 1-6-1-0 1-6-2 2-6-0 3-11-0 3-7-1 2-3-0	Total 1-11-2-4 2-12-3-1 2-10-2-2 3-9-2-1 8-11-2 4-12-1 5-13-2 9-11-2 4-7-1	Total LEADING Year 2000-01 2001-02 2002-03 2003-04 2005-06 2006-07 2007-08 2008-09 2009-10	96-173-38 AFTER 1ST PI Home 11-1-0-2 6-3-3-0 11-1-2-0 8-1-2-0 8-3-0 10-0-1 13-2-3 12-3-0 9-3-4	80-250-37 Road 6-3-2-2 5-0-0-1 3-6-1-1 1-1-0-0 4-4-1 6-1-2 8-0-1 8-3-2 4-5-2	Total 17-4-2-4 11-3-3-1 14-7-3-1 9-2-2-0 12-7-1 16-1-3 21-2-4 20-6-2 13-8-6
Total SCORING Year 2000-01 2001-02 2002-03 2003-04 2005-06 2006-07 2007-08 2008-09 2009-10 2010-11	59-196-42 3 GOALS * Home 8-4-2-0 6-2-2-1 5-1-1-1 6-4-1-0 4-2-0 7-2-3 6-1-2 9-2-1 7-3-4 9-2-4	Road 2-2-0-0 4-3-1-1 1-2-1-0 3-5-1-1 5-6-1 5-2-1 4-1-2 2-4-2 3-7-3 9-2-1	70tal 10-6-2-0 10-5-3-2 6-3-2-1 9-9-2-1 9-8-1 12-4-4 10-2-4 11-6-3 10-10-7 18-4-5	Total ALLOWIN Year 2000-01 2001-02 2002-03 2003-04 2005-06 2006-07 2007-08 2008-09 2009-10 2010-11	238-26-24 IG 3 GOALS * Home 1-3-2-2 2-6-2-1 2-4-1-1 2-3-1-1 7-5-0 2-6-1 2-2-2 6-4-1 2-4-1 4-5-1	Road 0-8-0-2 0-6-1-0 0-6-1-1 1-6-1-0 1-6-2 2-6-0 3-11-0 3-7-1 2-3-0 4-3-3	Total 1-11-2-4 2-12-3-1 2-10-2-2 3-9-2-1 8-11-2 4-12-1 5-13-2 9-11-2 4-7-1 8-8-4	Total LEADING Year 2000-01 2001-02 2002-03 2003-04 2005-06 2006-07 2007-08 2008-09 2009-10 2010-11	96-173-38 AFTER 1ST PI Home 11-1-0-2 6-3-3-0 11-1-2-0 8-1-2-0 8-3-0 10-0-1 13-2-3 12-3-0 9-3-4 10-2-1	80-250-37 Road 6-3-2-2 5-0-0-1 3-6-1-1 1-1-0-0 4-4-1 6-1-2 8-0-1 8-3-2 4-5-2 7-2-0	Total 17-4-2-4 11-3-3-1 14-7-3-1 9-2-2-0 12-7-1 16-1-3 21-2-4 20-6-2 13-8-6 17-4-1
Total SCORING Year 2000-01 2001-02 2002-03 2003-04 2005-06 2006-07 2007-08 2008-09 2009-10 2010-11 2011-12	59-196-42 3 GOALS * Home 8-4-2-0 6-2-2-1 5-1-1-1 6-4-1-0 4-2-0 7-2-3 6-1-2 9-2-1 7-3-4 9-2-4 4-4-1	Road 2-2-0-0 4-3-1-1 1-2-1-0 3-5-1-1 5-6-1 5-2-1 4-1-2 2-4-2 3-7-3 9-2-1 3-3-0	70tal 10-6-2-0 10-5-3-2 6-3-2-1 9-9-2-1 9-8-1 12-4-4 10-2-4 11-6-3 10-10-7 18-4-5 7-7-1	Total ALLOWIN Year 2000-01 2001-02 2002-03 2003-04 2005-06 2006-07 2007-08 2008-09 2009-10 2010-11 2011-12	238-26-24 IG 3 GOALS *	Road 0-8-0-2 0-6-1-0 0-6-1-1 1-6-1-0 1-6-2 2-6-0 3-11-0 3-7-1 2-3-0 4-3-3 2-2-2	Total 1-11-2-4 2-12-3-1 2-10-2-2 3-9-2-1 8-11-2 4-12-1 5-13-2 9-11-2 4-7-1 8-8-4 5-7-3	Total LEADING Year 2000-01 2001-02 2002-03 2003-04 2005-06 2006-07 2007-08 2008-09 2009-10 2010-11 2011-12	96-173-38 AFTER 1ST PI Home 11-1-0-2 6-3-3-0 11-1-2-0 8-1-2-0 8-3-0 10-0-1 13-2-3 12-3-0 9-3-4 10-2-1 13-2-1	80-250-37 Road 6-3-2-2 5-0-0-1 3-6-1-1 1-1-0-0 4-4-1 6-1-2 8-0-1 8-3-2 4-5-2 7-2-0 5-1-0	Total 17-4-2-4 11-3-3-1 14-7-3-1 9-2-2-0 12-7-1 16-1-3 21-2-4 20-6-2 13-8-6 17-4-1 18-3-1
Total SCORING Year 2000-01 2001-02 2002-03 2003-04 2005-06 2006-07 2007-08 2008-09 2009-10 2010-11	59-196-42 3 GOALS * Home 8-4-2-0 6-2-2-1 5-1-1-1 6-4-1-0 4-2-0 7-2-3 6-1-2 9-2-1 7-3-4 9-2-4	Road 2-2-0-0 4-3-1-1 1-2-1-0 3-5-1-1 5-6-1 5-2-1 4-1-2 2-4-2 3-7-3 9-2-1	70tal 10-6-2-0 10-5-3-2 6-3-2-1 9-9-2-1 9-8-1 12-4-4 10-2-4 11-6-3 10-10-7 18-4-5 7-7-1 9-1-3	Total ALLOWIN Year 2000-01 2001-02 2002-03 2003-04 2005-06 2006-07 2007-08 2008-09 2009-10 2010-11	238-26-24 IG 3 GOALS * Home 1-3-2-2 2-6-2-1 2-4-1-1 2-3-1-1 7-5-0 2-6-1 2-2-2 6-4-1 2-4-1 4-5-1	Road 0-8-0-2 0-6-1-0 0-6-1-1 1-6-1-0 1-6-2 2-6-0 3-11-0 3-7-1 2-3-0 4-3-3	Total 1-11-2-4 2-12-3-1 2-10-2-2 3-9-2-1 8-11-2 4-12-1 5-13-2 9-11-2 4-7-1 8-8-4	Total LEADING Year 2000-01 2001-02 2002-03 2003-04 2005-06 2006-07 2007-08 2008-09 2009-10 2010-11	96-173-38 AFTER 1ST PI Home 11-1-0-2 6-3-3-0 11-1-2-0 8-1-2-0 8-3-0 10-0-1 13-2-3 12-3-0 9-3-4 10-2-1	80-250-37 Road 6-3-2-2 5-0-0-1 3-6-1-1 1-1-0-0 4-4-1 6-1-2 8-0-1 8-3-2 4-5-2 7-2-0	Total 17-4-2-4 11-3-3-1 14-7-3-1 9-2-2-0 12-7-1 16-1-3 21-2-4 20-6-2 13-8-6 17-4-1 18-3-1 8-2-1
Total SCORING Year 2000-01 2001-02 2002-03 2003-04 2005-06 2006-07 2007-08 2008-09 2009-10 2010-11 2011-12 2012-13 2013-14 2014-15	59-196-42 3 GOALS * Home 8-4-2-0 6-2-2-1 5-1-1-1 6-4-1-0 4-2-0 7-2-3 6-1-2 9-2-1 7-3-4 9-2-4 4-4-1 2-0-2 3-4-2 5-2-1	Road 2-2-0-0 4-3-1-1 1-2-1-0 3-5-1-1 5-6-1 5-2-1 4-1-2 2-4-2 3-7-3 9-2-1 3-3-0 7-1-1 5-2-1 8-3-2	70tal 10-6-2-0 10-5-3-2 6-3-2-1 9-9-2-1 9-8-1 12-4-4 10-2-4 11-6-3 10-10-7 18-4-5 7-7-1 9-1-3 8-6-3 13-5-3	Total ALLOWIN Year 2000-01 2001-02 2002-03 2003-04 2005-06 2006-07 2007-08 2008-09 2009-10 2010-11 2011-12 2012-13 2013-14 2014-15	238-26-24 IG 3 GOALS * Home 1-3-2-2 2-6-2-1 2-4-1-1 2-3-1-1 7-5-0 2-6-1 2-2-2 6-4-1 2-4-1 4-5-1 3-5-1 2-3-0 4-6-2 6-2-0	Road 0-8-0-2 0-6-1-0 0-6-1-1 1-6-1-0 1-6-2 2-6-0 3-11-0 3-7-1 2-3-0 4-3-3 2-2-2 2-3-0 4-4-1 5-5-1	Total 1-11-2-4 2-12-3-1 2-10-2-2 3-9-2-1 8-11-2 4-12-1 5-13-2 9-11-2 4-7-1 8-8-4 5-7-3 4-6-0 8-10-3 11-7-1	Total LEADING Year 2000-01 2001-02 2002-03 2003-04 2005-06 2006-07 2007-08 2008-09 2009-10 2010-11 2011-12 2012-13 2013-14 2014-15	96-173-38 AFTER 1ST PI Home 11-1-0-2 6-3-3-0 11-1-2-0 8-1-2-0 8-3-0 10-0-1 13-2-3 12-3-0 9-3-4 10-2-1 13-2-1 5-1-1 14-2-2 10-2-1	80-250-37 Road 6-3-2-2 5-0-0-1 3-6-1-1 1-1-0-0 4-4-1 6-1-2 8-0-1 8-3-2 4-5-2 7-2-0 5-1-0 3-1-0 8-3-1 12-2-0	Total 17-4-2-4 11-3-3-1 14-7-3-1 9-2-2-0 12-7-1 16-1-3 21-2-4 20-6-2 13-8-6 17-4-1 18-3-1 8-2-1 22-5-3 22-4-1
Total SCORING Year 2000-01 2001-02 2002-03 2003-04 2005-06 2006-07 2007-08 2008-09 2009-10 2010-11 2011-12 2012-13 2013-14 2014-15 2015-16	59-196-42 3 GOALS * Home 8-4-2-0 6-2-2-1 5-1-1-1 6-4-1-0 4-2-0 7-2-3 6-1-2 9-2-1 7-3-4 9-2-4 4-4-1 2-0-2 3-4-2 5-2-1 3-5-1	Road 2-2-0-0 4-3-1-1 1-2-1-0 3-5-1-1 5-6-1 5-2-1 4-1-2 2-4-2 3-7-3 9-2-1 3-3-0 7-1-1 5-2-1 8-3-2 3-1-0	70tal 10-6-2-0 10-5-3-2 6-3-2-1 9-9-2-1 9-8-1 12-4-4 10-2-4 11-6-3 10-10-7 18-4-5 7-7-1 9-1-3 8-6-3 13-5-3 6-6-1	Total ALLOWIN Year 2000-01 2001-02 2002-03 2003-04 2005-06 2006-07 2007-08 2008-09 2009-10 2010-11 2011-12 2012-13 2013-14 2014-15 2015-16	238-26-24 IG 3 GOALS * Home 1-3-2-2 2-6-2-1 2-4-1-1 2-3-1-1 7-5-0 2-6-1 2-2-2 6-4-1 2-4-1 4-5-1 3-5-1 2-3-0 4-6-2 6-2-0 6-4-3	Road 0-8-0-2 0-6-1-0 0-6-1-1 1-6-1-0 1-6-2 2-6-0 3-11-0 3-7-1 2-3-0 4-3-3 2-2-2 2-3-0 4-4-1 5-5-1 1-4-1	Total 1-11-2-4 2-12-3-1 2-10-2-2 3-9-2-1 8-11-2 4-12-1 5-13-2 9-11-2 4-7-1 8-8-4 5-7-3 4-6-0 8-10-3 11-7-1 7-8-4	Total LEADING Year 2000-01 2001-02 2002-03 2003-04 2005-06 2006-07 2007-08 2008-09 2009-10 2010-11 2011-12 2012-13 2013-14 2014-15 2015-16	96-173-38 AFTER 1ST PI Home 11-1-0-2 6-3-3-0 11-1-2-0 8-1-2-0 8-3-0 10-0-1 13-2-3 12-3-0 9-3-4 10-2-1 13-2-1 5-1-1 14-2-2 10-2-1 9-2-1	80-250-37 Road 6-3-2-2 5-0-0-1 3-6-1-1 1-1-0-0 4-4-1 6-1-2 8-0-1 8-3-2 4-5-2 7-2-0 5-1-0 3-1-0 8-3-1 12-2-0 8-4-1	Total 17-4-2-4 11-3-3-1 14-7-3-1 9-2-2-0 12-7-1 16-1-3 21-2-4 20-6-2 13-8-6 17-4-1 18-3-1 8-2-1 22-5-3 22-4-1 17-6-2
Total SCORING Year 2000-01 2001-02 2002-03 2003-04 2005-06 2006-07 2007-08 2008-09 2009-10 2010-11 2011-12 2012-13 2013-14 2014-15 2015-16 2016-17	59-196-42 3 GOALS * Home 8-4-2-0 6-2-2-1 5-1-1-1 6-4-1-0 4-2-0 7-2-3 6-1-2 9-2-1 7-3-4 9-2-4 4-4-1 2-0-2 3-4-2 5-2-1 3-5-1 7-2-0	Road 2-2-0-0 4-3-1-1 1-2-1-0 3-5-1-1 5-6-1 5-2-1 4-1-2 2-4-2 3-7-3 9-2-1 3-3-0 7-1-1 5-2-1 8-3-2 3-1-0 10-4-1	70tal 10-6-2-0 10-5-3-2 6-3-2-1 9-9-2-1 9-8-1 12-4-4 10-2-4 11-6-3 10-10-7 18-4-5 7-7-1 9-1-3 8-6-3 13-5-3 6-6-1 17-6-1	Total ALLOWIN Year 2000-01 2001-02 2002-03 2003-04 2005-06 2006-07 2007-08 2008-09 2009-10 2010-11 2011-12 2012-13 2013-14 2014-15 2015-16 2016-17	238-26-24 IG 3 GOALS *	Road 0-8-0-2 0-6-1-0 0-6-1-1 1-6-1-0 1-6-2 2-6-0 3-11-0 3-7-1 2-3-0 4-3-3 2-2-2 2-3-0 4-4-1 5-5-1 1-4-1 4-3-1	Total 1-11-2-4 2-12-3-1 2-10-2-2 3-9-2-1 8-11-2 4-12-1 5-13-2 9-11-2 4-7-1 8-8-4 5-7-3 4-6-0 8-10-3 11-7-1 7-8-4 6-7-2	Total LEADING Year 2000-01 2001-02 2002-03 2003-04 2005-06 2006-07 2007-08 2008-09 2009-10 2010-11 2011-12 2012-13 2013-14 2014-15 2015-16 2016-17	96-173-38 AFTER 1ST PI Home 11-1-0-2 6-3-3-0 11-1-2-0 8-1-2-0 8-3-0 10-0-1 13-2-3 12-3-0 9-3-4 10-2-1 13-2-1 5-1-1 14-2-2 10-2-1 15-3-1	80-250-37 Road 6-3-2-2 5-0-0-1 3-6-1-1 1-1-0-0 4-4-1 6-1-2 8-0-1 8-3-2 4-5-2 7-2-0 5-1-0 3-1-0 8-3-1 12-2-0 8-4-1 13-5-0	Total 17-4-2-4 11-3-3-1 14-7-3-1 9-2-2-0 12-7-1 16-1-3 21-2-4 20-6-2 13-8-6 17-4-1 18-3-1 8-2-1 22-5-3 22-4-1 17-6-2 28-8-1
Total SCORING Year 2000-01 2001-02 2002-03 2003-04 2005-06 2006-07 2007-08 2008-09 2009-10 2010-11 2011-12 2012-13 2013-14 2014-15 2015-16	59-196-42 3 GOALS * Home 8-4-2-0 6-2-2-1 5-1-1-1 6-4-1-0 4-2-0 7-2-3 6-1-2 9-2-1 7-3-4 9-2-4 4-4-1 2-0-2 3-4-2 5-2-1 3-5-1	Road 2-2-0-0 4-3-1-1 1-2-1-0 3-5-1-1 5-6-1 5-2-1 4-1-2 2-4-2 3-7-3 9-2-1 3-3-0 7-1-1 5-2-1 8-3-2 3-1-0	70tal 10-6-2-0 10-5-3-2 6-3-2-1 9-9-2-1 9-8-1 12-4-4 10-2-4 11-6-3 10-10-7 18-4-5 7-7-1 9-1-3 8-6-3 13-5-3 6-6-1	Total ALLOWIN Year 2000-01 2001-02 2002-03 2003-04 2005-06 2006-07 2007-08 2008-09 2009-10 2010-11 2011-12 2012-13 2013-14 2014-15 2015-16	238-26-24 IG 3 GOALS * Home 1-3-2-2 2-6-2-1 2-4-1-1 2-3-1-1 7-5-0 2-6-1 2-2-2 6-4-1 2-4-1 4-5-1 3-5-1 2-3-0 4-6-2 6-2-0 6-4-3	Road 0-8-0-2 0-6-1-0 0-6-1-1 1-6-1-0 1-6-2 2-6-0 3-11-0 3-7-1 2-3-0 4-3-3 2-2-2 2-3-0 4-4-1 5-5-1 1-4-1	Total 1-11-2-4 2-12-3-1 2-10-2-2 3-9-2-1 8-11-2 4-12-1 5-13-2 9-11-2 4-7-1 8-8-4 5-7-3 4-6-0 8-10-3 11-7-1 7-8-4	Total LEADING Year 2000-01 2001-02 2002-03 2003-04 2005-06 2006-07 2007-08 2008-09 2009-10 2010-11 2011-12 2012-13 2013-14 2014-15 2015-16	96-173-38 AFTER 1ST PI Home 11-1-0-2 6-3-3-0 11-1-2-0 8-1-2-0 8-3-0 10-0-1 13-2-3 12-3-0 9-3-4 10-2-1 13-2-1 5-1-1 14-2-2 10-2-1 9-2-1	80-250-37 Road 6-3-2-2 5-0-0-1 3-6-1-1 1-1-0-0 4-4-1 6-1-2 8-0-1 8-3-2 4-5-2 7-2-0 5-1-0 3-1-0 8-3-1 12-2-0 8-4-1	Total 17-4-2-4 11-3-3-1 14-7-3-1 9-2-2-0 12-7-1 16-1-3 21-2-4 20-6-2 13-8-6 17-4-1 18-3-1 8-2-1 22-5-3 22-4-1 17-6-2
Total SCORING Year 2000-01 2001-02 2002-03 2003-04 2005-06 2006-07 2007-08 2008-09 2009-10 2010-11 2011-12 2012-13 2013-14 2014-15 2015-16 2016-17 Total	59-196-42 3 GOALS * Home 8-4-2-0 6-2-2-1 5-1-1-1 6-4-1-0 4-2-0 7-2-3 6-1-2 9-2-1 7-3-4 9-2-4 4-4-1 2-0-2 3-4-2 5-2-1 3-5-1 7-2-0 91-40-29	Road 2-2-0-0 4-3-1-1 1-2-1-0 3-5-1-1 5-6-1 5-2-1 4-1-2 2-4-2 3-7-3 9-2-1 3-3-0 7-1-1 5-2-1 8-3-2 3-1-0 10-4-1 74-48-20	70tal 10-6-2-0 10-5-3-2 6-3-2-1 9-9-2-1 9-8-1 12-4-4 10-2-4 11-6-3 10-10-7 18-4-5 7-7-1 9-1-3 8-6-3 13-5-3 6-6-1 17-6-1	Total ALLOWIN Year 2000-01 2001-02 2002-03 2003-04 2005-06 2006-07 2007-08 2008-09 2009-10 2010-11 2011-12 2012-13 2013-14 2014-15 2015-16 2016-17 Total	238-26-24 IG 3 GOALS *	Road 0-8-0-2 0-6-1-0 0-6-1-1 1-6-1-0 1-6-2 2-6-0 3-11-0 3-7-1 2-3-0 4-3-3 2-2-2 2-3-0 4-4-1 5-5-1 1-4-1 4-3-1 34-83-18	Total 1-11-2-4 2-12-3-1 2-10-2-2 3-9-2-1 8-11-2 4-12-1 5-13-2 9-11-2 4-7-1 8-8-4 5-7-3 4-6-0 8-10-3 11-7-1 7-8-4 6-7-2	Total LEADING Year 2000-01 2001-02 2002-03 2003-04 2005-06 2006-07 2007-08 2008-09 2009-10 2010-11 2011-12 2012-13 2013-14 2014-15 2015-16 2016-17 Total	96-173-38 AFTER 1ST PI Home 11-1-0-2 6-3-3-0 11-1-2-0 8-1-2-0 8-3-0 10-0-1 13-2-3 12-3-0 9-3-4 10-2-1 13-2-1 5-1-1 14-2-2 10-2-1 9-2-1 15-3-1 164-31-25	80-250-37 Road 6-3-2-2 5-0-0-1 3-6-1-1 1-1-0-0 4-4-1 6-1-2 8-0-1 8-3-2 4-5-2 7-2-0 5-1-0 3-1-0 8-3-1 12-2-0 8-4-1 13-5-0 101-41-17	Total 17-4-2-4 11-3-3-1 14-7-3-1 9-2-2-0 12-7-1 16-1-3 21-2-4 20-6-2 13-8-6 17-4-1 18-3-1 8-2-1 22-5-3 22-4-1 17-6-2 28-8-1
Total SCORING Year 2000-01 2001-02 2002-03 2003-04 2005-06 2006-07 2007-08 2008-09 2009-10 2010-11 2011-12 2012-13 2013-14 2014-15 2015-16 2016-17 Total	59-196-42 3 GOALS * Home 8-4-2-0 6-2-2-1 5-1-1-1 6-4-1-0 4-2-0 7-2-3 6-1-2 9-2-1 7-3-4 9-2-4 4-4-1 2-0-2 3-4-2 5-2-1 3-5-1 7-2-0	Road 2-2-0-0 4-3-1-1 1-2-1-0 3-5-1-1 5-6-1 5-2-1 4-1-2 2-4-2 3-7-3 9-2-1 3-3-0 7-1-1 5-2-1 8-3-2 3-1-0 10-4-1 74-48-20	70tal 10-6-2-0 10-5-3-2 6-3-2-1 9-9-2-1 9-8-1 12-4-4 10-2-4 11-6-3 10-10-7 18-4-5 7-7-1 9-1-3 8-6-3 13-5-3 6-6-1 17-6-1 165-88-49	Total ALLOWIN Year 2000-01 2001-02 2002-03 2003-04 2005-06 2006-07 2007-08 2008-09 2009-10 2010-11 2011-12 2012-13 2013-14 2014-15 2015-16 2016-17 Total	238-26-24 IG 3 GOALS *	Road 0-8-0-2 0-6-1-0 0-6-1-1 1-6-1-0 1-6-2 2-6-0 3-11-0 3-7-1 2-3-0 4-3-3 2-2-2 2-3-0 4-4-1 5-5-1 1-4-1 4-3-1 34-83-18	Total 1-11-2-4 2-12-3-1 2-10-2-2 3-9-2-1 8-11-2 4-12-1 5-13-2 9-11-2 4-7-1 8-8-4 5-7-3 4-6-0 8-10-3 11-7-1 7-8-4 6-7-2	Total LEADING Year 2000-01 2001-02 2002-03 2003-04 2005-06 2006-07 2007-08 2008-09 2009-10 2010-11 2011-12 2012-13 2013-14 2014-15 2015-16 2016-17 Total	96-173-38 AFTER 1ST PI Home 11-1-0-2 6-3-3-0 11-1-2-0 8-1-2-0 8-3-0 10-0-1 13-2-3 12-3-0 9-3-4 10-2-1 13-2-1 5-1-1 14-2-2 10-2-1 15-3-1	80-250-37 Road 6-3-2-2 5-0-0-1 3-6-1-1 1-1-0-0 4-4-1 6-1-2 8-0-1 8-3-2 4-5-2 7-2-0 5-1-0 3-1-0 8-3-1 12-2-0 8-4-1 13-5-0 101-41-17	Total 17-4-2-4 11-3-3-1 14-7-3-1 9-2-2-0 12-7-1 16-1-3 21-2-4 20-6-2 13-8-6 17-4-1 18-3-1 8-2-1 22-5-3 22-4-1 17-6-2 28-8-1
Total SCORING Year 2000-01 2001-02 2002-03 2003-04 2005-06 2006-07 2007-08 2008-09 2009-10 2010-11 2011-12 2012-13 2013-14 2014-15 2015-16 2016-17 Total SCORING Year 2000-01	59-196-42 3 GOALS * Home 8-4-2-0 6-2-2-1 5-1-1-1 6-4-1-0 4-2-0 7-2-3 6-1-2 9-2-1 7-3-4 9-2-4 4-4-1 2-0-2 3-4-2 5-2-1 3-5-1 7-2-0 91-40-29 4 GOALS OR N Home 7-0-0-0	Road 2-2-0-0 4-3-1-1 1-2-1-0 3-5-1-1 5-6-1 5-2-1 4-1-2 2-4-2 3-7-3 9-2-1 3-3-0 7-1-1 5-2-1 8-3-2 3-1-0 10-4-1 74-48-20 40RE * Road 5-0-0-1	70tal 10-6-2-0 10-5-3-2 6-3-2-1 9-9-2-1 9-8-1 12-4-4 10-2-4 11-6-3 10-10-7 18-4-5 7-7-1 9-1-3 8-6-3 13-5-3 6-6-1 17-6-1 165-88-49	Total ALLOWIN Year 2000-01 2001-02 2002-03 2003-04 2005-06 2006-07 2007-08 2008-09 2009-10 2010-11 2011-12 2012-13 2013-14 2014-15 2015-16 2016-17 Total ALLOWIN Year 2000-01	238-26-24 IG 3 GOALS * Home 1-3-2-2 2-6-2-1 2-4-1-1 2-3-1-1 7-5-0 2-6-1 2-2-2 6-4-1 2-4-1 4-5-1 3-5-1 2-3-0 4-6-2 6-2-0 6-4-3 2-4-1 53-66-24 IG 4 GOALS OF Home 1-10-0-0	Road 0-8-0-2 0-6-1-0 0-6-1-1 1-6-1-0 1-6-2 2-6-0 3-11-0 3-7-1 2-3-0 4-3-3 2-2-2 2-3-0 4-4-1 5-5-1 1-4-1 4-3-1 34-83-18 R MORE * Road 2-13-0-1	Total 1-11-2-4 2-12-3-1 2-10-2-2 3-9-2-1 8-11-2 4-12-1 5-13-2 9-11-2 4-7-1 8-8-4 5-7-3 4-6-0 8-10-3 11-7-1 7-8-4 6-7-2 87-149-42 Total 3-23-0-1	Total LEADING Year 2000-01 2001-02 2002-03 2003-04 2005-06 2006-07 2007-08 2008-09 2009-10 2010-11 2011-12 2012-13 2013-14 2014-15 2015-16 2016-17 Total TIED AFTI Year 2000-01	96-173-38 AFTER 1ST PI Home 11-1-0-2 6-3-3-0 11-1-2-0 8-1-2-0 8-3-0 10-0-1 13-2-3 12-3-0 9-3-4 10-2-1 13-2-1 5-1-1 14-2-2 10-2-1 9-2-1 15-3-1 164-31-25 ER 1ST PERIO Home 6-7-1-1	80-250-37 ERIOD Road 6-3-2-2 5-0-0-1 3-6-1-1 1-1-0-0 4-4-1 6-1-2 8-0-1 8-3-2 4-5-2 7-2-0 5-1-0 3-1-0 8-3-1 12-2-0 8-4-1 13-5-0 101-41-17 Companies of the second of the	Total 17-4-2-4 11-3-3-1 14-7-3-1 9-2-2-0 12-7-1 16-1-3 21-2-4 20-6-2 13-8-6 17-4-1 18-3-1 8-2-1 22-5-3 22-4-1 17-6-2 28-8-1 265-72-42 Total 7-14-4-1
Total SCORING Year 2000-01 2001-02 2002-03 2003-04 2005-06 2006-07 2007-08 2008-09 2009-10 2010-11 2011-12 2012-13 2013-14 2014-15 2015-16 2016-17 Total SCORING Year 2000-01 2001-02	59-196-42 3 GOALS * Home 8-4-2-0 6-2-2-1 5-1-1-1 6-4-1-0 4-2-0 7-2-3 6-1-2 9-2-1 7-3-4 9-2-4 4-4-1 2-0-2 3-4-2 5-2-1 3-5-1 7-2-0 91-40-29 4 GOALS OR N Home 7-0-0-0 6-1-0-0	Road 2-2-0-0 4-3-1-1 1-2-1-0 3-5-1-1 5-6-1 5-2-1 4-1-2 2-4-2 3-7-3 9-2-1 3-3-0 7-1-1 5-2-1 8-3-2 3-1-0 10-4-1 74-48-20 40RE * Road 5-0-0-1 2-0-0-0	70tal 10-6-2-0 10-5-3-2 6-3-2-1 9-9-2-1 9-8-1 12-4-4 10-2-4 11-6-3 10-10-7 18-4-5 7-7-1 9-1-3 8-6-3 13-5-3 6-6-1 17-6-1 165-88-49	Total ALLOWIN Year 2000-01 2001-02 2002-03 2003-04 2005-06 2006-07 2007-08 2008-09 2009-10 2010-11 2011-12 2012-13 2013-14 2014-15 2015-16 2016-17 Total ALLOWIN Year 2000-01 2001-02	238-26-24 IG 3 GOALS * Home 1-3-2-2 2-6-2-1 2-4-1-1 2-3-1-1 7-5-0 2-6-1 2-2-2 6-4-1 2-4-1 4-5-1 3-5-1 2-3-0 4-6-2 6-2-0 6-4-3 2-4-1 53-66-24 IG 4 GOALS OF Home 1-10-0-0 2-11-0-1	Road 0-8-0-2 0-6-1-0 0-6-1-1 1-6-1-0 1-6-2 2-6-0 3-11-0 3-7-1 2-3-0 4-3-3 2-2-2 2-3-0 4-4-1 5-5-1 1-4-1 4-3-1 34-83-18 R MORE * Road 2-13-0-1 0-15-0-1	Total 1-11-2-4 2-12-3-1 2-10-2-2 3-9-2-1 8-11-2 4-12-1 5-13-2 9-11-2 4-7-1 8-8-4 5-7-3 4-6-0 8-10-3 11-7-1 7-8-4 6-7-2 87-149-42 Total 3-23-0-1 2-26-0-2	Total LEADING Year 2000-01 2001-02 2002-03 2003-04 2005-06 2006-07 2007-08 2008-09 2009-10 2010-11 2011-12 2012-13 2013-14 2014-15 2015-16 2016-17 Total TIED AFTI Year 2000-01 2001-02	96-173-38 AFTER 1ST PI Home 11-1-0-2 6-3-3-0 11-1-2-0 8-1-2-0 8-3-0 10-0-1 13-2-3 12-3-0 9-3-4 10-2-1 13-2-1 5-1-1 14-2-2 10-2-1 9-2-1 15-3-1 164-31-25 ER 1ST PERIO Home 6-7-1-1 6-2-2-4	80-250-37 ERIOD Road 6-3-2-2 5-0-0-1 3-6-1-1 1-1-0-0 4-4-1 6-1-2 8-0-1 8-3-2 4-5-2 7-2-0 5-1-0 3-1-0 8-3-1 12-2-0 8-4-1 13-5-0 101-41-17 D Road 1-7-3-0 3-12-2-0	Total 17-4-2-4 11-3-3-1 14-7-3-1 9-2-2-0 12-7-1 16-1-3 21-2-4 20-6-2 13-8-6 17-4-1 18-3-1 8-2-1 22-5-3 22-4-1 17-6-2 28-8-1 265-72-42 Total 7-14-4-1 9-14-4-4
Total SCORING Year 2000-01 2001-02 2002-03 2003-04 2005-06 2006-07 2007-08 2008-09 2010-11 2011-12 2012-13 2013-14 2014-15 2015-16 2016-17 Total SCORING Year 2000-01 2001-02 2002-03	59-196-42 3 GOALS * Home 8-4-2-0 6-2-2-1 5-1-1-1 6-4-1-0 4-2-0 7-2-3 6-1-2 9-2-1 7-3-4 9-2-4 4-4-1 2-0-2 3-4-2 5-2-1 3-5-1 7-2-0 91-40-29 4 GOALS OR N Home 7-0-0-0 6-1-0-0 11-1-2-0	Road 2-2-0-0 4-3-1-1 1-2-1-0 3-5-1-1 5-6-1 5-2-1 4-1-2 2-4-2 3-7-3 9-2-1 3-3-0 7-1-1 5-2-1 8-3-2 3-1-0 10-4-1 74-48-20 40RE * Road 5-0-0-1 2-0-0-0 5-5-0-0	70tal 10-6-2-0 10-5-3-2 6-3-2-1 9-9-2-1 9-8-1 12-4-4 10-2-4 11-6-3 10-10-7 18-4-5 7-7-1 9-1-3 8-6-3 13-5-3 6-6-1 17-6-1 165-88-49	Total ALLOWIN Year 2000-01 2001-02 2002-03 2003-04 2005-06 2006-07 2007-08 2008-09 2009-10 2010-11 2011-12 2012-13 2013-14 2014-15 2015-16 2016-17 Total ALLOWIN Year 2000-01 2001-02 2002-03	238-26-24 IG 3 GOALS * Home 1-3-2-2 2-6-2-1 2-4-1-1 2-3-1-1 7-5-0 2-6-1 2-2-2 6-4-1 2-4-1 4-5-1 3-5-1 2-3-0 4-6-2 6-2-0 6-4-3 2-4-1 53-66-24 IG 4 GOALS OF Home 1-10-0-0 2-11-0-1 1-8-2-1	Road 0-8-0-2 0-6-1-0 0-6-1-1 1-6-1-0 1-6-2 2-6-0 3-11-0 3-7-1 2-3-0 4-3-3 2-2-2 2-3-0 4-4-1 5-5-1 1-4-1 4-3-1 34-83-18 R MORE * Road 2-13-0-1 0-15-0-1 1-21-0-0	Total 1-11-2-4 2-12-3-1 2-10-2-2 3-9-2-1 8-11-2 4-12-1 5-13-2 9-11-2 4-7-1 8-8-4 5-7-3 4-6-0 8-10-3 11-7-1 7-8-4 6-7-2 87-149-42 Total 3-23-0-1 2-26-0-2 2-29-2-1	Total LEADING Year 2000-01 2001-02 2002-03 2003-04 2005-06 2006-07 2007-08 2008-09 2009-10 2010-11 2011-12 2012-13 2013-14 2014-15 2015-16 2016-17 Total TIED AFTI Year 2000-01 2001-02 2002-03	96-173-38 AFTER 1ST PI Home 11-1-0-2 6-3-3-0 11-1-2-0 8-1-2-0 8-3-0 10-0-1 13-2-3 12-3-0 9-3-4 10-2-1 13-2-1 5-1-1 14-2-2 10-2-1 9-2-1 15-3-1 164-31-25 ER 1ST PERIO Home 6-7-1-1 6-2-2-4 5-4-1-0	80-250-37 Road 6-3-2-2 5-0-0-1 3-6-1-1 1-1-0-0 4-4-1 6-1-2 8-0-1 8-3-2 4-5-2 7-2-0 5-1-0 3-1-0 8-3-1 12-2-0 8-4-1 13-5-0 101-41-17 Road 1-7-3-0 3-12-2-0 6-5-2-0	Total 17-4-2-4 11-3-3-1 14-7-3-1 9-2-2-0 12-7-1 16-1-3 21-2-4 20-6-2 13-8-6 17-4-1 18-3-1 8-2-1 22-5-3 22-4-1 17-6-2 28-8-1 265-72-42 Total 7-14-4-1 9-14-4-4 11-9-3-0
Total SCORING Year 2000-01 2001-02 2002-03 2003-04 2005-06 2006-07 2007-08 2008-09 2010-11 2011-12 2012-13 2013-14 2014-15 2015-16 2016-17 Total SCORING Year 2000-01 2001-02 2002-03 2003-04	59-196-42 3 GOALS * Home 8-4-2-0 6-2-2-1 5-1-1-1 6-4-1-0 4-2-0 7-2-3 6-1-2 9-2-1 7-3-4 9-2-4 4-4-1 2-0-2 3-4-2 5-2-1 3-5-1 7-2-0 91-40-29 4 GOALS OR N Home 7-0-0-0 6-1-0-0 11-1-2-0 6-1-1-0	Road 2-2-0-0 4-3-1-1 1-2-1-0 3-5-1-1 5-6-1 5-2-1 4-1-2 2-4-2 3-7-3 9-2-1 3-3-0 7-1-1 5-2-1 8-3-2 3-1-0 10-4-1 74-48-20 40RE * Road 5-0-0-1 2-0-0-0 5-5-0-0 4-0-0-0	70tal 10-6-2-0 10-5-3-2 6-3-2-1 9-9-2-1 9-8-1 12-4-4 10-2-4 11-6-3 10-10-7 18-4-5 7-7-1 9-1-3 8-6-3 13-5-3 6-6-1 17-6-1 165-88-49 Total 12-0-0-1 8-1-0-0 16-6-2-0 10-1-1-0	Total ALLOWIN Year 2000-01 2001-02 2002-03 2003-04 2005-06 2006-07 2007-08 2008-09 2009-10 2010-11 2011-12 2012-13 2013-14 2014-15 2015-16 2016-17 Total ALLOWIN Year 2000-01 2001-02 2002-03 2003-04	238-26-24 IG 3 GOALS * Home 1-3-2-2 2-6-2-1 2-4-1-1 2-3-1-1 7-5-0 2-6-1 2-2-2 6-4-1 2-4-1 4-5-1 3-5-1 2-3-0 4-6-2 6-2-0 6-4-3 2-4-1 53-66-24 IG 4 GOALS OF Home 1-10-0-0 2-11-0-1 1-8-2-1 1-11-1-0	Road 0-8-0-2 0-6-1-0 0-6-1-1 1-6-1-0 1-6-2 2-6-0 3-11-0 3-7-1 2-3-0 4-3-3 2-2-2 2-3-0 4-4-1 5-5-1 1-4-1 4-3-1 34-83-18 R MORE * Road 2-13-0-1 0-15-0-1 1-21-0-0 1-17-0-1	Total 1-11-2-4 2-12-3-1 2-10-2-2 3-9-2-1 8-11-2 4-12-1 5-13-2 9-11-2 4-7-1 8-8-4 5-7-3 4-6-0 8-10-3 11-7-1 7-8-4 6-7-2 87-149-42 Total 3-23-0-1 2-26-0-2 2-29-2-1 2-28-1-1	Total LEADING Year 2000-01 2001-02 2002-03 2003-04 2005-06 2006-07 2007-08 2008-09 2009-10 2010-11 2011-12 2012-13 2013-14 2014-15 2015-16 2016-17 Total TIED AFTI Year 2000-01 2001-02 2002-03 2003-04	96-173-38 AFTER 1ST PI Home 11-1-0-2 6-3-3-0 11-1-2-0 8-1-2-0 8-3-0 10-0-1 13-2-3 12-3-0 9-3-4 10-2-1 13-2-1 15-1-1 14-2-2 10-2-1 9-2-1 15-3-1 164-31-25 ER 1ST PERIO Home 6-7-1-1 6-2-2-4 5-4-1-0 6-9-1-1	80-250-37 ERIOD Road 6-3-2-2 5-0-0-1 3-6-1-1 1-1-0-0 4-4-1 6-1-2 8-0-1 8-3-2 4-5-2 7-2-0 5-1-0 3-1-0 8-3-1 12-2-0 8-4-1 13-5-0 101-41-17 D Road 1-7-3-0 3-12-2-0 6-5-2-0 3-14-3-2	Total 17-4-2-4 11-3-3-1 14-7-3-1 9-2-2-0 12-7-1 16-1-3 21-2-4 20-6-2 13-8-6 17-4-1 18-3-1 8-2-1 22-5-3 22-4-1 17-6-2 28-8-1 265-72-42 Total 7-14-4-1 9-14-4-1 11-9-3-0 9-23-4-3
Total SCORING Year 2000-01 2001-02 2002-03 2003-04 2005-06 2006-07 2007-08 2008-09 2009-10 2010-11 2011-12 2012-13 2013-14 2014-15 2015-16 2016-17 Total SCORING Year 2000-01 2001-02 2002-03 2003-04 2005-06	59-196-42 3 GOALS * Home 8-4-2-0 6-2-2-1 5-1-1-1 6-4-1-0 4-2-0 7-2-3 6-1-2 9-2-1 7-3-4 9-2-4 4-4-1 2-0-2 3-4-2 5-2-1 3-5-1 7-2-0 91-40-29 4 GOALS OR N Home 7-0-0-0 6-1-0-0 11-1-2-0 6-1-1-0 17-1-0	Road 2-2-0-0 4-3-1-1 1-2-1-0 3-5-1-1 5-6-1 5-2-1 4-1-2 2-4-2 3-7-3 9-2-1 3-3-0 7-1-1 5-2-1 8-3-2 3-1-0 10-4-1 74-48-20 40RE * Road 5-0-0-1 2-0-0-0 5-5-0-0 4-0-0-0 5-1-1	70tal 10-6-2-0 10-5-3-2 6-3-2-1 9-9-2-1 9-8-1 12-4-4 10-2-4 11-6-3 10-10-7 18-4-5 7-7-1 9-1-3 8-6-3 13-5-3 6-6-1 17-6-1 165-88-49 Total 12-0-0-1 8-1-0-0 16-6-2-0 10-1-1-0 22-2-1	Total ALLOWIN Year 2000-01 2001-02 2002-03 2003-04 2005-06 2006-07 2007-08 2008-09 2009-10 2010-11 2011-12 2012-13 2013-14 2014-15 2015-16 2016-17 Total ALLOWIN Year 2000-01 2001-02 2002-03 2003-04 2005-06	238-26-24 16 3 GOALS * Home 1-3-2-2 2-6-2-1 2-4-1-1 2-3-1-1 7-5-0 2-6-1 2-2-2 6-4-1 2-4-1 4-5-1 3-5-1 2-3-0 4-6-2 6-2-0 6-4-3 2-4-1 53-66-24 16 4 GOALS OF Home 1-10-0-0 2-11-0-1 1-8-2-1 1-11-1-0 4-12-0	Road 0-8-0-2 0-6-1-0 0-6-1-1 1-6-1-0 1-6-2 2-6-0 3-11-0 3-7-1 2-3-0 4-3-3 2-2-2 2-3-0 4-4-1 5-5-1 1-4-1 4-3-1 34-83-18 R MORE * Road 2-13-0-1 0-15-0-1 1-21-0-0 1-17-0-1 2-16-2	Total 1-11-2-4 2-12-3-1 2-10-2-2 3-9-2-1 8-11-2 4-12-1 5-13-2 9-11-2 4-7-1 8-8-4 5-7-3 4-6-0 8-10-3 11-7-1 7-8-4 6-7-2 87-149-42 Total 3-23-0-1 2-26-0-2 2-29-2-1 2-28-1-1 6-28-2	Total LEADING Year 2000-01 2001-02 2002-03 2003-04 2005-06 2006-07 2007-08 2008-09 2009-10 2010-11 2011-12 2012-13 2013-14 2014-15 2015-16 2016-17 Total TIED AFTI Year 2000-01 2001-02 2002-03 2003-04 2005-06	96-173-38 AFTER 1ST PI Home 11-1-0-2 6-3-3-0 11-1-2-0 8-1-2-0 8-3-0 10-0-1 13-2-3 12-3-0 9-3-4 10-2-1 13-2-1 15-1-1 14-2-2 10-2-1 9-2-1 15-3-1 164-31-25 ER 1ST PERIO Home 6-7-1-1 6-2-2-4 5-4-1-0 6-9-1-1 10-8-0	80-250-37 ERIOD Road 6-3-2-2 5-0-0-1 3-6-1-1 1-1-0-0 4-4-1 6-1-2 8-0-1 8-3-2 4-5-2 7-2-0 5-1-0 3-1-0 8-3-1 12-2-0 8-4-1 13-5-0 101-41-17 D Road 1-7-3-0 3-12-2-0 6-5-2-0 3-14-3-2 4-10-1	Total 17-4-2-4 11-3-3-1 14-7-3-1 9-2-2-0 12-7-1 16-1-3 21-2-4 20-6-2 13-8-6 17-4-1 18-3-1 8-2-1 22-5-3 22-4-1 17-6-2 28-8-1 265-72-42 Total 7-14-4-1 9-14-4-4 11-9-3-0 9-23-4-3 14-18-1
Total SCORING Year 2000-01 2001-02 2002-03 2003-04 2005-06 2006-07 2007-08 2008-09 2010-11 2011-12 2012-13 2013-14 2014-15 2015-16 2016-17 Total SCORING Year 2000-01 2001-02 2002-03 2003-04	59-196-42 3 GOALS * Home 8-4-2-0 6-2-2-1 5-1-1-1 6-4-1-0 4-2-0 7-2-3 6-1-2 9-2-1 7-3-4 9-2-4 4-4-1 2-0-2 3-4-2 5-2-1 3-5-1 7-2-0 91-40-29 4 GOALS OR N Home 7-0-0-0 6-1-0-0 11-1-2-0 6-1-1-0	Road 2-2-0-0 4-3-1-1 1-2-1-0 3-5-1-1 5-6-1 5-2-1 4-1-2 2-4-2 3-7-3 9-2-1 3-3-0 7-1-1 5-2-1 8-3-2 3-1-0 10-4-1 74-48-20 40RE * Road 5-0-0-1 2-0-0-0 5-5-0-0 4-0-0-0	70tal 10-6-2-0 10-5-3-2 6-3-2-1 9-9-2-1 9-8-1 12-4-4 10-2-4 11-6-3 10-10-7 18-4-5 7-7-1 9-1-3 8-6-3 13-5-3 6-6-1 17-6-1 165-88-49 70tal 12-0-0-1 8-1-0-0 16-6-2-0 10-1-1-0 22-2-1 17-4-2 18-0-2	Total ALLOWIN Year 2000-01 2001-02 2002-03 2003-04 2005-06 2006-07 2007-08 2008-09 2009-10 2010-11 2011-12 2012-13 2013-14 2014-15 2015-16 2016-17 Total ALLOWIN Year 2000-01 2001-02 2002-03 2003-04 2005-06 2006-07 2007-08	238-26-24 IG 3 GOALS * Home 1-3-2-2 2-6-2-1 2-4-1-1 2-3-1-1 7-5-0 2-6-1 2-2-2 6-4-1 2-4-1 4-5-1 3-5-1 2-3-0 4-6-2 6-2-0 6-4-3 2-4-1 53-66-24 IG 4 GOALS OF Home 1-10-0-0 2-11-0-1 1-8-2-1 1-11-1-0	Road 0-8-0-2 0-6-1-0 0-6-1-1 1-6-1-0 1-6-2 2-6-0 3-11-0 3-7-1 2-3-0 4-3-3 2-2-2 2-3-0 4-4-1 5-5-1 1-4-1 4-3-1 34-83-18 R MORE * Road 2-13-0-1 0-15-0-1 1-21-0-0 1-17-0-1 2-16-2 3-11-3 1-7-3	Total 1-11-2-4 2-12-3-1 2-10-2-2 3-9-2-1 8-11-2 4-12-1 5-13-2 9-11-2 4-7-1 8-8-4 5-7-3 4-6-0 8-10-3 11-7-1 7-8-4 6-7-2 87-149-42 Total 3-23-0-1 2-26-0-2 2-29-2-1 2-28-1-1 6-28-2 5-24-6 3-17-6	Total LEADING Year 2000-01 2001-02 2002-03 2003-04 2005-06 2006-07 2007-08 2008-09 2009-10 2010-11 2011-12 2012-13 2013-14 2014-15 2015-16 2016-17 Total TIED AFTI Year 2000-01 2001-02 2002-03 2003-04	96-173-38 AFTER 1ST PI Home 11-1-0-2 6-3-3-0 11-1-2-0 8-1-2-0 8-3-0 10-0-1 13-2-3 12-3-0 9-3-4 10-2-1 13-2-1 5-1-1 14-2-2 10-2-1 9-2-1 15-3-1 164-31-25 ER 1ST PERIO Home 6-7-1-1 6-2-2-4 5-4-1-0 6-9-1-1 10-8-0 6-8-2 6-4-3	80-250-37 ERIOD Road 6-3-2-2 5-0-0-1 3-6-1-1 1-1-0-0 4-4-1 6-1-2 8-0-1 8-3-2 4-5-2 7-2-0 5-1-0 3-1-0 8-3-1 12-2-0 8-4-1 13-5-0 101-41-17 D Road 1-7-3-0 3-12-2-0 6-5-2-0 3-14-3-2 4-10-1 8-5-1 3-10-3	Total 17-4-2-4 11-3-3-1 14-7-3-1 9-2-2-0 12-7-1 16-1-3 21-2-4 20-6-2 13-8-6 17-4-1 18-3-1 8-2-1 22-5-3 22-4-1 17-6-2 28-8-1 265-72-42 Total 7-14-4-1 9-14-4-4 11-9-3-0 9-23-4-3 14-18-1 14-13-3 9-14-6
Total SCORING Year 2000-01 2001-02 2002-03 2003-04 2005-06 2006-07 2007-08 2008-09 2010-11 2011-12 2012-13 2013-14 2014-15 2015-16 2016-17 Total SCORING Year 2000-01 2001-02 2002-03 2003-04 2005-06 2006-07 2007-08 2008-09	59-196-42 3 GOALS * Home 8-4-2-0 6-2-2-1 5-1-1-1 6-4-1-0 4-2-0 7-2-3 6-1-2 9-2-1 7-3-4 9-2-4 4-4-1 2-0-2 3-4-2 5-2-1 3-5-1 7-2-0 91-40-29 4 GOALS OR N Home 7-0-0-0 6-1-0-0 11-1-2-0 6-1-1-0 17-1-0 8-4-0 10-0-1 11-0-0	Road 2-2-0-0 4-3-1-1 1-2-1-0 3-5-1-1 5-6-1 5-2-1 4-1-2 2-4-2 3-7-3 9-2-1 3-3-0 7-1-1 5-2-1 8-3-2 3-1-0 10-4-1 74-48-20 40RE * Road 5-0-0-1 2-0-0-0 5-5-0-0 4-0-0-0 5-1-1 9-0-2 8-0-1 10-0-3	70tal 10-6-2-0 10-5-3-2 6-3-2-1 9-9-2-1 9-8-1 12-4-4 10-2-4 11-6-3 10-10-7 18-4-5 7-7-1 9-1-3 8-6-3 13-5-3 6-6-1 17-6-1 165-88-49 Total 12-0-0-1 8-1-0-0 16-6-2-0 10-1-1-0 22-2-1 17-4-2 18-0-2 21-0-3	Total ALLOWIN Year 2000-01 2001-02 2002-03 2003-04 2005-06 2006-07 2007-08 2008-09 2010-11 2011-12 2012-13 2013-14 2014-15 2015-16 2016-17 Total ALLOWIN Year 2000-01 2001-02 2002-03 2003-04 2005-06 2006-07 2007-08 2008-09	238-26-24 IG 3 GOALS * Home 1-3-2-2 2-6-2-1 2-4-1-1 2-3-1-1 7-5-0 2-6-1 2-2-2 6-4-1 2-4-1 4-5-1 3-5-1 2-3-0 4-6-2 6-2-0 6-4-3 2-4-1 53-66-24 IG 4 GOALS OF Home 1-10-0-0 2-11-0-1 1-8-2-1 1-11-1-0 4-12-0 2-13-3 2-10-3 2-8-1	Road 0-8-0-2 0-6-1-0 0-6-1-1 1-6-1-0 1-6-2 2-6-0 3-11-0 3-7-1 2-3-0 4-3-3 2-2-2 2-3-0 4-4-1 5-5-1 1-4-1 4-3-1 34-83-18 R MORE * Road 2-13-0-1 0-15-0-1 1-21-0-0 1-17-0-1 2-16-2 3-11-3 1-7-3 2-9-5	Total 1-11-2-4 2-12-3-1 2-10-2-2 3-9-2-1 8-11-2 4-12-1 5-13-2 9-11-2 4-7-1 8-8-4 5-7-3 4-6-0 8-10-3 11-7-1 7-8-4 6-7-2 87-149-42 Total 3-23-0-1 2-26-0-2 2-29-2-1 2-28-1-1 6-28-2 5-24-6 3-17-6 4-17-6	Total LEADING Year 2000-01 2001-02 2002-03 2003-04 2005-06 2006-07 2007-08 2008-09 2010-11 2011-12 2012-13 2013-14 2014-15 2015-16 2016-17 Total TIED AFTI Year 2000-01 2001-02 2002-03 2003-04 2005-06 2006-07 2007-08 2008-09	96-173-38 AFTER 1ST PI Home 11-1-0-2 6-3-3-0 11-1-2-0 8-1-2-0 8-3-0 10-0-1 13-2-3 12-3-0 9-3-4 10-2-1 13-2-1 5-1-1 14-2-2 10-2-1 9-2-1 15-3-1 164-31-25 ER 1ST PERIO Home 6-7-1-1 6-2-2-4 5-4-1-0 6-9-1-1 10-8-0 6-8-2 6-4-3 11-3-2	80-250-37 Road 6-3-2-2 5-0-0-1 3-6-1-1 1-1-0-0 4-4-1 6-1-2 8-0-1 8-3-2 4-5-2 7-2-0 5-1-0 3-1-0 8-3-1 12-2-0 8-4-1 13-5-0 101-41-17 Road 1-7-3-0 3-12-2-0 6-5-2-0 3-14-3-2 4-10-1 8-5-1 3-10-3 5-9-4	Total 17-4-2-4 11-3-3-1 14-7-3-1 9-2-2-0 12-7-1 16-1-3 21-2-4 20-6-2 13-8-6 17-4-1 18-3-1 8-2-1 22-5-3 22-4-1 17-6-2 28-8-1 265-72-42 Total 7-14-4-1 9-14-4-4 11-9-3-0 9-23-4-3 14-18-1 14-13-3 9-14-6 16-12-6
Total SCORING Year 2000-01 2001-02 2002-03 2003-04 2005-06 2006-07 2007-08 2008-09 2010-11 2011-12 2012-13 2013-14 2014-15 2015-16 2016-17 Total SCORING Year 2000-01 2001-02 2002-03 2003-04 2005-06 2006-07 2007-08 2008-09 2009-10	59-196-42 3 GOALS * Home 8-4-2-0 6-2-2-1 5-1-1-1 6-4-1-0 4-2-0 7-2-3 6-1-2 9-2-1 7-3-4 9-2-4 4-4-1 2-0-2 3-4-2 5-2-1 3-5-1 7-2-0 91-40-29 4 GOALS OR N Home 7-0-0-0 6-1-1-0 11-1-2-0 6-1-1-0 17-1-0 8-4-0 10-0-1 11-0-0 7-1-1	Road 2-2-0-0 4-3-1-1 1-2-1-0 3-5-1-1 5-6-1 5-6-1 4-1-2 2-4-2 3-7-3 9-2-1 3-3-0 7-1-1 5-2-1 8-3-2 3-1-0 10-4-1 74-48-20 40RE * Road 5-0-0-1 2-0-0-0 5-5-0-0 4-0-0-0 5-1-1 9-0-2 8-0-1 10-0-3 8-2-0	70tal 10-6-2-0 10-5-3-2 6-3-2-1 9-9-2-1 9-8-1 12-4-4 10-2-4 11-6-3 10-10-7 18-4-5 7-7-1 9-1-3 8-6-3 13-5-3 6-6-1 17-6-1 165-88-49 Total 12-0-0-1 8-1-0-0 16-6-2-0 10-1-1-0 22-2-1 17-4-2 18-0-2 21-0-3 15-3-1	Total ALLOWIN Year 2000-01 2001-02 2002-03 2003-04 2005-06 2006-07 2007-08 2008-09 2009-10 2010-11 2011-12 2012-13 2013-14 2014-15 2015-16 2016-17 Total ALLOWIN Year 2000-01 2001-02 2002-03 2003-04 2005-06 2006-07 2007-08 2008-09 2009-10	238-26-24 IG 3 GOALS * Home 1-3-2-2 2-6-2-1 2-4-1-1 2-3-1-1 7-5-0 2-6-1 2-2-2 6-4-1 2-4-1 4-5-1 3-5-1 2-3-0 4-6-2 6-2-0 6-4-3 2-4-1 53-66-24 IG 4 GOALS OF Home 1-10-0-0 2-11-0-1 1-8-2-1 1-11-1-0 4-12-0 2-13-3 2-8-1 0-8-5	Road 0-8-0-2 0-6-1-0 0-6-1-1 1-6-1-0 1-6-2 2-6-0 3-11-0 3-7-1 2-3-0 4-3-3 2-2-2 2-3-0 4-4-1 5-5-1 1-4-1 4-3-1 34-83-18 R MORE * Road 2-13-0-1 0-15-0-1 1-21-0-0 1-17-0-1 2-16-2 3-11-3 1-7-3 2-9-5 2-16-3	Total 1-11-2-4 2-12-3-1 2-10-2-2 3-9-2-1 8-11-2 4-12-1 5-13-2 9-11-2 4-7-1 8-8-4 5-7-3 4-6-0 8-10-3 11-7-1 7-8-4 6-7-2 87-149-42 Total 3-23-0-1 2-26-0-2 2-29-2-1 2-28-1-1 6-28-2 5-24-6 3-17-6 4-17-6 2-24-8	Total LEADING Year 2000-01 2001-02 2002-03 2003-04 2005-06 2006-07 2007-08 2008-09 2009-10 2010-11 2011-12 2012-13 2013-14 2014-15 2015-16 2016-17 Total TIED AFTI Year 2000-01 2001-02 2002-03 2003-04 2005-06 2006-07 2007-08 2008-09 2009-10	96-173-38 AFTER 1ST PI Home 11-1-0-2 6-3-3-0 11-1-2-0 8-1-2-0 8-3-0 10-0-1 13-2-3 12-3-0 9-3-4 10-2-1 13-2-1 15-1-1 14-2-2 10-2-1 15-3-1 164-31-25 ER 1ST PERIO Home 6-7-1-1 6-2-2-4 5-4-1-0 6-9-1-1 10-8-0 6-8-2 6-4-3 11-3-2 8-3-3	80-250-37 ERIOD Road 6-3-2-2 5-0-0-1 3-6-1-1 1-1-0-0 4-4-1 6-1-2 8-0-1 8-3-2 4-5-2 7-2-0 5-1-0 3-1-0 8-3-1 12-2-0 8-4-1 13-5-0 101-41-17 D Road 1-7-3-0 3-12-2-0 6-5-2-0 3-14-3-2 4-10-1 8-5-1 3-10-3 5-9-4 6-6-1	Total 17-4-2-4 11-3-3-1 14-7-3-1 9-2-2-0 12-7-1 16-1-3 21-2-4 20-6-2 13-8-6 17-4-1 18-3-1 8-2-1 22-5-3 22-4-1 17-6-2 28-8-1 265-72-42 Total 7-14-4-1 9-14-4-1 11-9-3-0 9-23-4-3 14-18-1 14-13-3 9-14-6 16-12-6 14-9-4
Total SCORING Year 2000-01 2001-02 2002-03 2003-04 2005-06 2006-07 2007-08 2008-09 2010-11 2011-12 2012-13 2013-14 2014-15 2015-16 2016-17 Total SCORING Year 2000-01 2001-02 2002-03 2003-04 2005-06 2006-07 2007-08 2008-09 2009-10 2010-11	59-196-42 3 GOALS * Home 8-4-2-0 6-2-2-1 5-1-1-1 6-4-1-0 4-2-0 7-2-3 6-1-2 9-2-1 7-3-4 9-2-4 4-4-1 2-0-2 3-4-2 5-2-1 3-5-1 7-2-0 91-40-29 4 GOALS OR N Home 7-0-0-0 6-1-0-0 11-1-2-0 6-1-1-0 17-1-0 8-4-0 10-0-1 110-0 7-1-1 6-2-0	Road 2-2-0-0 4-3-1-1 1-2-1-0 3-5-1-1 5-6-1 5-6-1 5-2-1 4-1-2 2-4-2 3-7-3 9-2-1 3-3-0 7-1-1 5-2-1 8-3-2 3-1-0 10-4-1 74-48-20 4ORE * Road 5-0-0-1 2-0-0-0 5-5-0-0 4-0-0-0 5-5-0-0 4-0-0-0 5-1-1 9-0-2 8-0-1 10-0-3 8-2-0 7-1-3	70tal 10-6-2-0 10-5-3-2 6-3-2-1 9-9-2-1 9-8-1 12-4-4 10-2-4 11-6-3 10-10-7 18-4-5 7-7-1 9-1-3 8-6-3 13-5-3 6-6-1 17-6-1 165-88-49 Total 12-0-0-1 8-1-0-0 16-6-2-0 10-1-1-0 22-2-1 17-4-2 18-0-2 21-0-3 15-3-1 13-3-3	Total ALLOWIN Year 2000-01 2001-02 2002-03 2003-04 2005-06 2006-07 2007-08 2008-09 2009-10 2010-11 2011-12 2012-13 2013-14 2014-15 2015-16 2016-17 Total ALLOWIN Year 2000-01 2001-02 2002-03 2003-04 2005-06 2006-07 2007-08 2008-09 2009-10 2010-11	238-26-24 IG 3 GOALS * Home 1-3-2-2 2-6-2-1 2-4-1-1 2-3-1-1 7-5-0 2-6-1 2-2-2 6-4-1 2-4-1 4-5-1 3-5-1 2-3-0 4-6-2 6-2-0 6-4-3 2-4-1 53-66-24 IG 4 GOALS OF Home 1-10-0-0 2-11-0-1 1-8-2-1 1-11-1-0 4-12-0 2-13-3 2-8-1 0-8-5 0-11-4	Road 0-8-0-2 0-6-1-0 0-6-1-1 1-6-1-0 1-6-2 2-6-0 3-11-0 3-7-1 2-3-0 4-3-3 2-2-2 2-3-0 4-4-1 5-5-1 1-4-1 4-3-1 34-83-18 R MORE * Road 2-13-0-1 0-15-0-1 1-21-0-0 1-17-0-1 2-16-2 3-11-3 1-7-3 2-9-5 2-16-3 1-13-4	Total 1-11-2-4 2-12-3-1 2-10-2-2 3-9-2-1 8-11-2 4-12-1 5-13-2 9-11-2 4-7-1 8-8-4 5-7-3 4-6-0 8-10-3 11-7-1 7-8-4 6-7-2 87-149-42 Total 3-23-0-1 2-26-0-2 2-29-2-1 2-28-1-1 6-28-2 5-24-6 3-17-6 4-17-6 2-24-8 1-24-8	Total LEADING Year 2000-01 2001-02 2002-03 2003-04 2005-06 2006-07 2007-08 2008-09 2009-10 2010-11 2011-12 2012-13 2013-14 2014-15 2015-16 2016-17 Total TIED AFTI Year 2000-01 2001-02 2002-03 2003-04 2005-06 2006-07 2007-08 2008-09 2009-10 2010-11	96-173-38 AFTER 1ST PI Home 11-1-0-2 6-3-3-0 11-1-2-0 8-1-2-0 8-3-0 10-0-1 13-2-3 12-3-0 9-3-4 10-2-1 13-2-1 5-1-1 14-2-2 10-2-1 9-2-1 15-3-1 164-31-25 ER 1ST PERIO Home 6-7-1-1 6-2-2-4 5-4-1-0 6-9-1-1 10-8-0 6-8-2 6-4-3 11-3-2 8-3-3 4-6-2	80-250-37 ERIOD Road 6-3-2-2 5-0-0-1 3-6-1-1 1-1-0-0 4-4-1 6-1-2 8-0-1 8-3-2 4-5-2 7-2-0 5-1-0 3-1-0 8-3-1 12-2-0 8-4-1 13-5-0 101-41-17 D Road 1-7-3-0 3-12-2-0 6-5-2-0 3-14-3-2 4-10-1 8-5-1 3-10-3 5-9-4 6-6-1 5-3-4	Total 17-4-2-4 11-3-3-1 14-7-3-1 9-2-2-0 12-7-1 16-1-3 21-2-4 20-6-2 13-8-6 17-4-1 18-3-1 8-2-1 22-5-3 22-4-1 17-6-2 28-8-1 265-72-42 Total 7-14-4-1 9-14-4-4 11-9-3-0 9-23-4-3 14-18-1 14-13-3 9-14-6 16-12-6 14-9-4 9-9-6
Total SCORING Year 2000-01 2001-02 2002-03 2003-04 2005-06 2006-07 2007-08 2008-09 2010-11 2011-12 2012-13 2013-14 2014-15 2015-16 2016-17 Total SCORING Year 2000-01 2001-02 2002-03 2003-04 2005-06 2006-07 2007-08 2008-09 2009-10 2010-11 2011-12	59-196-42 3 GOALS * Home 8-4-2-0 6-2-2-1 5-1-1-1 6-4-1-0 4-2-0 7-2-3 6-1-2 9-2-1 7-3-4 9-2-4 4-4-1 2-0-2 3-4-2 5-2-1 3-5-1 7-2-0 91-40-29 4 GOALS OR N Home 7-0-0-0 6-1-0-0 11-1-2-0 6-1-1-0 17-1-0 8-4-0 10-0-1 11-0-0 7-1-1 6-2-0 10-0-0	Road 2-2-0-0 4-3-1-1 1-2-1-0 3-5-1-1 5-6-1 5-6-1 5-2-1 4-1-2 2-4-2 3-7-3 9-2-1 3-3-0 7-1-1 5-2-1 8-3-2 3-1-0 10-4-1 74-48-20 4ORE * Road 5-0-0-1 2-0-0-0 5-5-0-0 4-0-0-0 5-5-0-0 4-0-0-0 5-1-1 9-0-2 8-0-1 10-0-3 8-2-0 7-1-3 6-3-0	70tal 10-6-2-0 10-5-3-2 6-3-2-1 9-9-2-1 9-8-1 12-4-4 10-2-4 11-6-3 10-10-7 18-4-5 7-7-1 9-1-3 8-6-3 13-5-3 6-6-1 17-6-1 165-88-49 70tal 12-0-0-1 8-1-0-0 10-1-1-0 22-2-1 17-4-2 18-0-2 21-0-3 15-3-1 13-3-3 16-3-0	Total ALLOWIN Year 2000-01 2001-02 2002-03 2003-04 2005-06 2006-07 2007-08 2008-09 2009-10 2010-11 2011-12 2012-13 2013-14 2014-15 2015-16 2016-17 Total ALLOWIN Year 2000-01 2001-02 2002-03 2003-04 2005-06 2006-07 2007-08 2008-09 2009-10 2010-11 2011-12	238-26-24 16 3 GOALS * Home 1-3-2-2 2-6-2-1 2-4-1-1 2-3-1-1 7-5-0 2-6-1 2-2-2 6-4-1 4-5-1 3-5-1 2-3-0 4-6-2 6-2-0 6-4-3 2-4-1 53-66-24 16 4 GOALS OF Home 1-10-0-0 2-11-0-1 1-8-2-1 1-11-1-0 4-12-0 2-13-3 2-8-1 0-8-5 0-11-4 0-12-1	Road 0-8-0-2 0-6-1-0 0-6-1-1 1-6-1-0 1-6-2 2-6-0 3-11-0 3-7-1 2-3-0 4-3-3 2-2-2 2-3-0 4-4-1 5-5-1 1-4-1 4-3-1 34-83-18 R MORE * Road 2-13-0-1 0-15-0-1 1-21-0-0 1-17-0-1 2-16-2 3-11-3 1-7-3 2-9-5 2-16-3 1-13-4 0-21-0	Total 1-11-2-4 2-12-3-1 2-10-2-2 3-9-2-1 8-11-2 4-12-1 5-13-2 9-11-2 4-7-1 8-8-4 5-7-3 4-6-0 8-10-3 11-7-1 7-8-4 6-7-2 87-149-42 Total 3-23-0-1 2-26-0-2 2-29-2-1 2-28-1-1 6-28-2 5-24-6 3-17-6 4-17-6 2-24-8 1-24-8 0-33-1	Total LEADING Year 2000-01 2001-02 2002-03 2003-04 2005-06 2006-07 2007-08 2008-09 2009-10 2010-11 2011-12 2012-13 2013-14 2014-15 2015-16 2016-17 Total TIED AFTI Year 2000-01 2001-02 2002-03 2003-04 2005-06 2006-07 2007-08 2008-09 2009-10 2010-11 2011-12	96-173-38 AFTER 1ST PI Home 11-1-0-2 6-3-3-0 11-1-2-0 8-1-2-0 8-3-0 10-0-1 13-2-3 12-3-0 9-3-4 10-2-1 13-2-1 5-1-1 14-2-2 10-2-1 9-2-1 15-3-1 164-31-25 ER 1ST PERIO Home 6-7-1-1 6-2-2-4 5-4-1-0 6-9-1-1 10-8-0 6-8-2 6-4-3 11-3-2 8-3-3 4-6-2 3-11-1	80-250-37 ERIOD Road 6-3-2-2 5-0-0-1 3-6-1-1 1-1-0-0 4-4-1 6-1-2 8-0-1 8-3-2 4-5-2 7-2-0 5-1-0 3-1-0 8-3-1 12-2-0 8-4-1 13-5-0 101-41-17 D Road 1-7-3-0 3-12-2-0 6-5-2-0 3-14-3-2 4-10-1 8-5-1 3-10-3 5-9-4 6-6-1 5-3-4 5-10-3	Total 17-4-2-4 11-3-3-1 14-7-3-1 9-2-2-0 12-7-1 16-1-3 21-2-4 20-6-2 13-8-6 17-4-1 18-3-1 8-2-1 22-5-3 22-4-1 17-6-2 28-8-1 265-72-42 Total 7-14-4-1 9-14-4-4 11-9-3-0 9-23-4-3 14-13-3 9-14-6 16-12-6 14-9-4 9-9-6 8-21-4
Total SCORING Year 2000-01 2001-02 2002-03 2003-04 2005-06 2006-07 2007-08 2008-09 2010-11 2011-12 2012-13 2013-14 2014-15 2015-16 2016-17 Total SCORING Year 2000-01 2001-02 2002-03 2003-04 2005-06 2006-07 2007-08 2008-09 2009-10 2010-11	59-196-42 3 GOALS * Home 8-4-2-0 6-2-2-1 5-1-1-1 6-4-1-0 4-2-0 7-2-3 6-1-2 9-2-1 7-3-4 9-2-4 4-4-1 2-0-2 3-4-2 5-2-1 3-5-1 7-2-0 91-40-29 4 GOALS OR N Home 7-0-0-0 6-1-0-0 11-1-2-0 6-1-1-0 17-1-0 8-4-0 10-0-1 110-0 7-1-1 6-2-0	Road 2-2-0-0 4-3-1-1 1-2-1-0 3-5-1-1 5-6-1 5-6-1 5-2-1 4-1-2 2-4-2 3-7-3 9-2-1 3-3-0 7-1-1 5-2-1 8-3-2 3-1-0 10-4-1 74-48-20 4ORE * Road 5-0-0-1 2-0-0-0 5-5-0-0 4-0-0-0 5-5-0-0 4-0-0-0 5-1-1 9-0-2 8-0-1 10-0-3 8-2-0 7-1-3	70tal 10-6-2-0 10-5-3-2 6-3-2-1 9-9-2-1 9-8-1 12-4-4 10-2-4 11-6-3 10-10-7 18-4-5 7-7-1 9-1-3 8-6-3 13-5-3 6-6-1 17-6-1 165-88-49 Total 12-0-0-1 8-1-0-0 16-6-2-0 10-1-1-0 22-2-1 17-4-2 18-0-2 21-0-3 15-3-1 13-3-3	Total ALLOWIN Year 2000-01 2001-02 2002-03 2003-04 2005-06 2006-07 2007-08 2008-09 2009-10 2010-11 2011-12 2012-13 2013-14 2014-15 2015-16 2016-17 Total ALLOWIN Year 2000-01 2001-02 2002-03 2003-04 2005-06 2006-07 2007-08 2008-09 2009-10 2010-11	238-26-24 IG 3 GOALS * Home 1-3-2-2 2-6-2-1 2-4-1-1 2-3-1-1 7-5-0 2-6-1 2-2-2 6-4-1 2-4-1 4-5-1 3-5-1 2-3-0 4-6-2 6-2-0 6-4-3 2-4-1 53-66-24 IG 4 GOALS OF Home 1-10-0-0 2-11-0-1 1-8-2-1 1-11-1-0 4-12-0 2-13-3 2-8-1 0-8-5 0-11-4	Road 0-8-0-2 0-6-1-0 0-6-1-1 1-6-1-0 1-6-2 2-6-0 3-11-0 3-7-1 2-3-0 4-3-3 2-2-2 2-3-0 4-4-1 5-5-1 1-4-1 4-3-1 34-83-18 R MORE * Road 2-13-0-1 0-15-0-1 1-21-0-0 1-17-0-1 2-16-2 3-11-3 1-7-3 2-9-5 2-16-3 1-13-4	Total 1-11-2-4 2-12-3-1 2-10-2-2 3-9-2-1 8-11-2 4-12-1 5-13-2 9-11-2 4-7-1 8-8-4 5-7-3 4-6-0 8-10-3 11-7-1 7-8-4 6-7-2 87-149-42 Total 3-23-0-1 2-26-0-2 2-29-2-1 2-28-1-1 6-28-2 5-24-6 3-17-6 4-17-6 2-24-8 0-33-1 1-7-4	Total LEADING Year 2000-01 2001-02 2002-03 2003-04 2005-06 2006-07 2007-08 2008-09 2009-10 2010-11 2011-12 2012-13 2013-14 2014-15 2015-16 2016-17 Total TIED AFTI Year 2000-01 2001-02 2002-03 2003-04 2005-06 2006-07 2007-08 2008-09 2009-10 2010-11	96-173-38 AFTER 1ST PI Home 11-1-0-2 6-3-3-0 11-1-2-0 8-1-2-0 8-3-0 10-0-1 13-2-3 12-3-0 9-3-4 10-2-1 13-2-1 5-1-1 14-2-2 10-2-1 9-2-1 15-3-1 164-31-25 ER 1ST PERIO Home 6-7-1-1 6-2-2-4 5-4-1-0 6-9-1-1 10-8-0 6-8-2 6-4-3 11-3-2 8-3-3 4-6-2	80-250-37 ERIOD Road 6-3-2-2 5-0-0-1 3-6-1-1 1-1-0-0 4-4-1 6-1-2 8-0-1 8-3-2 4-5-2 7-2-0 5-1-0 3-1-0 8-3-1 12-2-0 8-4-1 13-5-0 101-41-17 D Road 1-7-3-0 3-12-2-0 6-5-2-0 3-14-3-2 4-10-1 8-5-1 3-10-3 5-9-4 6-6-1 5-3-4	Total 17-4-2-4 11-3-3-1 14-7-3-1 9-2-2-0 12-7-1 16-1-3 21-2-4 20-6-2 13-8-6 17-4-1 18-3-1 8-2-1 22-5-3 22-4-1 17-6-2 28-8-1 265-72-42 Total 7-14-4-1 9-14-4-4 11-9-3-0 9-23-4-3 14-18-1 14-13-3 9-14-6 16-12-6 14-9-4 9-9-6
Total SCORING Year 2000-01 2001-02 2002-03 2003-04 2005-06 2006-07 2007-08 2008-09 2010-11 2011-12 2012-13 2013-14 2014-15 2015-16 2016-17 Total SCORING Year 2000-01 2001-02 2002-03 2003-04 2005-06 2006-07 2007-08 2008-09 2009-10 2010-11 2011-12 2012-13 2013-14 2014-15	59-196-42 3 GOALS * Home 8-4-2-0 6-2-2-1 5-1-1-1 6-4-1-0 4-2-0 7-2-3 6-1-2 9-2-1 7-3-4 9-2-4 4-4-1 2-0-2 3-4-2 5-2-1 3-5-1 7-2-0 91-40-29 4 GOALS OR N Home 7-0-0-0 6-1-0-0 11-1-2-0 6-1-1-0 17-1-0 8-4-0 10-0-1 11-0-0 7-1-1 6-2-0 10-0-0 7-0-1 18-0-0 12-1-1	Road 2-2-0-0 4-3-1-1 1-2-1-0 3-5-1-1 5-6-1 5-6-1 4-1-2 2-4-2 3-7-3 9-2-1 3-3-0 7-1-1 5-2-1 8-3-2 3-1-0 10-4-1 74-48-20 40RE * Road 5-0-0-1 2-0-0-0 5-5-0-0 4-0-0-0 5-1-1 9-0-2 8-0-1 10-0-3 8-2-0 7-1-3 6-3-0 3-1-0 9-1-0 13-0-0	70tal 10-6-2-0 10-5-3-2 6-3-2-1 9-9-2-1 9-8-1 12-4-4 10-2-4 11-6-3 10-10-7 18-4-5 7-7-1 9-1-3 8-6-3 13-5-3 6-6-1 17-6-1 165-88-49 Total 12-0-0-1 8-1-0-0 16-6-2-0 10-1-1-0 22-2-1 17-4-2 18-0-2 21-0-3 15-3-1 13-3-3 16-3-0 10-1-1 27-1-0 25-1-1	Total ALLOWIN Year 2000-01 2001-02 2002-03 2003-04 2005-06 2006-07 2007-08 2008-09 2009-10 2010-11 2011-12 2012-13 2013-14 2014-15 2015-16 2016-17 Total ALLOWIN Year 2000-01 2001-02 2002-03 2003-04 2005-06 2006-07 2007-08 2008-09 2009-10 2010-11 2011-12 2012-13	238-26-24 IG 3 GOALS * Home 1-3-2-2 2-6-2-1 2-4-1-1 2-3-1-1 7-5-0 2-6-1 2-2-2 6-4-1 2-4-1 4-5-1 3-5-1 2-3-0 4-6-2 6-2-0 6-4-3 2-4-1 53-66-24 IG 4 GOALS OF Home 1-10-0-0 2-11-0-1 1-8-2-1 1-11-1-0 4-12-0 2-13-3 2-8-1 0-8-5 0-11-4 0-12-1 0-2-3 1-8-2 1-16-2	Road 0-8-0-2 0-6-1-0 0-6-1-1 1-6-1-0 1-6-2 2-6-0 3-11-0 3-7-1 2-3-0 4-3-3 2-2-2 2-3-0 4-4-1 5-5-1 1-4-1 4-3-1 34-83-18 R MORE * Road 2-13-0-1 0-15-0-1 1-21-0-0 1-17-0-1 2-16-2 3-11-3 1-7-3 2-9-5 2-16-3 1-13-4 0-21-0 1-5-1 0-10-1 2-9-2	Total 1-11-2-4 2-12-3-1 2-10-2-2 3-9-2-1 8-11-2 4-12-1 5-13-2 9-11-2 4-7-1 8-8-4 5-7-3 4-6-0 8-10-3 11-7-1 7-8-4 6-7-2 87-149-42 Total 3-23-0-1 2-26-0-2 2-29-2-1 2-28-1-1 6-28-2 5-24-6 3-17-6 4-17-6 2-24-8 1-24-8 0-33-1 1-7-4 1-18-3 3-25-4	Total LEADING Year 2000-01 2001-02 2002-03 2003-04 2005-06 2006-07 2007-08 2008-09 2009-10 2010-11 2011-12 2012-13 2013-14 2014-15 2015-16 2016-17 Total TIED AFTI Year 2000-01 2001-02 2002-03 2003-04 2005-06 2006-07 2007-08 2008-09 2009-10 2010-11 2011-12 2012-13 2013-14 2014-15	96-173-38 AFTER 1ST PI Home 11-1-0-2 6-3-3-0 11-1-2-0 8-1-2-0 8-3-0 10-0-1 13-2-3 12-3-0 9-3-4 10-2-1 13-2-1 15-1-1 14-2-2 10-2-1 9-2-1 15-3-1 164-31-25 ER 1ST PERIO Home 6-7-1-1 6-2-2-4 5-4-1-0 6-9-1-1 10-8-0 6-8-2 6-4-3 11-3-2 8-3-3 4-6-2 3-11-1 9-2-3 6-8-2 4-6-0	80-250-37 ERIOD Road 6-3-2-2 5-0-0-1 3-6-1-1 1-1-0-0 4-4-1 6-1-2 8-0-1 8-3-2 4-5-2 7-2-0 5-1-0 3-1-0 8-3-1 12-2-0 8-4-1 13-5-0 101-41-17 D Road 1-7-3-0 3-12-2-0 6-5-2-0 3-14-3-2 4-10-1 8-5-1 3-10-3 5-9-4 6-6-1 5-3-4 5-10-3 3-4-2 12-5-2 9-4-2	Total 17-4-2-4 11-3-3-1 14-7-3-1 9-2-2-0 12-7-1 16-1-3 21-2-4 20-6-2 13-8-6 17-4-1 18-3-1 8-2-1 22-5-3 22-4-1 17-6-2 28-8-1 265-72-42 Total 7-14-4-1 9-14-4-4 11-9-3-0 9-23-4-3 14-18-1 14-13-3 9-14-6 16-12-6 14-9-4 9-9-6 8-21-4 12-6-5 18-13-4 13-10-2
Total SCORING Year 2000-01 2001-02 2002-03 2003-04 2005-06 2006-07 2007-08 2008-09 2010-11 2011-12 2012-13 2013-14 2014-15 2015-16 SCORING Year 2000-01 2001-02 2002-03 2003-04 2005-06 2006-07 2007-08 2008-09 2007-08 2008-09 2007-10 2011-12 2011-12 2011-12 2011-12 2011-12 2011-13 2011-14 2011-15 2011-16	59-196-42 3 GOALS * Home 8-4-2-0 6-2-2-1 5-1-1-1 6-4-1-0 4-2-0 7-2-3 6-1-2 9-2-1 7-3-4 9-2-4 4-4-1 2-0-2 3-4-2 5-2-1 3-5-1 7-2-0 91-40-29 4 GOALS OR N Home 7-0-0-0 6-1-0-0 11-1-2-0 6-1-1-0 17-1-0 8-4-0 10-0-1 11-0-0 7-0-1 18-0-0 12-1-1 13-0-0	Road 2-2-0-0 4-3-1-1 1-2-1-0 3-5-1-1 5-6-1 5-6-1 5-2-1 4-1-2 2-4-2 3-7-3 9-2-1 3-3-0 7-1-1 5-2-1 8-3-2 3-1-0 10-4-1 74-48-20 40RE * Road 5-0-0-1 2-0-0-0 5-5-0-0 4-0-0-0 5-5-1-1 9-0-2 8-0-1 10-0-3 8-2-0 7-1-3 6-3-0 3-1-0 9-1-0 13-0-0 9-1-0	70tal 10-6-2-0 10-5-3-2 6-3-2-1 9-9-2-1 9-8-1 12-4-4 10-2-4 11-6-3 10-10-7 18-4-5 7-7-1 9-1-3 8-6-3 13-5-3 6-6-1 17-6-1 165-88-49 Total 12-0-0-1 8-1-0-0 16-6-2-0 10-1-1-0 22-2-1 17-4-2 18-0-2 21-0-3 15-3-1 13-3-3 16-3-0 10-1-1 27-1-0 25-1-1 22-1-0	Total ALLOWIN Year 2000-01 2001-02 2002-03 2003-04 2005-06 2006-07 2007-08 2008-09 2009-10 2010-11 2011-12 2012-13 2013-14 2014-15 2015-16 2016-17 Total ALLOWIN Year 2000-01 2001-02 2002-03 2003-04 2005-06 2006-07 2007-08 2008-09 2009-10 2010-11 2011-12 2012-13 2013-14	238-26-24 16 3 GOALS * Home 1-3-2-2 2-6-2-1 2-4-1-1 2-3-1-1 7-5-0 2-6-1 2-2-2 6-4-1 2-4-1 4-5-1 3-5-1 2-3-0 4-6-2 6-2-0 6-4-3 2-4-1 53-66-24 16 4 GOALS OF Home 1-10-0-0 2-11-0-1 1-8-2-1 1-11-1-0 4-12-0 2-13-3 2-10-3 2-8-1 0-8-5 0-11-4 0-12-1 0-2-3 1-8-2 1-16-2 2-12-1	Road 0-8-0-2 0-6-1-0 0-6-1-1 1-6-1-0 1-6-2 2-6-0 3-11-0 3-7-1 2-3-0 4-3-3 2-2-2 2-3-0 4-4-1 5-5-1 1-4-1 4-3-1 34-83-18 R MORE * Road 2-13-0-1 0-15-0-1 1-21-0-0 1-17-0-1 2-16-2 3-11-3 1-7-3 2-9-5 2-16-3 1-13-4 0-21-0 1-5-1 0-10-1 2-9-2 2-15-0	Total 1-11-2-4 2-12-3-1 2-10-2-2 3-9-2-1 8-11-2 4-12-1 5-13-2 9-11-2 4-7-1 8-8-4 5-7-3 4-6-0 8-10-3 11-7-1 7-8-4 6-7-2 87-149-42 Total 3-23-0-1 2-26-0-2 2-29-2-1 2-28-1-1 6-28-2 5-24-6 3-17-6 4-17-6 2-24-8 1-24-8 0-33-1 1-7-4 1-18-3 3-25-4 4-27-1	Total LEADING Year 2000-01 2001-02 2002-03 2003-04 2005-06 2006-07 2007-08 2008-09 2009-10 2010-11 2011-12 2012-13 2013-14 2014-15 2015-16 2016-17 Total TIED AFTI Year 2000-01 2001-02 2002-03 2003-04 2005-06 2006-07 2007-08 2008-09 2009-10 2010-11 2011-12 2012-13 2013-14 2014-15 2015-16	96-173-38 AFTER 1ST PI Home 11-1-0-2 6-3-3-0 11-1-2-0 8-1-2-0 8-3-0 10-0-1 13-2-3 12-3-0 9-3-4 10-2-1 13-2-1 15-1-1 14-2-2 10-2-1 9-2-1 15-3-1 164-31-25 ER 1ST PERIO Home 6-7-1-1 6-2-2-4 5-4-1-0 6-9-1-1 10-8-0 6-8-2 6-4-3 11-3-2 8-3-3 4-6-2 3-11-1 9-2-3 6-8-2 4-6-0 5-5-3	80-250-37 ERIOD Road 6-3-2-2 5-0-0-1 3-6-1-1 1-1-0-0 4-4-1 6-1-2 8-0-1 8-3-2 4-5-2 7-2-0 5-1-0 3-1-0 8-3-1 12-2-0 8-4-1 13-5-0 101-41-17 D Road 1-7-3-0 3-12-2-0 6-5-2-0 3-14-3-2 4-10-1 8-5-1 3-10-3 5-9-4 6-6-1 5-3-4 5-10-3 3-4-2 12-5-2 9-4-2 6-7-1	Total 17-4-2-4 11-3-3-1 14-7-3-1 9-2-2-0 12-7-1 16-1-3 21-2-4 20-6-2 13-8-6 17-4-1 18-3-1 8-2-1 22-5-3 22-4-1 17-6-2 28-8-1 265-72-42 Total 7-14-4-1 9-14-4-4 11-9-3-0 9-23-4-3 14-18-1 14-13-3 9-14-6 16-12-6 16-9-4 9-9-6 8-21-4 12-6-5 18-13-4 13-10-2 11-12-4
Total SCORING Year 2000-01 2001-02 2002-03 2003-04 2005-06 2006-07 2007-08 2008-09 2010-11 2011-12 2012-13 2013-14 2014-15 2015-16 2016-17 Total SCORING Year 2000-01 2001-02 2002-03 2003-04 2005-06 2006-07 2007-08 2008-09 2009-10 2010-11 2011-12 2012-13 2013-14 2014-15	59-196-42 3 GOALS * Home 8-4-2-0 6-2-2-1 5-1-1-1 6-4-1-0 4-2-0 7-2-3 6-1-2 9-2-1 7-3-4 9-2-4 4-4-1 2-0-2 3-4-2 5-2-1 3-5-1 7-2-0 91-40-29 4 GOALS OR N Home 7-0-0-0 6-1-0-0 11-1-2-0 6-1-1-0 17-1-0 8-4-0 10-0-1 11-0-0 7-1-1 6-2-0 10-0-0 7-0-1 18-0-0 12-1-1	Road 2-2-0-0 4-3-1-1 1-2-1-0 3-5-1-1 5-6-1 5-6-1 4-1-2 2-4-2 3-7-3 9-2-1 3-3-0 7-1-1 5-2-1 8-3-2 3-1-0 10-4-1 74-48-20 40RE * Road 5-0-0-1 2-0-0-0 5-5-0-0 4-0-0-0 5-1-1 9-0-2 8-0-1 10-0-3 8-2-0 7-1-3 6-3-0 3-1-0 9-1-0 13-0-0	70tal 10-6-2-0 10-5-3-2 6-3-2-1 9-9-2-1 9-8-1 12-4-4 10-2-4 11-6-3 10-10-7 18-4-5 7-7-1 9-1-3 8-6-3 13-5-3 6-6-1 17-6-1 165-88-49 Total 12-0-0-1 8-1-0-0 16-6-2-0 10-1-1-0 22-2-1 17-4-2 18-0-2 21-0-3 15-3-1 13-3-3 16-3-0 10-1-1 27-1-0 25-1-1	Total ALLOWIN Year 2000-01 2001-02 2002-03 2003-04 2005-06 2006-07 2007-08 2008-09 2009-10 2010-11 2011-12 2012-13 2013-14 2014-15 2015-16 2016-17 Total ALLOWIN Year 2000-01 2001-02 2002-03 2003-04 2005-06 2006-07 2007-08 2008-09 2009-10 2010-11 2011-12 2012-13	238-26-24 IG 3 GOALS * Home 1-3-2-2 2-6-2-1 2-4-1-1 2-3-1-1 7-5-0 2-6-1 2-2-2 6-4-1 2-4-1 4-5-1 3-5-1 2-3-0 4-6-2 6-2-0 6-4-3 2-4-1 53-66-24 IG 4 GOALS OF Home 1-10-0-0 2-11-0-1 1-8-2-1 1-11-1-0 4-12-0 2-13-3 2-8-1 0-8-5 0-11-4 0-12-1 0-2-3 1-8-2 1-16-2	Road 0-8-0-2 0-6-1-0 0-6-1-1 1-6-1-0 1-6-2 2-6-0 3-11-0 3-7-1 2-3-0 4-3-3 2-2-2 2-3-0 4-4-1 5-5-1 1-4-1 4-3-1 34-83-18 R MORE * Road 2-13-0-1 0-15-0-1 1-21-0-0 1-17-0-1 2-16-2 3-11-3 1-7-3 2-9-5 2-16-3 1-13-4 0-21-0 1-5-1 0-10-1 2-9-2	Total 1-11-2-4 2-12-3-1 2-10-2-2 3-9-2-1 8-11-2 4-7-1 8-8-4 5-7-3 4-6-0 8-10-3 11-7-1 7-8-4 6-7-2 87-149-42 Total 3-23-0-1 2-26-0-2 2-29-2-1 2-28-1-1 6-28-2 5-24-6 3-17-6 4-17-6 2-24-8 1-24-8 0-33-1 1-7-4 1-18-3 3-25-4	Total LEADING Year 2000-01 2001-02 2002-03 2003-04 2005-06 2006-07 2007-08 2008-09 2009-10 2010-11 2011-12 2012-13 2013-14 2014-15 2015-16 2016-17 Total TIED AFTI Year 2000-01 2001-02 2002-03 2003-04 2005-06 2006-07 2007-08 2008-09 2009-10 2010-11 2011-12 2012-13 2013-14 2014-15	96-173-38 AFTER 1ST PI Home 11-1-0-2 6-3-3-0 11-1-2-0 8-1-2-0 8-3-0 10-0-1 13-2-3 12-3-0 9-3-4 10-2-1 13-2-1 15-1-1 14-2-2 10-2-1 9-2-1 15-3-1 164-31-25 ER 1ST PERIO Home 6-7-1-1 6-2-2-4 5-4-1-0 6-9-1-1 10-8-0 6-8-2 6-4-3 11-3-2 8-3-3 4-6-2 3-11-1 9-2-3 6-8-2 4-6-0	80-250-37 ERIOD Road 6-3-2-2 5-0-0-1 3-6-1-1 1-1-0-0 4-4-1 6-1-2 8-0-1 8-3-2 4-5-2 7-2-0 5-1-0 3-1-0 8-3-1 12-2-0 8-4-1 13-5-0 101-41-17 D Road 1-7-3-0 3-12-2-0 6-5-2-0 3-14-3-2 4-10-1 8-5-1 3-10-3 5-9-4 6-6-1 5-3-4 5-10-3 3-4-2 12-5-2 9-4-2	Total 17-4-2-4 11-3-3-1 14-7-3-1 9-2-2-0 12-7-1 16-1-3 21-2-4 20-6-2 13-8-6 17-4-1 18-3-1 8-2-1 22-5-3 22-4-1 17-6-2 28-8-1 265-72-42 Total 7-14-4-1 9-14-4-4 11-9-3-0 9-23-4-3 14-18-1 14-13-3 9-14-6 16-12-6 14-9-4 9-9-6 8-21-4 12-6-5 18-13-4 13-10-2

RECO	DRD WI	IEN									
	AFTER 1ST P	ERIOD			A POWER PLA				IN SHOTS ON		
Year	Home	Road	Total	Year	Home	Road	Total	Year	Home	Road	Total
2000-01 2001-02	2-7-3-0 2-13-0-0	2-14-0-1 0-17-1-0	4-21-3-1 2-30-1-0	2000-01 2001-02	18-5-2-1 11-6-2-0	4-7-2-2 2-12-3-0	22-12-4-3 13-18-5-0	2000-01 2001-02	6-5-2-2 6-8-0-3	4-5-0-0 0-5-1-0	10-10-2-2 6-13-1-3
2002-03	4-9-2-2	0-17-0-0	4-26-2-2	2002-03	16-5-2-1	7-14-0-0	23-19-2-1	2002-03	6-3-0-0	2-5-0-0	8-8-0-0
2003-04	3-8-1-1	4-12-1-0	7-20-2-1	2003-04	12-8-3-1	6-7-2-2	18-15-5-3	2003-04	11-8-1-0	1-2-2-0	12-10-3-0
2005-06	5-7-0	4-11-2	9-18-2	2005-06	17-8-0	7-14-2	24-22-2	2005-06	9-6-0	0-2-0 4-12-1	9-8-0 13-22-2
2006-07 2007-08	2-11-1 1-8-1	1-17-0 3-12-1	3-28-1 4-20-2	2006-07 2007-08	15-6-4 11-5-4	8-8-2 8-9-3	23-14-6 19-14-7	2006-07 2007-08	9-10-1 13-8-4	4-12-1 5-11-4	18-19-8
2008-09	2-7-1	3-6-1	5-13-2	2008-09	12-6-2	7-4-4	19-10-6	2008-09	13-8-2	6-10-4	19-18-6
2009-10	3-6-2	2-12-3	5-18-5	2009-10	11-4-6	7-10-3	18-14-9	2009-10	8-6-3	3-8-2	11-14-5
2010-11 2011-12	3-11-2	5-11-4	8-22-6	2010-11 2011-12	7-7-2 12-9-0	9-6-4 6-7-3	16-13-6 18-16-3	2010-11 2011-12	10-12-3 8-11-3	8-7-3 1-9-2	18-19-6 9-20-5
2011-12	1-8-1 0-2-1	2-14-1 4-7-0	3-22-2 4-9-1	2011-12	7-1-3	6-7-3 5-2-0	12-3-3	2011-12	6-11-3 6-2-0	1-9-2	7-20-5 7-6-0
2013-14	2-5-0	1-9-0	3-14-0	2013-14	15-6-1	10-4-1	25-10-2	2013-14	9-6-2	9-6-2	18-12-4
2014-15	5-12-1	2-9-1	7-21-2	2014-15	10-12-1	14-8-0	24-20-1	2014-15	7-9-0	3-5-0	10-14-0
2015-16	4-10-2	2-12-0	6-22-2 5-12-2	2015-16 2016-17	10-6-1 12-3-0	11-8-0 11-3-1	21-14-1 23-6-1	2015-16 2016-17	7-10-1 13-10-1	4-10-1 12-6-1	11-20-2 25-16-2
2016-17 Tota l	1-6-0 40-130-21	4-6-2 39-186-18	79-316-39	Total	196-97-36		318-220-70	ZU16-17 Total	141-122-28	63-107-23	204-229-51
Total	40 100 21	07 100 10	77 010 07	Total	170 77 00	122 120 04	010 220 70	Total	141 122 20	00 107 20	204 227 01
	AFTER 2ND P				ON POWER I				N GOAL ARE TI		T. 1.1
Year 2000-01	Home 15-2-1-0	Road 7-0-2-1	Total 22-2-3-1	Year 2000-01	Home 1-10-2-2	Road 5-17-3-1	Total 6-27-5-3	Year 2000-01	Home 1-0-0-0	Road 0-1-0-0	Total 1-1-0-0
2000-01	10-0-1-2	7-0-2-1	17-0-3-2	2001-01	3-12-3-4	6-17-0-1	9-29-3-5	2001-02	1-0-0-0	0-1-0-0	1-1-0-0
2002-03	16-1-3-1	7-1-2-1	23-2-5-2	2002-03	4-9-3-1	2-14-3-1	6-23-6-2	2002-03	1-1-2-0	0-1-0-0	1-2-2-0
2003-04	15-2-2-0	4-1-0-1	19-3-2-1	2003-04	5-10-1-1	2-20-2-0	7-30-3-1	2003-04	0-1-1-0	0-2-0-0	0-3-1-0
2005-06	8-1-0 13-0-2	7-1-0	15-2-0 21-1-4	2005-06	6-10-0 3-13-0	5-11-2 7-15-1	11-21-2	2005-06 2006-07	1-0-0 1-2-0	0-0-0 1-1-0	1-0-0 2-3-0
2006-07 2007-08	13-0-2	8-1-2 10-2-0	21-1-4 24-3-1	2006-07 2007-08	9-9-3	6-13-2	10-28-1 15-22-5	2008-07	1-2-0	0-2-0	1-2-0
2008-09	12-2-0	9-1-0	21-3-0	2008-09	13-7-1	9-14-3	22-21-4	2008-09	1-1-0	0-0-0	1-1-0
2009-10	13-3-4	11-4-0	24-7-4	2009-10	9-8-3	5-13-3	14-21-6	2009-10	2-1-2	1-1-0	3-2-2
2010-11	11-1-1	8-1-1	19-2-2	2010-11	10-12-3	8-10-4	18-22-7	2010-11	1-1-0	0-0-1	1-1-1
2011-12 2012-13	15-3-2 9-0-0	8-3-0 4-0-0	23-6-2 13-0-0	2011-12 2012-13	5-12-3 7-4-2	6-18-1 5-10-2	11-30-4 12-14-4	2011-12 2012-13	1-2-0 1-2-0	0-0-0 1-0-0	1-2-0 2-2-0
2012-13	13-0-3	16-2-1	29-2-4	2012-13	7-4-2	11-13-2	18-22-5	2013-14	1-1-0	0-0-0	1-1-0
2014-15	10-1-1	10-1-1	20-2-2	2014-15	9-8-1	9-7-3	18-15-4	2014-15	1-2-0	2-1-0	3-3-0
2015-16	10-2-2	12-0-0	22-2-2	2015-16	8-11-5	5-15-2	13-26-7	2015-16	0-1-0	1-0-0	1-1-0
2016-17 Tota l	19-1-0 203-20-26	14-0-3 142-18-17	33-1-3 345-38-43	2016-17 Total	16-9-1 115-153-42	11-9-6 102-216-42	27-18-7 217-369-84	2016-17 Tota l	2-0-0 16-15-5	1-1-0 7-11-1	3-1-0 23-26-6
TIED AFTI Year	ER 2ND PERIO Home	D Road	Total	Year	ALL SHORTHA Home	NDED ATTEM. Road	PTS Total	TRAILING Year	IN SHOTS ON Home	GOAL Road	Total
2000-01	3-1-1-2	2-6-3-1	5-7-4-3	2000-01	12-6-1-2	5-5-3-0	17-11-4-2	2000-01	12-10-2-1	5-18-5-3	17-28-7-4
2001-02	4-2-3-2	1-3-0-1	5-5-3-3	2001-02	10-9-3-3	6-16-1-1	16-25-4-4	2001-02	7-10-5-1	8-23-2-1	15-33-7-2
2002-03	3-4-0-1	1-4-1-0	4-8-1-1	2002-03	14-4-1-0	5-13-1-1	19-17-2-1	2002-03	13-10-3-2	7-22-3-1	20-32-6-3
2003-04 2005-06	2-4-1-1 9-6-0	1-7-4-1 2-1-1	3-11-5-2 11-7-1	2003-04 2005-06	13-9-2-1 10-6-0	7-10-3-1 4-4-1	20-19-5-2 14-10-1	2003-04 2005-06	6-9-2-2 13-12-0	7-23-2-2 12-23-4	13-32-4-4 25-35-4
2005-08	0-3-1	6-2-1	6-5-2	2003-00	7-4-1	6-10-0	13-14-1	2006-07	8-7-3	10-10-2	18-17-5
2007-08	4-2-4	1-4-3	5-6-7	2007-08	13-4-3	8-9-1	21-13-4	2007-08	6-6-3	9-9-1	15-15-4
2008-09	13-0-2	3-3-4	16-3-6	2008-09	12-4-2	9-6-2	21-10-4	2008-09	11-4-1	10-8-3	21-12-4
2009-10 2010-11	4-0-2 5-4-3	0-3-4 7-0-3	4-3-6 12-4-6	2009-10 2010-11	14-3-5 13-6-4	8-8-3 8-3-4	22-11-8 21-9-8	2009-10 2010-11	10-5-4 6-6-2	8-14-4 9-9-4	18-19-8 15-15-6
2010-11	2-5-1	7-0-3 2-4-2	4-9-3	2010-11	14-8-1	8-5-3	22-13-4	2011-12	8-8-0	11-16-2	19-24-2
2012-13	3-0-3	5-3-1	8-3-4	2012-13	12-2-4	2-5-2	14-7-6	2012-13	7-1-5	8-8-2	15-9-7
2013-14	8-7-1	4-0-2	12-7-3	2013-14	16-7-0	12-6-3	28-13-3	2013-14	12-8-2	12-11-1	24-19-3
2014-15 2015-16	7-2-1 4-4-2	11-3-1 2-4-2	18-5-2 6-8-4	2014-15 2015-16	10-9-2 8-11-3	12-6-2 9-6-2	22-15-4 17-17-5	2014-15 2015-16	11-9-2 11-6-5	18-9-3 11-13-1	29-18-5 22-19-6
2013-10	8-3-0	5-2-2	13-5-2	2015-10	22-5-1	10-7-5	32-12-6	2016-17	13-2-0	9-5-6	22-7-6
Total	79-47-31	53-49-37	132-96-68	Total	200-97-39	119-119-39		Total	154-113-45		308-334-97
TDAILING	ACTED OND I	EDIOD		ALLOWIN	C A DOWED D	LAVCOAL		DECORD	IN CAMEC DEC	IDED DV	
Year	AFTER 2ND F Home	Road	Total	Year	G A POWER P Home	Road	Total	Year	IN GAMES DEC 1-Goal		3-Goals 4+
2000-01	1-12-2-1	0-18-0-1	1-30-2-2	2000-01	7-9-3-1	4-19-2-3	11-28-5-4	2000-01	11-11-0-6	6-12	10-10 1-6
2001-02	0-16-1-0	0-26-1-0	0-42-2-0	2001-02	4-9-2-1	2-13-2-0	6-22-4-1	2001-02	10-11-0-5	9-17	1-9 2-10
2002-03	1-9-2-0	1-23-0-0	2-32-2-0	2002-03	6-10-4-2	4-15-2-0	10-25-6-2	2002-03 2003-04	11-15-0-3	7-10	7-4 4-13 4-7 1-7
2003-04 2005-06	0-12-1-1 6-11-0	3-19-0-0 3-23-3	3-31-1-1 9-34-3	2003-04 2005-06	4-9-2-1 13-12-0	1-17-1-1 8-21-3	5-26-3-2 21-33-3	2005-04	14-18-0-4 24-12-4	6-13 3-12	4-7 1-7 7-10 1-9
2006-07	5-16-1	1-20-0	6-36-1	2006-07	11-15-3	9-13-3	20-28-6	2006-07	18-11-7	6-10	5-15 4-6
2007-08	2-11-2	3-16-2	5-27-4	2007-08	7-10-4	6-13-4	13-23-8	2007-08	14-8-12	6-13	10-11 4-4
2008-09	0-11-1	4-14-3	4-25-4	2008-09	13-9-1	7-12-5	20-21-6	2008-09	20-6-10 15 11 15	12-10	4-12 5-3
2009-10 2010-11	3-9-3 1-14-1	1-16-2 2-15-4	4-25-5 3-29-5	2009-10 2010-11	6-9-4 4-13-1	4-15-3 9-13-4	10-24-7 13-26-5	2009-10 2010-11	15-11-15 19-10-13	9-7 7-6	6-11 2-6 6-11 2-8
2010-11	0-13-0	2-13-4	2-31-2	2010-11	3-13-2	4-20-1	7-33-3	2010-11	11-13-7	7-12	8-15 3-6
2012-13	2-5-2	1-9-1	3-14-3	2012-13	2-3-1	8-7-0	10-10-1	2012-13	14-7-7	5-5	2-3 3-2
2013-14	1-8-0	1-15-0	2-23-0	2013-14	6-8-4	9-11-0	15-19-4	2013-14	16-12-7	10-10	13-5 4-5
2014-15 2015-16	2-17-0 4-11-2	2-11-1 2-19-0	4-28-1 6-30-2	2014-15 2015-16	9-11-0 10-6-3	11-9-1 7-17-0	20-20-1 17-23-3	2014-15 2015-16	23-8-5 14-11-8	11-11 7-11	4-11 4-5 9-10 4-8
2016-17	1-8-1	3-10-2	4-18-3	2016-17	6-7-0	12-5-2	18-12-2	2016-17	23-9-8	11-8	9-5 7-2
Total	29-183-21	29-272-22	58-455-43	Total		105-220-37		Total	257-173-121		105-149 51-100

INDIVIDUAL LEADERS BY SEASON

(GAMES PLA	AYED		ASSISTS			SHORTHAN	IDED GOALS	
2	2000-01	Serge Aubin	81	2000-01	Espen Knutsen	42	2000-01	Tyler Wright	1
		Lyle Odelein	81	2001-02	Ray Whitney	40		Robert Kron	1
	2001-02	Grant Marshall	81	2001-02		52			
-	2001-02				Ray Whitney		0004 00	Jamie Pushor	1
_				2003-04	David Vyborny	31	2001-02	Espen Knutsen	2
2	2002-03	Geoff Sanderson	82	2005-06	David Vyborny	43	2002-03	Mike Sillinger	3
		Luke Richardson	82	2006-07	David Vyborny	48	2003-04	David Vyborny	4
2	2003-04	David Vyborny	82	2007-08	Nikolai Zherdev	35	2005-06	David Vyborny	2
	2005-06	Trevor Letowski	81	2008-09	Rick Nash	39	2000 00	Adam Foote	2
			82			40	2007 07		2
4	2006-07	David Vyborny		2009-10	Kristian Huselius		2006-07	Sergei Fedorov	
		Jason Chimera	82	2010-11	Rick Nash	34		Jason Chimera	2
		Manny Malhotra	82	2011-12	Vinny Prospal	39	2007-08	Rick Nash	4 5
2	2007-08	Nikolai Zherdev	82	2012-13	Vinny Prospal	18	2008-09	Rick Nash	5
		Rostislav Klesla	82		Brandon Dubinsky	18	2009-10	Rick Nash	2
-	2008-09	R.J. Umberger	82		Fedor Tyutin	18	2007 10	Antoine Vermette	2
-	2000-07		82	2012 17			2010 11		2
		Fedor Tyutin		2013-14	James Wisniewski	44	2010-11	R.J. Umberger	3
		Jan Hejda	82	2014-15	Ryan Johansen	45	2011-12	Derek MacKenzie	2
2	2009-10	R.J. Umberger	82	2015-16	Alexander Wennberg	32		Rick Nash	2
		Antoine Vermette	82	2016-17	Alexander Wennberg	46	2012-13	Mark Letestu	2
2	2010-11	Samuel Pahlsson	82				2013-14	Artem Anisimov	2
-	-0.0	R.J. Umberger	82	DI LIC /MINI	IC DATING (OVER 40 OA	MEC	2010 14	Brandon Dubinsky	2
		Antoine Vermette			JS RATING (OVER 40 GA				2
	2044 40		82	2000-01	Jamie Pushor	7		Derek MacKenzie	2
2	2011-12	Rick Nash	82	2001-02	Jody Shelley	1	2014-15	Ryan Johansen	2
		Vinny Prospal	82	2002-03	David Vyborny	12	2015-16	Cam Atkinson	2
2	2012-13	Vinny Prospal	48	2003-04	David Ling	-3	2016-17	Cam Atkinson	3
_		R.J. Umberger	48				2010 17	Matt Calvert	3
			48	2005-06	Ron Hainsey	13		Matt Catvert	3
	2040 47	Fedor Tyutin		2006-07	Anders Eriksson	12			
2	2013-14	Ryan Johansen	82	2007-08	Jan Hejda	20	GAME-WIN	NING GOALS	
		Mark Letestu	82	2008-09	Jan Hejda	23	2000-01	Geoff Sanderson	7
		Jack Johnson	82	2009-10	Derek Dorsett	6	2001-02	Mike Sillinger	5
-	2014-15	Ryan Johansen	82						-
-	2014-13	David Savard	82	2010-11	Derek MacKenzie	14	2002-03	Andrew Cassels	5
	2045 47			2011-12	Derek MacKenzie	4	2003-04	Rick Nash	7
2	2015-16	Gregory Campbell	82	2012-13	Dalton Prout	15	2005-06	David Vyborny	6
		Boone Jenner	82	2013-14	Corey Tropp	11	2006-07	Rick Nash	5
		Ryan Murray	82	2014-15	Nick Foligno	16	2007-08	Rick Nash	6
2	2016-17	Cam Atkinson	82	2015-16	Matt Calvert	1	2008-09	Raffi Torres	6
-	2010 17	Boone Jenner	82	2013-10					
					Brandon Saad	1	2009-10	Rick Nash	6
		Jack Johnson	82	2016-17	David Savard	33	2010-11	Rick Nash	7
		Brandon Saad	82				2011-12	Derick Brassard	3
				PENALTY N	AINILITEC			Ryan Johansen	3
	POINTS					4.40		Nikita Nikitin	3
		Cff Cd	E/	2000-01	Tyler Wright	140			٥
	2000-01	Geoff Sanderson	56	2001-02	Jody Shelley	206		R.J. Umberger	3
2	2001-02	Ray Whitney	61	2002-03	Jody Shelley	249		Antoine Vermette	3
2	2002-03	Ray Whitney	76	2003-04	Jody Shelley	228	2012-13	Artem Anisimov	3
2	2003-04	Rick Nash	57	2005-06	Jody Shelley	163	2013-14	Boone Jenner	5
	2005-06	David Vyborny	65				2010 14	Ryan Johansen	5
			64	2006-07	Alexander Svitov	145			5
	2006-07	David Vyborny		2007-08	Jared Boll	226		Cam Atkinson	5
	2007-08	Rick Nash	69	2008-09	Jared Boll	180		Nick Foligno	5
2	2008-09	Rick Nash	79	2009-10	Jared Boll	149		Artem Anisimov	5
2	2009-10	Rick Nash	67	2010-11	Derek Dorsett	184	2014-15	Cam Atkinson	7
	2010-11	Rick Nash	66				2015-16	Brandon Saad	7
			59	2011-12	Derek Dorsett	235			
	2011-12	Rick Nash		2012-13	Jared Boll	100	2016-17	Cam Atkinson	9
	2012-13	Vinny Prospal	30	2013-14	Brandon Dubinsky	98			
	2013-14	Ryan Johansen	63	2014-15	Jared Boll	109	SHOTS ON	GOAL	
2	2014-15	Nick Foligno	73	2015-16	Scott Hartnell	112	2000-01	Geoff Sanderson	199
	2015-16	Cam Atkinson	53		Brandon Dubinsky	91	2001-02	Ray Whitney	210
-	2010 10	Brandon Saad	53	2016-17	Brandon Dubinsky	91			
	2047 45						2002-03	Geoff Sanderson	286
4	2016-17	Cam Atkinson	62	POWER PL	AY GOALS		2003-04	Rick Nash	269
				2000-01	Steve Heinze	14	2005-06	Nikolai Zherdev	194
(GOALS						2006-07	Rick Nash	228
	2000-01	Geoff Sanderson	30	2001-02	Mike Sillinger	8	2007-08	Rick Nash	329
				2002-03	Geoff Sanderson	15			
	2001-02	Ray Whitney	21	2003-04	Rick Nash	19	2008-09	Rick Nash	263
	2002-03	Geoff Sanderson	34	2005-06	Rick Nash	11	2009-10	Rick Nash	254
2	2003-04	Rick Nash	41		Bryan Berard	11	2010-11	Rick Nash	305
	2005-06	Rick Nash	31	2006-07	Rick Nash	9	2011-12	Rick Nash	306
	2006-07	Rick Nash	27				2012-13	Jack Johnson	96
	2007-07		38	2007-08	Rick Nash	10	2012-13		
		Rick Nash		2008-09	R.J. Umberger	9	0040 4:	R.J. Umberger	96
	2008-09	Rick Nash	40	2009-10	Rick Nash	10	2013-14	Ryan Johansen	237
	2009-10	Rick Nash	33	2010-11	R.J. Umberger	8	2014-15	Cam Atkinson	212
2	2010-11	Rick Nash	32	2011-12	Jeff Carter	8	2015-16	Brandon Saad	233
- 5	2011-12	Rick Nash	30				2016-17	Cam Atkinson	240
			13	2012-13	Vinny Prospal	4	2010-17	Calli Atkilisuii	240
	2012-13	Mark Letestu			James Wisniewski	4			
	2013-14	Ryan Johansen	33	2013-14	R.J. Umberger	8			
	2014-15	Nick Foligno	31	2014-15	Nick Foligno	11			
	2015-16	Brandon Saad	31	2015-16	Scott Hartnell	10			
	2016-17	Cam Atkinson	35						
•				2016-17	Nick Foligno	11			

INDIVIDUAL LEADERS BY SEASON

SHOOTING	PERCENTAGE		HAT TRICI	KS	
2000-01	Espen Knutsen	17.7	2000-01	Geoff Sanderson	1
2001-02	Mike Sillinger	13.3		Tyler Wright	1
2002-03	Espen Knutsen	17.9		Deron Quint	1
2003-04	Rick Nash	15.2	2001-02	Espen Knutsen	1
2005-06	Rick Nash	18.2	2002-03	Tyler Wright	2
2006-07	Rick Nash	11.8	2003-04	David Vyborny	1
2007-08	Rick Nash	11.6	2005-06	Rick Nash	1
2008-09	Rick Nash	15.2	2003 00	Bryan Berard	1
2009-10	Antoine Vermette	17.3	2006-07	Di yan beraru	Ó
2010-11	Kristian Huselius	14.9	2007-08	Rick Nash	1
2011-12	Derick Brassard	11.2	2008-09	Rick Nash	2
2012-13	Artem Anisimov	16.2	2009-10	R.J. Umberger	1
2012-13	Nick Foligno	16.2	2010-11	Matt Calvert	1
2013-14	Nick Foligno	17.0	2010-11	Kristian Huselius	1
2014-13	Scott Hartnell	15.3		Rick Nash	1
			2011 12		2
2016-17	Cam Atkinson	14.6	2011-12	Jeff Carter	
		_	2012-13		0
	WINNING PERCENTAG		2013-14	Caattilantmall	0
2000-01	Kevyn Adams	57.4	2014-15	Scott Hartnell	1
2001-02	Mike Sillinger	57.0		Cam Atkinson	1
2002-03	Mike Sillinger	56.5	0045 47	Nick Foligno	1
2003-04	Manny Malhotra	53.9	2015-16	Cam Atkinson	1
2005-06	Manny Malhotra	56.3		Nick Foligno	1
2006-07	Manny Malhotra	55.1		Brandon Saad	1
2007-08	Manny Malhotra	59.0	2016-17	Scott Hartnell	1
2008-09	Manny Malhotra	58.0			
2009-10	Antoine Vermette	54.2	MULTI-PO	INT GAMES	
2010-11	Antoine Vermette	55.6	2000-01	Geoff Sanderson	11
2011-12	Mark Letestu	51.9	2001-02	Ray Whitney	18
2012-13	Derek MacKenzie	59.4	2002-03	Ray Whitney	19
2013-14	Brandon Dubinsky	52.9	2003-04	Rick Nash	14
2014-15	Mark Letestu	52.9	2005-06	David Vyborny	19
2015-16	Boone Jenner	53.1	2006-07	David Výborný	19
2016-17	Brandon Dubinsky	51.7	2007-08	Rick Nash	16
	,		2008-09	Rick Nash	24
POINTS BY	/ DEFENSEMAN		2009-10	Kristian Huselius	18
2000-01	Jamie Heward	27	2010-11	Rick Nash	16
2001-02	Deron Quint	25	2011-12	Rick Nash	14
2002-03	Jaroslav Spacek	45	2012-13	Vinny Prospal	6
2003-04	Anders Eriksson	27		Mark Letestu	6
2005-06	Bryan Berard	32	2013-14	Ryan Johansen	16
2006-07	Ron Hainsey	34	2014-15	Nick Foligno	17
2007-08	Ron Hainsey	32	2015-16	Boone Jenner	12
2007-00	Fedor Tyutin	34	2016-17	Cam Atkinson	14
2009-10	Anton Stralman	34	2010 17	Alexander Wennberg	14
2010-11	Fedor Tyutin	27		Alexander Weiniberg	1-4
2010-11	Nikita Nikitin	32	MIII TI_GO	AL GAMES	
2011-12	Fedor Tyutin	22	2000-01	Geoff Sanderson	5
2012-13	James Wisniewski	51	2001-02	Mike Sillinger	3
		40	2002-03	Geoff Sanderson	6
2014-15	Jack Johnson	31*	2002-03	Rick Nash	6
2015-16	Seth Jones		2005-04	Rick Nash	5
2016-17	Zach Werenski	47	2005-06	Rick Nash	5
					6
	DEFENSEMAN		2007-08	Rick Nash	
2000-01	Jamie Heward	11	2008-09	Rick Nash	6
2001-02	Rostislav Klesla	8	2009-10	Rick Nash	5
2002-03	Jaroslav Spacek	9	2010-11	Rick Nash	7
2003-04	Anders Eriksson	7	2011-12	Rick Nash	4
2005-06	Bryan Berard	12	2012-13	Cam Atkinson	2
2006-07	Ron Hainsey	9	2013-14	Ryan Johansen	4
	Rostislav Klesla	9	2014-15	Scott Hartnell	6
2007-08	Ron Hainsey	8	2045 41	Nick Foligno	6
2008-09	Fedor Tyutin	9	2015-16	Brandon Saad	4
2009-10	Kris Russell	7	2016-17	Cam Atkinson	7
2010-11	Fedor Tyutin	7			
2011-12	Nikita Nikitin	7			
2012-13	Jack Johnson	5			
	James Wisniewski	5			
2013-14	James Wisniewski	7			
2014-15	David Savard	11			
2015-16	Jack Johnson	6			
2016-17	Seth Jones	12			

ICE TIME -	ALL PLAYERS	
2000-01	Deron Quint	24:05
2001-02	Lyle Odelein	22:11
2002-03	Jároslav Spacek	24:47
2003-04	Jaroslav Spacek	23:26
2005-06	Adam Foote	24:33
2006-07	Adam Foote	24:44
2007-08	Adam Foote	24:01
2008-09	Fedor Tyutin	23:30
2009-10	Fedor Tyutin	23:31
2010-11	Fedor Tyutin	22:41
2011-12	James Wisniewski	24:47
2012-13	Jack Johnson	25:58
2013-14	Jack Johnson	24:40
2014-15	Jack Johnson	24:09
2015-16	Jack Johnson	24:10
2016-17	Seth Jones	23:24
ICE TIME -	FORWARDS	
2000-01	Steve Heinze	18:49
2001-02	Mike Sillinger	20:51
2002-03	Ray Whitney	21:00
2003-04	Todd Marchant	20:38
2005-06	Sergei Fedorov	21:05
2006-07	David Vyborny	20:20
2007-08	Rick Nash	20:29
2008-09	Rick Nash	21:09
2009-10	Rick Nash	20:56
2010-11	R.J. Umberger	19:12
2011-12	Rick Nash	19:05
2012-13	R.J. Umberger	18:29
2013-14	Brandon Dubinsky	18:46
2014-15	Ryan Johansen ´	19:30
2015-16	Brandon Dubinsky	18:45
2016-17	Nick Foligno	18:25
	. .	



RAY WHITNEY

Seth Jones

12

2015-16 2016-17

^{*}Split between Nashville & Columbus

INDIVIDUAL LEADERS BY SEASON

GOAL	TENDERS							
GAMES PL			WINS			2015-16	Sergei Bobrovsky	35
2000-01	Ron Tugnutt	53	2000-01	Ron Tugnutt	22	2016-17	Sergei Bobrovsky	63
2001-02	Ron Tugnutt	44	2001-02	Ron Tugnutt	12			-
2002-03	Marc Denis	77	2002-03	Marc Denis	27	SHUTOUT	S	
2003-04	Marc Denis	66	2003-04	Marc Denis	21	2000-01	Ron Tugnutt	4
2005-06	Marc Denis	49	2005-06	Marc Denis	21	2001-02	Ron Tugnutt	2
2006-07	Fredrik Norrena	55	2006-07	Fredrik Norrena	24	2002-03	Marc Denis	5 5
2007-08	Pascal Leclaire	54	2007-08	Pascal Leclaire	24	2003-04	Marc Denis	5
2008-09	Steve Mason	61	2008-09	Steve Mason	33	2005-06	Marc Denis	1
2009-10	Steve Mason	58	2009-10	Steve Mason	20	2006-07	Fredrik Norrena	3
2010-11	Steve Mason	54	2010-11	Steve Mason	24	2007-08	Pascal Leclaire	9
2011-12	Steve Mason	46	2011-12	Steve Mason	16	2008-09	Steve Mason	10
2012-13	Sergei Bobrovsky	38	2012-13	Sergei Bobrovsky	21	2009-10	Steve Mason	5
2013-14	Sergei Bobrovsky	58 51	2013-14	Sergei Bobrovsky	32 30	2010-11	Mathieu Garon	3
2014-15 2015-16	Sergei Bobrovsky Sergei Bobrovsky	37	2014-15 2015-16	Sergei Bobrovsky Joonas Korpisalo	30 16	2011-12	Steve Mason	3
2015-16	Sergei Bobrovsky	63	2016-17	Sergei Bobrovsky	41	2011-12	Steve Mason Curtis Sanford	1 1
2010-17	Sei gei bobi ovsky	03	2010-17	Sei gei bubi uvsky	41	2012-13	Sergei Bobrovsky	
MINUTES	DI AVED		TIES*			2012-13	Sergei Bobrovsky	4 5
2000-01	Ron Tugnutt	3,129	2000-01	Ron Tugnutt	5	2014-15	Sergei Bobrovsky	2
2000-01	Ron Tugnutt	2,502	2001-01	Marc Denis	5	2015-16	Sergei Bobrovsky	1
2001-02	Marc Denis	4,511	2002-03	Marc Denis	8	2016-17	Sergei Bobrovsky	7
2002-03	Marc Denis	3,796	2002-03	Marc Denis	7	2010 17	oci gei bobi ovsky	,
2005-06	Marc Denis	2,786		since 2003-04	,	ASSISTS		
2006-07	Fredrik Norrena	2,952	not kept	511100 2000 04		2000-01	Ron Tugnutt	1
2007-08	Pascal Leclaire	2,986	OTL/SOL			2001-02	Ron Tugnutt	1
2008-09	Steve Mason	3,664	2005-06	Pascal Leclaire	3	2001 02	Marc Denis	i 1
2009-10	Steve Mason	3,201	2006-07	Fredrik Norrena	3	2002-03		Ó
2010-11	Steve Mason	3,027	2007-08	Pascal Leclaire	6	2003-04	Marc Denis	2
2011-12	Steve Mason	2,534		Fredrik Norrena	6	2005-06	Marc Denis	1
2012-13	Sergei Bobrovsky	2,219	2008-09	Steve Mason	7		Pascal Leclaire	1
2013-14	Sergei Bobrovsky	3,229	2009-10	Steve Mason	9	2006-07		0
2014-15	Sergei Bobrovsky	2,994	2010-11	Steve Mason	7	2007-08	Pascal Leclaire	2
2015-16	Sergei Bobrovsky	2,116	2011-12	Curtis Sanford	4	2008-09	Pascal Leclaire	1
2016-17	Sergei Bobrovsky	3,707	2012-13	Sergei Bobrovsky	6	2009-10	Steve Mason	2
00416.46	DAINIGE AVEDAGE		2013-14	Sergei Bobrovsky	5	2010-11	Mathieu Garon	1
	GAINST AVERAGE	0.77	2014-15	Sergei Bobrovsky	3	0044.40	Steve Mason	1
2000-01	Ron Tugnutt	2.44	2015-16	Joonas Korpisalo	4	2011-12	Steve Mason	2
2001-02	Ron Tugnutt	2.85	2016-17	Sergei Bobrovsky	5	2012-13	Carrai Dahrayaku	0
2002-03 2003-04	Marc Denis Marc Denis	3.09 2.56				2013-14	Sergei Bobrovsky Curtis McElhinney	1 1
2005-04	Pascal Leclaire	3.23	LOSSES	D T	0.5	2014-15	Sergei Bobrovsky	2
2005-00	Fredrik Norrena	2.78	2000-01	Ron Tugnutt	25	2015-16	Sergei Bobrovsky	2
2007-08	Pascal Leclaire	2.25	2001-02 2002-03	Ron Tugnutt Marc Denis	27 41	2016-17	oci gei bobi ovsky	0
2008-09	Steve Mason	2.29	2002-03	Marc Denis	36	2010 17		U
2009-10	Mathieu Garon	2.81	2005-06	Marc Denis	25	PENALTY	MINITES	
2010-11	Mathieu Garon	2.72	2006-07	Fredrik Norrena	23	2000-01	Ron Tugnutt	2
2011-12	Curtis Sanford	2.60	2007-08	Fredrik Norrena	19	2000 01	Marc Denis	2
2012-13	Sergei Bobrovsky	2.00	2008-09	Steve Mason	20	2001-02	Marc Denis	2
2013-14	Sergei Bobrovsky	2.38	2009-10	Steve Mason	26	2002-03	Marc Denis	6
2014-15	Sergei Bobrovsky	2.69	2010-11	Steve Mason	21	2003-04	Marc Denis	10
2015-16	Joonas Korpisalo	2.60	2011-12	Steve Mason	26	2005-06	Marc Denis	2
2016-17	Sergei Bobrovsky	2.06	2012-13	Sergei Bobrovsky	11		Pascal Leclaire	2
			2013-14	Sergei Bobrovsky	20	2006-07	Fredrik Norrena	6
SAVE PER			2014-15	Sergei Bobrovsky	17	2007-08	Pascal Leclaire	2
2000-01	Ron Tugnutt	.917	2015-16	Sergei Bobrovsky	19	2008-09	Steve Mason	2 2
2001-02	Ron Tugnutt	.900	2016-17	Sergei Bobrovsky	17	2009-10	Steve Mason	2
2002-03	Marc Denis	.903	DE0101011	•		0010 11	Mathieu Garon	2
2003-04	Marc Denis	.918	DECISION		F0	2010-11	Mathieu Garon	2
2005-06	Pascal Leclaire	.911	2000-01	Ron Tugnutt	52	2011 12	Steve Mason	2 2
2006-07	Fredrik Norrena	.904 .919	2001-02	Ron Tugnutt	42	2011-12	Steve Mason	0
2007-08 2008-09	Pascal Leclaire Steve Mason	.916	2002-03 2003-04	Marc Denis Marc Denis	76 64	2012-13 2013-14	Sergei Bobrovsky	2
2008-07	Mathieu Garon	.903	2005-04	Marc Denis	47	2013-14	Sergei Bobrovsky	4
2010-11	Mathieu Garon	.901	2006-07	Fredrik Norrena	50	2015-16	Sergei Bobrovsky	2
2010-11	Steve Mason	.901	2007-08	Pascal Leclaire	47	2013-10	Joonas Korpisalo	2
2011-12	Curtis Sanford	.911	2008-09	Steve Mason	60	2016-17	Sergei Bobrovsky	8
2012-13	Sergei Bobrovsky	.932	2009-10	Steve Mason	55	20.0 17	30. go. 200. 010ky	J
2013-14	Sergei Bobrovsky	.923	2010-11	Steve Mason	52			
2014-15	Sergei Bobrovksy	.918	2011-12	Steve Mason	45			
2015-16	Joonas Korpisalo	.920	2012-13	Sergei Bobrovsky	38			
2016-17	Sergei Bobrovsky	.931	2013-14	Sergei Bobrovsky	57			
	- ,		2014-15	Sergei Bobrovsky	50			

CAN	AEC DI AVED			DI I	IC MAINING DATING (M	IN FO O	MEC)		D-46: T	,	2008-09
	MES PLAYED				IS/MINUS RATING (M				Raffi Torres	6	
1.	Cam Atkinson	82	2016-17	1.	David Savard	+33	2016-17		Rick Nash	6	2007-08
	Boone Jenner	82	2016-17	2.	Jack Johnson	+23	2016-17		David Vyborny	6	2005-06
	Jack Johnson	82	2016-17		Brandon Saad	+23	2016-17		24.14.1,20.1.,	•	
								CHIC	TC ON OOAL		
	Brandon Saad	82	2016-17		Jan Hejda	+23	2008-09		TS ON GOAL		
	Gregory Campbell	82	2015-16	5.	Jan Hejda	+20	2007-08	1.	Rick Nash	329	2007-08
	Boone Jenner	82	2015-16	6.	Zach Werenski	+17	2016-17	2.	Rick Nash	306	2011-12
	Ryan Murray	82	2015-16	7.	Brandon Dubinsky	+16	2016-17	3.	Rick Nash	305	2010-11
				/٠							
	Ryan Johansen	82	2014-15		Nick Foligno	+16	2014-15	4.	Geoff Sanderson	286	2002-03
	David Savard	82	2014-15	9.	Scott Hartnell	+14	2016-17	5.	Rick Nash	269	2003-04
	Mark Letestu	82	2013-14		Boone Jenner	+14	2016-17	6.	Rick Nash	263	2008-09
	Jack Johnson	82	2013-14		Derek MacKenzie	+14	2010-11	7.	Rick Nash	254	2009-10
					Dei ek Mackelizie	+14	2010-11	7.			
	Ryan Johansen	82	2013-14						Nikolai Zherdev	254	2007-08
	Rick Nash	82	2011-12	PEN	IALTY MINUTES			9	Cam Atkinson	240	2016-17
	Vinny Prospal	82	2011-12	1.	Jody Shelley	249	2002-03	10	Ryan Johansen	237	2013-14
	Samuel Pahlsson	82	2010-11	2.		235	2011-12	10.	rtyan sonansen	207	2010 14
					Derek Dorsett					- /	
	R.J. Umberger	82	2010-11	3.	Jody Shelley	228	2003-04	SHU	OTING PERCENTAG		
	Antoine Vermette	82	2010-11	4.	Jared Boll	226	2007-08	1.	Raffi Torres	19.2	2009-10
	R.J. Umberger	82	2009-10	5.	Jody Shelley	206	2001-02	2.	Rick Nash	18.2	2005-06
	Antoine Vermette	82	2009-10	6.		184	2010-11	3.		17.7	2000-01
					Derek Dorsett			ა.	Espen Knutsen		
	R.J. Umberger	82	2008-09	7.	Jared Boll	182	2010-11		Andrew Cassels	17.7	2002-03
	Fedor Tyutin	82	2008-09	8.	Jared Boll	180	2008-09	5.	Steve Heinze	17.6	2000-01
	Jan Hejda	82	2008-09	9.	Jody Shelley	163	2005-06		Tyler Wright	17.6	2002-03
	Nikolai Zherdev	82	2007-08			150	2008-09	7	Antoine Vermette	17.3	2009-10
				IU.	Derek Dorsett	150	2008-09	7.			
	Rostislav Klesla	82	2007-08					8.	Nick Foligno	17.0	2014-15
	David Vyborny	82	2006-07	POV	VER PLAY GOALS			9.	Nick Foligno	16.2	2013-14
	Jason Chimera	82	2006-07	1.	Rick Nash	19	2003-04		Raffi Torres	16.2	2006-07
									italii lulles	10.2	2000-07
	Manny Malhotra	82	2006-07	2.	Geoff Sanderson	15	2002-03				
	David Vyborny	82	2003-04	3.	Steve Heinze	14	2000-01	FAC	E-OFF WINNING PE	RCENTA	.GE
	Geoff Sanderson	82	2002-03	4.	Nick Foligno	11	2016-17	(MI	N. 100 ATTEMPTS)		
	Luke Richardson	82	2002-03	••	Nick Foliano	11	2014-15	1.	Derek MacKenzie	59.4	2012-13
	Luke Michai uson	02	2002-03								
					Rick Nash	11	2005-06	2.	Manny Malhotra	59.0	2007-08
POI	NTS				Bryan Berard	11	2005-06	3.	Brandon Dubinsky	58.3	2012-13
1.	Rick Nash	79	2008-09	8.	Cam Atkinson	10	2016-17	4.	Manny Malhotra	58.0	2008-09
2.	Ray Whitney	76	2002-03	٥.		10	2015-16	5.		57.7	2008-09
					Scott Hartnell				Antoine Vermette		
3.	Nick Foligno	73	2014-15		Rick Nash	10	2009-10	6.	Kevyn Adams	57.4	2000-01
4.	Ryan Johansen	71	2014-15		Rick Nash	10	2007-08	7.	Mike Sillinger	57.0	2001-02
5.	Rick Nash	69	2007-08		Nikolai Zherdev	10	2005-06	8.	Geoff Platt	56.5	2006-07
					Mikotal Zilei dev	10	2003-00	0.			
6.	Andrew Cassels	68	2002-03						Mike Sillinger	56.5	2002-03
7.	Rick Nash	67	2009-10	SHC	RTHANDED GOALS			10.	Manny Malhotra	56.3	2005-06
	Geoff Sanderson	67	2002-03	1.	Rick Nash	5	2008-09		•		
9.	Rick Nash	66	2010-11	2.		4	2007-08	DOI	NTS BY DEFENSEMA	N	
				۷.	Rick Nash						
10.	Antoine Vermette	65	2009-10		David Vyborny	4	2003-04	1.	James Wisniewski	51	2013-14
	David Vyborny	65	2005-06	4.	Cam Atkinson	3	2016-17	2.	Zach Werenski	47	2016-17
	, , , ,				Matt Calvert	3	2016-17	3.	Jaroslav Spacek	45	2002-03
004	u.c					3					
GOA					R.J. Umberger		2010-11	4.	Seth Jones	42	2016-17
1.	Rick Nash	41	2003-04		Mike Sillinger	3	2002-03	5.	Jack Johnson	40	2014-15
2.	Rick Nash	40	2008-09	8.	Boone Jenner	2	2016-17	6.	David Savard	36	2014-15
3.	Rick Nash	38	2007-08		Cam Atkinson	2	2016-17	7.	Anton Stralman	34	2009-10
								/.			
4.	Cam Atkinson	35	2016-17		Cam Atkinson	2	2015-16		Fedor Tyutin	34	2008-09
5.	Geoff Sanderson	34	2002-03		Ryan Johansen	2	2014-15		Ron Hainsey	34	2006-07
6.	Ryan Johansen	33	2013-14		Brandon Dubinsky	2	2013-14	10.	Jack Johnson	33	2013-14
٠.	Rick Nash	33	2009-10		Derek MacKenzie	2	2013-14				
_								004	LC DV DEEENGENA		
8.	Rick Nash	32	2010-11		Artem Anisimov	2	2013-14	GUA	LS BY DEFENSEMA		
9.	Brandon Saad	31	2015-16		Mark Letestu	2	2012-13	1.	Seth Jones	12	2016-17
	Nick Foligno	31	2014-15		Derek MacKenzie	2	2011-12		Bryan Berard	12	2005-06
	Rick Nash	31	2005-06		Rick Nash	2	2011-12	3.	Zach Werenski	11	2016-17
	NICK Nasii	31	2003-00					٥.			
					Rick Nash	2	2009-10		David Savard	11	2014-15
ASS	SISTS				Antoine Vermette	2	2009-10		Jamie Heward	11	2000-01
1.	Ray Whitney	52	2002-03		Sergei Fedorov	2	2006-07	6.	Kevin Connauton	9	2014-15
2.	David Vyborny	48	2006-07		Jason Chimera	2	2006-07	٠.	Fedor Tyutin	9	2008-09
۷.											
	Andrew Cassels	48	2002-03		David Vyborny	2	2005-06		Ron Hainsey	9	2006-07
4.	Alexander Wennberg	46	2016-17		Adam Foote	2	2005-06		Rostislav Klesla	9	2006-07
5.	Ryan Johansen	45	2014-15		Geoff Sanderson	2	2002-03		Jaroslav Spacek	9	2002-03
						2			Jai Ostar Spacek	,	2002 00
6.	James Wisniewski	44	2013-14		Ray Whitney		2002-03				
7.	David Vyborny	43	2005-06		Tyler Wright	2	2002-03				
8.	Nick Foligno	42	2014-15		Espen Knutsen	2	2001-02				
	Espen Knutsen	42	2000-01								
10				044	AE WINDING COAL C						
IU.	Kristian Huselius	40	2009-10		1E-WINNING GOALS	_					
	Ray Whitney	40	2001-02	1.	Cam Atkinson	9	2016-17				
				2.	Brandon Saad	7	2015-16				
					Cam Atkinson	7	2014-15				
					Rick Nash	7	2010-11				
					Rick Nash	7	2003-04				
					Geoff Sanderson	7	2000-01				
				7.	Rick Nash	6	2009-10				
				/٠	MICK INGSII	U	2007-10				

TOP SINGLE SEASONS

ЦАТ	TRICKS			IC	CE T	IME - FORWARDS (N	AINI /O	CAMES)	DLI	IS/MINUS RATING (M	IN /OG	AMES)
ПАI 1.	Jeff Carter	2	2011-12	1.			111 N. 4 0 21:09	2008-09				
1.	Rick Nash	2	2011-12	1. 2.				2005-06	1.	Zach Werenski	17	2016-17
							21:01		2.	Jakub Voracek	11	2008-09
	Tyler Wright	2	2002-03	3.			21:00	2002-03	3.	Lukas Sedlak	10	2016-17
_	R.J. Umberger	2	2009-10	4.			20:56	2009-10	4.	Markus Nutivaara	7	2016-17
5.	Scott Hartnell	1	2016-17	5.			20:51	2001-02	5.	Boone Jenner	6	2013-14
	Cam Atkinson	1	2015-16	6.			20:41	2005-06	J.	Doone Jenner	O	2013-14
	Nick Foligno	1	2015-16	7.			20:38	2003-04				
	Brandon Saad	1	2015-16	8.			20:29	2007-08	PEI	IALTY MINUTES		
	Nick Foligno	1	2014-15	9.). [David Vyborny 2	20:22	2003-04	1.	Jared Boll	226	2007-08
	Cam Atkinson	1	2014-15	10	0. [David Vyborny 2	20:20	2006-07	2.	Jody Shelley	206	2001-02
	Scott Hartnell	1	2014-15			, ,			3.	Derek Dorsett	150	2008-09
	Cam Atkinson	1	2011-12						4.	Ole-Kristian Tollefsen		2006-07
	R.J. Umberger	1	2011-12									
	Matt Calvert	1	2010-11		RO	OKIE SKAT	ERS		5.	Serge Aubin	107	2000-01
	Kristian Huselius	1	2010-11			ES PLAYED			6.	Rick Nash	78	2002-03
	Rick Nash	1	2010-11	1.		William Karlsson	81	2015-16	7.	Duvie Westcott	77	2002-03
	Nikita Filatov	1	2008-09			Serge Aubin	81	2000-01	8.	Rostislav Klesla	74	2001-02
	Rick Nash	1	2007-08	2		Jakub Voracek	80	2008-09	9.	Mike Blunden	59	2009-10
	Rick Nash	1	2005-06	4.		David Vyborny	79	2000-07	7. 10.	Nikolai Zherdev	54	2003-04
	Bryan Berard	1	2005-06	5.		Zach Werenski	7 <i>7</i>	2016-17	10.	Nikotai Zherdev	54	2003-04
	David Vyborny	i	2003-04	5.	-		78	2006-07				
	Geoff Sanderson	i	2002-03	7		Gilbert Brule			P0\	VER PLAY GOALS		
	Ray Whitney	i	2002-03	7.		Jared Boll	75	2007-08	1.	Jaroslav Balastik	7	2005-06
	Espen Knutsen	1	2001-02	•		Rostislav Klesla	75	2001-02	2.	Rick Nash	6	2002-03
	Geoff Sanderson	1	2001-02	9.		Rick Nash	74	2002-03	3.	Nikolai Zherdev	5	2003-04
		1		70	0. I	Boone Jenner	72	2013-14	Э.			
	Tyler Wright		2000-01							David Vyborny	5	2000-01
	Deron Quint	1	2000-01	Р	OIN.	TS			5.	Zach Werenski	4	2016-17
	LTL BOINT OAMES			1.	. 7	Zach Werenski	47	2016-17		Boone Jenner	4	2013-14
	LTI-POINT GAMES			2.)	Rick Nash	39	2002-03				
1.	Rick Nash	24	2008-09	3.		Jakub Voracek	38	2008-09	SHO	RTHANDED GOALS		
2.	David Vyborny	19	2006-07								1	201/ 17
	David Vyborny	19	2005-06	4.		Nikolai Zherdev	34	2003-04	1.	Lukas Sedlak	1	2016-17
	Ray Whitney	19	2002-03	5.	5. I	David Vyborny	32	2000-01				
5.	Kristian Huselius	18	2009-10	6.	5. 9	Serge Aubin	30	2000-01	GAI	IE-WINNING GOALS		
	Andrew Cassels	18	2002-03	7.		Boone Jenner	29	2013-14	1.	Boone Jenner	5	2013-14
	Ray Whitney	18	2001-02	8.		Derick Brassard	25	2008-09	2.	Ryan Johansen	3	2011-12
8.	Nick Foligno	17	2014-15	9.		Jaroslav Balastik	22	2005-06		Jared Boll	3	2007-08
	Rick Nash	17	2005-06						,		2	2016-17
10.	Scott Hartnell	16	2014-15	71		Marko Dano	21	2014-15	4.	Oliver Bjorkstrand		
	Ryan Johansen	16	2013-14		I	Ryan Murray	21	2013-14		Jaroslav Balastik	2	2005-06
	Ríck Nash	16	2010-11		-	Ryan Johansen	21	2011-12		Rick Nash	2	2002-03
	Rick Nash	16	2009-10			•				Derrick Walser	2	2002-03
	Antoine Vermette	16	2009-10	G	OAL	S				Serge Aubin	2	2000-01
	Rick Nash	16	2007-08				17	2002-03		3		
				1.		Rick Nash	17		CHI	TS ON GOAL		
MUI	LTI-GOAL GAMES			2.		Boone Jenner	16	2013-14			100	004/ 45
1.	Cam Atkinson	7	2016-17	3.	3. I	Nikolai Zherdev	13	2003-04	1.	Zach Werenski	188	2016-17
••	Rick Nash	7	2010-11		9	Serge Aubin	13	2000-01	2.	Jaroslav Balastik	158	2005-06
3.	Nick Foligno	6	2014-15			David Vyborny	13	2000-01	3.	Rick Nash	154	2002-03
٥.	Scott Hartnell	6	2014-15	6.		Jaroslav Balastik	12	2005-06	4.	Nikolai Zherdev	137	2003-04
	Rick Nash	6	2008-09						5.	Boone Jenner	127	2013-14
	Rick Nash	6	2007-08	7.	-	Zach Werenski	11	2016-17	٠.	200000		
	Rick Nash	6	2007-08			Matt Calvert	11	2010-11	CHI	OTING PERCENTAGE	- (MINI /	O CAMECI
	Geoff Sanderson	6		9.). I	Derick Brassard	10	2008-09			•	•
9.		5	2002-03 2009-10	10	٥. ١	William Karlsson	9	2015-16	1.	Matt Calvert	22.0	2010-11
7.	Rick Nash				1	Ryan Johansen	9	2011-12	2.	Boone Jenner	12.6	2013-14
	R.J. Umberger	5	2008-09			Jakub Voracek	9	2008-09	3.	Lukas Sedlak	12.3	2016-17
	Rick Nash	5	2006-07						4.	Serge Aubin	11.8	2000-01
	Rick Nash	5	2005-06		(Gilbert Brule	9	2006-07	5.	Rick Nash	11.0	2002-03
	Geoff Sanderson	5	2000-01						٥.	Mick Hasii	11.0	2002 00
				Α	SSIS	STS						
ICE	TIME - ALL PLAYER			1.	. 7	Zach Werenski	36	2016-17	FAC	E-OFF WINNING PER	RCENTA	GE
1.	Jack Johnson	25:58	2012-13	2.		Jakub Voracek	29	2008-09	(mi	n. 100 attempts)		
2.	James Wisniewski		2011-12						1.	Geoff Platt	56.5	2006-07
	Jaroslav Spacek	24:47	2002-03	3.		Rick Nash	22	2002-03	2.	Lukas Sedlak	52.4	2016-17
4.	Adam Foote	24:44	2006-07	4.		Nikolai Zherdev	21	2003-04	3.	Serge Aubin	51.3	2000-01
5.	Jack Johnson	24:40	2013-14	5.	i. I	David Vyborny	19	2000-01	3. 4.	•	48.9	2005-01
6.	Adam Foote	24:33	2005-06	6.	. I	Ryan Murray	17	2013-14		Dan Fritsche		
7.	Jack Johnson	24:10	2015-16			Serge Aubin	17	2000-01	5.	Michael Chaput	48.6	2014-15
8.	Jack Johnson	24:09	2014-15	8.		Alexander Wennberg		2014-15				
9.	Fedor Tyutin	24:08	2011-12						POI	NTS BY DEFENSEMA	N	
10.		24:05	2000-01	9.		Grant Clitsome	15	2010-11	1.	Zach Werenski	47	2016-17
	Fedor Tyutin	24:05	2012-13		- 1	Derick Brassard	15	2008-09	2.	Ryan Murray	21	2013-14
	· · /···		·•						3.	Grant Clitsome	19	2010-11
									4.	Derrick Walser	17	2002-03
									5.	Rostislav Klesla	16	2001-02

00	ALC DV DEEENCEMA	M		7	Mara Dania	2 5/	2002.07		Fredrik Norrena	1	2007-08
1.	ALS BY DEFENSEMA Zach Werenski	AN 11	2016-17	7. 8.	Marc Denis Joonas Korpisalo	2.56 2.60	2003-04 2015-16		Marc Denis	1	2007-08
2.	Rostislav Klesla	8	2010-17	0.	Curtis Sanford	2.60	2013-10		Pascal Leclaire	i	2005-06
3.	Ryan Murray	4	2013-14	10	Sergei Bobrovsky	2.69	2011-12		Ron Tugnutt	i	2003-00
٥.	Grant Clitsome	4	2010-11	10.	Serger Dobrovsky	2.07	2014-13		Marc Denis	i	2001-02
	Derrick Walser	4	2002-03	SA	VE PERCENTAGE				Ron Tugnutt	i	2000-01
	Derrick Watser	-	2002 00		IN. 20 GAMES PLAYE	ום			non ragnati	•	2000 01
НА	T TRICKS			1.	Sergei Bobrovsky	.932	2012-13	PEN	IALTY MINUTES		
1.	Cam Atkinson	1	2011-12	2.	Sergei Bobrovsky	.931	2016-17	1.	Marc Denis	10	2003-04
	Matt Calvert	1	2010-11	3.	Sergei Bobrovsky	.923	2013-14	2.	Sergei Bobrovsky	8	2016-17
	Nikita Filatov	1	2008-09	4.	Joonas Korpisalo	.920	2015-16	3.	Fredrik Norrena	6	2006-07
				5.	Pascal Leclaire	.919	2007-08		Marc Denis	6	2002-03
	LTI-POINT GAMES			6.	Sergei Bobrovsky	.918	2014-15	5.	Sergei Bobrvosky	4	2014-15
1.	Zach Werenski	12	2016-17	_	Marc Denis	.918	2003-04	6.	Sergei Bobrovsky	2	2015-16
2.	Nikolai Zherdev	7	2003-04	8.	Ron Tugnutt	.917	2000-01		Joonas Korpisalo	2	2015-16
3.	Jakub Voracek	6	2008-09	9.	Steve Mason	.916	2008-09		Sergei Bobrovsky	2	2013-14
5.	Serge Aubin	6	2000-01	10.	Curtis McElhinney	.914	2014-15		Steve Mason	2	2011-12 2010-11
Э.	Marko Dano Boone Jenner	5 5	2014-15 2013-14	WI	NC				Mathieu Garon Steve Mason	2 2	2010-11
	Derick Brassard	5	2013-14	1.	Sergei Bobrovsky	41	2016-17		Mathieu Garon	2	2010-11
	Rick Nash	5	2002-07	2.	Steve Mason	33	2008-09		Steve Mason	2	2007-10
	MICK Masii	3	2002-03	3.	Sergei Bobrovsky	32	2013-14		Steve Mason	2	2008-09
MI	LTI-GOAL GAMES			4.	Sergei Bobrovsky	30	2014-15		Pascal Leclaire	2	2007-08
1.	Serge Aubin	3	2000-01	5.	Marc Denis	27	2002-03		Pascal Leclaire	2	2006-07
2.	William Karlsson	2	2015-16	6.	Steve Mason	24	2010-11		Marc Denis	2	2005-06
	Boone Jenner	2	2013-14		Pascal Leclaire	24	2007-08		Pascal Leclaire	2	2005-06
	Cam Atkinson	2	2011-12		Fredrik Norrena	24	2006-07		Fred Brathwaite	2	2003-04
	Ryan Johansen	2	2011-12	9.	Ron Tugnutt	22	2000-01		J.F. Labbe	2	2002-03
	Jaroslav Balastik	2	2005-06	10.	Marc Denis	21	2005-06		Marc Denis	2	2001-02
					Marc Denis	21	2003-04		Ron Tugnutt	2	2000-01
	TIME - ALL PLAYER				Sergei Bobrovsky	21	2012-13		Marc Denis	2	2000-01
1.	Zach Werenski	20:54	2016-17					D	DOKIE GOA	ITEN	IDEDC
2.	Ryan Murray	19:52	2013-14		SSES		0000 00				IDERS
3.	Rostislav Klesla	18:52	2001-02	1.	Marc Denis	41	2002-03		MES PLAYED	/1	2000 00
4. 5.	Serge Aubin Nikolai Zherdev	16:20 16:10	2000-01 2003-04	2. 3.	Marc Denis	36 27	2003-04 2001-02	1. 2.	Steve Mason Pascal Leclaire	61 33	2008-09 2005-06
Э.	Nikolai Zherdev	10:10	2003-04	3. 4.	Ron Tugnutt Steve Mason	26	2001-02	۷.	Pascal Lectaire	აა	2005-06
ICE	TIME - FORWARDS	(MIN 40	GAMES)	4.	Steve Mason	26	2009-10	MIN	IUTES PLAYED		
1.	Serge Aubin	16:20	2000-01	6.	Marc Denis	25	2005-06	1.	Steve Mason	3,664	2008-09
2.	Nikolai Zherdev	16:10	2003-04	0.	Ron Tugnutt	25	2000-01	2.	Marc Denis	1,830	2000-01
3.	Alexander Wennberg		2014-15	8.	Marc Denis	24	2001-02		riare Beilio	1,000	2000 01
4.	David Vyborny	15:25	2000-01	9.	Fredrik Norrena	23	2006-07	GOA	ALS-AGAINST AVER	AGE	
5.	William Karlsson	14:28	2015-16	10.	Steve Mason	21	2010-11		N. 20 GAMES PLAYE		
								1.	Steve Mason	2.29	2008-09
	OAITENDEL	16		TIE		_		2.	Joonas Korpisalo	2.60	2015-16
	OALTENDEF	13		1.	Marc Denis	8	2002-03				
	MES PLAYED		0000 00	2.	Marc Denis	7	2003-04		E PERCENTAGE	D 1	
1. 2.	Marc Denis Marc Denis	77 66	2002-03 2003-04	3.	Marc Denis	5 5	2001-02	- 1	N. 20 GAMES PLAYE	•	2015-16
3.	Sergei Bobrovsky	63	2003-04	5.	Ron Tugnutt Marc Denis	4	2000-01 2000-01	1. 2.	Joonas Korpisalo Steve Mason	.920 .916	2013-16
4.	Steve Mason	61	2008-09	6.	Ron Tugnutt	3	2001-01	۷.	Steve Mason	.710	2000-07
5.	Steve Mason	58	2009-10	7.	Fred Brathwaite	ĭ	2003-04	WIN	IS		
٠.	Sergei Bobrovsky	58	2013-14			-		1.	Steve Mason	33	2008-09
7.	Fredrik Norrena	55	2006-07	SH	UTOUTS			2.	Joonas Korpisalo	16	2015-16
8.	Steve Mason	54	2010-11	1.	Steve Mason	10	2008-09		•		
	Pascal Leclaire	54	2007-08	2.	Pascal Leclaire	9	2007-08	LOS	SSES		
10.	Ron Tugnutt	53	2000-01	3.	Sergei Bobrovsky	7	2016-17	1.	Steve Mason	20	2008-09
				4.	Sergei Bobrovsky	5	2013-14		Marc Denis	20	2000-01
	NUTES PLAYED				Steve Mason	5	2009-10				
1.	Marc Denis	4,511	2002-03		Marc Denis	5	2003-04		JTOUTS	40	
2.	Marc Denis	3,796	2003-04	•	Marc Denis	5	2002-03	1.	Steve Mason	10	2008-09
3.	Sergei Bobrovsky		2016-17	8.		4	2012-13	4.00	LICTO		
4.	Steve Mason	3,664	2008-09	10	Ron Tugnutt	4 3	2000-01		SISTS Pascal Leclaire	1	2005.07
5. 6.	Sergei Bobrovsky Steve Mason	3,299 3,201	2013-14 2009-10	10.	Mathieu Garon Steve Mason	ა 3	2010-11 2010-11	1.	rascal Lectaire	1	2005-06
o. 7.	Ron Tugnutt	3,129	2007-10		Fredrik Norrena	3	2006-07	CHI	JTOUTS		
7. 8.	Steve Mason	3,027	2010-11		i i cui in itui i ciia	J	2000-07	1.	Steve Mason	10	2008-09
9.	Sergei Bobrovsky		2014-15	Δς	SISTS			٠.	State Mason		2000 07
	Pascal Leclaire	2,986	2007-08	1.	Sergei Bobrovsky	2	2015-16	ASS	SISTS		
		_,		••	Sergei Bobrovsky	2	2014-15	1.	Pascal Leclaire	1	2005-06
GO	ALS-AGAINST AVER	AGE			Steve Mason	2	2011-12				· · · · · · ·
(MI	N. 20 GAMES PLAYE				Steve Mason	2	2009-10	PEI	NALTY MINUTES		
1.	Sergei Bobrovsky		2012-13		Pascal Leclaire	2	2007-08	1.	Joonas Korpisalo	2	2015-16
2.	Sergei Bobrovsky		2016-17	_	Marc Denis	2	2003-04		Steve Mason	2	2008-09
3.	Pascal Leclaire	2.25	2007-08	7.	Sergei Bobrovsky	1	2013-14		Pascal Leclaire	2	2005-06
4.	Steve Mason	2.29	2008-09		Curtis McElhinney	1 1	2013-14		Marc Denis	2	2000-01
5. 6.	Sergei Bobrovsky Ron Tugnutt	2.38 2.44	2013-14 2000-01		Mathieu Garon Steve Mason	1	2010-11 2010-11				
٥.	Non rugnutt	4.44	2000-01		JICYC Masuli	'	2010-11				

CAREER LEADERS

CAME	C DL AVED		DEN	ALTY MINUTES		CONS	ECUTIVE GAMES PLAYE	n
	S PLAYED Rick Nash	674	1.	Jared Boll	1,195		R.J. Umberger	288
1.			1. 2.	Jody Shelley	1,025	1.	10/10/08-1/10/12	200
2. 3.	Fedor Tyutin	553 543	2. 3.	Derek Dorsett	727	2.	Jason Chimera	243
ა. 4.	David Vyborny Jared Boll	543 518	3. 4.	Rick Nash	568	۷.	10/9/05-4/5/08	243
4. 5.		515	4. 5.	Rostislav Klesla	508	3.	Antoine Vermette	241
5. 6.	Rostislav Klesla	445	5. 6.		436	ა.	3/7/09-2/21/12	241
o. 7.	R.J. Umberger Cam Atkinson	382	o. 7.	Tyler Wright Brandon Dubinsky	436 379	4.	Ryan Johansen	202
7. 8.	Jody Shelley	380	7. 8.	Jason Chimera	372	4.	2/24/13-10/22/15	202
o. 9.		368	o. 9.		372 351	5.	David Vyborny	194
9. 10.	Jack Johnson	368 347	9. 10.	Fedor Tyutin Duvie Westcott	351 299	Э.	10/17/02-12/20/05	174
IU.	Matt Calvert	347	10.	Duvie Westcott	299		10/1//02-12/20/05	
POINT	rs		POW	ER PLAY GOALS				
1.	Rick Nash	547	1.	Rick Nash	83	DEE	ENSEMEN	
2.	David Vyborny	317	2.	R.J. Umberger	40			
3.	R.J. Umberger	250	3.	David Vyborny	36		S PLAYED	FF2
4.	Cam Atkinson	227	4.	Geoff Sanderson	34	1.	Fedor Tyutin	553
5.	Nick Foligno	219	5.	Cam Atkinson	27	2.	Rostislav Klesla	515
6.	Brandon Dubinsky	195	٠.		<u>-</u> ,	3.	Jack Johnson	368
7.	Ryan Johansen	193	SHOR	RTHANDED GOALS		4.	David Savard	326
8.	Fedor Tyutin	185	1.	Rick Nash	14	5.	Jan Hejda	302
9.	Nikolai Zherdev	181	2.	Cam Atkinson	7			
10.	Derick Brassard	169		David Vyborny	7	POINT		
10.	Derick Drassara	107	4.	R.J. Umberger	5	1.	Fedor Tyutin	185
GOAL	ς		٦.	Antoine Vermette	5	2	Jack Johnson	143
1.	Rick Nash	289		Derek MacKenzie	5	3.	Rostislav Klesla	133
2.	Cam Atkinson	121		Der ek Mackenzie	J	4.	James Wisniewski	121
3.	R.J. Umberger	120	GAM	E-WINNING GOALS		5.	David Savard	109
4.	David Vyborny	113	1.	Rick Nash	44			
4. 5.	Nick Foligno	93	2.	Cam Atkinson	25	GOALS		
6.	Geoff Sanderson	88	3.	Nick Foligno	17	1.	Rostislav Klesla	41
7.	Ryan Johansen	79	٥.	David Vyborny	17	2.	Fedor Tyutin	39
7. 8.	Nikolai Zherdev	76	5.	R.J. Umberger	15	3.	Jack Johnson	33
9.	Boone Jenner	73	J.	K.J. Ollibei gei	13	4.	David Savard	28
7. 10.	Scott Hartnell	64	SHUL	TS ON GOAL		5.	James Wisniewski	26
10.	Scott narthett	04	3no	Rick Nash	2,278			
ASSIS	тс		1. 2.	R.J. Umberger	1,107	ASSIS		
1.	Rick Nash	258	3.	Cam Atkinson	1,051	1.	Fedor Tyutin	146
2.	David Vyborny	204	3. 4.	David Vyborny	920	2.	Jack Johnson	110
3.	Fedor Tyutin	146	5.	Geoff Sanderson	720 795	3.	James Wisniewski	95
3. 4.	Brandon Dubinsky	135	J.	Ocom Sander Son	773	4.	Rostislav Klesla	92
4. 5.	R.J. Umberger	130	SHU	OTING PERCENTAGE		5.	David Savard	81
5. 6.	Nick Foligno	126		IMUM 200 SHOTS)				
7.	Ryan Johansen	114	1.	Scott Hartnell	14.0		LTY MINUTES	
7. 8.	Derick Brassard	111	2.	Mike Sillinger	13.7	1.	Rostislav Klesla	508
9.	Jack Johnson	110	3.	Nick Foligno	13.4	2.	Fedor Tyutin	351
7. 10.	Cam Atkinson	106	4.	Espen Knutsen	13.3	3.	Duvie Westcott	299
10.	Calli Atkilisoli	100	5.	Antoine Vermette	12.8	4.	Ole-Kristian Tollefsen	
PLUS	MINUS RATING		J.	Antonie vermette	12.0	5.	Dalton Prout	263
	MUM 100 GAMES)		НΔТ	TRICKS				
1.	David Savard	25	1.	Rick Nash	5			
2.	Brandon Saad	24	2.	Tyler Wright	3			
3.	Jan Hejda	23		Cam Atkinson	3			
4.	Derek MacKenzie	19	4.	Scott Hartnell	2			
5.	Brandon Dubinsky	18		Nick Foligno	2			
6.	Cam Atkinson	9		Jeff Carter	2			
٥.	Nick Foligno	9		Geoff Sanderson	2			
8.	Anders Eriksson	6		R.J. Umberger	2			
٥.	Nikita Nikitin	6	9.	Brandon Saad	1			
10.	Scott Hartnell	4	<i>,</i> .	Bryan Berard	i			
	Jeott Hai tilett	-		Matt Calvert	1			
				Nikita Filatov	1			
				Kristian Huselius	1			
				Espen Knutsen	1			
				Deron Quint	1			
				David Vyborny	1			
				Ray Whitney	1			
				nay willing	•			

GOALTENDERS GAMES PLAYED

1.	Marc Denis	266
2.	Sergei Bobrovsky	247
3.	Steve Mason	232
4.	Pascal Leclaire	125
5.	Fredrik Norrena	100

MINUTES PLAYED

1.	Marc Denis	15,259
2.	Sergei Bobrovsky	14,336
3.	Steve Mason	13,137
4.	Pascal Leclaire	6,898
5.	Ron Tugnutt	5,631

WINS

1.	Sergei Bobrovsky	13
2.	Steve Mason	96
3.	Marc Denis	84
4.	Pascal Leclaire	45
5.	Fredrik Norrena	35

LOSSES

1.	Marc Denis	146
2.	Steve Mason	99
3.	Sergei Bobrovsky	84
4.	Pascal Leclaire	55
5.	Ron Tuanutt	52

TIES

1.	Marc Denis	24
2.	Ron Tugnutt	8
3.	Fred Brathwaite	1

OVERTIME/SHOOTOUT LOSSES

1.	Steve Mason	27 (8/19
2.	Sergei Bobrovsky	20 (11/9)
3.	Pascal Leclaire	12 (4/8)
4.	Mathieu Garon	12 (6/6)
5.	Fredrik Norrena	11 (3/8)

SHUTOUTS

5110	0015	
1.	Sergei Bobrovsky	19
	Steve Mason	19
3.	Marc Denis	12
4.	Pascal Leclaire	10
5.	Ron Tugnutt	6

GOALS-AGAINST AVERAGE (MINIMUM 70 GAMES PLAYED)

1.	Sergei Bobrovsky	2.36
2.	Ron Tugnutt	2.62
3.	Mathieu Garon	2.77
4.	Fredrik Norrena	2.79
5	Pascal Leclaire	2 82

SAVE PERCENTAGE

1.	Sergei Bobrovsky	.923
2.	Ron Tugnutt	.910
3.	Curtis McElhinney	.909
4.	Pascal Leclaire	.907
5.	Marc Denis	.905

SAVES

1.	Marc Denis	7,251
2.	Sergei Bobrovsky	6,755
3.	Steve Mason	5,919
4.	Pascal Leclaire	3,161
5.	Ron Tugnutt	2,477

SHOTS AGAINST

1.	Marc Denis	8,016
2.	Sergei Bobrovsky	7,318
3.	Steve Mason	6,553
4.	Pascal Leclaire	3,485
5.	Ron Tuanutt	2.723

ASSISTS

1.	Sergei Bobrovsky	5
	Steve Mason	5
3.	Marc Denis	4
	Pascal Leclaire	4
5.	Curtis McElhinney	2
	Ron Tugnutt	2

PENALTY MINUTES

L 11/	ALI I PINIO I LO	
1.	Marc Denis	22
2.	Sergei Bobrovsky	16
	Steve Mason	8
4.	Fredrik Norrena	6
	Pascal Leclaire	6



STREAKS

LONGEST WINNING STREAK

11/29/16-1/3/17	16
3/18-4/4/15	9
1/6-1/23/14	8
12/1-12/16/14	7
3/24-4/3/06	6
	3/18-4/4/15 1/6-1/23/14 12/1-12/16/14

LONGEST POINT STREAK

1.	11/25/16-1/3/17 (17-0-1)	18
2.	3/18-4/11/15 (12-0-1)	13
3.	2/26-3/22/13 (8-0-4)	12
4.	12/1-12/20/14 (8-0-1)	9
5.	1/6-1/23/14 (8-0-0)	8
	1/15-2/6/01 (4-0-2-2)	8

LONGEST WINLESS STREAK

1.	10/24-11/11/14 (0-8-1)	9
	12/10-12/26/09 (0-7-2)	9
	12/4-12/23/03 (0-6-1-2)	9
4.	10/9-10/22/15 (0-8-0)	8
	10/7-10/22/11 (0-7-1)	8
	11/10-11/24/06 (0-7-1)	8
	3/3-3/18/04 (0-8-0-0)	8
	11/17-12/3/00 (0-8-0-0)	8

LONGEST POINTLESS STREAK

LOI	OLD I OINTELDS 5	INEAN
1.	10/9-10/22/15	8
	3/3-3/18/04	8
	11/17-12/3/00	8
3.	11/11-11/25/05	7
4.	10/24-11/4/14	6
	11/10-11/20/06	6
	2/15-2/25/03	6
	10/20-11/1/01	6

LONGEST SHUTOUT STREAK

Overall	199:19	12/23/08-1/2/09
Home	193:41	2/19-3/10/17
Road	166:06	12/1-1/9/06

LONGEST SCORELESS STREAK

Overall 219:46 12/1-12/10/01 Home 178:48 3/15-3/27/11 Road 207:07 3/26-4/5/01

MOST CONSECUTIVE OVERTIME GAMES

Overall	6 12/9-12/20/14 (20TW, 3SOW, 10TL)
Home	4 11/27-12/12/15 (10TW, 20TL, 1SOL)
	4 12/9-12/20/14 (10TW, 2SOW, 10TL)
	4 2/26-3/7/13 (20TW, 1SOW, 10TL)
Road	4 3/24-4/8/09 (1SOW, 10TL, 2SOL)

MOST CONSECUTIVE GAMES WITHOUT BEING SHUT OUT

Overall 51 4/8/09-1/12/10 Home 45 3/20/07-3/26/08 Road 45 1/9/09-1/12/10

LONGEST HOME WINNING STREAK

11/29/16-1/3/17	8
10/21-11/18/16	7
3/24-4/10/15	6
12/26/07-1/15/08	6
2/25-3/16/17	5
1/30-3/11/14	5
1/10-1/23/14	5
11/29-12/17/08	5
1/20-2/8/06	5
	10/21-11/18/16 3/24-4/10/15 12/26/07-1/15/08 2/25-3/16/17 1/30-3/11/14 1/10-1/23/14 11/29-12/17/08

LONGEST HOME POINT STREAK

1.	2/11-3/31/13 (9-0-3)	12
2.	11/29/16-1/3/17 (8-0-0)	8
	10/21-11/21/16 (7-0-1)	8
4.	3/24-4/10/15 (6-0-0)	6
	1/30-3/13/14 (5-0-1)	6
	12/26/07-1/15/08 (6-0-0)	6
	1/20-2/12/03 (4-0-2-0)	6
	11/13-11/27/01 (4-0-1-1)	6
	1/15-2/10/01 (4-0-1-1)	6

LONGEST HOME WINLESS STREAK

1.	12/4-12/31/03 (0-6-1-1)	8
	10/4-11/9/01 (0-6-2-0)	8
3.	1/29-3/7/08 (0-4-3)	7
	1/26-2/28/02 (0-4-1-2)	7
5.	10/9-11/10/15 (0-6-0)	6
	3/9-3/27/11 (0-4-2)	6

LONGEST HOME POINTLESS STREAK

1.	10/9-11/10/15	6
	10/12-11/9/01	6
3.	2/24-3/7/15	5
	11/11-11/25/05	5
	12/19-12/31/03	5
	11/17-12/2/00	5

LONGEST ROAD WINNING STREAK

1.	12/1-12/31/16	8
	3/6-3/28/15	8
3.	1/19-2/18/11	6
4.	11/4-11/24/10	5
5.	12/4-12/16/14	4
	12/2-12/12/06	4

LONGEST ROAD POINT STREAK

1.	11/20-12/31/16 (10-0-1)	11
2.	3/6-4/11/15 (9-0-1)	10
3.	1/15-2/18/11 (6-0-2)	8
4.	3/7-4/8/09 (4-0-3)	7
5.	3/13-3/30/17 (3-0-2)	5
	1/31-2/28/17 (3-0-2)	5
	11/4-11/24/10 (5-0-0)	5
	10/30-11/22/08 (3-0-2)	5
	12/2-12/14/06 (4-0-1)	5

LONGEST ROAD WINLESS STREAK

LONGE	ST KOAD WINEESS STK	
1.	10/9-12/20/03 (0-11-1-2)	14
2.	11/21-1/5/10 (0-9-4)	13
3.	1/10-2/23/04 (0-8-3-0)	11
4.	12/15-1/30/02 (0-9-1-0)	10
5.	10/12-11/20/05 (0-9-0)	9

LONGEST ROAD POINTLESS STREAK		
1.	10/12-11/20/05	9
2.	2/18-3/24/03	8
3.	10/8-11/5/11	7
4.	1/23-2/18/13	6
	2/4-2/23/04	6

MOST CONSECUTIVE GAMES SCORING A POWER PLAY GOAL

Overall	8	10/10-10/27/02 (10 goals)
Home	14	11/22/06-1/27/07 (22 goals)
Road	5	4x, most recent,

3/29-4/12/14 (6 goals)

MOST CONSECUTIVE GAMES ALLOWING A POWER PLAY GOAL

Overall	10	2/18-3/9/07 (16 goals)
Home	9	2/18-4/1/07 (14 goals allowed)
Road	9	3x most recent

Road 9 3x, most recent, 1/18-3/3/07 (17 goals)

MOST CONSECUTIVE GAMES SCORING A SHORTHANDED GOAL

Overall	3	11/7/02-11/12/02 (3 goals)
Home	2	2x, most recent,
		40/05 40/05/40/0

10/25-10/27/13 (2 goals) Road 3 12/26/02-1/3/03 (3 goals)

MOST CONSECUTIVE GAMES

ALLOWI	INU A	MONTHANDED OUAL
Overall	4	1/7-1/14/11 (4 goals)
Home	2	4x, most recent,
		1/11-1/14/11 (2 goals)
Road	2	7x, most recent, 2/23-2/29/16

(2 goals)

BEST RECORD (BY POINTS) AT EACH GAME

	I KECUI	id) dr	LOIMIN) AI EACH DAME					
GAME	MOST PTS	# TIMES	LAST TIME	RECORD	GAME	MOST PTS	# TIMES	LAST TIME	RECORD
1	2	6x	2014-15	1-0-0	42	62	1x	2016-17	29-9-4
2	4	2x	2014-15	2-0-0	43	64	1x	2016-17	30-9-4
3	5	1x	2006-07	2-0-1	44	64	1x	2016-17	30-10-4
4	6	3x	2014-15	3-1-0	45	66	1x	2016-17	31-10-4
5	8	1x	2009-10	4-1-0	46	68	1x	2016-17	32-10-4
6	10	1x	2009-10	5-1-0	47	68	1x	2016-17	32-11-4
7	10	1x	2009-10	5-2-0	48	68	1x	2016-17	32-12-4
8	10	2x	2010-11	5-3-0	49	70	1x	2016-17	33-12-4
9	12	2x	2010-11	6-3-0	50	71	1x	2016-17	33-12-5
10	13	1x	2007-08	6-3-1	51	71	1x	2016-17	33-13-5
11	15	1x	2007-08	7-3-1	52	73	1x	2016-17	34-13-5
12	16	2x	2010-11	8-4-0	53	73	1x	2016-17	34-14-5
13	18	1x	2007-08	8-3-2	54	75	1x	2016-17	35-14-5
14	18	3x	2016-17	8-4-2	55	75	1x	2016-17	35-15-5
15	20	1x	2016-17	9-4-2	56	77	1x	2016-17	36-15-5
16	22	1x	2016-17	10-4-2	57	79	1x	2016-17	37-15-5
17	23	1x	2016-17	10-4-3	58	79	1x	2016-17	37-16-5
18	24	1x	2010-11	12-6-0	59	81	1x	2016-17	38-16-5
19	26	1x	2010-11	13-6-0	60	83	1x	2016-17	39-16-5
20	28	1x	2010-11	14-6-0	61	84	1x	2016-17	39-16-6
21	28	2x	2016-17	12-5-4	62	86	1x	2016-17	40-16-6
22	30	1x	2016-17	13-5-4	63	86	1x	2016-17	40-17-6
23	32	1x	2016-17	14-5-4	64	88	1x	2016-17	41-17-6
24	34	1x	2016-17	15-5-4	65	90	1x	2016-17	42-17-6
25	36	1x	2016-17	16-5-4	66	92	1x	2016-17	43-17-6
26	38	1x	2016-17	17-5-4	67	92	1x	2016-17	43-18-6
27	40	1x	2016-17	18-5-4	68	94	1x	2016-17	44-18-6
28	42	1x	2016-17	19-5-4	69	96	1x	2016-17	45-18-6
29	44	1x	2016-17	20-5-4	70	98	1x	2016-17	46-18-6
30	46	1x	2016-17	21-5-4	71	100	1x	2016-17	47-18-6
31	48	1x	2016-17	22-5-4	72	100	1x	2016-17	47-19-6
32	50	1x	2016-17	23-5-4	73	101	1x	2016-17	47-19-7
33	52	1x	2016-17	24-5-4	74	103	1x	2016-17	48-19-7
34	54	1x	2016-17	25-5-4	75	105	1x	2016-17	49-19-7
35	56	1x	2016-17	26-5-4	76	106	1x	2016-17	49-19-8
36	58	1x	2016-17	27-5-4	77	106	1x	2016-17	49-20-8
37	58	1x	2016-17	27-6-4	78	106	1x	2016-17	49-21-8
38	58	1x	2016-17	27-7-4	79	106	1x	2016-17	49-22-8
39	60	1x	2016-17	28-7-4	80	106	1x	2016-17	49-23-8
40	60	1x	2016-17	28-8-4	81	106	1x	2016-17	49-24-8
41	62	1x	2016-17	29-8-4	82	108	1x	2016-17	50-24-8



BEST HOME RECORD (BY POINTS) AT EACH GAME

GAME	MOST PTS	# TIMES	LAST TIME	RECORD	GAME	MOST PTS	# TIMES	LAST TIME	RECORD
1	2	6x	2014-15	1-0-0	22	35	1x	2016-17	17-4-1
2	4	4x	2009-10	2-0-0	23	35	1x	2016-17	17-5-1
3	6	2x	2007-10	3-0-0	24	37	1x	2016-17	18-5-1
-	-								
4	6	2x	2009-10	3-1-0	25	37	1x	2016-17	18-6-1
5	7	2x	2009-10	3-1-1	26	37	1x	2016-17	18-7-1
6	9	1x	2007-08	4-1-1	27	39	1x	2016-17	19-7-1
7	11	1x	2007-08	5-1-1	28	39	1x	2016-17	19-8-1
8	12	1x	2016-17	6-2-0	29	41	1x	2016-17	20-8-1
9	14	1x	2016-17	7-2-0	30	43	1x	2016-17	21-8-1
10	15	1x	2016-17	7-2-1	31	43	1x	2016-17	21-9-1
11	15	3x	2016-17	7-3-1	32	45	1x	2016-17	22-9-1
12	17	2x	2016-17	8-3-1	33	47	1x	2016-17	23-9-1
13	19	1x	2016-17	9-3-1	34	49	1x	2016-17	24-9-1
14	21	1x	2016-17	10-3-1	35	51	1x	2016-17	25-9-1
15	23	1x	2016-17	11-3-1	36	53	1x	2016-17	26-9-1
16	25	1x	2016-17	12-3-1	37	53	1x	2016-17	26-10-1
17	27	1x	2016-17	13-3-1	38	55	1x	2016-17	27-10-1
18	29	1x	2016-17	14-3-1	39	57	1x	2016-17	28-10-1
19	31	1x	2016-17	15-3-1	40	57	1x	2016-17	28-11-1
20	31	1x	2016-17	15-4-1	41	57	1x	2016-17	28-12-1
21	33	1x	2016-17	16-4-1					

BEST ROAD RECORD (BY POINTS) AT EACH GAME

GAME	MOST PTS	# TIMES	LAST TIME	RECORD	GAME	MOST PTS	# TIMES	LAST TIME	RECORD
1	2	9x	2016-17	1-0-0	22	31	1x	2016-17	14-5-3
2	4	2x	2013-14	2-0-0	23	31	1x	2016-17	14-6-3
3	6	1x	2010-11	3-0-0	24	31	1x	2016-17	14-7-3
4	6	1x	2010-11	3-1-0	25	33	1x	2016-17	15-7-3
5	8	1x	2010-11	4-1-0	26	34	1x	2016-17	15-7-4
6	10	1x	2010-11	5-1-0	27	36	1x	2016-17	16-7-4
7	12	1x	2010-11	6-1-0	28	38	1x	2016-17	17-7-4
8	14	1x	2010-11	7-1-0	29	39	1x	2016-17	17-7-5
9	16	1x	2010-11	8-1-0	30	39	1x	2016-17	17-8-5
10	16	1x	2010-11	8-2-0	31	41	1x	2016-17	18-8-5
11	16	1x	2010-11	8-3-0	32	41	1x	2016-17	18-9-5
12	17	1x	2016-17	7-2-3	33	43	1x	2016-17	19-9-5
13	19	1x	2016-17	8-2-3	34	45	1x	2016-17	20-9-5
14	21	1x	2016-17	9-2-3	35	47	1x	2016-17	21-9-5
15	23	1x	2016-17	10-2-3	36	48	1x	2016-17	21-9-6
16	25	1x	2016-17	11-2-3	37	49	1x	2016-17	21-9-7
17	27	1x	2016-17	12-2-3	38	49	1x	2016-17	21-10-7
18	27	1x	2016-17	12-3-3	39	49	1x	2016-17	21-11-7
19	27	1x	2016-17	12-4-3	40	49	1x	2016-17	21-12-7
20	29	1x	2016-17	13-4-3	41	51	1x	2016-17	22-12-7
21	29	1x	2016-17	13-5-3					

ATTENDANCE AT NATIONWIDE ARENA

LARGEST AT	TENDANCE (No	o. of Games over 19,00	0 - 15)	MOST SELLOUTS VS. TEAMS				
DATE	ATTN.	OPPONENT	SCORE	NUMBER	OPPONENT	M.R. DATE	SCORE	
1/21/13	19,206	vs. Detroit	3-4 S0L	23	Detroit	2/11/17	2-1 W	
2/17/17	19,188	vs. Pittsburgh	2-1 OTW	16	Pittsburgh	2/17/17	2-1 OTW	
4/9/16	19,177	vs. Chicago	5-4 OTW	16	Chicago	4/9/16	5-4 OTW	
3/12/09	19,167	vs. Pittsburgh	4-3 SOW	9	Nashville	4/27/13	3-1 W	
2/11/17	19,143	vs. Detroit	2-1 W	9	Minnesota	10/3/09	2-1 W	
12/4/10	19,143	vs. Pittsburgh	2-7 L	8	NY Rangers	1/7/17	4-5 L	
10/30/09	19,136	vs. Pittsburgh	3-4 S0L	8	Colorado	2/10/06	1-4 L	
12/22/16	19,115	vs. Pittsburgh	7-1 W	7	Calgary	10/4/13	3-4 L	
3/25/17	19,052	vs. Philadelphia	1-0 W	7	Edmonton	2/5/11	4-3 W	
1/21/17	19,033	vs. Carolina	3-2 W	7	St. Louis	12/28/02	1-6 L	

RGEST MARGIN OF VICTORY/DEFEAT

LARGEST N	MARGIN OF VICTOR	Υ		LARGEST M	ARGIN	OF DEFEAT		
DATE M	ARGIN OPPONEN	T SCORE CB	J/OPP GOALTENDERS	DATE MA	ARGIN	OPPONENT	SCORE	CBJ/OPP GOALTENDERS
11/4/16	10 vs. Montre	eal 10-0 Bol	brovsky/Montoya	11/11/09	8	vs. Detroit	1-9	Mason, Garon/Howard
2/25/17	7 vs. NY Isla	nders 7-0 Ko	rpisalo/Greiss, Berube	3/30/02	8	at San Jose	2-10	Denis, Tugnutt/Kiprusoff
11/10/10	7 vs. St. Lou		son/Conklin, Halak	2/4/02	8	vs. Boston		Denis/Grahame
12/22/16	6 vs. Pittsbu		brovsky/Murray, Fleury	11/19/13	7	at Edmonton		McElhinney, Bobrovsky/Dubnyk
2/6/15	6 vs. St. Lou		Elhinney/Elliott, Allen	11/5/11	7	at Philadelph		Mason, York/Bryzgalov
11/25/13	6 at Toronto		brovsky/Reimer, Bernier	1/22/04	7	at Chicago	0-7	Brathwaite/Anderson
3/7/09	6 at Detroit	8-2 Ma	son/Conklin, Osgood					
SHOTS	S & SHOT D	IFFERENT	TIAL IN VICTORY	DEFEAT				
LARGEST S	HOT DIFFERENCE	FOR IN WIN		LARGEST SI	HOT DIE	FERENCE FO	OR IN LOSS	
DATE	SHOT DIFF.	OPPONENT	SCORE	DATE	SHOT	DIFF.	OPPONENT	SCORE
4/27/13	27 (47-20)	vs. Nashville	3-1 W	4/3/12	32 (5	54-22)	at Phoenix	0-2 L
12/3/16	26 (60-34)	at Arizona	3-2 SOW	3/18/14	27 (4		vs. Carolina	1-3 L
10/28/05	25 (53-28)	vs. Minnesota	2-1 SOW	11/1/08			vs. Chicago	3-4 S0L
2/25/17	21 (45-24)	vs. NY Islander		2/10/13			vs. Edmonto	
12/6/13	21 (41-20)	vs. Minnesota	4-0 W	1/13/07	23 (4	≨0-17) ·	vs. Nashville	e 1-4 L
3/22/16	20 (53-33)	vs. Philadelphia						
3/18/08	20 (38-18)	vs. Calgary	3-0 W					
LARGESTS	HOT DIFFERENCE	AGAINST IN WIN		I ARGEST SI	HOT DIE	FERENCE AG	AINST IN I (nss
DATE	SHOT DIFF.	OPPONENT	SCORE	DATE			OPPONENT	SCORE
12/4/14	-35 (20-55)	at Florida	4-3 SOW	3/26/16			at Nashville	1-5 L
3/16/08	-29 (17-46)	vs. Detroit	4-3 W	12/31/05			at Detroit	2-5 L
1/14/06	-29 (23-52)	at Florida	5-4 OTW	1/7/06			at Colorado	2-3 SOL
3/18/15	-27 (20-47)	at Edmonton	4-3 SOW	11/17/02	-		at Dallas	2-3 OTL
10/27/06	-24 (14-38)	vs. Los Angeles		2/7/14			at San Jose	2-3 L
3/8/02	-24 (17-41)	vs. NY Islander:		2/14/04			vs. San Jose	
MOST SHO	TS IN WIN			MOST SHOT	SINIO	cc		
DATE	SHOTS	OPPONENT	SCORE	DATE			OPPONENT	SCORE
12/3/16	60	at Arizona	3-2 SOW	4/3/12			at Phoenix	0-2 L
3/22/16	53	vs. Philadelphia		11/1/08			vs. Chicago	3-4 SOL
10/28/05	53	vs. Minnesota	2-1 SOW	11/29/11			at Vancouver	
4/27/13	47	vs. Nashville	3-1 W	2/24/15			vs. Buffalo	2-4 L
2/25/17	45	vs. NY Islander		3/18/14			vs. Carolina	1-3 L
2/28/04	44	vs. Colorado	5-4 OTW	10/22/00			vs. Detroit	1-2 OTL
11/27/15	43	vs. Pittsburgh	2-1 OTW					
1/24/06	43	vs. Vancouver	6-5 W					
MOST SHOT	TS ALLOWED IN WI	M		MOST SHOT	S ALLO	WED IN LOSS	6	
DATE	SHOTS	OPPONENT	SCORE	DATE	SH	OTS	OPPONENT	SCORE
12/4/14	55	at Florida	4-3 SOW	11/12/02	į	51 :	at Colorado	4-5 L
	52	at NY Islanders		2/14/04	į	50	vs. San Jose	
4/11/15 1/14/06	52 52	at Florida	5-4 OTW	3/26/16			at Nashville	1-5 L
11/19/10	50	at Anaheim	4-3 W	11/21/09			at Nashville	3-4 SOL
12/17/08	48	vs. San Jose	2-1 OTW	1/21/06			at Nashville	2-7 L
,,				1/7/06	4	48	at Colorado	2-3 SOL
EEWEGT G	LOTE IN WIN							
	HOTS IN WIN	ODDONENT	COORE	FEWEST SH	IOTS IN	LOSS		
DATE	SHOTS	OPPONENT	SCORE	DATE	SH	OTS	OPPONENT	SCORE
3/2/02	13	at Los Angeles	2-0 W	4/1/03		10	at Philadelpl	hia 0-4 L
10/27/15	14	at New Jersey	3-1 W	3/8/10		11	at Los Angel	es 0-6 L
10/27/06 1/8/06	14 15	vs. Los Angeles at Phoenix	5 2-0 W 5-2 W	1/3/02		11	at St. Louis	2-4 L
1/2/04	15	at Tampa Bay	2-0 W	3/22/08		12	vs. Detroit	1-4 L
1/2/04	13	астаніра ваў	2-0 W	2/15/13		13	at Los Angel	es 1-2 L
	HOTS ALLOWED IN					LOWED IN LO		
DATE	SHOTS	OPPONENT	SCORE	DATE			OPPONENT	SCORE
11/7/03	14	vs. Atlanta	4-2 W	2/21/09			vs. Anaheim	
11/22/08	15	at Atlanta	2-0 W	2/10/13			vs. Edmonto	
12/12/07	16	vs. Colorado	4-1 W	1/19/08			at Dallas	1-3 L
12/18/16	17 (5x)	at Vancouver	4-3 OTW	1/10/01		14	vs. Colorado	2-4 L

11/16/05

16

vs. St. Louis

0-2 L

MOST GOALS OVER STRETCH

MU	31 OOAL3 OV	er jireich	l					
2-GAM	IE STRETCH		3-GAM	E STRETCH		4-GAM	IE STRETCH	
1.	11/1-11/4/16	13	1.	10/28-11/4/16	17	1.	3/19-3/27/15	19
2.	1/11-1/13/03	12	2.	2/25-3/1/01	15	2.	16x, MR: 1/22-1/31/17	18
	4/5-4/7/12	12		11/7-11/12/02	15		,	
	2/25-2/26/17	12		1/10-1/13/03	15			
5.	11/4-11/5/16	11		1/11-1/15/03	15			
	2/6-2/7/15	11		3/3-3/7/09	15			
	3/25-3/27/10	11		3/25-3/28/10	15			
	3/23-3/25/10	11		2/19-2/26/17	15			
	12/9-12/10/06	11	9.	16x, MR: 12/5-12/10/16	14			
	2/6-2/8/06	11						
	1/8-1/11/06	11						
	11/7-11/9/02	11						
5-GAM	IE STRETCH		6-GAM	ME STRETCH		7-GAM	IE STRETCH	
1.	11/4-11/12/16	24	1.	11/1-11/12/16	27	1.	10/28-11/12/16	31
2.	3/19-3/28/15	23		1/11-1/23/14	27	2.	12/9-12/22/16	30
	2/25-3/9/01	23	3.	12/10-12/22/16	26		11/4-11/18/16	30
4.	2/15-2/26/27	22		11/4-11/15/16	26		1/10-1/23/14	30
	12/22-12/31/16	22		3/19-3/31/15	26	5.	11/1-11/15/16	29
	3/18-3/27/15	22		3/18-3/28/15	26		3/19-4/2/15	29
	1/11-1/21/14	22		2/6-2/17/15	26		3/18-3/31/15	29
	12/9-12/16/06	22		12/9-12/18/06	26		1/11-1/25/14	29
	1/8-1/16/06	22	9.	11x, MR: 12/22-1/3/17	25		12/5-12/18/06	29
	1/11-1/20/03	22					12/2-12/16/06	29
8-GAM	IE STRETCH		9-GAM	E STRETCH		10-GA	ME STRETCH	
1.	12/5-12/22/16	34	1.	12/10-12/29/16	37	1.	3/19-4/8/15	42
	3/19-4/4/15	34		10/28-11/18/16	37	2.	12/10-12/31/16	41
3.	11/4-11/20/16	33		3/24-4/10/15	37		12/9-12/29/16	41
	11/1-11/18/16	33		3/19-4/6/15	37		3/24-4/11/15	41
	10/28-11/15/16	33		3/18-4/4/15	37	5.	12/5-12/27/16	40
	3/24-4/8/15	33	6.	7x, MR: 12/9-12/27/16	36		10/28-11/20/16	40
	1/6-1/23/14	33					3/21-4/10/15	40
	12/2-12/18/06	33					3/18-4/6/15	40

3-GA	ME HOMESTAND		4-GA	ME HOMESTAND	5-GA	AME HOMESTAND		6-GA	ME HOMESTAND
1.	11/12-11/18/16 (3-0-0)	6	1.	12/20-12/29/16 (4-0-0) 8	1.	3/12-3/22/13 (3-0-2)	8	1.	2/4-3/2/10 (3-1-
	3/31-4/4/15 (3-0-0)	6		3/3-3/9/13 (4-0-0) 8	2.	12/18-12/31/14 (3-1-1)	7	2.	1/31-2/13/13 (2-
	2/7-13/09 (3-0-0)	6	3.	10/20-10/27/13 (3-1-0) 6		3/7-3/18/08 (3-1-1)	7	3.	2/6-2/18/07 (2-4
	1/11-15/08 (3-0-0)	6		3/11-3/19/10 (3-1-0) 6	4.	2/9-2/19/16 (2-1-2)	6		
	1/19-27/07 (3-0-0)	6		11/07-11/16/09 (3-1-0) 6		12/3-12/12/07 (2-1-2)	6	7 04	ME HOMESTAND
	1/24-28/06 (3-0-0)	6		11/5-111/2/08 (3-1-0) 6		10/21-10/28/05 (3-2-0)	6	7-GA	2/9-2/25/17 (4-3
	10/11-16/03 (3-0-0)	6		1/25-1/2/5/03 (2-0-0-2)6		11/21-11/29/01 (2-1-1-1)	6	1.	2/7-2/23/17 (4-3
7.	3x, 1/16-21/04 (2-0-0-1)	5		11/5-11/14/00 (3-1-0-0) 6					

3/12-3/22/13 (3-0-2)	8	1.	2/4-3/2/10 (3-1-2)
12/18-12/31/14 (3-1-1)	7	2.	1/31-2/13/13 (2-3-1)
3/7-3/18/08 (3-1-1)	7	3.	2/6-2/18/07 (2-4-0)
2/9-2/19/16 (2-1-2)	6		
12/3-12/12/07 (2-1-2) 10/21-10/28/05 (3-2-0) 11/21-11/29/01 (2-1-1-1)		7-GAM 1.	E HOMESTAND 2/9-2/25/17 (4-3-0)

IE ROAD TRIP		4-GAM	E ROAD TRIP	
12/13-12/18/16 (3-0-0)	6	1.	1/26-2/5/16 (3-1-0)	6
3/18-3/21/15 (3-0-0)	6		1/15-1/22/11 (2-0-2)	6
11/17-11/20/10 (3-0-0)	6		1/8-1/13/03 (3-1-0-0)	6
9x, 11/3-11/6/15 (2-1-0)	4	4.	10/22-10/28/16 (2-1-1)	5
		5.	10/22-10/30/15 (2-2-0)	4
			1/3-1/9/15 (2-2-0)	4
			12/31-1/6/14 (2-2-0)	4
			11/29-12/6/11 (2-2-0)	4
			3/1-3/10/01 (2-2-0-0)	4

ME ROAD TRIP	
11/17-11/25/13 (3-2-0)	6
2/15-2/23/08 (3-2-0)	6
1/17-1/24/08 (3-2-0)	6
11/28-12/9/06 (3-2-0)	6
1/22-2/3/17 (2-2-1)	5
2/14-2/22/15 (2-2-1)	5
	11/17-11/25/13 (3-2-0) 2/15-2/23/08 (3-2-0) 1/17-1/24/08 (3-2-0) 11/28-12/9/06 (3-2-0) 1/22-2/3/17 (2-2-1)

5-G	AME ROAD TRIP	
١.	4/13-4/25/13 (5-1-0)	10
2.	12/29/08-1/9/09 (4-2-0)	8

8

5

4

3-GAME CALIFORNIA ROAD TRIP

3-GAME ROAD TRIP

4.

1.	11/17-11/20/10 (3-0-0)	6
2.	11/3-11/6/15 (2-1-0)	4
	4/17-4/21/13 (2-1-0)	4
	1/8-1/11/04 (1-0-0-2)	4
5.	10/25-10/28/16 (1-1-1)	3

1.	11/17-11/20/10 (3-0-0)	6
2.	11/3-11/6/15 (2-1-0)	4
	4/17-4/21/13 (2-1-0)	4
	1/8-1/11/04 (1-0-0-2)	4
5.	10/25-10/28/16 (1-1-1)	3
	2/3-2/7/14 (1-1-1)	3

3-GAME WESTERN CANADA ROAD TRIP

NUAD	INIF	
1.	12/13-12/18/16 (3-0-0)	6
	3/18-3/21/15 (3-0-0)	6
3.	2/2-2/5/16 (2-1-0)	4
	1/5-1/8/10 (2-1-0)	4
	2/1-2/6/06 (2-1-0)	4
	1/10-1/13/03 (2-1-0)	4

SEASON OPENERS

OVERALL (6-8-	1-1)						
YEAR	DATE	OPPONENT	SCORE	YEAR	DATE	OPPONENT	SCORE
2000	10/7	vs. Chicago	L, 3-5	2009	10/3	vs. Minnesota	W, 2-1
2001	10/4	vs. St. Louis	Т, 3-3	2010	10/8	vs. San Jose	L, 2-3
2002	10/10	vs. Chicago	W, 2-1	2011	10/7	vs. Nashville	L, 2-3
2003	10/9	at Atlanta	L, 1-2	2012	1/19	at Nashville	SOW, 3-2
2005	10/5	at Washington	L, 2-3	2013	10/4	vs. Calgary	L, 3-4
2006	10/6	vs. Vancouver	OTL, 2-3	2014	10/9	at Buffalo	W, 3-1
2007	10/5	vs. Anaheim	W, 4-0	2015	10/9	vs. NY Rangers	L, 2-4
2008	10/10	at Dallas	OTW, 5-4	2016	10/13	vs. Boston	L, 3-6
HOME (6-7-1-2)							
YEAR	DATE	OPPONENT	SCORE	YEAR	DATE	OPPONENT	SCORE
2000	10/7	vs. Chicago	L, 3-5	2009	10/3	vs. Minnesota	W, 2-1
2001	10/4	vs. St. Louis	T, 3-3	2010	10/8	vs. San Jose	L, 2-3
2002	10/10	vs. Chicago	W, 2-1	2011	10/7	vs. Nashville	L, 2-3
2003	10/11	vs. NY Rangers	W, 5-0	2012	1/21	vs. Detroit	SOL, 3-4
2005	10/7	vs. Calgary	L, 1-3	2013	10/4	vs. Calgary	L, 3-4
2006	10/6	vs. Vancouver	OTL, 2-3	2014	10/11	vs. NY Rangers	W, 5-2
2007	10/5	vs. Anaheim	W, 4-0	2015	10/9	vs. NY Rangers	L, 2-4
2008	10/17	vs. Nashville	W, 5-3	2016	10/13	vs. Boston	L, 3-6
ROAD (9-6-1-0)							
YEAR	DATE	OPPONENT	SCORE	YEAR	DATE	OPPONENT	SCORE
2000	10/12	at Calgary	W, 3-2	2009	10/5	at Vancouver	W, 5-3
2001	10/6	at Philadelphia	T, 3-3	2010	10/9	at San Jose	OTW, 3-2
2002	10/12	at New Jersey	L, 2-3	2011	10/8	at Minnesota	L, 2-4
2003	10/9	at Atlanta	L, 1-2	2012	1/19	at Nashville	SOW, 3-2
2005	10/5	at Washington	L, 2-3	2013	10/5	at NY Islanders	SOW, 3-2
2006	10/7	at Chicago	W, 5-4	2014	10/9	at Buffalo	W, 3-1
2007	10/6	at Minnesota	L, 2-3	2015	10/10	at NY Rangers	L, 2-5
2008	10/10	at Dallas	OTW, 5-4	2016	10/22	at Dallas	W, 3-0
SEASON	FINALES						
OVERALL (9-6-		OPPONENT	SCORE	YEAR	DATE	OPPONENT	SCORE
OVERALL (9-6-1)	0-1) DATE		SCORE OTW. 4-3	YEAR 2010			SCORE SOL. 0-1
OVERALL (9-6-	0-1) DATE 4/8	vs. Chicago	OTW, 4-3	YEAR 2010 2011	4/9	OPPONENT vs. Detroit vs. Buffalo	SOL, 0-1
OVERALL (9-6-1) YEAR 2001	0-1) DATE		OTW, 4-3 L, 0-2	2010		vs. Detroit	SOL, 0-1 L, 4-5
OVERALL (9-6-1) YEAR 2001 2002	0-1) DATE 4/8 4/14 4/6	vs. Chicago at Chicago	OTW, 4-3 L, 0-2 L, 3-4	2010 2011 2012	4/9 4/9 4/7	vs. Detroit vs. Buffalo	SOL, 0-1 L, 4-5 W, 7-3
OVERALL (9-6-1) YEAR 2001 2002 2003	0-1) DATE 4/8 4/14	vs. Chicago at Chicago at Minnesota	OTW, 4-3 L, 0-2	2010 2011	4/9 4/9	vs. Detroit vs. Buffalo vs. NY Islanders	SOL, 0-1 L, 4-5
OVERALL (9-6-0 YEAR 2001 2002 2003 2004	0-1) DATE 4/8 4/14 4/6 4/3	vs. Chicago at Chicago at Minnesota at Detroit	OTW, 4-3 L, 0-2 L, 3-4 W, 4-1	2010 2011 2012 2013	4/9 4/9 4/7 4/27	vs. Detroit vs. Buffalo vs. NY Islanders vs. Nashville	SOL, 0-1 L, 4-5 W, 7-3 W, 3-1 W, 3-2
OVERALL (9-6-0 YEAR 2001 2002 2003 2004 2006	0-1) DATE 4/8 4/14 4/6 4/3 4/18	vs. Chicago at Chicago at Minnesota at Detroit vs. Dallas	OTW, 4-3 L, 0-2 L, 3-4 W, 4-1 OTW, 5-4	2010 2011 2012 2013 2014	4/9 4/9 4/7 4/27 4/12	vs. Detroit vs. Buffalo vs. NY Islanders vs. Nashville at Florida	SOL, 0-1 L, 4-5 W, 7-3 W, 3-1 W, 3-2
OVERALL (9-6-0 YEAR 2001 2002 2003 2004 2006 2007	0-1) DATE 4/8 4/14 4/6 4/3 4/18 4/7	vs. Chicago at Chicago at Minnesota at Detroit vs. Dallas vs. Anaheim	OTW, 4-3 L, 0-2 L, 3-4 W, 4-1 OTW, 5-4 L, 3-4	2010 2011 2012 2013 2014 2015	4/9 4/9 4/7 4/27 4/12 4/11	vs. Detroit vs. Buffalo vs. NY Islanders vs. Nashville at Florida at NY Islanders	SOL, 0-1 L, 4-5 W, 7-3 W, 3-1 W, 3-2 SOW, 5-4
OVERALL (9-6-0 YEAR 2001 2002 2003 2004 2006 2007 2008 2009	0-1) DATE 4/8 4/14 4/6 4/3 4/18 4/7 4/6 4/11	vs. Chicago at Chicago at Minnesota at Detroit vs. Dallas vs. Anaheim vs. St. Louis	OTW, 4-3 L, 0-2 L, 3-4 W, 4-1 OTW, 5-4 L, 3-4 L, 1-4	2010 2011 2012 2013 2014 2015 2016	4/9 4/7 4/27 4/12 4/11 4/9	vs. Detroit vs. Buffalo vs. NY Islanders vs. Nashville at Florida at NY Islanders vs. Chicago	SOL, 0-1 L, 4-5 W, 7-3 W, 3-1 W, 3-2 SOW, 5-4 OTW, 5-4
OVERALL (9-6-0 YEAR 2001 2002 2003 2004 2006 2007 2008 2009 HOME (8-6-1-1)	0-1) DATE 4/8 4/14 4/6 4/3 4/18 4/7 4/6 4/11	vs. Chicago at Chicago at Minnesota at Detroit vs. Dallas vs. Anaheim vs. St. Louis vs. Minnesota	OTW, 4-3 L, 0-2 L, 3-4 W, 4-1 OTW, 5-4 L, 3-4 L, 1-4 L, 3-6	2010 2011 2012 2013 2014 2015 2016 2017	4/9 4/7 4/27 4/12 4/11 4/9 4/9	vs. Detroit vs. Buffalo vs. NY Islanders vs. Nashville at Florida at NY Islanders vs. Chicago at Toronto	SOL, 0-1 L, 4-5 W, 7-3 W, 3-1 W, 3-2 SOW, 5-4 OTW, 5-4 W, 3-2
OVERALL (9-6-0 YEAR 2001 2002 2003 2004 2006 2007 2008 2009 HOME (8-6-1-1) YEAR	0-1) DATE 4/8 4/14 4/6 4/3 4/18 4/7 4/6 4/11	vs. Chicago at Chicago at Minnesota at Detroit vs. Dallas vs. Anaheim vs. St. Louis vs. Minnesota	OTW, 4-3 L, 0-2 L, 3-4 W, 4-1 OTW, 5-4 L, 3-4 L, 1-4 L, 3-6	2010 2011 2012 2013 2014 2015 2016 2017	4/9 4/7 4/27 4/12 4/11 4/9 4/9	vs. Detroit vs. Buffalo vs. NY Islanders vs. Nashville at Florida at NY Islanders vs. Chicago at Toronto	SOL, 0-1 L, 4-5 W, 7-3 W, 3-1 W, 3-2 SOW, 5-4 OTW, 5-4 W, 3-2
OVERALL (9-6-0 YEAR 2001 2002 2003 2004 2006 2007 2008 2009 HOME (8-6-1-1) YEAR 2001	0-1) DATE 4/8 4/14 4/6 4/3 4/18 4/7 4/6 4/11 DATE 4/8	vs. Chicago at Chicago at Minnesota at Detroit vs. Dallas vs. Anaheim vs. St. Louis vs. Minnesota OPPONENT vs. Chicago	OTW, 4-3 L, 0-2 L, 3-4 W, 4-1 OTW, 5-4 L, 3-4 L, 1-4 L, 3-6 SCORE OTW, 4-3	2010 2011 2012 2013 2014 2015 2016 2017 YEAR 2010	4/9 4/9 4/7 4/27 4/12 4/11 4/9 4/9	vs. Detroit vs. Buffalo vs. NY Islanders vs. Nashville at Florida at NY Islanders vs. Chicago at Toronto OPPONENT vs. Detroit	SOL, 0-1 L, 4-5 W, 7-3 W, 3-1 W, 3-2 SOW, 5-4 OTW, 5-4 W, 3-2 SCORE SOL, 0-1
OVERALL (9-6-0 YEAR 2001 2002 2003 2004 2006 2007 2008 2009 HOME (8-6-1-1) YEAR 2001 2002	0-1) DATE 4/8 4/14 4/6 4/3 4/18 4/7 4/6 4/11 DATE 4/8 4/12	vs. Chicago at Chicago at Minnesota at Detroit vs. Dallas vs. Anaheim vs. St. Louis vs. Minnesota OPPONENT vs. Chicago vs. Atlanta	OTW, 4-3 L, 0-2 L, 3-4 W, 4-1 OTW, 5-4 L, 3-4 L, 1-4 L, 3-6 SCORE OTW, 4-3 OTW, 5-4	2010 2011 2012 2013 2014 2015 2016 2017 YEAR 2010 2011	4/9 4/9 4/7 4/27 4/12 4/11 4/9 4/9 DATE 4/9 4/9	vs. Detroit vs. Buffalo vs. NY Islanders vs. Nashville at Florida at NY Islanders vs. Chicago at Toronto OPPONENT vs. Detroit vs. Buffalo	SOL, 0-1 L, 4-5 W, 7-3 W, 3-1 W, 3-2 SOW, 5-4 OTW, 5-4 W, 3-2 SCORE SOL, 0-1 L, 4-5
OVERALL (9-6-0 YEAR 2001 2002 2003 2004 2006 2007 2008 2009 HOME (8-6-1-1) YEAR 2001 2002 2003	0-1) DATE 4/8 4/14 4/6 4/3 4/18 4/7 4/6 4/11 DATE 4/8 4/12 4/4	vs. Chicago at Chicago at Minnesota at Detroit vs. Dallas vs. Anaheim vs. St. Louis vs. Minnesota OPPONENT vs. Chicago vs. Atlanta vs. Detroit	OTW, 4-3 L, 0-2 L, 3-4 W, 4-1 OTW, 5-4 L, 3-4 L, 1-4 L, 3-6 SCORE OTW, 4-3 OTW, 5-4 T, 5-5	2010 2011 2012 2013 2014 2015 2016 2017 YEAR 2010 2011 2012	4/9 4/7 4/27 4/12 4/11 4/9 4/9 DATE 4/9 4/9 4/7	vs. Detroit vs. Buffalo vs. NY Islanders vs. Nashville at Florida at NY Islanders vs. Chicago at Toronto OPPONENT vs. Detroit vs. Buffalo vs. NY Islanders	SOL, 0-1 L, 4-5 W, 7-3 W, 3-1 W, 3-2 SOW, 5-4 OTW, 5-4 W, 3-2 SCORE SOL, 0-1 L, 4-5 W, 7-3
OVERALL (9-6-0 YEAR 2001 2002 2003 2004 2006 2007 2008 2009 HOME (8-6-1-1) YEAR 2001 2002	0-1) DATE 4/8 4/14 4/6 4/3 4/18 4/7 4/6 4/11 DATE 4/8 4/12 4/4 4/2	vs. Chicago at Chicago at Minnesota at Detroit vs. Dallas vs. Anaheim vs. St. Louis vs. Minnesota OPPONENT vs. Chicago vs. Atlanta	OTW, 4-3 L, 0-2 L, 3-4 W, 4-1 OTW, 5-4 L, 3-4 L, 1-4 L, 3-6 SCORE OTW, 4-3 OTW, 5-4 T, 5-5 L, 2-4	2010 2011 2012 2013 2014 2015 2016 2017 YEAR 2010 2011 2012 2013	4/9 4/9 4/7 4/27 4/12 4/11 4/9 4/9 DATE 4/9 4/9 4/7 4/27	vs. Detroit vs. Buffalo vs. NY Islanders vs. Nashville at Florida at NY Islanders vs. Chicago at Toronto OPPONENT vs. Detroit vs. Buffalo vs. NY Islanders vs. Nashville	SOL, 0-1 L, 4-5 W, 7-3 W, 3-1 W, 3-2 SOW, 5-4 OTW, 5-4 W, 3-2 SCORE SOL, 0-1 L, 4-5 W, 7-3 W, 3-1
OVERALL (9-6-0 YEAR 2001 2002 2003 2004 2006 2007 2008 2009 HOME (8-6-1-1) YEAR 2001 2002 2003 2004 2006	0-1) DATE 4/8 4/14 4/6 4/3 4/18 4/7 4/6 4/11 DATE 4/8 4/12 4/4 4/2 4/18	vs. Chicago at Chicago at Minnesota at Detroit vs. Dallas vs. Anaheim vs. St. Louis vs. Minnesota OPPONENT vs. Chicago vs. Atlanta vs. Detroit vs. Colorado vs. Dallas	OTW, 4-3 L, 0-2 L, 3-4 W, 4-1 OTW, 5-4 L, 3-4 L, 1-4 L, 3-6 SCORE OTW, 4-3 OTW, 5-4 T, 5-5 L, 2-4 OTW, 5-4	2010 2011 2012 2013 2014 2015 2016 2017 YEAR 2010 2011 2012 2013 2014	4/9 4/9 4/7 4/27 4/12 4/11 4/9 4/9 DATE 4/9 4/9 4/7 4/27 4/8	vs. Detroit vs. Buffalo vs. NY Islanders vs. Nashville at Florida at NY Islanders vs. Chicago at Toronto OPPONENT vs. Detroit vs. Buffalo vs. NY Islanders vs. Nashville vs. Phoenix	SOL, 0-1 L, 4-5 W, 7-3 W, 3-1 W, 3-2 SOW, 5-4 OTW, 5-4 W, 3-2 SCORE SOL, 0-1 L, 4-5 W, 7-3 W, 3-1 OTW, 4-3
OVERALL (9-6-0 YEAR 2001 2002 2003 2004 2006 2007 2008 2009 HOME (8-6-1-1) YEAR 2001 2002 2003 2004 2006 2007	0-1) DATE 4/8 4/14 4/6 4/3 4/18 4/7 4/6 4/11 DATE 4/8 4/12 4/4 4/2 4/18 4/7	vs. Chicago at Chicago at Minnesota at Detroit vs. Dallas vs. Anaheim vs. St. Louis vs. Minnesota OPPONENT vs. Chicago vs. Atlanta vs. Detroit vs. Colorado	OTW, 4-3 L, 0-2 L, 3-4 W, 4-1 OTW, 5-4 L, 3-4 L, 1-4 L, 3-6 SCORE OTW, 4-3 OTW, 5-4 T, 5-5 L, 2-4 OTW, 5-4 L, 3-4	2010 2011 2012 2013 2014 2015 2016 2017 YEAR 2010 2011 2012 2013 2014 2015	4/9 4/9 4/7 4/27 4/12 4/11 4/9 4/9 DATE 4/9 4/7 4/27 4/8 4/10	vs. Detroit vs. Buffalo vs. NY Islanders vs. Nashville at Florida at NY Islanders vs. Chicago at Toronto OPPONENT vs. Detroit vs. Buffalo vs. NY Islanders vs. Nashville vs. Phoenix vs. Buffalo	SOL, 0-1 L, 4-5 W, 7-3 W, 3-1 W, 3-2 SOW, 5-4 OTW, 5-4 W, 3-2 SCORE SOL, 0-1 L, 4-5 W, 7-3 W, 3-1 OTW, 4-3 W, 4-2
OVERALL (9-6-0 YEAR 2001 2002 2003 2004 2006 2007 2008 2009 HOME (8-6-1-1) YEAR 2001 2002 2003 2004 2006	0-1) DATE 4/8 4/14 4/6 4/3 4/18 4/7 4/6 4/11 DATE 4/8 4/12 4/4 4/2 4/18	vs. Chicago at Chicago at Minnesota at Detroit vs. Dallas vs. Anaheim vs. St. Louis vs. Minnesota OPPONENT vs. Chicago vs. Atlanta vs. Detroit vs. Colorado vs. Dallas vs. Anaheim	OTW, 4-3 L, 0-2 L, 3-4 W, 4-1 OTW, 5-4 L, 3-4 L, 1-4 L, 3-6 SCORE OTW, 4-3 OTW, 5-4 T, 5-5 L, 2-4 OTW, 5-4	2010 2011 2012 2013 2014 2015 2016 2017 YEAR 2010 2011 2012 2013 2014	4/9 4/9 4/7 4/27 4/12 4/11 4/9 4/9 DATE 4/9 4/9 4/7 4/27 4/8	vs. Detroit vs. Buffalo vs. NY Islanders vs. Nashville at Florida at NY Islanders vs. Chicago at Toronto OPPONENT vs. Detroit vs. Buffalo vs. NY Islanders vs. Nashville vs. Phoenix	SOL, 0-1 L, 4-5 W, 7-3 W, 3-1 W, 3-2 SOW, 5-4 OTW, 5-4 W, 3-2 SCORE SOL, 0-1 L, 4-5 W, 7-3 W, 3-1 OTW, 4-3
OVERALL (9-6-1) YEAR 2001 2002 2003 2004 2006 2007 2008 2009 HOME (8-6-1-1) YEAR 2001 2002 2003 2004 2006 2007 2008 2009	0-1) DATE 4/8 4/14 4/6 4/3 4/18 4/7 4/6 4/11 DATE 4/8 4/12 4/4 4/2 4/18 4/7 4/6 4/11	vs. Chicago at Chicago at Minnesota at Detroit vs. Dallas vs. Anaheim vs. St. Louis vs. Minnesota OPPONENT vs. Chicago vs. Atlanta vs. Detroit vs. Colorado vs. Dallas vs. Anaheim vs. St. Louis	OTW, 4-3 L, 0-2 L, 3-4 W, 4-1 OTW, 5-4 L, 3-4 L, 1-4 L, 3-6 SCORE OTW, 4-3 OTW, 5-4 T, 5-5 L, 2-4 OTW, 5-4 L, 3-4 L, 1-4	2010 2011 2012 2013 2014 2015 2016 2017 YEAR 2010 2011 2012 2013 2014 2015 2016	4/9 4/9 4/7 4/27 4/12 4/11 4/9 4/9 DATE 4/9 4/7 4/27 4/8 4/10 4/9	vs. Detroit vs. Buffalo vs. NY Islanders vs. Nashville at Florida at NY Islanders vs. Chicago at Toronto OPPONENT vs. Detroit vs. Buffalo vs. NY Islanders vs. Nashville vs. Phoenix vs. Buffalo vs. Chicago	SOL, 0-1 L, 4-5 W, 7-3 W, 3-1 W, 3-2 SOW, 5-4 OTW, 5-4 W, 3-2 SCORE SOL, 0-1 L, 4-5 W, 7-3 W, 3-1 OTW, 4-3 W, 4-2 OTW, 5-4
OVERALL (9-6-0 YEAR 2001 2002 2003 2004 2006 2007 2008 2009 HOME (8-6-1-1) YEAR 2001 2002 2003 2004 2006 2007 2008 2007 2008 2009 ROAD (7-9-0-0)	0-1) DATE 4/8 4/14 4/6 4/3 4/18 4/7 4/6 4/11 DATE 4/8 4/12 4/4 4/2 4/18 4/7 4/6 4/11	vs. Chicago at Chicago at Minnesota at Detroit vs. Dallas vs. Anaheim vs. St. Louis vs. Minnesota OPPONENT vs. Chicago vs. Atlanta vs. Detroit vs. Colorado vs. Dallas vs. Anaheim vs. St. Louis vs. Minnesota	OTW, 4-3 L, 0-2 L, 3-4 W, 4-1 OTW, 5-4 L, 3-4 L, 1-4 L, 3-6 SCORE OTW, 4-3 OTW, 5-4 T, 5-5 L, 2-4 OTW, 5-4 L, 3-4 L, 1-4 L, 3-6	2010 2011 2012 2013 2014 2015 2016 2017 YEAR 2010 2011 2012 2013 2014 2015 2016 2017	4/9 4/9 4/7 4/27 4/12 4/11 4/9 4/9 DATE 4/9 4/7 4/27 4/8 4/10 4/9 4/6	vs. Detroit vs. Buffalo vs. NY Islanders vs. Nashville at Florida at NY Islanders vs. Chicago at Toronto OPPONENT vs. Detroit vs. Buffalo vs. NY Islanders vs. Nashville vs. Phoenix vs. Buffalo vs. Chicago vs. Winnipeg	SOL, 0-1 L, 4-5 W, 7-3 W, 3-1 W, 3-2 SOW, 5-4 OTW, 5-4 W, 3-2 SCORE SOL, 0-1 L, 4-5 W, 7-3 W, 3-1 OTW, 4-3 W, 4-2 OTW, 5-4 L, 4-5
OVERALL (9-6-1) YEAR 2001 2002 2003 2004 2006 2007 2008 2009 HOME (8-6-1-1) YEAR 2001 2002 2003 2004 2006 2007 2008 2007 2008 2009 ROAD (7-9-0-0) YEAR	0-1) DATE 4/8 4/14 4/6 4/3 4/18 4/7 4/6 4/11 DATE 4/8 4/12 4/4 4/2 4/18 4/7 4/6 4/11 DATE	vs. Chicago at Chicago at Minnesota at Detroit vs. Dallas vs. Anaheim vs. St. Louis vs. Minnesota OPPONENT vs. Chicago vs. Atlanta vs. Detroit vs. Colorado vs. Dallas vs. Anaheim vs. St. Louis vs. Minnesota	OTW, 4-3 L, 0-2 L, 3-4 W, 4-1 OTW, 5-4 L, 3-4 L, 1-4 L, 3-6 SCORE OTW, 4-3 OTW, 5-4 T, 5-5 L, 2-4 OTW, 5-4 L, 3-4 L, 1-4 L, 3-6 SCORE	2010 2011 2012 2013 2014 2015 2016 2017 YEAR 2010 2011 2012 2013 2014 2015 2016 2017	4/9 4/9 4/7 4/27 4/12 4/11 4/9 4/9 DATE 4/9 4/7 4/27 4/8 4/10 4/9 4/6 DATE	vs. Detroit vs. Buffalo vs. NY Islanders vs. Nashville at Florida at NY Islanders vs. Chicago at Toronto OPPONENT vs. Detroit vs. Buffalo vs. NY Islanders vs. Nashville vs. Phoenix vs. Buffalo vs. Chicago vs. Winnipeg OPPONENT	SOL, 0-1 L, 4-5 W, 7-3 W, 3-1 W, 3-2 SOW, 5-4 OTW, 5-4 W, 3-2 SCORE SOL, 0-1 L, 4-5 W, 7-3 W, 3-1 OTW, 4-3 W, 4-2 OTW, 5-4 L, 4-5
OVERALL (9-6-1) YEAR 2001 2002 2003 2004 2006 2007 2008 2009 HOME (8-6-1-1) YEAR 2001 2002 2003 2004 2006 2007 2008 2007 2008 2009 ROAD (7-9-0-0) YEAR 2001	0-1) DATE 4/8 4/14 4/6 4/3 4/18 4/7 4/6 4/11 DATE 4/8 4/12 4/4 4/2 4/18 4/7 4/6 4/11 DATE 4/6 4/11	vs. Chicago at Chicago at Minnesota at Detroit vs. Dallas vs. Anaheim vs. St. Louis vs. Minnesota OPPONENT vs. Chicago vs. Atlanta vs. Detroit vs. Colorado vs. Dallas vs. Anaheim vs. St. Louis vs. Minnesota OPPONENT at Minnesota	OTW, 4-3 L, 0-2 L, 3-4 W, 4-1 OTW, 5-4 L, 3-4 L, 1-4 L, 3-6 SCORE OTW, 4-3 OTW, 5-4 T, 5-5 L, 2-4 OTW, 5-4 L, 3-6 SCORE L, 3-6 SCORE L, 2-3	2010 2011 2012 2013 2014 2015 2016 2017 YEAR 2010 2011 2012 2013 2014 2015 2016 2017 YEAR 2010	4/9 4/9 4/7 4/27 4/12 4/11 4/9 4/9 DATE 4/9 4/7 4/27 4/8 4/10 4/9 4/6 DATE 4/7	vs. Detroit vs. Buffalo vs. NY Islanders vs. Nashville at Florida at NY Islanders vs. Chicago at Toronto OPPONENT vs. Detroit vs. Buffalo vs. NY Islanders vs. Nashville vs. Phoenix vs. Buffalo vs. Chicago vs. Winnipeg OPPONENT at Detroit	SOL, 0-1 L, 4-5 W, 7-3 W, 3-1 W, 3-2 SOW, 5-4 OTW, 5-4 W, 3-2 SCORE SOL, 0-1 L, 4-5 W, 7-3 W, 3-1 OTW, 4-3 W, 4-2 OTW, 5-4 L, 4-5 SCORE L, 4-5
OVERALL (9-6-1) YEAR 2001 2002 2003 2004 2006 2007 2008 2009 HOME (8-6-1-1) YEAR 2001 2002 2003 2004 2006 2007 2008 2007 2008 2009 ROAD (7-9-0-0) YEAR 2001 2002	0-1) DATE 4/8 4/14 4/6 4/3 4/18 4/7 4/6 4/11 DATE 4/8 4/12 4/4 4/2 4/18 4/7 4/6 4/11 DATE 4/6 4/11	vs. Chicago at Chicago at Minnesota at Detroit vs. Dallas vs. Anaheim vs. St. Louis vs. Minnesota OPPONENT vs. Chicago vs. Atlanta vs. Detroit vs. Colorado vs. Dallas vs. Anaheim vs. St. Louis vs. Minnesota OPPONENT at Minnesota at Chicago	OTW, 4-3 L, 0-2 L, 3-4 W, 4-1 OTW, 5-4 L, 3-4 L, 1-4 L, 3-6 SCORE OTW, 4-3 OTW, 5-4 T, 5-5 L, 2-4 OTW, 5-4 L, 3-6 SCORE L, 3-6 SCORE L, 2-3 L, 0-2	2010 2011 2012 2013 2014 2015 2016 2017 YEAR 2010 2011 2012 2013 2014 2015 2016 2017 YEAR 2010 2017	4/9 4/9 4/7 4/27 4/12 4/11 4/9 4/9 DATE 4/9 4/7 4/27 4/8 4/10 4/9 4/6 DATE 4/7 4/8	vs. Detroit vs. Buffalo vs. NY Islanders vs. Nashville at Florida at NY Islanders vs. Chicago at Toronto OPPONENT vs. Detroit vs. Buffalo vs. NY Islanders vs. Nashville vs. Phoenix vs. Buffalo vs. Chicago vs. Winnipeg OPPONENT at Detroit at Nashville	SOL, 0-1 L, 4-5 W, 7-3 W, 3-1 W, 3-2 SOW, 5-4 OTW, 5-4 W, 3-2 SCORE SOL, 0-1 L, 4-5 W, 7-3 W, 3-1 OTW, 4-3 W, 4-2 OTW, 5-4 L, 4-5 SCORE L, 3-4 L, 1-4
OVERALL (9-6-1) YEAR 2001 2002 2003 2004 2006 2007 2008 2009 HOME (8-6-1-1) YEAR 2001 2002 2003 2004 2006 2007 2008 2009 ROAD (7-9-0-0) YEAR 2001 2002 2003	0-1) DATE 4/8 4/14 4/6 4/3 4/18 4/7 4/6 4/11 DATE 4/8 4/12 4/4 4/2 4/18 4/7 4/6 4/11 DATE 4/6 4/11	vs. Chicago at Chicago at Minnesota at Detroit vs. Dallas vs. Anaheim vs. St. Louis vs. Minnesota OPPONENT vs. Chicago vs. Atlanta vs. Detroit vs. Colorado vs. Dallas vs. Anaheim vs. St. Louis vs. Minnesota OPPONENT at Minnesota at Chicago at Minnesota	OTW, 4-3 L, 0-2 L, 3-4 W, 4-1 OTW, 5-4 L, 3-4 L, 1-4 L, 3-6 SCORE OTW, 4-3 OTW, 5-4 T, 5-5 L, 2-4 OTW, 5-4 L, 3-6 SCORE L, 3-6 SCORE L, 3-6	2010 2011 2012 2013 2014 2015 2016 2017 YEAR 2010 2011 2012 2013 2014 2015 2016 2017 YEAR 2010 2017	4/9 4/9 4/7 4/27 4/12 4/11 4/9 4/9 DATE 4/9 4/7 4/27 4/8 4/10 4/9 4/6 DATE 4/7 4/8 4/5	vs. Detroit vs. Buffalo vs. NY Islanders vs. Nashville at Florida at NY Islanders vs. Chicago at Toronto OPPONENT vs. Detroit vs. Buffalo vs. NY Islanders vs. Nashville vs. Phoenix vs. Buffalo vs. Chicago vs. Winnipeg OPPONENT at Detroit at Nashville at Colorado	SOL, 0-1 L, 4-5 W, 7-3 W, 3-1 W, 3-2 SOW, 5-4 OTW, 5-4 W, 3-2 SCORE SOL, 0-1 L, 4-5 W, 7-3 W, 3-1 OTW, 4-3 W, 4-2 OTW, 5-4 L, 4-5 SCORE L, 3-4 L, 1-4 W, 5-2
OVERALL (9-6-1) YEAR 2001 2002 2003 2004 2006 2007 2008 2009 HOME (8-6-1-1) YEAR 2001 2002 2003 2004 2006 2007 2008 2009 ROAD (7-9-0-0) YEAR 2001 2002 2003 2004	0-1) DATE 4/8 4/14 4/6 4/3 4/18 4/7 4/6 4/11 DATE 4/8 4/12 4/4 4/2 4/18 4/7 4/6 4/11 DATE 4/6 4/11 DATE 4/6 4/14 4/6 4/3	vs. Chicago at Chicago at Minnesota at Detroit vs. Dallas vs. Anaheim vs. St. Louis vs. Minnesota OPPONENT vs. Chicago vs. Atlanta vs. Detroit vs. Colorado vs. Dallas vs. Anaheim vs. St. Louis vs. Minnesota OPPONENT at Minnesota at Chicago at Minnesota at Detroit	OTW, 4-3 L, 0-2 L, 3-4 W, 4-1 OTW, 5-4 L, 3-4 L, 1-4 L, 3-6 SCORE OTW, 4-3 OTW, 5-4 T, 5-5 L, 2-4 OTW, 5-4 L, 3-6 SCORE L, 3-6 SCORE L, 3-6 SCORE L, 2-3 L, 0-2 L, 3-4 W, 4-1	2010 2011 2012 2013 2014 2015 2016 2017 YEAR 2010 2011 2012 2013 2014 2015 2016 2017 YEAR 2010 2017	4/9 4/9 4/7 4/27 4/12 4/11 4/9 4/9 DATE 4/9 4/7 4/27 4/8 4/10 4/9 4/6 DATE 4/7 4/8 4/5 4/25	vs. Detroit vs. Buffalo vs. NY Islanders vs. Nashville at Florida at NY Islanders vs. Chicago at Toronto OPPONENT vs. Detroit vs. Buffalo vs. NY Islanders vs. Nashville vs. Phoenix vs. Buffalo vs. Chicago vs. Winnipeg OPPONENT at Detroit at Nashville at Colorado at Dallas	SOL, 0-1 L, 4-5 W, 7-3 W, 3-1 W, 3-2 SOW, 5-4 OTW, 5-4 W, 3-2 SCORE SOL, 0-1 L, 4-5 W, 7-3 W, 3-1 OTW, 4-3 W, 4-2 OTW, 5-4 L, 4-5 SCORE L, 3-4 L, 1-4 W, 5-2 W, 3-1
OVERALL (9-6-1) YEAR 2001 2002 2003 2004 2006 2007 2008 2009 HOME (8-6-1-1) YEAR 2001 2002 2003 2004 2006 2007 2008 2009 ROAD (7-9-0-0) YEAR 2001 2002 2003 2004 2006	0-1) DATE 4/8 4/14 4/6 4/3 4/18 4/7 4/6 4/11 DATE 4/8 4/12 4/4 4/2 4/18 4/7 4/6 4/11 DATE 4/6 4/11 DATE 4/6 4/14 4/6 4/3 4/16	vs. Chicago at Chicago at Minnesota at Detroit vs. Dallas vs. Anaheim vs. St. Louis vs. Minnesota OPPONENT vs. Chicago vs. Atlanta vs. Detroit vs. Colorado vs. Dallas vs. Anaheim vs. St. Louis vs. Minnesota OPPONENT at Minnesota at Chicago at Minnesota	OTW, 4-3 L, 0-2 L, 3-4 W, 4-1 OTW, 5-4 L, 3-4 L, 1-4 L, 3-6 SCORE OTW, 4-3 OTW, 5-4 T, 5-5 L, 2-4 OTW, 5-4 L, 3-6 SCORE L, 3-6 SCORE L, 3-6 SCORE L, 3-4 W, 4-1 L, 3-6	2010 2011 2012 2013 2014 2015 2016 2017 YEAR 2010 2011 2012 2013 2014 2015 2016 2017 YEAR 2010 2011 2012 2013 2014 2015	4/9 4/9 4/7 4/27 4/12 4/11 4/9 4/9 DATE 4/9 4/9 4/7 4/27 4/8 4/10 4/9 4/6 DATE 4/7 4/8 4/5 4/25 4/12	vs. Detroit vs. Buffalo vs. NY Islanders vs. Nashville at Florida at NY Islanders vs. Chicago at Toronto OPPONENT vs. Detroit vs. Buffalo vs. NY Islanders vs. Nashville vs. Phoenix vs. Buffalo vs. Chicago vs. Winnipeg OPPONENT at Detroit at Nashville at Colorado	SOL, 0-1 L, 4-5 W, 7-3 W, 3-1 W, 3-2 SOW, 5-4 OTW, 5-4 W, 3-2 SCORE SOL, 0-1 L, 4-5 W, 7-3 W, 3-1 OTW, 4-3 W, 4-2 OTW, 5-4 L, 4-5 SCORE L, 3-4 L, 1-4 W, 5-2 W, 3-1 W, 3-2
OVERALL (9-6-1) YEAR 2001 2002 2003 2004 2006 2007 2008 2009 HOME (8-6-1-1) YEAR 2001 2002 2003 2004 2006 2007 2008 2009 ROAD (7-9-0-0) YEAR 2001 2002 2003 2004	0-1) DATE 4/8 4/14 4/6 4/3 4/18 4/7 4/6 4/11 DATE 4/8 4/12 4/4 4/2 4/18 4/7 4/6 4/11 DATE 4/6 4/11 DATE 4/6 4/14 4/6 4/3 4/16 4/3	vs. Chicago at Chicago at Minnesota at Detroit vs. Dallas vs. Anaheim vs. St. Louis vs. Minnesota OPPONENT vs. Chicago vs. Atlanta vs. Detroit vs. Colorado vs. Dallas vs. Anaheim vs. St. Louis vs. Minnesota OPPONENT at Minnesota at Chicago at Minnesota at Chicago at Chicago	OTW, 4-3 L, 0-2 L, 3-4 W, 4-1 OTW, 5-4 L, 3-4 L, 1-4 L, 3-6 SCORE OTW, 4-3 OTW, 5-4 T, 5-5 L, 2-4 OTW, 5-4 L, 3-6 SCORE L, 2-3 L, 0-2 L, 3-4 W, 4-1 L, 3-6 L, 3-4 L, 0-3	2010 2011 2012 2013 2014 2015 2016 2017 YEAR 2010 2011 2012 2013 2014 2015 2016 2017 YEAR 2010 2017	4/9 4/9 4/7 4/27 4/12 4/11 4/9 4/9 DATE 4/9 4/9 4/7 4/27 4/8 4/10 4/9 4/6 DATE 4/7 4/8 4/5 4/25 4/12 4/11	vs. Detroit vs. Buffalo vs. NY Islanders vs. Nashville at Florida at NY Islanders vs. Chicago at Toronto OPPONENT vs. Detroit vs. Buffalo vs. NY Islanders vs. Nashville vs. Phoenix vs. Buffalo vs. Chicago vs. Winnipeg OPPONENT at Detroit at Nashville at Colorado at Dallas at Florida	SOL, 0-1 L, 4-5 W, 7-3 W, 3-1 W, 3-2 SOW, 5-4 OTW, 5-4 W, 3-2 SCORE SOL, 0-1 L, 4-5 W, 7-3 W, 3-1 OTW, 4-3 W, 4-2 OTW, 5-4 L, 4-5 SCORE L, 3-4 L, 1-4 W, 5-2 W, 3-1 W, 3-2 SOW, 5-4
OVERALL (9-6-1) YEAR 2001 2002 2003 2004 2006 2007 2008 2009 HOME (8-6-1-1) YEAR 2001 2002 2003 2004 2006 2007 2008 2009 ROAD (7-9-0-0) YEAR 2001 2002 2003 2004 2006 2007	0-1) DATE 4/8 4/14 4/6 4/3 4/18 4/7 4/6 4/11 DATE 4/8 4/12 4/4 4/2 4/18 4/7 4/6 4/11 DATE 4/6 4/11 DATE 4/6 4/14 4/6 4/3 4/16	vs. Chicago at Chicago at Minnesota at Detroit vs. Dallas vs. Anaheim vs. St. Louis vs. Minnesota OPPONENT vs. Chicago vs. Atlanta vs. Detroit vs. Colorado vs. Dallas vs. Anaheim vs. St. Louis vs. Minnesota OPPONENT at Minnesota at Chicago at Minnesota at Chicago at Detroit	OTW, 4-3 L, 0-2 L, 3-4 W, 4-1 OTW, 5-4 L, 3-4 L, 1-4 L, 3-6 SCORE OTW, 4-3 OTW, 5-4 T, 5-5 L, 2-4 OTW, 5-4 L, 3-6 SCORE L, 3-6 SCORE L, 3-6 SCORE L, 3-4 W, 4-1 L, 3-6	2010 2011 2012 2013 2014 2015 2016 2017 YEAR 2010 2011 2012 2013 2014 2015 2016 2017 YEAR 2010 2011 2012 2013 2014 2015 2014 2015	4/9 4/9 4/7 4/27 4/12 4/11 4/9 4/9 DATE 4/9 4/9 4/7 4/27 4/8 4/10 4/9 4/6 DATE 4/7 4/8 4/5 4/25 4/12	vs. Detroit vs. Buffalo vs. NY Islanders vs. Nashville at Florida at NY Islanders vs. Chicago at Toronto OPPONENT vs. Detroit vs. Buffalo vs. NY Islanders vs. Nashville vs. Phoenix vs. Buffalo vs. Chicago vs. Winnipeg OPPONENT at Detroit at Nashville at Colorado at Dallas at Florida at NY Islanders	SOL, 0-1 L, 4-5 W, 7-3 W, 3-1 W, 3-2 SOW, 5-4 OTW, 5-4 W, 3-2 SCORE SOL, 0-1 L, 4-5 W, 7-3 W, 3-1 OTW, 4-3 W, 4-2 OTW, 5-4 L, 4-5 SCORE L, 3-4 L, 1-4 W, 5-2 W, 3-1 W, 3-2

HOLIDAY	GAMES						
COLUMBUS DAY	[2-4-1-0]			2014	12/31	vs. Minnesota	W, 3-1
YEAR	DATE	OPPONENT	SCORE	2016	12/31	at Minnesota	W, 4-2
2000	10/9	vs. Los Angeles	L, 1-7			4.0.41	,
2001	10/8	vs. Philadelphia	T, 2-2	MARTIN LUTHE		•	
2002	10/14	vs. Phoenix	L, 2-4	YEAR	DATE	OPPONENT	SCORE
2003	10/13	vs. Vancouver	W, 3-2	2001	1/15	vs Minnesota	W, 3-0
2006	10/9	vs. Phoenix	W, 5-1	2002	1/21	vs. Dallas	L, 3-5
2011	10/10	vs. Vancouver	L, 2-3	2003	1/20	vs. Chicago	W, 5-1
2015	10/12	at Buffalo	L, 2-4	2006	1/16	vs. NY Rangers	W, 4-3
			,	2010	1/18	vs. St. Louis	W, 4-2
HALLOWEEN (2-	-2-0-0)			2013	1/21	vs. Detroit	SOL, 3-4
YEAR	DATE	OPPONENT	SCORE	2015	1/19	at Minnesota	W, 3-1
2000	10/31	vs. Los Angeles	W, 4-1	GROUNDHOG DA	V (2 / 1 0)		
2007	10/31	at Los Angeles	W, 4-1	YEAR	DATE	OPPONENT	SCORE
2014	10/31	vs. Toronto	L, 1-4	2004	2/2	at Phoenix	T, 3-3
2015	10/31	vs. Winnipeg	L, 2-3	2004	2/2	at Edmonton	50W, 2-1
				2007	2/2	at Calgary	L, 2-6
THANKSGIVING	(0_1_0_0)			2008	2/2	vs. Minnesota	L, 2-0 L, 1-4
YEAR	DATE	OPPONENT	SCORE	2010	2/2	at Colorado	L, 1-4 L, 1-5
2009	11/26	at Ottawa	L, 1-2	2013	2/2	vs. Detroit	W, 4-2
2007	11/20	atottawa	2, 1 2	2016	2/2	at Edmonton	L, 1-5
BLACK FRIDAY (6-6-1-01			2015	2/14	at NY Islanders	L, 3-6
YEAR	DATE	OPPONENT	SCORE	2010	_,	at it i istaliaci s	_, 0 0
2000	11/24	at Dallas	L, 0-3	VALENTINE'S D	AY (2-3-1-2)		
2001	11/23	vs. Chicago	T, 2-2	YEAR	DATE	OPPONENT	SCORE
2002	11/29	at NY Islanders	W, 4-2	2001	2/14	at Toronto	T, 2-2
2005	11/25	vs. Colorado	L, 0-5	2004	2/14	vs. San Jose	OTL, 1-2
2006	11/24	at Philadelphia	L, 2-3	2007	2/14	vs. St. Louis	L, 2-4
2007	11/23	at Minnesota	W, 4-0	2009	2/14	at Carolina	W, 5-1
2008	11/28	at Detroit	L, 3-5	2010	2/14	vs. Chicago	SOL, 4-5
2010	11/26	vs. Detroit	L, 1-2	2012	2/14	vs. St. Louis	W, 2-1
2011	11/25	vs. Buffalo	W, 5-1	2015	2/14	at NY Islanders	L, 3-6
2013	11/29	vs. Edmonton	W, 4-2				
2014	11/28	vs. Vancouver	L, 0-5	PRESIDENTS DA	Y (1-1-0-1)		
2015	11/27	vs. Pittsburgh	OTW, 2-1	YEAR	DATE	OPPONENT	SCORE
2016	11/25	at Tampa Bay	W, 5-3	2004	2/16	vs. Nashville	W, 4-2
				2009	2/16	vs. Dallas	SOL, 2-3
BOXING DAY (4-	K-N-N)			2013	2/18	at Anaheim	L, 2-3
YEAR	DATE	OPPONENT	SCORE				
2000	12/26	at St. Louis	L, 0-5	ST. PATRICK'S D	AV (0_4_1_0)		
2002	12/26	at Detroit	L, 2-4	YEAR	DATE	OPPONENT	SCORE
2003	12/26	at Chicago	W, 4-1	2001	3/17	vs. NY Islanders	
2005	12/26	vs. Chicago	OTW, 4-3	2003	3/17	at Atlanta	L, 2-3
2006	12/26	vs. Boston	OTW, 5-4	2006	3/17	vs. Vancouver	L, 2-3
2007	12/26	vs. Atlanta	W, 2-0	2007	3/17	at Los Angeles	L, 3-5
2009	12/26	at Detroit	L, 1-2	2011	3/17	vs. Detroit	L, 0-2
2010	12/26	at Chicago	L, 1-4	2012	3/17	at Vancouver	L, 3-4
2011	12/26	at Chicago	L, 1-4	2016	3/17	vs. Detroit	L, 1-3
2015	12/26	at Tampa Bay	L, 2-5				
				APRIL FOOLS' D	AY (2-4-0-2)		
NEW YEAR'S EV	E (8-5-0-1)			YEAR	DATE	OPPONENT	SCORE
YEAR	DATE	OPPONENT	SCORE	2001	4/1	vs. St. Louis	W, 2-1
2000	12/31	vs. New Jersey	L, 3-6	2002	4/1	at Dallas	L, 1-3
2001	12/31	vs. Anaheim	W, 3-1	2003	4/1	at Philadelphia	L, 0-4
2002	12/31	vs. Pittsburgh	W, 5-2	2006	4/1	vs. Chicago	W, 5-2
2003	12/31	vs. San Jose	L, 0-1	2007	4/1	vs. Detroit	L, 1-4
2005	12/31	at Detroit	L, 2-5	2010	4/1	at Detroit	L, 2-3
2006	12/31	vs. Chicago	W, 3-1	2011	4/1	vs. Chicago	SOL, 3-4
2007	12/31	vs. Edmonton	W, 4-2	2014	4/1	vs. Colorado	OTL, 2-3
2008	12/31	at Anaheim	W, 2-0				
2009	12/31	vs. Nashville	OTL, 1-2				
2010	12/31	vs. Ottawa	OTW, 4-3				
2011	12/31	vs. Washington	L, 2-4				
2013	12/31	at Colorado	L, 3-5				

SINGLE GAME GOALS

MOST GOALS SCORED

Overall 10 11/4/16 vs. Montreal (10-0 W) 11/4/16 vs. Montreal (10-0 W) Home 10 3/7/09 at Detroit (8-2 W) Road 8

MOST GOALS AGAINST

Overall 10 3/30/02 at San Jose (2-10 L) 9 11/11/09 vs Detroit (1-9 L) Home Road 3/30/02 at San Jose (2-10 L)

MOST GOALS BOTH TEAMS

Overall 13 1/22/17 at Ottawa (7-6 OTW) 1/13/03 at Edmonton (5-8 L) 3/9/01 at Florida (7-6 W) 11/12/16 vs. St. Louis (8-4 W) 12 Home

1/22/17 at Ottawa (7-6 OTW) Road 1/13/03 at Edmonton (5-8 L)

3/9/01 at Florida (7-6 W)

LARGEST MARGIN OF VICTORY

Overall 10 11/4/16 vs. Montreal (10-0 W) Home 10 11/4/16 vs. Montreal (10-0 W) Road 6 11/25/13 at Toronto (6-0 W) 3/7/09 at Detroit (8-2 W)

LARGEST MARGIN OF DEFEAT

Overall 8 11/11/09 vs Detroit (1-9 L) 3/30/02 at San Jose (2-10 L) 2/4/02 vs. Boston (0-8 L) Home 8 11/11/09 vs Detroit (1-9 L)

2/4/02 vs. Boston (0-8 L) 8 3/30/02 at San Jose (2-10 L) Road

MOST CONSECUTIVE GOALS

11/4/16 vs. Montreal (10-0 W) Overall 10 11/25/13 at Toronto (6-0 W) Home 11/4/16 vs. Montreal (10-0 W) Road 6 1/31/17 at NY Rangers (6-4 W)

3/19/15 at Vancouver (6-2 W) 11/25/13 at Toronto (6-0 W)

MOST CONSECUTIVE GOALS AGAINST

11/5/11 at Philadelphia (2-9 L) Overall 8 2/4/02 vs. Boston (0-8 L) Home 8 2/4/02 vs. Boston (0-8 L)

11/5/11 at Philadelphia (2-9 L) Road R

SHOTS

MOST SHOTS

Overall 60 12/3/16 at Arizona (3-2 SOW) 50 shots in regulation 10/28/05 vs. Minnesota (2-1 SOW) Home 49 shots in regulation 3/22/16 vs. Philadelphia (3-2 SOW) 45 shots in regulation

12/3/16 at Arizona (3-2 SOW) Road 50 shots in regulation

MOST SHOTS AGAINST

Overall 55 12/4/14 at Florida (4-3 SOW)

Home 50 2/14/04 vs. San Jose (1-2 OTL) 12/4/14 at Florida (4-3 SOW) Road

MOST SHOTS, BOTH TEAMS

Overall 94 12/3/16 at Arizona (3-2 SOW), CBJ-60, ARI-34

86 3/22/16 vs. Philadelphia (3-2 SOW), Home CBJ-53, PHI-33

Road 94 12/3/16 at Arizona (3-2 SOW), CBJ-60. ARI-34

FEWEST SHOTS

Overall 10 4/1/03 at Philadelphia (0-4 L) Home 3/22/08 vs. Detroit (1-4 L) Road 4/1/03 at Philadelphia (0-4 L)

FEWEST SHOTS AGAINST

Overall 13 2/21/09 vs. Anaheim (2-5 L) Home 2/21/09 vs. Anaheim (2-5 L) 1/19/08 at Dallas (1-3 L) Road 14

FEWEST SHOTS. BOTH TEAMS

FEWEST PENALTY MINUTES

0 (3x)

n

Overall 0 (4x)

Home

Road

Overall 32 12/12/07 vs. Colorado (4-1 W). CBJ-16, COL-16

Home 12/12/07 vs. Colorado (4-1 W), CBJ-16, COL-16

Road 2/15/13 at Los Angeles (1-2 L), CBJ-13, LA-22

> 2/25/17 vs. NY Islanders (7-0 W) - most recent

2/25/17 vs. NY Islanders

11/20/13 at Calgary

(2-1 OTW), 0. pen.

(7-0 W), 0 pen. - most recent

PENALTIES

MOST PENALTY MINUTES

Overall 70 2/21/03 at San Jose (0-6 L), 16 pen. 68 1/11/06 vs. Pittsburgh (6-1 W), Home 21 pen. Road 2/21/03 at San Jose (0-6 L),

Overall 86 11/9/02 vs. NY Rangers (6-3 W),

86 11/9/02 vs. NY Rangers (6-3 W),

4/14/02 at Chicago (0-2 L),

16 pen.

Home

Road

MOST PENALTIES

Overall 21 1/11/06 vs. Pittsburgh (6-1 W), **68 PIM** Home 21 1/11/06 vs. Pittsburgh (6-1 W), **68 PIM** Road 16 2/21/03 at San Jose (0-6 L), **70 PIM**

MOST PENALTIES AGAINST

Overall 21 1/11/06 vs. Pittsburgh (6-1 W), **84 PIM** Home 1/11/06 vs. Pittsburgh (6-1 W), **68 PIM** Road 10/21/06 at Pittsburgh (3-5 L), 41 PIM 2/23/03 at Vancouver (2-7), **47 PIM**

FEWEST PENALTY MINUTES AGAINST

Overall 0 (5x) 4/6/17 vs. Winnipeg (5-4 L), 0 pen. - most recent Home 0(3x)4/6/17 vs. Winnipeg (5-4 L), 0 pen. - most recent 0 (2x) 3/15/14 at Minnesota (2-1 Road SOW), 0 pen. - most recent

MOST PENALTY MINUTES, BOTH TEAMS

MOST PENALTY MINUTES AGAINST

17 pen.

17 pen.

8 pen.

Overall 152 1/11/06 vs. Pittsburgh (6-1 W), CBJ-68, PIT-84 11/9/02 vs. NY Rangers (6-3 W), CBJ-66, NYR-86

Home 152 1/11/06 vs. Pittsburgh (6-1 W), CBJ-68, PIT-84 11/9/02 vs. NY Rangers (6-3 W),

CBJ-66, NYR-86

Road 108 2/21/03 at San Jose (0-6 L), CBJ-70, SJS-38

MOST PENALTIES, BOTH TEAMS

Overall 42 1/11/06 vs. Pittsburgh (6-1 W), CBJ-21, PIT-21 Home 1/11/06 vs. Pittsburgh (6-1 W), CBJ-21, PIT-21

33 2/6/06 at Vancouver (4-7 L), Road CBJ-19, VAN-14

Home 4 (4x)

Overall 2

2/25/17 vs. NY Islanders (7-0 W) CBJ-0, NYI-4

FEWEST PENALTY MINUTES. BOTH TEAMS

- most recent

Road 2 3/15/14 at Minnesota (2-1

SOW), CBJ-2, MIN-0

3/15/14 at Minnesota (2-1

SOW), CBJ-2, MIN-0

SINGLE GAME (CONT.) SPECIAL TEAMS

MOST POWER PLAY GOALS

Overall 5 12/10/06 vs. Ottawa (6-2 W), 11 att.

Home 5 12/10/06 vs. Ottawa (6-2 W), 11 att.

Road 4 12/22/11 at Nashville

(5-6 L), 6 att.

MOST POWER PLAY ATTEMPTS

Overall 13 1/24/04 vs. Chicago [4-3 W], 2 PPG 12/19/03 vs. Calgary [1-2 L], 0 PPG Home 13 1/24/04 vs. Chicago

(4-3 W), 2 PPG 12/19/03 vs. Calgary (1-2 L), 0 PPG

Road 11 10/21/06 at Pittsburgh (3-5 L), 2 PPG

MOST POWER PLAY GOALS AGAINST

Overall 5 1/6/07 at San Jose (2-5 L), 9 att. 2/6/06 at Vancouver (2-5 L), 11 att. 11/13/03 at Ottawa (3-6 L), 12 att.

Home 4 11/12/16 vs. St. Louis (8-4 W), 5 att. 10/23/01 vs. Los Angeles

Road

5

(1-7 L), 4 att. 1/6/07 at San Jose (2-5 L), 9 att.

2/6/06 at Vancouver (4-7 L), 11 att. 11/13/03 at Ottawa (3-6 L), 12 att.

MOST POWER PLAY ATTEMPTS AGAINST

Overall 12 10/26/05 vs. Nashville (3-2 0TW), 2 PPG 11/13/03 at 0ttawa (2-5 L), 5 PPG Home 12 10/26/05 vs. Nashville

(3-2 0TW), 2 PPG Road 12 11/13/03 at 0ttawa (2-5 L), 5 PPG HIGHEST POWER PLAY EFFICIENCY (MULTIPLE ATTEMPTS)

Overall 2-of-2 12/18/16 at Vancouver (4-3 OTW)

10/21/16 vs. Chicago (3-2 W) 1/17/12 vs. Edmonton

(4-2 W) 3/14/04 at Minnesota

(2-3 L)

10/6/01 at Philadelphia

(3-3T)

Home 2-of-2 10/21/16 vs. Chicago

(3-2 W)

1/17/12 vs. Edmonton (4-2 W)

(4-Z W)

Road 2-of-2 12/18/16 at Vancouver

(4-3 OTW)

3/14/04 at Minnesota

(2-3 L)

10/6/01 at Philadelphia

(3-3T)

LOWEST POWER PLAY EFFICIENCY

Overall 0-of-13 12/19/03 vs. Calgary (1-2 L) Home 0-of-13 12/19/03 vs. Calgary (1-2 L) Road 0-of-9 12/23/06 at NY Islanders

(0-4 L) 10/5/05 at Washington

(2-3 L)

HIGHEST PENALTY KILLING EFFICIENCY

Overall 9-of-9 3/12/11 at Carolina

(3-2 W)

11/23/07 at Minnesota

(4-0 W)

10/9/06 vs. Phoenix

(5-1 W)

10/12/02 at New Jersey

(2-3 L)

Home 9-of-9 10/9/06 vs. Phoenix

(5-1 W)

Road 9-of-9 3/12/11 at Carolina

(3-2 W)

11/23/07 at Minnesota

(4-0 W)

10/12/02 at New Jersey

(2-3 L)

LOWEST PENALTY KILLING EFFICIENCY

Overall 0-of-4 10/23/01 vs. Los Angeles

(1-7 L)

Home 0-of-4 10/23/01 vs. Los Angeles (1-7 L)

Road 0-of-3 12/31/13 at Colorado (3-5 L)

12/9/10 at St. Louis (1-4 L)

3/30/02 at San Jose

(2-10 L)

MOST SHORTHANDED GOALS SCORED

Overall 2 3/19/17 at New Jersey (4-1 W) 3/22/11 at Colorado (4-5 SOL) 2/24/07 at NY Rangers (3-2 W)

Home 1 42x, most recent -

2/4/17 vs. New Jersey (1-5 L)

Road 2 3/19/17 at New Jersey (4-1 W) 3/22/11 at Colorado (4-5 SOL) 2/24/07 at NY Rangers (3-2 W)

MOST SHORTHANDED GOALS AGAINST

Overall 2 10x, most recent -

1/25/14 vs. Buffalo (2-5 L)

Home 2 6x, most recent -

1/25/14 vs. Buffalo (2-5 L)

Road 2 4x, most recent -

10/17/13 at Montreal (3-5 L)

COMEBACK WINS/LOSSES

LARGEST DEFICIT OVERCOME IN A WIN

3 3x, most recent -4/9/16 vs. Chicago (5-4 OTW)

LARGEST DEFICIT OVERCOME IN A TIE

3 2x, most recent -3/1/03 vs. Edmonton (3-3)

LARGEST DEFICIT OVERCOME IN AN OT/SO LOSS

3 4x, most recent – 1/9/16 vs. Carolina (4-3 OTL)

LARGEST LEAD LOST IN A LOSS

3 5x, most recent – 3/11/17 at Buffalo (3-5 L)

LARGEST LEAD LOST IN AN OT/SO LOSS

3 3/9/11 vs. St. Louis (3-4 OTL)

SINGLE PERIOD GOALS

MOST GOALS SCORED

Overall 5 11/4/16 vs. Montreal in 1st per. (10-0 W) 3/15/03 vs. Minnesota in 1st per. (5-0 W)

Home 5 11/4/16 vs. Montreal in 1st per. (10-0 W) 3/15/03 vs. Minnesota in 1st per. (5-0 W)

Road 4 13x, most recent -3/27/15 at Chicago in 1st per. (5-2 W)

MOST GOALS AGAINST

Overall 6 12/17/05 at Nashville in 2nd per. (3-7 L)

Home 5 3/25/12 vs. Edmonton in 2nd per. (3-6 L) 12/16/06 vs. Chicago in 1st per. (4-6 L) 10/23/01 vs. Los Angeles in 1st per. (1-7 L)

Road 6 12/17/05 at Nashville in 2nd per. (3-7 L)

MOST GOALS, BOTH TEAMS

Overall 7 3/29/13 at Calgary in 2nd per. (6-4 W); CBJ, 4-3 12/17/05 at Nashville in 2nd per. (3-7 L); NSH, 6-1 1/13/03 at Edmonton in 2nd per. (5-8 L); EDM, 4-3 12/14/02 at Detroit in 1st per. (4-6 L); DET, 4-3

Home 6 12/28/06 vs. Detroit in 3rd per. (4-7 L); DET, 4-2 12/16/06 vs. Chicago in 1st per. (4-6 L); CHI, 5-1 12/23/05 vs. Nashville in 1st per. (4-5 L); NSH, 4-2 11/29/03 vs. Washington in 2nd per. (3-5 L); WSH, 4-2 11/9/02 vs. NY Rangers in 2nd per. (6-3 W); Tied 3-3 4/10/02 vs. San Jose

in 2nd per. (3-5 L); SJ, 4-2
Road 7 3/29/13 at Calgary
in 2nd per. (6-4 W); CBJ, 4-3
12/17/05 at Nashville
in 2nd per. (3-7 L); NSH, 6-1
1/13/03 at Edmonton
in 2nd per. (5-8 L); EDM, 4-3
12/14/02 at Detroit
in 1st per. (4-6 L); DET, 4-3

FASTEST GOAL START OF GAME

Overall :10 2x, most recent - Cam Atkinson 3/28/13 at Edmonton (4-6 L)

Home :10 Rick Nash - 1/11/06 vs. Pittsburgh (6-1 W)

Road :10 Cam Atkinson - 3/28/13 at Edmonton (4-6 L)

FASTEST GOAL AGAINST START OF GAME

Overall :08 2x, most recent - Antti Laaksonen 2/10/06 vs. Colorado (1-4 L)

Home :08 2x, most recent – Antti Laaksonen 2/10/06 vs. Colorado (1-4 L)

Road :21 Chris Stewart 12/19/09 at Colorado (2-5 L)

FASTEST GOAL START OF PERIOD

Overall :10 2x, most recent - Cam Atkinson 2/28/13 at Edmonton, 1st per. (4-6 L)

Home :10 Rick Nash - 1/11/06 vs. Pittsburgh, 1st per. (6-1 W)

Road :10 Cam Atkinson - 2/28/13 at Edmonton, 1st per. (4-6 L)

FASTEST GOAL AGAINST START OF PERIOD

Overall :08 2x, most recent - Antti Laaksonen 2/10/06 vs. Colorado, 1st per. (1-4 L)

Home :08 2x, most recent - Antti Laaksonen 2/10/06 vs. Colorado, 1st per. (1-4 L)

Road :11 J.P. Dumont - 11/18/06 at Nashville, 2nd per. (2-4 L) Peter Schaefer - 1/6/01 at Vancouver, 3rd per. (3-4 L)

FASTEST GOAL START OF OVERTIME

Overall :28 Jaroslav Spacek - 2/13/03 at Montreal (2-1 OTW)

Home :29 Jaroslav Spacek -4/12/02 vs. Atlanta (5-4 OTW)

Road :28 Jaroslav Spacek -2/13/03 at Montreal (2-1 OTW)

FASTEST GOAL AGAINST START OF OVERTIME

Overall :22 2x, most recent - David Backes 12/14/13 vs. St. Louis (3-4 OTL)

Home :22 David Backes -12/14/13 vs. St. Louis (3-4 OTL)

Road :22 Derek Stepan -2/19/12 at NY Rangers (2-3 OTL)

FASTEST 2 GOALS – CBJ PLAYER

:51 Nick Foligno (13:05 & 13:56 of 2nd per.), 3/22/13 vs. Calgary (5-1 W)

FASTEST 3 GOALS - CBJ PLAYER

3:18 Jeff Carter (12:56, 14:35 & 16:14 of 1st per.), 12/22/11 at Nashville (5-6 L)

FASTEST 2 GOALS - CBJ TEAM

:08 Vinny Prospal & Mark Letestu (5:37 & 5:45 of 2nd per.), 2/11/13 vs. San Jose (6-2 W)
Nikita Filatov & Jakub Voracek (14:18 & 14:26 of 1st per.), 10/17/08 vs. Nashville (5-3 W)

FASTEST 3 GOALS - CBJ TEAM

0:51 Scott Hartnell, Brandon Saad & Boone Jenner (2:44, 3:01 & 3:35 of 3rd per), 12/22/16 vs. Pittsburgh (8-1 W)

FASTEST 2 GOALS - OPPOSING PLAYER

:19 Ryan Smyth (2:33 & 2:52 of 1st per.), 11/27/02 at Edmonton (1-3 L)

FASTEST 3 GOALS - OPPOSING PLAYER

10:17 Joe Sakic (6:04, 11:24 & 16:21 of 1st per.), 3/13/03 vs. Colorado (1-5 L)

FASTEST 2 GOALS - OPPOSING TEAM

:05 Tomas Holmstrom & Pavel Datsyuk (10:44 & 10:49 of 2nd per.), 11/24/07 vs. Detroit (3-2 SOW)

FASTEST 3 GOALS - OPPOSING TEAM

1:16 Tomas Holmstrom, Tomas Holmstrom & Dan Cleary (8:05, 8:45 & 9:21 of 3rd per.), 4/7/10 at Detroit (3-4 L)

FASTEST 2 GOALS - BOTH TEAMS

:02 Nick Foligno-CBJ & Mikael Granlund-MIN (19:44 & 19:46 of 3rd per.), 1/5/16 vs. Minnesota (2-4 L)

FASTEST 3 GOALS - BOTH TEAMS

:37 Ray Whitney-CBJ, Jaroslav Spacek-CBJ & Brendan Morrison - VAN (4:51, 5:15 & 5:28 of 2nd per.), 3/6/03 vs. Vancouver (5-4 W)

FASTEST 4 GOALS - BOTH TEAMS

R.J. Umberger-CBJ, Kristian Huselius-CBJ, Rick Rypien-VAN & Alexandre Burrows-VAN (6:07, 7:08, 7:47 & 8:11 of 1st per.), 1/5/10 at Vancouver (3-7 L)

SINGLE PERIOD (CONT.) PENALTY MINUTES

MOST PENALTY MINUTES

Overall 52 3/26/09 vs. Calgary in 2nd per. (5-0 W); 11 pen.

3/26/09 vs. Calgary Home in 2nd per. (5-0 W); 11 pen.

45 2/21/03 at San Jose Road in 3rd per. (0-6 L); 9 pen.

MOST PENALTY MINUTES AGAINST

Overall 74 11/9/02 vs. NY Rangers in 3rd per. (6-3 W); 14 pen.

11/9/02 vs. NY Rangers Home in 3rd per. (6-3 W); 14 pen.

Road 4/14/02 at Chicago 44 in 2nd per. (0-2 L); 6 pen.

MOST PENALTY MINUTES, BOTH TEAMS

Overall 122 11/9/02 vs. NY Rangers in 3rd per. (6-3 W); CBJ-48, NYR-74

122 11/9/02 vs. NY Rangers in 3rd per. Home (6-3 W); CBJ-48, NYR-74

> 88 4/14/02 at Chicago in 2nd per. (0-2 L); CBJ-44, CHI-44

MOST PENALTIES

Road

Overall 13 2/6/06 at Vancouver in 3rd per. (7-4 L); 40 PIM

3/26/09 vs. Calgary in 2nd per. Home 11 (5-0 W); 52 PIM

2/6/06 at Vancouver in 3rd per. Road 13

(7-4 L); 40 PIM

MOST PENALTIES AGAINST

Overall 14 11/9/02 vs. NY Rangers in 3rd per. (6-3 W); 74 PIM

11/9/02 vs. NY Rangers in 3rd per. Home 14 (6-3 W); 74 PIM

2/6/06 at Vancouver in 3rd per. Road (4-7 L); 26 PIM

MOST PENALTIES, BOTH TEAMS

Overall 24 3/26/09 vs. Calgary in 2nd per. (5-0 W); CBJ-11, CGY-13

3/26/09 vs. Calgary in 2nd per. Home 24 (5-0 W); CBJ-11, CGY-13

23 2/6/06 at Vancouver in 3rd per. Road (4-7 L): CBJ-13, VAN-10

SHOTS

MOST SHOTS

Overall 25 4/27/13 vs. Nashville in 3rd per. (3-1 W)

4/27/13 vs. Nashville Home in 3rd per. (3-1 W)

23 12/3/16 at Arizona Road in 3rd per. (3-2 SOW) 12/16/10 at Edmonton in 1st per. (3-6 L)

MOST SHOTS AGAINST

3/26/16 at Nashville Overall 27 in 1st per. (1-5 L)

11/1/02 vs. Dallas Home in 1st per. (4-2 W)

27 3/26/16 at Nashville Road in 1st per. (1-5 L)

MOST SHOTS, BOTH TEAMS

Overall 37 3/26/16 at Nashville in 1st per. (1-5 L); CBJ-10, NSH-27

11/21/01 vs. Detroit in 1st per. Home (0-1 OTL); CBJ-23, DET-12

3/26/16 at Nashville in 1st per. Road (1-5 L); CBJ-10, NSH-27

FEWEST SHOTS

Overall 0 11/5/15 at Los Angeles in 2nd per. (3-2 W)

3/31/13 vs. Anaheim Home 1 in 3rd per. (2-1 W) 10/12/11 vs. Colorado in 3rd per. (3-2 L) 12/12/07 vs. Colorado in 2nd per. (4-1 W) 11/25/01 vs. Calgary in 3rd per. (4-3 W)

11/5/15 at Los Angeles Road in 2nd per. (3-2 W)

FEWEST SHOTS AGAINST

Overall 0 3/18/14 vs. Carolina, in 3rd per. (1-3 L) 10/21/07 vs. Vancouver in 2nd per. (1-4 L) 12/27/03 vs. Dallas in 3rd per. (3-4 L)

Home 3/18/14 vs. Carolina, in 3rd per. (1-3 L) 10/21/07 vs. Vancouver in 2nd per. (1-4 L) 12/27/03 vs. Dallas in 3rd per. (3-4 L)

Road 2/22/15 at NY Rangers in 3rd per. (3-4 SOL) 2/2/08 at Minnesota in 3rd per. (1-4 L)

FEWEST SHOTS, BOTH TEAMS

Overall 4 12/27/03 vs. Dallas in 3rd per. (3-4 L); CBJ, 4-0 12/27/03 vs. Dallas Home

in 3rd per. (3-4 L); CBJ, 4-0

Road 5 12/6/08 at Los Angeles in 1st per. (0-3 L); LA, 3-2

MOST SHOTS IN OVERTIME

12/3/16 at Arizona (3-2 SOW) 10

MOST SHOTS AGAINST IN OVERTIME

1/11/04 at Anaheim (2-2 T)

MOST SHOTS IN OVERTIME. BOTH TEAMS

12/3/16 at Arizona (3-2 SOW); CBJ-10, ARI-7

SINGLE GAME

MOST GOALS

4 Geoff Sanderson - 3/29/03 at Calgary (6-4 W)

MOST GOALS - DEFENSEMAN

Bryan Berard – 1/8/06

 at Phoenix (5-2 W)
 Deron Quint – 3/9/01
 at Florida (7-6 W)

MOST GOALS - ROOKIE

3 Cam Atkinson – 4/5/12 at Colorado (5-2 W) Matt Calvert – 2/25/11 vs. Phoenix (5-3 W) Nikita Filatov – 1/10/09 vs. Minnesota (4-2 W)

MOST POWER PLAY GOALS

3 Bryan Berard – 1/8/06 at Phoenix (5-2 W)

MOST ASSISTS

5 Espen Knutsen – 3/24/01 vs. Calgary (6-4 W)

MOST ASSISTS - DEFENSEMAN

Jack Johnson - 3/1/14 vs. Florida (6-3 W) James Wisniewski - 3/25/14 vs. Detroit (4-2 W) Fedor Tyutin - 12/18/11 at St. Louis (4-6 L) Grant Clitsome -10/25/11 vs. Detroit (4-1 W) Adam Foote - 1/11/08 vs. St. Louis (6-4 W) Rostislav Klesla - 1/28/06 vs. Nashville (4-3 W) Jaroslav Spacek -3/10/03 at Carolina (6-5 L) Derrick Walser - 1/11/03 at Calgary (7-2 W)

MOST ASSISTS - ROOKIE

William Karlsson - 2/25/16
vs. New Jersey (6-1 W)
Jakub Voracek - 1/10/09
vs. Minnesota (4-2 W)
Derrick Walser - 1/11/03
at Calgary (7-2 W)

MOST POINTS

5 David Vyborny – 2/28/04 vs. Colorado (5-4 W); 1g, 4a Geoff Sanderson – 3/29/03 at Calgary (6-4 W); 4g, 1a Andrew Cassels – 3/29/03 at Calgary (6-4 W); 1g, 4a Espen Knutsen – 3/24/01 vs. Calgary (6-4 W); 5a

MOST POINTS - DEFENSEMAN

4 Deron Quint – 3/9/01 at Florida (7-6 W); 3g, 1a

MOST POINTS - ROOKIE

4 Nikolai Zherdev - 3/21/04 at Vancouver (5-4 W); 2g, 2a Matt Calvert - 2/25/11 vs. Phoenix (5-3 W): 3g, 1a

MOST SHOTS

Brandon Dubinsky - 2/19/16 vs. Buffalo (0-4 L); 0g Rick Nash - 1/17/08 at Phoenix (4-3 W); 2g Rick Nash - 10/31/07 at Los Angeles (4-1 W); 1g Jason Chimera - 4/7/07 at Anaheim (4-3 L); 1g Sergei Fedorov - 11/25/06 vs. Minnesota (5-3 W); 2g Fredrik Modin - 11/24/06 at Philadelphia (3-2 L); 0g Rick Nash - 4/7/06 at Detroit (6-5 SOL); 3q Ray Whitney - 11/12/02 at Colorado (5-4 L); 0g Ray Whitney - 1/14/02 at NY Rangers (2-2 T); 1g

MOST SHOTS - DEFENSEMAN

8 Jaroslav Spacek – 2/28/04 vs. Colorado (5-4 W); 1g

MOST SHOTS - ROOKIE

9 Rick Nash - 3/22/03 vs. Atlanta (3-2 L); 1g

MOST PENALTY MINUTES

31 Duvie Westcott – 4/13/06 vs. St. Louis (4-1 W)

MOST PENALTY MINUTES - DEFENSEMAN

31 Duvie Westcott – 4/13/06 vs. St. Louis (4-1 W)

MOST PENALTY MINUTES - ROOKIE

25 Jody Shelley – 1/10/02 at Chicago (2-1 L)

HIGHEST PLUS/MINUS

+5 Jack Johnson & David Savard - 2/25/17 vs. NY Islanders (7-0 W) Fedor Tyutin - 10/11/14 vs. NY Rangers (5-2 W)

HIGHEST PLUS/MINUS - DEFENSEMAN

+5 Jack Johnson & David Savard - 2/25/17 vs. NY Islanders (7-0 W) Fedor Tyutin - 10/11/14 vs. NY Rangers (5-2 W)

HIGHEST PLUS/MINUS - ROOKIE

+4 Dean Kukan – 4/6/16 at Toronto (5-1 W)
Dean Kukan – 4/2/16 at Carolina (5-1 W)
Dalton Prout – 3/29/13 at Calgary (6-4 W)

LOWEST PLUS/MINUS

-5 Brandon Dubinsky - 10/13/16
vs. Boston (6-3 L)
Espen Knutsen - 2/23/03
at Vancouver (7-2 L)
Lyle Odelein - 2/4/02
vs. Boston (8-0 L)
Deron Quint - 2/4/02
vs. Boston (8-0 L)

MOST ICE TIME – FORWARD (REGULATION GAME)

27:19 Ray Whitney – 10/14/02 vs. Phoenix (3-2 L)

MOST ICE TIME – DEFENSEMAN (REGULATION GAME)

34:59 Jack Johnson – 2/2/13 vs. Detroit (4-2 W)

MOST ICE TIME – FORWARD (OVERTIME GAME)

27:43 David Vyborny - 12/8/05 vs. NY Islanders (4-3 SOW)

MOST ICE TIME – DEFENSEMAN (OVERTIME GAME)

33:18 Deron Quint - 11/21/01 vs. Detroit (1-0 OTL)

MOST FACE-OFFS WON

24 Jeff Carter – 10/7/11 vs. Nashville (2-3 L)

MOST SAVES BY A GOALTENDER

52 Sergei Bobrovsky – 12/4/14 at Florida (4-3 SOW); 55 shots



BRYAN BERARD



FEDOR TYUTIN

SINGLE PERIOD

MOST GOALS

3 Jeff Carter - 12/22/11 at Nashville, 1st per. (5-6 L) Geoff Sanderson - 3/29/03 at Calgary, 2nd per. (6-4 W) Deron Quint - 3/9/01 at Florida, 2nd per. (7-6 W)

MOST ASSISTS

3 9x, most recent - Cam Atkinson 11/12/16 vs. St. Louis, 3rd per. (8-4 W)

MOST POINTS

3 27x, most recent – Alexander Wennberg 1/31/17 at NY Rangers, 2nd per. (6-4 W); 1g

MOST SHOTS

7 Cam Atkinson – 11/8/14 vs. Tampa Bay, 3rd per. (4-7 L); 0g Ray Whitney – 11/12/02 at Colorado, 3rd per. (5-4 L); 0g

MOST PENALTY MINUTES

31 Duvie Westcott – 4/13/06 vs. St. Louis, 2nd per. (4-1 W)

MOST SAVES BY A GOALTENDER

Joonas Korpisalo – 3/26/16 at Nashville 1st per. (1-5 L); 27 shots



GEOFF SANDERSON

PLAYER MAKING CBJ DEBUT

MOST POINTS

2 Brian Gibbons, 11/1/14
at New Jersey, (0-2-2)
Marian Gaborik, 4/4/13
at Nashville (1-1-2)
Jeff Carter, 10/7/11
vs. Nashville (0-2-2)
Vinny Prospal, 10/7/11
vs. Nashville (1-1-2)
Tomas Kubalik*, 3/31/11
at Washington (0-2-2)
Grant Clitsome*, 3/2/10
vs. Vancouver (0-2-2)
Jakub Voracek*, 10/10/08
at Dallas (1-1-2)

MOST GOALS

1 19x, Brandon Saad, 10/9/15 vs. NY Rangers (1-0-1), most recent

MOST POWER PLAY GOALS

1 Brandon Saad, 10/9/15
vs. NY Rangers (1-0-1)
Nathan Horton, 1/2/14
at Phoenix (1-0-1)
Nick Foligno, 1/19/13
at Nashville (1-0-1)
Mark Letestu, 11/10/11
vs. Chicago (1-0-1)

SCORED GAME-WINNING GOAL

3x Nathan Horton, 1/2/14
at Phoenix (1-0-1)
Marian Gaborik, 4/4/13
at Nashville (1-1-2)
Craig MacDonald, 12/31/08
at Anaheim (1-0-1)

MOST ASSISTS

2 Brian Gibbons, 11/1/14
at New Jersey, [0-2-2]
Jeff Carter, 10/7/11
vs. Nashville (0-2-2)
Tomas Kubalik*, 3/31/11
at Washington (0-2-2)
Grant Clitsome*, 3/2/10
vs. Vancouver (0-2-2)

MOST SHOTS ON GOAL

Jeff Carter, 10/7/11 vs. Nashville Scottie Upshall, 3/1/11 at Vancouver

MOST PENALTY MINUTES

17 Tom Sestito*, 4/6/08 vs. St. Louis

MOST ICE TIME - FORWARD (REGULATION GAME)

22:25 Sergei Fedorov, 11/16/05 vs. St. Louis

MOST ICE TIME - DEFENSEMAN (REGULATION GAME)

27:21 James Wisniewski, 10/25/11 vs. Detroit

MOST ICE TIME - FORWARD (OVERTIME GAME)

24:01 R.J. Umberger, 10/10/08 at Dallas

MOST ICE TIME - DEFENSEMAN (OVERTIME GAME)

27:21 Mike Commodore, 10/10/08 at Dallas

HIGHEST PLUS/MINUS RATING

+2 Christian Backman, 10/10/08 at Dallas Jakub Voracek*, 10/10/08 at Dallas Jeremy Reich*, 1/21/04 vs. St. Louis

MOST SHOTS AGAINST - GOALTENDER

39 Marc Denis, 10/9/00 vs. Los Angeles (1-7 L)

MOST SAVES - GOALTENDER

37 Curtis McElhinney, 10/20/13 vs. Vancouver (3-1 W)

EARNED WIN - GOALTENDER

4x Curtis McElhinney, 10/20/13
vs. Vancouver (37 Saves, 3-1 W)
Sergei Bobrovsky, 1/19/13
at Nashville (32 Saves, W)
Steve Mason*, 11/5/08
vs. Edmonton (22 Saves, 5-4 W)
Brian Boucher, 3/3/07
at Phoenix (32 Saves, W)

CBJ PLAYER MAKING NHL DEBUT

MOST POINTS

Tomas Kubalik, 3/31/11 at Washington (0-2-2) Grant Clitsome, 3/2/10 vs. Vancouver (0-2-2) Jakub Voracek, 10/10/08 at Dallas (1-1-2)

MOST GOALS

1 Nikita Filatov, 10/17/08
vs. Nashville (1-0-1)
Jakub Voracek, 10/10/08
at Dallas (1-1-2)
Rick Nash, 10/10/02
vs. Chicago (1-0-1)
David Vyborny, 10/7/00
vs. Chicago (1-0-1)

MOST ASSISTS

2 Tomas Kubalik, 3/31/11 at Washington (0-2-2) Grant Clitsome, 3/2/10 vs. Vancouver (0-2-2)

MOST SHOTS ON GOAL

5 Zach Werenski, 10/13/16 vs. Boston Kris Russell, 10/5/07 vs. Anaheim

MOST PENALTY MINUTES

17 Tom Sestito, 4/6/08 vs. St. Louis

MOST ICE TIME - FORWARD

18:52 David Vyborny, 10/7/00 vs. Chicago

MOST ICE TIME - DEFENSEMAN

20:57 Zach Werenski, 10/13/16 vs. Boston

HIGHEST PLUS/MINUS RATING

+2 Jakub Voracek, 10/10/08 at Dallas Jeremy Reich, 1/21/04 vs. St. Louis

MOST SHOTS - GOALTENDER

31 Pascal Leclaire, 2/20/04 at Phoenix (2-3 L)

MOST SAVES - GOALTENDER

28 Pascal Leclaire, 2/20/04 at Phoenix (2-3 L)

EARNED WIN - GOALTENDER

Steve Mason, 11/5/08 vs. Edmonton (22 Saves, 5-4 W)

TEENAGERS TO MAKE NHL DEBUT WITH CBJ

				AGE DURING CBJ/							
	PLAYER	DOB	FIRST NHL GAME	NHL DEBUT	G	Α	PTS	+/-	PIM	SH	TOI
1.	Dan Fritsche	7/13/85	10/9/03 at Atlanta	18 yrs., 88 days	0	0	0	1	2	1	5:53
2.	Rick Nash	6/16/84	10/10/02 vs. Chicago	18 yrs., 116 days	1	0	1	1	0	2	11:20
3.	Nikita Filatov	5/25/90	10/17/08 vs. Nashville	18 yrs., 145 days	1	0	1	0	0	1	9:10
4.	Rostislav Klesla	3/21/82	10/7/00 vs. Chicago	18 yrs., 200 days	0	0	0	-1	2	3	15:59
5.	Gilbert Brule	1/1/87	10/5/05 at Washington	18 yrs., 277 days	0	1	1	1	0	1	12:42
6.	Nikolai Zherdev	11/5/84	12/2/03 vs. Anaheim	19 yrs., 27 days	0	0	0	0	0	1	10:59
7.	Jakub Voracek	8/15/89	10/10/08 at Dallas	19 yrs., 56 days	1	1	2	2	0	1	9:09
8.	Ryan Johansen	7/31/92	10/7/11 vs. Nashville	19 yrs., 68 days	0	0	0	0	0	0	8:46
9.	Zach Werenski	7/19/97	10/13/16 vs. Boston	19 yrs., 87 days	0	1	1	-1	0	5	20:57
10.	Maksim Mayorov	3/26/89	1/3/09 at St. Louis	19 yrs., 283 days	0	0	0	0	0	0	3:38
11.	Marko Dano	11/30/94	10/9/14 at Buffalo	19 yrs., 313 days	0	0	0	0	0	4	14:33
12.	Sonny Milano	5/12/96	3/31/16 at NY Islanders	19 yrs., 324 days	0	0	0	0	0	1	13:26



DAN FRITSCHE

STREAKS

CONSECUTIVE GAMES PLAYED

RANK	GAMES	PLAYER	DATE
1.	288	R.J. Umberger	10/10/08-1/10/02
2.	243	Jason Chimera	10/9/05-4/5/08
3.	241	Antoine Vermette	3/7/09-2/21/12
4.	202	Ryan Johansen	2/24/13-10/22/15
5.	194	David Vyborny	10/17/02-12/20/05
6.	175	Boone Jenner	3/21/15-current
7.	173	Samuel Pahlsson	11/21/09-12/10/11
8.	161	Jan Hejda	10/25/07-10/13/09
9.	157	Cam Atkinson	10/22/15-current
10.	155	David Vyborny	12/26/05-12/1/07

CONSECUTIVE GAMES WITH A GOAL

CONSECUTIVE GAMES PENALIZED

Ole-Kristian Tollefson

1/24-2/29/08 (35 PIM)

Sergei Fedorov

David Vyborny

THREE CONSECUTIVE GAMES David Vyborny

MOST CONSECUTIVE GAMES

WITH EVEN OR PLUS RATING

MOST POINTS OVER

MOST POINTS IN TWO CONSECUTIVE GAMES

Jan. 8, 2006 at Phoenix (0g, 4a),

Feb. 27, 2004 at Chicago (1g, 1a),

Feb. 28, 2004 vs. Colorado (1g, 4a)

Feb. 25, 2004 vs. Chicago (1g, 1a),

Feb. 27, 2004 at Chicago (1g, 1a)

Feb. 28, 2004 vs. Colorado (1g, 4a)

Jan. 11, 2006 vs. Pittsburgh (1g, 2a)

GAMES	PLAYER	DATE
7	Geoff Sanderson	11/5-11/17/02
6	Rick Nash	12/30/2005-1/11/06
5	Ryan Johansen	12/31/2014 -1/9/15
5	Rick Nash	11/12-11/22/08
5	Nikolai Zherdev	12/1-12/10/07
5	Rick Nash	11/14-11/23/07
5	Rick Nash	10/17-10/25/07
5	Rick Nash	11/26-12/6/03
5	Ray Whitney	11/10-11/19/01
4	Numerous Players	
	7 6 5 5 5 5 5 5 5 5 5 5	7 Geoff Sanderson 6 Rick Nash 5 Ryan Johansen 5 Rick Nash 5 Nikolai Zherdev 5 Rick Nash 5 Rick Nash 5 Rick Nash 5 Rick Nash 5 Ray Whitney

MOST CONSECUTIVE GAMES

WITH A SHOT ON GOAL

56 Rick Nash - 10/24/09-3/2/10 (191 shots) **CONSECUTIVE GAMES PLAYED - GOALTENDER**

Marc Denis - 11/27/02-1/10/03

CONSECUTIVE GAMES STARTED -GOALTENDER

Marc Denis - 11/27/02-1/10/03

CONSECUTIVE WINS - GOALTENDER

Sergei Bobrovsky, 11/29/16-1/3/17

CONSECUTIVE POINT STREAK - GOALTENDER

Sergei Bobrovsky - 11/25/16-1/3/17 (16-0-1)

LONGEST SHUTOUT STREAK

199:28 Steve Mason - 12/23/08-1/2/09

CONSECUTIVE GAMES WITH A POINT

RANK	GAMES	PLAYER	DATE
1.	13	Ryan Johansen	12/18/14-1/17/15
2.	10	Ryan Johansen	10/9-10/31/14
	10	R.J. Umberger	11/10-12/1/10
4.	9	Cam Atkinson	12/5-12/23/16
	9	Ryan Johansen	3/15-4/2/15
	9	Ryan Johansen	11/29-12/16/13
	9	Rick Nash	1/8-2/1/11
	9	Rick Nash	12/30/05-1/16/06
	9	Andrew Cassels	11/1-11/17/02
10.	8	Scott Hartnell	2/3-2/19/15
	8	Nick Foligno	12/27-1/14/15
	8	Derick Brassard	10/23-11/10/10
	8	Rick Nash	11/20-12/6/03
	8	Ray Whitney	12/31/2002-1/13/03
	8	Geoff Sanderson	11/3-11/17/02

CONSECUTIVE GAMES WITH AN ASSIST

RANK	GAMES	PLAYER	DATE
1.	8	R.J. Umberger	11/10-11/26/10
2.	6	Ryan Johansen	3/19-3/31/15
	6	Nick Foligno	10/9-10/23/14
	6	Sergei Fedorov	10/31-11/10/07
	6	Bryan Berard	10/26-11/4/05
	6	Ray Whitney	1/4-1/13/03
7.	5	Numerous Players	

MOST CONSECUTIVE GAMES WITH SV% ABOVE .900

Sergei Bobrovsky *-* 3/3-3/22/13 10 Steve Mason - 12/11/08-1/2/09

MOST CONSECUTIVE GAMES WITH 30 OR MORE SAVES

Sergei Bobrovsky - 3/16-3/28/17 (189 saves) Sergei Bobrovsky - 12/11-12/20/14 (172 saves) Marc Denis - 1/5-1/20/06 (174 saves) Marc Denis - 11/9-11/17/02 (190 saves)

MOST CONSECUTIVE STARTS **ALLOWING THREE GOALS OR LESS**

Sergei Bobrovsky - 11/15/16-1/3/17

27 Jody Shelley - 10/14-12/19/02 (+4)

		O SCORING					-		DIM	DD.	C	0140	0.7	•	601
ank	Pos	Player	GP	TOI/GP	G	A	P	+/-	PIM	PP	SH	GWG	OT	S	S %
	R	Rick Nash	674	18:53	289	258	547	-71	568	83	14	44	6	2278	12.
	R	David Vyborny	543	17:50	113	204	317	-48	228	36	7	17	4	920	12.
	С	R.J. Umberger	445	18:21	120	130	250	-33	200	40	5	15	3	1107	10.
	R	Cam Atkinson	382	16:54	121	106	227	9	102	27	7	25	4	1051	11.
	L	Nick Foligno	345	17:28	93	126	219	9	282	26	0	17	3	696	13.
	C	Brandon Dubinsky	307	18:23	60	135	195	18	379	11	4	11	1	612	9.8
	С	Ryan Johansen	309	16:50	79	114	193	-16	144	18	2	10	2	710	11.
	D	Fedor Tyutin	553	22:10	39	146	185	-22	351	11	1	3	1	792	4.9
^	R	Nikolay Zherdev	283	17:28	76 50	105	181	-52	164	25	0	6	0	749	10.
0 1	С	Derick Brassard	309	15:34	58	111	169	-42	184	19	0	8	1	568	10.
	L	Geoff Sanderson	261	17:12	88	80	168	-25	126	34	2	12	1	795	11.
2	C	Antoine Vermette	241	18:55	61	91	152	-10	112	12	5	8	2	478	12.
3	L	Scott Hartnell	234	14:58	64	82	146	4	275	20	0	4	1	458	14
4	C	Manny Malhotra	344	16:07	53	92	145	-6	203	6	1	10	0	542	9.8
5	D	Jack Johnson	368	24:09	33	110	143	-13	176	14	0	6	1	642	5.1
6	L	Kristian Huselius	189	18:23	58	84	142	-22	92	19	1	8	0	470	12.
7	L	Ray Whitney	151	20:38	45	95	140	-49	36	14	2	5	1	448	10
8	L	Jason Chimera	331	15:17	62	74	136	-12	372	6	4	12	2	683	9.1
9	R	Jakub Voracek	241	15:05	39	95	134	1	96	6	0	4	2	438	8.9
0	D	Rostislav Klesla	515	20:34	41	92	133	-50	508	8	0	4	1	747	5.5
1	C	Boone Jenner	267	15:53	73	56	129	0	186	15	3	14	0	646	11.
2	L	Matt Calvert	347	14:15	63	62	125	-14	240	6	4	9	1	506	12
3	D	James Wisniewski	209	22:49	26	95	121	-24	147	16	0	5	1	454	5.7
4	С	Alexander Wennberg	217	16:42	25	94	119	-11	45	4	0	6	0	291	8.6
5	C	Sergei Fedorov	185	19:39	39	74	113	-11	150	15	3	5	1	399	9.8
6	D	David Savard	326	20:54	28	81	109	25	204	6	0	4	0	467	6
27	С	Espen Knutsen	188	17:48	27	81	108	-51	99	10	2	2	0	203	13.
8	C	Tyler Wright	309	16:23	57	51	108	-96	436	13	3	9	3	504	11.
9	L	Brandon Saad	160	17:07	55	51	106	24	22	7	0	11	0	443	12.
0	C	Mark Letestu	233	15:04	43	55	98	-4	36	12	4	4	1	382	11.
1	С	Andrew Cassels	137	19:37	26	68	94	-28	56	11	1	5	1	204	12
2	C	Mike Sillinger	155	20:01	38	48	86	-56	106	17	3	8	0	278	13
3	L	Vinny Prospal	130	17:23	28	57	85	-8	68	7	0	2	0	250	11.
4	L	Fredrik Modin	176	17:34	39	46	85	-6	110	10	0	7	1	409	9.5
5	С	Artem Anisimov	168	16:29	40	44	84	-14	40	4	2	10	2	318	12
6	D	Ron Hainsey	213	21:27	19	64	83	-13	137	16	0	0	0	378	5
7	D	Kris Russell	288	16:49	18	61	79	-29	124	3	0	3	1	392	4.6
8	D	Jaroslav Spacek	153	24:09	16	56	72	-45	139	8	2	4	3	303	5.3
9	С	Derek MacKenzie	279	10:27	31	38	69	19	155	1	5	3	0	274	11
0	D	Jan Hejda	302	21:22	11	56	67	23	163	1	0	1	0	279	3.9
1	R	Derek Dorsett	280	12:37	27	38	65	-32	727	2	1	2	0	403	6.7
2	C	Dan Fritsche	206	11:52	29	34	63	-14	91	6	2	8	0	302	9.6
3	R	Jared Boll	518	7:48	27	35	62	-49	1195	1	0	5	0	363	7.4
4	D	Seth Jones	116	23:46	14	48	62	-3	36	2	0	3	3	235	5.9
5	R	Grant Marshall	147	14:46	23	38	61	-28	157	9	0	6	0	248	9.3
6	R	Trevor Letowski	154	16:25	25	35	60	-14	52	5	1	2	0	261	9.6
7	D	Ryan Murray	220	20:30	11	49	60	-2	82	5	0	0	0	212	5.2
8	С	Michael Peca	136	16:14	12	44	56	-7	122	3	0	5	0	160	7.5
9	D	Nikita Nikitin	158	20:18	12	44	56	6	51	4	0	4	1	248	4.8
0	D	Duvie Westcott	201	20:40	11	45	56	-42	299	4	1	1	0	247	4.5

TOP 5 GOALTENDING LEADERS

Rank	PLAYER	GP	W	L	T	OT	SA	GA	GAA	SV	SV%	S0	MIN
1	Sergei Bobrovsky	247	139	84	0	20	7318	563	2.36	6755	0.923	19	14,336:14
2	Steve Mason	232	96	99	0	27	6553	634	2.90	5919	0.903	19	13,137:21
3	Marc Denis	266	84	146	24	1	8016	765	3.01	7251	0.905	12	15,258:43
4	Pascal Leclaire	125	45	55	0	12	3485	324	2.82	3161	0.907	10	6,898:11
5	Fredrik Norrena	100	35	45	0	11	2409	243	2.79	2166	0.899	5	5,234:51

2015-16 FINAL STATISTICS

PLAYER	POS		GP	TOI	G	Α	PTS					SH	GW	OT	S	S%
Cam Atkinson	R		81	17:47	27	26	53	-8			4	2	3	1	226	11.9
Brandon Saad	L		78	17:13	31	22	53	1		-	6	0	7	0	233	13.3
Scott Hartnell	L		79	15:35	23	26	49	-11			0	0	1	1	150	15.3
Boone Jenner	С		82	16:24	30	19	49	-15			9	1	3	0	225	13.3
Brandon Dubinsky	С		75	18:45	17	31	48	-16	-	-	5	0	3	0	158	10.8
Alexander Wennber	g C		69	15:51	8	32	40	-1		_	1	0	1	0	97	8.2
Nick Foligno	L		72	16:53	12	25	37	-14	5	3	0	0	2	0	149	8.1
Seth Jones	D	NSH	40	19:38	1	10	11	-5	1	0	0	0	0	0	74	1.4
		CBJ	41	24:27	2	18	20	-9	1	2	1	0	0	0	83	2.4
		TOT	81	22:04	3	28	31	-14	2	2	1	0	0	0	157	1.9
Ryan Johansen +	С		38	17:20	6	20	26	-4	2	5	1	0	0	0	88	6.8
David Savard	D		65	23:10	4	21	25	-7	4	.5	1	0	0	0	122	3.3
Ryan Murray	D		82	22:50	4	21	25	-10	4	.0	1	0	0	0	90	4.4
Matt Calvert	L		73	15:07	11	13	24	1	5	1	1	0	1	0	114	9.6
William Karlsson *	С		81	14:28	9	11	20	-9		6	0	0	1	0	108	8.3
Jack Johnson	D		60	24:10	6	8	14	-16	2	5	3	0	2	0	86	7.0
Gregory Campbell	С		82	10:33	3	8	11	-6	7	8	0	0	2	0	58	5.2
Dalton Prout	D		64	16:10	3	6	9	-6			0	0	0	0	69	4.3
Kerby Rychel *	Ĺ		32	9:30	2	7	9	5			0	0	0	Ō	32	6.3
Kevin Connauton +	D		27	15:35	1	7	8	10			0	0	0	0	44	2.3
Oliver Bjorkstrand *	_		12	15:58	4	4	8	6			0	0	1	0	25	16.0
Rene Bourque	R		49	10:26	3	5	8	-9			0	0	Ö	0	77	3.9
Cody Goloubef	D		43	15:07	1	7	8	-3			0	0	0	0	40	2.5
David Clarkson	R		23	9:13	2	2	4	-8	-	_	0	0	1	0	24	8.3
Justin Falk	D		24	14:13	0	4	4	2			0	0	0	0	16	0.0
Josh Anderson *	R		12	10:41	1	3	4	0			0	0	0	0	11	9.1
Jared Boll	R		30	6:39	1	2	3	-3			0	0	0	0	11	9.1
Fedor Tyutin	D		61	17:35	1	2	3	-6			0	0	0	0	25	4.0
Andrew Bodnarchuk	_		16	14:32	0	2	2	-6			0	0	0	0	5	0.0
Michael Chaput	C		8	8:59	1	1	2	3		_	0	0	0	0	10	10.0
Sonny Milano *	L		3	13:22	0	1	1	1			0	0	0	0	2	0.0
Michael Paliotta *	D		1	7:32	0	0	0	0		_	0	0	0	0	2	0.0
	D		1	7:32 14:09	0	0	0	-2		-	0	0	0	0	0	0.0
John Ramage * Dean Kukan *	D		1 8	17:21	0	0	0	- <u>-</u> 2			0	0	0	0	3	0.0
	_		-		-	_	_	-2		_	-	-	-	-		
Markus Hannikaine TOTALS	n ™ L		4 82	7:08	0 213	0 354	0 567	-2 -133		_	0 . <mark>4</mark>	0 3	0 28	0 2	3 2,386	0.0 8.9
GOALTENDERS		GP	MIN	W		L	ОТ	S0	GA	SA	SV	GAA	SV%	, D		
Joonas Korpisalo *		31	1,803	16		11	4	0	78	969	891	2.60	.920)		
Sergei Bobrovsky		37	2,116	15		19	1	1	97	1,049	952	2.75				
Curtis McElhinney		18	835	2		7	3	0	46	417	371	3.30				
Anton Forsberg *		4	178	1		3	0	0	9	97	88	3.03				
TOTALS		90	4,932	34		40	8	1	230	2,532	2,302	2.80	.909	'		

⁺Traded Player

2015-16 SEASON NOTES

- Completed their 15th season in the National Hockey League with a 34-40-8 record (76 pts.), finishing eighth in the Metropolitan Division, 15th in the Eastern Conference, 27th in the NHL.
- The Jackets posted a 18-17-6 record (42 pts.) at Nationwide Arena, scoring 115 goals (2.80 per game) and allowing 126 (3.07 per game) in 41 games.
- The Blue Jackets posted a 16-23-2 record (34 pts.) on the road, scoring 98 goals (2.39 per game) and allowing 122 (2.97 per game) in 41 contests.
- Columbus scored 213 goals in 82 games to average 2.60 goals per game this season (18th-T in NHL) and allowed 248 goals in 82 games to average 3.02 goals-against per game (29th in NHL).
- The team converted 43-of-248 power play opportunities (17.3 percent), which ranked 21st in the NHL. The Blue Jackets successfully killed off 226-of-279 opponent power plays (81.0 percent), which ranked 19th in the league.
- Columbus posted 2,145 hits (26.2 per game) and 1,260 blocked shots (15.4 per game), which were the eighth-highest in the league in each category.
- John Tortorella was named head coach after Todd Richards was relieved of his duties on Oct. 21 and led the club to an 34-33-8 record. He became the 26th coach in league history to reach 1,000 games as a head coach in a 6-3 win over New Jersey on Mar. 19.
- Left wing Brandon Saad led the Blue Jackets in goals, game-winners and points (tied) after recording 31-22-53 and seven game-winners in 78 outings in his first season with the club and made his NHL All-Star Game debut at Bridgestone Arena in Nashville.
- Left wing/center Boone Jenner joined Saad as the first teammates in CBJ history to notch 30 goals in the same campaign after tallying career highs with 30-19-49 in 82 contests.
- Right wing Cam Atkinson netted 20 goals for the third-straight season and tied for the team lead in scoring, finishing with 27-26-53 in 81 games.
- Defenseman Seth Jones was acquired in a trade from Nashville on Jan. 6 and registered 2-18-20 in 41 games with Columbus.
- Rookie goaltender Joonas Korpisalo led the club in wins, goals-against average (2.60) and save percentage (.920) with a 16-11-4 record in 31 games and finished third among NHL rookie netminders in wins and save percentage (tied) and fourth in games played, shots-against and saves.

^{*} Rookie

GM	DATE	OPPONENT	RESULT	RECORD	SCORE	CBJ GOAL SCORERS	GWG	PP	PK	SF-SA	W/L GOALIE	ATTN
1	10/9	NYR	L	00-01-00	2-4	13,20p	Hayes	1-5	2-2	33-25	Lundqvist/Bobrovsky	19,027+
2	10/10	at NYR	Ē	00-02-00	2-5	19,38p	Moore	1-5	1-2	39-29	Lundqvist/Bobrovsky	18,006
3	10/12	at BUF	Ĺ	00-03-00	2-4	20p,43p	Eichel	2-3	4-7	24-33	Johnson/Bobrovsky	18,075
4	10/14	OTT	L	00-04-00	3-7	20p,38,17	Zibanejad	1-4	2-3	41-27	Anderson/Bobrovsky	13,803
5	10/16	TOR	L	00-05-00	3-6	38,71,43p	Lupul	1-4	1-1	27-34	Reimer/Bobrovsky	13,885
6	10/17	at CHI	L	00-06-00	1-4	7	Teravainen	0-2	3-5	23-30	Crawford/McElhinney	21,563
7	10/20	NYI	L	00-07-00	0-4		Kulemin	0-6	1-1	37-29	Halak/McElhinney	14,295
8	10/22	at MIN	L	00-08-00	2-3	41,17p	Vanek	1-2	1-2	29-23	Dubnyk/Bobrovsky	18,650
9	10/24	at COL	W	01-08-00	4-3	38,38p,27,17	Dubinsky	1-5	5-6	36-34	Bobrovsky/Varlamov	18,007
10	10/27	at NJD	W	02-08-00	3-1	38,13,43	Atkinson	0-3	3-4	14-24	Bobrovsky/Schneider	12,847
11	10/30	at WSH	L	02-09-00	1-2	11	Oshie	0-3	2-2	30-28	Holtby/Bobrovsky	18,506
12	10/31	WPG	L	02-10-00	2-3	20,43	Wheeler	0-5	2-3	21-27	Pavelec/Bobrovsky	12,860
13	11/3	at SJS	W	03-10-00	5-2	20p,43,38,27,11	Jenner	1-2	4-4	24-43	Bobrovsky/Jones	15,491
14	11/5	at LAK	W	04-10-00	3-2	13p,17,9	Campbell	1-4	3-4	25-33	Bobrovsky/Quick	18,230
15	11/6	at ANA	L	04-11-00	2-4	43,43	Manson	0-2	2-3	36-34	Andersen/McElhinney	
16	11/10	VAN	L	04-12-00	3-5	38p,7p,13s	Sutter	2-3	3-3	45-30	Markstrom/Bobrovsky	
17	11/13	at PIT	W	05-12-00	2-1	43,20p	Saad	1-4	6-6	28-29	Bobrovsky/Fleury	18,610
18	11/14	ARI	W	06-12-00	5-2	25,19p,38p,25,20	Jenner	2-4	5-5	21-29	Bobrovsky/Smith	13,702
19	11/17	STL	w	07-12-00	3-1	29,20,20	Saad	0-4	2-2	38-20	Bobrovsky/Elliott	12,161
20	11/19	at OTT	L	07-13-00	0-3	0.10.20.72	Karlsson	0-3	4-5	25-29	Anderson/McElhinney	
21	11/20	NSH	W	08-13-00	4-0	9,19,38,43	Campbell	0-1	3-3	18-39	Bobrovsky/Rinne	13,584
22	11/22	SJS at NJD	L W	08-14-00 09-14-00	3-5 2-1	19,38,13	Dillon	0-3 0-2	4-5 5-5	31-29 25-28	Stalock/Bobrovsky	13,397
23 24	11/25 11/27	PIT	OTW	10-14-00	2-1 2-1	25,11 19,13	Calvert Atkinson	0-2	3-5 3-4	25-28 43-25	Bobrovsky/Schneider Bobrovsky/Fleury	13,567 18,205+
25	11/27	at STL	L	10-14-00	1-3	19		0-4	2-3	24-32	Allen/Bobrovsky	19,203+
26	12/1	at MTL	L	10-15-00	1-3	71	Upshall Pacioretty	0-1	2-3 3-4	23-26	Condon/Bobrovsky	21,288
27	12/4	FLA	SOL	10-16-01	1-2	39	Barkov	0-4	2-2	23-20	Montoya/Bobrovsky	14,062
28	12/5	at PHI	W	11-16-01	4-1	71,7,71,43p	Johnson	1-3	2-2	34-28	Bobrovsky/Mason	18,202
29	12/8	LAK	0TL	11-16-01	2-3	43p,11	Martinez	1-2	3-3	23-41	Quick/McElhinney	15,633
30	12/10	at WPG	L	11-17-02	4-6	38,43p,13,13	Perreault	1-4	2-3	29-35	Hellebuyck/McElhinney	
31	12/12	NYI	OTL	11-17-03	2-3	20,13	Okposo	0-0	2-3	30-19	Halak/McElhinney	12,342
32	12/14	TBL	L	11-18-03	1-2	17	Boyle	0-2	2-2	26-29	Bishop/Korpisalo	12,494
33	12/15	at DAL	Ē	11-19-03	1-5	43p	Goligoski	1-2	3-3	35-34	Lehtonen/Korpisalo	18,232
34	12/17	at ARI	w	12-19-03	7-5	20,11,41,13,71,23,17	Clarkson	0-1	2-3	21-32	McElhinney/Dominique	
35	12/19	PHI	SOW	13-19-03	3-2	20,27p	Dubinsky	1-6	2-2	37-32	Korpisalo/Mason	14,030
36	12/21	at PIT	L	13-20-03	2-5	41,38	Kessel	0-3	2-4	24-35	Murray/Korpisalo	18,602
37	12/26	at TBL	L	13-21-03	2-5	18,43	Stamkos	0-3	5-8	32-25	Bishop/Korpisalo	19,092
38	12/27	at FLA	L	13-22-03	2-3	20,13p	Barkov	1-4	6-6	17-32	Luongo/McElhinney	16,902
39	12/29	DAL	W	14-22-03	6-3	38,4,11,20,43,18	Saad	0-2	3-3	33-43	McElhinney/Niemi	15,836
40	1/2	WSH	SOW	15-22-03	5-4	7p,20,7p,20	Johansen	2-3	4-6	29-33	Forsberg/Holtby	17,170
41	1/5	MIN	L	15-23-03	2-4	13,71	Parise	0-1	2-2	31-33	Dubnyk/Forsberg	12,411
42	1/8	at CAR	L	15-24-03	1-4	17p	Lindholm	1-5	3-4	36-29	Ward/Forsberg	14,241
43	1/9	CAR	0TL	15-24-04	3-4	13s,41,34	J. Staal	0-2	3-4	24-30	Ward/Korpisalo	16,532
44	1/12	at NYI	L	15-25-04	2-5	25,58	Nelson	0-6	7-8	20-33	Greiss/Forsberg	13,115
45	1/13	at TOR	W	16-25-04	3-1	38,41,17p	Wennberg	1-2	3-3	22-42	Korpisalo/Reimer	18,903
46	1/16	COL	w	17-25-04	2-1	17,7	Johnson	0-3	3-3	21-30	Korpisalo/Pickard	17,776
47	1/19	WSH	Ŀ	17-26-04	3-6	21,38p,27	Backstrom	1-3	0-2	35-28	Holtby/Bobrovsky	12,291
48	1/21	CGY	L	17-27-04	2-4	43,17	Gaudreau	0-1	0-0	29-27	Ramo/Korpisalo	12,492
49	1/23	at BOS	SOL W	17-27-05	2-3	47,21	Spooner	0-4	5-5 2-3	33-34	Gustavsson/Korpisalo	
50 51	1/25 1/26	MTL	W	18-27-05	5-2 5-2	13,13,20,20,13	Saad	0-2 2-3	2-3 5-6	25-34	Korpisalo/Condon	11,927
52	2/2	at MTL at EDM	L VV	19-27-05 19-28-05	1-5	38p,43p,17,13,20 11	Dubinsky McDavid	2-3 0-5	1-3	26-30 37-35	Korpisalo/Scrivens Talbot/Korpisalo	21,288 16,839
53	2/4	at VAN	SOW	20-28-05	2-1	43p	Wennberg	1-3	2-3	28-38	Korpisalo/Miller	18,199
54	2/5	at CGY	W	21-28-05	2-1	25,25	Karlsson	0-0	1-1	18-31	Korpisalo/Ramo	19,289
55	2/9	NYI	SOL	21-28-06	2-3	13,17	Clutterbuck	0-0	1-2	31-46	Halak/Korpisalo	14,303
56	2/11	ANA	SOW	22-28-06	4-3	25,20,17p	Atkinson	1-4	2-2	34-27	Korpisalo/Andersen	12,117
57	2/13	OTT	W	23-28-06	4-2	38,13,20,38	Saad	0-2	2-3	40-35	Korpisalo/Anderson	16,164
58	2/16	BOS	OTL	23-28-07	1-2	41	Eriksson	0-3	4-4	29-30	Rask/Korpisalo	13,140
59	2/19	BUF	L	23-29-07	0-4		McGinn	0-6	4-5	38-35	Lehner/Korpisalo	14,923
60	2/22	at BOS	W	24-29-07	6-4	38p,38,25,43p,20,47	Saad	2-3	2-2	35-30	Korpisalo/Gustavsson	
61	2/23	at DET	SOL	24-29-08	1-2	38	Sheahan	0-3	1-1	29-28	Mrazek/McElhinney	20,027
62	2/25	NJD	W	25-29-08	6-1	71,71,20,71,17p,18	Foligno	1-2	4-4	24-26	Korpisalo/Schneider	12,590
63	2/27	FLA	SOW	26-29-08	4-3	43,3p,20	Dubinsky	1-4	5-6	25-31	Korpisalo/Luongo	15,400
64	2/29	at NYR	L	26-30-08	1-2	13	Stepan	0-1	1-1	27-23	Raanta/Korpisalo	18,006
65	3/4	EDM	W	27-30-08	6-3	13,58,51,38p,43,58	Jenner	1-3	2-3	27-36	Korpisalo/Brossoit	15,010
66	3/5	at PHI	L	27-31-08	0-6		Raffl	0-2	4-4	19-36	Mason/McElhinney	19,645
67	3/8	DET	W	28-31-08	5-3	58p,23,38,13p,13	Atkinson	2-5	4-5	32-35	Korpisalo/Howard	14,426
68	3/11	PIT	L	28-32-08	2-3	9,13	Hagelin	0-2	2-3	27-31	Fleury/Bobrovsky	18,205+
69	3/13	TBL	L	28-33-08	0-4		Stamkos	0-5	3-3	37-37	Bishop/Bobrovsky	14,701
70	3/17	DET	L	28-34-08	1-3	41p	Zetterberg	1-3	3-3	28-22	Howard/Bobrovsky	14,415
71	3/19	NJD	W	29-34-08	6-3	13p,3,38,28,25,28	Bjorkstrand	1-4	2-4	34-30	Bobrovsky/Danis	14,447
72	3/20	at NJD	L	29-35-08	1-2	40	Smith-Pelly	0-3	3-3	28-22	Wedgewood/Korpisalo	
73	3/22	PHI	sow	30-35-08	3-2	38s,13	Jenner	0-4	4-5	53-33	Bobrovsky/Mason	16,230
74	3/24	CAR	Ļ	30-36-08	2-3	11,38	Lindholm	0-3	1-1	44-24	Lack/Bobrovsky	16,031
75	3/26	at NSH	L	30-37-08	1-5	38	Ekholm	0-1	2-3	19-48	Rinne/Korpisalo	17,113
76	3/28	at WSH	L	30-38-08	1-4	13	Wilson	0-3	4-5	22-40	Holtby/Bobrovsky	18,506
77 70	3/31	at NYI	L	30-39-08	3-4	17,20p,38,27	Lee	1-3	1-2	24-27	Greiss/Bobrovsky	13,857
78 70	4/2	at CAR	W	31-39-08	5-1	20,20,20,38p,28	Saad	1-4	2-2	27-27	Korpisalo/Lack	11,542
79 80	4/4 4/6	NYR at TOR	L W	31-40-08 32-40-08	2-4 5-1	71,71 20,17,28,11,17	Zuccarello Dubinsky	0-4 0-2	1-1 2-2	29-30 32-27	Lundqvist/Korpisalo	15,951
81	4/8 4/8	at BUF	W	32-40-08	5-1 4-1	20,17,28,11,17 11p,71,47,20	Foligno	1-2	2-2 3-4	30-35	Bobrovsky/Sparks Korpisalo/Kasdorf	18,837 19,070
82	4/8 4/9	CHI	OTW	34-40-08	5-4	43,11,20,41,43p	Hartnell	1-2	3-4 4-5	25-26	Bobrovsky/Crawford	19,177+
J.L	¬, ,	0/11	O : **	J U-UU	J -	-0,11,20,-1,40p	man mett	1.2	4.0	20-20	2001 043 Ky/ Cl awiol u	.7,177

⁺ Home Sellout

2014-15 FINAL STATISTICS

PLAYER	POS		GP	TOI	G	A		PTS	+/-		PIM	PP	SH	G		ОТ	S	S %
Nick Foligno	LW		79	18:49	31	42		73	16		50	11	0	3		1	182	17.0
Ryan Johansen	C		82	19:30	26	45		71	-6		40	7	2	(0	202	12.9
Scott Hartnell	LW		77	17:17	28	32		60	1		00	8	0	2		0	204	13.7
Cam Atkinson	RW		78	16:59	22	18		40	-2		22	7	1			0	212	10.4
Jack Johnson	D		79	24:09	8	32		40	-13		44	3	0			1	141	5.7
Brandon Dubinsky David Savard	C D		47 82	18:03	13	23		36 36	11 0		43 71	0 3	1 0	Ž		0 0	100	13.0
	D		56	22:56 21:24	11 8	25 21		36 29	-10		71 34	3 7	0			0	112 127	9.8 6.3
*James Wisniewski	С		56 52	16:22	7	20		27 27			34 8	0	0	2		1	88	8.0
Artem Anisimov Matt Calvert	LW		52 56	15:59	, 13	10		23	-6 1		8 28	0	0			0	93	6.U 14.0
Marko Dano	C		35	13:15	8	13		23 21	12		26 14	0	0	;		0	93 84	9.5
Kevin Connauton	D	DAL	8	12:05	0	2		2	4		6	0	0	(0	10	0.0
Reviii Collilautoli	В	CBJ	54	16:49	9	10		19	1		29	0	0	2		1	86	10.5
		TOT	62	16:12	9	12		21	5		35	0	0	-		1	96	9.4
Alexander Wennberg	рС	101	68	15:37	4	16		20	-19		22	1	0	- (Ö	85	4.7
Boone Jenner	Č		31	18:16	9	8		17	-5		12	2	0	2		Ö	83	10.8
Fedor Tyutin	Ď		67	19:55	3	12		15	8		40	0	Ö			Ö	56	5.4
David Clarkson	RW	TOR	58	13:52	10	5		15	-11		92	1	Ō	,		Ō	93	10.8
		CBJ	3	12:18	0	Ō		0	-1		14	0	Ō	(Ō	2	0.0
		TOT	61	13:47	10	5		15	-12		06	1	Ö	,		Ö	95	10.5
Rene Bourque	RW	MTL	13	12:20	0	2		2	-9		6	0	0	()	0	18	0.0
•		ANA	30	12:07	2	6		8	-4		12	1	0	()	0	44	4.5
		CBJ	8	14:59	4	0		4	-2		4	1	0	•		1	23	17.4
		TOT	51	12:38	6	8		14	-15		22	2	0	•		1	85	7.1
Mark Letestu	С		54	13:20	7	6		13	-9		0	0	1	•		0	63	11.1
Cody Goloubef	D		36	15:33	0	9		9	12		19	0	0	()	0	23	0.0
Jack Skille	RW		45	12:31	6	2		8	-18		16	0	0	()	0	95	6.3
Corey Tropp	RW		61	8:45	1	7		8	-14		76	0	0	()	0	22	4.5
Dalton Prout	D		63	18:24	0	8		8	-14		85	0	0	(0	64	0.0
Jeremy Morin	LW	CHI	15	7:44	0	0		0	0		15	0	0	(0	28	0.0
		CBJ	28	11:31	2	4		6	1		13	0	0	(0	45	4.4
	_	TOT	43	10:11	2	4		6	1		28	0	0	(0	73	2.7
*Tim Erixon	D		19	16:57	1	5		6	-3		4	1	0	(0	20	5.0
Jared Boll	RW		72	7:16	1	4		5	-13		09	0	0	(0	28	3.6
Michael Chaput	С		33	10:11	1	4		5	-8		21	0	0	(0	23	4.3
Brian Gibbons	C	4 5 1 4	25	13:49	0	5		5	2		8	0	0	(0	21	0.0
William Karlsson	С	ANA CBJ	18 3	12:08	2	1 1		3 2	1 2		2	0 0	0	(0	24 5	8.3 20.0
		TOT	ა 21	12:46 12:13	1 3	2		5	3		2	0	0	,		0	29	10.3
*Jordan Leopold	D	STL	7	13:04	0	0		0	0		2	0	0	(0	1	0.0
Joi dan Leopotd	Ь	CBJ	, 18	17:14	1	2		3	-7		9	1	0	(0	21	4.8
		TOT	25	16:04	1	2		3	-7		, 11	1	0	(0	22	4.5
Ryan Murray	D	101	12	18:54	i	2		3	1		8	1	0	ì		0	8	12.5
Kerby Rychel	LW		5	10:41	Ö	3		3	3		2	Ö	Ö	ì		Ö	4	0.0
Justin Falk	D	MIN	13	10:41	0	0		0	-6		7	0	0	()	0	10	0.0
		CBJ	5	15:13	1	1		2	-3		7	0	0	()	0	8	12.5
		TOT	18	10:49	1	1		2	-9		14	0	0	()	0	18	5.6
Sean Collins	С		8	10:20	0	2		2	0		2	0	0	()	0	4	0.0
*Adam Cracknell	RW		17	9:56	0	1		1	-8		2	0	0	()	0	17	0.0
Josh Anderson	RW		6	13:27	0	1		1	-1		2	0	0	()	0	10	0.0
Frédéric St-Denis	D		4	13:17	0	1		1	-1		0	0	0	(•	0	2	0.0
Dana Tyrell	С		3	6:56	0	0		0	-1		0	0	0	(0	1	0.0
Luke Adam	С		3	6:26	0	0		0	0		4	0	0	(0	0	0.0
Ryan Craig	С		2	7:16	0	0		0	0		0	0	0	(0	2	0.0
TOTALS			82		227	395		522	-93	9	62	53	5	3	3	5	2,366	9.6
GOALTENDERS		GP	MIN	W		L	ОТ	SC	1	GA	SA	SV		GAA	SV%			
Sergei Bobrovsky		51	2,994	30		17	3	2		134	1,632		ł	2.69	.918			
Curtis McElhinney		32	1,710	12		14	2	0		82	949	867		2.88	.914			
Anton Forsberg		5	256	0		4	0	0		20	149	129		4.69	.866			
TOTALS		88	4,960	42		35	5	2		236	2,730			2.85	.914			
*Traded Player			4,700	72			ŭ	-		_00	2,700	-,-/-						

2014-15 SEASON NOTES

- Completed their 14th season in the National Hockey League with a 42-35-5 record (93 pts.), finishing fifth in the Metropolitan Division, 11th in the Eastern Conference, 23rd in the NHL.
- The Blue Jackets posted a 19-20-2 record (40 pts.) at Nationwide Arena, scoring 112 goals (2.73 per game) and allowing 132 (3.22 per game) in 41 games.
 The Blue Jackets posted a 23-15-3 record (49 pts.) on the road, scoring 115 goals (2.80 per game) and allowing 116 (2.83 per game) in 41 games and setting a
- club record for road wins and points in a season for the second consecutive campaign (21-17-3, 43 pts. in 2013-14).
- The Blue Jackets scored 227 goals in 82 games to average 2.77 goals per game this season (12th-T in NHL) and setting a franchise record (226 in 2013-14) for the second consecutive season.
- Columbus converted 53-of-244 power play opportunities (21.7 percent), which ranked fifth in the NHL and was the best percentage in club history.
 The club led the NHL with a franchise-record 508 man-games lost due to injury.
- The Jackets went 15-1-1 in the final 17 games and set club records with a nine-game win streak from Mar. 18-Apr. 4 and a 13-game regulation unbeaten streak (12-0-1) from Mar. 18 through the end of the campaign.
- The Blue Jackets and the city of Columbus hosted the 2015 NHL All-Star Weekend from Jan. 22-25.
- Left wing Nick Foligno became the fourth player in Blue Jackets history to reach the 30-goal plateau and was one of four players to hit the 70-point mark after posting career-high 31-42-73, 50 penalty minutes and a +16 plus/minus rating in 79 games.
- Center Ryan Johansen joined Foligno as the first teammates in CBJ history to post 70 points in the same season as he collected 26-45-71 in 82 games.

GM	DATE	OPPONENT	RESULT	RECORD	SCORE	CBJ GOAL SCORERS	GWG	PP	PK	SF-SA	W/L GOALIE	ATTN
1	10/9	at BUF	W	01-00-00	3-1	10,13p,42	Atkinson	1-4	1-1	40-22	Bobrovsky/Enroth	18,215
2	10/11	NYR	W	02-00-00	5-2	42,71,13,56,13	Atkinson	0-4	3-3	24-26	Bobrovsky/Talbot	18,922+
3	10/14	DAL	L	02-01-00	2-4	19,19p	Seguin	1-4	1-1	35-35	Lehtonen/Bobrovsky	15,995
4	10/17	CGY	W	03-01-00	3-2	10,19p,11	Calvert	1-5	4-4	26-31	Bobrovsky/Ramo	15,987
5	10/18	at OTT	L	03-02-00	2-3	71,58	Hoffman	0-3	2-2	40-35	Lehner/Bobrovsky	18,994
6	10/23	at SJS	W	04-02-00	5-4	19,55s,19,71p,55	Letestu	1-5	4-5	28-37	Bobrovsky/Niemi	17,562
7	10/24	at ANA	L	04-03-00	1-4	43p	Vatanen	1-4	2-4	17-34	Gibson/Bobrovsky	15,778
8	10/26	at LAK	L	04-04-00	2-5	20p,55	King	1-3	3-4	24-27	Quick/Bobrovsky	18,230
9	10/28	OTT	L	04-05-00	2-5	58p,13	Karlsson	1-6	2-4	38-34	Lehner/McElhinney	14,749
10	10/31	TOR	L	04-06-00	1-4	13p	Clarkson	1-4	1-2	29-27	Bernier/McElhinney	14,479
11	11/1	at NJD	L	04-07-00	2-3	10,71p	Larsson	1-4	4-6	34-29	Schneider/Forsberg	13,542
12	11/4	CAR	L	04-08-00	2-4	71p,71	Faulk	1-3	6-6	19-37	Ward/McElhinney	15,638
13	11/7	at CAR	OTL	04-08-01	2-3	43,43	Lindholm	0-4	6-7	31-35	Ward/McElhinney	11,540
14	11/8	TBL	L	04-09-01	4-7	43p,43p,19,71p	Callahan	3-5	1-3	32-38	Nabokov/McElhinney	14,892
15	11/11	at WSH	L	04-10-01	2-4	13,58	Ovechkin	0-4	4-5	26-32	Holtby/McElhinney	18,506
16	11/14	at PHI	W	05-10-01	4-3	21p,71p,71,21p	Wisniewski	3-4	1-3	38-27	McElhinney/Mason	19,789
17	11/15	SJS	W	06-10-01	2-1	58,13p	Atkinson	1-3	3-3	28-37	Bobrovsky/Niemi	15,950
18	11/18	DET	L	06-11-01	0-5	-	Tatar	0-3	3-5	28-40	Howard/Bobrovsky	15,438
19	11/21	BOS	SOL	06-11-02	3-4	19,71,7	Khoklachev	0-2	1-1	28-41	Svedberg/Bobrovsky	15,030
20	11/22	at PHI	Ļ	06-12-02	2-4	38p,11	Simmonds	1-3	3-4	22-37	Mason/Bobrovsky	19,846
21	11/25	WPG	L	06-13-02	2-4	3p,19	Ladd	1-5	2-4	34-32	Hutchinson/Bobrovsky	
22	11/28	VAN	L	06-14-02	0-5	20	Higgins	0-3	2-2	31-30	Miller/Bobrovsky	14,121
23	11/29	at NSH	L	06-15-02	1-2	19p	Wilson	1-4	4-4	22-42	Rinne/McElhinney	16,548
24	12/1	FLA	W	07-15-02	2-1	11,38	Jenner	0-2	2-3	23-25	Bobrovsky/Montoya	12,309
25	12/4	at FLA	SOW	08-15-02	4-3	71,13,38	Johansen	0-1	4-5	20-55	Bobrovsky/Luongo	7,788
26	12/6	at TBL	W	09-15-02	3-1	38,58p,10	Savard	1-4	2-2	20-34	Bobrovsky/Bishop	17,467
27	12/9	PHI	OTW	10-15-02	3-2	38p,43p,4	Connauton	2-4	3-4	24-21	Bobrovsky/Mason	14,196
28	12/11	at WSH	OTW	11-15-02	3-2	71,4,71p	Foligno	1-3	5-6	23-41	Bobrovsky/Holtby	18,506
29	12/13	PIT	SOW	12-15-02	4-3	71p,38,7	Johansen	1-5	4-4	27-36	Bobrovsky/Greiss	18,663+
30	12/16	at DET	SOW	13-15-02	1-0	<u>-</u>	Jenner	0-3	1-1	29-30	Bobrovsky/Howard	20,027
31	12/18	WSH	OTL	13-15-03	4-5	7p,71p,71,39	Fehr	2-4	3-3	26-36	Holtby/Bobrovsky	13,722
32	12/20	CHI	SOW	14-15-03	3-2	10,4	Johnson	0-2	4-4	19-41	Bobrovsky/Crawford	18,164+
33	12/22	NSH	L	14-16-03	1-5	41p	Smith	1-2	4-4	31-35	Rinne/Bobrovsky	14,573
34	12/27	BOS	W	15-16-03	6-2	43,43,4,71p,11,9	Connauton	1-2	3-3	30-28	McElhinney/Svedberg	16,795
35	12/31	MIN	W	16-16-03	3-1	4,58p,19	Savard	1-2	3-4	26-29	Bobrovsky/Kuemper	18,040
36	1/3	at ARI	L	16-17-03	3-6	51,21p,19	Hanzal	1-3	1-4	26-34	Smith/Bobrovsky	13,159
37	1/4	at COL	W	17-17-03	4-3	17,17,19,58	Savard	0-3	4-4	27-29		
38	1/6	at DAL	W	18-17-03	4-2	21,19p,4,55	Connauton	1-5	5-5	20-26	Bobrovsky/Lindback	17,123
39	1/9	at TOR	L	18-18-03	2-5	19,19p	Kessel	1-2	2-4	20-32	Bernier/Bobrovsky	18,965
40	1/10	NYI	L	18-19-03	2-5	7p,71	Lee	1-3	6-6	18-40	Johnson/Bobrovsky	16,589
41	1/14	MTL	L	18-20-03	2-3	4,19p	Pacioretty	1-1	4-7	16-31	Price/Bobrovsky	14,964
42	1/16	NYR	L	18-21-03	1-2	43	Kreider	0-3	1-1	36-26	Lundqvist/Bobrovsky	16,104
43	1/17	at BOS	W	19-21-03	3-1	19p,11,11	Calvert	1-3	2-2	31-35	McElhinney/Rask	17,565
44	1/19	at MIN	W	20-21-03	3-1 0-4	17,21p,43	Wisniewski	1-2 0-4	3-4 3-3	23-26	Bobrovsky/Dubnyk	19,064
45	1/21	at WPG	L	20-22-03		-	Wheeler			29-29	Hutchinson/Bobrovsky	
46 47	1/27 1/29	WSH at FLA	W L	21-22-03 21-23-03	4-3 2-3	55,19,51,13 7,71	Atkinson	0-5 0-2	3-3 3-3	30-28 33-31	McElhinney/Holtby	16,514 7,917
47	1/27	at TBL	L	21-23-03	2-3 1-3	7,41 19	Bergenheim Paquette	0-2	3-3 4-4	35-34	Luongo/McElhinney Bishop/McElhinney	18,477
46 49	2/3	ARI	Ĺ	21-24-03	1-3	21p	Ekman-Larsson		1-3	31-29	Smith/Forsberg	14,108
50	2/6	STL	W	22-25-03	7-1	71,13,19s,26,71,11,43	Atkinson	0-0	3-4	33-33	McElhinney/Elliott	16,321
51	2/7	at OTT	W	23-25-03	4-1	13,71,43,55	Foligno	0-0	3-4	33-35	McElhinney/Lehner	16,891
52	2/9	LAK	Ľ	23-26-03	3-4	10,43,58	Brown	0-1	1-1	26-44	Quick/McElhinney	14,703
53	2/13	PHI	oTw	24-26-03	4-3	17,40,13,42	Anisimov	0-1	2-3	33-25	McElhinney/Emery	16,403
54	2/14	at NYI	1	24-27-03	3-6	17,13,71	Nielsen	0-4	4-4	37-46	Halak/Forsberg	15,678
55	2/17	at PHI	w	25-27-03	5-2	21p,19,11,17,11	Calvert	1-1	2-2	25-44	McElhinney/Emery	19,082
56	2/19	at PIT	W	26-27-03	2-1	43,17s	Dubinsky	0-4	2-2	30-30	McElhinney/Fleury	18,597
57	2/21	at MTL	Ë	26-28-03	1-3	71	Pacioretty	0-4	2-3	32-24	Price/McElhinney	21,286
58	2/22	at NYR	SOL	26-28-04	3-4	56,42,58	Nash	0-3	4-4	30-37	Talbot/McElhinney	18,006
59	2/24	BUF	L	26-29-04	2-4	11,4	Pysyk	0-4	2-3	47-31	Neuvirth/Forsberg	13,671
60	2/26	MTL	Ĺ	26-30-04	2-5	17,56	Pacioretty	0-2	2-2	27-27	Price/McElhinney	12,357
61	2/28	NJD	L	26-31-04	0-2	-	Greene	0-3	4-4	33-19	Schneider/McElhinney	17.814
62	3/1	at PIT	L	26-32-04	3-5	21p,19s,71	Pouliot	1-3	3-6	25-41	Fleury/McElhinney	18,581
63	3/3	WSH	L	26-33-04	3-5	58,43,43p	Ovechkin	1-2	1-2	30-33	Holtby/Bobrovsky	12,915
64	3/6	at NJD	W	27-33-04	3-2	44,17,56	Dano	0-2	4-5	24-23	Bobrovsky/Schneider	
65	3/7	COL	L	27-34-04	0-4	- ' '	Iginla	0-2	4-6	44-33	Varlamov/McElhinney	
66	3/10	at CAR	SOW	28-34-04	4-3	32p,43p,43p,19	Johansen	3-5	2-4	32-32	Bobrovsky/Ward	10,418
67	3/12	at DET	W	29-34-04	3-1	51,43,13p	Hartnell	1-3	5-6	26-42	Bobrovsky/Howard	20,027
68	3/13	EDM	SOW	30-34-04	5-4	56,13p,42,43	Wennberg	1-4	2-5	31-35	Bobrovsky/Scrivens	14,317
69	3/15	CAR	L	30-35-04	2-3	71p,43	Malone	1-4	5-6	24-27	Khudobin/Bobrovsky	15,258
70	3/18	at EDM	SOW	31-35-04	4-3	58, 19, 55	Wennberg	0-1	5-6	20-47	McElhinney/Scrivens	16,839
71	3/19	at VAN	W	32-35-04	6-2	32,56,13p,56,43,41	Atkinson	1-1	2-2	33-40	Bobrovsky/Lack	18,668
72	3/21	at CGY	OTW	33-35-04	3-2	32,42,32	Bourque	0-0	4-5	26-40	Bobrovsky/Ramo	19,289
73	3/24	ANA	W	34-35-04	5-3	43p,19,43,71,43	Foligno	1-3	4-5	27-40	Bobrovsky/Gibson	14,044
74	3/27	at CHI	W	35-35-04	5-2	19,13,4,13s,13	Connauton	0-1	5-5	27-33	Bobrovsky/Crawford	22,187
75	3/28	at STL	W	36-35-04	4-2	20,7p,38,13	Jenner	1-2	5-6	17-31	Bobrovsky/Elliott	19,431
76	3/31	NJD	OTW	37-35-04	3-2	71p,17,7	Johnson	1-4	1-2	31-26	Bobrovsky/Schneider	
77	4/2	NYI	SOW	38-35-04	4-3	17,7,19	Letestu	0-2	2-2	39-28	Bobrovsky/Halak	15,361
78	4/4	PIT	W	39-35-04	5-3	71,11,71,43,71	Hartnell	0-3	3-3	35-36	Bobrovsky/Fleury	18,513+
79	4/6	at NYR	OTL	39-35-05	3-4	11,56,17	Stepan	0-3	3-3	32-42		
80	4/8	TOR	W	40-35-05	5-0	42,38,43,27p,9	Anisimov	1-2	4-4	33-35	Bobrovsky/Reimer	15,631
81	4/10	BUF	W	41-35-05	4-2	71,11,13,38	Atkinson	0-1	2-3	40-25	Bobrovsky/Lindback	17,855
82	4/11	at NYI	SOW	42-35-05	5-4	13p,17,41,43	Atkinson	1-3	3-3	37-52	McElhinney/Halak	16,170

⁺ Home Sellout

2013-14 FINAL STATISTICS

PLAYER	POS		GP	TOI	G	Α		PTS		+/-	PI	М	PP	SH		GW		ОТ	S	S %
Ryan Johansen	С		82	17:38	33	30		63		3	4	3	7	0		5		2	237	13.9
James Wisniewski	D		75	22:37	7	44		51		0	6	1	3	0		1		0	166	4.2
Brandon Dubinsky	С		76	18:46	16	34		50		5	9	8	4	2		2		0	189	8.5
Cam Atkinson	R		79	15:47	21	19		40		-4	1	8	4	1		5		0	216	9.7
Artem Anisimov	С		81	16:35	22	17		39		-2	2	0	3	2		5		0	162	13.6
Nick Foligno	L		70	16:03	18	21		39		5	9	6	3	0		5		0	111	16.2
R.J. Umberger	L		74	16:10	18	16		34		-3	2	6	8	1		3		0	136	13.2
Mark Letestu	С		82	14:41	12	22		34		1	2	0	5	1		1		0	122	9.8
Jack Johnson	D		82	24:40	5	28		33		-7	4	8	4	0		0		0	147	3.4
Boone Jenner	С		72	14:04	16	13		29		6	4	5	4	0		5		0	127	12.6
Fedor Tyutin	D		69	21:24	4	22		26		6	4	4	1	0		0		0	87	4.6
Matt Calvert	L		56	16:06	9	15		24		-1	5	3	2	0		1		0	90	10.0
Ryan Murray	D		66	19:52	4	17		21		4	1	0	3	0		0		0	62	6.5
Nathan Horton	R		36	15:27	5	14		19		-3	2	4	2	0		2		0	48	10.4
Derek MacKenzie	С		71	11:15	9	9		18		0	4	7	0	2		0		0	70	12.9
Blake Comeau	L		61	12:03	5	11		16		-2	3	6	0	0		0		0	107	4.7
David Savard	D		70	17:49	5	10		15		2	2	8	1	0		1		0	63	7.9
Nikita Nikitin	D		66	17:06	2	13		15		9	2	0	0	0		1		1	95	2.1
*Marian Gaborik	R		22	16:24	6	8		14		0	6	5	0	0		0		0	47	12.8
Corey Tropp	R	BUF	9	10:29	0	1		1		-8	()	0	0		0		0	7	0.0
		CBJ	44	8:37	2	8		10		11	3	7	0	0		0		0	28	7.1
		TOT	53	8:56	2	9		11		3	3	7	0	0		0		0	35	5.7
Dalton Prout	D		49	17:12	2	4		6		-7	3	7	0	0		0		0	56	3.6
Jack Skille	R		16	8:39	4	0		4		2	6	5	0	0		1		0	23	17.4
Jared Boll	R		28	7:37	1	1		2		-6	6	2	0	0		0		0	12	8.3
Nick Schultz	D	EDM	60	16:58	0	4		4		-11	2	4	0	0		0		0	27	0.0
		CBJ	9	11:54	0	1		1		-2	4	4	0	0		0		0	8	0.0
		TOT	69	16:19	0	5		5		-13	2	8	0	0		0		0	35	0.0
Matt Frattin	R		4	12:21	0	1		1		2	()	0	0		0		0	1	0.0
Michael Chaput	С		17	8:53	0	1		1		0	2	2	0	0		0		0	6	0.0
Sean Collins	С		6	8:10	0	1		1		1	()	0	0		0		0	6	0.0
Tim Erixon	D		2	14:20	0	0		0		2	2	2	0	0		0		0	1	0.0
Cody Goloubef	D		5	9:49	0	0		0		0	2	2	0	0		0		0	4	0.0
Ryan Craig	С		6	7:01	0	0		0		-3	()	0	0		0		0	4	0.0
Cody Bass	С		1	2:43	0	0		0		0	Ę	5	0	0		0		0	0	0.0
TOTALS			82		226	380	l	606		19	90	00	54	9		38		3	2,341	9.7
GOALTENDERS		GP	MIN	W		L	ОТ		S 0	(GA	SA		SV	GAA		SV%			
Sergei Bobrovsky		58	3,299	32		20	5		5	1	31	1,699	,	1568	2.38		.923			
Curtis McElhinney		28	1,423	10		11	1		2		64	703		639	2.70		.909			
Mike McKenna		4	219	1		1	1		0		11	114		103	3.01		.904			
TOTALS		90	4,941	43		32	7		7	2	06	2,516		2,310	2.50		.918			
*Traded Player																				

2013-14 SEASON NOTES

- Completed their 13th season in the National Hockey League with a 43-32-7 record (93 pts.), finishing fourth in the Metropolitan Division, seventh in the Eastern Conference, 14th in the NHL and qualifying for the Stanley Cup Playoffs for the second time in franchise history (2008-09).
- The Blue Jackets posted a 22-15-4 record (48 pts.) at Nationwide Arena, scoring 128 goals (3.12 per game) and allowing 103 (2.51 per game) in 41 games.
- The Blue Jackets posted a 21-17-3 record (45 pts.) on the road, scoring 98 goals (2.51 per game) and allowing 111 (2.71 per game) in 41 games and setting a club record for road wins and points in a season (17-16-8, 42 pts. in 2010-11).
- The Blue Jackets scored 226 goals in 82 games to average 2.76 goals per game this season (12th in NHL) and setting a franchise record (220 in 2008-09).
- Columbus converted 54-of-280 power play opportunities (19.3 percent), which ranked 11th in the NHL and was the best percentage in club history (56-of-308/18.2 pct. in 2009-10).
- Goaltender Sergei Bobrovsky went 32-20-5 with a 2.38 goals-against average, .923 save percentage and five shutouts in 58 games in 2013-14, setting career highs in wins and shutouts.
- Center Ryan Johansen became the third player in Blue Jackets history to reach the 30-goal plateau (Rick Nash, Geoff Sanderson) as he collected 33-30-63 with 43 PIM and a +3 plus/minus rating in 82 games this season. He led the club in goals (ranked 11th-T in the NHL and tied for the 5th-highest total in CBJ history), points, shots on goal (237), face-off wins (692), first goals (8), multi-point games (16) and game-winning goals (5, tied) and ranked second with seven power play goals.
- Defenseman James Wisniewski registered 7-44-51 with 61 PIM and an even plus/minus rating in 75 games to set a new franchise record for points and assists by a blueliner.
- Center Boone Jenner tallied 16-13-29, 45 PIM and was +5 in 72 games this season, scoring the second-most goals by a rookie in Blue Jackets history.

014	D.175	ODDONENT	DEC.U.T.	DE00DD		OD LOOM COOPERS	01110		DIC	65.64	W/I 0041 IF 4771
GM	DATE	OPPONENT	RESULT	RECORD	SCORE	CBJ GOAL SCORERS	GWG	PP	PK	SF-SA	W/L GOALIE ATTN
1	10/4	CGY	L	00-01-00	3-4	7p,10,42	Glencross	1-3	3-3	32-30	MacDonald/Bobrovsky 18,151+
2	10/5	at NYI	SOW	01-01-00	2-2	55p,71	Atkinson	1-2	1-2	29-30	Bobrovsky/Nabokov 16,170
3	10/10	at BUF	W	02-01-00	4-1	13,71,10,17	Foligno	0-4	1-1	33-27	Bobrovsky/Miller 18,210
4	10/12	BOS	L	02-02-00	1-3	7p	Eriksson	1-4	4-4	27-36	Rask/Bobrovsky 14,092
5	10/15	at DET	L	02-03-00	1-2	13p	Zetterberg	1-3	3-4	37-32	Gustavsson/Bobrovsky 20,066
6	10/17	at MTL	L	02-04-00	3-5	38p,19,38p	Plekanec	2-6	3-4	33-36	Price/Bobrovsky 21,273
7	10/19	at WSH	L	02-05-00	1-4	42	Laich	0-3	2-4	38-39	Holtby/Bobrovsky 18,506
8	10/20	VAN	W	03-05-00	3-1	10,18,19	Umberger	0-5	2-3	29-38	McElhinney/Lack 14,168
9	10/22	NJD	W	04-05-00	4-1	17p,13,21,10	Atkinson	1-3	3-4	24-25	Bobrovsky/Schneider 14,357
10	10/25	TOR	W	05-05-00	5-2	27p,10,17s,19,71	Dubinsky	1-6	3-3	36-25	Bobrovsky/Bernier 13,930
11	10/27	ANA	Ĺ	05-06-00	3-4	14,42s,42	Perry	0-1	4-5	21-32	Andersen/Bobrovsky 10,542
12	11/1	at PIT	Ĺ	05-07-00	2-4	24,19	Letang	0-4	2-4	39-27	Fleury/Bobrovsky 18,620
13	11/2	PIT	Ĺ	05-08-00	0-3		Engelland	0-2	3-3	19-27	Zatkoff/McElhinney 18,634+
14	11/5	OTT	Ĺ	05-09-00	1-4	18p	MacArthur	1-4	4-4	33-24	Lehner/McElhinney 13,122
15		NYR	Ĺ		2-4	51,27		0-2	2-3	34-34	
	11/7		W	05-10-00			Hagelin				Talbot/Bobrovsky 11,746
16	11/9	NYI		06-10-00	5-2	17p,19,18p,13,21	Umberger	2-4	1-1	29-26	Bobrovsky/Nabokov 13,949
17	11/12	at WSH	OTL	06-10-01	3-4	17s,40,13	Ovechkin	0-3	3-3	27-34	Holtby/Bobrovsky 18,506
18	11/14	at BOS	OTL	06-10-02	2-3	14,71	Lucic	0-4	1-1	34-31	Johnson/Bobrovsky 17,565
19	11/15	MTL	SOL	06-10-03	2-2	18,42	Desharnais	0-3	3-4	25-40	Budaj/McElhinney 11,562
20	11/17	at OTT	W	07-10-03	4-1	19p,18p,51p,24	Umberger	3-5	5-6	22-30	Bobrovsky/Anderson 15,535
21	11/19	at EDM	L	07-11-03	0-7	-	Eberle	0-1	1-4	14-32	Dubnyk/Bobrovsky 16,839
22	11/20	at CGY	OTW	08-11-03	2-1	71,6	Nikitin	0-3	0-0	18-2	Bobrovsky/Berra 19,289
23	11/22	at VAN	L	08-12-03	2-6	11,42	H. Sedin	0-5	4-4	16-35	Luongo/Bobrovsky 18,910
24	11/25	at TOR	W	09-12-03	6-0	13,18,5,27p,19,19p	Atkinson	2-4	1-1	22-18	Bobrovsky/Reimer 19,241
25	11/27	NSH	L	09-13-03	0-4	-	Cullen	0-2	2-3	19-29	Mazanec/Bobrovsky 11,893
26	11/29	EDM	w	10-13-03	4-2	19,42p,71p,5	Foligno	2-5	6-7	28-27	Bobrovsky/Bryzgalov 14,360
27	11/30	at BOS	Ë	10-14-03	1-3	19p	Lucic	1-2	5-6	14-36	Johnson/McElhinney 17,565
28	12/3	TBL	w	11-14-03	1-0	71	Foligno	0-1	2-2	21-26	Bobrovsky/Bishop 10,223
29	12/5	MIN	W	12-14-03	4-0	13,71p,38,18	Atkinson	1-3	4-4	41-20	McElhinney/Backstrom 11,319
30	12/9	at PIT	L	12-15-03	1-2	11	Crosby	0-1	2-2	33-30	Fleury/McElhinney 18,520
31	12/10	NJD	W	13-15-03	5-4	13,17,13,11,71	Foligno	0-1	2-2	23-34	McElhinney/Brodeur 11,905
32	12/12	at NYR	W	14-15-03	4-2	11,42,58,19	Savard	0-2	3-3	27-34	McElhinney/Lundqvist 18,006
33	12/14	STL	0TL	14-15-04	3-4	42,51,19p	Backes	1-7	2-3	33-31	Halak/McKenna 13,801
34	12/16	WPG	L	14-16-04	2-3	18,51	Kane	0-2	3-4	24-32	Montoya/McKenna 11,448
35	12/19	at PHI	L	14-17-04	4-5	13s,5,71,14	Giroux	0-2	4-4	29-39	Mason/McElhinney 19,852
36	12/21	PHI	W	15-17-04	6-3	19,18p,58,38,19,18	Jenner	1-4	5-5	29-36	McElhinney/Emery 14,090
37	12/23	at CAR	W	16-17-04	4-3	42,26,19,5	Skille	0-5	4-6	25-33	McKenna/Peters 16,601
38	12/27	at NJD	SOW	17-17-04	2-1	42	Atkinson	0-5	3-3	30-17	McElhinney/Brodeur 16,592
39	12/29	PIT	L	17-18-04	3-5	17,26,6	Kunitz	0-3	3-6	28-30	Zatkoff/McElhinney 18,871+
40	12/31	at COL	L	17-19-04	3-5	19,38,71	Landeskog	0-3	0-3	38-23	Varlamov/McElhinney 16,177
41	1/2	at PHX	W	18-19-04	2-0	8p,18p	Horton	2-4	5-5	31-34	McElhinney/Smith 10,539
42	1/4	at STL	Ĺ	18-20-04	2-6	42,55	Lapierre	0-1	1-1	24-37	Elliott/McElhinney 19,611
43	1/6	at NYR	sow	19-20-04	3-3	17,13,21	Letestu	0-3	4-6	39-43	Bobrovsky/Lundqvist 18,006
44	1/10	CAR	W	20-20-04	3-0	38,17,13p	Jenner	1-2	2-2	24-36	Bobrovsky/Khudobin 16,008
45	1/11	at WPG	W	21-20-04	6-3			0-4	4-5	26-31	
				22-20-04	3-2	55s,13,71,38,38,55	Jenner	2-6	3-4	28-28	
46	1/13	TBL	W			19,8p,55p	Letestu				Bobrovsky/Lindback 14,070
47	1/17	WSH	W	23-20-04	5-1	21p,13,19,55p,13	Atkinson	2-4	4-4	36-27	Bobrovsky/Grubauer 14,121
48	1/18	at BUF	SOW	24-20-04	3-3	58,11,17p	Johansen	1-2	3-4	35-29	Bobrovsky/Miller 19,070
49	1/21	LAK	W	25-20-04	5-3	18p,19,18,8,42	Horton	1-3	3-3	34-29	Bobrovsky/Jones 13,286
50	1/23	PHI	W	26-20-04	5-2	7,24,11p,17,8	Calvert	1-7	5-6	39-28	Bobrovsky/Emery 15,571
51	1/25	BUF	L	26-21-04	2-5	24,55	Foligno	0-4	1-1	38-22	Miller/Bobrovsky 16,272
52	1/27	at CAR	L	26-22-04	2-3	24,18	Staal	0-0	2-2	24-35	Khudobin/Bobrovsky 13,641
53	1/28	OTT	L	26-23-04	2-3	13p,21p	Spezza	2-5	2-4	36-28	Anderson/McElhinney 13,373
54	1/30	WSH	W	27-23-04	5-2	24s,19,17,19,13	Dubinsky	0-7	7-7	29-32	Bobrovsky/Holtby 16,047
55	2/1	FLA	W	28-23-04	4-1	38,19,71,55	Johansen	0-1	3-3	30-36	Bobrovsky/Thomas 16,762
56	2/3	at ANA	W	29-23-04	4-2	19,18p,71,71p	Foligno	2-5	2-2	33-36	Bobrovsky/Andersen 14,044
57	2/6	at LAK	OTL	29-23-05	1-2	7p	Regehr	1-5	6-6	25-20	Quick/Bobrovsky 18,118
58	2/7	at SJS	L	29-24-05	2-3	19,38	Wingels	0-4	0-5	21-47	Niemi/Bobrovsky 17,562
59	2/27	at NJD	L	29-25-05	2-5	42,10	Henrique	0-3	1-3	19-35	Schneider/Bobrovsky 15,185
60	3/1	FLA	W	30-25-05	6-3	18p,13p,58p,42s,71,11	Anisimov	3-4	4-4	37-20	Bobrovsky/Clemmensen 15,441
61	3/3	at TOR	w	31-25-05	2-1	47,42	Anisimov	0-1	2-2	33-29	Bobrovsky/Reimer 19,577
62	3/4	DAL	w	32-25-05	4-2	38,18,42p,42	Anisimov	1-2	2-3	20-33	Bobrovsky/Ellis 15,661
63	3/6	at CHI	Ľ	32-26-05	1-6	19	Shaw	0-4	3-4	23-33	Crawford/Bobrovsky 21,179
64	3/8	at NSH	w	33-26-05	1-0	42	Anisimov	0-5	0-1	36-28	Bobrovsky/Rinne 17,113
65	3/11	DET	W	34-26-05	4-1	71,38,17,24	Jenner	0-3	4-4	37-40	Bobrovsky/Mrazek 14,330
66	3/13	SJS	SOL	34-26-06	3-3	19,18s,21	Pavelski	0-3	2-3	38-27	Stalock/Bobrovsky 13,851
67	3/15	at MIN	sow	35-26-06	1-1	47	Johansen	0-0	1-1	29-33	Bobrovsky/Kuemper 19,042
68	3/18	CAR	L	35-27-06	1-3	38	Loktionov	0-3	4-5	47-20	Khudobin/Bobrovsky 15,938
69	3/20	at MTL	W	36-27-06	3-2	24s,17,19	Johansen	0-8	2-3	40-27	Bobrovsky/Price 21,273
70	3/21	NYR	L	36-28-06	1-3	71	Brassard	0-3	4-4	26-32	Lundqvist/Bobrovsky 18,513+
71	3/23	at NYI	L	36-29-06	0-2	-	Clutterbuck	0-6	3-4	41-32	Nabokov/Bobrovsky 15,008
72	3/25	DET	W	37-29-06	4-2	19p,17p,13,19	Atkinson	2-4	2-2	28-33	McElhinney/Howard 15,103
73	3/28	PIT	L	37-30-06	1-2	11p	Bennett	1-4	4-4	36-31	Fleury/McElhinney 18,908+
74	3/29	at CAR	OTW	38-30-06	3-2	11,42,19p	Johansen	1-1	2-3	32-27	McElhinney/Khudobin 16,714
75	4/1	COL	OTL	38-30-07	2-3	13,14	Landeskog	0-2	0-1	26-28	Varlamov/Bobrovsky 16,550
76	4/3	at PHI	W	39-30-07	2-0	21p,17	Wisniewski	1-4	4-4	27-37	Bobrovsky/Mason 19,981
77	4/4	CHI	Ë	39-31-07	3-4	24,19,42p	Smith	1-3	1-2	27-38	Raanta/Bobrovsky 18,695+
78	4/6	NYI	w	40-31-07	4-0	38p,7p,55,27p	Jenner	3-6	2-2	33-31	Bobrovsky/Nabokov 15,667
76 79	4/8	PHX	OTW	41-31-07	4-3	38,55,14,19	Johansen	0-1	2-2	30-32	Bobrovsky/Greiss 16,289
80	4/6 4/9	at DAL	W	41-31-07	4-3 3-1	8,42,55p	Anisimov	1-3	3-4	25-34	Bobrovsky/Thomas 16,125
81 92	4/11	at TBL	L W	42-32-07	2-3	38p,58	Brewer	1-3	2-3	38-22	Gudlevskis/McElhinney18,686
82	4/12	at FLA	W	43-32-07	3-2	13,55p,19p	Johansen	2-5	4-4	38-35	Bobrovsky/Luongo 14,241

2012-13 FINAL STATISTICS

PLAYERS	POS		GP	TOI	G	Α	Р	+/-	PIM	PP	SH	GW	S	S %
Vinny Prospal	LW		48	16:31	12	18	30	+3	32	4	0	2	85	14.1
Mark Letestu	С		46	16:30	13	14	27	+7	10	3	2	2	92	14.1
Marian Gaborik	RW	NYR	35	18:40	9	10	19	-8	8	1	0	4	113	8.0
		CBJ	12	18:05	3	5	8	5	6	0	0	1	38	7.9
		TOT	47	18:31	12	15	27	-3	14	1	0	5	151	7.9
Fedor Tyutin	D		48	24:05	4	18	22	+9	28	0	0	1	56	7.1
Brandon Dubinsky	С		29	18:24	2	18	20	+2	76	1	0	0	50	4.0
Nick Foligno	LW		45	16:31	6	13	19	+6	28	1	0	2	69	8.7
Jack Johnson	D		44	25:58	5	14	19	-5	12	3	0	1	96	5.2
Artem Anisimov	С		35	16:24	11	7	18	-6	12	1	0	3	68	16.2
Cam Atkinson	RW		35	15:35	9	9	18	+9	4	1	0	1	91	9.9
R.J. Umberger	С		48	18:29	8	10	18	+3	16	2	0	0	96	8.3
*Derick Brassard	С		34	16:31	7	11	18	-2	16	1	0	1	63	11.1
Matt Calvert	LW		42	14:10	9	7	16	-9	32	0	1	2	63	14.3
James Wisniewski	D		30	22:49	5	9	14	-1	15	4	0	0	62	8.1
Blake Comeau	LW	CGY	33	12:17	4	3	7	-9	14	0	1	1	44	9.1
		CBJ	9	11:41	2	3	5	+5	6	0	0	0	4	50.0
		TOT	42	12:09	6	6	12	-4	20	0	1	1	48	12.5
Ryan Johansen	С		40	16:05	5	7	12	-7	12	Ō	Ó	2	84	6.0
*Derek Dorsett	RW		24	15:59	3	6	9	-11	53	Ō	Ō	0	38	7.9
Nikita Nikitin	D		38	21:11	3	6	9	+2	17	1	Ö	Ö	60	5.0
Derek MacKenzie	Č		43	10:20	3	5	8	+1	36	Ò	Ö	Õ	33	9.1
Dalton Prout	Ď		28	18:31	1	6	7	+15	25	ñ	Ō	Õ	16	6.3
Jared Boll	RW		43	8:04	2	4	6	+1	100	Ö	Ö	Ö	19	10.5
Tim Erixon	D		31	15:41	Ō	5	5	+4	14	Õ	Ö	Õ	21	0.0
Adrian Aucoin	Ď		36	16:20	Ö	4	4	-8	16	Õ	Õ	Õ	26	0.0
Colton Gillies	Č		27	8:17	1	1	2	+1	17	Õ	Õ	Õ	17	5.9
Cody Goloubef	Ď		11	14:48	i	Ö	1	-3	Ö	Õ	Õ	1	14	7.1
*John Moore	Ď		17	14:30	Ö	1	i	-5	2	Ö	Ö	Ö	14	0.0
Jonathan Marchessa	_		2	10:56	0	Ö	Ó	-1	Õ	Ô	Ö	Ö	0	0.0
Sean Collins	C		5	12:29	0	0	0	-2	6	Ô	0	Ô	0	0.0
Nick Holden	Ď		2	8:34	0	0	0	- <u>-</u> 2 +1	0	0	0	0	2	0.0
David Savard	D		4	13:12	0	0	0	-3	0	Ô	0	0	1	0.0
Nick Drazenovic	C		8	9:55	0	0	0	-3 -2	4	Ô	0	0	5	0.0
BENCH	C		48	7:55	0	0	0	0	10	0	0	0	0	0.0
TOTALS			48		115	201	316	9	605	22	3	19	1283	8.9
TUTALS			40		115	201	310	7	600	22	3	17	1203	0.7
GOALTENDERS		GP	MIN	W	L	OT	S0	GA	SA	SV	GAA	SV%		
Sergei Bobrovsky		38	2219	21	11	6	4	74	1084	1010	2.00	.932		
*Steve Mason		13	712	3	6	1	0	35	346	311	2.95	.899		
Michael Leighton	PHI	1	59:08	0	1	0	0	5	26	21	5.08	.808		
•	CBJ	-	-	-	-	-	-	-	-	-	-	-		
TOTALS		48	2949	24	17	7	4	115	1436	1321	2.40	.920		
*Traded Player														

2012-13 SEASON NOTES

- Completed 12th NHL season with a record of 24-17-7 (55 pts.), finishing fourth-T in the Central Division, eighth-T in the Western Conference and 15th-T in the NHL.
- Club missed out on its second Stanley Cup Playoffs berth on a tie-breaker to Minnesota (22 regulation/OT wins vs. 19).
- After posting a 5-12-2 mark (12 pts.) through their first 19 games, the Jackets went 19-5-5 (43 pts.) in 29 games from Feb. 26 through the end of the
- The Blue Jackets went 14-5-5 at home, including a club-record 12 consecutive games without a regulation loss (9-0-3) from Feb. 11-Mar. 31.
- Columbus ranked 25th in the NHL in scoring (2.40 G per game) and ninth-T in goals-against (2.40 GA per game).
- The Jackets ranked fifth-T in the NHL in faceoffs efficiency, winning 52 percent (1,457-of-2,802).
- Goaltender Sergei Bobrovsky posted a 21-11-6 record with a 2.00 goals-against average (club record), .932 save percentage (club record) and four shutouts in 38 games this season en route to winning the Vezina Trophy and earning First Team NHL All-Star honors.
- Left wing Vinny Prospal tallied 12-18-30 with 32 PIM and a +3 plus/minus rating in 48 games to lead the club in scoring in his 16th NHL season.
- Center Mark Letestu tallied 13-14-27 with 10 PIM and was +7 in 46 games, matching his career highs in assists and points.
- Defenseman Fedor Tyutin tallied 4-18-22, 28 PIM and was +9 in 48 games to give him 31-110-141 in 356 games as a Blue Jacket, which are the most points in club history by a defenseman (Rostislav Klesla, 41-92-133 in 515 GP from 2000-11).
- Defenseman Jack Johnson led the club and ranked fifth in the NHL in time on ice, averaging 25:58 per game in 44 outings.
- Center Brandon Dubinsky led the club in points per game (0.69) and assists (tied) after tallying 2-18-20 in 29 games.
- Defenseman Dalton Prout led the club and ranked second among rookie defensemen with a +15 plus/minus rating in 28 games played.

No. Company No. Company No. Company No. Company No. Company No. Company No. No.													
1	GM	DATE	OPPONENT	RESULT	RECORD	SCORE	CBJ GOAL SCORERS	GWG	PP	PK	SF-SA	W/L GOALIE	ATTN
1/21	1	1/19			01-00-00	3-2	71p. 42	Brassard	1-2	0-1		Bobrovsky/Rinne	
1/23	2	1/21		SOL	01-00-01	3-4		Brunner	2-7	7-7	33-42		
1/24 at COL C 01-02-01 0-4 Parenteu 0-5 3-3 33-28 Variamov/Borovsky 14,325			at PHX	L	01-01-01	1-5		Ekman-Larsson	0-3	4-5	26-42		
5						0-4	-			3-3			
1/28		1/26	CHI	L	01-03-01	2-3	10.42	Toews	0-5	3-3	26-24	Crawford/Mason	
1/29	6	1/28	DAL	W	02-03-01	2-1	15.22	Prospal	0-7	3-4	27-25	Bobrovsky/Lehtonen	
Section Sect						2-3			1-4	2-2			
9	8	1/31	STL	L	02-05-01	1-4			1-4	3-5	25-25		
10										5-5			
12	10	2/05	LAK	L	03-06-01	2-4		Voynov	0-3	2-3	20-31	Quick/Mason	11,019
12	11	2/07	CGY	OTL	03-06-02	3-4	11,10p,22	Tanguay	1-4	3-4	29-30	Irving/Bobrovsky	10,484
14	12	2/10	EDM	L	03-07-02	1-3			0-7	4-4	40-14		
14	13	2/11	SJS	W	04-07-02	6-2	17,21p,48,6,22p,10	Goloubef	2-4	2-3	36-27	Mason/Mason	10,837
16	14	2/15	at LAK	L	04-08-02	1-2		Richards	0-4	4-5	13-22	Bernier/Bobrovsky	18,118
16 2/18 at ANA L 04-10-02 2-3 22,16 Perry 0-3 1-3 27-29 Hiller/Bobrovsky 14,713 17 2/21 at DET W 05-10-02 1-2 115,22 Perron 0-4 2-2 20-23 Halak/Bobrovsky 19,457 18 2/23 at CHI L 05-12-02 0-1 - Shaw 0-5 3-3 28-27 Crawford/Mason 21,580 20 2/26 DAL OTL 05-12-03 4-5 6,15,13,18 Eriksson 0-1 1-1 20-39 Bachman/Bobrovsky 19,457 21 3/01 at CHI OTL 05-12-04 3-4 22,42,19 Seabrook 0-1 1-2 22-35 Emery/Mason 21,828 23 3/03 COL OTTW 06-12-04 2-1 22,42,2p Anisimov 2-5 2-2 23-31 Bobrovsky/Wardanov 11,823 24 3/07 VAN OTS 88-12-	15	2/16	at PHX	L	04-09-02	3-5	40.11.24	Hanzal	0-3	6-7	20-35	Smith/Mason	15.425
18 2/23 at STL L 05-11-02 1-2 11s Perron 0-4 2-2 20-23 Halak/Bofrovsky 19, 457 19 2/26 DAL OTL 05-12-02 0-1 - Shaw 0-5 3-3 28-27 Crawford/Mason 21,580 20 2/26 DAL OTL 05-12-03 4-5 6,15,13,18 Eriksson 0-1 1-1 20-39 Bachman/Bobrovsky 11,523 21 3/01 at CHI OTL 05-12-04 3-4 22,42,19 Seabrook 0-1 2-2 22-35 Emery/Mason 13,788 23 3/05 EDM SOW 07-12-04 4-3 24,22p,7 Anisimov 1-4 3-3 38-29 Bobrovsky/Jobunyk 14,952 24 3/07 VAN OTS 88-12-04 2-1 18,11 Calvert 0-5 6-5 21-23 Bobrovsky/Jobunyk 14,952 25 3/10 at DET SOW 09-12-	16	2/18	at ANA		04-10-02	2-3			0-3	1-3	27-29		
18	17		at DET		05-10-02	3-2		•	1-3	4-4	24-30		
19	18	2/23	at STL	L	05-11-02	1-2	• • •		0-4	2-2	20-23	Halak/Bobrovsky	19.457
20 2/26 DAL OTL 05-12-03 4-5 6,15,13,18 Eriksson 0-1 1-1 20-39 Bachman/Bobrovsky 11,523 21 3/01 at CHI OTL 05-12-04 3-4 22,42,19 Seabrook 0-1 2-2 22-35 Emery/Mason 21,828 22 3/03 COL OTW 06-12-04 2-1 22p,42p Anisimov 1-6 3-3 38-29 Bobrovsky/Varlamov 13,778 24 3/07 VAN OTS 08-12-04 2-1 18,11 Calvert 0-3 1-1 27-35 Bobrovsky/howard 17,957 25 3/09 DET W 09-12-04 3-2 16,18 Calvert 0-5 5-6 21-23 Bobrovsky/howard 17,967 26 3/12 VAN SOL 10-12-05 1-2 10 Raymond 0-2 2-2 27-38 Luongo/Bobrovsky 14,852 28 3/12 VAN SOL 10-	19	2/24	at CHI	L	05-12-02	0-1	-	Shaw	0-5	3-3	28-27		
21 3/01 at CHI OTL 05-12-04 3-4 22,42,19 Seabrook 0-1 2-2 22-35 Emery/Mason 21,828 23 3/03 COL OTW 06-12-04 2-1 22p,42p Anisimov 2-5 2-2 34-19 Bobrovsky/Pubnyk 14,778 24 3/07 VAN OTS 08-12-04 2-1 18,11 Calvert 0-3 1-1 27-35 Bobrovsky/Schneider 13,632 25 3/09 DET W 09-12-04 3-0 13,7p,71 Atkinson 1-6 3-3 24-30 Bobrovsky/Howard 17,957 26 3/10 at DET SOW 10-12-04 3-2 16,18 Calvert 0-5 5-6 21-23 Bobrovsky/Howard 17,957 26 3/10 at DET SOW 10-12-05 1-2 10 Raymond 0-2 2-2 27-38 Bobrovsky/Howard 17,957 27 3/12 VAN SOL	20	2/26	DAL	OTL	05-12-03	4-5	6,15,13,18	Eriksson	0-1	1-1	20-39		11,523
23 3/05 EDM SOW 07-12-04 4-3 24,22p,7 Anisimov 1-4 3-3 38-29 Bobrovsky/Dubnyk 14,952 24 3/07 VAN OTS 08-12-04 2-1 18,11 Calvert 0-3 1-1 27-35 Bobrovsky/Schneider 13,632 25 3/09 DET W 09-12-04 3-0 16,18 Calvert 0-5 5-6 21-23 Bobrovsky/Howard 12,066 27 3/12 VAN SOL 10-12-05 1-2 10 Raymond 0-2 2-2 27-38 Luongo/Bobrovsky 14,852 28 3/14 CHI SOL 10-12-06 1-0 - Anisimov 0-2 2-2 27-38 Luongo/Bobrovsky 14,852 29 3/16 PHX SOW 11-12-06 1-0 - Anisimov 0-2 2-2 23-39 Bobrovsky/Kimith 14,213 30 3/19 NSH W 13-12-06	21	3/01	at CHI	OTL	05-12-04	3-4	22,42,19	Seabrook	0-1	2-2	22-35	Emery/Mason	
23 3/05 EDM SOW 07-12-04 4-3 24/22p,7 Anisimov 1-4 3-3 38-29 Bobrovsky/Dubnyk 14/952 25 3/07 VAN OTS 08-12-04 2-1 18,11 Calvert 0-3 1-1 27-35 Bobrovsky/Schneider 13,632 26 3/10 at DET SOW 10-12-04 3-2 16,18 Calvert 0-5 5-6 21-23 Bobrovsky/Howard 12,066 27 3/12 VAN SOL 10-12-06 1-2 7p Kane 1-2 1-1 30-40 Crawford/Bobrovsky 14,852 28 3/14 CHI SOL 10-12-06 1-0 - Anisimov 0-2 2-2 27-38 Luongo/Bobrovsky/Howard 14,952 29 3/16 PHX SOW 11-12-06 1-0 - Anisimov 0-2 2-2 23-39 Bobrovsky/Kimith 14,363 30 3/19 NSH W 12-12-06	22	3/03	COL	OTW	06-12-04	2-1		Anisimov	2-5	2-2	34-19	Bobrovsky/Varlamov	
24 3/07 VAN OTS 08-12-04 2-1 18,11 Calvert 0-3 1-1 27-35 Bobrovsky/Schneider 13,632 25 3/09 DET W 09-12-04 3-0 13,7p,71 Atkinson 1-6 3-3 24-30 Bobrovsky/Howard 17,957 26 3/10 at DET SOW 10-12-04 3-2 16,18 Calvert 0-5 5-6 21-23 Bobrovsky/Howard 17,957 27 3/12 VAN SOL 10-12-06 1-2 10 Raymond 0-2 2-2 27-38 Luongo/Bobrovsky 14,852 28 3/14 CHI SOL 10-12-06 1-2 7p Kane 1-2 1-1 30-40 Crawford/Bobrovsky 15,009 30 3/16 PHX SOW 11-12-06 1-2 7p Kane 1-2 1-1 30-40 2-2 23-39 Bobrovsky/Kjmine 13,632 31 3/22 CGY	23	3/05	EDM	SOW	07-12-04	4-3		Anisimov	1-4	3-3	38-29	Bobrovsky/Dubnyk	14,952
26 3/10 at DET SOW 10-12-04 3-2 16,18 Calvert 0-5 5-6 21-23 Bobrovsky/Howard 20,066 27 3/12 VAN SOL 10-12-05 1-2 10 Raymond 0-2 2-2 27-38 Luongo/Bobrovsky 14,852 28 3/14 CHI SOL 10-12-06 1-2 7p Kane 1-2 1-1 30-40 Crawford/Bobrovsky 15,009 29 3/16 PHX SOW 11-12-06 1-0 - Anisimov 0-2 2-2 23-39 Bobrovsky/Smith 14,231 30 3/19 NSH W 12-12-06 4-3 51,10,6p,16 Brassard 1-3 1-1 31-35 Bobrovsky/Smith 14,231 31 3/22 CGY W 13-12-06 5-1 40,77,1,42,9 Foligno 0-4 2-2 28-25 Bobrovsky/Rinne 13,364 3/23 at NSH L 13-13-06 2-5 18p,42 Legwand 1-3 0-2 23-24 Rinne/Bobrovsky 17,113 33 3/26 at VAN SOL 13-13-07 0-1 - Lapierre 0-2 3-3 17-34 Schneider/Bobrovsky 18,910 34 3/28 at EDM L 13-14-07 4-6 13,11,42,13 Hemsky 0-2 2-2 30-25 Dubnyk/Bobrovsky 16,819 35 3/29 at CGY W 14-14-07 6-4 10s,22,11,16,19,18 Johansen 0-1 3-4 25-33 Mason/Kiprusoff 19,289 36 3/31 ANA 0TW 15-14-07 2-1 16,10 Letestu 0-1 2-2 18-30 Bobrovsky/Hiller 13,185 37 4/04 at NSH W 16-14-07 3-1 21p,10,11 Gaborik 1-2 2-2 38-39 Bobrovsky/Hiller 13,185 37 4/07 MIN L 16-15-07 1-3 42 Backes 0-2 3-4 27-19 Allen/Bobrovsky 19,224 39 4/07 MIN L 16-16-07 0-3 - Suter 0-4 1-3 24-24 Backes 0-2 3-4 27-19 Allen/Bobrovsky 19,224 34 4/13 at MIN SOW 19-16-07 3-2 22,51 Letestu 0-2 3-4 22-41 Bobrovsky/Backstrom 19,187 4/14 4/12 STL W 18-16-07 4-1 13,42,19,10 Anisimov 0-1 2-3 30-32 Bobrovsky/Backstrom 19,187 4/18 4/18 at LAK L 21-17-07 1-2 47 Clifford 0-2 1-2 21-2 22-35 Bobrovsky/Fasth 15,074 4/18 at LAK L 21-17-07 1-2 47 Clifford 0-2 1-2 21-2 22-35 Bobrovsky/Miemi 17,562 4/18 at LAK L 21-17-07 1-2 47 Clifford 0-2 1-2 21-2 35 Bobrovsky/Miemi 17,562 4/18 at DAL W 23-17-07 3-1 13,55p,13p Letestu 0-4 2-3 35-32 Bobrovsky/Lethone 16,918	24	3/07	VAN	OTS	08-12-04	2-1	18,11	Calvert	0-3	1-1	27-35	Bobrovsky/Schneider	13,632
27 3/12 VAN SOL 10-12-05 1-2 10 Raymond 0-2 2-2 27-38 Luongo/Bobrovsky 14,852 28 3/14 CHI SOL 10-12-06 1-2 7p Kane 1-2 1-1 30-40 Crawford/Bobrovsky 15,009 29 3/16 PHX SOW 11-12-06 1-0 - Anisimov 0-2 2-2 23-39 Bobrovsky/Smith 14,231 30 3/19 NSH W 12-12-06 5-1 40,71,71,42,9 Foligno 0-4 2-2 28-25 Bobrovsky/Kiprusoff 13,853 31 3/22 CGY W 13-12-06 2-5 18p,42 Legwand 1-3 0-2 23-24 Rinne/Bobrovsky 17,113 33 3/26 at VAN SOL 13-13-07 0-1 - Lapierre 0-2 2-2 30-25 Dubnyk/Bobrovsky 16,839 35 3/29 at CGY W 14-14-07	25	3/09	DET	W	09-12-04	3-0	13,7p,71	Atkinson	1-6	3-3	24-30	Bobrovsky/Howard	17,957
28	26	3/10	at DET	SOW	10-12-04	3-2	16,18	Calvert	0-5	5-6	21-23	Bobrovsky/Howard	20,066
29 3/16 PHX SOW 11-12-06 1-0 - Anisimov 0-2 2-2 23-39 Bobrovsky/Smith 14,231 30 3/19 NSH W 12-12-06 4-3 51,10,6p,16 Brassard 1-3 1-1 31-35 Bobrovsky/Rinne 13,364 31 3/22 CGY W 13-12-06 5-1 40,71,71,42,9 Foligno 0-4 2-2 28-25 Bobrovsky/Kiprusoff 13,853 32 3/23 at NSH L 13-13-00 0-1 - Legwand 1-3 0-2 23-24 Rinne/Bobrovsky 17,113 33 3/26 at VAN SOL 13-13-07 0-1 - Lapierre 0-2 3-3 17-34 Schneider/Bobrovsky 18,910 34 3/28 at EDM L 13-14-07 4-6 13,11,42,13 Hemsky 0-2 2-2 30-25 Dubnyk/Bobrovsky 18,910 35 3/27 at CGY W <t< td=""><td>27</td><td>3/12</td><td>VAN</td><td>SOL</td><td>10-12-05</td><td>1-2</td><td>10</td><td>Raymond</td><td>0-2</td><td>2-2</td><td>27-38</td><td>Luongo/Bobrovsky</td><td>14,852</td></t<>	27	3/12	VAN	SOL	10-12-05	1-2	10	Raymond	0-2	2-2	27-38	Luongo/Bobrovsky	14,852
30 3/19 NSH W 12-12-06 4-3 51,10,6p,16 Brassard 1-3 1-1 31-35 Bobrovsky/Rinne 13,364 31 3/22 CGY W 13-12-06 5-1 40,71,71,42,9 Foligno 0-4 2-2 28-25 Bobrovsky/Kiprusoff 13,853 32 3/23 at NSH L 13-13-06 2-5 18p,42 Legwand 1-3 0-2 23-24 Rinne/Bobrovsky 17,113 33 3/26 at VAN SOL 13-13-07 0-1 - Lapierre 0-2 3-3 17-34 Schneider/Bobrovsky 18,910 34 3/28 at EDM L 13-14-07 4-6 13,11,42,13 Hemsky 0-2 2-2 30-25 Dubnyk/Bobrovsky 18,910 3/29 at CGY W 14-14-07 6-4 10s,22,11,16,19,18 Johansen 0-1 3-4 25-33 Mason/Kiprusoff 19,289 36 3/31 ANA 0TW 15-14-07 2-1 16,10 Letestu 0-1 2-2 18-30 Bobrovsky/Hiller 13,185 37 4/04 at NSH W 16-14-07 3-1 21p,10,111 Gaborik 1-2 2-2 38-39 Bobrovsky/Rinne 17,113 38 4/05 at STL L 16-15-07 1-3 42 Backes 0-2 3-4 27-19 Allen/Bobrovsky 19,224 39 4/07 MIN L 16-16-07 0-3 - Suter 0-4 1-3 24-24 Backstrom/Bobrovsky 15,909 4/09 SJS W 17-16-07 4-0 11,21,19,10 Calvert 0-2 1-1 30-30 Bobrovsky/Niemi 17,771 4/1 4/12 STL W 18-16-07 4-1 13,42,19,10 Anisimov 0-1 5-5 19-32 Bobrovsky/Rine 17,007 4/2 4/13 at MIN SOW 19-16-07 3-2 22,51 Letestu 0-2 3-4 22-41 Bobrovsky/Backstrom 19,187 4/15 at COL 0TW 20-16-07 4-3 55,14,18,71 Foligno 0-1 2-3 30-32 Bobrovsky/Fasth 15,074 4/18 at LAK L 21-17-07 1-2 47 Clifford 0-2 1-2 21-23 Bobrovsky/Fasth 15,074 4/18 at LAK L 21-17-07 1-2 47 Clifford 0-2 1-2 22-35 Bobrovsky/Fasth 15,074 4/25 at DAL W 23-17-07 3-1 13,55p,13p Letestu 2-4 2-3 35-32 Bobrovsky/Lehtonen 16,918	28	3/14	CHI	SOL	10-12-06	1-2	7p	Kane		1-1		Crawford/Bobrovsky	15,009
31 3/22 CGY W 13-12-06 5-1 40,71,71,42,9 Foligno 0-4 2-2 28-25 Bobrovsky/Kiprusoff 13,853 23 3/23 at NSH L 13-13-06 2-5 18p,42 Legwand 1-3 0-2 23-24 Rinne/Bobrovsky 17,113 33 3/26 at VAN SOL 13-13-07 0-1 - Lapierre 0-2 3-3 17-34 Schneider/Bobrovsky 18,910 34 3/28 at EDM L 13-14-07 4-6 13,11,42,13 Hemsky 0-2 2-2 30-25 Dubnyk/Bobrovsky 16,839 35 3/29 at CGY W 14-14-07 6-4 10s,22,11,16,19,18 Johansen 0-1 3-4 25-33 Mason/Kiprusoff 19,289 36 3/31 ANA 0TW 15-14-07 2-1 16,10 Letestu 0-1 2-2 18-30 Bobrovsky/Hiller 13,185 37 4/04 at NSH W 16-14-07 3-1 21p,10,11 Gaborik 1-2 2-2 38-39 Bobrovsky/Rinne 17,113 38 4/05 at STL L 16-15-07 1-3 42 Backes 0-2 3-4 27-19 Allen/Bobrovsky 19,224 39 4/07 MIN L 16-16-07 0-3 - Suter 0-4 1-3 24-24 Backstrom/Bobrovsky 19,224 4/10 4/10 STL W 18-16-07 4-0 11,21,19,10 Calvert 0-2 1-1 30-30 Bobrovsky/Niemi 17,771 4/12 4/12 STL W 18-16-07 4-1 13,42,19,10 Anisimov 0-1 5-5 19-32 Bobrovsky/Riguere 13,694 4/17 at ANA 0TW 20-16-07 4-3 55,14,18,71 Foligno 0-1 2-3 30-32 Bobrovsky/Fasth 15,074 4/18 at LAK L 21-17-07 4-2 55,22,55p,19 Johansen 1-2 1-2 22-23 Bobrovsky/Niemi 17,562 47 4/25 at DAL W 23-17-07 3-1 13,55p,13p Letestu 2-4 2-3 35-32 Bobrovsky/Lehtonen 16,918	29	3/16	PHX	SOW	11-12-06	1-0	<u>-</u>	Anisimov	0-2	2-2	23-39	Bobrovsky/Smith	14,231
3/23 3/23 at NSH L 13-13-06 2-5 18p,42 Legwand 1-3 0-2 23-24 Rinne/Bobrovsky 17,113 33 3/26 at VAN SOL 13-13-07 0-1 - Lapierre 0-2 3-3 17-34 Schneider/Bobrovsky 18,910 34 3/28 at EDM L 13-14-07 4-6 13,11,42,13 Hemsky 0-2 2-2 30-25 Dubnyk/Bobrovsky 16,839 35 3/29 at CGY W 14-14-07 6-4 10s,22,11,16,19,18 Johansen 0-1 3-4 25-33 Mason/Kiprusoff 19,289 36 3/31 ANA 0TW 15-14-07 2-1 16,10 Letestu 0-1 2-2 18-30 Bobrovsky/Hitler 13,185 37 4/04 at NSH W 16-14-07 3-1 21p,10,11 Gaborik 1-2 2-2 38-39 Bobrovsky/Rinne 17,113 38 4/05 at STL L 16-15-07 1-3 42 Backes 0-2 3-4 27-19 Alten/Bobrovsky 19,224 39 4/07 MIN L 16-16-07 0-3 - Suter 0-4 1-3 24-24 Backstrom/Bobrovsky 15,909 40 4/09 SJS W 17-16-07 4-0 11,21,19,10 Calvert 0-2 1-1 30-30 Bobrovsky/Niemi 17,771 41 4/12 STL W 18-16-07 4-1 13,42,19,10 Anisimov 0-1 5-5 19-32 Bobrovsky/Backstrom 19,187 43 4/15 at COL 0TW 20-16-07 4-3 55,14,18,71 Foligno 0-1 2-3 30-32 Bobrovsky/Backstrom 19,187 44 4/17 at ANA 0TW 21-16-07 3-2 14,11,51 Tyutin 0-3 2-3 28-28 Bobrovsky/Riemi 17,074 45 4/18 at LAK L 21-17-07 1-3 55,22,55p,19 Johansen 1-2 1-2 22-3 Bobrovsky/Niemi 17,562 47 4/25 at DAL W 23-17-07 3-1 13,55p,13p Letestu 2-4 2-3 35-32 Bobrovsky/Lehtonen 16,918	30	3/19	NSH	W	12-12-06	4-3	51,10,6p,16	Brassard	1-3	1-1	31-35	Bobrovsky/Rinne	13,364
33 3/26 at VAN SOL 13-13-07 0-1 - Lapierre 0-2 3-3 17-34 Schneider/Bobrovsky 10,910 34 3/28 at EDM L 13-14-07 4-6 13,11,42,13 Hemsky 0-2 2-2 30-25 Dubnyk/Bobrovsky 16,839 35 3/29 at CGY W 14-14-07 6-4 10s,22,11,16,19,18 Johansen 0-1 3-4 25-33 Mason/Kiprusoff 19,289 36 3/31 ANA OTW 15-14-07 2-1 16,10 Letestu 0-1 2-2 18-30 Bobrovsky/Hiller 13,185 37 4/04 at NSH W 16-14-07 3-1 21p,10,11 Gaborik 1-2 2-2 38-39 Bobrovsky/Rinne 17,113 38 4/05 at STL L 16-15-07 1-3 42 Backes 0-2 3-4 27-19 Allen/Bobrovsky 19,224 39 4/07 MIN L 16-16-07 0-3 - Suter 0-4 1-3 24-24 Backstrom/Bobrovsky 15,909 40 4/09 SJS W 17-16-07 4-0 11,21,19,10 Calvert 0-2 1-1 30-30 Bobrovsky/Niemi 17,771 41 4/12 STL W 18-16-07 4-1 13,42,19,10 Anisimov 0-1 5-5 19-32 Bobrovsky/Mellen 17,007 42 4/13 at MIN SOW 19-16-07 3-2 22,51 Letestu 0-2 3-4 22-41 Bobrovsky/Backstrom 19,187 43 4/15 at COL 0TW 20-16-07 4-3 55,14,18,71 Foligno 0-1 2-3 30-32 Bobrovsky/Fasth 15,074 44 4/17 at ANA OTW 21-16-07 3-2 14,11,51 Tyutin 0-3 2-3 28-28 Bobrovsky/Fasth 15,074 45 4/18 at LAK L 21-17-07 1-2 47 Clifford 0-2 1-2 22-33 Bobrovsky/Niemi 17,562 47 4/25 at DAL W 23-17-07 3-1 13,55p,13p Letestu 2-4 2-3 35-32 Bobrovsky/Lehtone 16,918	31	3/22	CGY	W	13-12-06	5-1	40,71,71,42,9	Foligno	0-4	2-2	28-25	Bobrovsky/Kiprusoff	13,853
3/28 at EDM L 13-14-07 4-6 13,11,42,13 Hemsky 0-2 2-2 30-25 Dubnyk/Bobrovsky 16,839 3/29 at CGY W 14-14-07 6-4 10s,22,11,16,19,18 Johansen 0-1 3-4 25-33 Mason/Kiprusoff 19,289 36 3/31 ANA 0TW 15-14-07 2-1 16,10 Letestu 0-1 2-2 18-30 Bobrovsky/Hiller 13,185 37 4/04 at NSH W 16-14-07 3-1 21p,10,11 Gaborik 1-2 2-2 38-39 Bobrovsky/Rinne 17,113 38 4/05 at STL L 16-15-07 1-3 42 Backes 0-2 3-4 27-19 Allen/Bobrovsky 19,224 39 4/07 MIN L 16-16-07 0-3 - Suter 0-4 1-3 24-24 Backstrom/Bobrovsky 15,909 40 4/09 SJS W 17-16-07 4-0 11,21,19,10 Calvert 0-2 1-1 30-30 Bobrovsky/Niemi 17,771 41 4/12 STL W 18-16-07 4-0 11,21,19,10 Anisimov 0-1 5-5 19-32 Bobrovsky/Allen 17,707 42 4/13 at MIN SOW 19-16-07 3-2 22,51 Letestu 0-2 3-4 22-41 Bobrovsky/Backstrom 19,187 43 4/15 at COL 0TW 20-16-07 4-3 55,14,18,71 Foligno 0-1 2-3 30-32 Bobrovsky/Giguere 13,694 4/17 at ANA 0TW 21-16-07 3-2 14,11,51 Tyutin 0-3 2-3 28-28 Bobrovsky/Fasth 15,074 4/18 at LAK L 21-17-07 1-2 47 Clifford 0-2 1-2 21-23 Quick/Bobrovsky 18,118 4/18 at SJS W 22-17-07 4-3 55,22,55p,19 Johansen 1-2 1-2 22-35 Bobrovsky/Lehtonen 16,918	32	3/23	at NSH	L	13-13-06	2-5	18p,42	Legwand	1-3	0-2	23-24	Rinne/Bobrovsky	17,113
35 3/29 at CGY W 14-14-07 6-4 10s,22,11,16,19,18 Johansen 0-1 3-4 25-33 Mason/Kiprusoff 19,289 36 3/31 ANA OTW 15-14-07 2-1 16,10 Letestu 0-1 2-2 18-30 Bobrovsky/Hiller 13,185 37 4/04 at NSH W 16-14-07 3-1 21p,10,11 Gaborik 1-2 2-2 38-39 Bobrovsky/Rinne 17,113 38 4/05 at STL L 16-15-07 1-3 42 Backes 0-2 3-4 27-19 Allen/Bobrovsky 19,224 39 4/07 MIN L 16-16-07 0-3 - Suter 0-4 1-3 24-24 Backsrom/Bobrovsky 15,909 40 4/09 SJS W 17-16-07 4-0 11,21,19,10 Calvert 0-2 1-1 30-30 Bobrovsky/Niemi 17,771 41 4/12 STL W 18-16-07 4-1 13,42,19,10 Anisimov 0-1 5-5 19-32 Bobrovsky/Milen 17,007 42 4/13 at MIN SOW 19-16-07 3-2 22,51 Letestu 0-2 3-4 22-41 Bobrovsky/Backstrom 19,187 43 4/15 at COL OTW 20-16-07 4-3 55,14,18,71 Foligno 0-1 2-3 30-32 Bobrovsky/Giguere 13,694 44 4/17 at ANA OTW 21-16-07 3-2 14,11,51 Tyutin 0-3 2-3 28-28 Bobrovsky/Giguere 13,694 45 4/18 at LAK L 21-17-07 1-2 47 Clifford 0-2 1-2 21-23 Quick/Bobrovsky 18,118 46 4/21 at SJS W 22-17-07 4-3 55,22,55p,19 Johansen 1-2 1-2 22-35 Bobrovsky/Niemi 17,562 47 4/25 at DAL W 23-17-07 3-1 13,55p,13p Letestu 2-4 2-3 35-32 Bobrovsky/Lehtonen 16,918	33	3/26	at VAN	SOL	13-13-07	0-1	- '	Lapierre	0-2	3-3	17-34	Schneider/Bobrovsky	18,910
36 3/31 ANA 0TW 15-14-07 2-1 16,10 Letestu 0-1 2-2 18-30 Bobrovsky/Hiller 13,185 37 4/04 at NSH W 16-14-07 3-1 21p,10,11 Gaborik 1-2 2-2 38-39 Bobrovsky/Rinne 17,113 38 4/05 at STL L 16-15-07 1-3 42 Backes 0-2 3-4 27-19 Alten/Bobrovsky 19,224 39 4/07 MIN L 16-16-07 0-3 - Suter 0-4 1-3 24-24 Backstrom/Bobrovsky 15,909 40 4/09 SJS W 17-16-07 4-0 11,21,19,10 Calvert 0-2 1-1 30-30 Bobrovsky/Niemi 17,771 41 4/12 STL W 18-16-07 4-1 13,42,19,10 Anisimov 0-1 5-5 19-32 Bobrovsky/Alten 17,007 42 4/13 at MIN SOW 19-16-07 3-2 22,51 Letestu 0-2 3-4 22-41 Bobrovsky/Backstrom 19,187 43 4/15 at COL 0TW 20-16-07 4-3 55,14,18,71 Foligno 0-1 2-3 30-32 Bobrovsky/Giguere 13,694 44 4/17 at ANA 0TW 21-16-07 3-2 14,11,51 Tyutin 0-3 2-3 28-28 Bobrovsky/Fasth 15,074 45 4/18 at LAK L 21-17-07 1-2 47 Clifford 0-2 1-2 21-23 Quick/Bobrovsky 18,118 46 4/21 at SJS W 22-17-07 4-3 55,22,55p,19 Johansen 1-2 1-2 22-35 Bobrovsky/Niemi 17,562 47 4/25 at DAL W 23-17-07 3-1 13,55p,13p Letestu 2-4 2-3 35-32 Bobrovsky/Lehtonen 16,918	34	3/28	at EDM	L	13-14-07	4-6	13,11,42,13	Hemsky	0-2	2-2	30-25	Dubnyk/Bobrovsky	16,839
37	35	3/29	at CGY	W	14-14-07	6-4	10s,22,11,16,19,18	Johansen	0-1	3-4	25-33	Mason/Kiprusoff	19,289
38	36	3/31	ANA	OTW	15-14-07	2-1	16,10	Letestu	0-1	2-2	18-30	Bobrovsky/Hiller	13,185
39 4/07 MIN L 16-16-07 0-3 - Suter 0-4 1-3 24-24 Backstrom/Bobrovsky 15,909 40 4/09 SJS W 17-16-07 4-0 11,21,19,10 Calvert 0-2 1-1 30-30 Bobrovsky/Niemi 17,771 41 4/12 STL W 18-16-07 4-1 13,42,19,10 Anisimov 0-1 5-5 19-32 Bobrovsky/Allen 17,007 42 4/13 at MIN SOW 19-16-07 3-2 22,51 Letestu 0-2 3-4 22-41 Bobrovsky/Backstrom 19,187 43 4/15 at COL 0TW 20-16-07 4-3 55,14,18,71 Foligno 0-1 2-3 30-32 Bobrovsky/Giguere 13,694 44 4/17 at ANA 0TW 21-16-07 3-2 14,11,51 Tyutin 0-3 2-3 28-28 Bobrovsky/Fasth 15,074 45 4/18 at LAK L 21-17-07 1-2 47 Clifford 0-2 1-2 21-23 Quick/Bobrovsky 18,118 46 4/21 at SJS W 22-17-07 4-3 55,22,55p,19 Johansen 1-2 1-2 22-35 Bobrovsky/Niemi 17,562 47 4/25 at DAL W 23-17-07 3-1 13,55p,13p Letestu 2-4 2-3 35-32 Bobrovsky/Lehtonen 16,918	37	4/04	at NSH	W	16-14-07	3-1	21p,10,11	Gaborik		2-2	38-39		
40 4/09 SJS W 17-16-07 4-0 11,21,19,10 Calvert 0-2 1-1 30-30 Bobrovsky/Niemi 17,771 41 4/12 STL W 18-16-07 4-1 13,42,19,10 Anisimov 0-1 5-5 19-32 Bobrovsky/Allen 17,007 42 4/13 at MIN SOW 19-16-07 3-2 22,51 Letestu 0-2 3-4 22-41 Bobrovsky/Backstrom 19,187 43 4/15 at COL 0TW 20-16-07 4-3 55,14,18,71 Foligno 0-1 2-3 30-32 Bobrovsky/Giguere 13,694 44 4/17 at ANA 0TW 21-16-07 3-2 14,11,51 Tyutin 0-3 2-3 28-28 Bobrovsky/Fasth 15,074 45 4/18 at LAK L 21-17-07 1-2 47 Clifford 0-2 1-2 21-23 Quick/Bobrovsky 18,118 46 4/21 at SJS W 22-17-07 4-3 55,22,55p,19 Johansen 1-2 1-2 22-35 Bobrovsky/Niemi 17,562 47 4/25 at DAL W 23-17-07 3-1 13,55p,13p Letestu 2-4 2-3 35-32 Bobrovsky/Lehtonen 16,918	38	4/05	at STL	L	16-15-07	1-3	42	Backes	0-2	3-4	27-19	Allen/Bobrovsky	19,224
41 4/12 STL W 18-16-07 4-1 13,42,19,10 Anisimov 0-1 5-5 19-32 Bobrovsky/Allen 17,007 42 4/13 at MIN SOW 19-16-07 3-2 22,51 Letestu 0-2 3-4 22-41 Bobrovsky/Backstrom 19,187 43 4/15 at COL OTW 20-16-07 4-3 55,14,18,71 Foligno 0-1 2-3 30-32 Bobrovsky/Giguere 13,694 44 4/17 at ANA OTW 21-16-07 3-2 14,11,51 Tyutin 0-3 2-3 28-28 Bobrovsky/Fasth 15,074 45 4/18 at LAK L 21-17-07 1-2 47 Clifford 0-2 1-2 21-23 Quick/Bobrovsky 18,118 46 4/21 at SJS W 22-17-07 4-3 55,22,55p,19 Johansen 1-2 1-2 22-35 Bobrovsky/Niemi 17,562 47 4/25 at DAL W 23-17-07 3-1 13,55p,13p Letestu 2-4 2-3 35-32 Bobrovsky/Lehtonen 16,918	39		MIN		16-16-07	0-3	-	Suter				Backstrom/Bobrovsky	15,909
42 4/13 at MIN SOW 19-16-07 3-2 22,51 Letestu 0-2 3-4 22-41 Bobrovsky/Backstrom 19,187 43 4/15 at COL 0TW 20-16-07 4-3 55,14,18,71 Foligno 0-1 2-3 30-32 Bobrovsky/Giguere 13,694 44 4/17 at ANA 0TW 21-16-07 3-2 14,11,51 Tyutin 0-3 2-3 28-28 Bobrovsky/Fasth 15,074 45 4/18 at LAK L 21-17-07 1-2 47 Clifford 0-2 1-2 21-23 Quick/Bobrovsky 18,118 46 4/21 at SJS W 22-17-07 4-3 55,22,55p,19 Johansen 1-2 1-2 22-35 Bobrovsky/Niemi 17,562 47 4/25 at DAL W 23-17-07 3-1 13,55p,13p Letestu 2-4 2-3 35-32 Bobrovsky/Lehtonen 16,918	40				17-16-07	4-0		Calvert	0-2		30-30	Bobrovsky/Niemi	
43 4/15 at COL OTW 20-16-07 4-3 55,14,18,71 Foligno 0-1 2-3 30-32 Bobrovsky/Giguere 13,694 44 4/17 at ANA OTW 21-16-07 3-2 14,11,51 Tyutin 0-3 2-3 28-28 Bobrovsky/Fasth 15,074 45 4/18 at LAK L 21-17-07 1-2 47 Clifford 0-2 1-2 21-23 Quick/Bobrovsky 18,118 46 4/21 at 5JS W 22-17-07 4-3 55,22,55p,19 Johansen 1-2 1-2 22-35 Bobrovsky/Niemi 17,562 47 4/25 at DAL W 23-17-07 3-1 13,55p,13p Letestu 2-4 2-3 35-32 Bobrovsky/Lehtonen 16,918	41	4/12	STL	W	18-16-07	4-1	13,42,19,10	Anisimov		5-5	19-32	Bobrovsky/Allen	17,007
44 4/17 at ANA 0TW 21-16-07 3-2 14,11,51 Tyutin 0-3 2-3 28-28 Bobrovsky/Fasth 15,074 45 4/18 at LAK L 21-17-07 1-2 47 Clifford 0-2 1-2 21-23 Quick/Bobrovsky 18,118 46 4/21 at SJS W 22-17-07 4-3 55,22,55p,19 Johansen 1-2 1-2 22-35 Bobrovsky/Niemi 17,562 47 4/25 at DAL W 23-17-07 3-1 13,55p,13p Letestu 2-4 2-3 35-32 Bobrovsky/Lehtonen 16,918	42	4/13	at MIN	SOW	19-16-07	3-2	22,51	Letestu	0-2	3-4	22-41	Bobrovsky/Backstrom	19,187
45 4/18 at LAK L 21-17-07 1-2 47 Clifford 0-2 1-2 21-23 Quick/Bobrovsky 18,118 46 4/21 at SJS W 22-17-07 4-3 55,22,55p,19 Johansen 1-2 1-2 22-35 Bobrovsky/Niemi 17,562 47 4/25 at DAL W 23-17-07 3-1 13,55p,13p Letestu 2-4 2-3 35-32 Bobrovsky/Lehtonen 16,918	43	4/15	at COL	OTW	20-16-07	4-3	55,14,18,71	Foligno	0-1	2-3	30-32	Bobrovsky/Giguere	13,694
46 4/21 at SJS W 22-17-07 4-3 55,22,55p,19 Johansen 1-2 1-2 22-35 Bobrovsky/Niemi 17,562 47 4/25 at DAL W 23-17-07 3-1 13,55p,13p Letestu 2-4 2-3 35-32 Bobrovsky/Lehtonen 16,918	44	4/17	at ANA	OTW	21-16-07	3-2	14,11,51	Tyutin		2-3	28-28	Bobrovsky/Fasth	
47 4/25 at DAL W 23-17-07 3-1 13,55p,13p Letestu 2-4 2-3 35-32 Bobrovský/Lehtonen 16,918	45	4/18	at LAK	L	21-17-07	1-2		Clifford	0-2	1-2	21-23	Quick/Bobrovsky	18,118
	46		at SJS	W	22-17-07	4-3	55,22,55p,19	Johansen	1-2	1-2		Bobrovsky/Niemi	17,562
48 4/27 NSH W 24-17-07 3-1 17p,7,13 Johnson 1-2 0-0 47-20 Bobrovsky/Mason 19,002+	47	4/25	at DAL	W		3-1	13,55p,13p	Letestu	2-4	2-3	35-32	Bobrovsky/Lehtonen	16,918
	48	4/27	NSH	W	24-17-07	3-1	17p,7,13	Johnson	1-2	0-0	47-20	Bobrovsky/Mason	19,002+

⁺ Home Sellout

2011-12 FINAL STATISTICS

PLAYERS		POS	GP	TOI	G	Α	Р	+/-	PIM	PP	SH	GW	S	S %
Rick Nash		RW	82	19:05	30	29	59	-19	40	6	2	2	306	9.8
			82	17:53		39	55		36	3	0	0		9.7
Vinny Prospal		LW			16			-11					165	
Derick Brassard		C	74	16:20	14	27	41	-20	42	5	0	3	125	11.2
R.J. Umberger		LW	77	18:11	20	20	40	-10	27	5	0	3	200	10.0
Jack Johnson	LA	D	61	22:30	8	16	24	-12	24	5	0	4	120	6.7
	CBJ		21	27:25	4	10	14	5	15	0	0	1	56	7.1
	TOT		82	23:46	12	26	38	-7	39	5	0	5	176	6.8
Nikita Nikitin	STL	D	7	12:21	0	0	0	-5	4	0	0	0	10	0.0
	CBJ		54	23:34	7	25	32	-5	14	3	0	3	93	7.5
	TOT		61	23:11	7	25	32	-10	18	3	Ö	3	103	6.8
James Wisniewski	101	D	48	24:47	6	21	27	-13	37	2	0	2	99	6.1
*Antoine Vermette		C	60	17:14	8	19	27	-13 -17	12	2	1	3	106	7.5
											-	ა 0		
Fedor Tyutin		D	66	24:08	5	21	26	-21	49	1	0	_	124	4.0
Jeff Carter		C	39	19:37	15	10	25	-11	14	8	0	1	130	11.5
Mark Letestu	PIT	С	11	12:50	0	1	1	-6	2	0	0	0	9	0.0
	CBJ		51	16:15	11	13	24	-3	6	4	0	0	105	10.5
	TOT		62	15:38	11	14	25	-9	8	4	0	0	114	9.6
Ryan Johansen		С	67	12:44	9	12	21	-2	24	3	0	3	99	9.1
Derek Dorsett		RW	77	14:41	12	8	20	-11	235	2	1	1	137	8.8
Aaron Johnson		D	56	16:30	3	13	16	-12	26	1	0	0	63	4.8
Cam Atkinson		RW	27	15:23	7	7	14	1	14	1	Ö	Ö	66	10.6
Derek MacKenzie		C	66	10:30	7	7	14	4	40	1	2	2	61	11.5
Grant Clitsome		Ď	51	17:01	4	10	14	-6	24	1	0	1	74	5.4
*Samuel Pahlsson										-		-		
		C	61	15:02	2	9	11	-6	22	0	1	0	63	3.2
David Savard		D	31	16:34	2	8	10	0	16	1	0	0	34	5.9
Colton Gillies	MIN	С	37	9:09	0	2	2	-5	10	0	0	0	24	0.0
	CBJ		38	10:59	2	4	6	-4	25	0	0	0	24	8.3
	TOT		75	10:05	2	6	8	-9	35	0	0	0	48	4.2
John Moore		D	67	15:49	2	5	7	-23	8	0	0	0	64	3.1
Marc Methot		D	46	20:03	1	6	7	-11	24	0	0	0	42	2.4
Darryl Boyce	TOR	С	17	10:03	1	1	2	-3	16	0	0	1	12	8.3
, ,	CBJ		20	9:54	0	3	3	-5	19	0	0	0	13	0.0
	TOT		37	9:58	1	4	5	-8	35	Ö	Ö	1	25	4.0
Brett Lebda	101	D	30	16:28	i	3	4	-1	14	0	0	Ö	36	2.8
Jared Boll		RW	54	8:07	2	1	3	-8	126	0	0	0	35	5.7
Matt Calvert		LW	13	9:07	0	3	3	-5 -5	16	0	0	0	4	0.0
										_		_		
*Kris Russell		D	12	17:34	2	1	3	-1	13	0	0	0	20	10.0
Ryan Russell		LW	41	11:40	2	0	2	-7	2	0	0	0	39	5.1
Maksim Mayorov		LW	10	10:39	1	1	2	-3	2	0	0	0	9	11.1
Tomas Kubalik		RW	8	13:17	1	1	2	-3	6	0	0	0	8	12.5
Alexandre Giroux		LW	9	12:11	1	0	1	-2	8	0	0	0	18	5.6
Radek Martinek		D	7	19:26	1	0	1	-3	0	0	0	0	10	10.0
Cody Bass		С	14	9:05	0	1	1	0	32	0	0	0	13	0.0
Dalton Prout		D	5	11:47	0	0	0	1	0	0	0	0	2	0.0
Andrew Joudrey		Ċ	1	9:16	Ō	Ō	Ō	Ö	Ō	Ō	Ö	Ō	1	0.0
Kristian Huselius		LW	2	16:12	Ö	Ö	Ö	-2	2	Ö	Ö	Õ	2	0.0
Dane Byers		LW	8	8:05	Ö	0	0	Õ	29	0	0	Ö	8	0.0
Cody Goloubef		D		6:00	0	0	0	1	0	0	0	0	0	0.0
TOTAL C		U	1	0:00										
TOTALS			82		198	337	535		1035	49	7	25	2,454	8.1
GOALTENDERS			GP	MIN	W	L	OT	S0	GA	SA	SV	GAA	SV%	
Steve Mason			46	2,534	16	26	3	1	143	1355	1212	3.39	.894	
Curtis Sanford			36	1,983	10	18	4	1	86	971	885	2.60	.911	
Allen York			11	417	3	2	0	Ö	16	199	183	2.30	.920	
Shawn Hunwick			1	3	0	0	0	0	0	0	0	0	0.00	
TOTALS			82	4,937	29	46	7	2	245	2525	2280	2.98	.903	
			02	4,737	47	40	,	2	240	2323	2200	2.70	.703	
*Traded Player														

2011-12 SEASON NOTES

- Completed their 11th season in the National Hockey League with a 29-46-7 record (65 pts.), finishing fifth in the Central Division, 15th in the Western Conference and 30th in the NHL.
- After going 13-32-6 over the first 51 games of the season, the club improved to 16-14-1 over the final 31 games.
- Todd Richards was named interim head coach after Scott Arniel was relieved of his duties on Jan. 9 and led the club to an 18-21-2 record, including a 14-0-0 mark when taking a lead into the third period.
- Left wing Rick Nash tallied 30-29-59 in 82 games, leading the club in goals for the eighth-straight season and points for the fifth-straight season. He is one of only four players to record 30 goals in each of the past five seasons (Iginla, Kovalchuk, Ovechkin) and became the first Blue Jacket to play in 600 games with the club on Oct. 22 at Ottawa.
- Left wing R.J. Umberger registered 20-20-40 in 77 games to rank second on the club in goals and played the 500th game of his NHL career on Dec. 2 at Edmonton. He had his franchise record streak of 288-consecutive games played come to an end when he missed five games from Jan. 13-21 due to injury. The streak began on Oct. 10, 2008.
- Right wing Derek Dorsett collected 12-8-20 and 235 penalty minutes in 77 games to become one of only three players since 1996 to lead the NHL in penalty minutes and score 10 or more goals.

NATE													
1 1077 MAIR L 00-01-00 2-3 15-2.4 Hallschuk 0-5 2-3 15-31 Rinne/Masson 19-12-2-2-2-3 10-12-3 Normal Masson 19-12-2-3 10-12-3 Normal Masson 19-12-2-3 N	GM	DATE	OPPONENT	RESULT	RECORD	SCORE	CRIGOAL SCORERS	GWG	PP	PK	SF-SA	W/I GOALIF	ΔΤΤΝ
198 at MIN L 00-02-00 2-4 15.8 Mealey 0-6 2-6 4 3-12 Selectorn/Mason 7,000 at 10.10 VAN L 10.00-0-01 2-4 12.2 Selectorn/Mason 7,000 at 10.10 VAN L 10.00-0-01 2-4 12.2 Selectorn/Mason 1,000 at 10.10 VAN L 10.00-0-0-01 2-4 12.2 Selectorn/Mason 1,000 at 10.10 VAN L 10.00-0-0-01 2-4 12.2 Selectorn/Mason 1,000 at 10.10 VAN L 10.00-0-0-01 2-4 12.0 VAN L 10.00-0-0-0-0-0-0-0-0-0-0-0-0-0-0-0-0-0-													
1 0/18	2	10/8		L	00-02-00	2-4		Heatley	0-6	2-4	31-26	Backstrom/Mason	
10.715	3	10/10	VAN	L	00-03-00	2-3	13,22	Burrows	0-5	3-4	25-25	Schneider/Mason	9,187
10718	4												
7 1 10/21 a DET L 00-04-03 2-5 5-5 5-5 0.5													
1													
9 10/25 DET W 01-07-01 4-1 83/99-6-24s													
10 10 10 10 10 10 10 10													
11 11 11 11 11 12 12 13 13													
19.00													
13/19 Tork L 02-110-01 1-4 17 17 17 17 18 18 17 17							•						
11/5													
15													
11/12													
11/15													
11 11 11 11 12 13 12 13 12 13 12 13 12 13 12 13 13													
11/21	18	11/17	at BOS	SOL	03-13-02	1-2		Krejci	1-3	2-2	31-27	Rask/Sanford	
11/23	19	11/19	at NSH	OTW	04-13-02	4-3	7,22p,18p,21	Wisniewski	2-5	1-3	29-30	Sanford/Rinne	16,776
11/25						4-1	7,50,7p,61	Vermette					
11/27													
24 11/29 at VAN L 06-15-03 1-4 26s Boath 0-3 2-2 48-34 Schneider/Sanford 18,879													
25													
27													
27													
12/8													
271 271 272 273 274 275 277 275													
12/13													
12/15													
12/17 TBL L 09-19-04 2-3 18/p.61 Stamkos 1-5 3-3 28-28 Garon/Mason 16,108													
12/18 at STL							•						
12/12													
12/26													
12/29 at DAL W 10-22-05 4-1 01-32-05 2-4 2-6 Wideman 0-1													
18	36	12/27	CGY	SOL	09-22-05	1-2	16	Iginla	0-4	2-3	28-26	Kiprusoff/Mason	16,985
1/5	37			W		4-1	61,50,61,51						
40				L		2-4	4,26						
41 1/8 at ANA L 11-26-05 4-7 61,16p,22 Perry 1-3 3-5 18-37 Tarkki/Sanford 21,059 42 1/10 at CHI L 11-26-05 2-5 51,815 Brassard 0-1 1-1 32-35 Sanford/LaBarbera 41,119 44 1/14 SJS L 1-2 1-1 Marelan 1-1 32-35 Sanford/LaBarbera 41,119 44 1/17 EDM W 13-27-05 6-2 19,16p,24,15p MacRenzie 2-2 3-3 25-23 Sanford/Dubnyk 13,814 46 1/17 EDM W 13-28-06 2-3 25,6p Fitipler -3 3-4 19-31 Howard/Sanford 20,064 48 1/23 at NSH L 13-29-06 2-4 23,19 St. Louis 0-2 3-4 24-31 Howard/Sanford 20,064 48 1/23 at AS L 1-3 3-2-3 1-3													
Variable													
43 1/13 PHX W 12-26-05 4-3 33,61,251.6 Brassard 0-1 1-1 32-35 Sanford/LaBarbera 14,119 44 1/14 515 L 12-27-05 1-2 61 Markenzie 2-2 3-3 25-23 Sanford/Dubnyk 13,814 46 1/19 NSH L 13-28-05 0-3 Fit 0-3 1-2 38-25 Sanford/Dubnyk 13,814 46 1/19 NSH L 13-28-05 0-3 Fit 0-3 1-2 38-25 Sanford/Dubnyk 13,814 47 1/21 at DET SOL 13-28-06 2-3 25,6ρ Fit Fit 0-2 3-5 26-29 Rinne/Mason 14,234 48 1/23 at NSH L 13-29-06 1-4 61 Fis 0-2 3-5 26-29 Rinne/Mason 14,314 49 1/24 at TBL L 13-29-06 2-4 23,19 St. Louis 0-2 3-4 24-31 Garon/Sanford 16,859 50 1/31 at SJS L 13-31-06 0-6 - Markenzie 2-3 30-43 Niemi/Mason 17,552 51 2/1 at LAK L 13-32-06 2-3 15,9 Doughty 0-3 1-3 22-33 Quick/Sanford 18,185 52 2/3 at ANA OTW 14-32-06 3-2 16,7p,16 Brassard 1-4 4-5 21-35 Sanford/Backstrom 11,237 52 2/9 DAL L 15-33-06 2-4 22,61p Robids 2-3 3-3 28-35 Sanford/Masckstrom 11,237 54 2/9 DAL L 15-33-06 2-4 22,61p Robids 2-3 3-3 28-35 Sanford/Masckstrom 11,237 55 2/11 at MIN W 16-33-06 3-1 18,18p.21 Umberger 1-4 1-1 19-35 Mason/Backstrom 18,238 57 2/14 STL W 17-34-06 2-1 21p.15 Dorsett 1-4 1-1 2-3-2 3-2 Mason/Backstrom 18,248 58 2/19 DAL L 17-35-07 2-3 16p,61 Po,161,7p,58p,7 Carter 3-7 3-4 3-5 Mason/Varlamov 18,245 58 2/18 CHI L 18-35-07 2-4 61p,24 Milkin 1-2 2-2 3-2 3-2 Mason/Varlamov 13,236 59 2/19 DET L 18-35-07 2-4 61p,24 Maschenzie 3-7 3-4 2-2 3-2 3-2 Mason/Varlamov 13,236 60 2/21 SIS W 17-35-07 2-3 16p,61,7p,58p,7 Carter 3-7 3-4 3-5 4 3-5 4 3-5 4 3-5 4 60 3/6 PHX W 2-38-07 2-4 61p,24 Maschenzie 3-5 3-5 3-5 3-5													
44 1/1/4 SJS L 12-27-05 1-2 61 Marleau 0-2 4-5 26-33 Greiss/Sanford 16,5892 45 1/17 EDM W 13-27-05 4-2 1916p_24_15p MacKenzie 2-2 3-3 25-63 Sanford/Dubnyk 15,892 46 1/19 NSH L 13-28-05 0-3 - Firpt 0-3 1-2 38-25 Rinne/Mason 17,233 47 1/21 at DET SQL 13-28-06 2-3 25.6p Fippula 1-3 3-4 19-31 Howard/Sanford 20,066 48 1/23 at NSH L 13-30-06 1-4 61 Fisher 0-2 3-5 22-29 Rinne/Mason 14,310 49 1/24 at TBL L 13-30-06 2-4 23,19 St. Lusis 0-2 3-4 24-21 Garon/Sanford 16,889 50 1/21 at LK L 13-31-06 0-6 - Marleau 0-1 2-3 30-43 Niemi/Mason 14,310 51 2/1 at LK L 13-30-06 0-6 - Marleau 0-1 2-3 30-43 Niemi/Mason 16,889 50 2/3 at ANA 0TW 14-32-06 3-2 16,7p,16 Brassard 1-4 4-5 21-35 Sanford/Blackstrom 13,358 51 2/7 MiN W 15-32-06 3-1 58,50p,7 Vermette 1-7 2-2 37-29 Sanford/Blackstrom 11,337 54 2/9 DAL L 15-33-06 2-4 22p,61p Robidas 2-3 3-3 28-35 Lebtonen/Sanford 15,843 55 2/11 at MIN W 16-33-06 3-1 18,18p,21 Umberger 1-4 1-1 19-35 Mason/Backstrom 11,337 56 2/12 ANA L 16-33-06 3-5 51p,550p Rya 2-5 1-4 27-35 Mason/Backstrom 18,783 57 2/14 STL W 17-34-06 2-1 21p,15 Dorsett 1-4 1-1 19-35 Mason/Backstrom 18,783 58 2/18 CHI L 17-35-07 2-3 16p,61 CStpan 1-4 2-2 33-35 Ludinqvist/Mason 14,035 50 2/17 ANA L 18-33-06 3-5 51p,550p Rya 2-5 1-4 27-35 Mason/Walak 12,425 50 2/17 ANA L 18-33-06 3-5 51p,550p Rya 2-5 1-4 27-35 Mason/Walak 12,425 58 2/18 CHI L 17-35-07 2-3 16p,61 CStpan 1-4 2-2 33-35 Ludinqvist/Mason 18,200 50 2/19 at NYR OTL 17-35-07 2-3 16p,61 Nikitin 1-2 2-2 3-23 Mason/Walak 12,425 51 2/24 COL L 18-33-07 2-5 61p,245 Zetterberg 1-5 5-6 30-25 MacDonald/Sanford 14,333 57 3/3 at PHX W 2-38-07 2-2 61s,61s,61s,9 Nikitin 1-2 2-2 2-2 28-35 Mason/Walah 13,336 58 3/18 LK W 2-2-38-07 3-1 17,717 Johnson 0-2 1-3 36-38 Schneider/Mason 18,800 59 3/10 at STL L 2-2-30-07 1-5 611 Sh.p.61 Doseth 1-4 3-3 3-3 2-3 3-3 Mason/Walahov 13,336 50 3/11 at COL W 19-38-07 2-5 61p,24s Zetterberg 1-5 5-6 33-5 24-60 Mason/Mason 16,225 50 3/11 at COL W 2-4-43-07 5-1 22,18p,18,18,17 51 3/25 EDM L 2-4-4-07 0-3 -													
1/17													
46 1/19 NSH L 13-28-05 0-3 - Erat 0-3 1-2 38-25 Rinne/Mason 172.33 172 18 1													
47							17,10p,24,13p						
48 1/23 at NSH L 13-29-06 1-4 61 Fisher 0-2 3-5 26-29 Rinne/Mason 14/310 49 1/24 at TBL L 13-31-06 0-6 - Marleau 0-1 2-3 30-42 Niemi/Mason 17/562 51 2/1 at LAK L 13-31-06 0-6 - Doughty 0-3 1-3 22-33 Quick/Sanford 18/185 52 2/3 at ANA OTW 14-32-06 3-2 16,7p,16 Brassard 1-4 4-5 21-35 Sanford/Miller 13,585 53 2/7 MIN W 15-32-06 3-1 55,50p,7 Vermette 1-7 2-2 37-29 Sanford/Miller 13,585 54 2/9 DAL L 15-33-06 2-4 22p,61p Robidas 2-3 3-3 28-35 Lehtonen/Sanford 15,943 55 2/12 ANA L 16-34-06 3-5							- 25 An						
49 1/24 at TBL L 13-30-06 2-4 23,19 St. Louis 0-2 3-4 24-31 Garon/Sanford 16,859 50 1/31 at SJS L 13-31-06 0-6 - Marleau 1-1 2-3 30-43 30-43 Mismi/Mason 17,562 51 2/1 at LAK L 13-32-06 2-3 15,79-16 Brassard 1-3 22-33 Quick/Sanford 18,18 52 2/3 at ANA OTW 14-32-06 3-1 58,50p,7 Vermette 1-7 2-2 37-29 Sanford/Hiller 13,35 54 2/9 DAL L 15-33-06 2-4 22p,61p Robidas 2-3 3-3 28-35 Lehtonen/Sanford 15,749 55 2/11 AMA L 16-33-06 3-5 51p,550p Ryan 2-5 1-4 27-35 Hiller/Mason 11,237 56 2/12 ANA L 17-35-07 <t< td=""><td></td><td></td><td></td><td></td><td></td><td></td><td></td><td></td><td></td><td></td><td></td><td></td><td></td></t<>													
1/31													
52 2/3 at ANA OTW 14-32-06 3-2 16,7p,16 Brassard 1-4 4-5 21-35 Sanford/Hiller 13,358 53 2/7 MIN W 15-32-06 3-1 58,50p,7 Vermette 1-7 2-2 3-72-9 Sanford/Hiller 13,358 55 2/11 at MIN W 16-33-06 3-1 18,18p,21 Umberger 1-4 1-1 19-35 Heltonen/Sanford 15,943 56 2/12 ANA L 16-34-06 3-5 51p,5,50p Ryan 2-5 1-4 27-35 Hiller/Mason 14,955 57 2/14 STL W 17-35-06 1-6 16 Stalberg 0-1 2-2 24-28 Crawford/Mason 18,654 58 2/18 CHI L 17-35-07 2-3 16p,61 Stepan 1-4 2-2 23-35 Lundqvist/Mason 18,200 60 2/21 SJS W 18-35-07	50		at SJS	L		0-6	-	Marleau	0-1	2-3	30-43	Niemi/Mason	
53 2/7 MIN W 15-32-06 3-1 58,50p,7 Vermette 1-7 2-2 37-29 Sanford/Backstrom 11,237 55 2/11 at MIN W 16-33-06 3-1 18,18p,21 Umberger 1-4 1-1 19-35 Mason/Backstrom 18,958 56 2/12 ANA L 16-34-06 3-5 51p,5,50p Ryan 2-5 1-4 27-35 Hiller/Mason 14,033 57 2/14 STL W 17-34-06 2-1 21p,15 Dorsett 1-4 1-1 3-32 Mason/Halak 12,425 58 2/18 CHI L 17-35-06 1-6 16 Stalberg 0-1 2-2 34-28 Crawford/Mason 18,263+ 59 2/19 at NYR OTL 17-35-07 -3 16p,61 Stalberg 0-1 2-2 34-28 Crawford/Mason 18,63+ 61 2/24 COL L 18-35-07 <	51	2/1	at LAK	L	13-32-06	2-3	15,9	Doughty	0-3	1-3	22-33	Quick/Sanford	18,118
54 2/9 DAL L 15-33-06 2-4 22p, 61p Robidas 2-3 3-3 28-35 Lehtonen/Sanford 15,943 55 2/11 at MIN W 16-33-06 3-1 18,18p,21 Umberger 1-4 1-1 19-35 Mason/Backstrom 18,958 57 2/12 ANA L 16-34-06 3-5 51p,50p Ryan 2-5 1-4 27-735 Hiller/Mason 14,033 58 2/18 CHI L 17-35-06 1-6 16 Stalberg 0-1 2-2 23-35 Lundqvist/Mason 18,263 59 2/19 at NYR OTL 17-35-07 2-3 16p,61 Stepan 1-4 2-2 23-35 Lundqvist/Mason 18,200 60 2/21 SJS W 18-35-07 0-3 18,7p,61,7p,58p,7 Carter 3-7 3-4 35-41 Mason/Gardanon 18,602 61 2/26 at PIT L 18-36-07<								Brassard					
55 2/11 at MIN W 16-33-06 3-1 18,18p,21 Umberger 1-4 1-1 19-35 Mason/Backstrom 18,758 56 2/12 ANA L 16-34-06 3-5 51p,550p Ryan 2-5 1-4 27-35 Hiller/Mason 14,033 57 2/14 STL W 17-34-06 2-1 21p,15 Dorsett 1-4 1-1 33-32 Mason/Halak 12,425 58 2/18 CHI L 17-35-06 1-6 16 Stepan 1-4 2-2 34-28 Crawford/Mason 18,665 59 2/19 at NYR OTL 17-35-07 6-3 18,7p,61,7p,58p,7 Carter 3-7 3-4 35-41 Mason/Greiss 14,625 61 2/24 COL L 18-36-07 0-5 - Jones 0-4 1-1 28-25 Varlamov/Mason 16,925 63 2/28 DET L 18-37-07 2-0<				W									
56 2/12 ANA L 16-34-06 3-5 51p,5/50p Ryan 2-5 1-4 27-35 Hiller/Mason 14,033 57 2/14 STL W 17-34-06 2-1 21p,5/50p Dorsett 1-4 1-1 33-32 Mason/Halak 12,465+ 58 2/18 CHI L 17-35-06 1-6 16 Stalberg 0-1 2-2 34-28 Crawford/Mason 18,663+ 59 2/19 at NYR OTL 17-35-07 2-3 16p,61 Stepan 1-4 2-2 23-35 Lundqvist/Mason 18,200 60 2/24 COL L 18-35-07 0-5 - Jones 0-4 1-1 28-25 Varlamov/Mason 16,925 61 2/26 at PIT L 18-37-07 2-4 61s,22 Letang 0-2 3-5 MacDonald/Sanford 16,925 63 2/28 DET L 18-38-07 2-5 61p,24s </td <td>54</td> <td></td>	54												
57 2/14 STL W 17-34-06 2-1 21p,15 Dorsett 1-4 1-1 33-32 Mason/Halak 12,425 58 2/19 at NYR OTL 17-35-06 1-6 16 Stalberg 0-1 2-2 33-28 Crawford/Mason 18,630 60 2/21 SJS W 18-35-07 6-3 18,7p,61,7p,58p,7 Carter 3-7 3-4 35-41 Mason/Greiss 14,625 61 2/24 COL L 18-35-07 6-3 615,22 Letang 0-2 3-5 24-40 Thiessen/Sanford 18,622 63 2/28 DET L 18-38-07 2-5 61p,24s Zetterberg 1-5 5-6 30-25 MacDonald/Sanford 14,333 65 3/3 at PHX W 20-38-07 5-2 61p,61p,61s Nikitin 0-4 3-4 26-32 Mason/Smith 13,579 66 3/6 PHX W 21-38-07													
58 2/18 CHI L 17-35-06 1-6 16 Stalberg 0-1 2-2 34-28 Crawford/Mason 18,663+59 59 2/19 at NYR OTL 17-35-07 2-3 16p,61,7p,58p,7 Carter 3-7 3-4 35-41 Mason/Greiss 14,625 60 2/24 COL L 18-36-07 0-5 - Jones 0-4 1-1 28-25 Varlamov/Mason 16,925 61 2/26 at PIT L 18-37-07 2-4 61s,22 Letang 0-2 3-5 24-40 Thiessen/Sanford 18,602 63 2/28 DET L 18-37-07 2-5 61p,24s Zetterberg 1-5 5-6 30-25 MacDonald/Sanford 14,333 64 3/1 at COL W 19-38-07 2-2 6p,51 Nikitin 1-2 2-2 28-33 Mason/Smith 13,579 65 3/3 at PHX W 21-38-07													
59 2/19 at NYR OTL 17-35-07 2-3 16p,61 Stepan 1-4 2-2 23-35 Lundqvist/Mason 18,200 60 2/21 SJS W 18-35-07 6-3 18,7p,61,7p,58p,7 Carter 3-7 3-4 35-41 Mason/Greiss 14,625 61 2/26 at PIT L 18-36-07 0-5 - Jones 0-4 1-1 28-25 Varlamov/Mason 16,925 62 2/26 at PIT L 18-38-07 2-5 61p,24s Zetterberg 1-5 5-6 30-25 MacDonald/Sanford 18,602 64 3/1 at COL W 19-38-07 2-0 6p,51 Nikitin 1-2 2-2 28-33 Mason/Sanford 14,333 65 3/3 at PHX W 20-38-07 3-1 17,7,17 J. Johnson 0-5 1-1 36-32 Mason/Sanford 14,306 68 3/10 at STL L 22-39-													
60 2/21 SJS W 18-35-07 6-3 18,7p,61,7p,58p,7 Carter 3-7 3-4 35-41 Mason/Greiss 14,625 61 2/24 COL L 18-36-07 0-5 Jones 0-4 1-1 28-25 Varlamov/Mason 16,726 62 2/26 at PIT L 18-37-07 2-4 61s,22 Letang 0-2 3-5 24-40 Thiessen/Sanford 18,602 63 2/28 DET L 18-38-07 2-5 61p,24s Zetterberg 1-5 5-6 30-25 MacDonald/Sanford 14,333 64 3/1 at COL W 19-38-07 2-2 61p,616,616,9 Nikitin 0-4 3-4 26-32 Mason/Namov 13,236 65 3/6 PHX W 21-38-07 3-2 18,724 MacKenzie 0-3 5-5 32-40 Mason/Bernier 10,915 67 3/8 LAK W 22-38-07 3-1													
61 2/24 COL L 18-36-07 0-5 - Jones 0-4 1-1 28-25 Varlamov/Mason 16,925 62 2/26 at PIT L 18-37-07 2-4 61s,22 Letang 0-2 3-5 24-40 Thiessen/Sanford 18,602 64 3/1 at COL W 19-38-07 2-0 6p,51 Nikitin 1-2 2-2 28-33 Mason/Varlamov 13,236 65 3/3 at PHX W 20-38-07 5-2 61s,61,6,16,9 Nikitin 0-4 3-4 26-32 Mason/Smith 13,579 66 3/6 PHX W 21-38-07 3-2 18,724 MacKenzie 0-3 5-5 32-40 Mason/Smith 13,579 67 3/8 LAK W 22-38-07 3-1 17,717 J. Johnson 0-5 1-1 36-30 Mason/Bernier 10,915 68 3/10 at STL L 22-39-07 1-4 13 Stewart 0-4 4-6 22-29 Elliott/Sanford 19,150 <td></td>													
62 2/26 at PIT L 18-37-07 2-4 61s,22 Letang 0-2 3-5 24-00 Thiessen/Sanford 18,602 63 2/28 DET L 18-38-07 2-5 61p,24s Zetterberg 1-5 5-6 30-25 MacDonald/Sanford 14,333 64 3/1 at COL W 19-38-07 2-0 6p,51 Nikitin 1-2 2-2 28-33 Mason/Varlamov 13,236 65 3/3 at PHX W 20-38-07 5-2 61s,61,6,16,9 Nikitin 0-4 3-4 26-32 Mason/Smith 13,579 66 3/6 PHX W 21-38-07 3-2 18,7,24 MacKenzie 0-3 5-5 32-40 Mason/Bernier 14,306 67 3/8 LAK W 22-38-07 3-1 17,717 J. Johnson 0-5 1-1 36-30 Mason/Bernier 14,306 68 3/11 STL L 22-40-07							-						
63							61s,22						
64 3/1 at COL W 19-38-07 2-0 6p,51 Nikitin 1-2 2-2 28-33 Mason/Varlamov 13,236 65 3/3 at PHX W 20-38-07 5-2 61s,61,6,16,9 Nikitin 0-4 3-4 26-32 Mason/Smith 13,579 66 3/6 PHX W 21-38-07 3-2 18,7,24 MacKenzie 0-3 5-5 32-40 Mason/Smith 13,579 67 3/8 LAK W 22-38-07 3-1 17,7,17 J. Johnson 0-5 1-1 36-30 Mason/Bernier 14,306 68 3/10 at STL L 22-39-07 1-4 13 Stewart 0-4 4-6 22-29 Elliott/Sanford 19,150 69 3/11 STL L 22-40-07 1-2 17 Perron 0-8 4-4 34-26 Halak/Sanford 14,969 70 3/14 at EDM L 22-41-07 0-3 - Nugent-Hopkins 0-4 3-4 22-27 Dubnyk/Sanford 16,839 71 3/17 at VAN L 22-42-07 3-4 22,7,21 D. Sedin 0-2 1-3 36-38 Schneider/Mason 18,890 72 3/18 at CGY SOW 23-42-07 2-1 6,13x Atkinson 0-2 4-4 18-31 Mason/Kiprusoff 19,289 73 3/20 CHI L 23-43-07 1-5 61 Sharp 0-2 0-2 25-27 Crawford/Mason 15,311 74 3/23 CAR W 24-43-07 5-1 22,18p,18,18,17 Umberger 1-3 5-5 26-40 Mason/Ward 15,085 76 3/25 EDM L 24-45-07 3-6 17,61,16p Eager 1-6 3-4 32-38 Dubnyk/Mason 12,295 76 3/26 at DET L 24-45-07 2-7 17,61 Holmstrom 0-4 4-6 26-39 Conklin/Mason 20,066 77 3/28 DET W 25-45-07 4-1 18,6p,6,18 Nikitin 1-5 3-3 29-31 York/Conklin 12,432 78 3/31 at STL W 27-45-07 5-2 40,18,18,15p,22 Umberger 2-8 5-5 33-36 York/Halak 19,150 81 4/5 at COL W 28-46-07 5-2 13,61,61p,13,13 Nash 1-3 2-3 28-37 Mason/Varlamov 15,610										5-6			
66 3/6 PHX W 21-38-07 3-2 18,7,24 MacKenzie 0-3 5-5 32-40 Mason/LaBarbera 10,915 67 3/8 LAK W 22-38-07 3-1 17,7,17 J. Johnson 0-5 1-1 36-30 Mason/Bernier 14,306 68 3/10 at STL L 22-39-07 1-4 13 Stewart 0-4 4-6 22-29 Elliott/Sanford 19,150 69 3/14 STL L 22-40-07 1-2 17 Perron 0-8 4-4 34-26 Halak/Sanford 14,969 70 3/14 at EDM L 22-41-07 0-3 - Nugent-Hopkins 0-4 3-4 32-26 Halak/Sanford 14,969 71 3/17 at VAN L 22-42-07 3-4 22,7,21 D. Sedin 0-2 1-3 36-38 Schneider/Mason 18,890 72 3/18 at CGY SOW 23-42-07	64	3/1	at COL	W	19-38-07	2-0	6p,51	Nikitin	1-2	2-2	28-33	Mason/Varlamov	
67 3/8 LAK W 22-38-07 3-1 17,7,17 J. Johnson 0-5 1-1 36-30 Mason/Bernier 14,306 68 3/10 at STL L 22-39-07 1-4 13 Stewart 0-4 4-6 22-29 Elliott/Sanford 19,150 69 3/11 STL L 22-40-07 1-2 17 Perron 0-8 4-6 42-27 Dubnyk/Sanford 14,969 70 3/14 at EDM L 22-41-07 0-3 - Nugent-Hopkins 0-4 3-4 22-27 Dubnyk/Sanford 16,839 71 3/17 at VAN L 22-42-07 3-4 22,7,21 D. Sedin 0-2 1-3 36-38 Schneider/Mason 18,890 72 3/18 at CGY SOW 23-42-07 2-1 6,13x Atkinson 0-2 4-4 18-31 Mason/Kiprusoff 19,289 73 3/20 CHI L 23-43-07 1-5 61 Sharp 0-2 0-2 25-27 Crawford/Mason 15,311 74 3/23 CAR W 24-43-07 5-1 22,18p,18,18,17 Umberger 1-3 5-5 26-40 Mason/Ward 15,085 75 3/25 EDM L 24-44-07 3-6 17,61,16p Eager 1-6 3-4 32-38 Dubnyk/Mason 12,295 76 3/26 at DET L 24-45-07 2-7 17,61 Holmstrom 0-4 4-6 26-39 Conklin/Mason 20,066 77 3/28 DET W 25-45-07 4-2 22,15,16,18 Brassard 0-3 2-4 31-31 York/Conklin 12,432 78 3/30 FLA W 26-45-07 4-1 18,6p,6,18 Nikitin 1-5 3-3 29-31 York/Theodore 17,994 79 3/31 at STL W 27-45-07 5-2 40,18,18p,15p,22 Umberger 2-8 5-5 33-6 SmityYork 13,263 81 4/5 at COL W 28-46-07 5-2 13,61,61p,13,13 Nash 1-3 2-3 28-37 Mason/Varlamov 15,610	65	3/3	at PHX	W	20-38-07	5-2	61s,61,6,16,9	Nikitin	0-4	3-4	26-32	Mason/Smith	
68 3/10 at STL L 22-39-07 1-4 13 Stewart 0-4 4-6 22-29 Elliott/Sanford 19,150 69 3/11 STL L 22-40-07 1-2 17 Perron 0-8 4-4 34-26 Halak/Sanford 14,969 70 3/14 at EDM L 22-41-07 0-3 - Nugent-Hopkins 0-4 3-4 22-27 Dubnyk/Sanford 16,839 71 3/17 at VAN L 22-42-07 3-4 22,7,21 D. Sedin 0-2 1-3 36-38 Schneider/Mason 18,890 72 3/18 at CGY SOW 23-42-07 2-1 6,13x Atkinson 0-2 4-4 18-31 Mason/Kiprusoff 19,289 73 3/20 CHI L 23-43-07 1-5 61 Sharp 0-2 0-2 25-27 Crawford/Mason 15,311 74 3/23 CAR W 24-43-07 5-1 22,18p,18,18,17 Umberger 1-3 5-5 26-40 Mason/Ward 15,085 75 3/25 EDM L 24-44-07 3-6 17,61,16p Eager 1-6 3-4 32-38 Dubnyk/Mason 12,295 76 3/26 at DET L 24-44-07 3-6 17,61,16p Eager 1-6 3-4 32-38 Dubnyk/Mason 20,066 77 3/28 DET W 25-45-07 4-2 22,15,16,18 Brassard 0-3 2-4 31-31 York/Conklin 12,432 78 3/30 FLA W 26-45-07 4-1 18,6p,6,18 Nikitin 1-5 3-3 29-31 York/Theodore 17,994 79 3/31 at STL W 27-45-07 5-2 40,18,18p,15p,22 Umberger 2-8 5-5 33-36 York/Halak 19,150 81 4/5 at COL W 28-46-07 5-2 13,61,61p,13,13 Nash 1-3 2-3 28-37 Mason/Varlamov 15,610													
69 3/11 STL L 22-40-07 1-2 17 Perron 0-8 4-4 34-26 Halak/Sanford 14,969 70 3/14 at EDM L 22-41-07 0-3 - Nugent-Hopkins 0-4 3-4 22-27 Dubnyk/Sanford 16,839 71 3/17 at VAN L 22-42-07 3-4 22,721 D. Sedin 0-2 1-3 36-38 Schneider/Mason 18,890 72 3/18 at CGY SOW 23-42-07 2-1 6,13x Atkinson 0-2 4-4 18-31 Mason/Kiprusoff 19,289 73 3/20 CHI L 23-43-07 1-5 61 Sharp 0-2 4-2 25-27 Crawford/Mason 15,311 74 3/23 CAR W 24-44-07 3-6 17,61,16p Eager 1-6 3-4 32-38 Dubnyk/Mason 12,295 75 3/26 at DET L 24-45-07 2													
70 3/14 at EDM L 22-41-07 0-3 - Nugent-Hopkins 0-4 3-4 22-27 Dubnyk/Sanford 16,839 71 3/17 at VAN L 22-42-07 3-4 22,7,21 D. Sedin 0-2 1-3 36-38 Schneider/Mason 18,890 72 3/18 at CGY SOW 23-42-07 2-1 6,13x Atkinson 0-2 4-4 18-31 Mason/Kiprusoff 19,289 73 3/20 CHI L 23-43-07 1-5 61 Sharp 0-2 0-2 25-27 Crawford/Mason 15,311 74 3/23 CAR W 24-43-07 5-1 22,18p,18,18,17 Umberger 1-3 5-5 26-40 Mason/Ward 15,085 75 3/25 EDM L 24-44-07 3-6 17,61,16p Eager 1-6 3-4 32-38 Dubnyk/Mason 12,295 76 3/26 at DET L 24-45-07													
71 3/17 at VAN L 22-42-07 3-4 22,7,21 D. Sedin 0-2 1-3 36-38 Schneider/Mason 18,890 72 3/18 at CGY SOW 23-42-07 2-1 6,13x Atkinson 0-2 4-4 18-31 Mason/Kiprusoff 19,289 73 3/20 CHI L 23-43-07 1-5 61 Sharp 0-2 0-2 25-27 Crawford/Mason 15,311 74 3/23 CAR W 24-43-07 5-1 22,18p,18,18,17 Umberger 1-3 5-5 26-40 Mason/Ward 15,085 75 3/25 EDM L 24-44-07 3-6 17,61,16p Eager 1-6 3-4 32-38 Dubnyk/Mason 12,295 76 3/26 at DET L 24-45-07 2-7 17,61 Holmstrom 0-4 4-6 26-39 Conklin/Mason 20,066 77 3/28 DET W 25-45-07 4-2 22,15,16,18 Brassard 0-3 2-4 31-31 York/Conklin 12,432 78 3/30 FLA W 26-45-07 4-1 18,6p,6,18 Nikitin 1-5 3-3 29-31 York/Theodore 17,994 79 3/31 at STL W 27-45-07 5-2 40,18,18p,15p,22 Umberger 2-8 5-5 33-36 York/Halak 19,150 80 4/3 at PHX L 27-46-07 0-2 - Gordon 0-7 1-1 54-22 Smith/York 13,263 81 4/5 at COL W 28-46-07 5-2 13,61,61p,13,13 Nash 1-3 2-3 28-37 Mason/Varlamov 15,610							17						
72 3/18 at CGY SOW 23-42-07 2-1 6,13x Atkinson 0-2 4-4 18-31 Mason/Kiprusoff 19,289 73 3/20 CHI L 23-43-07 1-5 61 Sharp 0-2 0-2 25-27 Crawford/Mason 15,311 74 3/23 CAR W 24-43-07 5-1 22,18p,18,18,17 Umberger 1-3 5-5 26-40 Mason/Ward 15,081 75 3/25 EDM L 24-44-07 3-6 17,61,16p Eager 1-6 3-4 32-38 Dubnyk/Mason 12,295 76 3/26 at DET L 24-45-07 2-7 17,61 Holmstrom 0-4 4-6 26-39 Conklin/Mason 20,066 77 3/28 DET W 25-45-07 4-2 22,15,16,18 Brassard 0-3 2-4 31-31 York/Conklin 12,432 78 3/30 FLA W 26-45-07							- 22 7 21						
73 3/20 CHI L 23-43-07 1-5 61 Sharp 0-2 0-2 25-27 Crawford/Mason 15,311 74 3/23 CAR W 24-43-07 5-1 22,18p,18,18,17 Umberger 1-3 5-5 26-40 Mason/Ward 15,085 75 3/25 EDM L 24-44-07 3-6 17,61,16p Eager 1-6 3-4 32-38 Dubnyk/Mason 12,295 76 3/26 at DET L 24-45-07 2-7 17,61 Holmstrom 0-4 4-6 26-39 Conklin/Mason 20,066 77 3/28 DET W 25-45-07 4-2 22,15,16,18 Brassard 0-3 2-4 31-31 York/Conklin 12,432 78 3/30 FLA W 26-45-07 4-1 18,6p,6,18 Nikitin 1-5 3-3 29-31 York/Theodore 17,994 79 3/31 at STL W 27-45-07 5-2 40,18,18p,15p,22 Umberger 2-8 5-5 33-36 York/Halak 19,150 80 4/3 at PHX L 27-46-07 0-2 - Gordon 0-7 1-1 54-22 Smith/York 13,263 81 4/5 at COL W 28-46-07 5-2 13,61,61p,13,13 Nash 1-3 2-3 28-37 Mason/Varlamov 15,610													
74 3/23 CAR W 24-43-07 5-1 22,18p,18,18,17 Umberger 1-3 5-5 26-40 Mason/Ward 15,085 75 3/25 EDM L 24-44-07 3-6 17,61,16p Eager 1-6 3-4 32-38 Dubnyk/Mason 12,295 76 3/26 at DET L 24-45-07 2-7 17,61 Holmstrom 0-4 4-6 26-39 Conklin/Mason 20,066 77 3/28 DET W 25-45-07 4-2 22,15,16,18 Brassard 0-3 2-4 31-31 York/Conklin 12,432 78 3/30 FLA W 26-45-07 4-1 18,6p,6,18 Nikitin 1-5 3-3 29-31 York/Theodore 17,994 79 3/31 at STL W 27-45-07 5-2 40,18,18p,15p,22 Umberger 2-8 5-5 33-36 York/Theodore 17,994 80 4/3 at PHX L 27-													
75 3/25 EDM L 24-44-07 3-6 17,61,16p Eager 1-6 3-4 32-38 Dubnyk/Mason 12,295 76 3/26 at DET L 24-45-07 2-7 17,61 Holmstrom 0-4 4-6 26-39 Conklin/Mason 20,066 77 3/28 DET W 25-45-07 4-2 22,15,16,18 Brassard 0-3 2-4 31-31 York/Conklin 12,432 78 3/30 FLA W 26-45-07 4-1 18,6p,6,18 Nikitin 1-5 3-3 29-31 York/Theodore 17,994 79 3/31 at STL W 27-45-07 5-2 40,18,18p,15p,22 Umberger 2-8 5-5 33-36 York/Halak 19,150 80 4/3 at PHX L 27-46-07 0-2 - Gordon 0-7 1-1 54-22 Smith/York 13,263 81 4/5 at COL W 28-46-07 5-2 13,61,61p,13,13 Nash 1-3 2-3 28-37 Mason/Varlamov 15,610													
76 3/26 at DET L 24-45-07 2-7 17,61 Holmstrom 0-4 4-6 26-39 Conklin/Mason 20,066 77 3/28 DET W 25-45-07 4-2 22,15,16,18 Brassard 0-3 2-4 31-31 York/Conklin 12,432 78 3/30 FLA W 26-45-07 4-1 18,6p,6,18 Nikitin 1-5 3-3 29-31 York/Theodore 17,994 79 3/31 at STL W 27-45-07 5-2 40,18,18p,15p,22 Umberger 2-8 5-5 33-36 York/Halak 19,150 80 4/3 at PHX L 27-46-07 0-2 - Gordon 0-7 1-1 54-22 Smith/York 13,263 81 4/5 at COL W 28-46-07 5-2 13,61,61p,13,13 Nash 1-3 2-3 28-37 Mason/Varlamov 15,610								•					
77 3/28 DET W 25-45-07 4-2 22,15,16,18 Brassard 0-3 2-4 31-31 York/Conklin 12,432 78 3/30 FLA W 26-45-07 4-1 18,6p,6,18 Nikitin 1-5 3-3 29-31 York/Theodore 17,994 79 3/31 at STL W 27-45-07 5-2 40,18,18p,15p,22 Umberger 2-8 5-5 33-36 York/Halak 19,150 80 4/3 at PHX L 27-46-07 0-2 - Gordon 0-7 1-1 54-22 Smith/York 13,263 81 4/5 at COL W 28-46-07 5-2 13,61,61p,13,13 Nash 1-3 2-3 28-37 Mason/Varlamov 15,610													
78 3/30 FLA W 26-45-07 4-1 18,6p,6,18 Nikitin 1-5 3-3 29-31 York/Theodore 17,994 79 3/31 at STL W 27-45-07 5-2 40,18,18p,15p,22 Umberger 2-8 5-5 33-36 York/Halak 19,150 80 4/3 at PHX L 27-46-07 0-2 - Gordon 0-7 1-1 54-22 Smith/York 13,263 81 4/5 at COL W 28-46-07 5-2 13,61,61p,13,13 Nash 1-3 2-3 28-37 Mason/Varlamov 15,610													
79 3/31 at STL W 27-45-07 5-2 40,18,18p,15p,22 Umberger 2-8 5-5 33-36 York/Halak 19,150 80 4/3 at PHX L 27-46-07 0-2 - Gordon 0-7 1-1 54-22 Smith/York 13,263 81 4/5 at COL W 28-46-07 5-2 13,61,61p,13,13 Nash 1-3 2-3 28-37 Mason/Varlamov 15,610													
81 4/5 at COL W 28-46-07 5-2 13,61,61p,13,13 Nash 1-3 2-3 28-37 Mason/Varlamov 15,610	79	3/31	at STL		27-45-07	5-2		Umberger	2-8		33-36	York/Halak	19,150
							-						
8Z 4/7 NYI W 29-46-07 7-3 61,13,18,21p,13p,7,22 Wisniewski 2-3 2-2 37-38 Mason/Montoya 17,652													
	82	4/7	NYI	W	27-46-U7	7-3	o1,13,18,27p,13p,7,22	wisniewski	Z-3	2-2	37-38	mason/Montoya	17,652

⁺ Home Sellout

2010-11 FINAL STATISTICS

PLAYERS	POS		GP	TOI	G	A	P	+/-	PIM	PP	SH	GW	S	S %
Rick Nash	LW		75	18:55	32	34	66	2	34	6	0	7	305	10.5
R.J. Umberger	LW		82	19:12	25	32	57	3	38	8	3	3	220	11.4
Antoine Vermette	C		82	18:48	19	28	47	0	60	3	1	3	183	10.4
Derick Brassard	C		74	17:01	17	30	47	-11	55	6	0	3	183	9.3
Jakub Voracek	RW		80	16:58	14	32	46	-3	26	2	0	2	183	7.7
Fedor Tyutin	D		80	22:41	7	20	27	-12	32	1	0	0	128	5.5
Kristian Huselius	LW		39	16:22	14	9	23	-17	10	6	0	1	94	14.9
Derek MacKenzie	C		63	10:50	9	14	23	14	22	0	1	1	76	11.8
Kris Russell	D		73	17:31	5	18	23	-9	37	1	0	0	88	5.7
Matt Calvert	LW		42	11:05	11	9	20	3	12	3	0	1	50	22.0
Samuel Pahlsson	C		82	15:20	7	13	20	-13	30	0	1	1	108	6.5
Jan Hejda	D		77	21:07	5	15	20	-6	28	0	0	0	79	6.3
Grant Clitsome	D		31	21:16	4	15	19	2	16	2	0	0	50	8.0
Anton Stralman	D		51	19:44	1	17	18	-11	22	1	0	1	80	1.3
Derek Dorsett	RW		76	13:12	4	13	17	-15	184	0	0	0	112	3.6
Chris Clark	RW		53	14:38	5	10	15	-3	38	2	0	0	83	6.0
Marc Methot	D		74	19:53	0	15	15	2	58	0	0	0	58	0.0
Jared Boll	RW		73	7:40	7	5	12	-2	182	0	0	2	66	10.6
Kyle Wilson	C		32	10:38	4	7	11	-3	12	0	0	0	38	10.5
*Rostislav Klesla	D		45	19:18	3	7	10	10	26	0	0	0	45	6.7
Andrew Murray	C	-	29	11:22	4	4	8	2	4	0	0	1	48	8.3
Scottie Upshall	RW	PHX	61	13:26	16	11	27	5	42	2	0	2	144	11.1
		CBJ	21	15:45	6	1	7	-12	10	0	0	0	47	12.8
No. 1	1347	TOT	82	14:02	22	12	34	-7	52	2	0	2	191	11.5
Nikita Filatov	LW		23	12:19	0	7	7	3	8	0	0	0	31	0.0
Mike Commodore	D		20	18:33	2	4	6	-8	44	0	0	2	32	6.3
Ethan Moreau	LW	DUV	37	12:28	1	5	6	-9	24	0	0	1	56	1.8
Sami Lepisto	D	PHX	51	16:38	4	7	11	7	37	0	0	0	31	12.9
		CBJ	19	20:01	0	5 12	5	3	18	0	0	0	25	0.0
** 6 11	1347	TOT	70	17:33	4		16	10	55	0	0 0	0	56 7	7.1
*Tom Sestito	LW		9	9:31	2	2	4	-4	40	1	_	0 0	-	28.6
Tomas Kubalik	RW		4	14:45	0	2	2 1	-3 0	0 0	0 0	0 0	0	5	0.0
Maksim Mayorov	LW D	BUF	5	8:42 13:02	1 1	0	3	-	u 12	0	0	0	3 20	33.3 5.0
Craig Rivet	U	CBJ	23			2	3 1	-5 -7		0	0	0		
	тот	CBJ	14	17:21	1	0	=	=	23	-	_	0	13	7.7
Miak Halalan	TOT D		37	14:40	2 0	2 0	4 0	-12	35 0	0 0	0 0	0	33	6.1
Nick Holden Mike Blunden	RW		5 1	17:11 10:31	0	0	0	0 -1	0	0	0	0	6 2	0.0 0.0
*Nate Guenin			-	14:47	0	0	0	=	2	0	0	0	2	
	D D		3	11:28	0	0	0	-3 0	0	0	0	0	0	0.0 0.0
John Moore	U		2	11:28	-	-	_	U	_	-		_	_	
TOTALS			82		210	373	583		1127	42	6	29	2506	11.9
GOALTENDERS			GP	MIN	W	L	OT	S0	GA	SA	SV	GAA	SV%	
Steve Mason			54	3,027	24	21	7	3	153	1541	1388	3.03	.901	
Mathieu Garon			36	1,938	10	14	6	3	88	887	799	2.72	.901	
David LeNeveu			1	20	0	0	0	0	2	12	10	6.00	.833	
TOTALS *Traded Player			82	4,985	34	35	13	6	243	2440	2197	2.92	.900	

2010-11 SEASON NOTES

- Completed 10th NHL season with a 34-35-13 record (81 pts.), finishing fifth in the Central Division, 13th in the Western Conference and 24th in the NHL.
- Opened the season playing two games against the San Jose Sharks at Ericsson Globe Arena in Stockholm, Sweden as a part of NHL Premiere.
- Columbus had the best start in franchise history, posting a 14-6-0 mark in the first 20 games (previous best was a 12-6-2 record in 2009-10).
- The 14-8-0 record in October and November marked the highest winning percentage (.636) for the first two months of the season in club history (previous best was 13-9-4, .591 winning percentage in 2009-10)
- Left wing Rick Nash collected 32-34-66 in 75 games to lead the club in goals for the seventh-straight season and points for the fourth-straight season. He ranked sixth in the NHL in shots, 12th-T in game-winning goals and 14th-T in goals. He was selected to play in his fifth-consecutive All-Star Game and recorded a goal and an assist for Team Staal in an 11-10 loss.
- Left wing R.J. Umberger, center Samuel Pahlsson and center Antoine Vermette were the only Blue Jackets to play in all 82 games. Umberger set career highs in points, while setting franchise records with assists in eight-straight games from Nov. 10-26 (8a) and points in 10-straight games from Nov. 10-Dec. 1 (3q, 10a).
- Left wing Matt Calvert became the second Blue Jackets rookie to register a hat trick with three goals on Feb. 25 vs. Phoenix.

014	DATE	ODDONENT	DECIU T	DECORD	COORE	00100110000000	01110		DIC	CE C4	W/I 00411E	A TTM
GM 1	DATE 10/8	OPPONENT SJS	RESULT L	RECORD 00-01-00	SCORE 2-3	CBJ GOAL SCORERS 20p,18	GWG Couture	PP 1-7	PK 4-6	SF-SA 32-28	W/L GOALIE Niemi/Mason	ATTN 11,324
2	10/8	at SJS	OTW	01-01-00	2-3 3-2	61,20p,19	Moreau	1-7	4-8 6-8	25-35	Mason/Nittymaki	9,537
3	10/15	CHI	L	01-01-00	3-2 2-5	18s,20	Sharp	0-4	2-2	32-40	Turco/Mason	18,305+
4	10/13	at MIN	W	02-02-00	3-2	15,24,18s	Umberger	0-4	4-5	25-23	Garon/Backstrom	17,336
5	10/10	ANA	w	03-02-00	3-2	24,61,61	Nash	0-3	5-5	22-32	Mason/Hiller	9,802
6	10/22	CGY	Ë	03-03-00	2-6	15,35	Bourque	0-4	6-6	22-23	Karlsson/Mason	10,784
7	10/23	at CHI	w	04-03-00	3-2	16,18p,50	Vermette	1-4	2-3	40-32	Mason/Crawford	21,265
8	10/25	PHI	w	05-03-00	2-1	25,16p	Brassard	1-4	2-2	25-29	Garon/Boucher	11,727
9	10/28	EDM	SOW	06-03-00	3-2	26,25,61x	Nash	0-7	4-5	41-27	Mason/Dubnyk	9,128
10	10/30	at COL	L	06-04-00	1-5	16p	Stewart	1-3	5-6	34-31	Budaj/Mason	13,017
11	11/2	MTL	w	07-04-00	3-0	61,16p,25	Nash	1-3	3-3	24-29	Garon/Price	10,466
12	11/4	at ATL	W	08-04-00	3-0	16,93,18	Brassard	0-1	2-2	42-25	Garon/Pavelec	8,461
13	11/6	MIN	Ë	08-05-00	2-3	61,25	Clutterbuck	0-4	2-4	37-24	Theodore/Garon	13,457
14	11/10	STL	w	09-05-00	8-1	93,40,61,93,71,18,71,50	Boll	0-4	3-3	35-30	Mason/Halak	10,265
15	11/12	COL	Ľ	09-06-00	1-5	50	Mauldin	0-3	2-2	29-29	Budai/Mason	13,594
16	11/17	at LAK	w	10-06-00	5-3	17,97,40,61,61	Nash	0-4	2-3	26-36	Mason/Quick	18,118
17	11/19	at ANA	W	11-06-00	4-3	61,71p,93,22	Commodore	1-3	3-4	29-50	Mason/Hiller	13,667
18	11/20	at SJS	W	12-06-00	3-0	61p,61,61	Nash	1-4	5-5	27-35	Garon/Nittymaki	17,562
19	11/22	NSH	W	13-06-00	2-0	22,61	Commodore	0-5	4-4	30-27	Mason/Rinne	10,095
20	11/24	at NYI	OTW	14-06-00	4-3	50p,71,18,93	Voracek	1-4	2-2	38-24	Garon/DiPietro	8,652
21	11/26	DET	L	14-07-00	1-2	50	Filppula	0-5	2-3	35-32	Howard/Mason	18,391+
22	11/28	at DET	L	14-08-00	2-4	16,18p	Filppula	1-7	5-5	29-42	Howard/Mason	18,860
23	12/1	NSH	SOL	14-08-01	3-4	50,10,50	Sullivan	0-4	5-5	31-29	Rinne/Mason	9,892
24	12/3	at BUF	L	14-09-01	0-5	= ' '	Hecht	0-6	3-6	19-37	Miller/Garon	18,529
25	12/4	PIT	L	14-10-01	2-7	26,71p	Martin	1-5	1-4	23-35	Fleury/Mason	19,143+
26	12/6	DAL	SOW	15-10-01	3-2	10,61p,25x	Wilson	1-3	4-4	29-18	Garon/Lehtonen	10,932
27	12/9	at STL	L	15-11-01	1-4	35	McClement	0-8	0-3	28-24	Halak/Garon	19,150
28	12/11	NYR	W	16-11-01	3-1	50p,61,61	Nash	1-2	4-5	23-33	Mason/Lundqvist	15,780
29	12/13	at CGY	OTL	16-11-02	2-3	50s,61p	Iginla	1-1	3-3	24-25	Kiprusoff/Garon	19,289
30	12/15	at VAN	OTL	16-11-03	2-3	16,23p	Kesler	1-3	4-5	30-30	Luongo/Garon	18,860
31	12/16	at EDM	L	16-12-03	3-6	20,20p,20	Eberle	1-3	3-4	40-36	Khabibulin/Mason	16,839
32	12/18	DAL	L	16-13-03	1-2	51	Richards	0-5	5-6	36-23	Lehtonen/Garon	13,973
33	12/21	CGY	W	17-13-03	3-1	93,40,97	Boll	0-3	3-4	37-30	Garon/Karlsson	12,443
34	12/23	VAN	L	17-14-03	3-7	18,18,23	D. Sedin	0-1	4-5	27-30	Schneider/Garon	12,159
35	12/26	at CHI	L	17-15-03	1-4	16p	Sharp	1-4	3-5	27-25	Turco/Garon	21,492
36	12/27	MIN	SOW	18-15-03	4-3	16,51,17,25x	Wilson	0-0	7-7	22-40	Mason/Theodore	14,454
37	12/30	at TOR	W	19-15-03	3-2	20,20,18p	Umberger	1-2	0-1	32-22	Mason/Gustavsson	19,148
38	12/31	OTT	OTW	20-15-03	4-3	18,26,61,93	Voracek	0-4	3-3	23-38	Mason/Elliott	17,652
39	1/2	at NSH	L	20-16-03	1-4	18	Spaling	0-3	2-3	20-26	Rinne/Mason	14,593
40	1/4	at PHX	L	20-17-03	2-4	18,93p	Doan	1-2	4-4	28-33	Bryzgalov/Garon	8,222
41	1/7	at ANA	L	20-18-03	0-6	-	Selanne	0-3	1-4	27-29	Hiller/Mason	12,815
42	1/8	at LAK	L	20-19-03	4-6	11,61,51,61	Smyth	0-3	2-4	34-36	Quick/Garon	18,118
43	1/11	PHX	L	20-20-03	3-4	40,97,20p	Morris	1-5	4-4	40-28	Bryzgalov/Garon	11,109
44	1/14	DET	SOW	21-20-03	3-2	93,14p,50x	Vermette	1-5	3-3	32-28	Mason/MacDonald	18,684+
45	1/15	at DET	OTL	21-20-04	5-6	16,14,11,18p,61	Franzen	1-2	1-1	30-34	MacDonald/Mason	20,066
46	1/18	at TBL	SOL	21-20-05	2-3	18,16	Malone	0-4	3-4	30-22	Garon/Roloson	13,291
47	1/19	at FLA	OTW	22-20-05	3-2	51,50,18p	Umberger	1-3	4-4	38-31	Mason/Vokoun	11,629
48	1/22	at STL	w	23-20-05	5-2	50,40,17,61p,51	Murray	1-5	2-3	30-21	Mason/Halak	19,150
49	1/25	ANA	Ŀ	23-21-05	2-3	61p,16p	Blake	2-5	1-3	37-22	Hiller/Mason	11,700
50	2/1	CHI	L	23-22-05	4-7	15,16,26,11	Toews	0-5	3-4	33-27	Turco/Mason	12,568
51	2/4	at DET	W	24-22-05	3-0	50,40,17	Vermette	0-3	6-6	24-34	Mason/Howard	20,066
52 52	2/5	EDM	W W	25-22-05	4-3	18,20,18,20	Huselius	0-3	5-5 1-2	34-26	Mason/Khabibulin	18,370+
53	2/8	at PIT		26-22-05	4-1	61,26,93,50	Pahlsson	0-2		25-33	Mason/Fleury	18,147
54	2/9 2/11	SJS COL	L	26-23-05	2-3	20p,14p	Marleau	2-4	3-3	44-32	Niemi/Mason Garon/Budaj	11,906
55 56	2/11	at DAL	W W	27-23-05 28-23-05	3-1 2-1	61,16,24 11,61	Brassard Nash	0-2 0-2	1-1 5-6	32-32 39-30	Mason/Lehtonen	16,408 16,377
57	2/13	LAK	SOL	28-23-06	3-4	93,61,10	Stoll	0-2	3-3	24-29	Quick/Garon	12,442
58	2/18	at CHI	W	29-23-06	4-3	11,50p,24,6p	Stralman	2-4	3-3	36-40	Mason/Crawford	21,708
59	2/10	NSH	W	30-23-06	4-3 4-0	61,11p,50,61p	Nash	2-4	2-2	30-20	Mason/Rinne	12,475
60	2/25	PHX	W	31-23-06	5-3	18p,93p,11p,11,11	Calvert	3-9	5-5	34-28	Mason/Bryzgalov	16,771
61	2/27	at NSH	Ľ	31-24-06	2-3	11p,10p	Legwand	2-5	1-2	27-28	Rinne/Garon	16,340
62	3/1	at VAN	SOL	31-24-07	1-2	8	Torres	0-4	3-3	31-26	Luongo/Mason	18,860
63	3/3	at EDM	L	31-25-07	2-4	35,8	Eberle	0-5	4-5	28-38	Dubnyk/Mason	16,839
64	3/4	at CGY	Ĺ	31-26-07	3-4	52,50,35	Glencross	0-3	5-7	40-28	Kiprusoff/Mason	19,289
65	3/7	at STL	SOL	31-26-08	4-5	93,11,51p,24	Steen	1-3	0-2	28-36	Bishop/Mason	19,150
66	3/9	STL	OTL	31-26-09	3-4	93,18p,24	Stewart	1-4	2-2	22-26	Halak/Garon	11,508
67	3/11	LAK	L	31-27-09	2-4	9,16	Kopitar	0-3	4-5	34-22	Bernier/Mason	15,605
68	3/12	at CAR	w	32-27-09	3-2	26s,24,24	MacKenzie	0-5	9-9	28-31	Mason/Ward	18,680
69	3/15	BOS	SOL	32-27-10	2-3	14,9	Seguin	0-6	1-1	36-29	Rask/Mason	12,282
70	3/17	DET	L	32-27-10	0-2	· = ; ·	Miller	0-6	3-4	37-27	MacDonald/Mason	14,444
70 71	3/17	at MIN	0TW	33-28-10	5-4	61,10,35,61,50	Vermette	0-0	1-1	33-36	Garon/Backstrom	18,305
72	3/20	NJD	L	33-29-10	0-3	-	Clarkson	0-0	4-4	13-31	Brodeur/Mason	13,043
73	3/22	at COL	SOL	33-27-10	4-5	- 61,24s,18s,18	Hejduk	0-1	3-4	33-32	Elliott/Mason	12,301
74	3/24	at PHX	L	33-30-11	0-3	-	Rozsival	0-2	3-4	28-23	Bryzgalov/Garon	11,172
7 5	3/27	VAN	Ĺ	33-30-11	1-4	18	H. Sedin	0-5	2-4	40-24	Schneider/Garon	14,469
76	3/27	FLA	SOW	34-31-11	3-2	9,50,43x	Mayorov	0-3	2-4	32-31	Mason/Clemmensen	11,670
77 77	3/31	at WSH	OTL	34-31-11	3-4	50,51,9	Chimera	0-3	1-1	23-33	Neuvirth/Mason	18,398
78	4/1	CHI	SOL	34-31-12	3-4	43,16p,26	Stalberg	1-7	3-4	34-29	Crawford/Garon	16,217
76 79	4/3	STL	L	34-31-13	1-6	18p	Porter	1-2	1-2	24-33	Halak/Garon	13,538
80	4/5	at DAL	Ĺ	34-33-13	0-3	· *F	Ott	0-2	4-5	23-30	Lehtonen/Garon	16,012
81	4/8	at NSH	Ĺ	34-34-13	1-4	16	Halischuk	0-1	3-3	45-25	Rinne/Mason	17,113
82	4/9	BUF	Ē	34-35-13	4-5	15,40,20,20p	Gaustad	1-4	2-4	36-30	Enroth/Mason	18,717+
	., .		-			·, ·-,,			- •			,

2009-10 FINAL STATISTICS

PLAYERS	POS		GP	TOI	G	Α	P	+/-	PIM	PP	SH	GW	S	S%
Rick Nash	LW		76	20:56	33	34	67	-2	58	10	2	6	254	13.0
Antoine Vermette	С		82	20:08	27	38	65	2	32	6	2	1	156	17.3
Kristian Huselius	LW		74	18:23	23	40	63	-4	36	8	1	5	162	14.2
R.J. Umberger	LW		82	19:10	23	32	55	-16	40	8	1	4	221	10.4
Jakub Voracek	RW		81	15:37	16	34	50	-7	26	4	0	1	154	10.4
Derick Brassard	С		79	14:56	9	27	36	-17	48	4	0	0	125	7.2
Anton Stralman	D		73	20:29	6	28	34	-17	37	4	0	0	121	5.0
Fedor Tyutin	D		80	23:31	6	26	32	-7	49	3	0	2	149	4.0
*Raffi Torres	LW		60	13:34	19	12	31	-8	32	7	0	3	99	19.2
Kris Russell	D		70	18:35	7	15	22	3	32	0	0	1	108	6.5
*Jason Chimera	LW		39	14:46	8	9	17	-7	47	1	0	1	92	8.7
Samuel Pahlsson	С		79	16:16	3	13	16	-9	32	0	0	0	93	3.2
Derek Dorsett	RW		51	10:53	4	10	14	6	105	0	0	0	57	7.0
Jan Hejda	D		62	20:38	3	10	13	-14	36	1	0	0	63	4.8
Mike Commodore	D		57	19:00	2	9	11	-9	62	0	0	1	54	3.7
*Mathieu Roy	D		31	18:19	0	10	10	-2	17	0	0	0	32	0.0
Rostislav Klesla	D		26	20:06	2	6	8	-7	26	Ō	Ō	1	24	8.3
Marc Methot	D		60	19:31	2	6	8	-8	51	Ō	0	0	42	4.8
Andrew Murray	Č		46	10:21	5	2	7	-6	6	0	Ō	0	73	6.8
Jared Boll	RW		68	7:12	4	3	7	-8	149	0	Ō	0	56	7.1
*Fredrik Modin	LW		24	14:40	2	4	6	-6	12	0	0	2	35	5.7
Chris Clark	RW	WSH	38	11:39	4	11	15	-4	27	Ö	Ö	1	59	6.8
om is otal k	1111	CBJ	36	12:06	3	2	5	-8	21	0	0	0	46	6.5
		TOT	74	11:52	7	13	20	-12	48	0	Ö	1	105	6.7
Mike Blunden	RW		40	8:06	2	2	4	3	59	Ö	Ö	0	40	5.0
Derek MacKenzie	C		18	8:41	1	3	4	3	0	0	0	0	14	7.1
Grant Clitsome	D		11	14:44	1	2	3	0	6	0	0	0	7	14.3
*Milan Jurcina	D	WSH	27	17:26	0	4	4	0	14	0	0	0	32	0.0
ritari Sarcina		CBJ	17	18:01	1	2	3	2	10	0	0	1	17	5.9
		TOT	44	17:40	1	6	7	2	24	0	0	1	49	2.0
Nikita Filatov	LW	101	13	8:06	2	0	2	0	8	0	0	1	11	18.2
Tomas Kana	C		6	8:40	0	2	2	2	2	0	0	Ö	4	0.0
Steve Mason	G		58	0:00	0	2	2	Ō	2	0	0	0	0	0.0
Chad Kolarik	C		2	6:29	0	0	0	-1	0	0	0	0	2	0.0
*Alexandre Picard	LW		9	7:13	0	0	0	-3	10	0	0	0	12	0.0
Tom Sestito	LW		3	5:33	0	0	0	0	7	0	0	0	0	0.0
Trevor Frischmon	C		3	6:06	0	0	0	0	4	0	0	0	1	0.0
Nathan Paetsch	D	BUF	11	9:39	1	1	2	2	6	0	0	0	9	11.1
Nathan Factsch	D	CBJ	10	11:14	0	0	0	-5	6	0	0	0	8	0.0
		TOT	21	10:24	1	1	2	-3	12	0	0	0	0 17	5.9
Makaina Massanass	1 147	101	4	7:40	0		0	-3 -1	0	0	0	0	4	
Maksim Mayorov	LW C		4	7:40 5:54	0	0 0	0	- I O	0	0	0	0	2	0.0
Greg Moore	_		•		•	•	•	•	•	•	•	•	_	0.0
Mathieu Garon TOTALS	G		35	0:00	0	0	0	0	2	0	0	0	0	0.0
IUIALS			82		214	383	597		1070	56	6	30	2338	9.2
GOALTENDERS			GP	MIN	W	L	ОТ	S0	GA	SA	SV	GAA	SV%	
Steve Mason			58	3,201	20	26	9	5	163	1653	1490	3.06	.901	
Mathieu Garon			35	1,771	12	9	6	2	83	858	775	2.81	.903	
TOTALS			82	4,972	32	35	15	7	246	2511	2265	2.97	.902	
*Traded Player				-9776		50	.0	•					., 02	

2009-10 SEASON NOTES

- Completed ninth NHL season with a 32-35-15 record (79 pts.), finishing fifth in the Central Division, 14th in the Western Conference and 27th in the NHL.
- Began the season with a 12-6-2 mark but went 2-11-5 from Dec. 1 through Jan. 5 before rebounding to go 17-15-6 over the final 38 games of the campaign.
- Scored 214 goals in 82 games, averaging 2.61 goals per game, which was the third-highest total in franchise history. The club scored a club-record 56 power play goals (on 308 attempts), converting 18.2 percent of its chances with the man advantage.
- The Blue Jackets had a club-record five players record 50 or more points Rick Nash (67), Antoine Vermette (65), Kristian Huselius (63), R.J. Umberger (55) and Jakub Voracek (50).
- Left wing Rick Nash tallied 33-34-67 in 76 games to lead the club in goals for the sixth-straight season and points for the third straight year. He also helped Canada capture the gold medal at the 2010 Olympic Games held in Vancouver, British Columbia.
- Center Antoine Vermette and left wing R.J. Umberger were the only Jackets to play in all 82 games and each set career highs for points in a season. Vermette tallied 27-38-65 to surpass the 24-29-53 he collected in 81 games with Ottawa in 2007-08. Umberger notched 23-32-55, which topped his previous career best of 13-37-50 in 74 games with Philadelphia in 2007-08.
- At 20 years, 8 months at season's end, right wing Jakub Voracek became the second-youngest player in Blue Jackets history to record 50 points in a season as he tallied 16-34-50 in 80 games. The only CBJ player who hit the 50-point mark at a younger age was Rick Nash with 41-16-57 in 80 games in 2003-04 (19 years, 10 months).

GM	DATE	OPPONENT	RESULT	RECORD	SCORE	CBJ GOAL SCORERS	GWG	PP	PK	SF-SA	W/L GOALIE	ATTN.
1	10/3	MIN	W	01-00-00	2-1	18s, 97	Klesla	0-3	3-4	39-33	Mason/Backstrom	18,159+
2	10/5	at VAN	W	02-00-00	5-3		Filatov	1-3	3-4	24-43	Mason/Luongo	18,810
						50,20,97,28,14p						
3	10/8	at SJS	L	02-01-00	3-6	61, 25, 14xp	Heatley	1-3	4-4	27-28	Nabokov/Mason	17,562
4	10/10	at PHX	W	03-01-00	2-0	61,18	Nash	0-2	7-7	19-36	Garon/Bryzgalov	17,532
5	10/13	CGY	W	04-01-00	2-1	6p,20	Huselius	1-4	1-1	33-23	Mason/Kiprusoff	13,280
6	10/17	LAK	W	05-01-00	4-1	25,14p,61s,93p	Torres	2-6	5-5	24-28	Mason/Quick	15,251
7	10/20	at CGY	L	05-02-00	3-6	61s, 16p, 93p	Phaneuf	2-7	5-5	30-22	Kiprusoff/Mason	19,289
8	10/22	at EDM	L	05-03-00	4-6	20,14p,20,25	Visnovsky	1-4	4-7	32-32	Khabibulin/Garon	16,839
9	10/24	at ANA	W	06-03-00	6-4	50,61,93,93,51,61	Tyutin	0-2	2-2	37-36	Mason/Giguere	14,468
10	10/25	at LAK	L	06-04-00	2-6	50,20p	Stoll	1-4	2-4	27-25	Quick/Mason	15,820
11	10/28	PHX	L	06-05-00	1-4	16p	Vandermeer	1-6	3-6	32-23	LaBarbera/Mason	13,184
12	10/30	PIT	S0L	06-05-01	3-4	61p,61,15	Crosby	1-7	5-5	32-32	Johnson/Mason	19,136+
13	11/1	at WSH	OTW	07-05-01	5-4	61,18p,14,14,18p	Umberger	2-6	4-5	32-36	Mason/Theodore	18,277
14	11/4	SJS	SOL	07-05-02	2-3	25, 61p	Boyle	1-1	1-2	28-38	Nabokov/Mason	13,401
15	11/5	at ATL	W	08-05-02	4-3	93,16,14,14	Torres	0-2	6-8	21-35	Garon/Pavelec	10,878
16	11/7	CAR	W	09-05-02	3-2	28,40,61	Nash	0-3	5-5	26-26	Mason/Leighton	14,850
17	11/11	DET	Ë	09-06-02	1-9	61	Datsyuk	0-2	2-4	26-39	Howard/Mason	15,304
18	11/13	ANA	sow	10-06-02	3-2	61,20,20x	Huselius	1-4	5-5	29-34	Garon/Giguere	15,577
19	11/16	EDM	SOW	11-06-02	3-2	6p,50p,93x	Voracek	2-4	3-5 3-5	32-25	Garon/Khabibuli	13,030
20	11/19	at DAL	W	12-06-02	4-1	61p,20s,20p,14p	Huselius	3-7	4-4	28-26	Mason/Turco	16,155
									6-8			
21	11/21	at NSH	SOL	12-06-03	3-4	18,18,6p	Legwand	1-3		29-48	Rinne/Pekka	13,790
22	11/23	at NYR	L	12-07-03	4-7	24,40,20,93	Avery	0-1	3-4	30-33	Lundqvist/Garon	18,200
23	11/24	at MTL	L	12-08-03	3-5	50,6p,50p	Bergeron	3-6	4-8	36-29	Price/Garon	21,273
24	11/26	at OTT	L	12-09-03	1-2	20p	Foligno	1-6	3-4	33-36	Elliot/Mason	19,244
25	11/28	CGY	SOL	12-09-04	4-3	61p,3,40	Lundmark	1-2	2-3	32-32	McElhinny/Mason	17,772
26	11/30	STL	W	13-09-04	5-2	10,18,18,50,18	Umberger	0-5	3-4	27-29	Mason/Mason	12,391
27	12/1	at CHI	S0L	13-09-05	3-5	50,26,10	Seabrook	0-3	2-4	23-26	Huet/Mason	20,363
28	12/3	TOR	L	13-10-05	3-6	20p,25,8p	Kessel	2-5	3-3	36-25	MacDonald/Mason	13,825
29	12/5	COL	L	13-11-05	2-3	25,93	Stewart	0-3	5-5	31-19	Budaj/Mason	14,909
30	12/9	FLA	W	14-11-05	3-0	25,16,26	Chimera	0-2	3-3	32-32	Mason/Vokoun	12,800
31	12/10	at NSH	SOL	14-11-06	3-4	10,14p,61	Sullivan	1-2	3-3	31-39	Rinne/Garon	14,601
32	12/12	ANA	L	14-12-06	1-3	18	Ryan	0-4	1-2	36-25	Hiller/Mason	14,461
33	12/14	NSH	Ē	14-13-06	3-5	50p,93p,18	Sullivan	2-8	4-4	31-32	Ellis/Mason	12,856
34	12/15	at MIN	Ĺ	14-14-06	1-2	61	Zidlicky	0-1	1-1	22-23	Backstrom/Mason	18,086
35	12/17	PHX	SOL.	14-14-07	1-2	61p	Lang	1-6	2-2	39-27	LaBarbera/Garon	13,363
36	12/17	at COL	L	14-14-07	2-5		Wolski	2-3	3-5	30-31	Anderson/Mason	11,782
36 37		at PHX		14-15-07		18p,25p		2-3 0-2	3-3 6-7	27-23		
	12/21		Ļ		2-5	16,50	Doan	0-2			Bryzgalov/Garon	9,348
38	12/23	at DAL	L	14-17-07	1-3	61	Neal		4-4	34-28	Auld/Mason	16,532
39	12/26	at DET	L	14-18-07	1-2	50	Bertuzzi	0-4	4-5	29-27	Howard/Garon	20,066
40	12/28	DET	OTW	15-18-07	1-0	33	Modin	0-3	4-4	40-34	Mason/Howard	18,421+
41	12/29	at NYI	SOL	15-18-08	1-2	18	Schremp	0-3	4-4	42-25	Roloson/Mason	12,192
42	12/31	NSH	OTL	15-18-09	1-2	14	Legwand	0-1	2-2	32-29	Ellis/Garon	18,221+
43	1/2	COL	L	15-19-09	2-3	20p,16	Galiardi	1-3	4-5	28-37	Anderson/Mason	17,371
44	1/5	at VAN	L	15-20-09	3-7	18,20,10	H. Sedin	0-5	2-3	32-24	Luongo/Mason	18,810
45	1/7	at EDM	W	16-20-09	4-2	18,50,20p,8	Huselius	1-3	4-4	29-26	Garon/Dubnyk	16,839
46	1/8	at CGY	W	17-20-09	3-2	14,18,50	Vermette	0-2	3-3	22-22	Garon/McElhinney	19,289
47	1/10	DAL	W	18-20-09	2-0	14,50	Torres	1-5	5-5	41-26	Garon/Turco	14,501
48	1/12	at STL	L	18-21-09	1-4	51p	Steen	1-5	2-3	27-23	Mason/Garon	17.900
49	1/14	at CHI	L	18-22-09	0-3	- '	Campbell	0-2	2-2	24-36	Huet/Garon	21,884
50	1/16	CHI	L	18-23-09	5-6	20,61,10,61,14	Toews	0-4	1-3	26-31	Huet/Garon	18,738+
51	1/18	STL	w	19-23-09	4-2	14,14,61p,11	Nash	1-4	3-4	30-32	Garon/Mason	14,505
52	1/19	at PHI	Ë	19-24-09	3-5	18p,18,61p	Pronger	2-3	4-5	28-37	Emery/Garon	19,126
53	1/21	at BOS	w	20-24-09	3-2	11,50,18p	Umberger	1-4	2-2	25-34	Mason/Rask	17,565
54	1/23	at MIN	ï	20-25-09	2-4	61,50	Belanger	0-2	5-5	24-28	Backstrom/Mason	18,173
55	1/26	NSH	w	21-25-09	3-2	16,20p,33	Modin	1-4	4-4	17-31	Mason/Rinne	13,775
56		LAK		21-23-07	1-4	50	Kopitar	0-3	2-3	30-18	Mason/Quick	13,773
	1/28		L									
57	1/30	at STL	W	22-26-09	3-2	15,51p,10	Russell	1-5	2-4	19-27	Garon/Mason	19,150
58	2/2	at COL	L	22-27-09	1-5	50s	Yip	0-4	1-1	21-26	Garon/Anderson	11,213
59	2/4	DAL	W	23-27-09	2-1	6,18	Umberger	0-0	3-3	26-23	Mason/Turco	14,028
60	2/6	BUF	W	24-27-09	4-0	23,61p,6,14p	Jurcina	2-6	5-5	25-28	Mason/Lalime	18,576+
61	2/10	SJS	w	25-27-09	3-0	61,93,50	Nash	0-4	3-3	21-40	Mason/Greiss	15,234
62	2/12	VAN	L	25-28-09	3-4	61,40,14	Samuelsson	0-2	4-5	35-35	Raycroft/Mason	16,564
63	2/14	CHI	SOL	25-28-10	4-5	20,14,61p,51	Brouwer	1-6	4-5	26-37	Niemi/Garon	17,673
64	3/2	VAN	OTL	25-28-11	3-4	17,50,15	Ehrhoff	0-6	3-4	30-31	Raycroft/Mason	14,513
65	3/6	at SJS	L	25-29-11	1-2	17	Pavelski	0-4	7-8	22-44	Nabokov/Mason	17,562
66	3/8	at LAK	L	25-30-11	0-6	-	Simmonds	0-4	3-6	35-11	Mason/Quick	17,524
67	3/9	at ANA	W	26-30-11	5-2	15,93p,51,50p,16p	Tyutin	3-6	7-7	29-38	Garon/Hiller	13,700
68	3/11	ATL	W	27-30-11	2-1	18p,20	Huselius	1-4	2-2	21-29	Garon/Hedberg	13,459
69	3/13	STL	L	27-31-11	1-5	93	Backes	0-6	2-4	25-36	Mason/Mason	16,453
70	3/15	EDM	w	28-31-11	5-3	93,11,3,20,50	Huselius	0-2	4-4	29-32	Mason/Dubnyk	13,603
71	3/19	MIN	w	29-31-11	4-2	20,10,61,61	Nash	0-3	5-5	32-20	Garon/Harding	16,419
72	3/20	at NSH	OTL	29-31-12	0-1	-	Franson	0-3	3-3	33-31	Rinne/Mason	16,363
72 73	3/20	at NJD	L	29-31-12	3-6	50,93,20	Zajec	0-3	3-3 3-6	22-30	Brodeur/Mason	14,202
	3/23 3/25			30-32-12	3-6 8-3			1-2	3-6 4-5	32-41	Mason/Huet	
74 75		CHI	W			22,20,20,93ps,50,17,50p,12						14,573
75 77	3/27	NYI	OTL	30-32-13	3-4	18p,61,44	Bailey	1-4	0-0	37-28	Roloson/Garon	16,972
76	3/28	at CHI	W	31-32-13	4-2	17,93,22,93	Commodore	0-4	4-4	20-35	Mason/Niemi	22,043
77	3/30	TBL	w	32-32-13	3-2	61,51,61p	Nash	1-6	3-4	25-18	Mason/Niittymaki	15,760
78	4/1	at DET	Ļ	32-33-13	2-3	17,18p	Bertuzzi	1-2	2-3	22-32	Howard/Mason	19,259
79	4/3	WSH	L	32-34-13	2-3	50s,50	Green	0-3	5-6	36-27	Theodore/Mason	16,957
80	4/5	at STL	OTL	32-34-14	1-2	16p	Johnson	1-6	5-6	28-34	Mason/Garon	17,601
81	4/7	at DET	L	32-35-14	3-4	18,26,12	Cleary	0-1	3-5	24-35	Howard/Mason	20,066
82	4/9	DET	SOL	32-35-15	0-1	-	Bertuzzi	0-4	4-4	22-45	Howard/Mason	18,512+

⁺ Home Sellout

2008-09 FINAL STATISTICS

PLAYER	POS		GP	TOI	G	Α	Р	+/-	PIM	PP	SH	GW	S	S%
Rick Nash	LW		78	21:09	40	39	79	11	52	6	5	5	263	15.2
Kristian Huselius	LW		74	19:31	21	35	56	1	44	5	0	2	212	9.9
Jason Williams	С	ATL	41	16:04	7	11	18	-9	8	4	0	2	79	8.9
		CBJ	39	15:37	12	17	29	5	16	3	0	2	74	16.2
		TOT	80	15:51	19	28	47	-4	24	7	0	4	153	12.4
R.J. Umberger	С		82	18:46	26	20	46	-10	53	9	0	2	234	11.1
Antoine Vermette	С	OTT	62	18:03	9	19	28	-12	42	2	0	0	141	6.4
		CBJ	17	19:29	7	6	13	5	8	1	1	1	33	21.2
		TOT	79	18:21	16	25	41	-7	50	3	1	1	174	9.2
Jakub Voracek	RW		80	12:39	9	29	38	11	44	0	0	1	101	8.9
Manny Malhotra	С		77	18:00	11	24	35	9	28	0	0	3	116	9.5
Fedor Tyutin	D		82	23:30	9	25	34	1	81	5	1	0	167	5.4
Derick Brassard	С		31	14:25	10	15	25	12	17	3	0	1	59	16.9
Fredrik Modin	LW		50	16:52	9	16	25	2	28	2	0	0	113	8.0
Mike Commodore	D		81	22:53	5	19	24	11	100	0	0	0	103	4.9
Jason Chimera	LW		49	16:14	8	14	22	8	41	1	0	1	115	7.0
Michael Peca	С		71	14:06	4	18	22	-6	58	0	0	2	74	5.4
Jan Hejda	D		82	22:22	3	18	21	23	38	0	0	1	66	4.5
Kris Russell	D		66	16:07	2	19	21	-10	28	1	0	1	86	2.3
Raffi Torres	LW		51	12:05	12	8	20	-4	23	2	0	6	74	16.2
Marc Methot	D		66	17:57	4	13	17	7	55	0	0	0	58	6.9
Jared Boll	RW		75	8:53	4	10	14	-6	180	1	0	0	73	5.5
Andrew Murray	С		67	11:16	8	3	11	-6	10	1	0	3	89	9.0
Rostislav Klesla	D		34	20:58	1	8	9	2	38	0	0	0	30	3.3
Jiri Novotny	С		42	13:20	4	3	7	4	14	0	1	0	56	7.1
Christian Backman	ı D		56	15:39	2	5	7	5	32	1	0	1	54	3.7
Derek Dorsett	RW		52	8:53	4	1	5	-1	150	0	0	1	59	6.8
Nikita Filatov	LW		8	8:07	4	0	4	3	0	0	0	1	10	40.0
Chris Gratton	С	TB	18	10:47	0	2	2	-3	10	0	0	0	16	0.0
		CBJ	6	9:45	0	1	1	2	2	0	0	0	4	0.0
		TOT	24	10:32	0	3	3	-1	12	0	0	0	20	0.0
Craig MacDonald	С		8	10:39	1	1	2	1	0	0	0	1	6	16.7
Ole-Kristian Tollefs	en D		19	10:20	0	1	1	-4	37	0	0	0	12	0.0
Alexandre Picard	LW		15	6:53	0	1	1	-1	26	0	0	0	10	0.0
Aaron Rome	D		8	15:28	0	1	1	1	0	0	0	0	7	0.0
*Clay Wilson	D		5	9:26	0	1	1	-2	0	0	0	0	9	0.0
Derek MacKenzie	С		1	7:15	0	0	0	-1	2	0	0	0	1	0.0
Maksim Mayorov	RW		3	5:44	0	0	0	0	0	0	0	0	1	0.0
Michael York	LW		1	13:15	0	0	0	0	0	0	0	0	1	0.0
TOTALS			82		220	371	591		1205	41	8	35	2370	9.3
GOALTENDERS			GP	MIN	W	L	ОТ	S0	GA	SA	SV	GAA	SV%	
Steve Mason			61	3,664	33	20	7	10	140	1,658	1,518	2.29	.916	
*Pascal Leclaire			12	3,864 674	33 4	6	1	0	43	324	281	3.83	.867	
Fredrik Norrena			8	323	1	3	2	0	43 17	133	116	3.16	.872	
Dan LaCosta			3	323 156	2	ა 0	0	1	4	80	76	1.54	.672 .950	
Wade Dubielewicz			3	169	1		0	0	4 10	80 77				
TOTALS			82	4,986	41	2 31	10		214	2,272	67 2.059	3.55 2.58	.870 . <mark>906</mark>	
*Traded Player			٥Z	4,780	41	31	10	11	214	2,212	2,058	2.58	.700	

2008-09 SEASON NOTES

- Completed their eighth NHL season with a 41-31-10 record (92 pts.), finishing fourth in the Central Division, seventh in the Western Conference and 16th in the NHL, setting franchise records for wins and points in a season.
- After beginning the season 3-6-0 through Oct. 27, went 38-25-10 and posted winning months in five consecutive months Nov.: 6-4-3; Dec.: 7-6-1; Jan.: 7-5-1; Feb.: 7-4-1 and Mar.: 9-4-2.
- Compiled franchise-best records at home (25-13-3, 53 pts.) and on the road (16-18-7, 39 pts.).
- Went 13-3-2 vs. Eastern Conference teams, which was the best record among all Western Conference clubs.
- Left wing Rick Nash tallied 40-39-79 in 78 games, leading the club in goals for the fifth-straight season and points for the second year in a row and setting a club record with 24 multi-point games. He collected two hat tricks Jan. 27 vs. Detroit and Mar. 7 at Detroit in which he became the first player to score three unassisted goals since 1948 (Montreal's Maurice Richard). He notched 1-2-3 at the All-Star Game on Jan. 25 and won the NHL Foundation Player Award for his efforts in the community.
- Goaltender Steve Mason went 33-20-7 with a 2.29 GAA, .916 SV% and 10 SO in 61 games to earn the Calder Memorial Trophy as the NHL's top rookie, Second Team NHL All-Star and All-Rookie Team honors. His 10 shutouts led the NHL, set a franchise record and were the most by a rookie since 1969-70 (Chicago's Tony Esposito, NHL record 15).
- Right wing Jakub Voracek tallied 9-29-38 (one point shy of club rookie points record), +11 in 80 games and ranked second among NHL rookies in assists, eighth-T in plus/minus and 10th in points, while center Derick Brassard was leading all NHL rookies in scoring with 10-15-25 and was +12 in 31 games when he suffered a season-ending injury at Dallas on Dec. 18.

GM	DATE	OPPONENT	RESULT	RECORD	SCORE	CBJ GOAL SCORERS	GWG	PP	PK	SF-SA	W/L GOALIE	ATTN.
1	10/10	at DAL	OTW	01-00-00	5-4	93,20,17,16,61	Nash	0-3	6-7	27-31	Leclaire/Turco	18,532
2		at PHX							5-7 5-7	29-30		17,125
	10/11		L	01-01-00	1-3	16p	Mueller	1-4			Bryzgalov/Leclaire	
3	10/14	at SJS	L	01-02-00	2-5	20p,5p	Marleau	2-6	1-2	33-25	Nabokov/Leclaire	17,496
4	10/17	NSH	w	02-02-00	5-3	61,28,93,61p,25p	Nash	2-4	5-5	28-30	Leclaire/Ellis	17,930
5	10/18	at NSH	L	02-03-00	3-6	25,3,61	Erat	0-4	4-4	26-30	Ellis/Norrena	13,259
6	10/21	VAN	W	03-03-00	4-2	25,20p,15,61	Dorsett	1-4	3-4	32-25	Leclaire/Luongo	12,057
7	10/24	NYR	L	03-04-00	1-3	93	Dubinsky	0-6	6-7	26-32	Lundqvist/Leclaire	14,724
8	10/25	at MIN	L	03-05-00	1-2	97	Nolan	0-2	4-4	26-23	Backstrom/Norrena	18,568
9	10/27	ANA	L	03-06-00	2-3	12s,16	Selanne	0-6	4-5	32-24	Giguere/Norrena	10,494
10	10/30	at COL	W	04-06-00	4-2	16,25,17,8	Murray	0-0	2-4	32-17	Norrena/Raycroft	14,945
11	11/1	CHI	SOL	04-06-01	3-4	18p,51s,20	Toews	1-10	2-4	51-24	Huet/Norrena	14,680
12	11/3	at NYI	OTL	04-06-02	3-4	3,18p,18	Campoli	1-7	2-2	34-29	MacDonald/Norrena	10,184
13	11/5	EDM	W	05-06-02	5-4	20p,16,18,33,27	Malhotra	1-6	4-5	38-26	Mason/Roloson	11,228
14	11/7	MTL	W	06-06-02	4-3	18,3,33,20x	Huselius	0-8	5-7	28-37	Mason/Halak	14,603
15	11/8	CGY	W	07-06-02	3-1	25,16,27	Brassard	0-7	5-6	28-23	Mason/McElhinney	14,088
16	11/12	PHX	ï	07-07-02	2-5	61p,16	Porter	1-4	5-5	33-30	Bryzgalov/Mason	11,350
17	11/14	at BUF	w	08-07-02	6-1	18,19,16,27,18,61	Peca	0-2	7-8	25-37	Leclaire/Lalime	18,690
18	11/15	at MIN	SOL	08-07-02	2-3	20,61		0-2	2-3	26-30	Backstrom/Mason	18,568
							Zidlicky					
19	11/18	EDM	L	08-08-03	2-7	20,61p	Pouliot	1-7	1-3	39-19	Roloson/Leclaire	12,689
20	11/22	at ATL	W	09-08-03	2-0	61,18	Nash	0-3	2-2	31-15	Mason/Pavelec	15,561
21	11/26	PHX	L	09-09-03	2-3	20,25	Tikhonov	0-8	5-6	40-25	Tellqvist/Mason	14,569
22	11/28	at DET	L	09-10-03	3-5	91,51,51	Hossa	0-6	3-5	16-35	Osgood/Leclaire	20,066
23	11/29	WSH	W	10-10-03	3-0	14,61,61s	Torres	0-3	5-5	31-26	Mason/Johnson	17,448
24	12/1	VAN	W	11-10-03	3-2	33p,17,20	Huselius	1-8	2-4	29-32	Mason/Schneider	13,299
25	12/4	at SJS	L	11-11-03	2-3	61,33	Thornton	0-2	4-6	31-22	Nabokov/Mason	17,496
26	12/6	at LAK	L	11-12-03	0-3	-	Simmonds	0-4	2-2	23-18	LaBarbera/Mason	15,235
27	12/7	at ANA	L	11-13-03	3-5	16p,10,33	Ryan	1-6	3-3	32-34	Giguere/Mason	16,914
28	12/11	NSH	SOW	12-13-03	2-1	22, 93x	Voracek	0-4	3-3	36-26	Mason/Ellis	13,484
29	12/13	NYI	W	13-13-03	3-1	33p,25,17	Chimera	1-2	3-3	35-25	Mason/MacDonald	15,443
30	12/14	at CHI	Ë	13-14-03	1-3	33	Havlat	0-1	2-3	32-31	Huet/Mason	21,379
31	12/17	SJS	oTW	14-14-03	2-1	19,18	Umberger	0-3	5-5	32-48	Mason/Nabokov	13,884
32	12/18	at DAL	SOL	14-14-04	5-6	61,16p,18,20,61	Richards	1-4	2-4	28-17	Turco/Leclaire	16,281
33	12/10	at PHX		14-14-04	0-2	σ1,1ομ,1ο,20,σ1		0-2	3-3	33-24	Bryzgalov/Mason	16,125
			L			-	Reinprecht					
34	12/23	LAK	L	14-16-04	0-3	0.1507	Ivanans	0-5	3-3	24-42	Quick/Mason	15,145
35	12/27	PHI	W	15-16-04	3-0	8,17p,27	Hejda	1-6	3-3	33-20	Mason/Niittymaki	18,402+
36	12/29	at LAK	W	16-16-04	2-0	10p,61	Russell	1-3	4-4	25-24	Mason/Quick	18,118
37	12/31	at ANA	W	17-16-04	2-0	11,19	MacDonald	0-4	5-5	29-27	Mason/Giguere	16,758
38	1/2	at COL	W	18-16-04	6-1	20,61ps,20,22,93,18p	Nash	1-4	6-6	30-24	Mason/Budaj	14,482
39	1/3	at STL	L	18-17-04	2-5	22,33	Tkachuk	0-5	5-9	22-27	Legace/Mason	19,150
40	1/6	at DET	L	18-18-04	0-3	-	Datsyuk	0-3	2-4	23-40	Conklin/Mason	19,717
41	1/9	at WSH	W	19-18-04	3-0	18,51p,40p	Umberger	2-7	6-6	23-45	Mason/Theodore	18,277
42	1/10	MIN	W	20-18-04	4-2	28,15,28,28	Filatov	0-2	2-3	32-23	Mason/Harding	16,605
43	1/13	COL	W	21-18-04	4-3	93,18p,20,19	Peca	1-4	3-4	27-26	Mason/Raycroft	15,343
44	1/16	NJD	L	21-19-04	1-2	27	Madden	0-3	0-1	27-28	Weekes/Mason	17,738
45	1/18	at VAN	SOW	22-19-04	6-5	27,29p,61,22,14,29x	Williams	1-2	3-4	28-30	Mason/Luongo	18,630
46	1/20	at EDM	L	22-20-04	3-4	40,3,29	Hemsky	0-2	1-2	23-22	Roloson/Mason	16,839
47	1/21	at CGY	SOL	22-20-05	4-5	18,18p,93,61s	Bertuzzi	1-5	5-6	33-31	Kiprusoff/Mason	19,289
48	1/27	DET	OTW	23-20-05	3-2	61s,61p,61	Nash	1-3	1-2	23-23	Mason/Osgood	16,348
49	1/30	OTT	w	24-20-05	1-0	93	Voracek	0-6	5-5	25-18	Mason/Auld	17,080
50	1/31	DAL	Ľ	24-21-05	3-7	20,51p,40	Neal	1-4	3-3	38-31	Turco/Dubielewicz	18,049
		STL										
51	2/3		L	24-22-05	2-4	18p,51	Boyes	1-5	4-4	35-22	Mason/Mason	13,560
52	2/6	at PIT	L	24-23-05	1-4	51p	Sykora	1-5	0-1	34-25	Fleury/Dubielewicz	17,050
53	2/7	SJS	0TW	25-23-05	2-3	29,61,5	Backman	0-1	4-5	20-30	LaCosta/Nabokov	18,144+
54	2/10	COL	W	26-23-05	3-0	17,29,33	Murray	0-2	3-3	30-31	LaCosta/Budaj	14,506
55	2/13	DET	W	27-23-05	3-2	14,25,29	Williams	0-4	4-4	25-34	Mason/Osgood	18,802+
56	2/14	at CAR	W	28-23-05	5-1	22,20p,18p,27,20	Huselius	2-4	3-3	20-27	Mason/Ward	18,680
57	2/16	DAL	SOL	28-23-06	2-3	18p,18	Neal	1-6	3-3	43-22	Turco/Mason	15,006
58	2/18	STL	W	29-23-06	4-3	51p,27,61,17	Murray	1-3	4-5	21-24	Mason/Mason	14,305
59	2/19	at TOR	SOW	30-23-06	4-3	61,18,20,61x	Nash	0-2	4-5	34-35	Mason/Pogge	19,179
60	2/21	ANA	L	30-24-06	2-5	61p,20p	Perry	2-8	1-2	28-13	Giguere/Mason	18,628+
61	2/24	at CGY	L	30-25-06	1-4	18	Phaneuf	0-4	1-2	29-28	Kiprusoff/Mason	19,289
62	2/26	at EDM	W	31-25-06	1-0	14	Torres	0-4	2-2	32-19	Mason/Roloson	16,839
63	3/1	at VAN	L	31-26-06	1-3	61	Kesler	0-5	4-5	20-30	Luongo/Mason	18,630
64	3/3	LAK	w	32-26-06	5-4	93,14p,27,12,27	Malhotra	1-1	2-3	25-26	Mason/Quick	15,049
65	3/5	at NSH	Ĺ	32-27-06	2-4	29,61	Sullivan	0-3	2-2	33-23	Rinne/Mason	13,064
66	3/7	at DET	w	33-27-06	8-2	14,18,29,61s,61,18,17,61	Williams	1-2	6-6	28-46	Mason/Osgood	20,066
67	3/10	BOS	w	34-27-06	2-0	14p,61	Torres	1-3	3-3	34-35	Mason/Thomas	16,675
68	3/12	PIT	SOW	35-27-06	4-3	20,29,50,20x	Huselius	0-6	3-4	28-41	Mason/Fleury	19,167+
	3/12			36-27-06				1-2	3-4 4-6		Dubielewicz/Huet	22,176
69 70		at CHI	W		5-3	50,20,50p,14,61s	Torres			22-30		
70 71	3/15	DET	L	36-28-06	0-4	- 10 15 /1 50	Hossa	0-4	4-5 4-7	23-30	Osgood/Mason	18,685+
71	3/18	CHI	OTW	37-28-06	4-3	18,15,61,50	Vermette	0-5	6-7	28-27	Mason/Huet	15,190
72	3/21	at FLA	W	38-28-06	3-1	14,14,50	Torres	0-1	3-3	27-23	Mason/Vokoun	17,032
73	3/24	at TBL	OTL	38-28-07	1-2	8	St. Louis	0-3	0-1	34-17	McKenna/Mason	14,454
74	3/26	CGY	W	39-28-07	5-0	27,29p,14,18,29p	Malhotra	2-5	7-7	36-33	Mason/Kiprusoff	16,327
75	3/28	at STL	SOL	39-28-08	3-4	50s,20,61	Perron	0-3	5-5	27-28	Mason/Mason	19,250
76	3/29	STL	L	39-29-08	2-5	51p,61	Perron	1-4	5-6	28-27	Mason/Mason	17,095
77	3/31	NSH	W	40-29-08	2-1	18,14	Torres	0-2	2-2	33-22	Mason/Rinne	14,495
78	4/4	at NSH	S0L	40-29-09	4-5	61,12,61p,29	Koistinen	1-3	6-7	23-33	Rinne/Mason	16,750
79	4/5	CHI	OTL	40-29-10	0-1	-	Versteeg	0-3	3-3	20-25	Khabibulin/Mason	15,957
80	4/8	at CHI	SOW	41-29-10	4-3	50,29,61,51x	Tyutin	0-1	2-3	22-27	Mason/Khabibulin	21,536
81	4/10	at STL	L	41-30-10	1-3	12	Tkachuk	0-0	4-6	17-25	Mason/Mason	19,250
82	4/11	MIN	Ĺ	41-31-10	3-6	61,40,15	Gaborik	0-3	5-6	28-28	Harding/Mason	19,013+
-			_	- · · •							J	,

⁺ Home Sellout

2007-08 FINAL STATISTICS

PLAYER	POS		GP	TOI	G	Α	Р	+/-	PIM	PP	SH	GW	S	S %
Rick Nash	LW		80	20:29	38	31	69	2	95	10	4	6	329	11.6
Nikolai Zherdev	RW		82	19:22	26	35	61	-9	34	7	0	3	254	10.2
Michael Peca	С		65	18:34	8	26	34	-1	64	3	0	3	86	9.3
Ron Hainsey	D		78	22:33	8	24	32	-7	25	8	0	0	161	5.0
Jason Chimera	LW		81	17:29	14	17	31	-5	98	1	1	3	198	7.1
Manny Malhotra	С		71	16:27	11	18	29	-3	34	2	0	2	112	9.8
*Sergei Fedorov	С		50	17:27	9	19	28	-3	30	5	0	1	94	9.6
David Vyborny	RW		66	15:29	7	19	26	-8	34	2	0	0	106	6.6
Dan Fritsche	С		69	12:20	10	12	22	2	22	1	1	4	109	9.2
Jiri Novotny	С		65	17:43	8	14	22	-10	24	1	0	0	91	8.8
Rostislav Klesla	D		82	23:12	6	12	18	7	60	3	0	1	130	4.6
*Adam Foote	D		63	24:01	1	14	15	3	95	0	1	0	57	1.8
Dick Tarnstrom	D	EDM	29	19:35	1	4	5	-6	40	0	0	0	22	4.5
		CBJ	19	19:03	2	7	9	-5	12	1	0	0	22	9.1
		TOT	48	19:22	3	11	14	-11	52	1	0	0	44	6.8
Jan Hejda	D		81	21:07	0	13	13	20	61	0	0	0	71	0.0
Fredrik Modin	LW		23	16:50	6	6	12	1	20	2	0	1	41	14.6
*Curtis Glencross	LW		36	12:07	6	6	12	3	25	1	0	1	63	9.5
Andrew Murray	С		39	11:42	6	4	10	0	12	0	0	0	45	13.3
Jared Boll	RW		75	8:00	5	5	10	-4	226	0	0	3	63	7.9
Kris Russell	D		67	14:47	2	8	10	-12	14	1	0	1	90	2.2
Gilbert Brule	С		61	9:53	1	8	9	-4	24	0	0	1	74	1.4
Kris Beech	С		16	12:59	5	4	9	3	2	2	0	0	24	20.8
Joakim Lindstrom	С		25	9:26	3	4	7	0	14	2	0	1	25	12.0
Ole-Kristian Tollefse	en D		51	12:18	2	2	4	-3	111	0	1	0	21	9.5
Duvie Westcott	D		23	16:25	1	3	4	-10	30	1	0	0	27	3.7
Derek MacKenzie	С		17	7:46	2	0	2	-2	8	0	0	0	19	10.5
Pascal Leclaire	G		54	55:19	0	2	2	0	2	0	0	0	0	0.0
Aaron Rome	D		17	18:10	1	1	2	-4	33	0	0	0	15	6.7
Clay Wilson	D		7	16:55	1	1	2	3	2	0	0	0	12	8.3
Derick Brassard	С		17	9:03	1	1	2	-4	6	0	0	0	13	7.7
*Fredrik Norrena	G		37	52:58	0	1	1	0	0	0	0	0	0	0.0
Jody Shelley	LW		31	4:20	0	0	0	-2	44	0	0	0	10	0.0
Tom Sestito	LW		1	4:36	0	0	0	0	17	0	0	0	0	0.0
Adam Pineault	RW		3	11:02	0	0	0	-2	0	0	0	0	5	0.0
Alexandre Picard	LW		3	6:46	0	0	0	0	2	0	0	0	1	0.0
Marc Methot	D		9	14:13	0	0	0	-1	8	0	0	0	9	0.0
Zenon Konopka	С		3	7:54	0	0	0	0	15	0	0	0	4	0.0
Dan LaCosta	G		1	13:09	0	0	0	0	0	0	0	0	0	0.0
TOTALS			82		190	317	507		1303	53	8	31	2381	8.0
GOALTENDERS			GP	MIN	W	L	ОТ	S0	GA	SA	SV	GAA	SV%	
Dan LaCosta			1	13	0	0	0	0	0	5	5	0.00	1.000	
Pascal Leclaire			54	2,986	24	17	6	9	112	1379	1267	2.25	.919	
Fredrik Norrena			37	1,960	10	19	6	2	89	856	767	2.72	.896	
TOTALS			82	4,959	34	36	12	11	201	2240	2039	2.43	.910	
*Traded Player				.,										

2007-08 SEASON NOTES

- Completed their seventh season in the NHL with a 34-36-12 record (80 pts.), finishing fourth in the Central Division, 13th in the Western Conference and 25th in the NHL and hitting the 80-point mark for the first time in franchise history.
- Got off to the best start in franchise history with an 8-3-2 record through its first 11 games and had a winning record every day from Oct. 23 through Apr. 2.
- Ranked eighth in the NHL in goals-against average, allowing 2.56 per game, which was the lowest in franchise history, and had the ninth-ranked penalty killing unit in the league at 83.3 percent.
- Posted a 23-18-9 record in games outside the Central Division, but were just 11-18-3 against divisional opponents.
- Left wing Rick Nash tallied 38-31-69 in 80 games, became the first player in club history to record three 30-goal seasons and led the club in goals for the fourth-straight year. He played in his third All-Star Game at Atlanta's Philips Arena on Jan. 27, set an ASG record when he scored just :12 into the game and became the 15th player to record a hat trick in ASG history.
- Goaltender Pascal Leclaire went 24-17-6 with a 2.25 GAA, .919 SV% and nine SO in 54 games, ranking second in the NHL in shutouts, seventh in goals-against average and 11th in save percentage.
- Left wing Jason Chimera set a franchise record by playing in 243 consecutive games from Oct. 9, 2005 to Apr. 5, 2008 (previous record was 194 by David Vyborny).
- Right wing David Vyborny tallied 7-19-26 in 66 games and concluded his CBJ career with 113-204-317 in 543 games, becoming the first player to appear in 500 games as a Blue Jacket.

GM	DATE	OPPONENT	RESULT	RECORD	SCORE	CBJ GOAL SCORERS	GWG	PP	PK	SF-SA	W/L GOALIE	ATTN.
1	10/5	ANA	W	01-00-00	4-0	61,91p,61p,6p	Nash	3-11	7-7	37-3A 37-28	Leclaire/Bryzgalov	17,852
2	10/5	at MIN	L	01-00-00	2-3	6p,52s	Burns	1-1	4-4	21-31	Backstrom/Norrena	18,568
3		PHX	W		3-0			0-3	6-6	33-32		
4	10/10			02-01-00 02-02-00		27,25,40	Malhotra	0-3 0-5	6-6 5-7		Leclaire/Aebischer	11,944
5	10/14 10/17	at COL	L SOL	02-02-00	1-5	97	Hejduk	0-5 1-5		25-26	Budaj/Leclaire Smith/Norrena	16,153
		DAL			2-3	61,12p	Jokinen		3-3	35-30	• • • • • • • • • • • • • • • • • • • •	11,820
6	10/19	at BUF	W	03-02-01	3-0	19,61p,13	Peca	1-6	5-5	29-21	Leclaire/Miller	18,690
7	10/21	VAN	L	03-03-01	1-4	61p	Bieksa	1-10	5-6	36-19	Sanford/Leclaire	12,667
8	10/23	at CHI	W	04-03-01	7-4	61,12,12,91p,61,13,55a	Nash	1-4	6-6	26-28	Norrena/Khabibulin	10,884
9	10/25	STL	W	05-03-01	3-0	40,61p,12	Boll	1-3	2-2	28-36	Leclaire/Toivonen	12,786
10	10/27	SJS	W	06-03-01	2-1	49,91p	Fedorov	1-7	5-5	18-17	Leclaire/Nabokov	13,234
11	10/31	at LAK	W	07-03-01	4-1	25,17,25,61s	Brule	0-5	5-6	36-34	Leclaire/LaBarbera	11,491
12	11/1	at ANA	S0L	07-03-02	1-2	13p	Schneider	1-6	6-6	20-34	Giguere/Norrena	17,174
13	11/4	STL	W	08-03-02	3-0	27,61,25	Malhotra	0-4	4-4	25-21	Leclaire/Toivonen	13,254
14	11/7	at CHI	L	08-04-02	2-5	97,13	Seabrook	0-6	2-2	26-35	Lalime/Norrena	9,717
15	11/9	at DET	L	08-05-02	1-4	61p	Holmstrom	1-7	4-6	16-36	Hasek/Leclaire	18,654
16	11/10	at NSH	SOL	08-05-03	3-4	11,27p,13	Erat	1-7	7-9	39-29	Mason/Norrena	15,947
17	11/12	NSH	L	08-06-03	1-4	9	Erat	0-1	3-3	30-31	Mason/Leclaire	12,554
18	11/14	CHI	W	09-06-03	4-2	61,91,49,25	Fritsche	0-1	3-3	21-18	Leclaire/Lalime	13,622
19	11/16	at STL	L	09-07-03	2-3	11,61	Mayers	0-6	3-3	30-23	Legace/Norrena	19,150
20	11/18	DET	SOL	09-07-04	4-5	10p,91p,61p,13	Franzen	3-5	2-4	40-35	Osgood/Leclaire	15,503
21	11/21	FLA	L	09-08-04	2-5	11p,61	Olesz	1-6	3-6	36-29	Vokoun/Leclaire	13,326
22	11/23	at MIN	w	10-08-04	4-0	19p,9p,49s,61	Peca	2-5	9-9	29-32	Leclaire/Backstrom	18,568
23	11/24	DET	SOW	11-08-04	3-2	27,12,61x	Nash	0-4	2-3	28-25	Leclaire/Osgood	17,513
24	11/26	at EDM	L	11-09-04	1-3	6p	Cogliano	1-7	3-3	37-20	Roloson/Norrena	16,839
25	11/29	at VAN	Ē	11-10-04	0-2	- -	Ohlund	0-5	4-4	26-21	Luongo/Norrena	18,630
26	12/01	at CGY	oTw	12-10-04	4-3	13,11,24p,11	Glencross	1-3	4-5	26-36	Norrena/Kiprusoff	19,289
27	12/01	DAL	SOL	12-10-04	1-2	13,11,24p,11	Hagman	0-5	5-5	26-34	Turco/Leclaire	12,233
28	12/03	COL	W	13-10-05	1-2 5-4	61,61,38p,13,49	Fritsche	1-3	2-3	26-34 31-36	Norrena/Budaj	12,233
29	12/03	MIN	L VV	13-10-05	1-2		Rolston	0-1	2-3 4-4	32-26	Backstrom/Leclaire	
						13						15,666
30	12/10	ANA	OTL	13-11-06	3-4	97p,24,13p	Pronger	2-9	3-6	35-28	Giguere/Leclaire	11,984
31	12/12	COL	W	14-11-06	4-1	27,40,24,91	Boll	0-2	3-3	16-16	Norrena/Theodore	13,150
32	12/15	at BOS	L	14-12-06	0-2	-	Reich	0-5	2-3	32-18	Auld/Norrena	14,058
33	12/18	CGY	L	14-13-06	1-3	11	Tanguay	0-6	5-6	37-23	Kiprusoff/Leclaire	13,181
34	12/21	LAK	w	15-13-06	2-1	12,13	Zherdev	0-2	6-7	35-34	Norrena/LaBarbera	14,034
35	12/23	NSH	L	15-14-06	1-3	49	Dumont	0-4	3-4	31-32	Mason/Norrena	15,481
36	12/26	ATL	W	16-14-06	2-0	49p,40	Fritsche	1-4	2-2	28-21	Leclaire/Lehtonen	15,726
37	12/27	at NSH	L	16-15-06	3-4	24p,9p,12	Koistinen	2-6	5-6	39-32	Mason/Norrena	14,331
38	12/29	CAR	W	17-15-06	4-1	13,97p,13,24	Klesla	1-6	3-4	23-24	Leclaire/Ward	17,453
39	12/31	EDM	W	18-15-06	4-2	12,61s,61p,61	Nash	1-3	4-4	33-28	Leclaire/Roloson	16,774
40	01/02	at ANA	L	18-16-06	1-2	51	Pronger	0-5	4-5	27-34	Giguere/Leclaire	17,174
41	01/03	at LAK	W	19-16-06	4-3	91,38,19,19	Peca	0-3	5-5	28-33	Norrena/LaBarbera	14,173
42	01/05	at SJS	L	19-17-06	2-3	51,91p	Rissmiller	1-3	1-1	23-19	Nabokov/Norrena	17,496
43	01/08	at STL	L	19-18-06	1-6	61	McDonald	0-2	2-3	18-31	Legace/Norrena	14,818
44	01/11	STL	W	20-18-06	6-4	61,6p,25,13,49,13p	Fritsche	2-5	5-6	37-30	Leclaire/Toivonen	15,233
45	01/12	NSH	SOW	21-18-06	2-1	97, 13x	Zherdev	0-1	3-3	29-27	Leclaire/Mason	16,230
46	01/15	VAN	W	22-18-06	3-2	6p,13p,25	Chimera	2-7	2-3	21-27	Leclaire/Luongo	13,555
47	01/17	at PHX	W	23-18-06	4-3	61,97p,13,61	Nash	1-2	5-7	32-35	Leclaire/Tellqvist	11,114
48	01/19	at DAL	L	23-19-06	1-3	13p	Barnes	1-3	3-3	30-14	Smith/Norrena	17,811
49	01/20	at COL	L	23-20-06	1-3	33	Guite	0-2	3-3	27-27	Theodore/Leclaire	17,197
50	01/22	at DAL	W	24-20-06	4-2	2,51,2p,61p	Russell	2-6	6-6	30-33	Leclaire/Smith	17,087
51	01/24	at CHI	W	25-20-06	1-0	40	Boll	0-5	6-6	27-30	Leclaire/Khabibulin	16,094
52	01/29	PHX	Ĺ	25-21-06	2-4	33,25	Mueller	0-2	2-3	24-28	Bryzgalov/Leclaire	15,127
53	01/31	at NSH	Ē	25-22-06	2-4	13p,49	Fiddler	1-3	6-7	33-31	Mason/Leclaire	13,745
54	02/02	MIN	ī	25-23-06	1-4	16	Rolston	0-4	3-3	34-20	Backstrom/Norrena	18,529+
55	02/05	WSH	OTL	25-23-07	3-4	61s,25,61	Ovechkin	0-4	3-3	31-37	Johnson/Norrena	14,450
56	02/07	at PHX	W	26-23-07	2-1	25s,13p	Zherdev	1-4	6-7	33-27	Norrena/Bryzgalov	13,918
57	02/08	at SJS	OTL	26-23-08	1-2	25	Thornton	0-2	3-4	32-22	Nabokov/Norrena	17,210
58	02/00	LAK	SOL	26-23-09	2-3	6p,61p	0'Sullivan	2-4	2-3	33-34	Cloutier/Leclaire	15,823
59	02/13	CHI	L	26-24-09	2-7	23p,33p	Byfuglien	2-6	3-5	26-31	Khabibulin/Norrena	14,918
60	02/15	at DET	W	27-24-07	5-1	61p,33,13,33,6p	Modin	2-5	3-4	23-21	Leclaire/Osgood	20,066
	02/13											
61 62	02/17	at STL at TOR	L L	27-25-09 27-26-09	1-5 1-3	61s 13	Perron Antropov	0-4 0-4	4-7 4-5	19-28 27-25	Legace/Leclaire Toskala/Leclaire	19,150 19,347
63	02/21	at OTT	SOW	28-26-09	3-2	61,91,61x	Nash	0-1	3-4	24-29	Leclaire/Emery	19,612
64	02/23	at MTL	W	29-26-09	3-0	61,51,27	Nash	0-3	6-6	22-31	Leclaire/Price	21,273
65	02/27	SJS	L	29-27-09	2-4	9,9	Roenick	0-2	3-5	19-32	Nabokov/Leclaire	16,029
66	02/29	at VAN	OTW	30-27-09	3-2	51,61,25	Chimera	0-3	4-4	33-23	Leclaire/Luongo	18,630
67	03/02	at EDM	SOL	30-27-10	3-4	61,25,23	Hemsky	0-4	5-6	38-29	Garon/Leclaire	16,839
68	03/04	at CGY	L	30-28-10	0-1	-	Conroy	0-6	4-4	39-19	Kiprusoff/Leclaire	19,289
69	03/07	EDM	OTL	30-28-11	1-2	49	Cogliano	0-4	1-2	31-17	Garon/Leclaire	14,933
70	03/09	TBL	W	31-28-11	5-3	9,26,19,25p,12	Chimera	1-4	7-7	25-27	Leclaire/Smith	14,796
71	03/14	CHI	L	31-29-11	3-6	33p,49,61	Kane	1-5	1-3	32-25	Lalime/Norrena	15,699
72	03/16	DET	W	32-29-11	4-3	27,55,27,13	Zherdev	0-2	4-6	17-46	Norrena/Hasek	18,188+
73	03/18	CGY	W	33-29-11	3-0	61,27,27	Nash	0-3	2-2	38-18	Norrena/Kiprusoff	14,270
74	03/19	at DET	L	33-30-11	1-3	27p	Zetterberg	1-7	4-5	23-27	Osgood/Norrena	19,061
75	03/22	DET	L	33-31-11	1-4	61	Zetterberg	0-5	3-5	12-21	Hasek/Norrena	17,681
76	03/25	at NSH	L	33-32-11	0-3	-	Hlavac	0-6	3-4	36-24	Ellis/Norrena	16,330
77	03/26	CHI	W	34-32-11	4-0	38p,4,9,19	Lindstrom	1-6	3-3	36-17	Norrena/Khabibulin	14,454
78	03/28	NSH	L	34-33-11	0-2	-	Hlavac	0-2	3-3	43-25	Ellis/Norrena	15,495
79	03/30	at CHI	S0L	34-33-12	4-5	51,19p,13,26	Kane	1-5	4-7	35-33	Khabibulin/Norrena	20,885
80	04/03	at DET	L	34-34-12	2-3	6p, 44	Zetterberg	1-6	6-7	22-39	Hasek/Leclaire	19,435
81	04/05	at STL	L	34-35-12	0-3	-	Boyes	0-2	2-4	25-25	Legace/Leclaire	19,150
82	04/06	STL	L	34-36-12	1-4	19p	Boyes	1-5	4-5	36-19	Toivonen/Norrena	17,739

⁺ Home Sellout

2006-07 FINAL STATISTICS

PLAYER	POS		GP	TOI	G	A	P	+/-	PIM	PP	SH	GW	S	S %
David Vyborny	RW		82	20:20	16	48	64	6	60	6	0	2	158	10.1
Rick Nash	LW		75 	19:11	27	30	57	-8	73	9	1	5	228	11.8
Fredrik Modin	LW		79	19:06	22	20	42	-3	50	6	0	4	220	10.0
Sergei Fedorov	C		73	19:56	18	24	42	-7	56	7	2	2	163	11.0
Jason Chimera	LW		82	15:22	15	21	36	2	91	2	2	2	151	9.9
Ron Hainsey	D		80	22:53	9	25	34	-19	69	7	0	0	136	6.6
Nikolai Zherdev	RW C		71 59	16:13 14:02	10	22	32	-19	26 35	3 5	0 1	2 4	164 81	6.1
Dan Fritsche	RW			14:02	12	15 17	27 27	3 -1		3	0	1		14.8
*Anson Carter Manny Malhotra	C		54 82	14:47	10 9	16	27 25	-1 -8	16 76	2	0	3	62 109	16.1 8.3
Anders Eriksson	D		62 79	20:12	0	23	23 23	-o 12	76 46	0	0	ა 0	78	0.0
Rostislav Klesla	D		75 75	20:12	9	23 13	23 22	-13	46 105	2	0	0	76 159	5.7
Gilbert Brule	C		75 78	10:38	9	10	22 19	-13 -21	28	3	0	0	98	9.2
Alexander Svitov	С		76 76	13:46	7	11	18	-21 -10	26 145	3 1	0	2	83	7.2 8.4
Adam Foote	D		70 59	24:44	3	9	12	-10 -17	71	2	0	0	78	3.8
Duvie Westcott	D		23	22:08	4	6	10	-17 -13	18	2	0	1	34	11.8
Aaron Johnson	D		61	12:43	3	7	10	-13 -9	38	0	0	0	52	5.8
Geoff Platt	C		26	10:03	4	5	9	1	10	0	0	0	40	10.0
Ole-Kristian Tollefse	_		70	14:13	2	3	5	2	123	1	0	0	39	5.1
Marc Methot	D		20	14:37	0	4	4	5	12	0	0	0	11	0.0
*Mark Hartigan	C		6	13:50	1	2	3	2	2	1	0	0	11	9.1
Bryan Berard	Ď		11	18:57	0	3	3	-4	8	0	0	0	22	0.0
Derrick Walser	Ď		9	12:13	2	0	2	-1	0	2	Ö	Ö	10	20.0
Jody Shelley	LW		72	4:51	1	1	2	-6	125	0	Ö	0	32	3.1
Jaroslav Balastik	LW		8	8:10	1	1	2	-3	4	1	0	0	6	16.7
Joakim Lindstrom	С		9	8:27	1	0	1	-3	4	0	0	0	9	11.1
*Joe Motzko	RW		7	6:26	1	0	1	0	0	0	0	0	10	10.0
Curtis Glencross	LW	ANA	2	10:43	1	0	1	-1	2	0	0	0	5	20.0
		CBJ	7	8:42	0	0	0	-4	0	0	0	0	3	0.0
		TOT	9	9:09	1	0	1	-5	2	0	0	0	8	12.5
Alexandre Picard	LW		23	7:49	0	1	1	-3	6	0	0	0	20	0.0
Zenon Konopka	С		6	5:00	0	0	0	-2	20	0	0	0	2	0.0
Steven Goertzen	RW		7	5:21	0	0	0	0	10	0	0	0	1	0.0
Filip Novak	D		6	9:55	0	0	0	1	2	0	0	0	3	0.0
Darcy Campbell	D		1	5:41	0	0	0	0	0	0	0	0	0	0.0
TOTALS			82		196	337	533		1337	65	6	28	2273	8.6
GOALTENDERS			GP	MIN	W	L	ОТ	S0	GA	SA	SV	GAA	SV%	
Tomas Popperle			2	45	0	0	0	0	1	14	13	1.33	.929	
Fredrik Norrena			55	2952	24	23	3	3	137	1420	1283	2.78	.904	
Pascal Leclaire			24	1315	6	15	2	1	65	629	564	2.97	.897	
*Ty Conklin			11	491	2	3	2	0	27	183	156	3.30	.871	
Brian Boucher		CHI	15	827	1	10	3	1	45	389	344	3.26	.884	
		CBJ	3	142	1	1	0	0	9	67	58	3.80	.866	
		TOT	18	969	2	11	3	1	54	456	402	3.34	.882	
TOTALS *Traded Player			82	4945	33	42	7	4	239	2313	2074	2.90	.897	

2006-07 SEASON NOTES

- Completed their sixth season in the National Hockey League with a 33-42-7 record (73 pts.), finishing fourth in the Central Division, 11th in the Western Conference and 24th in the NHL.
- Posted a 27-26-5 record from Dec. 2 through the end of the season and set franchise records for road wins (15) and road points (33) in a season.
- Accumulated 1,357 penalty minutes in 82 games, averaging 16.5 PIM per game, which was the third-highest total in the NHL and the third-highest in club
 history (1,505/18.4 PIM in 2002-03; 1,396/17.0 in 2005-06).
- From Jan. 1, 2004 through the end of the 2006-07 season, Columbus was the best team in the NHL in games decided in overtime or a shootout. The Jackets went 29-16 and earned 74 of a possible 90 points (.822) during that time. Tampa Bay ranked second with a 29-18 mark and 76 of a possible 94 points (.809).
- Left wing Rick Nash tallied 27-30-57 with 73 PIM in 75 games to lead the club in goals for the third-straight season and become the franchise's all-time leader in that category with 116 in 283 games. He played in his second-consecutive All-Star Game on Jan. 24 at Dallas and tallied 2-2-4 to lead the Western Conference to a 12-9 win.
- Right wing David Vyborny led the club in scoring for the second-straight season with 16-48-64 in 82 games, setting career highs for assists. He became the second player in franchise history to record back-to-back 40-assist seasons (Ray Whitney, 2001-03) and was the club's all-time leader in points (291), games played (477), assists (185), shorthanded goals (7) and multi-point games (64).
- Goaltender Fredrik Norrena went 24-23-3 with a 2.78 GAA, .904 SV% and three shutouts in 55 games to become the first netminder in franchise history to finish a season with a record over .500. He made 21 saves on Dec. 2 at Edmonton and 41 saves on Dec. 5 at Colorado to post back-to-back shutouts.

014	D. T. T.	ODDONENT	DECLU T	DECORD	COORE	00100110000000	01110		DIC	SE SA	W/I 00411E	4771
GM	DATE	OPPONENT	RESULT	RECORD	SCORE	CBJ GOAL SCORERS	GWG	PP	PK	SF-SA	W/L GOALIE	ATTN.
1	10/6	VAN	OTL	00-00-01	2-3	42p,9p	D. Sedin	2-5	3-4	20-44	Luongo/Leclaire	18,136+
2	10/7	at CHI	W	01-00-01	5-4	61p,40p,27p,61,10	Westcott	3-8	5-7	24-22	Leclaire/Khabibulin	17,133
3	10/9	PHX	W	02-00-01	5-1	13p,61p,13,77,10p	Nash	3-12	9-9	29-24	Leclaire/Morrison	16,298
4	10/14	at MIN	L	02-01-01	0-5	-	Rolston	0-3	5-7	24-30	Fernandez/Leclaire	18,568
5	10/20	TOR	L	02-02-01	2-4	27,16	Peca	0-7	3-4	25-27	Raycroft/Leclaire	17,303
6	10/21	at PIT	L	02-03-01	3-5	17p,33,13p	Malkin	2-11	6-9	39-34	Fleury/Norrena	14,637
7	10/23	SJS	L	02-04-01	0-3	-	Bernier	0-7	6-8	23-32	Toskala/Leclaire	16,067
8	10/27	LAK	W	03-04-01	2-0	13,33	Zherdev	0-5	8-8	14-38	Leclaire/Cloutier	16,087
9	10/28	at NJD	L	03-05-01	0-1	-	Parise	0-4	5-5	22-21	Brodeur/Leclaire	14,015
10	11/1	COL	L	03-06-01	3-5	91,33p,9	Rycroft	1-9	3-4	44-22	Theodore/Leclaire	16,007
11	11/3	CGY	SOW	04-06-01	5-4	91p,10p,9p,9p,27x	Malhotra	4-9	4-5	37-32	Leclaire/McLennan	16,103
12	11/4	at DET	L	04-07-01	1-4	6p	Zetterberg	1-9	7-7	17-37	Hasek/Leclaire	20,066
13	11/9	at STL	w	05-07-01	4-2	61p,97,49s,97	Fritsche	1-5	4-5	29-26	Leclaire/Legace	9,631
14	11/10	EDM	Ë	05-08-01	1-4	77p	Lupul	1-5	4-4	27-29	Roloson/Leclaire	16,902
15	11/12	at CHI	Ĺ	05-09-01	0-1	77 p	Kukkonen	0-8	3-3	28-19	Boucher/Norrena	14,078
16	11/12	NSH	Ĺ	05-10-01	4-5	25,61,61,33	Nichol	0-6 0-5	4-5	33-30	Vokoun/Lelclaire	16,283
17	11/15	COL	L	05-10-01	0-3	20,61,61,33		0-3 0-4	3-4	25-28	Budaj/Norrena	16,263
						-	Stastny					
18	11/18	at NSH	L	05-12-01	2-4	91p,49	Arnott	1-8	7-10	30-25	Vokoun/Leclaire	16,283
19	11/20	NSH	L	05-13-01	1-3	25	Nichol	0-2	5-6	24-23	Vokoun/Norrena	16,174
20	11/22	STL	SOL	05-13-02	3-4	13,97p,33	Guerin	1-6	2-2	32-38	Legace/Leclaire	15,279
21	11/24	at PHI	L	05-14-02	2-3	25,61p	Richards	1-6	4-5	41-22	Niittymaki/Leclaire	19,301
22	11/25	MIN	W	06-14-02	5-3	77,33,91,13,91p	Zherdev	1-5	3-4	33-22	Norrena/Fernandez	15,493
23	11/28	at VAN	L	06-15-02	0-1	-	Naslund	0-8	6-6	24-33	Luongo/Leclaire	18,630
24	12/1	at CGY	L	06-16-02	1-2	6р	Kobasew	1-5	4-4	19-31	Kiprusoff/Leclaire	19,289
25	12/2	at EDM	W	07-16-02	4-0	16,17p,77,49	Svitov	1-3	6-6	23-21	Norrena/Roloson	16,839
26	12/5	at COL	W	08-16-02	3-0	25.77.33	Chimera	0-2	4-4	21-42	Norrena/Budaj	17,339
27	12/9	at STL	W	09-16-02	5-1	33p,91,52,17,91	Fedorov	1-4	7-8	24-25	Norrena/Bacashihua	11,831
28	12/10	OTT	w	10-16-02	6-2	61p,61p,49p,6p,49p,27	Fritsche	5-11	6-7	31-33	Leclaire/Gerber	15,797
29	12/12	at DAL	W	11-16-02	3-1	9,49,25	Fritsche	0-6	7-8	23-26	Norrena/Turco	17,411
		at PHX						0-5	7-8 7-9			
30	12/14		SOL	11-16-03	4-5	77,61,91s,9	Comrie			25-29	Tellqvist/Norrena	11,301
31	12/16	CHI	L	11-17-03	4-6	61p,9,33p,16	Smolinski	2-5	1-2	36-24	Khabibulin/Norrena	17,288
32	12/18	DET	W	12-17-03	4-3	25s,61,91p,91	Fedorov	1-6	4-4	26-36	Norrena/Osgood	17,046
33	12/20	at DET	L	12-18-03	0-5	-	Cleary	0-6	4-6	27-25	Hasek/Norrena	20,066
34	12/22	VAN	W	13-18-03	3-2	44,77p,61	Nash	1-6	4-5	22-33	Norrena/Luongo	15,861
35	12/23	at NYI	L	13-19-03	0-4	-	Blake	0-9	9-9	26-23	DiPietro/Norrena	11,797
36	12/26	BOS	OTW	14-19-03	5-4	25,91s,9,91p,9	Vyborny	1-6	5-6	42-26	Norrena/Thomas	17,376
37	12/28	DET	L	14-20-03	4-7	6,9,49p,52p	Cleary	2-4	2-3	25-36	Osgood/Norrena	17,408
38	12/29	at MIN	0TL	14-20-04	3-4	25p,38,16	Walz	1-4	8-11	29-24	Fernandez/Conklin	18,568
39	12/31	CHI	W	15-20-04	3-1	91p,27,10	Malhotra	1-4	5-5	24-22	Norrena/Khabibulin	18,136+
40	1/3	at LAK	L	15-21-04	0-3	-	Camalleri	0-4	9-10	26-32	Garon/Norrena	16,451
41	1/5	at ANA	W	16-21-04	4-3	97,97,33,27	Malholtra	0-7	6-7	33-36	Norrena/Khabibulin	17,405
42	1/6	at SJS	Ë	16-22-04	2-5	17p,13p	Ehrhoff	2-7	5-10	19-33	Toskala/Norrena	17,496
43	1/9	STL	SOL	16-22-05	3-4	49,44,27p	Stempniak	1-5	3-4	22-24	Legace/Norrena	15,238
44	1/12	at NSH	L	16-23-05	0-2	47,44,27p	Arnott	0-2	4-4	22-24	Vokoun/Norrena	14,136
	1/12	NSH	Ĺ	16-24-05	1-4	-	Smithson	1-8	3-3	40-17	Mason/Norrena	
45			OTW	17-24-05		6p 91,97,37,33,25		0-1	3-3 3-3			16,825
46	1/16	at CHI			5-4	71,77,37,33,25	Chimera			18-28	Conklin/Khabibulin	10,263
47	1/18	at NSH	L	17-25-05	0-4	-	Legwand	0-5	3-4	33-26	Mason/Conklin	10,927
48	1/19	DET	W	18-25-05	3-1	49,16p,52p	Svitov	2-8	6-6	27-42	Norrena/Hasek	18,136+
49	1/26	BUF	W	19-25-05	3-2	61p,97,49	Fritsche	1-6	4-6	26-38	Norrena/Miller	18,136+
50	1/27	MIN	W	20-25-05	3-2	97p,49p,77	Carter	2-7	8-9	22-37	Norrena/Fernandez	18,136+
51	1/30	at VAN	SOW	21-25-05	3-2	77,49p,13x	Zherdev	1-2	1-3	22-37	Conklin/Luongo	18,630
52	1/31	at EDM	L	21-26-05	2-5	9p,33	Sykora	1-2	1-3	22-37	Markannen/Conklin	16,839
53	2/2	at CGY	L	21-27-05	2-6	97,25	Giordano	0-6	6-10	22-24	Kiprusoff/Conklin	19,289
54	2/6	PHX	L	21-28-05	0-3	-	Reinprecht	0-4	5-5	28-27	Joseph/Norrena	13,825
55	2/8	CGY	W	22-28-05	2-1	9,33	Modin	0-5	3-4	31-25	Norrena/McLennan	15,739
56	2/11	CHI	L	22-29-05	4-5	6p,77p,16,9	Bondra	2-4	3-4	28-28	Khabibulin/Leclaire	17,054
57	2/14	STL	L	22-30-05	2-4	61,16	Backes	0-3	3-3	22-17	Legace/Leclaire	14,295
58	2/16	SJS	W	23-30-05	3-0	33,17,91p	Modin	0-5	3-4	31-25	Norrena/Nabakov	16,045
59	2/18	MTL	Ë	23-31-05	2-3	13,17	Bouillon	0-4	4-4	33-28	Halak/Leclaire	16,116
60	2/20	at STL	SOL	23-31-06	4-5	9p,25,6p,61	Stempniak	2-4	5-8	31-35	Legace/Norrena	11,104
61	2/22	EDM	L	23-32-06	0-4	, p, 20, 0p, 0 1	Horcoff	0-5	5-7	28-28	Roloson/Norrena	15,541
62	2/24	at NYR	w	24-32-06	3-2	91,25s,61s	Nash	0-2	4-5	25-42	Norrena/Lundqvist	18,200
	2/24	NSH		24-32-07	3-4		Radulov	1-4		19-29	Mason/Conkln	16,220
63			SOL			33p,45,6			3-4			
64	2/27	at COL	L	24-33-07	2-3	61,61	Rycroft	0-4	1-2	23-23	Budaj/Norrena	17,127
65	3/2	at DAL	SOW	25-33-07	3-2	27,91,25x	Chimera	0-1	2-3	24-24	Norrena/Turco	17,147
66	3/3	at PHX	W	26-33-07	4-3	61,25,33p,61	Nash	1-6	5-7	27-35	Boucher/Joseph	16,207
67	3/7	LAK	OTW	27-33-07	3-2	47,9,9p	Vyborny	1-4	4-5	30-29	Norrena/Garon	15,154
68	3/9	DAL	L	27-34-07	0-3	-	Zubov	0-3	3-5	30-31	Turco/Norrena	17,284
69	3/10	at NSH	L	27-35-07	1-2	17	Legwand	0-4	4-4	29-33	Vokoun/Norrena	17,113
70	3/14	at ANA	SOW	28-35-07	5-4	33p,13,13,61,9x	Vyborny	1-7	5-5	27-38	Norrena/Giguere	17,174
71	3/16	at SJS	L	28-36-07	0-3	-	Thornton	0-4	6-6	35-24	Toskala/Norrena	17,496
72	3/17	at LAK	L	28-37-07	3-5	47,61,47	Blake	0-7	8-10	34-20	Garon/Norrena	17,197
73	3/20	CHI	w	29-37-07	5-2	17,33,33,23p,55p	Modin	2-7	4-5	30-24	Norrena/Khabibulin	15,195
74	3/22	at DET	SOW	30-37-07	2-1	55,91x	Fedorov	0-6	5-5	30-36	Norrena/Osgood	20,066
75	3/25	STL	W	31-37-07	4-1	23p,27,33,47	Malhotra	1-3	7-8	26-26	Norrena/Bacashihua	16,007
76	3/27	at STL	W	32-37-07	4-1	6p,33,33,61p	Modin	2-7	4-5	30-24	Norrena/Khabibulin	15,195
70 77	3/27	ANA	Ľ	32-38-07	2-5	44,91	Getzlaf	0-4	3-6	25-31	Giguere/Norrena	15,340
77 78	3/27	at CHI	Ĺ	32-39-07	1-3	25p	Havlat	1-6	2-2	32-25	Lalime/Boucher	14,111
78 79	3/30 4/1	DET	Ĺ	32-39-07 32-40-07	1-3	25p 61	Holmstrom	0-6	2-2	32-25	Hasek/Norrena	17,350
	4/1	at DET	Ĺ		0-3	-					Hasek/Norrena Hasek/Norrena	20,066
80				32-41-07			Calder	0-6	6-6	35-23		
81	4/5	DAL	0TW	33-41-07	2-1	27,61	Nash	0-3	6-6	28-20	Norrena/Smith	15,997
82	4/7	ANA	L	33-42-07	3-4	61,17,25	Getzlaf	0-4	1-3	45-25	Bryzgalov/Norrena	17,391

⁺ Home Sellout

2005-06 FINAL STATISTICS

PLAYER	POS		GP	TOI	G	Α	Р	+/-	PIM	PP	SH	GW	S	S %
	RW		80	20:41	22	43	65	+ /- -9	50	5	2	6	145	15.2
David Vyborny Rick Nash	LW		54	18:15	31	43 23	54	-9 5	50 51	ິງ 11	0	4	170	18.2
Nikolai Zherdev	RW		73	17:35	27	23 27	54 54	-13	50	10	0	0	170	13.9
	C	CDI	73 62	21:05	12			-13 -1	64	3	1	2		8.5
Sergei Fedorov	L	CBJ				31	43	=					142	
	•	TOT	67	21:01	12	32	44	-2	66	3	1	2	160	7.5
Jan Hrdina	C		75	16:57	10	23	33	-8	78	4	1	0	78	12.8
Bryan Berard	D		44	22:39	12	20	32	-29	32	11	0	2	126	9.5
Manny Malhotra	C		58	16:21	10	21	31	1	41	1	1	0	102	9.8
Jason Chimera	LW		80	12:40	17	13	30	-10	95	1	1	5	127	13.4
Trevor Letowski	RW		81	16:32	10	18	28	-2	36	1	1	1	135	7.4
Duvie Westcott	D		78	22:34	6	22	28	1	133	1	1	0	113	5.3
Jaroslav Balastik	LW		66	12:50	12	10	22	-1	26	7	0	2	158	7.6
Adam Foote	D		65	24:33	6	16	22	-16	89	2	2	1	67	9.0
Rostislav Klesla	D		51	21:26	6	13	19	-4	75	2	0	1	84	7.1
Ron Hainsey	D		55	17:47	2	15	17	13	43	1	0	0	81	2.5
Dan Fritsche	С		59	10:16	6	7	13	-14	22	0	0	0	93	6.5
Mark Hartigan	С		33	11:38	9	3	12	-1	22	3	0	1	54	16.7
Jody Shelley	LW		80	5:58	3	7	10	-4	163	0	0	1	39	7.7
Todd Marchant	С		18	20:05	3	6	9	-1	20	0	0	0	42	7.1
Aaron Johnson	D		26	14:11	2	6	8	9	23	1	0	1	28	7.1
Radoslav Suchy	D		79	19:55	1	7	8	-8	30	0	0	0	33	3.0
Luke Richardson	D		44	15:15	1	6	7	-18	30	0	0	0	24	4.2
Michael Rupp	RW	CBJ	39	9:03	4	2	6	-3	58	0	0	0	38	10.5
		TOT	40	9:00	4	2	6	-3	58	0	0	0	39	10.3
Geoff Platt	С		15	11:12	Ô	5	5	-4	16	Ō	Ō	Ō	29	0.0
Gilbert Brule	Ċ		7	13:11	2	2	4	-2	0	Ō	Ō	Ō	11	18.2
*Tyler Wright	Č		18	15:22	0	4	4	-3	20	Ō	Ō	Ō	26	0.0
Jamie Pushor	D		4	18:12	1	2	3	1	0	Ō	Ō	Ō	2	50.0
*Cale Hulse	D		27	15:04	Ö	3	3	-9	43	Ö	Ö	Ö	27	0.0
*Francois Beaucher	_		11	17:16	Ö	2	2	-6	11	0	Ö	0	16	0.0
Pascal Leclaire	G		33	54:39	Ö	1	1	0	2	0	Ö	0	0	0.0
Marc Denis	G		49	56:51	0	1	i	0	2	0	0	0	0	0.0
Peter Sarno	C		1	10:42	0	Ö	Ö	0	Õ	0	0	0	0	0.0
Joe Motzko	RW		2	10:35	0	0	0	-2	0	0	0	0	3	0.0
*Geoff Sanderson	LW		2	10:53	0	0	0	- <u>2</u> -1	0	0	0	0	7	0.0
Joakim Lindstrom	C		3	5:11	0	0	0	0	0	0	0	0	4	0.0
Cam Severson	LW		4	3:05	0	0	0	0	5	0	0	0	2	0.0
Ole-Kristian Tollefs			5	16:18	0	0	0	-2	2	0	0	0	3	0.0
Andy Delmore	ט וויי D		7	15:23	0	0	0	- <u>z</u> -1	2	0	0	0	3 7	0.0
Martin Prusek	G		9	41:29	0	0	0	0	0	0	0	0	0	0.0
	C		-		0	0	0	-	4	0	0	0	7	
Ben Simon	_		13	5:38	-	-	-	-4	-	_	_	_	-	0.0
Alexandre Picard	LW		17	9:08	0	0	0 0	-2	14	0	0	0	10	0.0
Steven Goertzen	RW		39	8:31	0	0	-	-17	44	0	0	0	23	0.0
TOTALS			82		215	359	574		1396	64	10	27	2250	9.6
GOALTENDERS			GP	MIN	W	L	OT	S0	GA	SA	SV	GAA	SV%	
Martin Prusek			9	373	3	3	0	0	20	165	145	3.22	.870	
Pascal Leclaire			33	1,804	11	15	3	0	97	1,084	987	3.23	.911	
Marc Denis			49	2,786	21	25	1	1	151	1,505	1,354	3.25	.900	
TOTALS			82	4,963	35	43	4	1	268	2,754	2,486	3.24	.903	
*Traded Player														

2005-06 SEASON NOTES

- Completed their fifth season in the National Hockey League with a 35-43-4 record (74 pts.), finishing third in the Central Division, 13th in the Western Conference and 25th in the NHL.
- Set franchise records for wins, home wins (23), road wins (12) and points in a season.
- Club won a franchise record six consecutive games from Mar. 24-Apr. 3 (3-2 vs. Calgary on Mar. 24; 5-4 at Detroit on Mar. 25; 4-1 vs. San Jose on Mar. 28; 4-2 at St. Louis on Mar. 31; 5-2 vs. Chicago on Apr. 1; 3-1 at Nashville on Mar. 3].
- Scored 10 shorthanded goals, which ranked 14th-T in the NHL. The club scored six goals at home (10th-T in NHL) and four on the road (16th-T in NHL). The 10 goals are the second-most in club history (12 in 2002-03), while the six scored at home are a new club record (4 in 2002-03).
- Were 14-4 in games decided in overtime (6-1) or a shootout (8-3), leading the NHL in winning percentage (.777) and ranking second in OT/SO wins (Dallas, 15). The club was 8-0 at home, the only team in NHL without a OT/SO loss at home, while the six wins in overtime tied the club record set in 2003-04.
- The Blue Jackets were the best team in the NHL in games decided in overtime or shootouts since Jan. 1, 2004, posting a record of 20-0-9 and a winning percentage of .845.
- Completed the first half of 2005-06 with a record of 12-27-2 (26 pts.) and were 8-11-0 at home and 4-16-2 on the road. Over the second half of the season, the club posted a 23-16-2 mark (48 pts.) and was 15-7-0 at home and 8-9-2 on the road. In the second half, Columbus ranked eighth in the NHL and fifth-T in the Western Conference in wins [Detroit 30] and 14th and eighth, respectively, in points (Detroit 65).
- The Blue Jackets ranked third in the NHL by earning 21 points in games in which they trailed after two periods (9 wins, 3 SO losses), trailing only Dallas (27, 12-3) and Edmonton (22, 9-4). The club won nine games when trailing after two periods this season, which is more than in the club's first four seasons combined (six).
- Left wing Rick Nash tallied 31 goals and led the club in goals for the second-straight season, despite missing 28 games due to injury. He improved his plus/minus rating by 40 from 2003-04 (-35 to 5). He had 1-1-2 vs. Chicago on Apr. 15 to become the first player since 2000-01 (Mario Lemieux, 35 goals in 43 games), and just the fifth in the last 10 years, to record 30 goals in a season when playing in fewer than 60 games. Collected his first career hat trick at Detroit on Apr. 7.

GM	DATE	OPPONENT	RESULT	RECORD	SCORE	CBJ GOAL SCORERS	W/T GOAL	PP	PK	SF-SA	W/L GOALIE	ATTN.
1	10/5	at WSH	L	00-01-00	2-3	49,49	Zubrus	0-9	6-8	37-3A 37-19	Kolzig/Leclaire	16,325
2	10/3	CGY	Ĺ	00-01-00	1-3	10p	Langkow	1-5	8-8	20-38	Kiprusoff/Denis	18,136+
3	10/7	at CHI	W	01-02-00	3-2	25,4p,45	Shelley	1-4	7-8	27-32	Denis/Khabibulin	11,062
4	10/12	at SJS	L VV	01-02-00	1-4	23,4p,43 21	Primeau	0-6	8-8	27-32	Nabokov/Denis	17,496
5	10/12	at ANA	Ĺ	01-03-00	3-4	38,4p,38p	Carney	2-9	5-6	19-36	Giguere/Leclaire	12,930
6	10/14	at LAK	Ĺ	01-04-00	1-3	13	Cammalleri	0-7	7-9	20-31	LaBarbera/Denis	17,156
7	10/10	SJS	W	02-05-00	4-1	9,25p,52,25	Chimera	1-7	6-7	25-26	Denis/Toskala	15,388
8	10/21	DET	L VV	02-03-00	0-6	7,23p,32,23	Williams	0-7	4-5	17-36	Legace/Denis	18,136+
9	10/24	DET	Ĺ	02-00-00	2-6	4p,10	Datsyuk	1-8	4-3 6-9	33-37	Legace/Denis	16,130+
7 10	10/24	NSH	OTW	03-07-00	3-2		Foote	1-6	0-7 10-12	34-24	Prusek/Vokoun	15,110
	10/28	MIN	SOW	03-07-00	3-2 2-1	10,42p,52s 52,10x		0-5	3-3	53-28	Prusek/Vokoun Prusek/Fernandez	
11				04-07-00		•	Letowski	0-5 1-9	3-3 7-8			15,669
12	10/29	at MIN	L		1-3	9p	Burns			16-24	Fernandez/Prusek	18,568
13	11/1	at EDM	L	04-09-00	1-5	97p 9	Hemsky	1-4	4-6	24-35	Markkanen/Denis	16,839
14	11/3	at CGY	L	04-10-00	1-2	•	Nilson	0-4	7-7	17-31	Kiprusoff/Denis	19,289
15	11/4	at VAN	L	04-11-00	3-5	13,9p,13	Carter	1-6	4-6	24-26	Auld/Denis	18,630
16	11/9	STL	w	05-11-00	3-1	9,9,26	Vyborny	0-3	8-9	23-25	Denis/Lalime	16,058
17	11/11	EDM	L	05-12-00	1-3	26	Pisani	0-5	1-1	30-21	Markkanen/Denis	18,136+
18	11/13	LAK	Ŀ	05-13-00	2-8	26,25	Frolov	0-4	6-8	29-28	Garon/Prusek	16,174
19	11/16	STL	Ŀ	05-14-00	0-2	-	Stempniak	0-5	5-5	36-16	Sanford/Denis	15,802
20	11/18	at DAL	L	05-15-00	3-6	4p,4p,15	Lehtinen	2-7	5-8	18-29	Turco/Prusek	18,532
21	11/20	at PHX	L	05-16-00	1-5	17	Nagy	0-6	7-9	24-33	Leneveu/Denis	13,953
22	11/23	NSH	L	05-17-00	2-4	13,27p	Legwand	1-6	7-8	37-41	Mason/Leclaire	15,833
23	11/25	COL	L	05-18-00	0-5	-	Svatos	0-1	2-4	35-34	Aebischer/Leclaire	18,136+
24	11/26	at STL	W	06-18-00	4-3	27,22,17,47p	Johnson	1-3	4-5	19-34	Prusek/Sanford	15,002
25	11/30	at MIN	sow	07-18-00	3-2	10,15,40x	Balastik	0-4	3-4	31-34	Leclaire/Roloson	18,568
26	12/1	at STL	L	07-19-00	1-4	40p	Wideman	1-8	8-11	26-44	Lalime/Leclaire	12,307
27	12/8	NYI	SOW	08-19-00	4-3	13p,52p,91p,9x	Vyborny	3-7	8-10	27-40	Leclaire/DiPietro	15,728
28	12/9	at ATL	L	08-20-00	2-5	40p,13	Petrovicky	1-5	5-6	28-31	Garnett/Leclaire	14,260
29	12/11	NJD	OTW	09-20-00	3-2	13,13p,4	Berard	1-5	7-7	39-30	Denis/Brodeur	17,157+
30	12/13	PHI	L	09-21-00	1-3	38p	Forsberg	1-8	5-5	24-31	Esche/Denis	16,263
31	12/15	at CAR	L	09-22-00	1-2	20	Brind'Amour	0-4	6-7	26-32	Gerber/Leclaire	11,069
32	12/17	at NSH	L	09-23-00	3-7	61p,38s,9	Sullivan	1-4	8-9	26-32	Vokoun/Denis	16,020
33	12/20	at DET	SOL	09-23-01	3-4	61,15p,13	Williams	1-5	7-7	33-38	Osgood/Leclaire	20,066
34	12/21	DAL	L	09-24-01	3-5	40,61,20	Barnes	0-8	6-7	26-35	Hedberg/Leclaire	16,859
35	12/23	NSH	L	09-25-01	4-5	40p,15,40p,25s	Hall	2-10	4-7	39-22	Vokoun/Denis	16,330
36	12/26	CHI	OTW	10-25-01	4-3	97p,52s,13,40	Balastik	1-8	7-8	32-45	Denis/Khabibulin	17,441
37	12/28	ANA	W	11-25-01	1-0	25	Chimera	0-10	4-4	42-40	Denis/Giguere	17,387+
38	12/30	at CHI	W	12-25-01	3-2	49,13,61	Nash	0-3	4-5	21-43	Denis/Anderson	13,229
39	12/31	at DET	L	12-26-01	2-5	61,25	Samuelsson	0-5	4-6	15-43	Osgood/Denis	20,066
40	1/5	at SJS	L	12-27-01	3-6	61p,20,61p	Stevenson	2-4	3-5	31-39	Toskala/Denis	15,275
41	1/7	at COL	SOL	12-27-02	2-3	91,61	Tanguay	0-2	5-7	21-48	Aebischer/Leclaire	18,007
42	1/8	at PHX	W	13-27-02	5-2	97,61,4p,4p,4p	Berard	3-4	8-9	15-34	Denis/Joseph	14,436
43	1/11	PIT	W	14-27-02	6-1	61,9,13p,40p,40,91	Vyborny	2-6	8-8	32-29	Leclaire/Sabourin	18,136
44	1/13	at TBL	L	14-28-02	2-4	13p,9	St. Louis	1-3	6-6	24-39	Burke/Denis	20,425
45	1/14	at FLA	OTW	15-28-02	5-4	61,9,91,25,9p	Vyborny	1-8	6-7	23-52	Leclaire/Luongo	17,991
46	1/16	NYR	W	16-28-02	4-3	25,9p,45,61	Nash	1-3	1-1	32-36	Denis/Weekes	16,355
47	1/18	DET	L	16-29-02	0-4	-	Holmstrom	0-7	5-7	26-41	Osgood/Leclaire	17,089
48	1/20	STL	SOW	17-29-02	4-3	13p,9s,38,61x	Nash	1-4	7-7	35-44	Denis/Sanford	17,268
49	1/21	at NSH	L	17-30-02	2-7	10s,4p	Perrault	1-4	4-7	29-48	Vokoun/Leclaire	15,416
50	1/24	VAN	W	18-30-02	6-5	25,38p,13p,4p,38p,10	Letowski	4-9	4-6	43-33	Denis/Auld	16,192
51	1/27	MIN	W	19-30-02	4-3	6,4p,61,91	Fedorov	1-9	4-6	25-28	Leclaire/Roloson	17,153
52	1/28	NSH	W	20-30-02	4-3	9,61p,15s,9	Vyborny	1-3	6-9	24-27	Denis/Vokoun	18,136
53	2/1	at CGY	SOW	21-30-02	2-1	13p,40x	Balastik	1-5	2-2	20-37	Denis/Kiprusoff	19,289
54	2/2	at EDM	SOW	22-30-02	2-1	13,25x	Chimera	0-4	6-6	19-28	Denis/Markkanen	16,839
55	2/6	at VAN	L	22-31-02	4-7	61,13p,97,61p	Sedin	2-9	6-11	33-38	Auld/Denis	18,630
56	2/8	LAK	W	23-31-02	7-4	10,10,40p,25,9p,91,25	Vyborny	2-5	3-3	36-27	Denis/Garon	16,162
57	2/10	COL	L	23-32-02	1-4	38	Svatos	0-2	1-3	29-27	Budaj/Denis	18,136+
58	2/11	at NSH	L	23-33-02	2-5	61,13	Upshall	0-4	4-6	25-36	Vokoun/Denis	17,113
59	3/2	at COL	L	23-34-02	0-1	-	Clark	0-6	6-7	24-40	Aebischer/Leclaire	18,007
60	3/4	at LAK	L	23-35-02	2-3	13,13	Cammalleri	0-6	6-7	26-35	Garon/Denis	17,238
61	3/5	at ANA	SOW	24-35-02	3-2	40p,13p,61x	Nash	2-9	5-6	34-45	Leclaire/Giguere	16,124
62	3/7	CHI	L	24-36-02	1-3	27	Sharp	0-4	4-4	28-44	Anderson/Denis	16,137
63	3/9	PHX	W	25-36-02	5-4	61p,38,13,20,25	Chimera	1-7	4-5	30-33	Leclaire/Joseph	17,066
64	3/11	EDM	OTW	26-36-02	4-3	10,91,13,97	Klesla	0-6	4-6	31-27	Denis/Roloson	18,136+
65	3/13	at STL	OTL	26-36-03	2-3	61,25	Backman	0-4	5-7	30-31	Lalime/Leclaire	12,130
66	3/15	at CHI	L	26-37-03	2-3	45,61p	Calder	1-5	3-3	35-29	Khabibulin/Denis	10,130
67	3/17	VAN	L	26-38-03	2-3	6p,27	Morrison	1-6	3-5	24-33	Auld/Leclaire	16,163
68	3/19	ANA	L	26-39-03	3-4	13p,49,61	Lupul	1-9	5-6	28-29	Giguere/Denis	16,519
69	3/21	PHX	L	26-40-03	2-5	52p,91	Doan	1-4	4-5	33-36	Joseph/Leclaire	15,581
70	3/24	CGY	W	27-40-03	3-2	27,13,25	Chimera	0-7	7-8	28-28	Denis/Kiprusoff	17,041
71	3/25	at DET	SOW	28-40-03	5-4	97,9,61,27,40x	Balastik	0-2	3-3	27-44	Leclaire/Osgood	20,006
72	3/28	SJS	W	29-40-03	4-1	61,61p,42,27	Nash	1-2	5-5	23-29	Denis/Toskala	16,094
73	3/31	at STL	W	30-40-03	4-2	40,25,61,61p	Nash	1-4	6-6	20-30	Leclaire/Lalime	14,101
74	4/1	CHI	W	31-40-03	5-2	13,42,40,42p,9s	Balastik	1-7	6-7	24-29	Denis/Anderson	17,394
75	4/3	at NSH	W	32-40-03	3-1	27s,25,42	Chimera	0-8	9-10	28-37	Leclaire/Mason	12,073
76	4/7	at DET	SOL	32-40-04	5-6	61p,42,49,61,61	Holmstrom	1-3	2-3	23-36	Legace/Denis	20,066
77	4/8	DET	L	32-41-04	2-4	38,27	Williams	0-2	4-4	29-30	Osgood/Leclaire	18,136+
78	4/11	at DAL	Ĺ	32-42-04	2-3	15,91	Svoboda	0-4	5-7	17-26	Turco/Denis	18,543
79	4/13	STL	w	33-42-04	4-1	91p,42,47,27	Hartigan	1-7	5-5	31-27	Leclaire/Bacashihua	16,262
80	4/15	CHI	w	34-42-04	5-2	49,42,9,9,61	Vyborny	0-4	2-2	29-36	Denis/Khabibulin	16,555
81	4/16	at CHI	Ĺ	34-43-04	3-4	9,61p,91s	Calder	1-5	9-11	16-41	Anderson/Leclaire	10,733
82	4/18	DAL	w	35-43-04	5-4	9,10,5,42p,91p	Fedorov	2-5	4-5	31-36	Denis/Hedberg	17,103
											3	•

⁺ Home Sellout

2003-04 FINAL STATISTICS

PLAYER																			
Rick Nash	PLAYER	POS		GP	TOI	G	Α		PTS	+/-	F	РΙΜ	PP	SI	H G'	W	GT	S	S%
Davidy Nporny	Rick Nash	LW		80	17:37	41			57	-35		87	19	0		7	2	269	15.2
Todd Marchant C	David Vyborny	RW		82	20:22	22	31		53	-26		40	8	4	. 2	2	0	158	13.9
Trevor Letweski RW 73 16.19 15 17 32 -12 16 4 0 1 0 126 11.9 16.8 Reget Famores on LW 67 16.20 13 16 29 -9 34 5 0 1 0 191 6.8 Reget Famores on LW 67 16.20 13 16 29 -9 34 5 0 1 1 0 191 6.8 Reget Famores on LW 67 16.20 13 16 29 -9 34 5 0 1 1 0 191 6.8 Reget Famores on LW 67 16.20 13 16 29 -9 34 5 0 0 1 0 1 1 1 8.8 Reget Famores on LW 67 16.20 13 16 29 -9 34 5 0 0 1 0 1 1 1 1 8.8 Reget Famores on LW 67 16.20 13 16 29 -9 34 5 0 0 1 0 1 1 1 1 8.8 Reget Famores on LW 67 16.20 13 191 6.6 Reget Famores on LW 67 16 1 1 1 1 1 1 1 1 1 1 1 1 1 1 1 1 1		LW		57	16:10	13	21		34	-11				0			0	137	9.5
Trevor Letworki RW 73 16.19 15 17 32 -12 16 4 0 0 1 0 126 11.8 18.0 14.0 15.0 15.0 16 29 -9 34. 5 0 1 0 191 6.8 18.0 Anders Eriksson LW 67 16.20 13 16 29 -9 34. 5 0 0 1 0 191 6.6 Manny Malhotra C 6 8B 1917 6 20 26 -24 26 2 0 0 1 1 1 84 83. 3 March Series C 8B 1917 6 20 26 -24 26 2 0 0 0 1 1 1 1 84 83. 3 March Series C 70T 55 134.8 12 13 25 -5 24 1 0 0 2 0 0 107 11.2 Brian Holzinger C 6 8B 13.3 15.17 1 0 0 1 1 -4 2 2 0 0 0 0 0 0 0 10 11.2 Brian Holzinger C 7 0 13 15.17 1 0 0 1 1 -4 2 2 0 0 0 0 0 0 0 0 10 11.2 Brian Holzinger C 7 0 18 32 2.2 13 25 -5 24 1 1 0 0 2 0 107 11.2 Brian Holzinger C 7 0 18 32 2.2 13 25 -7 28 1 0 0 0 0 0 0 0 1 14 7.1 Brian Holzinger C 7 0 18 2 2 2 31 40 1 1 1 1 0 96 7.3 April 11.2 Brian Holzinger C 8 18 12.2 1 1 1 13 25 -7 28 1 1 0 0 0 0 0 1 1 1 2 4 1 1 1 0 96 7.3 April 11.2 Brian Holzinger C 8 18 12.2 1 1 1 1 1 1 1 1 1 1 1 1 1 1 1 1 1	Todd Marchant	С		77	20:38	9	25		34	-17		34	4	0		2	0	163	5.5
*Geoff Sanderson LW 67 16:20 13 16 29 -9 34 5 0 1 0 191 6.8 8.3 Andrew Cassels C 58 19:17 6 20 27 -6 18 2 0 1 1 0 191 6.8 8.3 Andrew Cassels C 58 19:17 6 20 27 -6 18 2 0 0 1 1 0 191 6.8 8.3 Andrew Cassels C 58 19:17 6 20 26 -24 26 2 0 0 0 1 1 1 184 8.3 Andrew Cassels C 58 19:17 6 20 26 -24 26 2 0 0 0 1 1 191 6.8 8.3 Andrew Cassels C 58 19:17 1 6 20 26 -24 26 2 0 0 0 0 1 191 11.7 Brian Holzinger C CBJ 13 15:17 1 0 1 1 -4 2 0 0 0 0 0 0 11.7 The Cassels C 5 13:48 12 13 25 -5 24 1 0 0 2 0 1007 11.2 Brian Holzinger C CBJ 13 15:17 1 0 1 1 -4 2 0 0 0 0 0 0 11.7 The Cassels C 5 13:48 12 13 25 -7 28 1 1 0 0 2 0 1007 11.2 Brian Holzinger C CBJ 13 15:17 1 0 0 1 -4 2 0 0 0 0 0 0 14 7.1 The Cassels C 5 13:48 12 13 25 -7 28 1 1 0 0 0 0 0 10 17 11.2 Brian Holzinger C CBJ 13 15:17 1 0 0 1 -4 2 0 0 0 0 0 0 1 1 0 96 73.3 Jaroslav Spacek D 58 23:26 5 17 22 -13 40 0 1 1 1 1 0 0 96 73.3 Jaroslav Spacek D 58 23:26 5 17 22 -13 40 0 1 1 1 1 0 0 96 73.3 Jaroslav Spacek D 58 23:26 5 17 22 -13 40 0 1 1 1 1 0 0 96 73.3 Jaroslav Spacek D 58 23:26 5 17 22 -13 40 0 1 1 1 0 0 0 0 80 2.5 The Cassels C 5 1 1 2 0 108 4.6 The Cassels C 5 1 1 2 0 108 4.6 The Cassels C 5 1 1 2 0 108 4.6 The Cassels C 5 1 1 2 0 108 4.6 The Cassels C 5 1 1 2 0 108 4.6 The Cassels C 5 1 1 2 1 1 1 1 1 1 1 1 1 1 1 1 1 1 1 1				73		15								Ō			Ō	126	
Andrew Cassels C														Ō			Ō		
Andrew Cassels C										-				_			-		
Manny Mathotra C						•				_				-					
Prian Holizinger CC CBJ 33 15:17 1 0 1 1 4 4 2 2 0 0 0 0 0 0 1 1 2 1 1 2 1 3 2 5 7 28 1 0 0 0 0 0 1 1 1 1			CRI			-								-					
Brian Holzinger C	riality riadiodia	·												_			-		
Jaroslav Spacek Deriver Wight C 68 Al-34 Alexander Svitov C CBJ 29 Alexander Svitov Alexander Svitov C CBJ 29 Alexander Svitov C CBJ 29 Alexander Svitov C CBJ 29 Alexander Svitov Alexander Svitov Alexander Svitov C CBJ 29 Alexander Svitov Alexander Svitov Alexander Svitov C CBJ 29 Alexander Svitov C CBJ 29 Alexander Svitov Alexande	Brian Holzinger	r								-			-	_			-		
Jarosla Spacek D 58 23:26 5 17 22 -13 45 2 1 2 0 108 4.6	Di lan Hotzinger	U								-			-	_		-	-		
Type Wright	Jaroclay Spacok	n	101										-	-			-		
Carry Lsydor														-			-		
Rostisla Klesla D	, ,						-							_			-		
Alexander Svitov														_			-		
**Lasse Pirjeta C		_	CDI										•	-			•		
*Lase Pirjeta C 57 10-46 2 8 100 -6 20 0 0 0 0 78 26 Derrick Walser D 27 18:23 1 8 9 -6 22 1 0 0 0 0 35 2.9 Aaron Johnson D 27 15:01 2 6 8 -2 32 0 0 1 1 0 33 6.1 Duvie Westcott D 34 21:10 0 7 7 7 -15 39 0 0 0 0 0 43 0.0 Jody Sheltey LW 76 7:14 3 3 6 -10 228 1 0 0 0 1 0 0 62 4.8 Luke Richardson D 64 20:07 1 5 6 -11 48 0 0 1 0 0 0 62 4.8 Luke Richardson D 64 20:07 1 5 6 -11 48 0 0 1 0 0 0 0 15 6.7 Espen Knutsen C 9 16:18 1 3 4 -2 6 1 1 0 0 0 0 0 15 6.7 Espen Knutsen C 14 15:27 0 4 4 4 -5 2 0 0 0 0 0 0 11 0.3 Scott Lachance D 77 18:58 0 4 4 -2 3 44 0 0 0 0 0 0 35 0.0 David Ling RW 50 7:45 1 2 3 -3 98 0 0 0 0 0 0 0 11 0.0 David Ling RW 29 10:17 1 2 3 -7 16 0 0 0 0 0 18 5.6 Kent McDonell RW 29 10:17 1 2 3 -7 16 0 0 0 0 0 18 5.6 Brad Moran C 2 10:03 1 1 2 -1 2 0 0 0 0 0 0 18 5.6 Brad Moran C 2 10:03 1 1 2 -1 2 0 0 0 0 0 0 16 12.5 *Todd Rohoff D 24 19:14 0 2 2 2 -12 8 0 0 0 0 0 0 16 12.5 *Todd Rohoff D 24 19:14 0 2 2 2 -1 2 8 0 0 0 0 0 0 0 19 5.3 Jaremy Reich C 9 7:38 0 1 1 1 -3 20 0 0 0 0 0 0 19 5.3 Darritsche C 9 7:38 0 1 1 1 -3 20 0 0 0 0 0 0 19 5.3 Darritsche C 9 7:38 0 1 1 1 -3 20 0 0 0 0 0 0 19 5.3 Darritsche C 9 7:38 0 1 1 1 -3 20 0 0 0 0 0 0 19 5.3 Darritsche C 9 7:38 0 1 1 1 -3 20 0 0 0 0 0 0 0 19 5.3 Darritsche C 9 7:38 0 1 1 1 -3 20 0 0 0 0 0 0 0 19 5.3 Darritsche C 9 7:38 0 1 1 1 -3 20 0 0 0 0 0 0 0 19 5.3 Darritsche C 9 7:38 0 1 1 1 -3 20 0 0 0 0 0 0 0 0 19 5.3 Darritsche C 9 7:38 0 1 1 1 -3 20 0 0 0 0 0 0 0 0 0 0 0 0 0 0 0 0 0 0	Alexander Syllov	C											•				-		
Derrick Walser	¥L District	^	101							_				-			-		
Aaron Johnson D 29 15-01 2 6 8 -2 32 0 0 1 0 33 6.1							_			_			•	-		-	•		
Duvie Westcott D		_							-				•	_			•		
Jody Shelley		_											-	_			-		
Luké Richardson D 64 20:07 1 5 6 -11 48 0 0 1 0 34 2.9 Mark Hartigan C 9 16:18 1 3 4 -2 6 1 0 0 0 15 6.7 Espen Knutsen C 14 15:27 0 4 4 -2 6 1 0 0 0 11 0.0 Scott Lachance D 77 18:58 0 4 4 -23 44 0 0 0 0 35 0.0 David Ling RW 50 7:45 1 2 3 -7 16 0 0 0 45 2.2 Tim Jackman RW 19 9:55 1 2 3 -7 16 0 0 0 0 18 5.6 Kent McDonell RW 29 10:30		_				-			•				-	_		-	-		
Mark Hartigan C 9													-	_			•		
Espen Knutsen C 14 15:27 0 4 4 4 -5 2 0 0 0 0 0 111 0.0 Scott Lachance D 77 18:58 0 4 4 4 -23 444 0 0 0 0 0 35 0.0 David Ling RW 50 7.45 1 2 3 -3 98 0 0 0 0 0 0 45 2.2 Tim Jackman RW 19 9.55 1 2 3 -7 16 0 0 0 0 0 18 5.6 Kent McDonell RW 29 10:17 1 2 3 -7 36 0 0 0 0 0 23 4.3 Andrej Nedorost LW 9 13:02 2 0 2 0 6 0 0 0 0 0 16 12.5 Brad Moran C 2 10:03 1 1 2 -1 2 0 0 0 0 0 16 12.5 Brad Moran C 2 10:03 1 1 2 -1 2 0 0 0 0 0 0 4 25 Trodd Rohloff D 24 19:14 0 2 2 -1 2 8 0 0 0 0 0 0 16 0.0 Marc Denis 6 66 58:16 0 2 2 2 0 10 0 0 0 0 0 0 0 0 0 0 0 0 0													_	_			-		
Scott Lachance D	•			-									-	_	-		-		
David Ling RW 50 7:45 1 2 3 -3 98 0 0 0 0 0 45 2.2	•					-				_			-	_	-		-		
Tim Jackman RW 19 9:55 1 2 3 -7 16 0 0 0 0 18 5.6 Kent McDonell RW 29 10:17 1 2 3 -7 36 0 0 0 0 0 23 4.3 A.3 Andre) Nedorost LW 9 13:02 2 0 2 0 6 0 0 0 0 0 0 16 12.5 Brad Moran C 2 10:03 1 1 2 -1 2 0 0 0 0 0 0 16 12.5 Brad Moran C 2 10:03 1 1 2 -1 2 0 0 0 0 0 0 16 12.5 Brad Moran C 2 10:03 1 1 2 -1 2 0 0 0 0 0 0 16 0.0 Marc Denis G 6 65 8:16 0 2 2 0 10 0 0 0 0 0 16 0.0 Donald MacLean C 4 11:41 1 0 1 1 -1 0 0 0 0 0 0 0 0 0 10 10 10 Dan Fritsche C 19 8:24 1 0 1 -5 12 0 0 0 0 0 0 19 5.3 Andrei Scholler Britische C 9 7:38 0 1 1 1 -3 20 0 0 0 0 0 0 19 5.3 Darrel Scoville D 8 19:14 0 1 1 1 -4 6 0 0 0 0 0 0 0 3 0.0 Darrel Scoville D 8 19:14 0 1 1 1 -4 6 0 0 0 0 0 0 0 0 5 0.0 Eacht Komarniski D 2 14:48 0 0 0 0 0 0 0 0 0 0 0 0 0 0 0 0 0 0 0		_				-							_	_	-		-		
Kent McDonell RW 29 10:17 1 2 3 -7 36 0 0 0 0 0 23 4.3	•												•				-		
Andrej Nedorost LW 9 13:02 2 0 2 0 6 0 0 0 0 0 16 12.5 Brad Moran C 2 10:03 1 1 2 -1 2 0 0 0 0 0 4 25 ** **Todd Rohloff D 24 19:14 0 2 2 -12 8 0 0 0 0 0 0 0 0 0 0 0 0 0 0 0 0 0 0										•			•	•			-		
Brad Moran C 2 10:03 1 1 2 -1 2 0 0 0 0 4 25									-	•			•	-			•		
*Todd Rohloff D 24 19:14 0 2 2 2 -12 8 0 0 0 0 0 16 0.0 Marc Denis G 66 58:16 0 2 2 0 0 10 0 0 0 0 0 0 0 0 0.0 Donald MacLean C 4 11:41 1 0 1 1 -1 0 0 0 0 0 0 0 0 10 10 10 Dan Fritsche C 19 8:24 1 0 1 1 -5 12 0 0 0 0 0 19 5.3 Jeremy Reich C 9 7:38 0 1 1 1 -3 20 0 0 0 0 0 0 3 0.0 Darrel Scoville D 8 19:14 0 1 1 1 -4 6 0 0 0 0 0 0 5 0.0 Zenith Komarniski D 2 14:48 0 0 0 0 0 0 0 0 0 0 0 1 0 0 1 0.0 Rike Pandolfo LW 3 8:18 0 0 0 0 -2 0 0 0 0 0 0 3 0.0 Greg Mauldin C 6 8:47 0 0 0 0 -2 4 0 0 0 0 0 0 0 3 0.0 Greg Mauldin C 6 8:47 0 0 0 0 -2 4 0 0 0 0 0 0 0 0 0 0 0 0 0 0 0 0 0 0				-			_			•			_	_	-		-		
Marc Denis G 66 58:16 0 2 2 0 10 0						-				-			•	-	-		•	-	
Donald MacLean C		_				_						-	_	_	-		-		
Dan Fritsche C						0				-			_	_	-		-	-	
Jeremy Reich C 9 7:38 0 1 1 -3 20 0 0 0 0 3 0.0							•		-	-		-	•	_	-		•		
Darrel Scoville	Dan Fritsche	_			8:24	1	_		1				_	_	-		0		
Zenith Komarniski D 2 14:48 0 0 0 0 0 0 0 0 0 0 0 0 0 0 1 0.0 Mike Pandolfo LW 3 8:18 0 0 0 0 -2 0 0 0 0 0 0 0 3 0.0 Greg Mauldin C 6 8:47 0 0 0 0 -2 4 0 0 0 0 0 0 6 0.0 Joe Motzko RW 2 7:15 0 0 0 0 0 0 0 0 0 0 0 0 0 0 0 0 0 0 0	Jeremy Reich				7:38	0	1		1	-3		20	_	0	-		0		0.0
Mike Pandolfo LW 3 8:18 0 0 0 -2 0 0 0 0 3 0.0 Greg Mauldin C 6 8:47 0 0 0 -2 4 0 0 0 0 6 0.0 Joe Motzko RW 2 7:15 0 <t< td=""><td>Darrel Scoville</td><td>D</td><td></td><td></td><td>19:14</td><td>0</td><td>1</td><td></td><td>1</td><td>-4</td><td></td><td>6</td><td>0</td><td>0</td><td>(</td><td>)</td><td>0</td><td>5</td><td>0.0</td></t<>	Darrel Scoville	D			19:14	0	1		1	-4		6	0	0	()	0	5	0.0
Greg Mauldin C 6 8:47 0 0 0 -2 4 0 0 0 6 0.0 Joe Motzko RW 2 7:15 0 <t< td=""><td>Zenith Komarniski</td><td>D</td><td></td><td></td><td>14:48</td><td>0</td><td>0</td><td></td><td>0</td><td>0</td><td></td><td>0</td><td>0</td><td>0</td><td>(</td><td>)</td><td>0</td><td>1</td><td>0.0</td></t<>	Zenith Komarniski	D			14:48	0	0		0	0		0	0	0	()	0	1	0.0
Joe Motzko RW 2 7:15 0				3	8:18	0	•					0		•			0	3	0.0
Joe Motzko RW 2 7:15 0	Greg Mauldin	С		6	8:47	0	0		0	-2		4	0	0	()	0	6	0.0
*J-L Grand-Pierre RW 16 7:25 0 0 0 0 -3 12 0 0 0 0 15 0.0 Fred Brathwaite G 21 50:01 0 0 0 0 2 0 0 0 0 0 0 0 0 0 0 0 0 0 0		RW		2	7:15	0	0		0	0		0	0	0	()	0	1	0.0
Fred Brathwaite G 21 50:01 0 0 0 0 2 0	*Jamie Pushor	D		7	13:12	0	0		0	-2		2	0	0	()	0	6	0.0
Fred Brathwaite G 21 50:01 0 0 0 2 0	*J-L Grand-Pierre	RW		16	7:25	0	0		0	-3		12	0	0	()	0	15	0.0
Pascal Leclaire G 2 59:45 0		G		21	50:01	0	0		0	0		2	0	0	()	0	0	0.0
TOTALS 82 198 333 531 1275 60 6 28 4 2535 7.8 GOALTENDERS GP MIN W L OT SO GA SA SV GAA SV% Marc Denis 66 3,796 21 36 7 5 162 1,808 1,646 2.56 .918 Fred Brathwaite 21 1,050 4 11 1 0 59 515 456 3.37 .897 Pascal Leclaire 2 119 0 2 0 0 7 62 55 3.53 .899 TOTALS 89 4,965 25 49 8 5 228 2,385 2,157 2.76 .913	Pascal Leclaire	G		2	59:45	0	0		0	0			0	0	()	0	0	0.0
Marc Denis 66 3,796 21 36 7 5 162 1,808 1,646 2.56 .918 Fred Brathwaite 21 1,050 4 11 1 0 59 515 456 3.37 .897 Pascal Leclaire 2 119 0 2 0 0 7 62 55 3.53 .899 TOTALS 89 4,965 25 49 8 5 228 2,385 2,157 2.76 .913							333	3	531	_	1	275		6			4	2535	
Fred Brathwaite 21 1,050 4 11 1 0 59 515 456 3.37 .897 Pascal Leclaire 2 119 0 2 0 0 7 62 55 3.53 .899 TOTALS 89 4,965 25 49 8 5 228 2,385 2,157 2.76 .913																			
Pascal Leclaire 2 119 0 2 0 0 7 62 55 3.53 .899 TOTALS 89 4,965 25 49 8 5 228 2,385 2,157 2.76 .913											-								
TOTALS 89 4,965 25 49 8 5 228 2,385 2,157 2.76 .913									-										
. ,	Pascal Leclaire				119				C)		-		62	55	3.53		.899	
*Traded Player	TOTALS			89	4,965		25	49	8	3	5	22	28	2,385	2,157	2.76		.913	
	*Traded Player																		

2003-04 SEASON NOTES

- Posted a 25-45-8-4 record (62 pts.) in their fourth NHL season, finishing fourth in the Central Division, 14th in the Western Conference and 27th in the NHL under head coaches Doug MacLean and Gerard Gallant. Gallant took over as interim head coach on Jan. 1 and led the club to a 16-24-4-1 record, including a season-high and club record-tying four consecutive wins from Mar. 21-27.
- The Blue Jackets successfully killed off 287-of-337 opponent power plays for an 85.2 percent penalty killing percentage, which ranked ninth in the NHL and was the second-highest in club history. Columbus killed off 134-of-152 at home (88.2 pct./4th in NHL) and 153-of-185 on the road (82.7 pct./17th in NHL). The club finished the season by killing off 68-of-73 [93.2 pct.) over the final 17 games.
- The Blue Jackets dressed 12 different players who were born in the 1980s with those players accounting for 43.5 percent of the club's goals (77-of-177). Columbus dressed all four of its first round draft picks D Rostislav Klesla (2000), G Pascal Leclaire (2001), LW Rick Nash (2002) and RW Nikolai Zherdev (2003) for the first time vs. San Jose on Dec. 31 and all four played in their first game together at Phoenix on Feb. 20.
- Left wing Rick Nash won the Rocket Richard trophy as the NHL's leading goal scorer (41 tied with Atlanta's Ilya Kovalchuk and Calgary's Jarome Iginla), becoming the youngest player in NHL history to lead the league in goal scoring. The 19-year-old finished the season with 41-16-57 in 80 games and also led the NHL with a team-record 19 power play goals. He was the first teenager to play in the All-Star Game since Quebec's Owen Nolan (19 years, 340 days) and Pittsburgh's Jaromir Jagr (19 years, 337 days) in 1992.
- Right wing Nikolai Zherdev made his Blue Jackets debut on Dec. 2 and went on to tally 13-21-34 and 54 PIM in 57 games. He ranked in the top 10 among NHL rookies in points per game [3rd, 0.60], assists (5th), points (T-6th), power play goals (sixth-T), shots (sixth-T, 137) and goals (ninth-T) and had 1-1-2 in the YoungStars Game as part of the NHL's All-Star Weekend.
- Right wing David Vyborny led the club with four shorthanded goals, which tied for fourth in the NHL and established a new club record (Mike Sillinger 3, 2002-03). He set career marks to finish second on the club in goals and points with 22-31-53 in 82 games. He led the club in assists and was the only player to compete in every game, extending his consecutive games played streak to 162. He notched his first career hat trick on Nov. 7 vs. Atlanta, tied a team record with five points (1-4-5) on Feb. 28 vs. Colorado and was named the NHL Player of Week (Feb. 23-29).
- Goaltender Marc Denis went 21-36-7 with a 2.56 goals-against average, .918 save percentage and five shutouts in 2003-04, tying his career high and the franchise record for shutouts in a season. He also set a career high in save percentage, eclipsing his previous best of .917 in 1999-00 with Colorado.

GM	DATE	OPPONENT	RESULT	RECORD	SCORE	CBJ GOAL SCORERS	W/T GOAL	PP	PK	SF-SA	W-L GOALIE	ATTN.
1	10/9	at ATL	L	0-1-0-0	1-2	38	Tamer	0-6	7-8	27-27	Nurminen/Denis	17,918
2	10/11	NYR	W	1-1-0-0	5-0	10,9p,20,61p,5p	Letowski	3-11	3-3	36-25	Denis/Markkanen	18,136+
3	10/13	VAN	W	2-1-0-0	3-2	9p,26,61	Nash	1-4	4-4	26-29	Denis/Cloutier	16,580
4	10/16	CHI	W	3-1-0-0	2-1	61p,26p	Marchant	2-7	3-3	36-31	Denis/Thibault	16,158
5	10/18	at NSH	L	3-2-0-0	2-3	32,9p	G. Johnson	1-5	4-4	28-33	Vokoun/Brathwaite	10,499
6	10/22	at DET	L	3-3-0-0	1-4	61	Datsyuk	0-5	1-2	19-28	Legace/Denis	20,066
7	10/23	TBL	Ļ	3-4-0-0	0-1	-	Lecavalier	0-4	2-2	20-28	Grahame/Denis	16,542
8	10/25	DAL	L	3-5-0-0	2-3	61p,38	Dimaio	1-8	1-1	27-34	Turco/Denis	18,136+
9	10/28	at VAN at EDM	L OTL	3-6-0-0	3-6	9,5,61	Chubarov	0-5 1-4	1-2	19-28	Hedberg/Brathwaite	18,630
10 11	10/30 11/1	at CGY	L	3-6-0-1 3-7-0-1	3-4 0-3	61,9s,61p	Isbister Leopold	0-5	5-5 2-3	22-41 15-34	Salo/Denis McLennan/Denis	15,946 14,539
12	11/7	ATL	W	4-7-0-1	4-2	9,8,9,9s	Vyborny	0-6	2-3 4-5	23-14	Denis/Dafoe	16,827
13	11/9	CGY	w	5-7-0-1	4-3	45p,45,25p,8p	Sanderson	3-8	5-5	28-45	Denis/Sabourin	17,957
14	11/11	at MTL	ï	5-7-1-1	1-1	61p	Nash	1-3	5-5	36-31	Denis/Garon	18,765
15	11/13	at OTT	Ĺ	5-8-1-1	2-5	10p,9s	Hossa	1-9	7-12	17-35	Lalime/Brathwaite	15,297
16	11/14	BOS	Ĺ	5-9-1-1	0-4	-	McGillis	0-3	1-2	24-27	Potvin/Denis	18,136+
17	11/16	PHX	T	5-9-2-1	2-2	61p,25	Cassels	1-4	3-4	27-31	Denis/Burke	16,631
18	11/19	at DET	L	5-10-2-1	1-5	8p	Hull	1-3	4-5	38-42	Legace/Denis	20,066
19	11/20	DET	W	6-10-2-1	3-0	61,25,49	Nash	0-3	3-3	24-25	Denis/Legace	18,136+
20	11/22	NYI	W	7-10-2-1	2-1	61,26	Marchant	0-5	6-6	29-25	Brathwaite/DiPietro	16,578
21	11/25	EDM	T	7-10-3-1	3-3	27,8p,10p	Dvorak	2-5	4-4	34-34	Denis/Conklin	16,465
22	11/26	at NSH	L	7-11-3-1	2-4	61,27	Orszagh	0-3	7-8	28-33	Vokoun/Denis	10,185
23	11/29	WSH	L	7-12-3-1	3-5	61,28,61p	Bondra	1-4	1-2	28-24	Kolzig/Denis	17,158
24	12/2	ANA	W	8-12-3-1	2-1	9p,61p	Nash	2-6	3-3	32-31	Denis/Gerber	16,525
25 26	12/4 12/6	NSH at COL	L L	8-13-3-1 8-14-3-1	2-4	13,61	G. Johnson	0-3 0-6	4-4 1-4	39-24 36-38	Vokoun/Denis Sauve/Denis	16,166 18,007
26 27	12/6	PHI	T	8-14-3-1 8-14-4-1	1-5 1-1	61 27	Sakic	0-6 0-2	1-4 5-5	36-38 20-41	Brathwaite/Boucher	17,063
28	12/10	STL	OTL	8-14-4-1 8-14-4-2	2-3	25,61p	Kapanen Weight	1-6	ว-ว 1-2	32-33	Johnson/Brathwaite	17,063
29	12/12	at PIT	L	8-15-4-2	2-3 3-5	23p,13,10	Holzinger	1-4	3-5	26-25	Caron/Brathwaite	11,989
30	12/16	at STL	OTL	8-15-4-3	1-2	25p, 10, 10	Tkachuk	1-4	3-4	27-37	Osgood/Denis	16,091
31	12/19	CGY	L	8-16-4-3	1-2	61	Lombardi	0-13	6-6	34-21	Kiprusoff/Denis	16,561
32	12/20	at MIN	Ē	8-17-4-3	2-5	8,10	Zyuzin	0-5	1-1	29-35	Roloson/Denis	18,568
33	12/23	PHX	L	8-18-4-3	1-2	61	Tanabe	0-5	1-2	28-26	Burke/Brathwaite	16,993
34	12/26	at CHI	W	9-18-4-3	4-1	9,27,61,9	Malhotra	0-2	2-2	33-31	Brathwaite/Leighton	13,517
35	12/27	DAL	L	9-19-4-3	3-4	13,61,20	Matvichuk	0-3	2-3	24-18	Turco/Denis	17,419
36	12/29	STL	L	9-20-4-3	2-3	8p,26p	R. Johnson	2-6	4-5	25-34	Johnson/Denis	17,715
37	12/31	SJS	L	9-21-4-3	0-1	-	McCauley	0-4	3-3	26-29	Nabokov/Denis	18,136+
38	1/2	at TBL	W	10-21-4-3	2-0	44,27	Klesla	0-1	1-1	15-37	Denis/Grahame	13,609
39	1/3	at FLA	L	10-22-4-3	0-1	-	Weiss	0-4	3-3	42-34	Luongo/Denis	15,874
40	1/6	at COL	L	10-23-4-3	0-6	-	Blake	0-7	1-2	35-36	Aebischer/Brathwaite	18,007
41	1/8	at SJS	OTW T	11-23-4-3	3-2	28,42p,61p	Nash	2-6	3-3	25-36	Denis/Nabokov	14,549
42 43	1/10 1/11	at LAK at ANA	T T	11-23-5-3 11-23-6-3	2-2 2-2	2p,26 13,61	Klatt Nash	1-3 0-5	0-2 7-7	33-32 37-43	Denis/Cechmanek Gerber/Denis	18,118 15,559
43 44	1/15	at STL	Ĺ	11-23-6-3	2-2 3-5	13p,26,8	Boguniecki	1-5	2-4	26-26	Divis/Denis	17,709
45	1/16	LAK	OTW	12-24-6-3	3-2	8,61p,61	Nash	1-6	1-1	31-24	Denis/Cechmanek	17,707
46	1/18	EDM	T	12-24-7-3	4-4	9,28,13p,61p	Brewer	2-7	3-4	38-30	Denis/Conklin	18,136+
47	1/21	STL	W	13-24-7-3	3-1	26p,27,27	Malhotra	1-6	5-5	30-28	Denis/Osgood	16,242
48	1/22	at CHI	L	13-25-7-3	0-7	- ' '	Moen	0-2	4-5	30-39	Anderson/Brathwaite	11,347
49	1/24	CHI	W	14-25-7-3	4-3	61p,27,61p,28	Wright	2-13	4-5	34-23	Denis/Anderson	18,136+
50	1/27	NJD	L	14-26-7-3	3-4	61p,28,41	Gionta	1-5	2-3	31-39	Brodeur/Denis	18,136+
51	1/29	NSH	L	14-27-7-3	4-6	8p,10,10p,28p	Walker	3-6	3-6	31-31	Vokoun/Brathwaite	16,335
52	1/31	MIN	o <u>T</u> w	15-27-7-3	2-1	9p,2	Eriksson	1-3	5-5	29-32	Denis/Roloson	18,136+
53	2/2	at PHX	Ţ	15-27-8-3	3-3	2,9s,2	Eriksson	0-4	6-6	29-32	Denis/Boucher	12,291
54	2/4 2/11	at DAL	L	15-28-8-3	0-1	- 2- /7.0	Arnott	0-4	4-4	18-29	Turco/Denis	18,012
55 56	2/11	LAK at TOR	OTW L	16-28-8-3 16-29-8-3	3-2 1-4	3p,47,9 26	Vyborny Roberts	1-6 0-3	1-1 3-5	34-32 19-28	Denis/Cechmanek Belfour/Denis	16,221 19,356
57	2/12	SJS	OTL	16-27-8-3	1-2	8	Sturm	0-3	3-3 4-4	24-50	Nabokov/Denis	18,136+
58	2/14	NSH	W	17-29-8-4	4-2	27,27p,3s,17	Spacek	1-5	4-4	23-34	Denis/Vokoun	17,340
59	2/18	at ANA	Ë	17-30-8-4	1-3	8	Prospal	0-5	5-5	20-34	Giguere/Denis	12,898
60	2/20	at PHX	Ē	17-31-8-4	2-3	10,3	Langkow	0-6	5-6	28-31	Pelletier/Leclaire	14,327
61	2/21	at LAK	L	17-32-8-4	3-4	45,61,61	Laperriere	0-4	5-6	21-42	Huet/Denis	18,118
62	2/23	at SJS	L	17-33-8-4	2-4	44,2	Cheechoo	0-3	4-5	26-38	Nabokov/Leclaire	14,886
63	2/25	CHI	L	17-34-8-4	3-4	9,2,28p	Calder	1-5	4-4	42-28	Anderson/Denis	17,220
64	2/27	at CHI	W	18-34-8-4	4-3	46,9p,8,22	Richardson	1-5	4-6	29-36	Brathwaite/Leighton	12,477
65	2/28	COL	OTW	19-34-8-4	5-4	9p,8,13p,27,3p	Spacek	3-7	4-5	44-36	Denis/Sauve	18,136+
66	3/2	at CAR	w	20-34-8-4	3-0	61p,10,27	Nash	1-4	4-4	17-25	Denis/Weekes	9,839
67	3/3	at DAL	L	20-35-8-4	2-4	61p,61p	Guerin	2-3	3-3	17-36	Tugnutt/Denis	18,008
68	3/6 3/8	VAN	L	20-36-8-4 20-37-8-4	0-4 1-4	- (1-	Ohlund Cole	0-6 1-5	2-2 3-4	32-24	Hedberg/Denis Irbe/Brathwaite	18,136+ 16,411
69 70	3/0	CAR DET	L L	20-37-6-4	2-4	61p 10,13	Hull	0-5	3-4 4-4	28-38 33-35	Joseph/Denis	18,136+
70 71	3/11	at STL	Ĺ	20-38-8-4	2-4 3-5	16,10,10	Tkachuk	0-3	3-5	22-32	Osgood/Denis	19,661
72	3/14	at MIN	Ĺ	20-40-8-4	2-3	9p,10p	Daigle	2-2	6-6	21-30	Fernandez/Denis	18,568
73	3/16	at EDM	Ē	20-41-8-4	2-3	16,25	Moreau	0-4	3-3	23-27	Conklin/Denis	16,839
74	3/18	at CGY	Ē	20-42-8-4	0-2	-	Lombardi	0-7	4-4	23-35	Kiprusof/Denis	17,479
75	3/21	at VAN	w	21-42-8-4	5-4	19,61,13,26p,13	Zherdev	1-3	6-6	23-31	Denis/Hedberg	18,630
76	3/24	MIN	W	22-42-8-4	2-0	47,61	A. Johnson	0-2	8-8	23-20	Denis/Roloson	17,732
77	3/26	ANA	W	23-42-8-4	3-1	9,28,13	Wright	0-4	4-5	29-44	Brathwaite/Gerber	18,136+
78	3/27	at NSH	OTW	24-42-8-4	3-2	61,13p,28	Wright	1-5	7-7	32-37	Denis/Vokoun	17,113
79	3/29	at BUF	Ŀ	24-43-8-4	0-6	-	Kalinin	0-5	3-3	23-39	Biron/Brathwaite	15,263
80	3/31	DET	L	24-44-8-4	2-3	10,36	Lang	0-7	1-1	32-30	Legace/Denis	18,136+
81	4/2	COL	L	24-45-8-4	2-4	13p,3	Svatos	1-5	3-4	39-40	Aebischer/Denis	18,136+
82	4/3	at DET	W	25-45-8-4	4-1	2p,61,10,9	Nash	1-2	4-4	17-33	Denis/Legace	20,066

⁺ Home Sellout

2002-03 FINAL STATISTICS

PLAYER	POS	GP	TOI	G	A	PT:		+/-	PIM	PP	SI				S	S %
Ray Whitney	LW	81	21:00	24	52	76		-26	22	8	2				35	10.2
Andrew Cassels	С	79	19:51	20	48	68		-4	30	9	1	•			13	17.7
Geoff Sanderson	LW	82	18:43	34	33	67		-4	34	15	2			_	86	11.9
David Vyborny	RW	79	16:20	20	26	46		12	16	4	1	-			25	16.0
Jaroslav Spacek	D	81	24:47	9	36	45		-23	70	5	C	•		-	66	5.4
Mike Sillinger	С	75	19:08	18	25	43		-21	52	9	3	_			28	14.1
Rick Nash	LW	74	13:56	17	22	39		-27	78	6	0				54	11.0
Tyler Wright	С	70	16:07	19	11	30		-25	113	3	2				80	17.6
*Grant Marshall	RW	66	13:56	8	20	28		-8	71	3	0	_		-	96	8.3
Lasse Pirjeta	LW	51	11:28	11	10	21		-4	12	2	0	2	1) (30	13.8
Derrick Walser	D	53	14:51	4	13	17		-9	34	3	C) 2		3 0	36	4.7
Rostislav Klesla	D	72	18:45	2	14	16		-22	71	0	C	0		3 0	39	2.2
Sean Pronger	С	78	11:31	7	6	13		-26	72	1	C	0		0 (57	10.4
Luke Richardson	D	82	23:31	0	13	13		-16	73	0	C	0) !	6	0.0
Espen Knutsen	С	31	16:44	5	4	9		-15	20	3	C	1) 2	28	17.9
Matt Davidson	RW	34	11:48	4	5	9		-12	18	0	C	0	1) 2	28	14.3
Hannes Hyvonen	RW	36	10:02	4	5	9		-11	22	0	C	0	1) 4	48	8.3
Duvie Westcott	D	39	18:40	0	7	7		-3	77	0	C	0	1) 2	27	0.0
David Ling	RW	35	7:56	3	2	5		-6	86	0	C	0	1) ;	37	8.1
Jody Shelley	LW	68	6:07	1	4	5		-5	249	0	C	0	1) ;	39	2.6
Tomi Kallio	RW	12	14:52	1	2	3		-7	8	0	C	0) 2	20	5.0
Darren Van Impe	D	14	18:28	1	1	2		-6	10	0	1	0		1 '	1	9.1
J-L Grand-Pierre	D	41	13:38	1	0	1		-6	64	0	C	0) (32	3.1
Andrej Nedorost	С	12	9:15	0	1	1		-6	4	0	C	0) '	10	0.0
Jamie Allison	D	48	11:56	0	1	1		-15	99	0	C	0) 2	23	0.0
Scott Lachance	D	61	20:00	0	1	1		-20	46	0	C	0) ;	35	0.0
Mathieu Darche	LW	1	6:57	0	0	0		-1	0	0	C	0)	0	0.0
Darrel Scoville	D	2	14:30	0	0	0		0	4	0	C	0)	1	0.0
Kent McDonell	RW	3	8:40	0	0	0		-1	0	0	C	0)	4	0.0
Blake Bellefeuille	С	3	7:00	0	0	0		0	0	0	C	0)	0	0.0
Kevin Dineen	RW	4	10:40	0	0	0		0	12	0	C	0)	7	0.0
Paul Manning	D	8	13:02	0	0	0		0	2	0	C	0)	4	0.0
Jean-Francois Labl	be G	11	41:00	0	0	0		0	2	0	0) 0)	0	0.0
Marc Denis	G	77	58:35	0	0	0		0	6	0	C) 0)	0	0.0
TOTALS		82		213	362	57	5		1,505	71	1:	2 29	'	2 2,	143	9.9
GOALTENDERS		GP	MIN		W	L	т	S)	GA	SA	SV	GAA	SV%	1	
Marc Denis		77	4,51	1	27	41	8	5	2	232	2,404	2,172	3.09	.903		
Jean-Francois Labl	oe	11	451		2	4	0	0		27	233	206	3.59	.884		
TOTALS		82	4,984	4	29	45	8	5		263	2,641	2,378	3.17	.900		
*Traded Player												•				

2002-03 SEASON NOTES

- Posted 29-42-8-3 record (69 pts.) in their third NHL season, finishing fifth in the Central Division, 15th in the Western Conference and 28th in the NHL under head coaches Dave King and Doug MacLean. The club went 14-20-4-2 under King and 15-22-4-1 with MacLean.
- Set franchise record with 29 wins, surpassing inaugural season total of 28, while the club's 69 points represented a 12-point improvement from 2001-02 and fell just two shy of the club record of 71 set in 2000-01.
- Established franchise record for home wins and points in a season after registering 20-14-5-2 record (47 pts.) at Nationwide Arena. The Jackets set a franchise record regulation unbeaten streak at home from Jan. 20-Feb. 12 (4-0-2-0) and also had a five-game streak from Oct. 27-Nov. 9 (4-0-0-1). The club averaged 17,744 fans per game, including 23 sellouts.
- Won three consecutive road games for the first time in franchise history (2-1 at Minnesota on Jan. 8, 3-2 at Vancouver on Jan. 10 and 7-2 at Calgary on Jan. 11).
- Despite being the last team in the NHL to record a overtime win in 2002-03 (2-1 at Montreal on Feb. 13), Columbus finished the campaign with a 5-1-2 record in its last eight overtime contests and 4-3-8 overall.
- Netted a franchise record 71 power play goals and finished fourth in the NHL in penalty killing on home ice with a 86.5% success rate. The club also set a record with 12 shorthanded goals, tying for second best in the League. Mike Sillinger led the club with three shorthanded tallies and finished tied for second in the NHL with six shorthanded points.
- Goaltender Marc Denis set the NHL record for minutes played with 4,511 in 77 games, surpassing the mark of 4,433 set by New Jersey's Martin Brodeur in 1995-96. He also led the NHL in appearances, shots faced (2,404) and saves (2,172). His 77 games are tied for second on the all-time list, trailing only St. Louis' Grant Fuhr who appeared in 79 during the 1995-96 campaign. He had consecutive games started streaks of 21 (Nov. 27-Jan. 10), 20 (Oct. 10-Nov. 22), 16 (Jan. 13-Feb. 19) and 15 (Feb. 23-Mar. 24). He failed to start in consecutive games just once this season (Mar. 25 at Los Angeles and Mar. 28 at Edmonton).
- Left wing Ray Whitney became the second Blue Jacket to appear in the NHL All-Star Game. He tallied 24-52-76 in 81 games to set club records for points, assists and multi-point games (19) in a season. Whitney tied for first in the NHL with 34 power play assists.
- Left wing Geoff Sanderson topped the 30-goal mark for the sixth time in his NHL career and second time with the Blue Jackets. He established a team record with 34 goals.
- Defenseman Jaroslav Spacek shattered the club record for points by a defenseman by collecting 9-36-45 in 81 games.
- Center Tyler Wright became the first Jacket to net multiple hat tricks in a season, notching three-goal games on Oct. 27 vs. Los Angeles and Mar. 20 vs. Toronto.

014	DATE	ODDONENT	DECLUT	DECORD	COORE	OR LOCAL COORERS	W/T COAL	DD	DI	CE C4	W I 00411E	ATTN
GM	DATE	OPPONENT	RESULT	RECORD	SCORE	CBJ GOAL SCORERS	W/T GOAL	PP	PK	SF-SA	W-L GOALIE	ATTN.
1	10/10	CHI	w	1-0-0-0	2-1	61,16p	Sillinger	1-6	6-7	33-32	Denis/Thibault	18,136+
2	10/12	at NJD	L	1-1-0-0	2-3	19p,34	Elias	1-6	9-9	20-23	Brodeur/Denis	17,098
3	10/14	PHX	L	1-2-0-0	2-4	21p,3	Wilson	1-11	6-9	32-36	Boucher/Denis	18,136+
4	10/17	at STL	L	1-3-0-0	1-7	3p	Boguniecki	1-5	6-10	23-33	Divis/Denis	14,708
5	10/19	FLA	W	2-3-0-0	4-1	29p,9,25p,8	Vyborny	2-4	6-6	22-27	Denis/Luongo	17,424
6	10/23	TBL	T	2-3-1-0	2-2	8,8p	Andreychuk	1-8	5-6	26-27	Hodson/Labbe	17,306
7	10/25	SJS	L	2-4-1-0	4-5	29p,14p,14,24	Damphousse	2-4	5-6	24-38	Kiprusoff/Denis	16,802
8	10/27	LAK	w	3-4-1-0	5-1	8,28,24,28s,28p	Wright	1-6	4-4	33-25	Denis/Storr	17,106
									4-4		Thibault/Denis	10,203
9	10/29	at CHI	L	3-5-1-0	2-3	3,21	Arnason	0-3		22-22		
10	11/1	DAL	W	4-5-1-0	4-2	14,16p,25p,28	Cassels	2-8	7-7	28-40	Denis/Tugnutt	17,203
11	11/3	BUF	W	5-5-1-0	3-2	28,25p,23p	Walser	2-7	5-5	26-32	Denis/Biron	18,136+
12	11/5	WSH	OTL	5-5-1-1	3-4	8p,28p,14p	Bondra	3-7	2-3	29-37	Charpentier/Denis	16,532
13	11/7	at STL	W	6-5-1-1	5-2	8,23p,25p,14,25s	Cassels	2-6	5-5	31-28	Denis/Brathwaite	17,278
14	11/9	NYR	W	7-5-1-1	6-3	61,24,61,8,19,28s	Sanderson	0-4	6-6	25-34	Denis/Blackburn	18,136+
15	11/12	at COL	L	7-6-1-1	4-5	16s,8p,8p,3	Reinprecht	2-4	6-7	35-51	Roy/Denis	18,007
16	11/14	ANA	Ē	7-7-1-1	2-3	8p,28	Rucchin	1-4	2-3	28-44	Giguere/Denis	17,398
17	11/14	at NSH	Ť	7-7-1-1	1-1	8	Legwand	0-1	3-3	25-34	Denis/Dunham	14,730
18	11/17	at DAL	OTL	7-7-2-2	2-3	8,14	Turgeon	0-1	4-4	15-42	Turco/Denis	18,532
19	11/20	STL	W	8-7-2-2	3-2	16p,29p,9	Vyborny	2-6	6-6	20-28	Denis/Barrasso	18,136
20	11/22	at BUF	L	8-8-2-2	4-5	14s,23,9,20	Patrick	0-6	6-6	21-33	Miller/Denis	15,711
21	11/23	at OTT	L	8-9-2-2	2-5	9,41	Hossa	0-2	3-3	39-30	Prusek/Labbe	15,684
22	11/27	EDM	L	8-10-2-2	1-3	61	Smyth	0-3	2-3	16-19	Salo/Denis	17,745
23	11/29	at NYI	W	9-10-2-2	4-2	14,25,14,61	Whitney	0-4	5-6	28-31	Denis/Osgood	14,625
24	11/30	CAR	Ë	9-11-2-2	2-4	41,9p	Cole	1-4	4-5	27-42	Irbe/Denis	18,136
25	12/3	at NYR	Ē	9-12-2-2	3-5	9,41,25p	Lindros	1-4	4-4	31-35	Blackburn/Denis	17,802
					2-3				3-4			
26	12/6	at SJS	L	9-13-2-2		8s,8p	Damphousse	1-7		30-23	Nabokov/Denis	17,496
27	12/7	at LAK	W	10-13-2-2	4-2	61p,14,23p,28	Walser	2-7	6-6	25-30	Denis/Potvin	18,118
28	12/9	at PHX	T	10-13-3-2	3-3	8,61,3	Radivojevic	0-4	6-7	22-41	Denis/Boucher	9,639
29	12/12	NJD	W	11-13-3-2	4-2	25p,14p,9,28	Vyborny	2-5	3-3	29-42	Denis/Brodeur	18,136+
30	12/14	at DET	L	11-14-3-2	4-6	20,8,28,45	Fedorov	0-5	1-1	22-34	Joseph/Denis	20,058
31	12/19	CGY	W	12-14-3-2	3-0	20,17,20p	Pirjeta	1-4	6-6	27-29	Denis/Turek	17,230
32	12/20	at CHI	Ë	12-15-3-2	1-3	19	Sullivan	0-6	4-4	29-30	Thibault/Denis	14,389
33	12/23	DET	Ĺ	12-16-3-2	0-1	17	Draper	0-5	4-4	33-28	Joseph/Denis	18,136+
						1/- 1/						
34	12/26	at DET	Ļ	12-17-3-2	2-4	16s,16	Woolley	0-6	4-4	26-35	Joseph/Denis	20,058
35	12/28	STL	L	12-18-3-2	1-6	8	Mellanby	0-4	2-3	27-32	Johnson/Denis	18,136+
36	12/29	at STL	L	12-19-3-3	2-5	8s,8	Rucinsky	0-5	2-4	26-38	Johnson/Denis	19,794
37	12/31	PIT	W	13-19-3-2	5-2	16,9p,25p,8p,25	Cassels	3-8	5-6	34-32	Denis/Hedberg	18,136+
38	1/3	at WSH	Т	13-19-4-2	2-2	14s,9	Gonchar	0-7	3-4	28-32	Denis/Charpentier	14,602
39	1/4	PHX	W	14-19-4-2	2-0	16,19	Sillinger	0-4	3-3	25-23	Denis/Pelletier	18,136+
40	1/6	NSH	Ë	14-20-4-2	1-5	16	Legwand	0-4	4-6	22-34	Vokoun/Denis	17,082
41	1/8	at MIN	w	15-20-4-2	2-1	8,29	Marshall	0-4	4-4	26-19	Denis/Roloson	18,568
				16-20-4-2	3-2	•		1-4	4-4 4-5			18,422
42	1/10	at VAN	W			8,61p,28	Wright			24-29	Denis/Cloutier	
43	1/11	at CGY	W	17-20-4-2	7-2	19,25p,29,61p,9,20,20	Marshall	2-6	6-7	25-30	Labbe/Turek	14,827
44	1/13	at EDM	L	17-21-4-2	5-8	61,16,14p,24,9	Laraque	1-2	1-2	16-40	Salo/Denis	16,057
45	1/15	ANA	L	17-22-4-2	3-4	29,25,16	Valicevic	0-8	2-2	30-32	Giguere/Denis	17,385
46	1/18	at BOS	L	17-23-4-2	2-7	25,3p	Girard	1-4	3-6	24-45	Shields/Denis	16,630
47	1/20	CHI	W	18-23-4-2	5-1	19,9,61p,14,29	Vyborny	1-5	3-3	26-38	Denis/Thibault	17,483
48	1/22	at DAL	L	18-24-4-2	2-4	43,16p	Young	1-4	6-6	19-26	Tugnutt/Denis	18,532
49	1/23	at COL	Ē	18-25-4-2	0-5	-	Morris	0-4	4-7	18-37	Roy/Denis	18,007
50	1/25	NYI	w	19-25-4-2	4-1	25p,20p,16p,28	Pirjeta	3-4	1-2	26-30	Denis/Snow	18,136+
51	1/28	COL	Ť	19-25-5-2	2-2	20,29		0-3	4-4	19-36	Denis/Roy	18,136+
52					2-2		Tanguay		4- 4 4-5			
	1/30	NSH	W	20-25-5-2		28,21	Knutsen	0-3		19-34	Denis/Vokoun	17,256
53	2/5	VAN	Ţ	20-25-6-2	4-4	9,28,16p,27s	Jokela	1-7	5-6	28-40	Denis/Skudra	17,106
54	2/8	at NSH	L	20-26-6-2	2-3	21p,9p	Legwand	2-6	5-6	17-39	Vokoun/Denis	15,186
55	2/12	SJS	W	21-26-6-2	1-0	61	Nash	0-4	4-4	28-38	Denis/Kiprusoff	17,822
56	2/13	at MTL	OTW	22-26-6-2	2-1	8p,3p	Spacek	2-4	5-5	26-39	Denis/Theodore	20,123
57	2/15	CHI	L	22-27-6-2	1-7	16s	Dempsey	0-5	4-5	31-31	Passmore/Denis	18,136+
58	2/18	at PHX	L	22-28-6-2	2-5	9p,16p	Amonte	2-7	7-8	16-35	Boucher/Denis	12,667
59	2/19	at ANA	L	22-29-6-2	0-2	- '	Kariya	0-4	4-4	26-23	Giguere/Denis	11,641
60	2/21	at SJS	L	22-30-6-2	0-6	_	Cheechoo	0-6	4-6	29-37	Nabokov/Labbe	17,347
61	2/23	at VAN	Ĺ	22-31-6-2	2-7	21p,8p	Bertuzzi	2-8	5-7	26-33	Cloutier/Denis	18,514
62	2/25	at NSH	Ĺ	22-32-6-2	0-5	210,00	Hulse	0-3	1-3	19-27	Vokoun/Denis	10,412
						-						
63	2/27	LAK	w	23-32-6-2	3-1	14p,14,14	Whitney	1-3	3-3	29-34	Denis/Storr	18,136+
64	3/1	EDM	Ţ	23-32-7-2	3-3	61,9,14	Whitney	0-4	0-2	27-27	Denis/Markkanen	18,136+
65	3/3	DET	L	23-33-7-2	2-3	14p,44	Shanahan	1-8	3-4	31-23	Legace/Denis	18,136+
66	3/6	VAN	OTW	24-33-7-2	5-4	14p,3p,14,8p,61	Nash	3-7	3-4	36-31	Denis/Auld	17,128
67	3/8	CGY	OTL	24-33-7-3	2-3	19,44	Iginla	0-6	4-5	28-29	Turek/Denis	18,136+
68	3/10	at CAR	L	24-34-7-3	5-6	9s,25,14p,9,8	Defauw	1-3	3-5	40-24	Weekes/Labbe	13,066
69	3/11	DAL	Ĺ	24-35-7-3	0-2		Dahlen	0-3	3-3	25-36	Tugnutt/Denis	17,130
70	3/13	COL	Ĺ	24-36-7-3	1-5	43	Sakic	0-4	7-7	21-31	Roy/Denis	17,136
70 71	3/15	MIN	W	25-36-7-3	5-0	25,16p,43,25,14	Cassels	1-3	7-7 5-5	32-24	Denis/Fernandez	18,136+
72	3/17	at ATL	L	25-37-7-3	2-3	20,8p	Heatley	1-7	8-8	29-31	Nurminen/Denis	9,212
73	3/20	TOR	OTW	26-37-7-3	4-3	28,61p,28p,28	Wright	2-9	4-5	32-32	Denis/Kidd	18,136+
74	3/22	ATL	L	26-38-7-3	2-3	61,20	Bartecko	0-3	2-3	38-26	Hnilicka/Denis	18,136+
75	3/24	at ANA	L	26-39-7-3	0-5	-	Leclerc	0-2	4-6	29-26	Giguere/Denis	15,507
76	3/25	at LAK	OTW	27-39-7-3	2-1	3p,25	Cassels	1-9	7-8	23-34	Labbe/Huet	17,493
77	3/28	at EDM	L	27-40-7-3	0-4	-	Isbister	0-6	4-4	26-36	Markkanen/Labbe	16,839
78	3/29	at CGY	w	28-40-7-3	6-4	25,41,8p,8,8p,8	Sanderson	2-5	4-4	26-39	Denis/Turek	16,007
79	4/1	at PHI	Ë	28-41-7-3	0-4		Johnsson	0-3	7-7	10-29	Cechmanek/Denis	19,544
80	4/1	MIN	W	29-41-7-3	3-0	- 16p,8p,61p	Sillinger	3-7	8-8	24-27	Denis/Roloson	18,136+
81	4/4	DET	T	29-41-8-3	5-5	9,25,28,14,20	Datsyuk	0-4	5-6	35-35	Denis/Legace	18,136
82	4/6	at MIN	L	29-42-8-3	3-4	8,8p,9	Gaborik	1-4	2-3	20-23	Roloson/Denis	18,568

2001-02 FINAL STATISTICS

PLAYER	POS		GP	TOI	G	Α		TS	+/-	PIM	P		SH	GW	GT	S	S %
Ray Whitney	LW		67	20:13	21	40		51	-22	12	6		0	3	0	210	10.0
Mike Sillinger	С		80	20:51	20	23	4	43	-35	54	8	}	0	5	0	150	13.3
Espen Knusten	С		77	20:14	11	31		¥2	-28	47	5		2	1	0	102	10.8
Grant Marshall	RW		81	15:27	15	18	3	33	-20	86	6		0	4	1	152	9.9
David Vyborny	RW		75	15:27	13	18	3	31	-14	6	6		0	2	0	103	12.6
Deron Quint	D		75	22:00	7	18	2	25	-34	26	3		0	1	0	169	4.1
Tyler Wright	С		77	17:12	13	11	2	24	-40	100	4		0	1	1	120	10.8
Jaroslav Spacek	D	CBJ	14	23:35	2	3		5	-9	24	1		1	1	0	29	6.9
		TOT	74	17:46	5	13	1	18	-4	53	1		1	2	0	93	5.4
*Lyle Odelein	D		65	22:11	2	14	1	16	-28	89	C	l	0	0	0	76	2.6
Geoff Sanderson	LW		42	16:49	11	5	1	16	-15	12	5	i	0	2	0	112	9.8
Serge Aubin	LW		71	15:29	8	8	1	16	-20	32	1		0	1	0	86	9.3
Rostislav Klesla	D		75	18:52	8	8	1	16	-6	74	1		0	0	1	102	7.8
Robert Kron	RW		59	15:58	4	11	1	15	-14	4	1		0	0	0	92	4.3
Brett Harkins	С		25	12:38	2	12	•	14	-5	8	2		0	0	0	9	22.2
Kevin Dineen	RW		59	10:07	5	8	•	13	-6	62	C	l	0	0	0	73	6.8
Mattias Timander	D		78	19:51	4	7	•	11	-34	44	1		0	0	0	68	5.9
Blake Sloan	RW		60	10:55	2	7		9	-18	46	C	l	0	0	0	49	4.1
J-L Grand-Pierre	D		81	15:20	2	6		8	-28	90	C	1	0	0	0	62	3.2
*Jamie Pushor	D		61	17:07	0	6		6	-10	54	Č		0	0	0	46	0.0
Jody Shelley	LW		52	6:31	3	3		6	1	206	Č		0	0	0	35	8.6
Radim Bicanek	D		60	13:31	1	5		6	-15	34	Č		0	0	0	43	2.3
Chris Nielsen	RW		23	10:46	2	3		5	-3	4	Č		0	1	0	28	7.1
Sean Pronger	C		26	11:25	3	1		4	-4	4	Č		0	0	0	25	12.0
Matt Davidson	RW		17	14:33	1	2		3	-11	10	Č		0	0	0	18	5.6
Jamie Heward	D		28	14:04	1	2		3	-9	7	Č		0	0	0	38	2.6
Mathieu Darche	LW		14	9:49	1	1		2	-5	6	Č		0	0	0	15	6.7
Andrej Nedorost	C		7	12:55	Ö	2		2	-3	2	Č		0	0	0	12	0.0
Jamie Allison	D	CBJ	7	11:23	0	0		0	-4	28			0	0	0	2	0.0
Julille Attison		TOT	44	8:19	0	2		2	-7	52			0	0	0	16	0.0
Derrick Walser	D	101	2	16:18	1	0		1	-2	0			0	0	0	2	50.0
Martin Spanhel	LW		4	11:11	1	0		1	-2 -2	2			0	0	0	6	16.7
Blake Bellefeuille	C		2	8:21	0	1		1	1	0			0	0	0	2	0.0
Marc Denis	G		42	55:36	0	1		1	Ö	2			0	0	0	0	0.0
Ron Tugnutt	G		44	56:51	0	1		1	0	0			0	0	0	0	0.0
•					0	0		0	0	0			0	0	0	0	
J-F Labbe	G C		3 3	39:04	_	0		0 0	0	0	(0	0	0	2	0.0
Brad Moran	D		3 4	7:38	0	0		0 0	-		(0	0	0	3	0.0
Duvie Westcott				15:07	0	0		0 0	-2	2			0	-			0.0
David Ling	RW		5	9:47	0	_		-	-1	7			-	0	0	5	0.0
TOTALS			82		164	276) 4	40		1260) 5	U	3	25	3	2233	7.34
GOALTENDERS			GP	MIN		W	L	т		S0	GA	SA	SV	GAA		SV%	
Ron Tugnutt			44	2,50		12	27	3		2	119	1,076	957	2.85		.900	
Jean-Francois Labl	be		3	117		1	1	0		0	6	62	56	3.08		.912	
Marc Denis			42	2,33		9	24	5		1	121	1,076	955	3.11		.899	
TOTALS			82	4,97		22	52	8		9	255	2,214	1,959			.897	
*Traded Player			-	7,77	-			J		•		_,	.,,,,,,,	0.07			

2001-02 SEASON NOTES

- Completed second season in the National Hockey League with a 22-47-8-5 record (57 pts.), finishing fifth in the Central Division, 15th in the Western Conference and 29th in the NHL under Head Coach Dave King.
- The Blue Jackets sold out all 41 regular season home games at Nationwide Arena (18,136 capacity) during the 2001-02 season, attracting 743,576 fans and averaging 18,136 per game.
- The Jackets went 7-10-4-1 against Eastern Conference opponents in 2001-02. Columbus was especially hard on the Atlantic Division with a 4-0-3-1 mark, including a 3-0-1-0 record vs. teams in metro New York.
- Center Espen Knutsen collected the Jackets' lone hat trick of the season and fourth in franchise history when he scored three goals in a 6-2 win over San Jose on Jan. 24 at Nationwide Arena.
- Knutsen also became the first player to represent the Blue Jackets at the NHL All-Star Game as he was named a replacement for Dallas' Jere Lehtinen. Knutsen netted a goal and garnered two assists while becoming the first Norwegian-born player to participate in the NHL's mid-season classic.
- Left wing Ray Whitney paced the Jackets offense and set a club record by tallying 61 points. Whitney also set team records in shots on goal (210), multipoint games (18), consecutive games with a goal (5), shots in a game (10) and ice time by a forward in a game (26:43).
- Rookie defenseman Rostislav Klesla had an impressive first season in the NHL. He led all Blue Jackets and ranked fourth in the NHL with 175 blocked shots. Klesla also led all rookie defensemen with eight goals in route to being named to the All-Rookie Team.

GM	DATE	OPPONENT	RESULT	RECORD	SCORE	CBJ GOAL SCORERS	W/T GOAL	PP	PK	SF-SA	W-L GOALIE	ATTN.
1	10/4	STL	T	0-0-1-0	3-3	8,4,44	Klesla	0-5	3-5	31-43	Tugnutt/Johnson	18,136+
2	10/6	at PHI	Ť	0-0-2-0	3-3	29p,28,29p	Williams	2-2	4-5	18-40	Tugnutt/Cechmanek	19,459
3	10/8	PHI	Ť	0-0-3-0	2-2	7,10	Hlavac	0-6	6-6	30-32	Denis/Boucher	18,136+
4	10/12	MTL	Ĺ	0-1-3-0	1-3	34	Simpson	0-7	1-1	29-18	Theodore/Tugnutt	18,136+
5	10/14	at CHI	Ť	0-1-4-0	2-2	29p,28p	Daze	2-8	5-5	23-30	Denis/Thibault	10,216
6	10/16	at DET	Ĺ	0-2-4-0	3-4	44p,28,7	Fedorov	1-3	2-2	22-35	Hasek/Denis	20,058
7	10/19	at BUF	w	1-2-4-0	3-1	10,8,28	Sanderson	0-4	4-4	17-30	Tugnutt/Biron	18,690
8	10/20	COL	L	1-3-4-0	0-5	-	Tanguay	0-7	2-3	24-20	Roy/Tugnutt	18,136+
9	10/23	LAK	L	1-4-4-0	1-7	20	Murray	0-7	0-4	31-30	Potvin/Tugnutt	18,136+
10	10/25	EDM	L	1-5-4-0	2-5	8,37p	Smith	1-7	3-3	30-31	Conklin/Denis	18,136+
11	10/27	at SJS	L	1-6-4-0	0-2		Ragnarsson	0-5	2-4	16-21	Nabokov/Tugnutt	17,496
12	10/30	at VAN	L	1-7-4-0	1-3	16p	Druken	1-7	6-8	23-36	Cloutier/Tugnutt	14,615
13	11/1	at CGY	L	1-8-4-0	1-2	6	Clark	0-6	4-4	27-25	Turek/Tugnutt	12,501
14	11/2	at EDM	W	2-8-4-0	2-1	41,29	Marshall	0-2	4-4	17-32	Denis/Salo	15,944
15	11/6	VAN	L	2-9-4-0	2-3	21s,12	Morrison	0-7	1-3	28-25	Cloutier/Denis	18,136+
16	11/9	EDM	L	2-10-4-0	0-3	-	Smyth	0-5	3-4	23-22	Salo/Tugnutt	18,136+
17	11/10	at BOS	W	3-10-4-0	5-1	27,16,19,14,11	Sillinger	0-4	6-7	18-37	Denis/Dafoe	14,945
18	11/13	STL	OTW	4-10-4-0	3-2	29,9,14p	Whitney	1-4	2-2	29-27	Denis/Johnson	18,136+
19	11/16	ANA	W	5-10-4-0	3-2	14,10,29p	Marshall	1-4	8-8	34-27	Denis/Giguere	18,136+
20	11/17	at NSH	L	5-11-4-0	2-3	9p,14	Johnson	1-8	5-5	29-30	Dunham/Tugnutt	14,243
21	11/19	at CAR	L	5-12-4-0	2-5	14,18p	Brind'Amour	1-4	6-6	18-38	Irbe/Denis	12,479
22	11/21	DET	OTL	5-12-4-1	0-1	-	Robitaille	0-4	2-3	38-33	Legace/Tugnutt	18,136+
23	11/23	CHI	Т	5-12-5-1	2-2	16,29	Marshall	0-3	3-3	23-31	Denis/Thibault	18,136+
24	11/25	CGY	W	6-12-5-1	4-3	14,10p,18,16	Sillinger	1-2	3-4	16-32	Tugnutt/Vernon	18,136+
25	11/27	PHX	W	7-12-5-1	3-0	22,16,21p	Nielsen	1-6	3-3	25-26	Tugnutt/Burke	18,136+
26	11/29	STL	L	7-13-5-1	1-3	9	Demitra	0-6	1-1	15-24	Johnson/Tugnutt	18,136+
27	12/1	at STL	Ŀ	7-14-5-1	3-4	22,10,28p	Mellanby	1-6	3-3	22-37	Johnson/Denis	17,838
28	12/5	at FLA	Ŀ	7-15-5-1	0-2	-	Adams	0-4	2-2	23-29	Luongo/Tugnutt	13,419
29	12/6	at TBL	L	7-16-5-1	0-1	-	Modin	0-1	3-3	27-24	Khabibulin/Denis	12,209
30	12/8	COL	L	7-17-5-1	0-2	-	Vrbata	0-1	2-2	26-27	Roy/Tugnutt	18,136+
31	12/10	NJD	W	8-17-5-1	3-1	21,9,44	Vyborny	0-0	1-1	23-30	Denis/Brodeur	18,136+
32	12/12	at COL	L	8-18-5-1	1-5	16	Podein	0-2	2-3	20-43	Roy/Denis	18,007
33	12/14	at ANA	W	9-18-5-1	3-2	28,37,14	Whitney	0-2	4-4	20-37	Denis/Shields	9,629
34 35	12/15	at LAK	Ļ	9-19-5-1	2-3	14,45 9	Deadmarsh	0-3 0-7	3-5	20-25	Potvin/Tugnutt	16,224
	12/17 12/22	at PHX	L L	9-20-5-1	1-4		Berezin	0-7 0-1	2-2 3-3	25-28	Burke/Denis	9,945
36 37		DAL at DET	L	9-21-5-1 9-22-5-1	2-4 1-5	10,21 16	Matvichuk Robitaille	0-1 0-5	3-3 1-4	29-30 28-33	Belfour/Tugnutt	18,136+
38	12/27 12/29	BUF	Ť	9-22-6-1	2-2	16p,14p	Barnes	0-5 2-5	3-3	20-33 27-32	Legace/Denis Tugnutt/Biron	20,058 18,136+
39	12/27	ANA	w	10-22-6-1	3-1	14p,29,11	Marshall	1-4	3-3 4-5	35-28	Tugnutt/Giguere	18,136+
40	1/3	at STL	L	10-22-6-1	2-4	14p,29	MacInnis	1-3	4-5 4-5	11-30	Johnson/Tugnutt	19,244
41	1/6	NSH	w	11-23-6-1	4-3	10,44,16p,10	Aubin	1-2	2-3	30-22	Tugnutt/Dunham	18,136+
42	1/9	at WSH	Ë	11-24-6-1	3-6	9,34,28	Gonchar	0-4	2-3	22-39	Kolzig/Denis	15,095
43	1/10	at CHI	Ē	11-25-6-1	1-2	9p	Dubinsky	1-3	3-3	21-25	Passmore/Tugnutt	11,945
44	1/12	CHI	w	12-25-6-1	5-4	16p,7p,44,16,29p	Marshall	3-9	3-5	29-36	Tugnutt/Thibault	18,136+
45	1/14	at NYR	Ϊ	12-25-7-1	2-2	14p,28p	Wright	2-8	2-3	42-30	Denis/Richter	18,200
46	1/16	NYR	w	13-25-7-1	2-0	28,29	Wright	0-4	3-3	24-31	Denis/Blackburn	18,136+
47	1/18	MIN	Ĺ	13-26-7-1	1-3	21p	Kuba	1-5	5-7	26-27	Fernandez/Tugnutt	18,136+
48	1/19	at NSH	L	13-27-7-1	1-2	37	Skrastins	0-5	2-2	19-36	Dunham/Denis	14,671
49	1/21	DAL	L	13-28-7-1	3-5	45,27,42p	Morrow	1-5	3-4	31-34	Turco/Denis	18,136+
50	1/24	SJS	W	14-28-7-1	6-2	21p,16p,21p,28,21,16p	Knutsen	4-9	5-5	30-22	Tugnutt/Nabokov	18,136+
51	1/26	PHX	L	14-29-7-1	2-3	14,11	Doan	0-4	1-1	33-24	Esche/Tugnutt	18,136+
52	1/28	at DAL	L	14-30-7-1	2-4	7p,29	Dimaio	1-3	4-4	24-31	Belfour/Denis	18,532
53	1/30	at ANA	L	14-31-7-1	1-3	16p	McDonald	1-2	2-2	26-31	Giguere/Tugnutt	9,498
54	2/4	BOS	L	14-32-7-1	8-0	-	Samsonov	0-3	1-1	30-25	Grahame/Denis	18,136+
55	2/6	OTT	L	14-33-7-1	4-6	14,29,21p,4	Hull	1-5	3-4	28-30	Lalime/Tugnutt	18,136+
56	2/8	at DET	W	15-33-7-1	3-2	14,7,9	Vyborny	0-3	3-3	25-35	Denis/Legace	20,058
57	2/9	NSH	OTL	15-33-7-2	0-1	-	Arkhipov	0-5	5-5	25-24	Vokoun/Denis	18,136+
58	2/12	MIN	Ţ	15-33-8-2	3-3	44,8p,7p	Zholtok	2-6	3-5	30-34	Denis/Fernandez	18,136+
59	2/26	LAK	L	15-34-8-2	1-5	18	Chartrand	0-3	2-4	21-34	Potvin/Denis	18,136+
60	2/28	PIT	OTL	15-34-8-3	3-4	44,18,16	Rozsival	0-4	1-1	25-33	Aubin/Tugnutt	18,136+
61	3/2	at LAK	w	16-34-8-3	2-0	16,29	Sillinger	0-3	5-5	13-30	Tugnutt/Potvin	18,118
62	3/3	at PHX	L	16-35-8-3	1-2	42p	Briere	1-4	2-2	25-23	Burke/Tugnutt	11,564
63	3/6	at COL	L	16-36-8-3	1-4	9p	Reinprecht	1-7	2-3	33-23	Aebischer/Tugnutt	18,007
64	3/8	NYI	W	17-36-8-3	4-2	8,28,8p,37	Sanderson	1-3	4-4	17-41	Tugnutt/Osgood	18,136+
65	3/10	at MIN	L	17-37-8-3	0-5	-	Gaborik	0-5	7-8	14-25	Roloson/Tugnutt	18,568
66	3/11	at PIT	W	18-37-8-3	4-2	14,14,16p,16	Sillinger	1-3	3-5	19-36	Labbe/Hedberg	13,422
67	3/14	VAN	L	18-38-8-3	1-5	44	Hlavac	0-2	1-1	27-36	Cloutier/Labbe	18,136+
68 40	3/16	CGY	W	19-38-8-3	3-1	8p,16,14	Sillinger	1-6	2-2	20-43	Tugnutt/Turek	18,136+
69 70	3/20	at MIN	W	20-38-8-3	3-1	9p,14,8p	Whitney	2-5	5-5	22-25	Tugnutt/Fernandez	18.064
70 71	3/21	DET	OTL	20-38-8-4	2-3	14,3s	Fedorov	0-4 1-5	5-5	22-21	Hasek/Denis	18,136+
71 72	3/23 3/25	WSH at CGV	L	20-39-8-4	2-5 1-4	8p,45 9	Dahlen	1-5 0-4	2-2	29-27	Kolzig/Tugnutt	18,136+ 15,211
72 73	3/25 3/26	at CGY	L	20-40-8-4 20-41-8-4	1-6 1-3		Conroy	0-6 1-7	3-4 3-3	33-34	Vernon/Denis	15,211 16,839
73 74	3/26 3/28	at EDM at VAN	L OTL	20-41-8-4	1-3 3-4	9p 11,8,21	Cleary Cassels	1-4 0-3	3-3 5-5	28-28 20-39	Markkanen/Tugnutt Cloutier/Denis	16,839
74 75	3/28	at SJS	L	20-41-8-5	3-4 2-10	8,32	Damphousse	0-3 0-3	0-3	20-39 34-31	Kiprusoff/Denis	17,849
75 76	3/30 4/1	at DAL	L	20-42-8-5	1-3	8,32 28	Arnott	0-3 0-2	0-3 1-3	18-21	Turco/Denis	18,532
76 77	4/4	NSH	W	21-43-8-5	1-3 2-1	12,7	Quint	0-2 0-4	7-7	23-21	Tugnutt/Vokoun	18,136+
77 78	4/4	at MTL	L	21-43-8-5	1-4	16	Perreault	0-4	3-4	20-24	Theodore/Denis	21,213
76 79	4/8	at TOR	Ĺ	21-44-8-5	1-4	21s	Lumme	0-3	5- 4 5-5	30-34	Schwab/Tugnutt	19,307
80	4/10	SJS	Ĺ	21-46-8-5	3-5	14p,9p,12	Marleau	2-5	2-4	29-33	Nabokov/Denis	18,136+
81	4/12	ATL	0TW	22-46-8-5	5-4	28p,23,11,29p,3p	Spacek	3-4	3-3	31-31	Denis/Hnilicka	18,136+
82	4/14	at CHI	L	22-47-8-5	0-2	->	Daze	0-3	3-3	28-32	Thibault/Denis	18,099
			=	•								

2000-01 FINAL STATISTICS

PLAYER	POS		GP	TOI	G	A		PTS		/-	PIM	PP		H	GW		GT	5	S %
Geoff Sanderson	LW		68	16:37	30	26		56		4	46	9		0 0	7		0	199	15.1
Espen Knutsen *Steve Heinze	C RW		66 65	15:58 18:49	11 22	42 20		53 42		.3 19	30 38	2 14		U O	0 3		0	62 125	17.7 17.6
	LW	CBJ	3	20:16	0	3		3		.17 .1	36 2	0		0	ა 0		0	3	0.0
Ray Whitney	LVV	TOT	3 46	17:51	10	3 24		34		. 1 17	30	5		0	0		0	ა 120	8.3
Tyler Wright	С	101	76	17:31	16	16		32		.9	140	4		1	2		1	141	0.3 11.3
David Vyborny	RW		76 79	15:25	13	19		32 32		.9 .9	22	5		0	1		0	125	10.4
Serge Aubin	C		81	16:20	13	17		30		20	107	0		0	2		1	110	11.8
Jamie Heward	D		69	14:21	11	16		27		3	33	9		0	1		0	108	10.2
Deron Quint	D		57	24:05	7	16		23		19	16	3		0	Ö		0	148	4.7
Bruce Gardiner	RW		73	14:36	7	15		22		·1	78	0		0	1		0	60	11.7
*Kevyn Adams	C		66	15:19	8	12		20		.4	52	0		0	1		0	84	9.5
Robert Kron	RW		59	17:07	8	11		19		4	10	0		1	1		0	134	6.0
Alexander Selivano			59	14:05	8	11		19		4 11	38	5		0	2		0	104	7.7
Lyle Odelein	D		81	21:31	3	14		17		16	118	1		0	0		0	104	2.9
Petteri Nummelin	D		61	17:13	4	12		16		11	10	2		0	0		0	99	4.0
Kevin Dineen	RW		66	10:37	8	7		15		2	126	0		0	3		0	77 74	10.8
Jamie Pushor	D		75	20:48	3	10		13		7	94	0		1	0		0	64	4.7
Mattias Timander	D		76	21:02	2	9		11		, .8	24	0		0	1		0	68	2.9
Chris Nielsen	C		29	10:30	4	5		9		4	4	0		0	1		1	36	11.1
*Frantisek Kucera	D		48	17:42	2	5		7		- -5	12	0		0	0		0	50 51	3.9
Mike Maneluk	RW		39	11:44	5	1		6		11	33	2		0	2		0	31	16.1
Blake Sloan	RW	CBJ	14	13:19	1	Ö		1		.2	13	0		0	0		0	16	6.3
Dlake Stoan	1777	TOT	47	10:56	3	2		5		<u>-</u>	17	0		0	1		0	45	6.7
J-L Grand-Pierre	D		64	12:50	1	4		5		-6	73	0		0	0		0	33	3.0
Jan Caloun	RW		11	12:39	0	3		3		-8	2	0		0	0		0	14	0.0
Steve Maltais	LW		26	11:57	0	3		3		.9	12	0		0	0		0	30	0.0
Rostislav Klesla	D		8	18:24	2	0		2		1	6	0		0	0		0	10	20.0
Radim Bicanek	D		9	17:07	0	2		2		1	6	Ō		0	0		0	11	0.0
Bill Bowler	Č		9	9:44	0	2		2		.3	8	Ō		0	0		0	3	0.0
*Krzysztof Oliwa	LW		10	5:17	0	2		2		1	34	0		0	0		0	5	0.0
Martin Spanhel	LW		6	12:29	1	0		1		-1	2	0		0	0		0	8	12.5
Ron Tugnutt	G		53	59:02	0	1		1		0	2	0		0	0		0	0	0.0
Ted Drury	Ċ		1	14:44	Ō	0		Ô		-3	0	0		0	0		0	3	0.0
Jody Shelley	LW		1	1:33	Ō	0		0		0	10	Ō		0	0		0	Ō	0.0
Sean Selmser	LW		1	11:03	0	0		0		0	5	0		0	0		0	2	0.0
Michael Gaul	D		2	13:17	Ō	0		0		0	4	Ō		0	0		0	3	0.0
Kevin Dahl	D		4	10:33	0	0		0		1	2	0		0	0		0	3	0.0
Matt Davidson	RW		5	7:14	0	0		0		2	0	0		0	0		0	2	0.0
Mathieu Darche	LW		9	10:07	0	0		0		-4	0	0		0	0		0	9	0.0
Marc Denis	G		32	57:11	0	0		0		0	2	0		0	0		0	0	0.0
TOTALS	_		82		190	304		494		_	1234			3	28		3	2082	9.1
GOALTENDERS			GP	MIN		W	L		Т	SO)	GA	SA	9	5V	GAA		SV%	
Ron Tugnutt			53	3,129)	22	25		5	4		127	1,528	1,4	401	2.44		.917	
Marc Denis			32	1,830)	6	20		4	0		99	940	8	41	3.25		.895	
TOTALS *Traded Player			82	4,988	3	28	45		9	4		226	2,475	2,2	249	2.80		.914	

2000-01 SEASON NOTES

- Posted a 28-39-9-6 record (71 pts.), under Head Coach Dave King, to become just the third expansion team to surpass 70 points, excluding the original expansion class of 1967-68 when the league doubled from six to 12 teams.
- The Blue Jackets were a .500 team over the final 55 games, going 21-21-8-5. Beginning with a 3-0 win over Minnesota on Jan. 15, the Blue Jackets earned at least a point in 24 of their last 37 games to post a 15-13-5-4 record (.527 winning percentage).
- With consecutive wins over San Jose (Nov. 9, 5-2), Phoenix (Nov. 11, 2-1), Dallas (Nov. 14, 3-2) and at Nashville (Nov. 16, 5-1), the Blue Jackets tied the NHL record for consecutive wins by an expansion team.
- The Blue Jackets went 4-0-2-2 in a stretch of eight games from Jan. 15 to Feb. 6 to register the second-best point-earned streak in NHL expansion history. Only Florida's nine-game streak was better as the Panthers went 5-0-4 from Jan. 15-30, 1994.
- Goaltender Ron Tugnutt went 22-25-5 with a 2.44 GAA and .917 SV% in 53 games and set an NHL record for the most wins by a goaltender on an expansion team. In addition, his four shutouts ranked fifth all-time among goaltenders on an expansion team and were the most by a netminder on a first-year club since 1967-68.
- Despite missing the season's final 13 games due to a knee injury, left wing Geoff Sanderson became just the third player to score 30 goals with his expansion team since 1991-92. He tallied 30-26-56 in 68 games, including the first hat trick in Blue Jackets history vs. Nashville on Feb.10, 2001.
- Center Espen Knutsen set a club record for points and assists in a game with five assists vs. Calgary on Mar. 24 and set a club record by collecting a point in seven-straight games from Feb. 17 to Mar. 1 (3-7-10).
- Right wing David Vyborny became the first player in NHL history to score on more than one penalty shot as a rookie when he beat Chicago's Rob Tallas on Oct. 15 and Nashville's Tomas Vokoun at home on Mar. 19. He was also the only player in the NHL to score twice on penalty shots during the 2000-01 season.

014	DATE	OPPONENT	DECIU T	RECORD	SCORE	OD LOCAL COOREDS	W/T GOAL	PP	DIC	CE C4	W-L GOALIE	ATTN
GM			RESULT			CBJ GOAL SCORERS			PK	SF-SA		ATTN.
1	10/7	CHI	Ŀ	0-1-0-0	3-5	25,9,57	Von Arx	0-6	3-4	21-25	Thibault/Tugnutt	18,136+
2	10/9	LAK	L	0-2-0-0	1-7	28p	Schneider	1-6	5-7	28-39	Storr/Denis	18,136+
3	10/12	at CGY	W	1-2-0-0	3-2	44,42,42	Adams	0-5	5-6	27-21	Tugnutt/Vernon	15,706
4	10/14	at COL	L	1-3-0-0	1-3	9p	Klemm	1-2	6-8	15-33	Roy/Denis	18,007
5	10/15	at CHI	L	1-4-0-0	1-2	9ps	Amonte	0-2	6-7	16-31	Tallas/Tugnutt	11,780
6	10/18	COL	L	1-5-0-0	1-5	28	Forsberg	0-4	5-7	21-41	Aebischer/Denis	16,576
7	10/21	at PIT	L	1-6-0-0	2-5	8,9p	Lang	1-8	4-7	37-36	Aubin/Tugnutt	14,239
8	10/22	DET	OTL	1-6-0-1	1-2	57	Maltby	0-4	3-3	47-36	Osgood/Tugnutt	18,136+
9	10/25	SJS	L	1-7-0-1	1-3	44	Marleau	0-11	5-5	36-22	Nabokov/Tugnutt	15,211
10	10/27	WSH	w	2-7-0-1	3-1	11,6p,57	Heward	1-9	6-7	19-33	Denis/Kolzig	16,128
11	10/28	at DET	L	2-8-0-1	1-4	5	Lapointe	0-4	4-5	15-36	Osgood/Tugnutt	19,995
12	10/31	LAK	W	3-8-0-1	4-1	10,8,6p,10	Sanderson	1-4	5-6	31-46	Tugnutt/Storr	15,025
13	11/1	at DAL	L	3-9-0-1	0-4	-	Donato	0-1	2-2	14-29	Belfour/Denis	17,001
14	11/4	at OTT	Т	3-9-1-1	2-2	8p,42	McEachern	1-2	5-5	18-27	Tugnutt/Hurme	16,401
15	11/5	EDM	L	3-10-1-1	2-4	11,8	Smyth	0-6	5-8	29-30	Salo/Tugnutt	16,041
16	11/9	SJS	w	4-10-1-1	5-2	8p,10,11,28,34	Dineen	1-5	3-4	31-31	Tugnutt/Shields	15,310
17	11/11	PHX	w	5-10-1-1	2-1	9,57p	Heinze	1-4	2-2	35-25	Tugnutt/Burke	18,136+
18	11/14	DAL	W	6-10-1-1	3-2	3,57p,57p	Heinze	2-4	3-3	30-28	Tugnutt/Belfour	15,732
19	11/16	at NSH	W	7-10-1-1	5-1	8,11,42,21,28	Dineen	0-3	3-3	27-31	Tugnutt/Vokoun	14,143
20	11/17	FLA	L	7-11-1-1	0-3	-	Barrie	0-4	3-3	30-21	Kidd/Tugnutt	17,615
21	11/19	VAN	L	7-12-1-1	1-6	5s	Naslund	0-4	3-4	29-39	Essensa/Denis	16,362
22	11/22	at COL	L	7-13-1-1	2-5	4,21	Nieminen	0-4	2-2	27-26	Roy/Tugnutt	18,007
23	11/24	at DAL	L	7-14-1-1	0-3	_′	Langenbrunner	N-1	3-4	23-25	Belfour/Denis	17,001
24	11/25	DAL	Ē	7-15-1-1	2-4	3,18	Lehtinen	0-3	5-7	21-24	Turco/Tugnutt	18,136+
25	11/29	PHI	Ĺ	7-16-1-1	3-4	28,10,33p	Recchi	1-2	2-2	26-31	Boucher/Tugnutt	17,011
26	12/2	ATL	L	7-17-1-1	1-2	8	Guolla	0-2	3-3	29-26	Hnilicka/Denis	17,295
27	12/3	at CHI	L	7-18-1-1	0-5	-	Herperger	0-7	2-3	29-23	Thibault/Denis	12,065
28	12/6	ANA	W	8-18-1-1	5-2	8,57p,29p,6p,57p	Selivanov	4-8	3-3	22-38	Denis/Hebert	15,648
29	12/8	BOS	OTW	9-18-1-1	3-2	33,28,8	Sanderson	0-2	3-4	34-28	Denis/Skudra	18,136+
30	12/10	at PHX	Т	9-18-2-1	1-1	57p	Lumme	1-6	4-4	30-40	Denis/Burke	12,668
31	12/13	at ANA	OTL	9-18-2-2	4-5	29p,21p,8,28	Havelid	2-3	3-5	22-30	Hebert/Denis	11,630
32	12/14	at SJS	L	9-19-2-2	1-2	8	Matteau	0-5	3-4	21-29	Nabokov/Tugnutt	17,387
33	12/16	at VAN	L	9-20-2-2	3-4	25,22,6p	Bertuzzi	1-6	2-3	27-26	Potvin/Tugnutt	15,297
34	12/18	at MTL	W	10-20-2-2	2-0	22,42	Nielsen	0-4	6-6	16-27	Tugnutt/Hackett	18,449
35	12/21	OTT	T	10-20-3-2	3-3	8,6p,10	Aubin	1-9	3-6	34-26	Tugnutt/Hurme	18,136+
36	12/23	at NYI	W	11-20-3-2	7-5	21p,11,8p,57p,10,8,10	Sanderson	3-5	1-3	28-27	Tugnutt/Vanbiesbrouck	10,578
37	12/26	at STL	L	11-21-3-2	0-5	-	Young	0-5	4-6	24-31	Johnson/Tugnutt	18,875
38	12/27	at NJD	Т	11-21-4-2	2-2	21,42	Arnott	0-2	3-5	21-44	Denis/Brodeur	16,003
39	12/29	CAR	w	12-21-4-2	3-1	4p,15p,15	Maneluk	2-9	4-4	23-32	Denis/Irbe	18,136+
40	12/31	NJD	Ë	12-22-4-2	3-6	10,29,9	Nemchinov	0-6	2-4	18-31	Brodeur/Denis	18,136+
41	1/3	EDM	W	13-22-4-2	5-2	57,9,11,15p,10	Dineen	1-2	2-2	23-32	Denis/Salo	15,217
42	1/6	at VAN	L	13-23-4-2	3-4	57,8,22	Schaefer	0-3	2-3	25-17	Potvin/Denis	18,011
43	1/7	at EDM	L	13-24-4-2	2-4	21,6	Smyth	0-4	2-3	19-23	Salo/Denis	14,186
44	1/10	COL	L	13-25-4-2	2-4	8p,25	Deadmarsh	1-2	2-4	21-14	Roy/Denis	18,136+
45	1/12	CHI	L	13-26-4-2	1-3	57	McAmmond	0-2	4-4	24-26	Thibault/Tugnutt	18,136+
46	1/15	MIN	w	14-26-4-2	3-0	8p,28,8	Sanderson	1-5	3-3	30-31	Tugnutt/Fernandez	17,154
47	1/17	at MIN	OTL	14-26-4-3	2-3	29,8	O'Donnell	0-4	4-5	26-33	Fernandez/Tugnutt	18,064
	1/21	TBL	W	15-26-4-3	2-3 3-1	•		1-5	5-5			
48						8p,9,10	Vyborny			30-27	Tugnutt/Weekes	17,652
49	1/23	at BUF	W	16-26-4-3	2-1	10,10	Aubin	0-2	2-2	18-23	Tugnutt/Hasek	17,803
50	1/27	ANA	W	17-26-4-3	2-1	8,8p	Sanderson	1-5	5-5	21-28	Tugnutt/Giguere	18,136+
51	1/31	DET	OTL	17-26-4-4	2-3	21,57p	Yzerman	1-4	6-7	28-30	Osgood/Tugnutt	18,136+
52	2/1	at STL	T	17-26-5-4	2-2	28,8	Turgeon	0-2	4-4	16-30	Denis/Turek	19,560
53	2/6	STL	T	17-26-6-4	2-2	57p,18	Young	1-6	3-3	26-41	Tugnutt/Johnson	18,136+
54	2/8	at NSH	L	17-27-6-4	1-3	25	Johnson	0-6	3-5	29-36	Dunham/Denis	16,411
55	2/10	NSH	W	18-27-6-4	3-2	8p,8,8	Sanderson	1-3	4-4	28-27	Tugnutt/Dunham	18,136+
56	2/12	NYR	Ë	18-28-6-4	3-4	29p,42,57	Hlavac	2-4	5-5	40-24	Richter/Tugnutt	18,136+
57	2/14		Ť	18-28-7-4	2-2	18,28		0-4	5-6	24-29	Tugnutt/Healy	19,310
		at TOR					Wright					
58	2/16	at DET	L.	18-29-7-4	2-4	7p,57p	Kozlov	2-4	4-5	18-39	Osgood/Denis	19,995
59	2/17	PIT	OTL	18-29-7-5	2-3	18,11	Kovalev	0-4	4-4	34-27	Aubin/Tugnutt	18,136+
60	2/20	at SJS	OTL	18-29-7-6	2-3	57p,18	Sturm	1-2	6-7	22-43	Nabokov/Tugnutt	17,496
61	2/21	at PHX	L	18-30-7-6	2-3	5,18	Letowski	0-6	1-2	33-33	Burke/Denis	16,210
62	2/24	at LAK	L	18-31-7-6	1-3	21	Smolinski	0-5	2-2	17-32	Potvin/Tugnutt	18,118
63	2/25	at ANA	W	19-31-7-6	5-2	21,8,57p,21,42	Heinze	1-3	2-3	19-25	Tugnutt/Giguere	12,308
64	2/28	PHX	w	20-31-7-6	5-2	57p,9,10,7,37	Aubin	1-9	4-5	34-27	Denis/Burke	18,136+
65	3/1	at NSH	W	21-31-7-6	5-2 5-2	8,57,8,57,33	Sanderson	0-3	5-7	33-29	Tugnutt/Dunham	14,186
66	3/7	at CAR	_L	21-32-7-6	1-2	29	Brind'Amour	0-2	1-2	17-26	Irbe/Tugnutt	9,067
67	3/9	at FLA	OTW	22-32-7-6	7-6	8p,7,9,7,7,25,18s	Kron	1-9	5-5	34-29	Tugnutt/Kidd	13,358
68	3/10	at TBL	L	22-33-7-6	1-4	21	St. Louis	0-7	4-7	22-33	Weekes/Denis	17,111
69	3/14	CGY	W	23-33-7-6	3-0	37,28p,6p	Timander	2-6	3-3	23-30	Tugnutt/Brathwaite	18,136+
70	3/16	at ATL	W	24-33-7-6	3-0	28,28p,28s	Wright	1-6	7-7	27-34	Tugnutt/Maracle	14,131
71	3/17	NYI	T	24-33-8-6	3-3	20,11,18		0-10	4-5	32-25	Denis/Terreri	18,136+
72	3/19	NSH	Ĺ	24-34-8-6	1-2	9ps	Ronning	1-5	6-7	19-26	Vokoun/Tugnutt	18,136+
73	3/17	VAN	Ť	24-34-9-6	1-1	7ps 22	Nielsen	0-6	1-2	33-34	Tugnutt/Cloutier	18,136+
74	3/24	CGY	W	25-34-9-6	6-4	6p,9p,6,7p,29p,25	Selivanov	4-8	4-4	23-29	Tugnutt/Vernon	18,136+
75	3/26	at EDM	Ļ	25-35-9-6	2-4	9p,4	Cleary	1-1	3-5	21-29	Salo/Denis	16,563
76	3/27	at CGY	L	25-36-9-6	0-3	-	Iginla	0-2	2-3	19-29	Brathwaite/Tugnutt	16,455
77	3/29	at LAK	L	25-37-9-6	0-3	-	Palffy	0-3	3-3	27-31	Potvin/Denis	15,582
78	4/1	STL	W	26-37-9-6	2-1	33p,25	Gardiner	1-8	3-4	17-30	Tugnutt/Turek	18,136+
79	4/3	DET	W	27-37-9-6	2-1	29p,15	Maneluk	1-5	2-2	25-36	Tugnutt/Osgood	18,136+
80	4/5	at STL	Ë	27-38-9-6	1-4	6p	Young	1-3	6-7	27-40	Turek/Denis	18,381
81	4/6	at MIN	Ī	27-39-9-6	2-3	15,28p	Hendrickson	1-6	3-3	19-32	McLennan/Tugnutt	18,568
82	4/8 4/8	CHI	oTW	28-39-9-6	2-3 4-3	27,6p,7p,28	Wright	2-8	3-3 3-5	28-32	Tugnutt/Passmore	18,136+
02	4,0	oni	OIW	20-37-7-0	4-0	21,0p,1p,20	Milyin	2-0	J-J	20-32	ragilation assillore	10,130+

STANLEY CUP PLAYOFFS



PLAYER STATISTICS

PLAYERS	Pos	GP	G	Α	Р	+/-	PIM	PP	SH	GW	S	S%	TOI/G
Boone Jenner	С	5	2	1	3	-2	14	1	0	1	16	12.5	17:48
Cam Atkinson	R	5	2	1	3	-3	0	0	0	0	14	14.3	19:34
William Karlsson	С	5	2	1	3	4	0	0	0	0	12	16.7	16:05
Brandon Saad	L	5	1	2	3	-5	0	0	0	0	10	10	15:58
Markus Nutivaara *	D	2	1	1	2	3	0	0	0	0	7	14.3	11:55
Matt Calvert	L	4	1	1	2	4	4	0	0	0	9	11.1	14:13
Brandon Dubinsky	С	5	1	1	2	-2	6	0	0	0	8	12.5	17:56
Josh Anderson	R	5	1	1	2	2	2	0	0	0	11	9.1	13:43
Jack Johnson	D	5	1	1	2	-3	0	0	0	0	15	6.7	25:52
Nick Foligno	L	4	0	2	2	-3	6	0	0	0	12	0	20:24
Seth Jones	D	5	0	2	2	-4	0	0	0	0	12	0	26:03
Sam Gagner	С	5	0	2	2	-3	2	0	0	0	12	0	12:39
Zach Werenski *	D	3	1	0	1	-2	0	1	0	0	14	7.1	23:29
Kyle Quincey	D	2	0	1	1	-1	2	0	0	0	1	0	19:01
Oliver Bjorkstrand *	R	5	0	1	1	-2	0	0	0	0	10	0	12:51
David Savard	D	5	0	1	1	-4	4	0	0	0	10	0	24:53
Alexander Wennberg	С	5	0	1	1	-3	2	0	0	0	10	0	19:26
Gabriel Carlsson *	D	5	0	0	0	1	0	0	0	0	2	0	10:57
Scott Hartnell	L	4	0	0	0	-2	0	0	0	0	4	0	10:39
Sonny Milano *	L	1	0	0	0	0	0	0	0	0	0	0	6:47
Lukas Sedlak *	С	2	0	0	0	-1	0	0	0	0	2	0	8:16
Scott Harrington	D	3	0	0	0	0	10	0	0	0	3	0	12:27
TOTALS		5	13	20	33	-26	52	2	0	1	194	6.7	
GOALTENDERS		GP	w	L	SA	GA	GAA	SV	SV%	S0	Α	PIM	TOI
Sergei Bobrovsky		5	1	4	170	20	3.88	150	.882	0	0	0	309:16
TOTALS		5	1	4	170	20	3.88	150	.882	0	0	0	309:16

GAME-BY-GAME

Gm	Date	Opponent	Dec	Record	Score	CBJ Goals	GWG	PP	PK	SF-SA	Goaltenders	ATT
1	4/12/17	at Pittsburgh	L	0-1	1-3	11	Kessel	0-2	2-3	32-29	Fleury/Bobrovsky	18,563
2	4/14/17	at Pittsburgh	L	0-2	1-4	20	Guentzel	0-2	2-2	40-32	Fleury/Bobrovsky	18,622
3	4/16/17	Pittsburgh	L	0-3	4-5 (OT)	13,13,8p,17	Guentzel	1-2	2-3	37-47	Fleury/Bobrovsky	19,092+
4	4/18/17	Pittsburgh	W	1-3	5-4	7,34,65,25,38	Jenner	0-3	2-3	34-31	Bobrovsky/Fleury	19,093+
5	4/20/17	at Pittsburgh	L	1-4	2-5	25,38p	Rust	1-3	2-4	51-32	Fleury/Bobrovsky	18,585

⁺Home Sellout

TEAM TOTALS

Scoring by Period	1st	2nd	3rd	OT	TOTAL
Pittsburgh	3	10	7	1	21
Columbus	5	4	4	0	13
Shots by Period	1st	2nd	3rd	ОТ	TOTAL
Pittsburgh	39	70	55	7	171
Columbus	71	58	58	7	194

Power PlaysPenalty KillingPenalty MinutesPittsburgh5-of-15Pittsburgh10-of-12Pittsburgh13-26Columbus2-of-12Columbus10-of-15Columbus19-54

^{*} Rookie

	STA	TIST	ırc
CR	3 I A		

PLAYERS	Pos	GP	G	Α	Р	+/-	PIM	PP	SH	GW	S	S%	TOI/G
Jack Johnson	D	6	3	4	7	-1	4	1	0	0	14	21.4	29:20
Ryan Johansen	С	6	2	4	6	-2	4	2	0	0	18	11.1	19:02
Brandon Dubinsky	С	6	1	5	6	-1	6	0	0	0	23	4.3	20:42
Boone Jenner *	С	6	3	2	5	-4	4	2	0	0	16	18.8	17:14
Matt Calvert	L	6	2	2	4	2	4	0	1	1	13	15.4	17:35
David Savard	D	6	0	4	4	2	4	0	0	0	8	0.0	23:19
Artem Anisimov	С	6	1	2	3	-2	4	1	0	0	16	6.3	17:28
Cam Atkinson	R	6	1	2	3	1	0	0	0	0	13	7.7	16:45
Nick Foligno	L	4	2	0	2	0	4	0	0	1	3	66.7	14:56
Mark Letestu	С	6	1	1	2	-2	0	1	0	0	16	6.3	16:51
Fedor Tyutin	D	4	1	1	2	0	4	0	1	0	1	100	14:55
James Wisniewski	D	6	0	2	2	-7	10	0	0	0	12	0.0	24:45
Derek MacKenzie	С	6	1	0	1	-1	2	0	1	0	6	16.7	13:48
Ryan Murray *	D	5	0	1	1	-1	0	0	0	0	9	0.0	22:43
Jack Skille	R	6	0	1	1	-2	0	0	0	0	8	0.0	11:00
R.J. Umberger	С	4	0	1	1	-2	2	0	0	0	3	0.0	12:47
Nikita Nikitin	D	5	0	0	0	0	0	0	0	0	8	0.0	16:20
Blake Comeau	L	6	0	0	0	-2	10	0	0	0	7	0.0	11:50
Dalton Prout	D	2	0	0	0	0	2	0	0	0	1	0.0	13:11
Nick Schultz	D	2	0	0	0	-1	0	0	0	0	0	0.0	9:44
Jared Boll	R	2	0	0	0	0	0	0	0	0	0	0.0	6:34
Corey Tropp	R	2	0	0	0	0	0	0	0	0	1	0.0	6:10
TOTALS		6	18	32	50	-23	64	7	3	2	196	10.9	
GOALTENDERS		GP	w	L	SA	GA	GAA	SV	SV%	S0	Α	PIM	TOI
Sergei Bobrovsky		6	2	4	218	20	3.17	198	.908	0	0	0	377:36
TOTALS		6	2	4	218	20	3.17	198	.908	0	0	0	377:36

GAME-BY-GAME

Gm	Date	Opponent	Dec	Record	Score	CBJ Goals	GWG	PP	PK	SF-SA	Goaltenders	ATT
1	4/16/14	at Pittsburgh	L	0-1	3-4	7,55p,24s	Sutter	1-4	1-3	34-32	Fleury/Bobrovsky	18,646
2	4/19/14	at Pittsburgh	W	1-1	4-3 (20T)	19p,11s,7p,11	Calvert	2-6	7-8	45-42	Bobrovsky/Fleury	18,619
3	4/21/14	vs. Pittsburgh	L	1-2	3-4	38,7,13	Jokinen	0-4	6-6	20-41	Fleury/Bobrovsky	19,148+
4	4/23/14	vs. Pittsburgh	W	2-2	4-3 (OT)	38p,19p,17,71	Foligno	2-6	3-4	46-25	Bobrovsky/Fleury	18,970+
5	4/26/14	at Pittsburgh	L	2-3	1-3	38p	Jokinen	1-2	3-4	24-51	Fleury/Bobrovsky	18,618
6	4/28/14	vs. Pittsburgh	L	2-4	3-4	51s,42p,71	Malkin	1-5	3-4	27-28	Fleury/Bobrovsky	19,189+

⁺Home Sellout

TEAM TOTALS

Scoring by Period	1st	2nd	3rd	OT	TOTAL
Pittsburgh	9	6	6	0	21
Columbus	7	3	6	2	18
Shots by Period	1st	2nd	3rd	ОТ	TOTAL
Pittsburgh	85	62	59	13	219
Columbus	54	71	52	19	196

Power PlaysPenalty KillingPenalty MinutesPittsburgh6-of-29Pittsburgh20-of-27Pittsburgh28-58Columbus7-of-27Columbus23-of-29Columbus32-64

^{*} Rookie

PLAYER STATISTICS

PLAYERS	Pos	GP	G	Α	Р	+/-	PIM	PP	SH	GW	S	S %	TOI/G
R.J. Umberger	С	4	3	0	3	0	0	2	0	0	9	33.3	16:21
Rick Nash	LW	4	1	2	3	-4	2	0	0	0	13	7.7	20:51
Kristian Huselius	LW	4	1	1	2	-4	4	1	0	0	11	9.1	17:52
Kris Russell	D	4	1	1	2	0	2	0	0	0	5	20.0	16:40
Raffi Torres	LW	4	0	2	2	-3	2	0	0	0	4	0.0	12:03
Fredrik Modin	LW	4	1	0	1	-2	0	0	0	0	4	25.0	13:06
Aaron Rome *	D	1	0	1	1	2	0	0	0	0	2	0.0	15:24
Jakub Voracek *	R	4	0	1	1	0	8	0	0	0	12	0.0	12:06
Jason Williams	С	4	0	1	1	-2	2	0	0	0	5	0.0	14:11
Rostislav Klesla	D	4	0	1	1	0	0	0	0	0	3	0.0	21:21
Jason Chimera	LW	4	0	1	1	0	2	0	0	0	11	0.0	13:21
Antoine Vermette	С	4	0	0	0	-4	10	0	0	0	6	0.0	16:46
Derek Dorsett *	RW	3	0	0	0	-1	2	0	0	0	7	0.0	9:11
Jared Boll	RW	1	0	0	0	-2	0	0	0	0	1	0.0	5:17
Marc Methot	D	4	0	0	0	-3	2	0	0	0	1	0.0	16:15
Jan Hejda	D	3	0	0	0	-5	2	0	0	0	1	0.0	16:53
Manny Malhotra	С	4	0	0	0	-2	0	0	0	0	4	0.0	17:53
Mike Commodore	D	4	0	0	0	-7	18	0	0	0	4	0.0	21:32
Fedor Tyutin	D	4	0	0	0	0	0	0	0	0	3	0.0	23:15
Michael Peca	С	4	0	0	0	1	2	0	0	0	4	0.0	12:39
TOTALS		4	7	11	18	-36	58	3	0	0	110	6.3	
GOALTENDERS		GP	W	L	SA	GA	GAA	SV	SV%	S0	A	PIM	TOI
Steve Mason *		4	0	4	139	17	4.27	122	.878	0	1	0	239:20
TOTALS		4	0	4	139	17	4.27	122	.878	0	1	0	239:20

GAME-BY-GAME

Gm	Date	Opponent	Dec	Record	Score	CBJ Goals	GWG	PP	PK	SF-SA	Goaltenders	ATT
1	4/16/09	at Detroit	L	0-1	1-4	18	Ericsson	0-5	3-4	21-34	Osgood/Mason	20,066
2	4/18/09	at Detroit	L	0-2	0-4	-	Rafalski	0-2	7-10	25-39	Osgood/Mason	20,066
3	4/21/09	Detroit	L	0-3	1-4	18	Cleary	1-4	2-2	32-26	Osgood/Mason	19,219+
4	4/23/09	Detroit	L	0-4	5-6	20, 61, 18, 10, 33	Franzen	2-2	3-6	32-41	Osgood/Mason	18,889+

+Home Sellout

TEAM TOTALS

Scoring by Period	1st	2nd	3rd	OT	TOTAL
Detroit	6	8	4	-	18
Columbus	1	5	1	-	7
Shots by Period	1st	2nd	3rd	ОТ	TOTAL
Detroit	52	51	37	-	140
Columbus	39	34	37	-	110

Power PlaysPenalty KillingPenalty MinutesDetroit7-of-22Detroit10-of-13Detroit15-32Columbus3-of-13Columbus15-of-22Columbus26-60

* Rookie

ALL-TIME PLAYOFFS STATISTICS

CBJ TOTALS

Games Played:	15	Goals:	38	Penalty Minutes:	178	Overtime Wins, Road:	1
Wins:	3	Goals, Home:	25	Power Play Goals:	12	Overtime Losses:	1
Wins, Home:	2	Goals, Road:	13	Shorthanded Goals:	3	Overtime Losses, Home:	1
Wins, Road:	1	Goals Against:	60	Overtime Games:	3	Overtime Losses, Road:	0
Losses:	12	Goals Against, Home:	30	Overtime Wins:	2	Shutouts For:	0
Losses, Home:	5	Goals Against, Road:	30	Overtime Wins. Home:	1	Shutouts Against:	1
Lossos Boad	7	<u> </u>			•		•

ATTENDANCE

Year	GP	Total Attendance	Average	Capacity	% of Capacity	Sellouts
2008-09	2	38,108	19,054	18,144	105.0 pct.	2
2013-14	3	57,307	19,102	18,144	105.3 pct.	3
2016-17	2	38,185	19,093	18,144	105.2 pct.	2

2016-17	2	38,	185	19,093	18,144		105.2 pct.	2
INDIV	IDUAL LEADERS		POWER PLA	AY GOALS		HAT TRICK	s	
			2008-09	R.J. Umberger	2	2008-09		0
BY SE	ASON		2013-14	Ryan Johansen	2	2013-14		0
0.414E6 BL 4	WED			Boone Jenner *	2	2016-17		0
GAMES PLA		,	2016-17	Boone Jenner	1			
2008-09	16 players tied	4		Zach Werenski *	1	MULTI-POI	NT GAMES	
2013-14 2016-17	13 players tied	6 5				2008-09	Kristian Huselius	1
2010-17	14 players tied	5	SHORTHAN	DED GOALS			Rick Nash	1
DOINTS			2008-09		0		Kris Russell	1
POINTS 2008-09	Rick Nash	3	2013-14	Matt Calvert	1		Raffi Torres	1
2006-07		3		Fedor Tyutin	1	2013-14	Jack Johnson	2
2013-14	R.J. Umberger Jack Johnson	3 7		Derek MacKenzie	1		Brandon Dubinsky	2
2013-14	Cam Atkinson	3	2016-17		0		Ryan Johansen	2
2010-17	Boone Jenner	3				2016-17	Cam Atkinson	1
	William Karlsson	3	GAME-WIN	NING GOALS			Brandon Dubinsky	1
	Brandon Saad	3	2008-09		0		Nick Foligno	1
	Brandon Saad	3	2013-14	Matt Calvert	1		Boone Jenner	1
GOALS				Nick Foligno	1		William Karlsson	1
2008-09	R.J. Umberger	3	2016-17	Boone Jenner	1		Markus Nutivaara *	1
2008-07	Jack Johnson	3					Brandon Saad	1
2013-14	Boone Jenner *	3	SHOTS ON	GOAL				
2016-17	Cam Atkinson	2	2008-09	Rick Nash	13	MULTI-GOA	AL GAMES	
2010-17	Boone Jenner	2	2013-14	Brandon Dubinsky	23	2008-09		0
	William Karlsson	2	2016-17	Boone Jenner	16	2013-14	Matt Calvert	1
	Wittialli Nai (33011	2				2016-17	Cam Atkinson	1
ASSISTS			SHOOTING	PERCENTAGE				
2008-09	Rick Nash	2	2008-09	R.J. Umberger	33.3		ALL PLAYERS	
2000 07	Raffi Torres	2	2013-14	Jack Johnson	21.4	2008-09	Fedor Tyutin	23:15
2013-14	Brandon Dubinsky	5	2016-17	William Karlsson	16.7	2013-14	Jack Johnson	29:20
2016-17	Nick Foligno	2	20.0			2016-17	Seth Jones	26:03
	Sam Gagner	2	FACE-OFF	WINNING PERCENTAGE				
	Seth Jones	2	2008-09	Manny Malhotra	58.1		FORWARDS	
	Brandon Saad	2	2013-14	Mark Letestu	57.4	2008-09	Rick Nash	20:51
			2016-17	William Karlsson	53.5	2013-14	Brandon Dubinsky	20:42
PLUS/MINU	JS RATING					2016-17	Nick Folignon	20:24
2008-09	Aaron Rome	2	POINTS BY	DEFENSEMAN				
2013-14	Matt Calvert	2	2008-09	Kris Russell	2			
	David Savard	2	2013-14	Jack Johnson	7			
2016-17	Matt Calvert	4	2016-17	Markus Nutivaara *	2			
	William Karlsson	4		Jack Johnson	2			
				Seth Jones	2			
PENALTY M								
2008-09	Mike Commodore	18	GOALS BY I	DEFENSEMAN				
2013-14	James Wisniewski	10	2008-09	Kris Russell	1			
	Blake Comeau	10	2013-14	Jack Johnson	3			
2016-17	Boone Jenner	14	2016-17	Zach Werenski *	1			
				Markus Nutivaara *	1			
* Rookie				Jack Johnson	1			

ALL-TIME PLAYOFFS STATISTICS

GOAL1	rending		WINS			ASSISTS		
OUAL	LINDING		2008-09		0	2008-09	Steve Mason *	1
GAMES PLA	AYED		2013-14	Sergei Bobrovsky	2	2013-14		0
2008-09	Steve Mason *	4	2016-17	Sergei Bobrovsky	1	2016-17		0
2013-14	Sergei Bobrovsky	6		,				
2016-17	Sergei Bobrovsky	5	LOSSES			PENALTY M	IINUTES	
			2008-09	Steve Mason *	4	2008-09		0
MINUTES P	PLAYED		2013-14	Sergei Bobrovsky	4	2013-14		0
2008-09	Steve Mason *	239	2016-17	Sergei Bobrovsky	4	2016-17		0
2013-14	Sergei Bobrovsky	378		,				
2016-17	Sergei Bobrovsky	309	DECISIONS					
			2008-09	Steve Mason *	4			
GOALS-AG	AINST AVERAGE		2013-14	Sergei Bobrovsky	6			
2008-09	Steve Mason *	4.27	2016-17	Sergei Bobrovsky	5			
2013-14	Sergei Bobrovsky	3.17		,				
2016-17	Sergei Bobrovsky	3.88	SHUTOUTS					
			2008-09		0			
SAVE PERC	ENTAGE		2013-14		0			
2008-09	Steve Mason *	.878	2016-17		0			
2013-14	Sergei Bobrovsky	.908						
2016-17	Sergei Bobrovsky	.882						

STREAKS

LONGEST WINNING

Overall	1 (3x)	4/18/17
Home	1	4/23/14 & 4/18/17
Road	1	۵/19/1۵

LONGEST LOSING

Overall	5	4/16/09-4/16/14
		4/26/14-4/16/14
Home	3	4/21/09-4/21/14
Road	4	4/26/14-current

LONGEST SHUTOUT STREAK

Overall	103:16	4/16-4/21/09
Home	61:50	4/23-4/28/14
Road	91:40	4/19-4/26/14

LONGEST SCORELESS STREAK

Overall	144:27	4/16-4/21/09
Home	56:07	4/21/09
Road	99:46	4/26/14-4/12/17

MOST CONSECUTIVE GAMES WITHOUT BEING SHUTOUT

Overall:	13	4/21/09-current
Home:	7	4/21/09-current
Road:	6	4/16/24-current

MOST CONSECUTIVE GAMES SCORING A POWER PLAY GOAL

Overall:	4	4/21/09-4/19/14 (6g)
Home:	3	4/23/14-4/16/17 (4g)
Road:	3	4/16/14-4/26/14 (4g)

MOST CONSECUTIVE GAMES ALLOWING A POWER PLAY GOAL

Overall:	4	4/23/14-4/12/17 (4g allowed)
Home:	4	4/23/14-current (4g allowed)
Road:	6	4/16/09-4/12/17 (9g allowed)

MOST CONSECUTIVE GAMES SCORING A SHORTHANDED GOAL

Overall:	2	4/16/14-4/19/14
Home:	1	4/28/14
Road:	2	4/16/14-4/19/14

MOST CONSECUTIVE GAMES ALLOWING A SHORTHANDED GOAL

Overall:	1 (3x)	4/18/17
Home:	1	4/23/14 & 4/18/17

Road: 1 4/19/14

^{*} Rookie

SINGLE GAME RECORDS GOALS

MOST GOALS SCORED

Overall	ט	4/23/U9 VS. Detroit (5-6 L)
		4/18/17 vs. Pittsburgh (5-4 W)
Home	5	4/23/09 vs. Detroit (5-6 L)
		4/18/17 vs. Pittsburgh (5-4 W)
Road	4	4/19/14 at Pittsburgh (4-3 W)

//00/00 ... D. (E / L)

MOST GOALS AGAINST

Overall	6	4/23/09 vs. Detroit (5-6 L)
Home	6	4/23/09 vs. Detroit (5-6 L)
Road	5	4/20/17 at Pittsburgh (2-5 L)

MOST GOALS BOTH TEAMS

Overall	11	4/23/09 vs. Detroit (5-6 L)
Home	11	4/23/09 vs. Detroit (5-6 L)
Road	7 (3x)	4/20/17 at Pittsburgh (2-5 L)

LARGEST MARGIN OF VICTORY

Overall	1 (3x)	4/18/17 vs. Pittsburgh (5-4 W)
Home	1	4/18/17 vs. Pittsburgh (5-4 W)
		4/23/14 vs. Pittsburgh (4-3 OTW)

Road	1	4/19/14 at Pittsburgh (4-3 OTW)
------	---	---------------------------------

LARGEST MARGIN OF DEFEAT

Overall	4	4/18/09 at Detroit (0-4 L)
Home	3	4/21/09 vs. Detroit (1-4 L)
Road	4	4/18/09 at Detroit (0-4 L)

MOST CONSECUTIVE GOALS

Overall	4	4/23/14 vs. Pittsburgh (4-3 OTW)
Home	4	4/23/14 vs. Pittsburgh (4-3 OTW)
Road	3	4/19/14 at Pittsburgh (4-3 OTW)

MOST CONSECUTIVE GOALS AGAINST

Overall	4 (2x)	4/28/14 vs. Pittsburgh (3-4 L)
Home	4	4/28/14 vs. Pittsburgh (3-4 L)
Road	4	4/18/09 at Detroit (0-4 L)

SHOTS

MOST SHOTS

Overall	51	4/20/17 at Pittsburgh (2-5 L)
Home	46	4/23/14 vs. Pittsburgh (4-3 OTW)
Road	51	4/20/17 at Pittsburgh (2-5 L)

MOST SHOTS AGAINST

Overall	51	4/26/14 at Pittsburgh (1-3 L)
Home	47	4/16/17 vs. Pittsburgh (4-5 OTL)
Road	51	4/26/14 at Pittsburgh (1-3 L)

MOST SHOTS, BOTH TEAMS

Overall	87	4/19/14 at Pittsburgh (4-3 OTW);
		CBJ-45, PIT-42
Home	84	4/16/17 vs. Pittsburgh (4-5 OTL);
		CBJ-37, PIT-47
Road	87	4/19/14 at Pittsburgh (4-3 OTW);
		CBJ-45, PIT-42

FEWEST SHOTS

Overall	20	4/21/14 vs. Pittsburgh (3-4 L)
Home	20	4/21/14 vs. Pittsburgh (3-4 L)
Road	21	4/16/09 at Detroit (1-4 L)

FEWEST SHOTS AGAINST

Overall	25	4/23/14 vs. Pittsburgh (4-3 OTW
Home	25	4/23/14 vs. Pittsburgh (4-3 OTW
Road	29	4/12/17 at Pittsburgh (1-3 L)

FEWEST SHOTS, BOTH TEAMS

Overall	55 (2x)	4/28/14 vs. Pittsburgh (3-4 L)
Home	55	4/28/14 vs. Pittsburgh (3-4 L);
		CBJ-27, PIT-28
Road	55	4/16/09 at Detroit (1-4 L);
		CBJ-21, DET-34

PENALTIES

MOST PENALTY MINUTES

Overall	34	4/18/09 at Detroit (0-4 L); 13 pen.
Home	14	4/23/09 vs. Detroit (5-6 L); 7 pen.
Road	34	4/18/09 at Detroit (0-4 L); 13 pen

MOST PENALTY MINUTES AGAINST

Overall	14	4/23/14 vs. Pittsburgh
		(4-3 OTW); 6 pen.
Home	14	4/23/14 vs. Pittsburgh
		(4-3 OTW); 6 pen.
Road	12	4/19/14 at Pittsburgh (3-4 L);
		6 pen.

MOST PENALTY MINUTES, BOTH TEAMS

Overall	42	4/18/09 at Detroit (0-4 L);
		CBJ-34, DET-8
Home	24	4/23/14 vs. Pittsburgh (4-3 OTW);
		CBJ-10, PIT-14
Road	42	4/18/09 at Detroit (0-4 L);
		CBJ-34, DET-8

MOST PENALTIES

Overall	13	4/18/09 at Detroit (0-4 L), 34 PIM
Home	7	4/23/09 vs. Detroit (5-6 L), 14 PIM
Road	13	4/18/09 at Detroit (0-4 L), 34 PIM

MOST PENALTIES AGAINST

Overall	6 (2x)	4/23/14 vs. Pittsburgh (4-3 OTW)
Home	6	4/23/14 vs. Pittsburgh (4-3 OTW)
Road	6	4/19/14 at Pittsburgh (4-3 OTW);

MOST PENALTIES, BOTH TEAMS

Overall	17	4/18/09 at Detroit (0-4 L);
		CBJ-13, DET-4
Home	11	4/23/14 vs. Pittsburgh (4-3 OTW
		CBJ-5, PIT-6
Road	17	4/18/09 at Detroit (0-4 L);
		CBJ-13. DET-4

FEWEST PENALTY MINUTES

Road

Overall	4	4/21/09 vs. Detroit (1-4 L); 2 pen.
Home	4	4/21/09 vs. Detroit (1-4 L); 2 pen.
Road	6	4/16/14 at Pittsburgh (3-4 L); 3 pen.

FEWEST PENALTY MINUTES AGAINST

Overall	4 (2x)	4/16/17 vs. Pittsburgh (4-5 OTL);
Home	4	2 pen 4/16/17 vs. Pittsburgh (4-5 OTL); 2 pen.

4	4/12/17 at Pittsburgh (1-3 L
	2 pen.

FEWEST PENALTY MINUTES, BOTH TEAMS

Overall	10 (2x)	4/16/17 vs. Pittsburgh (4-5 OTL);
		CBJ-6, PIT-4
Home	10	4/16/17 vs. Pittsburgh (4-5 OTL);
		CBJ-6, PIT-4
Road	10	4/12/17 at Pittsburgh (1-3 L);
		CBJ-6, PIT-4

FEWEST PENALTIES

Overall	2	4/21/09 vs. Detroit (1-4 L); 4 PIM
Home	2	4/21/09 vs. Detroit (1-4 L); 4 PIM
Road	3	4/12/17 at Pittsburgh (1-3 L); 6 PIM
		4/16/14 at Pittsburgh (3-4 L); 6 PIM

FEWEST PENALTIES AGAINST

Overall	2 (2x)	4/16/17 vs. Pittsburgh (4-5 OTL);
		4 PIM
Home	2	4/16/17 vs. Pittsburgh (4-5 OTL);
		4 PIM
Road	2	4/12/17 at Pittsburgh (1-3 L):

FEWEST PENALTIES, BOTH TEAMS

4 PIM

Overall	5 (2x)	4/16/17 vs. Pittsburgh (4-5 OTL);
		CBJ-3, PIT-2
Home	5	4/16/17 vs. Pittsburgh (4-5 OTL);
		CBJ-3, PIT-2
Road	5	4/12/17 at Pittsburgh (1-3 L):

CBJ-3, PIT-2

SINGLE GAME RECORDS (CONT.) POWER PLAY

MOST POWER PLAY GOALS

2 (3x) 4/23/14 vs. Pittsburgh (4-3 OTW); Overall 6 att.

2 (2x) 4/23/14 vs. Pittsburgh (4-3 OTW); Home

6 att.

Road 2 4/19/14 at Pittsburgh (4-3 OTW);

6 att.

MOST POWER PLAY ATTEMPTS

6 (2x) 4/23/14 vs. Pittsburgh (4-3 OTW); Overall 2 PPG

4/23/14 vs. Pittsburgh (4-3 OTW); Home 6

2 PPG

4/19/14 at Pittsburgh (4-3 OTW); Road 6

2 PPG

MOST POWER PLAY GOALS AGAINST

Overall 4/18/09 at Detroit (0-4 L); 10 att. 4/23/09 vs. Detroit (5-6 L); 6 att. Home 3 4/23/09 vs. Detroit (5-6 L); 6 att. Road 3 4/18/09 at Detroit (0-4 L); 10 att.

MOST POWER PLAY ATTEMPTS AGAINST

4/18/09 at Detroit (0-4 L); 3 PPG Overall 10 6 (2x) 4/21/14 vs. Pittsburgh (3-4 L); Home 0 PPG

Road 10 4/18/09 at Detroit (0-4 L); 3 PPG

HIGHEST POWER PLAY EFFICIENCY (MULTIPLE ATTEMPTS)

4/23/09 vs. Detroit (5-6 L) Overall 2-of-2 Home 2-of-2 4/23/09 vs. Detroit (5-6 L) 1-of-2 4/26/14 at Pittsburgh (1-3 L) Road

LOWEST POWER PLAY EFFICIENCY

Overall 0-of-5 4/16/09 at Detroit (1-4 L) 0-of-4 4/21/14 vs. Pittsburgh (3-4 L) Home Road 0-of-5 4/16/09 at Detroit (1-4 L)

HIGHEST PENALTY KILLING EFFICIENCY

6-of-6 4/21/14 vs. Pittsburgh (3-4 L) Overall Home 6-of-6 4/21/14 vs. Pittsburgh (3-4 L) Road 7-of-8 4/19/14 at Pittsburgh (4-3 OTW)

LOWEST PENALTY KILLING EFFICIENCY

1-of-3 Overall 4/16/14 at Pittsburgh (3-4 L) Home 3-of-6 4/23/09 vs. Detroit (5-6 L) Road 1-of-3 4/16/14 at Pittsburgh (3-4 L)

MOST SHORTHANDED GOALS SCORED

Overall 1 (3x) 4/28/14 vs. Pittsburgh (3-4 L) Home 4/28/14 vs. Pittsburgh (3-4 L) 4/19/14 at Pittsburgh (4-3 OTW) Road 1 (2x)

MOST SHORTHANDED GOALS AGAINST

1 (3x) 4/23/14 vs. Pittsburgh (4-3 OTW) Overall 4/18/17 vs. Pittsburgh (5-4 W) Home 1 (2x) Road 4/19/14 at Pittsburgh (4-3 OTW)



SING	LE P	ERIOD RECORDS						
GOA	LS							
	OALS SC	DRED	MOST G	DALS AGA	INST	MOST G	OALS. BO	TH TEAMS
Overall		4/23/09 vs. Detroit, 2nd per. (5-6 L)	Overall	3 (6x)	4/12/17 at Pittsburgh 2nd per. (1-3 L)	Overall	6	4/23/09 vs. Detroit, 2nd per. (5-6 L); DET, 4-2
Home	4	4/23/09 vs. Detroit, 2nd per. (5-6 L)	Home	3 (3x)	4/23/14 vs. Pittsburgh 1st per. (4-3 OTW)	Home	6	4/23/09 vs. Detroit, 2nd per. (5-6 L); DET, 4-2
Road	2 (2x)	4/20/17 at Pittsburgh, 2nd per. (2-5 L)	Road	3 (3x)	4/12/17 at Pittsburgh 2nd per. (1-3 L)	Road	4 (3x)	4/20/17 at Pittsburgh, 2nd per. (2-5 L); CBJ, 2-2
FAS1	rest	GOALS						
FASTES	T GOAL S	TART OF GAME	FASTES	T GOAL ST	TART OF PERIOD	FASTES	T GOAL S	TART OF OVERTIME
Overall	0:11	Cam Atkinson - 4/16/17 vs. Pittsburgh (4-5 OTL)	Overall	0:11	Cam Atkinson - 4/16/17 vs.Pittsburgh,in1stper.(4-50TL)	Overall	2:49	Nick Foligno - 4/23/14 vs. Pittsburgh (4-3 OTW)
Home	0:11	Cam Atkinson - 4/16/17 vs. Pittsburgh (4-5 OTL)	Home	0:11	Cam Atkinson - 4/16/17 vs.Pittsburgh,in1stper.(4-50TL)	Home	2:49	Nick Foligno - 4/23/14 vs. Pittsburgh (4-3 OTW)
Road	5:07	Ryan Johansen - 4/19/14 at Pittsburgh (4-3 0TW)	Road	0:43	Derek MacKenzie – 4/16/14 at Pittsburgh, in 2nd per. (3-4 L)	Road	21:10	Matt Calvert - 4/19/14 at Pittsburgh (4-3 OTW)
FASTES	T GOAL A	GAINST START OF GAME	FASTES	T GOAL AG	GAINST START OF PERIOD	FASTES	T GOAL S	TART OF OVERTIME
Overall	1:07	Tomas Holmstrom - 4/21/09 vs. Detroit (1-4 L)	Overall	0:34	Brandon Sutter - 4/28/14 vs. Pittsburgh, in 2nd per. (3-4 L)	Overall	13:10	Jake Guentzel - 4/16/17 vs. Pittsburgh (4-5 OTL)
Home	1:07	Tomas Holmstrom - 4/21/09 vs. Detroit (1-4 L)	Home	0:34	Brandon Sutter - 4/28/14 vs. Pittsburgh, in 2nd per. (3-4 L)	Home	13:10	Jake Guentzel - 4/16/17 vs. Pittsburgh (4-5 OTL)
Road	3:30	Brian Gibbons - 4/19/14 at Pittsburgh (4-3 OTW)	Road	1:07	Bryan Rust- 4/20/17 at Pittsburgh, in 2nd per. (2-5 L)	Road		
PEN	ALTIE	S						
	ENALTY I		MOST P	FNAITYN	MINUTES, BOTH TEAMS	MOST P	FNAI TIF	AGAINST
Overall	26	4/18/09 at Detroit, 3rd per. (0-4 L); 9 pen.	Overall	32	4/18/09 at Detroit, 3rd per. (0-4 L); CBJ-26, DET-6	Overall	4	4/16/09 at Detroit, 1st per. (1-4 L); 8 PIM
Home	8	4/23/09 vs. Detroit, 1st per. (5-6 L); 4 pen.	Home	12 (2x)	4/23/14 vs. Pittsburgh, 1st per. (4-3 W); CBJ-6, PIT-6	Home	3 (3x)	4/23/14 vs. Pittsburgh; 2nd per 8 PIM (4-3 OTW)
Road	26	4/18/09 at Detroit, 3rd per. (0-4 L); 9 pen.	Road	32	4/18/09 at Detroit, 3rd per. (0-4 L); CBJ-26, DET-6	Road	4	4/16/09 at Detroit, 1st per. (1-4 L); 8 PIM
MOST P	ENALTY N	IINUTES AGAINST	MOST P	ENALTIES		MOST P	ENALTIES	S, BOTH TEAMS
Overall	8 (2x)	4/23/14 vs. Pittsburgh, 2nd per. (4-3 OTW), 4 pen.	Overall	9	4/18/09 at Detroit, 3rd per. (0-4 L); 26 PIM	Overall	12	4/18/09 at Detroit, 3rd per. (0-4 L); CBJ-9, DET
Home	8	4/23/14 vs. Pittsburgh,	Home	4	4/23/09 vs. Detroit,	Home	6 (2x)	4/23/14 vs. Pittsburgh,

Overall	8 (2x)	4/23/14 vs. Pittsburgh,
		2nd per. (4-3 OTW), 4 pen.
Home	8	4/23/14 vs. Pittsburgh,
		2nd per. (4-3 OTW), 4 pen.
Road	8	4/16/09 at Detroit,
		1st per. (1-4 L); 4 pen.

Overall	9	4/18/09 at Detroit, 3rd per. (0-4 L); 26 PIM
Home	4	4/23/09 vs. Detroit,
Road	9	1st per. (5-6 L); 8 PIM 4/18/09 at Detroit, 3rd per. (0-4 L); 26 PIM

Overall	8 (2x)	4/23/14 vs. Pittsburgh,
		2nd per. (4-3 OTW), 4 pen.
Home	8	4/23/14 vs. Pittsburgh,
		2nd per. (4-3 OTW), 4 pen.
Road	8	4/16/09 at Detroit,
		1st per. (1-4 L): 4 pen.

Overall	9	4/18/09 at Detroit,
		3rd per. (0-4 L); 26 PIM
Home	4	4/23/09 vs. Detroit,
		1st per. (5-6 L); 8 PIM
Road	9	4/18/09 at Detroit,
		3rd per. (0-4 L); 26 PIM

Overall	12	4/18/09 at Detroit,
		3rd per. (0-4 L); CBJ-9, DET-3
Home	6 (2x)	4/23/14 vs. Pittsburgh,
		1st per. (4-3 W); CBJ-3, PIT-3
Road	12	4/18/09 at Detroit,
		3rd per. (0-4 L); CBJ-9, DET-3

SHOTS

MOST SH	IOTS	
Overall	19	4/20/17 at Pittsburgh,
		3rd per. (2-5 L)
Home	18	4/23/14 vs. Pittsburgh,
		2nd per. (4-3 OTW)
Road	19	4/20/17 at Pittsburgh,
		3rd per. (2-5 L)

MOST SHOTS, BOTH TEAMS (CONT.)

Road	29	4/26/14 at Pittsburgh, 2nd per. (1-3 L); PIT-21, CBJ-8
FEWES	T SHOTS	

4/16/09 at Detroit, 3rd per. (1-4 L)

3rd per. (3-4 L)

3rd per. (1-4 L)

4/16/09 at Detroit,

4/21/14 vs. Pittsburgh,

FEWEST SHOTS, BOTH TEAMS

Overall	10	4/16/09 at Detroit,
		3rd per. (1-4 L); DET, 8-2
Home	15	4/28/14 vs. Pittsburgh,
		3rd per. (3-4 L); CBJ, 10-5
Road	10	4/16/09 at Detroit,
		3rd per. (1-4 L); DET, 8-2

MOST SHOTS AGAINST

Overall	21	4/26/14 at Pittsburgh,
		2nd per. (1-3 L)
Home	19	4/16/17 vs. Pittsburgh,
		2nd per. (4-5 OTL)
Road	21	4/26/14 at Pittsburgh,
		2nd per. (1-3 L)

FEWEST SHOTS AGAINST

5

2

Overall 2

Home

Road

LWLJI	211013	AUAINST
Overall	3	4/12/17 at Pittsburgh,
		1st per. (1-3 L)
Home	5	4/28/14 vs. Pittsburgh,
		3rd per. (3-4 L)
Road	3	4/12/17 at Pittsburgh,

MOST SHOTS IN OVERTIME

10	4/19/14 at Pittsburgh (20T)

MOST SHOTS. BOTH TEAMS

	.0.5, 5	OTTI I EATIO
Overall	29	4/26/14 at Pittsburgh,
		2nd per. (1-3 L); PIT-21, CBJ-8
Home	27	4/16/17 vs. Pittsburgh,

2nd per. (4-5 OTL); PIT-19, CBJ-8

1st per. (1-3 L)

MOST SHOTS AGAINST IN OVERTIME 4/19/14 at Pittsburgh (20T) 12

MOST SHOTS IN OVERTIME, BOTH TEAMS

22 - 4/19/14 at Pittsburgh (20T)

SINGLE GAME

MOST GOALS

2 Cam Atkinson - 4/16/17 vs. Pittsburgh (4-5 OTL) Matt Calvert - 4/19/14 at Pittsburgh (4-3 OTW)

MOST GOALS - DEFENSEMAN

1 Multiple Players

MOST GOALS - ROOKIE

1 (5x) Markus Nutivaara 4/18/17 vs. Pittsburgh (5-4 W)

MOST POWER PLAY GOALS

1 Multiple Players

MOST ASSISTS

2 (7x) Brandon Saad - 4/18/7 vs. Pittsburgh (5-4 W)

MOST ASSISTS - DEFENSEMAN

2 (3x) Jack Johnson - 4/28/14 vs. Pittsburgh (3-4 L)

MOST ASSISTS - ROOKIE

1 (5x) Markus Nutivaara - 4/18/17 vs. Pittsburgh (5-4 W)

MOST POINTS

2 (21x) William Karlsson (1-1-2), Boone Jenner (1-1-2), Markus Nutivaara (1-1-2) & Brandon Saad (0-2-2) 4/18/17 vs. Pittsburgh (5-4 W)

MOST POINTS - DEFENSEMAN

2 (7x) Markus Nutivaara (1-1-2) 4/18/17 vs. Pittsburgh (5-4 W)

MOST POINTS - ROOKIE

2 Markus Nutivaara - 4/18/17 vs. Pittsburgh (5-4 W); 1g

MOST SHOTS

9 Brandon Dubinsky – 4/19/14 at Pittsburgh (4-3 OTW); 0g

MOST SHOTS - DEFENSEMAN

7 James Wisniewski – 4/23/14 vs. Pittsburgh (4-3 OTW); 0g

MOST SHOTS - ROOKIE

6 Zach Werenski - 4/12/17 at Pittsburgh (1-3 L); 0g Jakub Voracek - 4/23/09 vs. Detroit (5-6 L); 0g

MOST PENALTY MINUTES

Boone Jenner - 4/14/17 at Pittsburgh (1-4 L); 2 pen.
 Mike Commodore - 4/18/09 vs. Detroit (0-4 L); 2 pen.

MOST PENALTY MINUTES - DEFENSEMAN

12 Mike Commodore - 4/18/09 vs. Detroit (0-4 L); 2 pen.

MOST PENALTY MINUTES - ROOKIE

6 Jakub Voracek - 4/18/09 at Detroit (0-4 L); 3 pen.

HIGHEST PLUS/MINUS

+3 Josh Anderson - 4/18/17 vs. Pittsburgh (5-4 W) William Karlsson - 4/18/17 vs. Pittsburgh (5-4 W)

HIGHEST PLUS/MINUS - DEFENSEMAN

+2 Aaron Rome - 4/23/09 vs. Detroit (5-6 L)

HIGHEST PLUS/MINUS - ROOKIE

+2 Gabriel Carlsson & Markus Nutivaara 4/18/17 vs. Pittsburgh (5-4 W)

LOWEST PLUS/MINUS

-3 (3x) Jan Hejda - 4/16/09 at Detroit (1-4 L) Kristian Huselius - 4/21/09 vs. Detroit (1-4 L) Antoine Vermette - 4/21/09 vs. Detroit (1-4 L)

MOST ICE TIME - FORWARD (REG. GAME)

23:02 Kristian Huselius - 4/21/09 vs. Detroit (1-4 L)

MOST ICE TIME - DEFENSEMAN (REG. GAME)

30:47 Jack Johnson - 4/28/14 vs. Pittsburgh (3-4 L)

MOST ICE TIME - FORWARD (OT GAME)

25:27 Cam Atkinson - 4/16/17 vs. Pittsburgh (4-5 OTL)

MOST ICE TIME - DEFENSEMAN (OT GAME)

38:21 Jack Johnson - 4/19/14 at Pittsburgh (4-3 20TW)

MOST FACE-OFFS WON

16 Manny Malhotra - 4/18/09 at Detroit (0-4 L)

MOST SAVES BY A GOALTENDER

48 Sergei Bobrovsky – 4/26/14 at Pittsburgh (1-3 L)

STREAKS

CONSECUTIVE GAMES PLAYED

11 Cam Atkinson, 4/16/14-current Sergei Bobrovsky, 4/16/14-current Brandon Dubinsky, 4/16/14-current Boone Jenner, 4/16/14-current Jack Johnson, 4/16/14-current David Savard, 4/16/14-current

CONSECUTIVE GAMES WITH GOALS

3 Jack Johnson, 4/16-4/21/14; 3g Boone Jenner, 4/21-4/26/14; 3g

CONSECUTIVE GAMES WITH ASSISTS

4 Ryan Johansen, 4/19-4/26/14; 4a Brandon Dubinsky, 4/16-4/23/14; 5a

CONSECUTIVE GAMES WITH POINTS

5 Boone Jenner, 4/16-4/26/14; 3g, 2a

MOST CONSECUTIVE GAMES WITH SHOT ON GOAL

Boone Jenner, 4/16/14-current; 32 shots

MOST CONSECUTIVE GAMES PLAYED - GOALTENDER

11 Sergei Bobrovsky, 4/16/14-current

MOST CONSECUTIVE GAMES STARTED - GOALTENDER

11 Sergei Bobrovsky, 4/16/14-current

CONSECUTIVE WINS - GOALTENDER

1 (3x) Sergei Bobrovsky, 4/18/17, most recent

CONSECUTIVE GAMES UNBEATEN - GOALTENDER

1 (3x) Sergei Bobrovsky, 4/18/17, most recent

LONGEST SHUTOUT STREAK

103:16 Sergei Bobrovsky, 4/19-4/21/14

MOST CONSECUTIVE GAMES WITH SV% ABOVE .900

2 Sergei Bobrovsky, 4/19-4/21/14

MOST CONSECUTIVE GAMES WITH 30 OR MORE SAVES

2 (2x) Sergei Bobrovsky, 4/19-4/21/14 (76 saves)

MOST CONSECUTIVE STARTS ALLOWING THREE GOALS OR LESS

2 Sergei Bobrovsky, 4/12-4/14/17 at Pittsburgh Sergei Bobrovsky, 4/23-4/26/14 at Pittsburgh

FIRST GAME

HOME 4/21/09 vs. Detroit (1-4 L)
AWAY 4/16/09 at Detroit (1-4 L)

FIRST PLAYOFF GAME ROSTER

4/16/09 at Detroit

No.	Player	Position
1	Steve Mason	Goaltender
3	Marc Methot	Defense
8	Jan Hejda	Defense
10	Kris Russell	Defense
14	Raffi Torres	Left Wing
18	R.J. Umberger	Center
19	Micahel Peca	Center
20	Kristian Huselius	Left Wing
22	Mike Commodore	Defense
25	Jason Chimera	Left Wing
27	Manny Malhotra	Center
29	Jason Williams	Center
33	Fredrik Modin	Left Wing
34	Wade Dubielewicz	Goaltender
40	Jared Boll	Right Wing
50	Antoine Vermettte	Center
51	Fedor Tyutin	Defense
61	Rick Nash	Left Wing
93	Jakub Voracek	Right Wing
97	Rotislav Klesla	Defense

FIRST STARTING LINEUP

Center: Manny Malhotra
Left Wing: Kristian Huselius
Right Wing: Rick Nash
Defense: Jan Hejda
Defense: Mike Commodore
Goaltender: Steve Mason



FIRST WIN

Home 4/23/14 vs. Pittsburgh (4-3, OT) Road 4/19/14 at Pittsburgh (4-3, 20T)

FIRST LOSS

Home 4/21/09 vs. Detroit (1-4) Road 4/16/09 at Detroit (1-4)

FIRST OVERTIME WIN

Home 4/23/14 vs. Pittsburgh (4-3, OT) Road 4/19/14 at Pittsburgh (4-3, 20T)

FIRST OVERTIME LOSS

Home 4/16/17 vs. Pittsburgh (5-4, OT)

Road -

FIRST GOAL

Home R.J. Umberger (Rick Nash, Jason Williams), at 16:07 of 3rd

period vs. Detroit's Chris Osgood on 4/21/09 (1-4 L)

Road R.J. Umberger (Jakub Voracek) at 11:40 of 2nd period at

Detroit's Chris Osgood on 4/16/09 (1-4 L)

FIRST GOAL AGAINST

Home Thomas Holmstrom (Marian Hossa) at 1:07 of 1st period

against Steve Mason vs. Detroit on 4/21/09 (1-4 L)

Road Jiri Hudler (Valterri Filppula, Mikael Samuelsson) at 10:48

of 2nd period against Steve Mason at Detroit on 4/16/09 (3-4 L)

FIRST GOAL BY DEFENSEMAN

Home Kris Russell (Raffi Torres) at 15:45 of 2nd period vs.

Detroit's Chris Osgood on 4/21/09 (1-4 L)

Road Jack Johnson (Brandon Dubinsky) at 6:20 of 1st period at

Pittsburgh's Marc-Andre Fleury on 4/16/14 (3-4 L)

FIRST POWER PLAY GOAL

Road

Road

Home R.J. Umberger (Rick Nash, Jason Williams), at 16:07

of 3rd period vs. Detroit's Chris Osgood on 4/21/09 (1-4 L) Mark Letestu (Jack Johnson, Boone Jenner) at 17:58 of 1st

period at Pittsburgh's Marc-Andre Fleury on 4/16/14 (3-4 L)

FIRST SHORTHANDED GOAL

Home Fedor Tyutin (Matt Calvert, Jack Johnson), at 10:21 of 3rd

period vs. Pittsburgh's Marc-Andre Fleury on 4/28/14 (3-4 L)

Road Derek MacKenzie (unassisted) at 0:43 of the 2nd period at

Pittsburgh's Marc-Andre Fleury on 4/16/14 (3-4 L)

FIRST GAME-WINNING GOAL

Home Nick Foligno at 2:49 of overtime on 4/23/14 vs.

Pittsburgh's Marc-Andre Fleury (4-3 OTW)
Matt Calvert at 21:10 of overtime on 4/19/14 at

Pittsburgh's Marc-Andre Fleury (4-3 20TW)

FIRST EMPTY NET GOAL

Home -Road -

FIRST FACE-OFF

Manny Malhotra vs. Detroit's Henrik Zetterberg on 4/16/09 (won) (1-4 L)

FIRST SHOT ON GOAL

Rotislav Klesla at 0:30 of 1st period at Detroit on 4/16/09 (1-4 L)

FIRST MINOR PENALTY

Antoine Vermette at 4:39 of 1st period at Detroit on 4/16/09 (Goaltender Interference) (1-4 L)

NICK FOLIGNO

PLAYOFFS PERSONNEL & FRANCHISE FIRSTS

FIRST MAJOR PENALTY

-

FIRST MISCONDUCT PENALTY

Mike Commodore at 11:21 of 3rd period at Detroit on 4/16/09 (10-minute) (1-4L)

FIRST GOALTENDER WIN

Home Sergei Bobrovsky, 22 saves vs. Pittsburgh on 4/23/14 (4-3 OTW)
Road Sergei Bobrovsky, 39 saves at Pittsburgh on 4/19/14 (4-3 2OTW)

FIRST GOALTENDER LOSS

Home Steve Mason, 22 saves vs. Detroit on 4/21/09 (1-4 L)
Road Steve Mason, 30 saves at Detroit on 4/16/09 (1-4 L)

FIRST SHUTOUT WIN

Home -Road -

FIRST SHUTOUT AGAINST

Home

Road Chris Osgood, 25 saves at Detroit on 4/18/09 (0-4 L)

FIRST MULTI-POINT GAME

Home Kristian Huselius (1g, 1a), Rick Nash (1g, 1a), Kris Russell

(1g, 1a) & Raffi Torres (2a) vs. Detroit on 4/23/09 (5-6 L)

Road Jack Johnson (1g, 1a) at Pittsburgh on 4/16/14 (3-4 L)

FIRST TWO-GOAL GAME

Home Cam Atkinson vs. Pittsburgh on 4/16/17 (4-5 OTL); 2g Road Matt Calvert at Pittsburgh on 4/19/14 (4-3 20TW); 2g

FIRST TWO-ASSIST GAME

Home Raffi Torres vs. Detroit on 4/23/09 (5-6 L); 2a
Road David Savard at Pittsburgh on 4/19/14 (4-3 OTW); 2a

FIRST HAT TRICK

Home -Road -

FIRST HAT TRICK AGAINST

Home Evgeni Malkin vs. Pittsburgh on 4/28/14 (3-4 L); 3g

Road

FIRST THREE-POINT GAME

Home -Road -

FIRST THREE-ASSIST GAME

Home -Road -

FIRST FOUR-POINT GAME

Home -Road -

FIRST FIVE-POINT GAME


Home -Road -

FIRST PENALTY SHOT

Home -Road -


FIRST PENALTY SHOT AGAINST

Home -Road -



HISTORY





JOHN H. MCCONNELL FOUNDER

John H. McConnell was the Columbus Blue Jackets' majority owner, chairman and governor. A highly respected business leader, philanthropist and founder of Worthington Industries, he passed away on April 25, 2008 at the age of 84.

Mr. McConnell, who was born on May 10, 1923, in Pughtown, West Virginia, was the son of a steel worker and grew up during the Great Depression. He served aboard the U.S.S. Saratoga during World War II and married his high school sweetheart, Peggy Rardin, upon discharge from the Navy. He then used the GI Bill to enter Michigan State University, where he studied business and played football.

While working for Weirton Steel Corp., Mr. McConnell identified a niche in the industry for custom steel processing services. He used his 1952 Oldsmobile as collateral for a loan and, in 1955, launched Worthington Industries and the steel processing industry. Today, the company he founded in Columbus is traded on the New York Stock Exchange and employs 10,000 people in 81 facilities in 10 countries. It has annual sales of approximately \$3 billion.

He served as chairman until 1996 and retired from the board in 2002. Although he stepped down from a formal leadership role in the company, Mr. McConnell's leadership style, which has been included in the business curriculum at Harvard University and praised by management guru Tom Peters, still drives the company's culture. That philosophy, based on the Golden Rule: "We treat our customers, employees, investors and suppliers as we would like to be treated," is the subject of Mr. McConnell's 2004 book, "Our Golden Rule."

Through his humanitarian and community efforts, Mr. McConnell became widely recognized as one of Columbus' most generous citizens. His charitable contributions led to the McConnell Heart Hospital at Riverside Hospital, which provides treatment and prevention services for heart-related illnesses. The more than \$15 million donation to develop the hospital was the largest gift ever received by Riverside Hospital or its parent company, OhioHealth.

In 1997, Mr. McConnell led a group of investors to bring the National Hockey League to Columbus. The Blue Jackets played their first game in September 2000. The arrival of the team brought an influx of development and community pride to Columbus. Before the team even took the ice, he made sure the Blue Jackets organization would serve its community in other ways, too. The Columbus Blue Jackets Foundation was established in March of 2000 to help improve the quality of life throughout central Ohio.

Mr. McConnell also was one of the early investors in the Columbus Crew Major League Soccer franchise and previously was a minority owner of the Pittsburgh Pirates baseball club and the Columbus Destroyers Arena Football League team.

Through his work ethic, business acumen, philanthropy, sense of community and genuine desire to do the right thing for his customers, employees and community, Mr. McConnell established himself as a leader, not only in Columbus, but also throughout the steel industry and the business world.

In September 2008, Mr. McConnell posthumously received from the United States Navy Memorial the Lone Sailor Award, "which is given to Sea Service veterans who have excelled with distinction in their respective careers while exemplifying the core values of Honor, Courage and Commitment." He had previously been named Chief Executive Officer of the Year by Financial World magazine, while Industry Week magazine recognized him for Excellence in Management. He was the recipient of the Horatio Alger Award and the National Football Foundation Gold Medal Award. He received the 33rd degree Scottish Rite Mason, the Ohio Governor's Award and the Michigan State University Outstanding Alumni Award. He was inducted into the Junior Achievement National Business Hall of Fame, the Central Ohio Business Hall of Fame and the Columbus Hall of Fame.

TEAM QUICK FACTS

National Hockey League Franchise Av	warded: June 25, 1997
	2000-01
	Union Blue, Goal Red, Capital Silver
Home Arena (capacity):	
•	200 W. Nationwide Blvd., Columbus, OH 43215; (614) 246-3380
Minor League Affiliate:	
	BlueJackets.com; Facebook.com/BlueJacketsNHL; Twitter.com/BlueJacketsNHL
Television Affiliate:	F0X Sports Ohio
Flagship Radio Stations:	Sports Radio 97.1 The Fan and CD102.5 FM

HISTORY BEHIND THE NAME

The Blue Jackets' name pays homage to Ohio's contributions to American history and the great pride and patriotism exhibited by its citizens, especially during the Civil War as both the state of Ohio and the city of Columbus were significantly influential on the Union Army. Ohio contributed more of its population to the Union Army than any other state, while many of the uniforms worn by the Union soldiers were manufactured in Columbus.

THE COLORS

The Blue Jackets' colors help define the team and tell its story. The colors consist of Union Blue, Goal Red and Capital Silver. Union Blue represents the color worn by the Union Army, while Goal Red references the most exciting moment in hockey and Capital Silver is reflected in the star on the logo, which signifies Columbus as the capital of Ohio.

THE LOGOS



PRIMARY LOGO

The club's primary logo is inspired by the state flag of Ohio, with its unique pennant shape, red, white & blue colors and white stars, in the shape of the letter C. That image overlays the familiar Blue Jackets' star. The official state flag of Ohio, called the Ohio burgee, is based upon the pennant used by the Ohio cavalry from 1862-65. Ohio's is the only American state flag that is not shaped in a rectangle.



SECONDARY LOGO

The Blue Jackets new secondary logo was introduced in the summer of 2015. The mark is similar to the club's current third jersey logo as the team name "Columbus Blue Jackets" encircles the cannon in a ribbon inspired by Civil War medals while a single star centered at the bottom of the crest signifies Columbus as Ohio's capital. The difference is the logo is comprised of the club's primary colors – Union Blue, Goal Red, Capital Silver and White. It replaces the secondary logo that entailed the blue Union Army cap that features two crossed hockey sticks lying on a red with white trim background surrounded by a blue with silver trim oval containing two stars anchoring the words "Columbus Blue Jackets" that was unveiled in 2003.



THIRD JERSEY LOGO

The Blue Jackets introduced their third jersey logo in 2010. The mark reinforces the connection between the team name and its Civil War heritage, depicting the hockey club's signature 1857 Napoleon cannon that fires each time the Blue Jackets score at Nationwide Arena. The team name "Columbus Blue Jackets" encircles the cannon in a ribbon inspired by Civil War medals, while a single star centered at the bottom of the crest signifies Columbus as Ohio's capital.

Nov. 1, 1996 – Columbus Hockey Limited, a partnership formed by five investors interested in attracting a National Hockey League expansion team to Columbus, Ohio, submits an application and a \$100,000 fee to the NHL office.

Jan. 13, 1997 – Columbus Hockey Limited makes a formal presentation to the NHL in New York.

May 31, 1997 - Nationwide Insurance announces plans to privately finance a \$150 million arena in downtown Columbus.

June 25, 1997 - The NHL awards the city of Columbus an expansion franchise along with Nashville, Tenn., Atlanta, Ga., and St. Paul, Minn.

Nov. 11, 1997 – Team officials announce that the name of the franchise will be the Blue Jackets, celebrating patriotism, pride and the rich Civil War history in the state of Ohio and, more specifically, the city of Columbus.

Feb. 11, 1998 – Doug MacLean, who led Florida to the 1996 Stanley Cup Final as the team's head coach, is named general manager of the Blue Jackets. Shortly after, he would also accept the role as the organization's president.

May 26, 1998 – Ground is broken in downtown Columbus on the site of Nationwide Arena, future home of the Blue Jackets.

July 13, 1998 – Jim Clark is named assistant general manager of the Blue Jackets.

Feb. 9, 1999 – The Columbus Blue Jackets Fan Preview Center opens. The state-of-the-art, interactive marketing facility is aimed at enhancing season ticket sales by simulating the Nationwide Arena experience to fans.

Feb. 25, 1999 – Don Boyd is named the director of amateur scouting for the Blue Jackets.

Sept. 30, 1999 – The Syracuse Crunch of the American Hockey League is named the minor-league affiliate of the Columbus Blue Jackets.

Oct. 14, 1999 – The team unveils its home and road jerseys with Mike Emrick, television voice of the New Jersey Devils, presiding over the event. Over 4,000 enthusiastic fans attend the unveiling at the Easton Town Center.



Mar. 29, 2000 – The team announces the formation of the Columbus Blue Jackets Foundation, a grant-making public charity that will orchestrate the team's community development and fund-raising programs.

May 1, 2000 – Team officials meet with NHL executives in New York and it is determined that the Blue Jackets have met all requirements for admission into the league, including the sale of over 12,000 season tickets. As a recognized franchise, the Blue Jackets may now officially actively participate in all NHL-related matters.

May 4, 2000 - The Blue Jackets sign the first player in the history of the organization, Niagara University goaltender Greg Gardner.

May 11, 2000 – The Blue Jackets negotiate the first trade in the history of the organization, sending their fourth and ninth round picks in the 2000 NHL Entry Draft to the New York Islanders for forward Chris Nielsen.

June 23, 2000 - The Blue Jackets and Minnesota Wild participate in the 2000 Expansion Draft in Calgary, Alberta.

June 24 - 25, 2000 - The Blue Jackets select 11 players in their first Entry Draft at the Saddledome in Calgary, Alberta. With the first pick in team history, the club tabs Brampton Battalion defenseman Rostislav Klesla with the fourth overall pick.

July 3 - 4, 2000 - Columbus makes its first significant splash in the free agent market by signing defenseman Lyle Odelein and goaltender Ron Tugnutt on back-to-back days.

July 5, 2000 – The Blue Jackets name former Calgary Flames and Team Canada bench boss Dave King as the first head coach in team history. Shortly thereafter, Newell Brown is named associate coach, Gerard Gallant assistant coach and Rick Wamsley goaltending coach.

Sept. 8, 2000 - The Blue Jackets open their training camp at the CoreComm Ice Haus, the only practice facility in the NHL housed where the team plays its games.

Sept. 8-9, 2000 – The grand opening of Nationwide Arena takes place and features a pair of sold out concerts by country music superstars Tim McGraw and Faith Hill.

Sept. 15, 2000 - Columbus plays its first preseason game at Mellon Arena in Pittsburgh. The Penguins defeat the Blue Jackets 3-2. Martin Spanhel scores the "unofficial" first goal in team history.

Oct. 7, 2000 – Welcome to the NHL, Columbus! The Blue Jackets jump out to a 3-0 first period lead, but suffer a 5-3 loss to the Chicago Blackhawks before a sellout crowd of 18,136 in their inaugural NHL game. Bruce Gardiner scores the first goal in team history at 7:34 of the first period.



Oct. 12, 2000 – Kevyn Adams scores two goals, including the game-winner at 4:13 of the second period, as the Blue Jackets post the first win in franchise history with a 3-2 victory over the Calgary Flames at the Pengrowth Saddledome.

Oct. 27, 2000 – Marc Denis makes 32 saves to lead the Blue Jackets to a 3-1 win over the Washington Capitals. The win is the first in club history at Nationwide Arena.

Dec. 18, 2000 – Ron Tugnutt makes 27 saves to record the first shutout in team history in a 2-0 win over the Canadiens at the Molson Centre in Montreal.

Feb. 10, 2001 – Geoff Sanderson collects the first hat trick in club history as he scores all three goals in a 3-1 win over Nashville at Nationwide Arena.

Mar. 19, 2001 – David Vyborny becomes the first rookie in NHL history to score a pair of penalty shot goals in one season when he beats Nashville's Tomas Vokoun. He also scored on Chicago's Robbie Tallas on Oct. 15.

Mar. 24, 2001 – Espen Knutsen sets a club record for assists and points in a game with five in a 6-4 win over the Calgary Flames at Nationwide Arena.

Apr. 8, 2001 – Ron Tugnutt makes 29 saves to beat the Chicago Blackhawks 4-3 in overtime and picks up his 22nd win of the season to set a new NHL record for wins by a goaltender on an expansion team.

June 23 - 24, 2001 - The Blue Jackets select 11 players, including Montreal Rocket goaltender Pascal Leclaire with the eighth overall pick, at the 2001 Draft at National Car Rental Center in Sunrise, Fla.

FRANCHISE TIMELINE

July 6, 2001 – The Blue Jackets name assistant general manager Jim Clark executive vice-president and assistant general manager, Bob Strumm director of pro scouting and Paul Castron assistant director of amateur scouting.

Sept. 16, 2001 – The Blue Jackets hold a "Red, White & Blue" scrimmage at Nationwide Arena to raise money for victims of the 9/11 tragedies. Members of the Columbus Police and Fire Department hockey teams collect nearly \$35,000 at the event.

Oct. 4 - 8, 2001 - The Blue Jackets are fit to be tied as the club opens its second NHL season with three consecutive ties. Columbus battles St. Louis to a 3-3 tie at Nationwide Arena on Oct. 4 and then comes away with 3-3 and 2-2 stalemates in a home-and-home series against Philadelphia.

Nov. 21, 2001 – Columbus plays the first game in team history that ends in a scoreless tie following regulation play. However, Luc Robitaille's goal at 4:17 of overtime gives Detroit a 1-0 win. Columbus would suffer a similar fate vs. Nashville on Feb. 9.

Feb. 2, 2002 – Espen Knutsen becomes the first player to represent the Blue Jackets at the NHL All-Star Game. He tallies a goal and an assist to help the World Team to an 8-5 win over the North American squad at the STAPLES Center in Los Angeles. He is also the first native of Norway to play in the game.

Feb. 8, 2002 – David Vyborny's third period goal lifts the Blue Jackets past league-leading Detroit and gives Columbus its first-ever win at Joe Louis Arena. The loss was one of just seven suffered by the eventual Stanley Cup champions at home.

Mar. 16, 2002 – Brittanie Cecil, 13, is struck by a deflected puck while attending the Blue Jackets game against the Calgary Flames at Nationwide Arena. She dies two days later, becoming the first fan fatality in the NHL's 85-year history. The Blue Jackets honor her memory by wearing a heart shaped decal with her initials "BNC" on their helmets for the remainder of the season.

March 23 - 24, 2002 - The Blue Jackets host the Seventh Annual Willie O'Ree All-Star Weekend, which features kids ages 10-12 who are participants in the NHL Diversity Task Force™ program. The game on Mar. 24 draws a record crowd in excess of 4,000 fans at Nationwide Arena.

Apr. 12, 2002 – The Blue Jackets beat the Atlanta Thrashers 5-4 in overtime in the final home game of the 2001-02 season. The 18,136 fans in attendance mark the club's 56th-consecutive sellout at Nationwide Arena.

June 17, 2002 – Assistant Director of Amateur Scouting Paul Castron is named director of player development for the Blue Jackets.

June 22, 2002 – The Blue Jackets, who are expected to select third overall at the 2002 Draft at Air Canada Centre in Toronto, trade up to get the first overall pick and use it to select London Knights left wing Rick Nash.



June 22 - 23, 2002 - An active draft weekend finds the Blue Jackets making five trades and selecting 13 players at the 2002 Draft at Air Canada Centre in Toronto.

June 27, 2002 – The Blue Jackets' arrival in Columbus is voted the top moment in Columbus sports history by fans, it is announced at "Columbus Celebrates Sports," a fund-raising event hosted by the Greater Columbus Convention and Visitor's Bureau to kick off the newly formed Columbus Sports Commission.

July 17, 2002 – Gord Murphy is named assistant coach of the Blue Jackets.

Sept. 16, 2002 - For the first time, the Blue Jackets conduct a portion of training camp outside Columbus, traveling to Cahill Stadium in Summerside, PEI, Canada for five days of practices and scrimmages.

Oct. 10, 2002 – The Blue Jackets win their season and home-openers for the first time in club history, beating the Chicago Blackhawks 2-1 at Nationwide Arena. Rick Nash becomes the eighth first-overall NHL draft pick, and first since Eric Lindros in 1991, to score a goal in his first NHL game.

Oct. 19, 2002 – Columbus' home sellout streak of 58 consecutive games is snapped as a crowd of 17,424 is on hand to watch the Blue Jackets beat Florida 4-1 at Nationwide Arena. The streak began on Jan. 27, 2001 vs. Anaheim and ended on Oct. 14, 2002 vs. Phoenix.

Jan. 7, 2003 – The Blue Jackets fire Head Coach Dave King. President and General Manager Doug MacLean replaces him as interim head coach for the remainder of the season.

Jan. 8 - 11, 2003 - Columbus posts three-straight road wins for the first time in team history, beating Minnesota (2-1 on Jan. 8), Vancouver (3-2 on Jan. 10) and Calgary (7-2 on Jan. 11) in Doug MacLean's first three games behind the bench.

Feb. 1, 2003 – Rick Nash and Rostislav Klesla play in the Topps/NHL YoungStars Game during NHL All-Star Weekend in Sunrise, Fla. Nash posts 2-1-3 in the game.

Feb. 2, 2003 – Ray Whitney becomes the second Blue Jacket to play in the NHL All-Star Game and tallies 0-1-1 to help the Western Conference to a 6-5 win at the Office Depot Center in Sunrise, Fla.

Mar. 20, 2003 – Tyler Wright scores three goals in a 4-3 OT win vs. Toronto to become the first player in Blue Jackets history to record two hat tricks in a season. He also scored three times in a 5-1 win vs. Los Angeles on Oct. 27, 2002.

Mar. 29, 2003 – Geoff Sanderson becomes the first player in team history to score four goals in a game in a 6-4 win at Calgary. Sanderson adds an assist and Andrew Cassels tallies 1-4-5 as each ties the club record for points in a game.

Apr. 4, 2003 – During the third period vs. Detroit, Marc Denis breaks the NHL single season record for minutes played by a goaltender (4,433 by New Jersey's Martin Brodeur in 1995-96). He finishes the season with a new standard of 4,511.

June 6, 2003 – The Blue Jackets announce that Doug MacLean will remain as the club's head coach.

June 21 - 22, 2003 - Columbus selects 10 players, including right wing Nikolai Zherdev with the fourth overall pick, at the 2003 Draft at the Gaylord Entertainment Center in Nashville, Tenn. Parma native Dan Fritsche becomes the first Ohio-born player drafted by the Blue Jackets when the club selects him in the second round, 46th overall.

Oct. 9, 2003 – The Blue Jackets open on the road for the first time in club history, suffering a 2-1 defeat against the Atlanta Thrashers.

Oct. 11 – 16, 2003 – Marc Denis makes 25 saves as the Blue Jackets post their first shutout in a home opener with a 5-0 win against the New York Rangers. Coupled with wins against Vancouver and Chicago, the Blue Jackets open the season 3-0 at Nationwide Arena.

Oct. 13, 2003 – The Blue Jackets' "Third Jersey" is unveiled during a ceremony outside of Nationwide Arena. Later that night, the Blue Jackets defeat the Vancouver Canucks 3-2 in their first game wearing the "Third Jersey."

Jan. 1, 2004 – Gerard Gallant takes over as interim head coach after Doug MacLean relinquishes the role of head coach. A day later, Gallant wins his debut with a 2-0 victory at Tampa Bay.

Feb. 6, 2004 – Nikolai Zherdev represents the Blue Jackets in the NHL YoungStars Game during the NHL All-Star Game Weekend in St. Paul, MN. Zherdev records a goal and an assist in the game.

Feb. 7, 2004 – Nineteen-year old Rick Nash plays in the NHL All-Star Game for the Western Conference at the Excel Energy Center in St. Paul, MN. Nash is the first teenager to play in the game in 12 years and youngest to play in the game since 1986.

Feb. 20, 2004 – For the first time in franchise history, all four of the Blue Jackets' first round picks play in the same game. Rostislav Klesla, Pascal Leclaire, Rick Nash and Nikolai Zherdev play as the Jackets lose 3-2 at Phoenix in Leclaire's first-ever NHL game.

Mar. 21 – 27, 2004 – The Blue Jackets tie a team record with four consecutive victories culminated by a 3-2 overtime victory at Nashville on Mar. 27. The streak included wins at Vancouver, and home victories against Minnesota and Anaheim.

Apr. 3, 2004 – Rick Nash nets his 41st goal of the season in the Blue Jackets' final game of the season. Nash finishes the season tied with Atlanta's Ilya Kovalchuk and Calgary's Jarome Iginla for the NHL lead in goals, netting him a share of the Maurice "Rocket" Richard Trophy. He becomes the youngest player in NHL history in lead the League in goals. The Jackets defeated the Detroit Red Wings 4-1 at Joe Louis Arena.

June 25, 2004 - The Blue Jackets announce that Gerard Gallant will remain as head coach. Former University of North Dakota Head Coach Dean Blais is named associate coach.

June 26 - 27, 2004 - The Blue Jackets select 11 players, including Lewiston's Alexandre Picard with the eighth overall pick at the 2004 Draft at RBC Center in Raleigh, N.C.

Aug. 20 – 29, 2004 – Team USA holds its training camp for the 2004 World Cup of Hockey at Nationwide Arena, including pre-tournament games against Team Canada and Team Russia.

Sept. 15, 2004 – The Collective Bargaining Agreement between the National Hockey League and the National Hockey League Players' Association expires. NHL Commissioner Gary Bettman announces that the league will not resume play until a new CBA is reached.

Feb. 16, 2005 – NHL Commissioner Gary Bettman announces that due to the lack of a new Collective Bargaining Agreement between the league and its players, the 2004-05 season has been cancelled.

Apr. 30 - May 15, 2005 - Blue Jackets left wing Rick Nash leads Team Canada to a silver medal at the 2005 World Championships. He leads the tournament in goal scoring, ranks second in points and is named to the All-Tournament team as he tallies 9-6-15 with a +7 plus/minus rating in nine games.

July 13, 2005 – The NHL and NHLPA announce an agreement in principle on a new Collective Bargaining Agreement.

July 22, 2005 - NHL Commissioner Gary Bettman announces that a new Collective Bargaining Agreement between the league and its players has been reached and NHL hockey will return in October 2005.

July 30, 2005 – The Blue Jackets select eight players, including Vancouver Giants center Gilbert Brule with the sixth overall pick, at the 2005 Draft held at the Westin Hotel in Ottawa.

Aug. 1 – 10, 2005 – In the opening days of the first free agent signing period under the new CBA, the Blue Jackets agree to terms with several players, including defensemen Adam Foote and Bryan Berard, forward Jan Hrdina and goaltender Martin Prusek.

Aug. 8, 2005 – The Blue Jackets re-sign left wing Rick Nash to a five-year contract.

Aug. 30, 2005 – Director of Amateur Scouting Don Boyd is promoted to director of player personnel.

Oct. 28, 2005 – The Blue Jackets beat Minnesota 2-1 at Nationwide Arena in the first game decided by a shootout in team history. Trevor Letowski beats Wild goaltender Dwayne Roloson in the eighth round to give the Jackets the win.

Nov. 15, 2005 – The Blue Jackets acquire six-time All-Star Sergei Fedorov and a fifth round pick in the 2006 NHL Draft from Anaheim in exchange for Tyler Wright and Francois Beauchemin.



Dec. 6, 2005 - Adam Foote is named the fourth captain in franchise history.

Dec. 21, 2005 – David Vyborny misses his first game since Oct. 17, 2002, snapping his franchise-record streak of 194 consecutive games played. He suffered a rib injury vs. Detroit on Dec. 20.

Jan. 8, 2006 – Bryan Berard scores three goals to collect his first career hat trick in a 5-2 win at Phoenix.

February 14 - 25, 2006 - Four Blue Jackets compete at the Winter Olympics in Turin, Italy. Bronze medalist David Vybrony (Czech Republic) is joined by Rick Nash (Canada), Adam Foote (Canada) and Radoslav Suchy (Slovakia).



Mar. 24 – Apr. 3, 2006 – The Blue Jackets set a franchise record for consecutive wins with six, culminating with a 3-1 win at Nashville. The club also had road wins at St. Louis and Detroit and home wins over Calgary, San Jose and Chicago during the streak that was snapped with a 6-5 shootout loss at Detroit on Apr. 7.

Mar. 25, 2006 – Trailing 3-0 entering the third period, the Blue Jackets rally for four goals in the span of 7:37 to take a 4-3 lead over the Detroit Red Wings at Joe Louis Arena and go on to win 5-4 in a shootout.

Apr. 7, 2006 – Rick Nash scores his third goal, including the game-tying goal at 19:27 of the third period, to record his first career hat trick in a 6-5 shootout loss at Detroit.

Apr. 18, 2006 – Sergei Fedorov scores at 0:35 of overtime to give Columbus a 5-4 win over Dallas in the season finale at Nationwide Arena. The goal is Fedorov's 14th career overtime goal, which is tied with Toronto's Mats Sundin for the altime lead in NHL history. The Blue Jackets finish the season with the most wins (35) and points (74) in franchise history.

June 24, 2006 – The Blue Jackets select 10 players, including Drummondville Voltigeurs center Derick Brassard with the sixth overall pick, at the 2006 Draft held at General Motors Place in Vancouver.

July 7, 2006 - Syracuse Crunch Head Coach Gary Agnew is named assistant coach of the Blue Jackets.

 $\textbf{July 21, 2006} - \textbf{Paul Castron} \ is \ promoted \ to \ director \ of \ amateur \ scouting \ of \ the \ Blue \ Jackets.$

Aug. 1, 2006 - Clint Malarchuk is named goaltending coach of the Blue Jackets.

Nov. 13, 2006 - The Blue Jackets fire Head Coach Gerard Gallant. Assistant Coach Gary Agnew is named interim head coach the following day.

Nov. 22, 2006 – Ken Hitchcock is named the fourth head coach in Blue Jackets history.

Dec. 2 - 9, 2006 - First-year NHL goaltender Fredrik Norrena plays 155:28 without allowing a goal to set a franchise record for the longest shutout streak. The stretch includes back-to-back shutouts at Edmonton (4-0, 21 saves) and Colorado (3-0, 42 saves).

Jan. 5, 2007 – For just the second time in team history, the Blue Jackets rally from a three-goal third period deficit to beat the Anaheim Ducks 4-3 at Honda Center. Columbus scores three times in a span of 1:54 capped by Manny Malhotra's game-winner with 1:20 left in the period. Goaltender Fredrik Norrena preserves the win by stopping All-Star Teemu Selanne's penalty shot attempt at the 19:39 mark.

Jan. 24, 2007 - Rick Nash makes his second-straight NHL All-Star Game appearance at American Airlines Center in Dallas. He registers four points on two goals and two assists to lead the Western Conference to a 12-9 win.

Feb. 24, 2007 – Columbus scores two shorthanded goals in a game for the first time in team history to overcome a 2-0 deficit to beat the New York Rangers 3-2 at Madison Square Garden. Jason Chimera's goal at 11:02 of the second period tied the game at 2-2 and Rick Nash's tally just 4:52 later is the game-winner.

Apr. 19, 2007 – Blue Jackets announce that President/General Manager Doug MacLean has been relieved of his duties with the organization. Michael Priest is named president of the organization and Jim Clark will serve as interim general manager.

Apr. 27 - May 13, 2007 - Five Blue Jackets - Rick Nash (Canada), Jason Chimera (Canada), David Vyborny (Czech Republic), Rostislav Klesla (Czech Republic) and Fredrik Norrena (Finland) - and prospects Raffaele Sannitz (Switzerland) and Jaroslav Balastik (Czech Republic) participate in the 2007 World Championships in Russia. Nash, who is named MVP of the tournament, and Chimera win gold medals for Canada, while Norrena helps Finland capture the silver medal.

June 15, 2007 – Scott Howson is named the second general manager in Blue Jackets history.

June 22 - 23, 2007 - The Blue Jackets select seven players, including Halifax Mooseheads right wing Jakub Voracek with the seventh overall pick, at the 2007 Draft held at Nationwide Arena.

June 28, 2007 - Claude Noel is named assistant coach of the Blue Jackets.

July 26, 2007 - Former Blue Jackets player Tyler Wright is named the club's development coach.

Nov. 23, 2007 - Pascal Leclaire makes 32 saves in a 4-0 win at Minnesota to record his team record sixth shutout in just his 15th start of the season. He would end the season with nine, ranking second in the NHL.

Dec. 26, 2007 - Jan. 15, 2008 - The Blue Jackets set a franchise record by winning six consecutive home games. The club beats Atlanta, Carolina, Edmonton, St. Louis, Nashville and Vancouver at Nationwide Arena during that stretch.

Dec. 31, 2007 – Rick Nash scores three goals to collect the 12th hat trick in Blue Jackets history in a 4-2 win over the Edmonton Oilers at Nationwide Arena. It is Nash's second career hat trick.

Jan. 17, 2008 – Rick Nash scores one of the most dynamic goals in NHL history as he beats a pair of Phoenix defensemen and goaltender Mikael Tellqvist with 21.5 seconds left in regulation to lift Columbus to a 4-3 win at Jobing.com Arena.

Jan. 27, 2008 – Rick Nash sets an NHL All-Star Game record by scoring a goal just :12 into the game en route to collecting the 15th hat trick in All-Star Game history at Philips Arena in Atlanta. The game marks Nash's third-straight All-Star Game selection after combining for 5-2-7 in the previous two games.

Feb. 23, 2008 – Pascal Leclaire records his ninth shutout of the season with 31 saves to beat the Montreal Canadiens 3-0 at Bell Centre. The Jackets improve to 3-1-1 all-time at Montreal, including two shutouts.

Mar. 12, 2008 - Rick Nash is named the fifth captain in franchise history.

Apr. 5, 2008 – Ken Hitchcock becomes just the 20th head coach in NHL history to reach the 900-game milestone when the Blue Jackets take on the St. Louis Blues at Scottrade Center.

Apr. 6, 2008 – Jason Chimera misses the season finale due to a groin injury, which ends his franchise record for consecutive games played at 243. The streak began on Oct. 9, 2005 at Chicago in his first game with the club.

April 25, 2008 – Blue Jackets majority owner and chairman John H. McConnell passes away at the age of 84. His son, John P. McConnell, assumes the duties of majority owner, chairman and governor for the hockey club.

May 2-18, 2008 – Six Blue Jackets compete at the 2008 IIHF World Championships in Canada. Head Coach Ken Hitchcock, Rick Nash, Jason Chimera and Pascal Leclaire represent the host Canadians, while Jiri Novotny and Jan Hejda play for the Czech Republic. Canada wins the silver medal as Nash is named to the All-Tournament Team for the third consecutive year.

June 20, 2008 – The Blue Jackets acquire center R.J. Umberger and a fourth round pick in the 2008 Draft from the Philadelphia Flyers in exchange for first and third round picks in 2008.

June 20 - 21, 2008 - The Blue Jackets select nine players, including CSKA forward Nikita Filatov with the sixth overall pick, at the 2008 Draft held at Scotiabank Place in Ottawa.

July 3, 2008 - Chris MacFarland is promoted to assistant general manager.

July 9, 2008 – The Blue Jackets sign Head Coach Ken Hitchcock to a three-year contract extension through 2011-12 season.

Oct. 17, 2008 – Rookies Nikita Filatov and Jakub Voracek set a franchise record for fastest two goals scored vs. Nashville. The duo scores just :08 apart as Filatov lights the lamp at 14:18 of the first period and Voracek follows suit at the 14:26 mark.

Dec. 23, 2008 - Jan. 2, 2009 - Rookie Steve Mason sets the franchise record for longest shutout streak at 199:19 and becomes the first Blue Jackets goaltender to record three-straight shutouts - Dec. 27 vs. Philadelphia, Dec. 29 at Los Angeles and Dec. 31 at Anaheim.

Jan. 9, 2009 – Steve Mason sets a franchise record for most saves in a shutout when he stops 45 shots in a 3-0 win at Washington.

Jan. 10, 2009 - Nikita Filatov scores three goals vs. Minnesota at Nationwide Arena to become the first rookie in Blue Jackets history to record a hat trick.

Jan. 25, 2009 – Rick Nash tallies 1-2-3 for the Western Conference in his fourth NHL All-Star Game, held at Bell Centre in Montreal.

Jan. 27, 2009 – Rick Nash collects his third career hat trick, scoring all three goals, including the game-winner in overtime, in a 3-2 win over Detroit at Nationwide Arena.

Feb. 19, 2009 – Ken Hitchcock becomes the 13th coach in NHL history to record 500 wins when the Blue Jackets beat the Toronto Maple Leafs 4-3 in a shootout at Air Canada Centre.

Mar. 7, 2009 – Rick Nash becomes the first player since Montreal's Maurice "Rocket" Richard in 1947-48 to record an unassisted hat trick as the Jackets set a franchise record for goals in a game in an 8-2 win at Detroit.

Mar. 12, 2009 - A regular season record crowd of 19,167 at Nationwide Arena is on hand to see the Blue Jackets defeat the Pittsburgh Penguins 4-3 in a shootout.

Apr. 8, 2009 – Rick Nash's goal at 14:30 of the third period erases a 3-2 Chicago lead and forces overtime, resulting in the Blue Jackets clinching the first playoff berth in franchise history. Fedor Tyutin's shootout goal is the game-winner as the Jackets beat the Blackhawks 4-3 at United Center.

Apr. 16, 2009 - The Blue Jackets drop a 4-1 decision at Detroit's Joe Louis Arena in the first Stanley Cup Playoff game in franchise history.

Apr. 21, 2009 – A Nationwide Arena record crowd of 19,219 is on hand for the first Stanley Cup Playoff game played in the state of Ohio. Detroit earns a 4-1 win in Game Three of the Western Conference Quarterfinals Series.



June 18, 2009 – Steve Mason wins the Calder Trophy as NHL Rookie of the Year and Rick Nash wins the NHL Foundation Player Award at the 2009 NHL Awards in Las Vegas.

June 26 - 27, 2009 - The Blue Jackets select six players, including Chicago (USHL) defenseman John Moore with the 21st overall pick, at the 2010 Draft held at Bell Centre in Montreal.

June 30, 2009 - The Blue Jackets name Dave Rook goaltending coach.

July 3, 2009 – The Blue Jackets sign captain Rick Nash to an eight-year contract extension.

Oct. 10, 2009 – Mathieu Garon becomes the first goaltender in franchise history to record a shutout in his first start with the Blue Jackets as he makes 36 saves in a 2-0 win at Phoenix.

Nov. 30, 2009 - R.J. Umberger records the 16th hat trick in franchise history with three goals in a 5-2 win over St. Louis at Nationwide Arena.

Feb. 3, 2010 – The Blue Jackets fire Head Coach Ken Hitchcock. Assistant Coach Claude Noel is named interim head coach for the remainder of the regular season.

Feb. 13 - 28, 2010 - Six Blue Jackets participate in the 2010 Olympic Games in Vancouver, British Columbia. Rick Nash helps lead Canada to the gold medal, while Samuel Pahlsson (Sweden), Fredrik Modin (Sweden), Fedor Tyutin (Russia), Jan Hejda (Czech Republic) and Milan Jurcina (Slovakia) also participate.

Mar. 25, 2010 – The Blue Jackets tie the franchise record for goals in a game in an 8-3 win over Chicago at Nationwide Arena.

Apr. 9, 2010 – Steve Mason ties his franchise record for most saves in a shutout when he stops 45 shots through regulation play and overtime in a 1-0 SOL vs. Detroit.

May 7 - 23, 2010 - Blue Jackets forward Jakub Voracek (Czech Republic) and defenseman Kris Russell (Canada) compete at the 2010 IIHF World Championships in Germany. Voracek helps the Czech Republic win the gold medal.

June 8, 2010 - Scott Arniel is named the fifth head coach in Blue Jackets history.

June 23, 2010 - Brad Berry is named assistant coach of the Blue Jackets.

June 25 - 26, 2010 - The Blue Jackets select eight players, including Portland Winterhawks center Ryan Johansen with the fourth overall pick, at the 2010 Draft held at STAPLES Center in Los Angeles.

June 29, 2010 - Kevin Collins is named strength & conditioning coach of the Blue Jackets.

July 1, 2010 - Dan Hinote is named assistant coach of the Blue Jackets.

July 5, 2010 – Bob Boughner is named assistant coach of the Blue Jackets.

Oct. 8 - 9, 2010 - The Blue Jackets open their 10th NHL season with a pair of games vs. the San Jose Sharks at Ericsson Globe Arena in Stockholm, Sweden in the 2010 Compuware NHL Premiere. The Sharks win the opener 3-2, while the Jackets take the second game 3-2 on an overtime goal by Ethan Moreau.



Nov. 10, 2010 – The Blue Jackets tie the franchise record for goals and record the most lopsided win in club history when they beat the St. Louis Blues 8-1 at Nationwide Arena.

Nov. 20, 2010 - Rick Nash records the 17th hat trick in Blue Jackets history with three goals in a 3-0 win at San Jose.

Nov. 10 - Dec. 1, 2010 - R.J. Umberger sets a franchise record with points in 10-consecutive games (3-10-13).

Dec. 16, 2010 - Kristian Huselius collects the 18th hat trick in Blue Jackets history with three goals in a 6-3 loss at Edmonton.

Jan. 15 - 18, 2011 - Columbus sets a franchise record by posting an eight-game regulation unbeaten streak on the road (6-0-2), which includes a club-best six-straight road wins from Jan. 19-Feb. 18.

Jan. 30, 2011 – Rick Nash plays in his fifth-straight NHL All-Star Game, tallying 1-1-2 at RBC Center in Raleigh.

Feb. 25, 2011 – Matt Calvert becomes the second rookie in club history to collect a hat trick – the 19th by a Blue Jacket – when he scores three goals in a 5-3 win over Phoenix at Nationwide Arena.

June 6, 2011 - Ian Clark is named goaltending coach of the Blue Jackets.

June 20, 2011 - Todd Richards is named assistant coach of the Blue Jackets.

June 23, 2011 – Columbus acquires All-Star center Jeff Carter from Philadelphia in exchange for Jakub Voracek and first and third round picks in the 2011 Entry Draft.

June 24 - 25, 2011 – The Blue Jackets select six players in the 2011 Draft held at the Xcel Energy Center in St. Paul, Minn. The club's top pick is Oshawa Generals center Boone Jenner, who is taken in the second round, 37th overall.



July 1, 2011 – Two days after acquiring his rights from Montreal, the Blue Jackets sign defenseman James Wisniewski to a six-year contract.

Aug. 2, 2011 – The Blue Jackets promote Tyler Wright to director of amateur scouting and development coach, add Greg Drechsel as an amateur scout and hire Nolan Pratt as an assistant coach for the Springfield Falcons (AHL).

Nov. 19, 2011 – James Wisniewski scores 2:43 into overtime to give Columbus its first win at Nashville since Apr. 3, 2006, snapping a 17-game winless skid.

 $\mbox{\bf Dec. 7, 2011}$ – Craig Patrick is named senior advisor, hockey operations of the Blue Jackets.

Dec. 22, 2011 – Jeff Carter tallies the 20th hat trick in franchise history with three goals at Nashville's Bridgestone Arena.

Jan. 9, 2012 - The Blue Jackets fire Head Coach Scott Arniel. Assistant Coach Todd Richards is named interim head coach for the remainder of the season.

Jan. 12, 2012 – Ryan Johansen is one of 12 rookies selected to participate in NHL All-Star Weekend Jan. 26-27 at Scotiabank Place in Ottawa, Ontario.

Feb. 21, 2012 – Jeff Carter registers the 21st hat trick in club history with three goals in a 6-3 win over San Jose at Nationwide Arena.

Feb. 23, 2012 – The Blue Jackets acquire defenseman Jack Johnson and a conditional first round pick from Los Angeles in exchange for Jeff Carter.

Mar. 23, 2012 – R.J. Umberger notches the 22nd hat trick in franchise history with three goals in a 5-1 win over Carolina at Nationwide Arena.

FRANCHISE TIMELINE

Apr. 5, 2012 – Cam Atkinson becomes the third rookie in club history to collect a hat trick – the 23rd by a Blue Jacket – when he scores three goals in a 5-2 win over Colorado at Pepsi Center.

May 4 - 20, 2012 - Five players participate in the 2012 World Championships in Finland and Sweden. Nikita Nikitin helps lead Russia to the gold medal, while Jack Johnson and Cam Atkinson (United States), Marc Methot (Canada) and prospect Thomas Larkin (Italy) also participate.

May 14, 2012 – The Blue Jackets announce that Todd Richards will remain as head coach.

May 21, 2012 – Brad Larsen is named head coach of the Springfield Falcons, Columbus' American Hockey League affiliate.

June 5, 2012 - Chris Clark is named development coach of the Blue Jackets.

June 20, 2012 – Craig Hartsburg is named associate coach, while Keith Acton is named assistant coach.

June 22 - 23, 2012 - The Blue Jackets select six players, including Everett Silvertips defenseman Ryan Murray with the second overall pick, at the 2012 Draft held at CONSOL Energy Center in Pittsburgh, Pennsylvania.

July 23, 2012 – The Blue Jackets acquire Artem Anisimov, Brandon Dubinsky, Tim Erixon and a 2013 first round pick in exchange for Rick Nash, Steven Delisle and a 2013 conditional third round pick.

Sept. 16, 2012 – The Collective Bargaining Agreement between the National Hockey League and the National Hockey League Players Association expires. NHL Commissioner Gary Bettman announces that the league will not resume play until a new CBA is reached.

Oct. 24, 2012 – John Davidson is named president of hockey operations and alternate governor of the Blue Jackets.



Jan. 6, 2013 - NHL Commissioner Gary Bettman announces that the tentative framework of a new Collective Bargaining Agreement between the league and its players has been reached.

Jan. 19, 2013 – Columbus opens the 12th season in franchise history with a 3-2 win at Nashville as Nick Foligno and Artem Anisimov each scored goals and Sergei Bobrovsky made 32 saves in their Blue Jackets' debuts.

Feb. 11, 2013 - Vinny Prospal and Mark Letestu tie a team record by scoring goals eight seconds apart during a 6-2 win over San Jose at Nationwide Arena.

Feb. 11 - Mar. 31, 2013 - Columbus sets a team record for most consecutive home games earning at least one point, going 9-0-3 over 12 games.

Feb. 12, 2013 – The Blue Jackets announce that Executive Vice President and General Manager Scott Howson has been relieved of his duties with the club.

Feb. 13, 2013 - The Blue Jackets introduce Jarmo Kekalainen as the third general manager in franchise history. The Tampere, Finland native becomes the first European-born general manager in NHL history.

Feb. 26 - Mar. 22, 2013 - The Blue Jackets set a franchise record by earning at least one point in 12 consecutive games, recording an 8-0-4 record during that span.

Mar. 14, 2013 – The National Hockey League announces a realignment plan that has Columbus playing in the Eastern Conference beginning in 2013-14. The Blue Jackets join a division featuring Carolina, New Jersey, NY Islanders, NY Rangers, Philadelphia, Pittsburgh and Washington.

Mar. 31, 2013 – Mark Letestu scores 4:00 into overtime to give Columbus a 2-1 home win over Anaheim and a 10-2-4 record in March, marking the winningest month in franchise history.

Apr. 3, 2013 – Columbus makes several moves prior to the trade deadling, highlighted by the acquisition of All-Star RW Marian Gaborik, Steven Delisle and Blake Partlett from the NY Rangers in exchange for Derick Brassard, Derek Dorsett, John Moore and a sixth round pick in the 2014 NHL Draft.

Apr. 27, 2013 – The Blue Jackets end the 2012-13 campaign with a 3-1 home win over Nashville, giving them a 24-17-7 record and finishing the season with a winning pct. of .573 – the best mark in franchise history.

June 15, 2013 – Sergei Bobrovsky is named the winner of the Vezina Trophy as the NHL's most outstanding goaltender for 2012-13 prior to Game 2 of the Stanley Cup Final at the United Center in Chicago.

June 30, 2013 – Columbus selects eight players at the 2013 NHL Entry Draft in Newark, New Jersey, including three first round picks: forwards Alexander Wennberg, Kerby Rychel and Marko Dano.

July 5, 2013 - The Jackets sign free agent forward Nathan Horton to a sevenyear contract.

Jan. 6 - 23, 2014 - The Jackets win a then franchise-record eight consecutive games, defeating the Rangers, Hurricanes, Jets, Lightning, Capitals, Sabres, Kings and Flyers.

Apr. 9, 2014 – Columbus clinches the second playoff berth in franchise history with a 3-1 road win over the Dallas Stars.

Apr. 19, 2014 - Matt Calvert scores early in the second overtime period to give the Jackets the first postseason victory in franchise history, 4-3 over the Pittsburgh Penguins at CONSOL Energy Center.



Apr. 23, 2014 – Nick Foligno scores 2:49 into overtime to give the Jackets their first-ever home playoff win, 4-3 over Pittsburgh in front of 18,970 fans at Nationwide Arena.

June 16, 2014 – Brad Larsen is named assistant coach of the Blue Jackets after leading the AHL's Springfield Falcons to back-to-back division titles.

June 27 - 28, 2014 - Columbus selects seven players, including USNDP forward Sonny Milano 16th overall, at the 2014 NHL Draft at Wells Fargo Center in Philadelphia.

Dec. 31, 2015 – With a 3-1 win over Minnesota, the Jackets set a club record for best winning percentage in a single month, going 10-1-1 (.875) in December.

Jan. 22 - 25, 2015 - The Blue Jackets and the city of Columbus host the 2015 NHL All-Star Weekend. Nick Foligno captains a team and registers 1-1-2, while Ryan Johansen is voted the game's Most Valuable Player after collecting 2-2-4 in his All-Star Game debut.

Mar. 6 - 28, 2015 - The Jackets set a franchise record with eight-straight road wins, surpassing a six-game win streak set Jan. 15-Feb. 18, 2011.

Mar. 24, 2015 - Scott Hartnell collects the 24th hat trick in franchise history with three goals in a 5-3 win over Anaheim at Nationwide Arena.

Mar. 27, 2015 – Cam Atkinson collects the 25th hat trick in franchise history with three goals in a 5-2 win over Chicago at United Center, marking the first time in club history that the Jackets have scored a hat trick in two straight games.

Apr. 2, 2015 – Columbus earns its sixth multi-goal comeback victory of the season, defeating the NY Islanders 4-3 in a shootout after trailing 1-3 to surpass their previous record of five multi-goal deficit comeback wins in 2005-06, 2006-07 and 2010-11. The Jackets finished with eight multi-goal comeback victories on the season.

Apr. 4, 2015 – Columbus posts its ninth-straight win, beating Pittsburgh 5-3 at home to set a club record for consecutive wins. The streak began on Mar. 18 and eclipsed an eight-game winning streak from Jan. 6-23, 2014.

Apr. 4, 2015 - Nick Foligno collects the 26th hat trick in franchise history with three goals in a 5-3 win over Pittsburgh at Nationwide Arena.

Apr. 11, 2015 – The Blue Jackets earn a 5-4 SO win over the New York Islanders in the final regular season game played at Nassau Coliseum to extend their club record regulation unbeaten streak to 13 games (12-0-1 since Mar. 18). The previous mark was 12 games fom Feb. 26-Mar. 22, 2013 (8-0-4).

Apr. 17, 2015 - The Blue Jackets reach an agreement with the Lake Erie Monsters to have the Cleveland-based team serve as the organization's American Hockey League affiliate.

May 20, 2015 - Nick Foligno is named the sixth captain in franchise history.

June 18, 2015 - Kenny McCudden is named assistant coach.

June 26 - 27, 2015 - The Blue Jackets select nine players, including Michigan defensman Zach Werenski (8) and Linkoping defenseman Gabriel Carlsson (29) in the first round, at the 2015 NHL Draft at the BB&T Center in Sunrise, Florida.

June 30, 2015 – Columbus acquires the rights to LW Brandon Saad along with D Michael Paliotta and C Alex Broadhurst from Chicago in exchange for forwards Artem Anisimov, Marko Dano, Corey Tropp and Jeremy Morin as well as a fourth round pick in the 2016 NHL Draft. The Jackets sign Saad to a six-year contract three days later.

Oct. 21, 2015 - The Blue Jackets fire Head Coach Todd Richards and hire John Tortorella, the winningest U.S.-born coach in NHL history who led the Tampa Bay Lightning to the 2004 Stanley Cup championship.



Nov. 3 - 28, 2015 - Columbus ties the club record for wins in the month of November (8-5-0,.615 point percentage), originally set in November 2010 (8-4-0).

Dec. 16, 2015 - The Blue Jackets and Nationwide Arena were selected to host Team USA's training camp in advance of the World Cup of Hockey 2016 Tournament. Camp begins Sept. 6, 2016 and concludes with a pre-tournament game against Canada on Friday, Sept. 9.

Jan. 6, 2016 – Columbus acquires D Seth Jones (2013) from Nashville for C Ryan Johansen (2011) in an exchange of former fourth overall selections.

Jan. 25, 2016 - Cam Atkinson registers the 27th hat trick in franchise history with three goals in a 5-2 win over Montreal at Nationwide Arena.

Jan. 29, 2016 - LW Brandon Saad participates in his first NHL All-Star Game held at Bridgestone Arena, recording an assist for the Metropolitan Division in a semifinal meeting against the Atlantic Division.

Feb. 2 - 29, 2016 - The Jackets tied the club record for wins in the month of February (7-3-3,.654 point percentage), originally set in February 2009 (7-4-1).

Feb. 25, 2016 - Nick Foligno tallies the 28th hat trick in franchise history with three goals in a 6-1 win over New Jersey at Nationwide Arena.

Mar. 2, 2016 - Four Blue Jackets are selected to participate in the World Cup of Hockey 2016 in the NHL's initial announcement of rosters. G Sergei Bobrovsky was selected to represent Team Russia while LW Brandon Saad, D Seth Jones and D Ryan Murray were selected to represent Team North America, players from Canada and the United Statess who are 23 or under as of Oct. 1, 2016.

Apr. 2, 2016 – Brandon Saad notches his first career NHL hat trick and the 29th hat trick in franchise history with three goals in a 5-1 win over Carolina at PNC Arena.

Apr. 13, 2016 - Associate Coach Craig Hartsburg, who joined theh organization in 2012, announces his retirement from coaching after a playing and coaching career that spanned nearly four decades.

May 27, 2016 - Blue Jackets forward Brandon Dubinsky and defenseman Jack Johnson are selected to represent Team USA at the World Cup of Hockey 2016.

June 12, 2016 - Oliver Bjorkstrand scores with 1.9 seconds remaining in OT in a 1-0 victory of Game 4 to give Cleveland's Lake Erie Monsters, the Blue Jackets' AHL affiliate, a sweep of the Hershey Bears in the Calder Cup final. The Monsters, which went 15-2 in the postseason, captured the first championship in franchise history and the first by a Columbus affiliate.



June 17, 2016 - Brad Shaw is named assistant coach of the Blue Jackets after spending the previous 10 years with the St. Louis Blues, including as an associate coach from 2012-16.

June 24 - 25, 2016 - The Blue Jackets select five players, including Cape Breton C/LW Pierre-Luc Dubois third overall at the 2016 NHL Draft at the First Niagara Center in Buffalo, New York.

June 29, 2016 - The Jackets sign D Seth Jones to a six-year contract extension.

June 29, 2016 - Columbus buys out the contract of D Fedor Tyutin and two days later, the contract for RW Jared Boll. They played the second and fourth most games in franchise history.

July 6, 2016 - Former NHL player Basil McRae is named director of player personnel for the Blue Jackets. In addition, Head Amateur Scout Ville Siren is named director of amateur scouting, while Chris Morehouse is promoted to assistant director of amateur scouting and Josef Boumedienne is promoted to director of European scouting.

Aug. 29, 2016 - Three-time Stanley Cup champion John Madden is named the head coach of the Blue Jackets' American Hockey League affiliate, the Cleveland Monsters, replacing Jared Bednar who was hired as head coach of the Colorado Avalanche.

Sept. 5 - 9, 2016 – Team USA holds its training camp for the World Cup of Hockey 2016 at Nationwide Arena, including a pre-tournament game against Team Canada on Sept. 9.

FRANCHISE TIMELINE

Sept. 17 - Oct. 1, 2016 - Eight teams participate in the World Cup of Hockey 2016 in Toronto, Canada. Head Coach John Tortorella, C Brandon Dubinsky and D Jack Johnson represent Team USA; LW Brandon Saad, D Ryan Murray and D Seth Jones represent Team North America; G Sergei Bobrovsky represents Team Russia and GM Jarmo Kekalaianen serves as assistant general manager for Team Finland.

Oct. 22, 2016 – G Sergei Bobrovsky stops all 32 shots in a 3-0 win at Dallas to become the first netminder in franchise history to record 100 career wins.

Nov. 4, 2016 – Columbus shuts out Montreal 10-0 at Nationwide Arena, setting franchise records for most goals scored, largest victory and largest shutout win. The Jackets scored five goals in the second period, tying the club mark for most goals in a period after first recording the feat in the first period on Mar. 15, 2003 vs. Minnesota in a 5-0 win.



Nov. 20 - Dec. 31, 2016 - The Jackets kick off a franchise-record 11-game road point streak (10-0-1) with a 3-2 win at Washington on Nov. 20. They would outscore their opponents 40-21 during the streak.

Nov. 29, 2016 - Jan. 3, 2017 - The Blue Jackets post the second-longest win streak in NHL history by winning 16-straight games. It was one win short of tying the NHL record set by the 1992-93 Pittsburgh Penguins. Columbus outscored its opponents 62-27 in the 16 wins with three of the wins coming after regulation. The Jackets won all 14 of their December contests, the second-most victories in a perfect single month in league history (Pittsburgh: March 2013). The Blue Jackets also set a franchise record with eight-straight home wins during the stretch (Nov. 29-Jan. 3). G Sergei Bobrovsky, meanwhile, won 14-straight games during the streak, tied for the second longest win streak in NHL history.



Dec. 18, 2016 – Head coach John Tortorella becomes the first American-born coach and 24th overall in NHL history to record 500 career victories after the Blue Jackets win 4-3 in overtime at Vancouver.

Jan. 29, 2017 – Making their NHL All-Star Game debuts, RW Cam Atkinson (3-2-5), D Seth Jones (2-0-2) and G Sergei Bobrovsky (16 saves) help the Metropolitan Division win the 3-on-3 tournament, including a 4-3 victory over the Pacific Division in the final. It's the largest Blue Jackets representation in the All-Star Game in franchise history. Head coach John Tortorella was selected to coach the squad but missed the All-Star Game festivities.

Mar. 10, 2017 - D Zach Werenski set the franchise rookie record with his 40th point of the season with an assist vs. Buffalo, surpassing LW Rick Nash's record set in 2002-03. He would finish with 11-36-47, the second most points by a defenseman in CBJ history and the sixth-most points by a teenage defenseman in his rookie season in NHL history.

Mar. 19, 2017 - Columbus reached the 100-point mark on the season and punched its ticket to the 2017 playoffs with a 4-1 win at New Jersey, becoming the second team in the league to do so (Washington). It was the third time the franchise competed in the postseason.

Apr. 9, 2017 – The Jackets defeat Toronto 3-1 in the final game of the regular season, reaching the 50-win mark for the first time in franchise history.

June 21, 2017 – Three Blue Jackets win awards at the NHL Awards ceremony held in Las Vegas as head coach John Tortorella earns his second career Jack Adams Trophy (best coach), G Sergei Bobrovsky captures his second career Vezina Trophy (best goaltender) and captain Nick Foligno becomes the first player in league history to win the King Clancy Memorial Trophy and Mark Messier Leadership Award in the same campaign. Bobrovsky (First Team NHL All-Star) and D Zach Werenski (All-Rookie Team) were also finalists for the Hart Memorial Trophy (NHL MVP) and Calder Memorial Trophy (Best Rookie), respectively.



June 21, 2017 – In exchange for selecting F William Karlsson in the 2017 NHL Expansion Draft, the Jackets traded their 2017 first round pick, 24th overall, a second round pick in the 2019 NHL Draft and F David Clarkson to the Vegas Golden Knights.

June 23, 2017 – Columbus acquires 2015-16 Calder Trophy winner LW Artemi Panarin along with F Tyler Motte and a sixth round selection in the 2017 NHL Draft from Chicago in exchange for LW Brandon Saad and G Anton Forsberg as well as a fifth round pick in the 2018 NHL Draft.

June 23 - 24, 2017 - The Blue Jackets select seven players, including Grenoble (France) center Alexandre Texier (45th overall), at the 2017 NHL Draft at United Center in Chicago. The club also seclected Powell, Ohio native and former Ohio AAA Blue Jacket Carson Meyer in the sixth round (179th overall).

July 31, 2017 – Head coach John Tortorella signs a one-year contract extension through the 2018-19 campaign.

Sept. 1, 2017 – C Alexander Wennberg signs a six-year contract with the club through the 2022-23 campaign.

2000

- May 8 Signed LW Jonathan Schill as a free agent.
- May 11 Acquired C Chris Nielsen from NY Islanders for fourth and ninth round picks in the 2000 Entry Draft.
- May 16 Signed LW Mathieu Darche as a free agent.
- May 16 Signed G Greg Gardner as a free agent.
- May 17 Signed LW Jeremy Reich as a free agent.
- May 25 Acquired C Espen Knutsen from Anaheim for a fourth round pick in the 2001 Draft.
- May 26 Signed C Blake Bellefeuille as a free agent.
- May 26 Claimed D Jamie Heward off waivers from NY Islanders.
- May 29 Signed D Dan Watson as a free agent.
- May 30 Signed LW Martin Spanhel as a free agent.
- June 2 Signed RW Reggie Savage as a free agent.
- **June 5** Signed C Brad Moran as a free agent.
- June 7 Acquired G Marc Denis from Colorado for a second round pick in the 2000 Entry Draft.
- June 8 Signed RW David Vyborny as a free agent.
- June 12 Acquired RW Jan Caloun, a ninth round pick in the 2000 Draft and future considerations from San Jose for future considerations.
- June 12 Acquired LW Krzysztof Oliwa from New Jersey for third round pick in the 2001 Draft.
- June 22 Selected 26 players in Expansion Draft.



- June 23 Acquired D Jean-Luc Grand-Pierre, RW Matt Davidson, a fifth round pick in the 2000 Entry Draft and a fifth round pick in the 2001 Draft from Buffalo for past considerations.
- June 23 Acquired D Deron Quint from New Jersey for past considerations.
- June 29 Signed D Lyle Odelein as a free agent.
- **July 4** Signed G Ron Tugnutt as a free agent.
- July 7 Signed D Frantisek Kucera as a free agent.
- **July 11** Signed C Serge Aubin as a free agent.
- July 18 Signed D Michael Gaul as a free agent.
- July 20 Signed D Petteri Nummelin.
- July 24 Signed RW Jan Caloun.
- Aug. 3 Signed C Bill Bowler as a free agent.
- Aug. 3 Signed LW Sean Selmser as a free agent.
- Aug. 3 Signed D Andrei Sryubko as a free agent.
- Aug. 7 Signed D Sergei Klimentiev as a free agent.
- Aug. 16 Acquired RW Kent McDonell from Detroit for a sixth round pick in the 2003 Draft.
- Aug. 24 Signed D Kevin Dahl as a free agent.
- Aug. 24 Signed RW Mike Maneluk as a free agent.
- Aug. 31 Signed G Marc Denis, restricted free agent, to a multi-year contract.
- Sept. 24 Signed D Tyler Sloan as a free agent.
- Oct. 2 Signed D Rostislav Klesla, a first round draft pick in the 2000 Draft, to a three-year contract.
- Oct. 6 Signed LW Steve Maltais as a free agent, to a one-year contract.
- Nov. 9 Acquired G Jean-Francois Labbe from NY Rangers for D Bert Robertsson.

- Nov. 23 Placed RW Jan Caloun on unconditional waivers.
- Nov. 27 Signed RW Alexander Selivanov as a free agent, to a one-year contract.

2001

- Jan. 14 Acquired a third round pick in the 2001 Draft from Pittsburgh for LW Krzysztof Oliwa.
- Jan. 31 Signed LW Jody Shelley as a free agent.
- Mar. 13 Acquired LW Ray Whitney and considerations from Florida for C Kevyn Adams and a fourth round pick in the 2001 Draft.
- Mar. 13 Acquired a third round pick in the 2001 Draft from Buffalo for RW Steve Heinze.
- Mar. 13 Acquired a sixth round pick in the 2001 Draft from Pittsburgh for D Frantisek Kucera.
- Mar. 13 Claimed RW Blake Sloan off waivers from Dallas.
- Mar. 14 Re-signed D Radim Bicanek, to a multi-year contract.
- May 7 Signed G Karl Goehring as a free agent.
- May 10 Signed D Duvie Westcott as a free agent.
- May 18 Claimed C Sean Pronger off waivers from NY Islanders.
- May 29 Signed C Brett Harkins as a free agent.
- May 31 Signed D Jeff Ware as a free agent.
- June 20 Signed C Andrej Nedorost.
- June 20 Signed LW Martin Paroulek.
- June 24 Acquired D Paul Manning from Calgary for a fifth round pick in the 2001 Draft.
- July 7 Signed RW David Ling as a free agent.
- July 7 Signed C Mike Sillinger as a free agent, to a multi-year contract.
- July 9 Re-signed RW Blake Sloan to a multi-year contract.
- July 10 Signed D Darrel Scoville as a free agent.
- July 13 Re-signed C Tyler Wright to a multi-year contract.
- July 31 Re-signed D Mattias Timander.
- July 31 Re-signed RW Matt Davidson.
- July 31 Re-signed D Andrei Sryubko.
- July 31 Re-signed G Greg Gardner.
- Aug. 3 Re-signed D Jamie Pushor.
- Aug. 23 Re-signed LW Geoff Sanderson to a one-year contract.
- Aug. 29 Acquired RW Grant Marshall from Dallas for a second round pick in the 2003 Draft.
- Sept. 17 Signed G Andrew Penner as a free agent.
- Sept. 17 Signed D Derrick Walser as a free agent.
- Sept. 24 Re-signed D Deron Quint to a two-year contract.
- Sept. 28 Claimed LW Kirk Muller off waivers from Dallas.
- Sept. 28 Acquired D Evgeny Petrochinin from Dallas for LW Kirk Muller.
- Oct. 19 Signed G Shane Bendera to a multi-year contract.

- Mar. 15 Acquired a fourth round pick in the 2003 Draft from Pittsburgh for D Jamie Pushor.
- Mar. 19 Acquired D Jaroslav Spacek and a second round pick in the 2003 Draft from Chicago for D Lyle Odelein.
- Mar. 19 Acquired D Jamie Allison from Calgary for RW Blake Sloan.
- Apr. 22 Re-signed LW Jody Shelley to a multi-year contract.
- Apr. 23 Signed G Pascal Leclaire, first round pick and eighth overall, to a multi-year contract.
- May 28 Re-signed RW David Vyborny to a one-year contract.
- May 28 Signed C Sean Pronger to a multi-year deal.
- May 28 Signed D Scott Heffernan to a multi-year deal.
- June 2 Signed RW Ben Knopp to a multi-year contract.
- June 18 Acquired 20th overall pick in the 2002 Draft from Dallas for G Ron Tugnutt and the 32nd pick in the 2002 Draft.
- June 22 Acquired first overall pick in the 2002 Draft from Florida for third overall pick and future considerations.
- June 22 Acquired rights to LW Mike Pandolfo and the 30th overall pick in the 2002 Draft from Buffalo for the 20th overall pick in the 2002 Draft.

ALL-TIME TRANSACTIONS

- June 22 Acquired the 41st and 96th picks overall in the 2002 Draft from Atlanta for the 30th overall in the 2002 Draft.
- June 22 Acquired a fourth round pick in the 2002 Draft from NY Islanders for D Mattias Timander.
- June 23 Acquired sixth and seventh round picks in the 2002 Draft from Philadelphia for a fifth round pick in the 2003 Draft.
- June 23 Acquired ninth round pick in the 2002 Draft from Florida for ninth round pick in the 2003 Draft.
- June 26 Re-signed RW Grant Marshall to a multi-year deal.
- June 26 Signed C/LW Lasse Pirjeta to a one-year deal, with the option for a second season.
- June 27 Re-signed G Marc Denis to a multi-year contract.

 July 2 Signed RW Tim Jackman to a multi-year contract.
- July 4 Signed D Scott Lachance as a free agent, to a multi-year contract.
- **July 4** Signed D Luke Richardson as a free agent, to a multi-year contract.
- July 8 Signed LW Mike Pandolfo to a multi-year deal.
- July 8 Re-signed D Jamie Allison to a one-year contract.
- July 17 Signed C Don MacLean as a free agent, to a one-year deal with a club option for a second season.
- July 29 Re-signed C Espen Knutsen to a multi-year deal.
- July 29 Re-signed D Jean-Luc Grand-Pierre to a multi-year deal.
- July 29 Re-signed LW Geoff Sanderson to a one-year deal.
- Aug. 15 Signed C Andrew Cassels as a free agent, to a multi-year contract.
- Oct. 4 Claimed D Mathieu Biron from Tampa Bay in the 2002 Waiver Draft.
- Oct. 4 Acquired RW Petr Tenkrat from Florida in exchange for D Mathieu Biron.
- Oct. 5 Claimed RW Hannes Hyvonen off waivers from Florida.
- Oct. 7 Signed LW Rick Nash to a three-year contract.
- Dec. 2 Traded RW Chris Nielsen and the rights to D Peterri Nummelin to Atlanta for RW Tomi Kallio and D Pauli Levokari.

2003

- Jan. 1 Announced LW Tomi Kallio was claimed off waivers by Philadelphia.
- Jan. 20 Signed D Darren Van Impe as a free agent.
- Feb. 10 Acquired D Brandon Buckley from Pittsburgh for D Pauli Levokari.
- Mar. 10 Traded RW Grant Marshall to New Jersey for a conditional draft pick.
- May 7 Re-signed LW Geoff Sanderson and RW David Vyborny.
- May 15 Re-signed D Duvie Westcott.
- May 15 Signed LW Joe Motzko as a free agent.
- June 2 Signed G Fred Brathwaite as a free agent.
- June 3 Signed D Aaron Johnson to a multi-year contract.
- June 12 Re-signed C Don MacLean to a one-year contract with an option for a second season.
- June 12 Re-signed D Pauli Levorkari to a one-year contract with an option for a second season.
- July 1 Re-signed C Andrew Cassels to a multi-year contract.
- July 3 Signed C Todd Marchant as a free agent, to a multi-year contract.
- July 3 Signed RW Trevor Letowski as a free agent, to a multi-year contract.
- July 15 Signed C Mark Hartigan as a free agent, to a one-year contract.
- July 15 Signed D Alexander Guskov to a multi-year deal.
- July 18 Re-signed D Derrick Walser.
- July 18 Re-signed D Darrel Scoville.
- July 22 Acquired D Darryl Sydor from Dallas for C Mike Sillinger and a second round pick in the the 2004 Draft.
- July 24 Re-signed D David Ling.
- July 24 Re-signed C Brad Moran.
- Aug. 14 Re-signed RW Kent McDonell.
- Aug. 14 Re-signed LW Jeremy Reich.
- Aug. 15 Signed RW Nikolai Zherdev to a multi-year contract.
- Aug. 26 Re-signed G Karl Goehring.
- Oct. 3 Claimed C Travis Green from Toronto in Waiver Draft.
- Oct. 3 Acquired a sixth round choice in the 2004 Draft from Boston in exchange for C Travis Green.
- Oct. 3 Announced RW Petr Tenkrat was claimed by Toronto in the Waiver Draft.

- Oct. 6 Signed C Dan Fritsche to a multi-year contract.
- Oct. 10 Signed D Anders Eriksson as a free agent, to a one-year, two-way NHL/AHL contract.
- Oct. 30 Acquired D Zenith Komarniski from Vancouver for C Sean Pronger.
- Nov. 21 Claimed C Manny Malhotra off waivers from Dallas.



- Dec. 10 Signed D Jamie Pushor as a free agent to a one-year contract.
- Dec. 16 Announced buy-out agreement had been reached with C Espen Knutsen.
- Dec. 31 Announced RW Jean-Luc Grand-Pierre was claimed off waivers by Atlanta.

- Jan. 9 Annouced D Todd Rohloff was claimed off waivers by Washington.
- Jan. 23 Acquired an eighth round pick in the 2004 Draft from NY Rangers for D Jamie Pushor.
- Jan. 27 Acquired C Alexander Svitov and a third round pick in the 2004 Draft for D Darryl Sydor and a fourth round pick in the 2004 Draft.
- Mar. 9 Acquired a third round pick in the 2004 Draft from Vancouver for LW Geoff Sanderson.
- Mar. 9 Acquired C Brian Holzinger from Pittsburgh for C Lasse Pirjeta.
- Mar. 19 Signed RW Steven Goertzen to a multi-year contract.
- Apr. 12 Signed D Prestin Ryan as a free agent.
- Apr. 15 Signed C Greg Mauldin as a free agent to a multi-year deal.
- Apr. 15 Signed RW Brandon Sugden as a free agent, to a one-year, twoway NHL/AHL contract.
- $\textbf{June 1} \qquad \textbf{Signed D Ole-Kristian Tollefsen to a multi-year contract}.$
- June 1 Signed RW Tim Konsorada to a multi-year contract.
- June 10 Re-signed D Rostislav Klesla to a one-year contract.
- June 16 Acquired G Arturs Irbe from Carolina in exchange for future considerations.
- June 28 Claimed LW Geoff Sanderson off waivers from Vancouver.
- June 28 Re-signed G Karl Goehring.
- June 30 Re-signed RW Kent McDonell.
- June 30 Signed RW Tyler Kolarik to an entry level contract.
- June 30 Signed C Raffaele Sannitz to an entry level contract.
- July 6 Acquired D Rostislav Suchy and a sixth round pick in the 2005
 Draft from Phoenix in exchange for a fourth round pick in the
 2005 Draft.
- July 7 Re-signed C Mark Hartigan.
- July 7 Signed D Andre Lakos as a free agent.
- July 7 Signed F Mattias Trattnig as a free agent.
- July 22 Re-signed D Darrel Scoville
- Aug. 26 Re-signed LW Mike Pandolfo.
- Aug. 31 Re-signed C Brad Moran.
- Sept. 7 Claimed C Jeff Panzer off waivers from St. Louis.
- Sept. 14 Re-signed RW David Vyborny and G Marc Denis to multi-year contracts.
- Sept. 14 Claimed D Francois Beauchemin off waivers from Montreal.

2005

- July 28 Exercised option on a one-year contract with D Radoslav Suchv.
- July 28 Re-signed RW Joe Motzko to a two-year, two-way NHL/AHL contract.
- July 28 Re-signed D Duvie Westcott to a two-year contract.
- July 28 Signed C Philippe Dupuis to a three-year entry level contract.
- July 28 Signed D Marc Methot to a three-year entry level contract.
- July 30 Acquired a fourth round pick in the 2005 Draft from Carolina for a fourth round pick in the 2006 Draft and the rights to D Derrick
- Aug. 1 Re-signed D Francois Beauchemin to a two-year contract.
- Aug. 2 Signed D Adam Foote as a free agent, to a three-year contract.
- Aug. 3 Signed D Bryan Berard as a free agent, to a two-year contract.
- Aug. 4 Signed G Martin Prusek as a free agent, to a one-year contract.
- Re-signed LW Rick Nash to a five-year contract. Aug. 8
- Aug. 10 Signed C Jan Hrdina as a free agent, to a one-year contract.
- Aug. 11 Signed C Ben Simon as a free agent, to a one-year contract.
- Aug. 12 Re-signed D Jeff MacMillan as a free agent, to a one-year contract.
- Aug. 15 Re-signed RW Tim Jackman to a one-year contract.
- Aug. 15 Re-signed D Rostislav Klesla to a one-year contract.
- Aug. 15 Re-signed G Pascal Leclaire to a one-year contract.
- Aug. 15 Re-signed RW Brandon Sugden to a one-year contract.
- Aug. 16 Signed C Andrew Murray to an entry level contract.
- Aug. 19 Signed RW Jaroslav Balastik to a one-year contract.
- Re-signed C Mark Hartigan to a two-year, two-way NHL/AHL contract. Aug. 22
- Aug. 22 Signed D Mark Flood as a free agent, to a three-year entry level contract.
- Aug. 22 Signed C Peter Sarno as a free agent, to a one-year, two-way NHL/AHL deal.
- Aug. 29 Signed RW Alexandre Picard to a three-year contract.
- Aug. 29 Signed G Tomas Popperle to a three-year contract.
- Oct. 3 Signed C Gilbert Brule to a three-year contract.
- Oct. 4 Claimed D Andy Delmore off waivers from Detroit.
- Oct. 8 Acquired D Cale Hulse, C Mike Rupp, LW Jason Chimera from Phoenix for LW Geoff Sanderson and RW Tim Jackman.
- Nov. 15 Acquired C Sergei Fedorov, a fifth round pick in the 2006 Draft from Anaheim for D Francois Beauchemin and C Tyler Wright.



- Nov. 25 Signed C Geoff Platt as a free agent, to a multi-year contract.
- Nov. 29 Claimed D Ron Hainsey off waivers from Montreal.
- Dec. 30 Signed LW Darcy Verot as a free agent, to a one-year contract.

2006

- Feb. 3 Signed C Joakim Lindstrom to a three-year entry level contract.
- Feb. 28 Acquired LW Cam Severson from Calgary for D Cale Hulse.
- Mar. 8 Traded D Luke Richardson to Toronto for conditional draft pick.
- Apr. 18 Re-signed D Rostislav Klesla to a four-year contract.
- May 5 Re-signed RW David Vyborny to a two-year contract. June 1 Signed G Dan LaCosta to a three-year entry level contract.
- June 1 Signed RW Petr Pohl to a three-year entry level contract.
- June 1 Signed D Kyle Wharton to a three-year entry level contract.

- June 15 Re-signed LW Jody Shelley to a two-year contract.
- June 20 Re-signed C Manny Malhotra to a three-year contract.
- June 30 Acquired LW Fredrik Modin and G Fredrik Norrena from Tampa Bay for G Marc Denis.
- July 1 Signed D Kris Russell to an entry level contract.
- July 1 Signed D Anders Eriksson as a free agent, to a one-year contract.
- July 1 Re-signed C Alexander Svitov to a multi-year contract.
- July 6 Signed G Ty Conklin as a free agent to a one-year, two-way NHL/ AHL contract.
- Signed D Tomas Kloucek as a free agent to a one-year, two-way July 6 NHL/AHL contract.
- Re-signed D Ron Hainsey to a two-year contract. July 11
- July 18 Re-signed G Pascal Leclaire to a two-year contract.
- July 21 Signed C Janne Hauhtonen as a free agent to a one-year, twoway NHL/AHL contract.
- July 21 Signed D Jamie Pushor as a free agent to a one-year, two-way NHL/AHL contract.
- July 22 Re-signed LW Jason Chimera to a two-year contract.
- Aug. 8 Signed D Filip Novak as a free agent, to a two-year, two-way NHL/AHL contract.
- Aug. 22 Signed C Eric Boguniecki as a free agent to a one-year, two-way NHL/AHL contract.
- Sept. 13 Signed RW Anson Carter as a free agent to a one-year contract.
- Sept. 28 Re-signed RW Nikolai Zherdev to a three-year contract.
- Oct. 25 Acquired D Ryan Caldwell from NY Islanders for C Eric Boguniecki.
- Nov. 29 Acquired D Derrick Walser from Carolina for D Mark Flood.

- Jan. 26 Acquired LW Curtis Glencross, C Zenon Konopka and a conditional seventh round pick in either the 2007 or 2008 Draft from Anaheim in exchange for RW Joe Motzko, C Mark Hartigan and a fourth round pick in the 2007 Draft.
- Feb. 11 Re-signed G Fredrik Norrena to a multi-year contract.
- Feb. 23 Acquired a fifth round pick in the 2008 Draft from Carolina for RW Anson Carter.
- Feb. 26 Re-signed LW Fredrik Modin to a multi-year contract.
- Feb. 27 Acquired a fifth round pick in the 2007 Draft from Buffalo for G Tv Conklin.
- Feb. 27 Claimed G Brian Boucher off waivers from Chicago.
- Mar. 19 Signed D Jon Landry as a free agent, to a two-year entry level contract.
- Signed D Darcy Campbell as a free agent, to a two-year entry Mar. 24 level contract.
- Signed LW Tom Sestito to a three-year entry level contract. Mar. 27
- Apr. 7 Signed RW Jared Boll to a three-year entry level contract.
- Apr. 7 Signed RW Derek Dorsett to a three-year entry level contract.
- May 9 Signed G Steve Mason to a three-year entry level contract.
- May 16 Acquired a fifth round pick in the 2007 Draft from Boston in exchange for the rights to D Adam McQuaid.
- May 25 Signed LW Kirill Starkov to a three-year entry level contract.
- June 1 Signed D Mikko Maenpaa as a free agent, to a one-year, two-way NHL/AHL contract.
- July 1 Signed D Sheldon Brookbank as a free agent, to a one-year contract.
- July 2 Re-signed D Ole-Kristian Tollefsen to a two-year contract.
- July 2 Re-signed C Alexander Svitov to a two-year contract.
- July 3 Signed C Jiri Novotny as a free agent, to a two-year contract.
- July 5 Signed D Jan Hejda as a free agent, to a one-year contract.
- July 10 Re-signed LW Curtis Glencross to a one-year, two-way NHL/ AHL contract.
- July 10 Re-signed LW Joakim Lindstrom to a one-year, two-way NHL/ AHL contract.
- July 10 Re-signed C Andrew Murray to a one-year, two-way NHL/AHL
- July 10 Re-signed RW Steve Goertzen to a two-year, two-way NHL/AHL contract.

ALL-TIME TRANSACTIONS

- July 11 Signed C Derek MacKenzie as a free agent, to a one-year, twoway NHL/AHL contract.
- July 11 Signed D Dan Smith as a free agent, to a one-year, two-way NHL/AHL contract.
- Aug. 3 Signed C Jakub Voracek to a three-year entry level contract.
- Aug. 7 Signed C Kris Beech as a free agent to a one-year, two-way NHL/ AHL contract.
- Aug. 23 Signed C Michael Peca as a free agent to a one-year contract.
- Sept. 13 Suspended C Alexander Svitov.
- Nov. 6 Signed RW Stefan Legein to a three-year entry level contract.
- Nov. 15 Acquired D Aaron Rome and D Clay Wilson from Anaheim in exchange for C Geoff Platt.

2008

- Jan. 29 Acquired a sixth round pick in the 2009 Draft from San Jose in exchange for LW Jody Shelley.
- Feb. 1 Acquired D Dick Tarnstrom from Edmonton in exchange for LW Curtis Glencross.
- Feb. 26 Acquired conditional first and fourth round picks from Colorado in exchange for D Adam Foote.
- Feb. 26 Acquired D Theo Ruth from Washington in exchange for C Sergei Fedorov.
- Feb. 28 Acquired LW Nate DiCasmirro from Phoenix in exchange for RW Steven Goertzen.
- Mar. 7 Re-signed C Andrew Murray to three-year contract.
- Mar. 28 Signed D Nick Holden to a three-year entry level contract.
- Apr. 7 Signed D Grant Clitsome to a three-year entry level contract.
- Apr. 29 Re-signed D Jan Hejda to a three-year contract.
- May 27 Acquired D Jonathan Sigalet from Boston for the rights to LW Matt Marquardt.
- June 20 Acquired C R.J. Umberger and a fourth round pick in the 2008 Draft from Philadelphia for first and third round picks in 2008 Draft.
- June 21 Acquired a fourth and fifth round pick in the 2008 Draft from Boston for a fourth round pick in 2008 Draft.
- July 1 Acquired LW Raffi Torres from Edmonton for C Gilbert Brule.
- **July 1** Signed D Mike Commodore as a free agent, to a five-year contract.
- July 2 Acquired D Fedor Tyutin and D Christian Backman from NY Rangers for C Dan Fritsche and RW Nikolai Zherdev.
- July 2 Signed RW Kristian Huselius as a free agent, to a four-year contract.
- July 7 Signed C R.J. Umberger to a four-year contract.
- July 7 Re-signed D Clay Wilson to a one-year, two-way NHL/AHL contract.
- July 7 Re-signed D Andrey Plekhanov to a two-year, two-way NHL/AHL contract.
- July 7 Signed LW John Vigilante as a free agent to a one-year, two-way NHL/AHL contract.
- July 9 Signed C Nikita Filatov to a three-year entry level contract.
- July 11 Re-signed C Michael Peca to a one-year contract.
- July 14 Re-signed C Derek MacKenzie to a two-year, two-way NHL/AHL contract.
- July 14 Signed LW Craig MacDonald to a one-year, two-way NHL/AHL contract.
- July 15 Acquired conditional draft pick from Anaheim for LW Joakim Lindstrom.
- July 16 Re-signed LW Alexandre Picard a one-year, two-way NHL/AHL contract.
- July 16 Re-signed D Marc Methot a one-year, two-way NHL/AHL contract.
- July 16 Signed C Steve Kelly as a free agent to a one-year, two-way NHL/
- July 17 Re-signed D Aaron Rome to a one-year, two-way NHL/AHL contract.
- July 25 Signed LW Mike York as a free agent to a one-year contract.
- July 30 Re-signed G Pascal Leclaire to a three-year contract.
- Aug. 29 Signed RW Maksim Mayorov to a three-year entry level contract.

- Jan. 14 Acquired C Jason Williams from Atlanta for D Clay Wilson and San Jose's sixth round pick in the 2009 Draft.
- Jan. 17 Claimed G Wade Dubielewicz off waivers from NY Islanders.
- Feb. 21 Claimed C Chris Gratton off waivers from Tampa Bay.
- Mar. 4 Acquired C Antoine Vermette from Ottawa for G Pascal Leclaire and a second round pick in the 2009 Draft.
- Mar. 4 Acquired G Kevin Lalande from Calgary for a fourth round pick in the 2009 Draft.
- July 1 Signed D Brent Regner to a three-year entry level contract.
- July 1 Signed C Samuel Pahlsson as a free agent to a three-year contract.
- July 1 Signed G Mathieu Garon as a free agent to a two-year contract.
- July 3 Signed C Trevor Frischmon as a free agent to a one-year, two-way NHL/AHL contract.
- July 3 Signed LW Rick Nash to eight-year contract extension.



- July 6 Signed C Pascal Pelletier as a free agent to a one-year, two-way NHL/AHL contract.
- July 10 Re-signed D Jonathan Sigalet to a two-year, two-way NHL/AHL contract.
- July 14 Signed D Mathieu Roy as a free agent to a one-year, two-way NHL/AHL contract.
- July 21 Re-signed RW Mike Blunden to a one-year, two-way NHL/AHL contract.
- July 21 Signed D John Moore to a three-year entry level contract.
- July 22 Re-signed D Marc Methot to a two-year contract.
- July 28 Re-signed G Dan LaCosta to a one-year, two-way NHL/AHL contract.
- Sept. 9 Re-signed LW Alexandre Picard to a one-year contract.
- **Sept. 12** Re-signed RW Derek Dorsett to a two-year contract extension.
- Sept. 15 Re-signed C Antoine Vermette to a five-year contract extension.
- Sept. 28 Acquired D Anton Stralman from Calgary for a third round pick in the 2010 Draft.
- Oct. 8 Acquired LW Jordan LaVallee-Smotherman from Atlanta for future considerations.
- Oct. 20 Acquired D Michael Ratchuk from Philadelphia for RW Stefan Legein.
- Dec. 8 Acquired D Brandon Bell and F Tomas Kana from St. Louis for F Pascal Pelletier.
- Dec. 28 Acquired D Milan Jurcina and RW Chris Clark from Washington for LW Jason Chimera.

2010

- Mar. 1 Acquired C Greg Moore from NY Islanders in exchange for D
 Dvian Reese.
- Mar. 3 Acquired conditional sixth round pick in the 2010 Draft from Washington for D Milan Jurcina.
- Mar. 3 Acquired D Nathan Paetsch and a second round pick in the 2010 Draft from Buffalo for LW Raffi Torres.
- Mar. 3 Acquired conditional seventh round pick in the 2010 Draft from Los Angeles for LW Fredrik Modin.
- Mar. 3 Acquired C Chad Kolarik from Phoenix for LW Alexander Picard.

Jan. 10 Acquired RW Mike Blunden from Chicago for RW Adam Pineault.

ALL-TIME TRANSACTIONS

- Mar. 3 Acquired the rights to C Matt Rust from Florida for D Mathieu Roy. Mar. 18
- Signed LW Matt Calvert to a three-year entry level contract. Apr. 12 Signed D Theo Ruth to a three-year entry level contract.
- Apr. 29
- Signed D Cody Goloubef to a three-year entry level contract. May 5 Signed G Gustaf Wesslau to a one-year, two-way NHL/AHL contract.
- May 6 Signed D Steven Delisle to a three-year entry level contract.
- May 18 Signed RW Tomas Kubalik to a three-year entry level contract.
- June 3 Signed D David Savard to a three-year entry level contract.
- June 9 Re-signed C Tomas Kana to a one-year, two-way, entry level contract.
- June 30 Claimed LW Ethan Moreau off waivers from Edmonton.
- July 1 Re-signed C Derek MacKenzie to a two-year, two-way NHL/AHL contract.
- July 2 Re-signed C Trevor Frischmon to a one-year, two-way contract.
- July 2 Signed D Nate Guenin as a free agent, to a one-year, two-way
- July 2 Signed C Kyle Wilson as a free agent, to a one-year, two-way contract.
- July 7 Signed G David LeNeveu as a free agent, to a one-year, two-way contract.
- July 13 Re-signed RW Jared Boll to a two-year contract.
- July 15 Re-signed LW Tom Sestito to a one-year, two-way NHL/AHL
- July 16 Re-signed C Chad Kolarik to a one-year two-way NHL/AHL contract.
- July 22 Re-signed D Grant Clitsome to a one-year two-way NHL/AHL contract.
- July 28 Re-signed D Anton Stralman to a one-year contract.
- Aug. 10 Re-signed RW Mike Blunden to a one-year two-way NHL/AHL
- Aug. 18 Signed RW Ben Guite as a free agent to a one-year contract.
- Sept. 9 Signed C Ryan Johansen to a three-year entry level contract.
- Sept. 20 Signed G Steve Mason to two-year contract extension.
- Oct. 7 Signed F Oliver Gabriel as a free agent to a three-year entry level contract.

2011

- Jan. 4 Acquired C Trevor Smith from Anaheim in exchange for Nate Guenin.
- Feb. 26 Claimed D Craig Rivet off waivers from Buffalo.
- Feb. 28 Acquired LW Scottie Upshall and D Sami Lepisto from Phoenix in exchange for D Rostislav Klesla and C Dane Byers.
- Feb. 28 Acquired RW Greg Moore and the rights to C Michael Chaput from Philadelphia in exchange for LW Tom Sestito.
- Mar. 1 Acquired RW Petr Kalus from Minnesota in exchange for future considerations.
- Mar. 17 Signed D Anton Blomgvist to a three-year entry level contract.
- Mar. 27 Signed RW Cam Atkinson to two-year entry level contract.
- Mar. 29 Signed G Allen York to a two-year entry level contract.
- June 10 Re-signed D Grant Clitsome to a two-year contract.
- June 20 Re-signed D Nick Holden to a one-year, two-way NHL/AHL contract.
- June 23 Acquired C Jeff Carter from Philadelphia in exchange for Jakub Voracek and first and third round picks in the 2011 Draft.
- Acquired a third round pick in the 2011 Draft from Ottawa in June 25 exchange for LW Nikita Filatov.
- June 29 Acquired rights to D James Wisniewski from Montreal in exchange for a seventh round pick in the 2012 Draft (became fifth round pick when Wisniewski signed with CBJ).
- June 29 Re-signed RW Mike Blunden to a one-year, two-way NHL/AHL contract.
- July 1 Signed D James Wisniewski to a six-year contract.
- July 1 Signed G Mark Dekanich as a free agent to a one-year contract.
- July 1 Signed G Curtis Sanford as a free agent to a one-year, two-way NHL/AHL contract.
- July 1 Signed D Dalton Prout to a three-year entry level contract.
- July 1 Signed C Andrew Joudrey as a free agent to a two-year, two-way NHL/AHL contract.

- July 1 Signed C Nick Drazenovic as a free agent to a one-year, two-way NHL/AHL contract.
- July 4 Signed LW Alexandre Giroux as a free agent, to a one-year, twoway contract.
- Signed D Aaron Johnson as a free agent, to a one-year, two-way July 5 NHL/AHL contract.
- July 5 Re-signed D Marc Methot to a four-year contract.
- July 6 Signed D Radek Martinek as a free agent, to a one-year contract.
- July 7 Acquired C Ryan Russell from Montreal in exchange for RW Mike
- July 7 Signed LW Dane Byers as a free agent to a one-year, two-way NHL/AHL contract.
- Signed C Martin St. Pierre as a free agent to a one-year, two-way July 7 NHL/AHL contract.
- July 13 Signed C Cody Bass as a free agent to a one-way, NHL/AHL contract.
- July 23 Signed C/LW Vinny Prospal as a free agent to a one-year contract.
- Signed LW Dalton Smith to a three-year, entry level contract. Aug. 8
- Aug. 8 Signed RW Ryan Russell to a one-year, two-way NHL/AHL contract.
- Aug. 31 Re-signed D Fedor Tyutin to a six-year contract.
- Nov. 8 Acquired C Mark Letestu from Pittsburgh in exchange for a fourth round pick in the 2012 Draft.
- Nov. 11 Acquired D Nikita Nikitin from St. Louis in exchange for D Kris Russell.

2012

- Jan. 14 Claimed LW Colton Gillies off waivers from Minnesota.
- Jan. 19 Signed D Brett Lebda to a one-year contract.
- Feb. 8 Signed LW Vinny Prospal to one-year contract extension.
- Feb. 22 Acquired a 2012 second round pick, conditional 2013 fifth round pick and G Curtis McElhinney from Phoenix in exchange for C Antoine Vermette.
- Feb. 23 Acquired D Jack Johnson and a conditional first round pick from Los Angeles in exchange for C Jeff Carter.
- Feb. 25 Claimed C Darryl Boyce off waivers from Toronto.
- Feb. 27 Announced D Grant Clitsome was claimed off waivers by Winnipeg.
- Feb. 27 Acquired two fourth round picks in the 2012 Entry Draft and D Taylor Ellington from Vancouver in exchange for C Samuel Pahlsson.
- Mar. 28 Signed G Shawn Hunwick to an amateur tryout contract.
- Mar. 29 Signed C Sean Collins to a two-year entry level contract.
- Mar. 29 Signed G Shawn Hunwick to a one-year contract.
- Apr. 6 Signed D Will Weber to a two-year entry level contract.
- Apr. 12 Signed LW Jake Hansen to a two-year entry level contact.
- Apr. 25 Signed C Nick Drazenovic to a one-year, two-way NHL/AHL contract.
- Apr. 28 Signed C Michael Chaput to a three-year entry level contract.
- May 19 Signed D Austin Madaisky to a three-year entry level contract.
- May 23 Re-signed RW Derek Dorsett to a three-year contract.
- May 24 Re-signed C Ryan Russell to a one-year, two-way NHL/AHL contract.
- May 31 Re-signed C Derek MacKenzie to a two-year contract.
- June 20 Acquired G Sergei Bobrovsky from Philadelphia in exchange for 2012 second and fourth round picks and 2013 fourth round pick.
- June 28 Re-signed D Nikita Nikitin to a two-year contract.
- June 30 Re-signed RW Jared Boll to a two-year contract.

contract.

- June 30 Re-signed D Nick Holden to a one-year, two-way NHL/AHL contract. July 1 Re-signed G Curtis McElhinney to a one-year, two-way NHL/AHL
- July 1 Signed LW Jonathan Audy-Marchessault to a three-year entry level contract.
- July 1 Acquired LW Nick Foligno from Ottawa in exchange for D Marc Methot.
- July 1 Signed D Adrian Aucoin as a free agent to a one-year contract.
- July 6 Re-signed LW Nick Foligno to a three-year contract.

July 23 Acquired C Artem Anisimov, C Brandon Dubinsky, D Tim Erixon and a 2013 first round pick from NY Rangers in exchange for LW Rick Nash, D Steven Delisle and a 2013 conditional third round pick.



July 24 Signed D Ryan Murray to a three-year entry level contract.

2013

- Mar. 10 Acquired RW Spencer Machacek from Winnipeg in exchange for RW Tomas Kubalik.
- Acquired RW Matt Ford from Philadelphia in exchange for future Mar. 12 considerations.
- Apr. 2 Re-signed C Mark Letestu to a two-year contract extension.
- Apr. 3 Acquired RW Marian Gaborik, D Steven Delisle and D Blake Parlett from NY Rangers in exchange for C Derek Dorsett, C Derick Brassard, D John Moore and a sixth round selection at the 2013 NHL Entry Draft.
- Acquired LW Blake Comeau from Calgary in exchange for a fifth Apr. 3 round selection at the 2013 NHL Entry Draft.
- Apr. 3 Acquired G Michael Leighton and a fifth round selection at the 2015 NHL Entry Draft from Philadelphia in exchange for G Steve Mason.
- Apr. 3 Acquired G Patrick Killeen from Pittsburgh in exchange for future considerations.
- Apr. 10 Signed C Lukas Sedlak to a three-year, entry-level contract.
- Apr. 23 Re-signed LW Matt Calvert to a two-year contract extension.
- Apr. 26 Re-signed RW Cam Atkinson to a two-year contract extension. May 24 Signed G Curtis McElhinney to a one-year contract.
- May 24 Signed D Ilari Melart to a one-year entry level contract.
- May 28 Signed G Anton Forsberg to a three-year, entry level contract.
- June 26 Re-signed C Artem Anisimov to a three-year contract extension. July 1 Re-signed G Sergei Bobrovsky to a two-year contract extension.
- July 5 Signed RW Nathan Horton to a seven-year contract.
- July 5 Signed G Jeremy Smith to a one-year, two-way NHL/AHL contract.
- July 5 Signed RW Cody Bass to a one-year, two-way NHL/AHL contract.
- July 5 Signed RW Blake Comeau to a one-year contract extension.
- July 5 Signed C Ryan Craig to a two-year, two-way NHL/AHL contract.
- July 5 Signed G Mike McKenna to a one-year, two-way NHL/AHL contract.
- Signed D Thomas Larkin to a two-year entry level contract. July 5
- July 6 Signed D Patrick McNeill to a one-year, two-way NHL/AHL contract.
- July 7 Signed RW Jack Skille to a one-year, two-way NHL/AHL contract.
- July 7 Signed D Frederic St. Denis to a one-year, two-way NHL/AHL contract.
- July 15 Re-signed D David Savard to a one-year, two-way NHL/AHL contract extension.
- Re-signed D Blake Parlett to a one-year, two-way NHL/AHL July 19 contract extension.
- July 19 Re-signed RW Spencer Machacek to a one-year, two-way NHL/ AHL contract extension.
- July 25 Re-signed D Cody Goloubef to a one-year, two-way NHL/AHL contract extension.
- Nov. 5 Signed RW Josh Anderson to a three-year, entry-level contract.
- Nov. 28 Claimed RW Corey Tropp off waivers from Buffalo.

- Dec. 26 Signed RW Oliver Bjorkstrand to three-year, entry-level contract.
- Dec. 31 Signed LW Kerby Rychel to three-year, entry-level contract.

2014

- Feb. 6 Acquired F Paul Thompson from Pittsburgh in exchange for F Spencer Machacek.
- Feb. 7 Acquired F Carter Camper from Boston in exchange for D Blake Parlett.
- Mar. 5 Acquired F Matt Frattin and two conditional draft picks from Los Angeles in exchange for F Marian Gaborik.
- Mar. 5 Acquired D Nick Schultz from Edmonton in exchange for a fifth round pick in the 2014 NHL Draft.
- Mar. 5 Acquired D Matt Taormina and F Dana Tyrell from Tampa Bay in exchange for F Jonathan Marchessault and F Dalton Smith.
- Signed F Marko Dano to a three-year, entry-level contract. Mar. 14
- Signed G Joonas Korpisalo to three year, entry-level contract. Mar. 21
- Apr. 1 Signed F T.J. Tynan to two-year, entry-level contract.
- May 8 Signed G Oscar Dansk to three-year, entry-level contract.
- May 16 Signed F Alexander Wennberg to a three-year, entry-level contract.
- May 30 Signed F Daniel Zaar to a three-year, entry-level contract.
- June 4 Signed F Simon Hjalmarsson to a one-year, two-way NHL/AHL contract.
- Acquired F Scott Hartnell from Philadelphia in exchange for F R.J. June 23 Umberger and a fourth round pick in the 2015 NHL Entry Draft.
- Signed G Curtis McElhinney to a one-year contract. June 23
- June 28 Signed D Dalton Prout to a two-year contract.
- July 1 Acquired F Jerry D'Amigo and a conditional draft pick from Toronto in exchange for F Matt Frattin.
- July 1 Signed D Frédéric St-Denis to a one-year, two-way NHL/AHL
- Signed F Brian Gibbons to a one-year, two-way NHL/AHL contract. July 4
- July 5 Signed D David Savard to a two-year contract.
- July 7 Signed F Corey Tropp to a two-year contract.
- July 7 Signed D Cody Goloubef to a one-year, two-way NHL/AHL contract.
- July 8 Signed F Sean Collins to a one-year, two-way NHL/AHL contract.
- July 9 Signed D Will Weber to a one-year, two-way NHL/AHL contract.
- July 11 Signed F Brandon Dubinsky to six-year extension.
- July 15 Signed D Tim Erixon to a one-year contract.
- July 28 Signed F Dana Tyrell to a one-year, two-way NHL/AHL contract.
- July 29 Signed F Jerry D'Amigo to a one-year, two-way NHL/AHL contract.
- Sept. 11 Signed F Sonny Milano to a three-year, entry level contract.
- Oct. 2 Claimed RW Jack Skille off waivers from NY Islanders.
- Oct. 6 Signed C Ryan Johansen to a three-year contract.
- Oct. 7 Claimed F Adam Cracknell off waivers from Los Angeles.
- Nov. 15 Acquired D Jordan Leopold from St. Louis in exchange for 2016 fifth round draft pick.
- Nov. 18 Claimed D Kevin Connauton off waivers from Dallas.
- Dec. 14 Acquired LW Jeremy Morin from Chicago in exchange for D Tim Erixon.
- Dec. 16 Acquired C Luke Adam from Buffalo in exchange for F Jerry D'Amigo.
- Dec. 31 Re-signed LW Nick Foligno to a six-year contract.

- Jan. 9 Re-signed G Sergei Bobrovsky to a four-year contract.
- Feb. 26 Acquired RW David Clarkson from Toronto in exchange for RW Nathan Horton.
- Traded F Adam Cracknell to St. Louis in exchange for future Feb. 26 considerations.
- Mar. 1 Signed D Dillon Heatherington to a three-year, entry level contract.
- Mar. 2 Acquired C William Karlsson, LW Rene Bourque and a 2015 second round pick from Anaheim in exchange for D James Wisniewski and a 2015 third round pick.
- Mar. 2 Acquired D Justin Falk and a 2015 fifth round pick from Minnesota in exchange for D Jordan Leopold.

- Mar. 2 Re-signed RW Cam Atkinson to a three-year contract.
- Mar. 6 Signed F Nick Moutrey to a three-year, entry level contract.
- Apr. 20 Signed F Markus Hannikainen to a two-year, entry level contract.
- May 28 Re-signed D Cody Goloubef to a two-year contract.
- May 29 Re-signed D Justin Faulk to a one-year, two-way NHL/AHL contract.
- June 1 Signed D Blake Siebenaler to a three-year, entry level contract and D Dean Kukan to a two-year, entry level contract.
- June 8 Re-signed D Austin Madaisky to a one-year, two-way NHL/AHL contract.
- Re-signed G Curtis McElhinney to a two-year contract. June 24
- Acquired the rights to LW Brandon Saad along with D Michael June 30 Paliotta and C Alex Broadhurst from Chicago in exchange for C Artem Anisimov, C Marko Dano, LW Corey Tropp, LW Jeremy Morin and a fourth round pick in the 2016 NHL Draft.
- July 1 Signed C Gregory Campbell to a two-year contract.
- July 2 Signed D Andrew Bodnarchuk to a one-year, two-way NHL/AHL contract.
- July 2 Signed D Jaime Sifers to a two-year, two-way NHL/AHL contract.
- July 2 Signed LW Brett Gallant to a two-year, two-way NHL/AHL contract.
- July 3 Signed D John Ramage to a one-year, two-way NHL/AHL contract.
- July 3 Signed LW Brandon Saad to a six-year contract.
- July 7 Signed F Kole Sherwood to a three-year, entry level contract.
- July 9 Re-signed LW Matt Calvert to a three-year contract.
- July 23 Re-signed C Michael Chaput to a one-year, two-way NHL/AHL contract.
- Aug. 20 Signed LW Paul Bittner to a three-year, entry level contract.
- Sept. 8 Signed D David Savard to a five-year contract extension.
- Oct. 1 Signed D Oleg Yevenko to a one-year, two-way NHL/AHL contract.

2016

- Jan. 5 Announced D Andrew Bodnarchuk was claimed off waivers by Colorado.
- Acquired D Seth Jones from Nashville in exchange for C Ryan Jan. 6 Johansen.



- Jan. 13 Announced D Kevin Connauton was claimed off waivers by Arizona.
- Feb. 11 Signed D Ryan Murray to a two-year contract extension.
- Feb. 29 Signed LW Boone Jenner to a two-year contract extension.
- Mar. 1 Signed D John Ramage to a two-year, two-way NHL/AHL contract extension.
- Mar. 7 Signed D Oleg Yevenko to a one-year, two-way NHL/AHL contract extension
- Mar. 21 Signed C Jordan Maletta to a three-year, entry level contract.
- Mar. 25 Signed D Dalton Prout to a two-year, contract extension.
- Mar. 29 Signed D Zach Werenski to a three-year, entry level contract.
- Apr. 15 Signed C Justin Scott to three-year, entry level contract.
- Apr. 19 Signed D Gabriel Carlsson to a three-year, entry level contract. May 3 Signed D Markus Nutivaara to a two-yea,r entry level contract.
- May 25 Signed C Lukas Sedlak to a one-year, two-way NHL/AHL contract
- extension.

- June 17 Signed G Anton Forsberg to a one-year, two-way NHL/AHL contract extension.
- Signed C William Karlsson to a two-year contract extension. June 23
- June 25 Acquired D Scott Harrington from Toronto in exchange for F Kerby Rychel.
- June 29 Signed D Seth Jones to a six-year contract extension.
- Announced the buyout of D Fedor Tyutin. June 29
- July 1 Announced the buyout of RW Jared Boll.
- July 1 Signed C/LW Pierre-Luc Dubois to a three-year, entry level contract.
- July 1 Signed C Dante Salituro to a three-year, entry level contract.
- July 5 Signed D Jacob Graves to a three-year, entry level contract.
- July 25 Signed CT.J. Tynan, CAlex Broadhurst and DScott Harrington to one-year, two-way NHL/AHL contracts.
- Aug. 1 Signed C Sam Gagner to a one-year contract.
- Acquired D Ryan Stanton from Colorado in exchange for D Cody Nov. 28 Goloubef.
- Dec. 23 Signed RW Vitaly Abramov to a three-year, entry level contract.
- Dec. 30 Signed C Calvin Thurkauf to a three-year, entry level contract.

- Jan. 10 Announced G Curtis McElhinney was claimed off waivers by Toronto.
- Feb. 27 Claimed C Zac Dalpe off waivers from Minnesota.
- Feb. 28 Signed D Marc-Andre Bergeron to a one-year, two-way NHL/ AHL contract.
- Mar. 1 Acquired D Kyle Quincey from New Jersey in exchange for D Dalton Prout.
- Acquired LW Lauri Korpikoski from Dallas in exchange for D Mar. 1 Dillon Heatherington.
- Signed C Sam Vigneault to a two-year, entry level contract Mar. 16 beginning with the 2017-18 season.
- Mar. 21 Signed C Lukas Sedlak to two-year contract extension.
- Mar. 21 Signed D Scott Harrington to two-year contract extension.
- Mar. 21 Signed LW Markus Hannikainen to two-year contract extension.
- Apr. 5 Signed D Ryan Collins to a three-year, entry level contract.
- May 23 Signed C Kevin Stenlund to three-year, entry level contract.
- May 25 Signed G Matiss Kivlenieks to a three-year, entry level contract. May 31 Transferred their second round pick in 2017 NHL Draft to Toronto for hiring John Tortorella as head coach in October 2015.
- June 9 Re-signed C Zac Dalpe to a two-year, two-way NHL/AHL contract.
- June 9 Re-signed D Dean Kukan to a one-year, two-way NHL/AHL contract.
- June 9 Re-signed G Joonas Korpisalo to two-year contract.
- In exchange for selecting F William Karlsson in the 2017 NHL June 21 Expansion Draft, the Jackets traded their 2017 first round pick, 24th overall, a second round pick in the 2019 NHL Draft and F David Clarkson to the Vegas Golden Knights.
- June 22 Re-signed C Alex Broadhurst to a one-year, two-way NHL/AHL
- Acquired LW Artemi Panarin, LW Tyler Motte and a 2017 sixth June 23 round pick from Chicago in exchange for LW Brandon Saad, G Anton Forsberg and a 2018 fifth round selection.
- June 23 Acquired LW Jordan Schroeder from Minnesota in exchange for C Dante Salituro.
- June 27 Signed LW Jordan Schroeder to a two-year contract.
- June 29 Announced the buyout of LW Scott Hartnell.
- July 1 Signed D Cameron Gaunce to two-year, two-way NHL/AHL contract. July 1 Signed D Andre Benoit to one-year, two-way NHL/AHL contract.
- Sept. 1 Signed C Alexander Wennberg to a six-year contract.

LUKE ADAM, C Acquired from		W Jerry D'A	amigo on D	er 16 2014		
Year	GP	G	A	PTS	+/-	PIM
2014-15	3	0	0	0	0	4
Total	3	0	0	0	0	4
KEVYN ADAM	S, C					
Selected in the						
round pick in 2 2001.	001 Draft for	LW Ray W	hitney and	future cons	iderations	on Mar. 13,
Year	GP	G	Α	PTS	+/-	PIM
2000-01	66	8	12	20	-4	52
Total	66	8	12	20	-4	52
JAMIE ALLISO	N. D					
Acquired from		RW Blake SI	oan on Ma	r. 19, 2002.		
Year	GP_	G	A	PTS	+/-	PIM
2001-02 2002-03	7 48	0 0	0 1	0 1	-4 -15	28 99
Total	55	Õ	1	1	-19	127
JOSH ANDERS Selected 95th o		2012 Draft				
Year	GP	G	Α	PTS	+/-	PIM
2014-15	6	0	1	1	-1	2
2015-16	12	1	3	4	0	2
2016-17 Total	78 96	17 18	12 16	29 34	12 11	89 93
10141	,,,			•	••	,,,
ARTEM ANISI					- . - .	
Acquired from first round pick						
a conditional th						
LW Corey Tropp	p, LW Jerem	y Morin and	l a fourth r	ound pick in	the 2016 D	Draft for LW
Brandon Saad,						
Year 2012-13	GP 35	G 11	A 7	PTS 18	+/- -6	PIM 12
2013-14	81	22	, 17	39	-2	20
2014-15	52	7	20	27	-6	8
Total	168	40	44	84	-14	40
CAM ATKINSO	N, RW					
Selected 157th		e 2008 Draf	t.			
Year	GP	G	A	PTS	+/-	PIM
2011-12 2012-13	27 35	7 9	7 9	14 18	1 9	14 4
2012-13	79	21	, 19	40	-4	18
2014-15	78	22	18	40	-2	22
2015-16	81	27	26	53	-8	22
2016-17 Total	82 382	35 121	27 106	62 227	13 9	22 102
Totat	302	121	100	221	,	102
SERGE AUBIN						
Signed as a free	e agent on Ju GP	ıly 11, 2000. G	Α	PTS	+/-	PIM
2000-01	81	13	17	30	-20	107
2001-02	71	8	8	16	-20	32
Total	152	21	25	46	-40	139
ADRIAN AUCO	IN D					
Signed as a free		ıly 1, 2012.				
Year	GP	G	A	PTS	+/-	PIM
2012-13 Total	36 36	0 0	4 4	4 4	-8 -8	16 16
Total	30	U	4	4	-0	10
JONATHAN AU			С			
Signed as a free				DTC	,	BILL
Year 2012-13	GP 2	G 0	A 0	PTS 0	+/- -1	PIM 0
Total	2	0	0	0	-1	0

CHRISTIAN BAC Acquired with D Dan Fritsche on	Fedor Tyuti		NY Ranger	rs for RW Ni	kolai Zher	dev and RW	
Year	GP	G	Α	PTS	+/-	PIM	
2008-09	82	9	25	34	1	81	
Total	82	9	25	34	1	81	
Total 82 9 25 34 1 81 JAROSLAV BALASTIK, LW Selected 184th overall in the 2002 Draft. Year GP G A PTS +/- PIM 2005-06 66 12 10 22 -1 26 2006-07 8 1 1 2 2 -3 4 Total 74 13 11 24 -4 30 CODY BASS, C Signed as a free agent on July 13, 2011. Year GP G A PTS +/- PIM 2011-12 14 0 1 1 0 32 2013-14 1 0 0 0 5							
Total	15	n	1	1	n	37	
FRANCOIS BEAUCHEMIN, D Claimed off waivers from Montreal on Sept. 14, 2004. Traded to Anaheim with C Tyler Wright for C Sergei Fedorov and a fifth round pick in the 2005 Draft on Nov. 15, 2005. Year GP G A PTS +/- PIM 2005-06 11 0 2 2 -6 11 Total 11 0 2 2 -6 11							
KRIS BEECH, C Signed as a free 2008.	agent on Au	ıg. 7, 2007.	Claimed of	f waivers by	Vancouver	r on Jan. 10,	
Year	GP	G	Α	PTS	+/-	PIM	
2007-08	16	5	4	9	3	2	
Total	16	5	4	9	3	2	
BLAKE BELLEF Signed as a free Year 2001-02 2002-03	agent on Ma GP 2 3	G 0 0	A 1 0	PTS 1 0	+/- 1 0	PIM 0 0	
Total	5	0	1	1	1	0	



20 3

12

0

PTS

32

3

PIM

32

8

	A TO	3			Tall of	-
RADIM BICAN	IEK, D					
Selected in the	Expansion D	raft on Jun	e 23, 2000.			
Year	GP	G	Α	PTS	+/-	PIM
2000-01	9	0	2	2	1	6
2001-02	60	1	5	6	-15	34
Total	69	1	7	8	-14	40
OLIVER BJORE	(STRAND, RW	ı				
Selected 89th	overall in the	2013 NHL [Oraft.			
Year	GP	G	Α	PTS	+/-	PIM
2015-16	12	4	4	8	6	0
2016-17	26	6	7	13	4	6
Total	38	10	11	21	10	6

BRYAN BERARD, D

2005-06

2006-07

Signed as a free agent on Aug. 3, 2005. Year GP G

44

MIKE BLUNDEN, RW/C

Acquired from Chicago for RW Adam Pineault on Jan. 10, 2009. Traded to Montreal for C Ryan Russell on July 7, 2011.

Year	GP	G	Α	PTS	+/-	PIM
2009-10	40	2	2	4	3	59
2010-11	1	0	0	0	-1	0
Total	41	2	2	4	2	59

SERGEI BOBROVSKY, G

Acquired from Philadelphia in exchange for second and fourth round picks in the 2012Draft and a fourth round pick in the 2013 Draft on June 22, 2012.

Year	GP	G	Α	PTS	+/-	PIM
2012-13	38	0	0	0		0
2013-14	58	0	1	1		2
2014-15	51	0	2	2		4
2015-16	37	0	2	2		2
2016-17	63	0	0	0		8
Total	247	0	5	5		16

ANDREW BODNARCHUK, D

Signed as a free	agent on July	y 2, 2015. Cl	aımed off v	vaivers by Co	olorado on .	Jan. 5, 201
Year	GP	G	Α	PTS	+/-	PIM
2015-16	16	0	2	2	-6	28
Total	16	0	2	2	-6	28

JARED BOLL, RW

Selected 101st overall in the 2005 Draft. Bought out on July 1, 2016.

GP	G	Α	PTS	+/-	PIM
75	5	5	10	-4	226
75	4	10	14	-6	180
68	4	3	7	-8	149
73	7	5	12	-2	182
54	2	1	3	-8	126
43	2	4	6	1	100
28	1	1	2	-6	62
72	1	4	5	-13	109
30	1	2	3	-3	61
518	27	35	62	-49	1,195
	75 75 68 73 54 43 28 72 30	75 5 75 4 68 4 73 7 54 2 43 2 28 1 72 1 30 1	75 5 5 75 4 10 68 4 3 73 7 5 54 2 1 43 2 4 28 1 1 72 1 4 30 1 2	GP G A PTS 75 5 5 10 75 4 10 14 68 4 3 7 73 7 5 12 54 2 1 3 43 2 4 6 28 1 1 2 72 1 4 5 30 1 2 3	GP G A PTS +/- 75 5 5 10 -4 75 4 10 14 -6 68 4 3 7 -8 73 7 5 12 -2 54 2 1 3 -8 43 2 4 6 1 28 1 1 2 -6 72 1 4 5 -13 30 1 2 3 -3



BRIAN BOUCHER, G

Claimed on we	11161 2 11 0111 01	iicayo oii i	CD. 27, 200	/.		
Year	GP	Ğ	Α	PTS	+/-	PIM
2006-07	18	0	0	0		0
Total	18	0	0	0		0

RENE BOURQUE, LW

Acquired from Anaheim with C William Karlsson and a second round pick in the 2015

Draft for D Jan	nes wisniews	ki and a Zu	15 third rol	una pick on i	Mar. 2, 2018).
Year	GP	G	Α	PTS	+/-	PIM
2014-15	8	4	0	4	-2	4
2015-16	49	3	5	8	-9	38
Total	57	7	5	12	-11	42

BILL BOWLER, C

Signed as a fre	ee agent on Au	g. 3, 2000.				
Year	GP	G	Α	PTS	+/-	PIM
2000-01	9	0	2	2	-3	8
Total	9	0	2	2	-3	8

DARRYL BOYCE, C

Claimed off waivers from Toronto on Feb. 25, 2012.

Year	GP	G	A	PTS	+/-	PIM
2011-12	20	0	3	3	-5	19
Total	20	0	3	3	-5	19

DERICK BRASSARD, C

Selected sixth overall in the 2006 Draft. Traded to the NY Rangers with RW Derek Dorsett, D John Moore and a sixth round pick in the 2014 Draft for RW Marian Gaborik, D Steve Delisle and D Blake Parlett on Apr. 3, 2013.

Year	GP	G	Α	PTS	+/-	PIM
2007-08	17	1	1	2	-4	6
2008-09	31	10	15	25	12	17
2009-10	79	9	27	36	-17	48
2010-11	74	17	30	47	-11	55
2011-12	74	14	27	41	-20	42
2012-13	34	7	11	18	-2	16
Total	309	58	111	169	-42	184
FRED BRATH	WAITE, G					
Signed as a fre	e agent on Ju	ine 2, 2003.	•			
V	C D	•	A	DTC	. 1	DIM

Signed as a rre	e agent on Ju	ne z, zuus.				
Year	GP	G	Α	PTS	+/-	PIM
2003-04	21	0	0	0		2
Total	21	0	0	0		2

GILBERT BRULE, C

Selected sixth overall in the 2005 Draft. Traded to Edmonton for LW Raffi Torres on July 1, 2008.

Year	GP	G	Α	PTS	+/-	PIM
2005-06	7	2	2	4	-2	0
2006-07	78	9	10	19	-21	28
2007-08	61	1	8	9	-4	24
Total	146	12	20	32	-27	52

DANE BYERS, LW

Signed as a fre	ee agent on Ju	ly 7, 2011.				
Year	GP	G	Α	PTS	+/-	PIM
2011-12	8	0	0	0	0	29
Total	8	0	0	0	0	29

JAN CALOUN, RW

Rights acquired from San Jose for future considerations on June 12, 2000. Signed on July 24, 2000.

Year	GP	G	Α	PTS	+/-	PIM
2000-01	11	0	3	3	-8	2
Total	11	0	3	3	-8	2

MATT CALVERT, LW Selected 127th overall in 2008 Draft

Selected 127ti	i overattiii 20	טס טו מונ.				
Year	GP	G	Α	PTS	+/-	PIM
2010-11	42	11	9	20	3	12
2011-12	13	0	3	3	-5	16
2012-13	42	9	7	16	-9	32
2013-14	56	9	15	24	-1	53
2014-15	56	13	10	23	1	28
2015-16	73	11	13	24	1	51
2016-17	65	10	5	15	-4	48
Total	347	63	62	125	-14	240

DARCY CAMP	BELL, D					
Signed as a fre	e agent on Ma	ar. 24, 2007	' .			
Year	GP	G	Α	PTS	+/-	PIM
2006-07	1	0	0	0	0	0
Total	1	0	0	0	0	0

GREGORY CAMPBELL, C

Signed as a free	agent on Ju	ly 1, 2015.				
Year	GP	G	Α	PTS	+/-	PIM
2015-16	82	3	8	11	-6	78
Total	82	3	8	11	-6	78

GABRIEL CARLSSON, D

Selected 29th o	verall in 201	6 Draft.				
Year	GP	G	Α	PTS	+/-	PIM
2016-17	2	0	1	1	-2	0
Total	2	0	1	1	-2	0

ALL-TIME PLAYER REGISTER

ANSON CARTER, RW

Signed as a free agent on Sept. 13, 2006. Traded to Carolina for a fifth round pick in the 2008 Draft on Feb. 23, 2007.

Year	GP	G	Α	PTS	+/-	PIM
2006-07	54	10	17	27	-1	16
Total	54	10	17	27	-1	16

JEFF CARTER, C

Acquired from Philadelphia for RW Jakub Voracek and first and third round picks in the 2011 Draft on June 23, 2011. Traded to Los Angeles for D Jack Johnson and a first round pick in the 2013 Draft on Feb. 23, 2012.

Year	GP	G	Α	PTS	+/-	PIM
2011-12	39	15	10	25	-11	14
Total	39	15	10	25	-11	14

ANDREW CASSELS, C

Signed as a fre	ee agent on Au	ıg. 15, 2002				
Year	GP	G	Α	PTS	+/-	PIM
2002-03	79	20	48	68	-4	30
2003-04	58	6	20	26	-24	26
Total	137	26	68	94	-28	56

JASON CHIMERA, LW

Acquired from Phoenix with C Mike Rupp and D Cale Hulse for LW Geoff Sanderson and RW Tim Jackman on Oct. 8, 2005. Traded to Washington for LW Chris Clark and D Milan Jurcina on Dec. 28, 2009.

Year	GP	G	Α	PTS	+/-	PIM
2005-06	80	17	13	30	-10	95
2006-07	82	15	21	36	2	91
2007-08	81	14	17	31	-5	98
2008-09	49	8	14	22	8	41
2009-10	39	8	9	17	-7	47
Total	331	62	74	136	-12	372

MICHAEL CHAPUT, C

Acquired from Philadelphia along with RW Greg Moore in exchange for LW Tom Sestito on Feb. 28, 2011.

Year	GP	G	Α	PTS	+/-	PIM
2013-14	17	0	1	1	0	2
2014-15	33	1	4	5	-8	21
2015-16	8	1	1	2	3	5
Total	58	2	6	8	-5	28

CHRIS CLARK, LW

Acquired from Washington with D Milan Jurcina for LW Jason Chimera on Dec. 28, 2009.

Year	GP	G	Α	PTS	+/-	PIM
2009-10	36	3	2	5	-8	21
2010-11	53	5	10	15	-3	38
Total	89	8	12	20	-11	59

DAVID CLARKSON, RW

Acquired from Toronto for RW Nathan Horton on Feb. 26, 2015. Traded with a 2017 first round pick and a 2019 second round pick to Vegas for selecting F William Karlsson in the expansion draft on June 21, 2017.

Year	GP	G	Α	PTS	+/-	PIM
2014-15	3	0	0	0	-1	14
2015-16	23	2	2	4	-8	23
Total	26	2	2	4	-9	37

GRANT CLITSOME, D

Selected 271st overall in the 2004 Draft. Claimed off waivers by Winnipeg on Feb. 27, 2012

27, 2012.						
Year	GP	G	Α	PTS	+/-	PIM
2009-10	11	1	2	3	0	6
2010-11	31	4	15	19	2	16
2011-12	51	4	10	14	-6	24
Total	93	9	27	36	-4	46

SEAN COLLINS, C

SEAN CULLIN	3, C					
Selected 187th	overall in 20	08 NHL Dra	aft.			
Year	GP	G	Α	PTS	+/-	PIM
2012-13	5	0	0	0	-2	6
2013-14	6	0	1	1	1	0
2014-15	8	0	2	2	0	2
Total	19	0	3	3	-1	8

BLAKE COMEAU, LW

Acquired from Calgary on April 3, 2013 in exchange for a fifth round entry draft selection.

Year	GP	G	Α	PTS	+/-	PIM
2012-13	9	2	3	5	5	6
2013-14	61	5	11	16	-2	36
Total	70	7	13	21	3	42

MIKE COMMODORE, D

Signed as a fre	e agent on Ju	ly 1, 2008.				
Year	GP	G	Α	PTS	+/-	PIM
2008-09	81	5	19	24	11	100
2009-10	57	2	9	11	-9	62
2010-11	20	2	4	6	-8	44
Total	158	9	32	41	-6	206

TY CONKLIN, G

Signed as a free agent on July 6, 2007. Traded to Buffalo for a fifth round pick in the 2007 Draft on Feb. 27, 2007.

Year	ĞP	G	Α	PTS	+/-	PIM
2006-07	11	0	0	0		0
Total	11	0	0	0		0

KEVIN CONNAUTON, D

Claimed off waivers from Dallas on Nov. 18, 2014. Claimed off waviers by Arizona on Jan. 13, 2016.

Year	GP	G	Α	PTS	+/-	PIM
2014-15	54	9	10	19	1	29
2015-16	27	1	7	8	10	21
Total	81	10	17	27	11	50

ADAM CRACKNELL, RW

Claimed off waivers from Los Angeles on Oct. 7, 2014. Traded to St. Louis for future considerations on Feb. 26, 2015.

Year	GP	G	Α	PTS	+/-	PIM
2014-15	17	0	1	1	-8	2
Total	17	0	1	1	-8	2
RYAN CRAIG. C						

Signed as a free agent on July 5, 2013

V	DIM
Year GP G A PTS +/-	PIM
2013-14 6 0 0 0 -3	0
2014-15 2 0 0 0 0	0
Total 8 0 0 0 -3	0

KEVIN DAHL, D

Signed as a fre	ee agent on Au	ıg. 24, 2000).			
Year	GP	G	Α	PTS	+/-	PIM
2000-01	4	0	0	0	1	2
Total	4	0	0	0	1	2

MARKO DANO, C

Selected 27th overall in the 2013 NHL Draft. Traded to Chicago with C Artem Anisimov, LW Corey Tropp, LW Jeremy Morin and a fourth round pick in the 2016 Draft for LW Brandon Saad, D Michael Paliotta and C Alex Broadhurst on June 30, 2015

2010.						
Year	GP	G	Α	PTS	+/-	PIM
2014-15	35	8	13	21	12	14
Total	35	8	13	21	12	14

MATHIEU DARCHE, LW

Signed as a fre	ee agent on Ma	ay 16, 2000.				
Year	GP	G	Α	PTS	+/-	PIM
2000-01	9	0	0	0	-4	0
2001-02	14	1	1	2	-5	6
2002-03	1	0	0	0	-1	0
Total	24	1	1	2	-10	6

MATT DAVIDSON, RW

Acquired from Buffalo with D Jean-Luc Grand-Pierre, a fifth round pick in 2000 Draft and fifth round pick in the 2001 Draft for past considerations on June 23, 2000.

Draft and fifth	rouna pick in i	וע ויטטz tne	art for pas	t considerat	ions on Jui	1e 23, 201
Year	GP	G	Α	PTS	+/-	PIM
2000-01	5	0	0	0	2	0
2001-02	17	1	2	3	-11	10
2002-03	34	4	5	9	-12	18
Total	56	5	7	12	-21	28

ANDY DELMORE, D

Claimed off wa	•	troit on Oc	t. 4, 2005.			
Year	GP	G	Α	PTS	+/-	PIM
2005-06	7	0	0	0	-1	2
Total	7	0	0	0	-1	2

MARC DENIS, G

Acquired from	Colorado for	a second r	ound pick i	n the 2000 D	raft on Jur	ne 7, 2000.
Year	GP	G	À	PTS	+/-	PIM
2000-01	32	0	0	0		2
2001-02	42	0	1	1		2
2002-03	77	0	0	0		6
2003-04	66	0	2	2		10
2005-06	49	0	1	1		2
Total	266	0	4	4		22

KEVIN DINEEN, RW

Selected in the	Expansion D	raft on Jun	e 23, 2000.			
Year	GP	G	Α	PTS	+/-	PIM
2000-01	66	8	7	15	2	126
2001-02	59	5	8	13	-6	62
2002-03	4	0	0	0	0	12
Total	129	13	15	28	-4	200



DEREK DORSETT, RW

Selected 189th overall in the 2006 Draft. Traded to NY Rangers with C Derick Brassard, D John Moore and a sixth round pick in the 2014 Draft for RW Marian Gaborik, D Steve Delisle and D Blake Parlett on Apr. 3, 2013.

Year	GP	G	Α	PTS	+/-	PIM
2008-09	52	4	1	5	-1	150
2009-10	51	4	10	14	6	105
2010-11	76	4	13	17	-15	184
2011-12	77	12	8	20	-11	235
2012-13	24	3	6	9	-11	53
Total	280	27	38	65	-32	727

NICK DRAZENOVIC, C

Signed as a fre	ee agent on Ju	ly 1, 2011.				
Year	GP	G	Α	PTS	+/-	PIM
2012-13	8	0	0	0	-2	4
Total	8	0	0	0	-2	4

TED DRURY, C Selected in the Expansion Draft on June 23, 2000

Selected III the	Expansion	ı ait bii Juli	e 23, 2000.			
Year	GP	G	Α	PTS	+/-	PIM
2000-01	1	0	0	0	-3	0
Total	1	0	0	0	-3	0

WADE DUBIELEWICZ, G

Claimed off wa	iivers from N	/ Islanders	on Jan. 17	, 2009.		
Year	GP	G	Α	PTS	+/-	PIM
2008-09	3	0	0	0		0
Total	3	0	0	0		0

BRANDON DUBINSKY, C

Acquired from the NY Rangers with C Artem Anisimov, D Tim Erixon and a first round pick in the 2013 Draft for LW Rick Nash, D Steven Delisle and a conditional third round pick in the 2013 Draft on July 23, 2012.

Year	GP	G	Α	PTS	+/-	PIM
2012-13	29	2	18	20	2	76
2013-14	76	16	34	50	5	98
2014-15	47	13	23	36	11	43
2015-16	75	17	31	48	-16	71
2016-17	80	12	29	41	16	91
Total	307	60	135	195	18	379

ANDERS ERIKSSON, D

Signed as a free agent on Oct. 10, 2003. Signed as a free agent on July 1, 2006.

Year	GP	G	Α	PTS	+/-	PIM
2003-04	66	7	20	27	-6	18
2006-07	79	0	23	23	12	46
Total	145	7	43	50	6	64

TIM ERIXON, D

Acquired from the NY Rangers with C Artem Anisimov, C Brandon Dubinsky and a first round pick in the 2013 Draft for LW Rick Nash, D Steven Delisle and a conditional third round pick in the 2013 Draft on July 23, 2012. Traded to Chicago for LW Jeremy Morin on Dec. 14, 2014.

Year	GP	G	Α	PTS	+/-	PIM
2012-13	31	0	5	5	4	14
2013-14	2	0	0	0	2	2
2014-15	19	1	5	6	-3	4
Total	52	1	10	11	3	20

JUSTIN FALK, D

Acquired from Minnesota with a fifth round pick in the 2015 Draft for D Jordan Leopold on Mar. 2, 2015.

Ecopota on me	, _0 .0.					
Year	GP	G	Α	PTS	+/-	PIM
2014-15	5	1	1	2	-3	7
2015-16	24	0	4	4	2	17
Total	29	1	5	6	-1	24

SERGEI FEDOROV, C

Acquired from Anaheim with a fifth round pick in the 2006 Draft for C Tyler Wright and D Francois Beauchemin on Nov. 15, 2005. Traded to Washington for D Theo Ruth on Feb. 6, 2008.

Year	GP	G	Α	PTS	+/-	PIM
2005-06	62	12	31	43	-1	64
2006-07	73	18	24	42	-7	56
2007-08	50	9	19	28	-3	30
Total	185	39	74	113	-11	150

NIKITA FILATOV, LW

Selected sixth overall in the 2008 Draft. Traded to Ottawa for a third round pick in the 2011 Draft on June 25, 2011.

Year	GP	G	Α	PTS	+/-	PIM
2008-09	8	4	0	4	3	0
2009-10	13	2	0	2	0	8
2010-11	23	0	7	7	3	8
Total	44	6	7	13	6	16

NICK FOLIGNO, LW

	·,					
Acquired from	Ottawa for D	Marc Meth	ot on July 1	, 2012.		
Year	GP	G	Α	PTS	+/-	PIM
2012-13	45	6	13	19	6	28
2013-14	70	18	21	39	5	96
2014-15	79	31	42	73	16	50
2015-16	72	12	25	37	-14	53
2016-17	79	26	25	51	-4	55
Total	345	93	126	219	9	282

ADAM FOOTE, D

Signed as a free agent on Aug. 2, 2005. Traded to Colorado for a first round pick in the 2008 Draft and a fourth round pick in the 2009 Draft on Feb. 26, 2008.

Year	GP	G	Α	PTS	+/-	PIM
2005-06	65	6	16	22	-16	89
2006-07	59	3	9	12	-17	71
2007-08	63	1	14	15	3	95
Total	187	10	39	49	-30	255

ANTON FORSBERG, G

Selected 188th overall in the 2011 Draft. Traded to Chicago with LW Brandon Saad and a 2018 fifth round pick for LW Artemi Panarin, LW Tyler Motte and a 2017 sixth round selection on June 23, 2017.

Year	GP	G	٨	PTS	+/-	PIM
	-	0	~	F 13	+/-	F IIM
2014-15	5	U	U	U		U
2015-16	4	0	0	0		0
2016-17	1	0	0	0		0
Total	10	0	0	0		0

MATT FRATTIN, LW

Acquired along with a pair of conditional draft picks from Los Angeles in exchange for RW Marian Gaborik on Mar. 5, 2014. Traded to Toronto for LW Jerry D'Amigo and a conditional draft pick on July 1, 2014.

Year	GP	G	Α	PTS	+/-	PIM
2013-14	4	0	1	1	+2	0
Total	4	0	1	1	+2	0

TREVOR FRISCHMON, C

Signed as a fre	ee agent on Ju	ly 3, 2009.				
Year	GP	G	Α	PTS	+/-	PIM
2009-10	3	0	0	0	0	4
Total	3	0	0	0	0	4

DAN FRITSCHE, C

Selected 46th overall in the 2003 Draft. Traded to the NY Rangers with RW Nikolai Zherdev for D Fedor Tyutin and D Christian Backman on July 2, 2008.

Eliciaci ioi bi caoi	.,	. a b o	ciaii Dacitiii	u o o u., .	-,	
Year	GP	G	Α	PTS	+/-	PIM
2003-04	19	1	0	1	-5	12
2005-06	59	6	7	13	-14	22
2006-07	59	12	15	27	3	35
2007-08	69	10	12	22	2	22
Total	206	29	34	63	-14	91



MARIAN GABORIK, RW

Acquired from the NY Rangers with D Steven Delisle and D Blake Parlett for C Derick Brassard, RW Derek Dorsett, D John Moore and a sixth round pick on April 3, 2013. Traded to Los Angeles for F Matt Frattin, a conditional second round pick in 2014 or 2015 and a conditional third round pick.

2015 and a cond	litional third	round pick				
Year	GP	G	Α	PTS	+/-	PIM
2012-13	12	3	5	8	5	6
2013-14	22	6	8	14	0	6
Total	34	9	13	22	5	12
SAM GAGNER,	C/RW					
Signed as a free	e agent on Au	ıg. 1, 2016.				
Year	GP	G	Α	PTS	+/-	PIM
2016-17	81	18	32	50	10	22
Total	81	18	32	50	10	22
BRUCE GARDII	NER, RW					
Selected in the	Expansion D	raft on Jun	e 23, 2000.			
Year	GP	G	Α	PTS	+/-	PIM
2000-01	73	7	15	22	-1	78
Total	73	7	15	22	-1	78
MATHIEU GAR	ON, G					
Signed as a free	agent on Ju	ly 1, 2009.				
Year	GP	G	Α	PTS	+/-	PIM
2009-10	35	0	0	0		2

MICHAEL GAUL, D

36

2010-11

Total

Signed as a fre	ee agent on Ju	ly 18, 2000.				
Year	GP	G	Α	PTS	+/-	PIM
2000-01	2	0	0	0	0	4
Total	2	0	0	0	0	4

BRIAN GIBBONS, C

e agent on Ju	ly 4, 2014.				
GP	G	Α	PTS	+/-	PIM
25	0	5	5	2	8
25	0	5	5	2	8
	GP 25	25 0	GP G A 25 0 5	GP G A PTS 25 0 5 5	GP G A PTS +/- 25 0 5 5 2

COLTON GILLIES, LW

Claimed off wa	aivers from M	innesota or	ո Jan. 14, 2	012.		
Year	GP	G	Α	PTS	+/-	PIM
2011-12	38	2	4	6	-4	25
2012-13	27	1	1	2	1	17
Total	65	3	5	8	-3	42

ALEXANDRE GIROUX. LW

~==/////	J J. J					
Signed as a fro	ee agent on Ju	ly 4, 2011.				
Year	GP	G	Α	PTS	+/-	PIM
2011-12	9	1	0	1	-2	8
Total	9	1	0	1	-2	8

CURTIS GLENCROSS, LW

Acquired with C Zenon Konopka and a seventh round pick in the 2007 Draft from Anaheim for RW Joe Motzko, C Mark Hartigan and a fourth round pick in the 2007 Draft on Jan. 26, 2007. Traded to Edmonton for D Dick Tarnstrom on Feb. 1, 2008.

Year	GP	G	Α	PTS	+/-	PIM
2006-07	9	1	0	1	-5	2
2007-08	36	6	6	12	3	25
Total	45	7	6	13	-2	27

STEVEN GOERTZEN, RW

Selected 225th overall in the 2002 Entry Draft.

Year	GP	G	Α	PTS	+/-	PIM
2005-06	39	0	0	0	-17	44
2006-07	7	0	0	0	0	10
Total	46	0	0	0	-17	54

CODY GOLOUBEF, D

Selected 37th overall in the 2008 Draft. Traded to Colorado for D Ryan Stanton on Nov. 28. 2016.

,						
Year	GP	G	Α	PTS	+/-	PIM
2011-12	1	0	0	0	1	0
2012-13	11	1	0	1	-3	0
2013-14	5	0	0	0	0	2
2014-15	36	0	9	9	12	19
2015-16	43	1	7	8	-3	20
Total	96	2	16	18	7	41

JEAN-LUC GRAND-PIERRE, D

Acquired from Buffalo with RW Matt Davidson, a fifth round pick in the 2000 Draft and fifth round pick in the 2001 Draft for past considerations on June 23, 2000. Claimed off waivers by Atlanta on Dec. 31, 2003.

Year	GP	G	Α	PTS	+/-	PIM
2000-01	64	1	4	5	-6	73
2001-02	81	2	6	8	-28	90
2002-03	41	1	0	1	-6	64
2003-04	16	0	0	0	-3	12
Total	202	4	10	14	-43	239

CHRIS GRATTON, C

 Claimed off waivers from Tampa Bay on Feb. 21, 2009.

 Year
 GP
 G
 A
 PTS
 +/ PIM

 2008-09
 6
 0
 1
 1
 2
 2

 Total
 6
 0
 1
 1
 2
 2

NATE GUENIN, D

Signed as a free agent on July 2, 2010. Traded to Anaheim for C Trevor Smith on Jan. 4, 2011.

4, 2011.						
Year	GP	G	Α	PTS	+/-	PIM
2010-11	3	0	0	0	-3	2
Total	3	0	0	0	-3	2



		Δ			

Claimed off wa	ivers from M	ontreal on	Nov. 29, 20	05.		
Year	GP	G	Α	PTS	+/-	PIM
2005-06	55	2	15	17	13	43
2006-07	80	9	25	34	-19	69
2007-08	78	8	24	32	-7	25
Total	213	19	64	83	-13	137

MARKUS HANNIKAINEN, LW

Signed as a fro	ee agent on Ap	r. 20, 2015				
Year	GP	G	Α	PTS	+/-	PIM
2015-16	4	0	0	0	-2	0
2016-17	10	1	1	2	0	6
Total	14	1	1	2	-2	6

BRETT HARKINS, C

Signed as a fre	e agent on Ma	ay 29, 2001.				
Year	GP	G	Α	PTS	+/-	PIM
2001-02	25	2	12	14	-5	8
Total	25	2	12	14	-5	8

SCOTT HARRINGTON, D

Acquired from Toronto along with a conditional draft pick in for LW Kerby Rychel on June 25, 2016.

Year	GP	G	Α	PTS	+/-	PIM
2016-17	22	1	2	3	3	10
Total	22	1	2	3	3	10

MARK HARTIGAN, C

Signed as a free agent on July 16, 2003. Traded to Anaheim with RW Joe Motzko and a fourth round pick in the 2007 Draft for C Zenon Konopka and a seventh round pick in the 2007 Draft on Jan. 26, 2007.

Year	GP	G	Α	PTS	+/-	PIM
2003-04	9	1	3	4	-2	6
2005-06	33	9	3	12	-1	22
2006-07	6	1	2	3	2	2
Total	48	11	8	19	-1	30

SCOTT HARTNELL, LW

Acquired from Philadelphia for LW R.J Umberger and a fourth round pick in the 2015 Draft on June 23, 2014. Bought out on June 29, 2017.

Di ait on sanc	20, 20 17. Dou	giil out oii 3	unc 27, 20	17.		
Year	GP	G	Α	PTS	+/-	PIM
2014-15	77	28	32	60	1	100
2015-16	79	23	26	49	-11	112
2016-17	78	13	24	37	14	63
Total	234	64	82	146	4	275

STEVE HEINZE, RW

Selected in the Expansion Draft on June 23, 2000. Traded to Buffalo for a third round pick in the 2001 Draft on Mar. 13, 2001.

Year	GP	G	Α	PTS	+/-	PIM
2000-01	65	22	20	42	-19	38
Total	65	22	20	42	-19	38

JAN HEJDA, D

Signed as a fre	ee agent on Ju	ly 5, 2007.				
Year	GP	G	Α	PTS	+/-	PIM
2007-08	81	0	13	13	20	61
2008-09	82	3	18	21	23	38
2009-10	62	3	10	13	-14	36
2010-11	77	5	15	20	-6	28
Total	302	11	56	67	23	163

JAMIE HEWARD, D

Claimed off wa	aivers from N	Y Islanders	on May 26	, 2000.		
Year	GP	G	Α	PTS	+/-	PIM
2000-01	69	11	16	27	3	33
2001-02	28	1	2	3	-9	7
Total	97	12	18	30	-6	40

NICK HOLDEN, D

Signed as a fre	ee agent on Ma	ar. 28, 2008	l.			
Year	GP	G	Α	PTS	+/-	PIM
2010-11	5	0	0	0	0	0
2012-13	2	0	0	0	1	0
Total	7	0	0	0	1	0

BRIAN HOLZINGER, C

Acquired from	Pittsburgh fo	r C Lasse F	Pirjeta on N	1ar. 9, 2004.		
Year	GP	G	Α	PTS	+/-	PIM
2003-04	13	1	0	1	-4	2
Total	13	1	0	1	-4	2

NATHAN HORTON, RW

Signed as a free agent on July 5, 2013. Traded to Toronto for RW David Clarkson on Feb. 26, 2015.

Year	GP	G	Α	PTS	+/-	PIM
2013-14	35	4	14	18	-3	24
Total	35	4	14	18	-3	24

JAN HRDINA, C

Jigiicu as a ii c	e ayeni on Ai	ig. 10, 2003	٠.			
Year	GP	G	Α	PTS	+/-	PIM
2005-06	75	10	23	33	-8	78
Total	75	10	23	33	-8	78

CALE HULSE, D

Acquired from Phoenix with LW Jason Chimera and C Michael Rupp for LW Geoff Sanderson and RW Tim Jackman on Oct. 8, 2005. Traded to Calgary for LW Cam Severson on Feb. 28, 2006.

Year	GP	G	Α	PTS	+/-	PIM
2005-06	27	0	3	3	-9	43
Total	27	0	3	3	-9	43

SHAWN HUNWICK, G

Signed as a fre	ee agent on Ma	ar. 29, 2012				
Year	GP	G	Α	PTS	+/-	PIM
2011-12	1	0	0	0		0
Total	1	0	0	0		0

KRISTIAN HUSELIUS, LW

Signed as a fre	e agent on Ju	ly 2, 2008.				
Year	GP	G	Α	PTS	+/-	PIM
2008-09	74	21	35	56	1	44
2009-10	74	23	40	63	-4	36
2010-11	39	14	9	23	-17	10
2011-12	2	0	0	0	-2	2
Total	189	58	84	142	-22	92



HANNES HYVONEN, RW

Claimed off waivers from Florida on Oct. 5, 2002. PTS **1**/-GP

Year	GP	G	Α	PTS	+/-	PIM
2002-03	36	4	5	9	-11	22
Total	36	4	5	9	-11	22

TIM JACKMAN, RW

Selected 38th overall in the 2001 Draft. Traded to Phoenix with LW Geoff Sanderson for LW Jason Chimera, C Michael Rupp and D Cale Hulse on Oct. 8, 2005.

Year	GP	G	Α	PTS	+/-	PIM
2003-04	19	1	2	3	-7	16
Total	19	1	2	3	-7	16

BOONE JENNER, LW

Selected 37th	overall in the	2011 Draft.				
Year	GP	G	Α	PTS	+/-	PIM
2013-14	72	16	13	29	6	45
2014-15	31	9	8	17	-5	12
2015-16	82	30	19	49	-15	77
2016-17	82	18	16	34	14	52
Total	267	73	56	129	0	186

RYAN JOHANSEN, C

Selected fourth overall in the 2010 Draft. Traded to Nashville for D Seth Jones on Jan. 6, 2016.

Year	GP	G	Α	PTS	+/-	PIM
2011-12	67	9	12	21	-2	4
2012-13	40	5	7	12	-7	12
2013-14	82	33	30	63	3	43
2014-15	82	26	45	71	-6	40
2015-16	38	6	20	26	-4	25
Total	309	79	114	193	-16	144

AARON JOHNSON, D

Selected 85th	overall in the	2001 Draft	. Signed as	a free agen	t on July 5,	2012.
Year	GP	G	A	PTS	+/-	PIM
2003-04	29	2	6	8	-2	32
2005-06	26	2	6	8	9	23
2006-07	61	3	7	10	-9	38
2011-12	56	3	13	16	-12	26
Total	172	10	32	42	-14	119

JACK JOHNSON, D

Acquired from Los Angeles with a first round pick in the 2013 Draft for Jeff Carter on Feb. 23, 2012.

Year	GP	G	Α	PTS	+/-	PIM
2011-12	21	4	10	14	5	15
2012-13	44	5	14	19	-5	12
2013-14	82	5	28	33	-7	48
2014-15	79	8	32	40	-13	44
2015-16	60	6	8	14	-16	25
2016-17	82	5	18	23	23	32
Total	368	33	110	143	-13	176

SETH JONES, D

Acquired from Nashville for C Ryan Johansen on Jan. 6, 2016. Year GP G A PTS

rear	GP	G	A	PIS	+/-	PIM
2015-16	41	2	18	20	-9	12
2016-17	75	12	30	42	6	24
Total	116	14	48	62	-3	36

ANDREW JOUDREY, C

Signed as a free agent on July 1 2011

Signed as a m	se agent on sa	., 2011.				
Year	GP	G	Α	PTS	+/-	PIM
2011-12	1	0	0	0	0	0
Total	1	0	0	0	0	0

MILAN JURCINA, D

Acquired from Washington with LW Chris Clark for LW Jason Chimera on Dec. 28, 2009. Traded to Washington for a conditional sixth round pick in the 2010 Draft on Mar. 3, 2010.

Year	GP	G	Α	PTS	+/-	PIM
2009-10	17	1	2	3	2	10
Total	17	1	2	3	2	10

TOMI KALLIO, RW

Acquired from Atlanta with D Pauli Levokari for RW Chris Nielsen and D Petteri Nummelin on Dec. 2, 2002. Claimed off waivers by Philadelphia on Jan. 1, 2003. Year GP G A PTS +/- PIM

Year	GP	G	Α	PTS	+/-	PII
2002-03	12	1	2	3	-7	8
Total	12	1	2	3	-7	8

TOMAS KANA, C

Acquired from St. Louis with D Brandon Bell for LW Pascal Pelletier on Dec. 8, 2009.									
Year	GP	G	Α	PTS	+/-	PIM			
2009-10	6	0	2	2	2	2			
Total	6	0	2	2	2	2			

WILLIAM KARLSSON, C

Acquired from Anaheim with LW Rene Bourque and a second round pick in the 2015 Draft for D James Wisniewski and a third round pick in the 2015 Draft on Mar. 2, 2015. Selected in the Expansion Draft by Vegas on June 21, 2017.

Year	GP	G	A	PTS	+/-	PIM
2014-15	3	1	1	2	2	0
2015-16	81	9	11	20	-9	6
2016-17	81	6	19	25	10	10
Total	165	16	31	47	3	16

ROSTISLAV KLESLA, D

Selected fourth overall in the 2000 Draft. Traded to Phoenix with C Dane Byers for LW Scottie Upshall and D Sami Lepisto on Feb. 28, 2011.

Year	GP	G	Α	PTS	+/-	PIM
2000-01	8	2	0	2	-1	6
2001-02	75	8	8	16	-6	74
2002-03	72	2	14	16	-22	71
2003-04	47	2	11	13	-16	27
2005-06	51	6	13	19	-4	75
2006-07	75	9	13	22	-13	105
2007-08	82	6	12	18	7	60
2008-09	34	1	8	9	2	38
2009-10	26	2	6	8	-7	26
2010-11	45	3	7	10	10	26
Total	515	41	92	133	-30	508



ESPEN KNUTSEN, C

Acquired from Anaheim for a fourth round pick in the 2001 Draft on May 25, 2000. Bought out on Dec. 16, 2003.

Year	GP	G	Α	PTS	+/-	PIM
2000-01	66	11	42	53	-3	30
2001-02	77	11	31	42	-28	47
2002-03	31	5	4	9	-15	20
2003-04	14	0	4	4	-5	2
Total	188	27	81	108	-51	99

CHAD KOLARIK, C

Acquired from Phoenix for LW Alexandre Picard on Mar. 3, 2010.										
Year	GP	.vv Alexaniu	A A	PTS	+/-	PIM				
	GP.	9	A	FIS	.,	FIM				
2009-10	2	Ü	Ü	Ü	-1	U				
Total	2	0	0	0	-1	0				

ZENITH KOMARNISKI, D

Acquired from	vancouver to	r C Sean Pr	onger on t	JCt. 3U, ZUU3		
Year	GP	G	Α	PTS	+/-	PIM
2003-04	2	0	0	0	0	0
Total	2	n	n	n	n	n

ZENON KONOPKA, C

Acquired from Anaheim with LW Curtis Glencross and a seventh round pick in the 2007 Draft for C Mark Hartigan, RW Joe Motzko and a fourth round pick in the 2007 Draft on Jan. 26, 2007.

Year	GP	G	Α	PTS	+/-	PIM
2006-07	6	0	0	0	-2	20
2007-08	3	0	0	0	0	15
Total	9	0	0	0	-2	35

LAURI KORPIKOSKI, LW

Acquired from D	allas for D L	Jillon Heath	ierington d	on Mar. 1, 2017.	
		_			

Year	GP	G	Å	PTS	+/-	PIM
2016-17	9	0	0	0	0	0
Total	9	0	0	0	0	0

JOONAS KORPI Selected 62nd of		2012 Draft					JORDAN LEOPOL Acquired from St.		a fifth rour	nd nick in	the 2016 D	raft on No	v 15 2014
Year	GP	G	Α	PTS	+/-	PIM	Traded to Minneso						
2015-16 2016-17	31 14	0 0	0 0	0 0		2 0	2, 2015.	O.D.	•		DTC	. 1	DIM
Total	45	0	0	0		2	Year 2014-15	GP 18	G 1	A 2	PTS 3	+/- -7	PIM 9
							Total	18	1	2	3	-7	9
ROBERT KRON Selected in the		raft on Jun	e 23 2000				SAMI LEPISTO, D	1					
Year	GP	G	Α	PTS	+/-	PIM	Acquired with LW		shall from	Phoenix f	for D Rostis	lav Klesla	and C Dane
2000-01 2001-02	59 59	8 4	11 11	19 15	4 -14	10 4	Byers on Feb. 28,		•		DTC	. 1	DIM
Total	118	12	22	34	-14 -10	14	Year 2010-11	GP 19	G 0	A 5	PTS 5	+/- 3	PIM 18
							Total	19	0	5	5	3	18
TOMAS KUBAL Selected 135th		N8 Draft					MARK LETESTU,	C					
Year	GP	G	Α	PTS	+/-	PIM	Acquired from Pit		r a fourth ro	und pick	in the 2012 [raft on No	v. 8, 2011.
2010-11 2011-12	4 8	0 1	2 1	2 2	-3 -3	0 6	Year	GP	G	A	PTS	+/-	PIM
Total	12	1	3	4	-6	6	2011-12 2012-13	51 46	11 13	13 14	24 27	-3 7	6 10
ED ANTIGEK KI	IOEDA D						2013-14	82	12	22	34	+1	20
FRANTISEK KU Signed as a free		lv 7. 2000.	Traded to I	Pittsburgh fo	or a sixth r	ound pick in	2014-15 Total	54 233	7 43	6 55	13 98	-9 -4	0 36
the 2001 Draft o	on Mar. 13, 20	001.		•		•	Total	233	43	33	70	-4	30
Year 2000-01	GP 48	G 2	A 5	PTS 7	+/- -5	PIM 12	TREVOR LETOWS						
Total	48	2	5	7	-5	12	Signed as a free a	gent on Jul GP	ly 3, 2003. G	Α	PTS	+/-	PIM
DEANIZIKAN							2003-04	73	15	17	32	-12	16
DEAN KUKAN, I Signed as a free		ne 1. 2015.					2005-06	81 154	10 25	18 36	28 60	-2 -14	36 52
Year	GP	G	A	PTS	+/-	PIM	Total	134	25	30	00	-14	52
2015-16 Total	8 8	0 0	0 0	0 0	9 9	0 0	JOAKIM LINDST						
Totat	· ·	Ü	Ü	Ü	,	U	Selected 41st ove pick on July 15, 20		2002 Draft.	Traded t	o Anaheim i	for a condi	itional draft
JEAN-FRANCO			D. b	N	0.0000		Year	GP	G	Α	PTS	+/-	PIM
Acquired from t	ne NY Kange GP	G G	rt Koberts A	SSON ON NOV. PTS	9, 2000. +/-	PIM	2005-06	3	0 1	0	0	0	0
2001-02	3	0	0	0		0	2006-07 2007-08	9 25	3	0 4	1 7	-3 0	4 14
2002-03 Total	11 14	0 0	0	0 0		2 2	Total	37	4	4	8	-3	18
		·	·	·	•••	-	DAVID LING, RW						
SCOTT LACHA Signed as a free		lv / 2002					Signed as a free a	gent on Jul	y 7, 2001.				
Year	GP	G G	Α	PTS	+/-	PIM	Year 2001-02	GP 5	G 0	A 0	PTS 0	+/-	PIM 7
2002-03	61	0	1	1	-20	46	2001-02	35	3	2	5	-1 -6	, 86
2003-04 Total	77 138	0 0	4 5	4 5	-23 -43	44 90	2003-04	50	1	2	3	-3	98
						,,,	Total	90	4	4	8	-10	191
DAN LACOSTA Selected 93rd o		200/ Draft					CRAIG MACDONA	ALD, C					
Year	GP	G	Α	PTS	+/-	PIM	Signed as a free a	•	ly 14, 2008.			,	B11.4
2007-08	1	0 0	0	0		0 0	Year 2008-09	GP 8	G 1	A 1	PTS 2	+/- 1	PIM 0
2008-09 Total	3 4	0	0 0	0 0		0	Total	8	1	1	2	1	Ö
	_						DEREK MACKEN	71E C					
Signed as a free		n 19 2012					Signed as a free a		y 11, 2007.				
Year	GP	G	Α	PTS	+/-	PIM	Year	GP	G	A	PTS	+/-	PIM
2011-12 Total	30 30	1 1	3 3	4 4	-1 -1	14 14	2007-08 2008-09	17 1	2 0	0 0	2 0	-2 -1	8 2
iotat	30	1	3	4	-1	14	2009-10	18	1	3	4	3	0
PASCAL LECLA							2010-11	63	9 7	14 7	23	14	22 40
Selected eighth in the 2009 Draf					th a secon	d round pick	2011-12 2012-13	66 43	3	5	14 8	4 1	36
Year	GP	G	Α	PTS	+/-	PIM	2013-14	71	9	9	18	0	47
2003-04 2005-06	2 33	0 0	0 1	0 1		0 2	Total	279	31	38	69	+19	155
2006-07	33 24	0	0	0		2	DON MACLEAN,						
2007-08	54	0	2	2		2	Signed as a free a			A	DTC	. 1	DIM
2008-09 Total	12 101	0 0	1 4	1 4		0 6	Year 2003-04	GP 4	G 1	A 0	PTS 1	+/- -1	PIM 0
		Ü	7	7		·	Total	4	1	0	1	-1	Ö
DAVID LENEVE Signed as a free		ly 7 2010											
Year	e agent on Ju GP	G 7, 2010.	Α	PTS	+/-	PIM							
2010-11	1	0	0	0		0							
Total	1	0	0	0		0							

-TIME PLAYER REGISTER

MANNY MALH	OTRA. C					
Claimed off wa		allas on No	v. 21. 2003.			
Year	GP	G	Α	PTS	+/-	PIM
2003-04	56	12	13	25	-7	24
2005-06	58	10	21	31	1	41
2006-07	82	9	16	25	-8	76
2007-08	71	11	18	29	-3	34
2008-09	77	11	24	35	9	28
Total	344	53	92	145	-8	203
STEVE MALTA	IS, LW					
Signed as a fre	e agent on Oc	t. 6, 2000.				
Year	GP	G	Α	PTS	+/-	PIM
2000-01	26	0	3	3	-9	12
Total	26	0	3	3	-9	12
MIKE MANELU	JK, RW					
Signed as a fre	e agent on Au	ıg. 24, 2000).			
Year	GP	G	Α	PTS	+/-	PIM
2000-01	39	5	1	6	-11	33
Total	39	5	1	6	-11	33

PAUL MANNING, D

Acquired from Calgary for a fifth round pick in the 2001 Draft on June 24, 2001.								
Year	GP	G	Α	PTS	+/-	PIM		
2002-03	8	0	0	0	0	2		
Total	8	0	0	0	0	2		

TODD MARCHANT, C

Signed as a free agent on July 3, 2003. Claimed off waivers by Anaheim on Nov. 21,

Year	GP	G	Α	PTS	+/-	PIM
2003-04	77	9	25	34	-17	34
2005-06	18	3	6	9	-1	20
Total	95	12	31	43	-18	54

GRANT MARSHALL, RW

Acquired from Dallas for a second round pick in the 2003 Draft on Aug. 29, 2001. Traded to New Jersey for a conditional draft pick on Mar. 10, 2003.

Year	GP	G	Α	PTS	+/-	PIM
2001-02	81	15	18	33	-20	86
2002-03	66	8	20	28	-8	71
Total	147	23	38	61	-28	157

RADEK MARTINEK, D

Signed as a fre	e agent on Ju	ly 6, 2012.				
Year	GP	G	Α	PTS	+/-	PIM
2011-12	7	1	0	1	-3	0
Total	7	1	0	1	-3	0

STEVE MASON, G

 $Selected\,69 th\,overall\,in\,the\,2006\,Draft.\,Traded\,to\,Philadelphia\,for\,G\,Michael\,Leighton$ and a third round pick in the 2015 Draft on Apr. 3, 2013.

ana a tim a roa	na pien in the	LO IO DI GIO	. o., , , , p., o,	_0.0.		
Year	GP	G	A	PTS	+/-	PIM
2008-09	61	0	0	0		2
2009-10	58	0	2	2		2
2010-11	54	0	1	1		2
2011-12	46	0	2	2		2
2012-13	13	0	0	0		0
Total	232	0	5	5		8

GREG MAULD Selected 199th		e 2002 Draf	t.			
Year	GP	G	Α	PTS	+/-	PIM
2003-04	6	0	0	0	-2	4
Total	6	0	0	0	-2	4

MAKSIM MAYOROV, RW

Selected 94th o	verall in the	2007 Draft.				
Year	GP	G	Α	PTS	+/-	PIM
2008-09	3	0	0	0	0	0
2009-10	4	0	0	0	-1	0
2010-11	5	1	0	1	0	0
2011-12	10	1	1	2	-3	2
Total	22	2	1	3	-4	2

KENT MCDONELL, RW

Acquired from	Detroit for a	sixth round	l pick in the	2003 Draft	on Aug. 16	, 2000.
Year	GP	G	Α	PTS	+/-	PIM
2002-03	3	0	0	0	-1	0
2003-04	29	1	2	3	-7	36
Total	32	1	2	3	-8	36

CURTIS McELHINNEY, G

Acquired with a second round pick in the 2012 Draft and a fifth round pick in the 2013 Draft from Phoenix for Antoine Vermette on Feb. 22, 2012. Claimed off waivers by Toronto on Jan. 10, 2017.

Year	GP	G	Α	PTS	+/-	PIM
2013-14	28	0	1	1		0
2014-15	32	0	0	0		0
2015-16	18	0	0	0		0
2016-17	7	0	0	0		0
Total	85	0	1	1		0

MARC METHOT, D

Selected 200th overall in the 2003 Draft. Traded to Ottawa for LW Nick Foligno on

July 1, 2012.						
Year	GP	G	Α	PTS	+/-	PIM
2006-07	20	0	4	4	5	12
2007-08	9	0	0	0	-1	8
2008-09	66	4	13	17	7	55
2009-10	60	2	6	8	-8	51
2010-11	74	0	15	15	2	58
2011-12	46	1	6	7	-11	24
Total	275	7	44	51	-6	208

SONNY MILANO, LW

Year	GP	G	Α	PTS	+/-	PIM
2015-16	3	0	1	1	1	0
2016-17	4	0	0	0	-3	0
Total	7	n	1	1	-2	0

FREDRIK MODIN, LW

Acquired from Tampa Bay with G Fredrik Norrena for G Marc Denis on June 30, 2006. Traded to Los Angeles for a conditional seventh round pick in the 2010 Draft on Mar.

Year	GP	G	Α	PTS	+/-	PIM
2006-07	79	22	20	42	-3	50
2007-08	23	6	6	12	1	20
2008-09	50	9	16	25	2	28
2009-10	24	2	4	6	-6	12
Total	176	39	46	85	-6	110



GREG MOORE, C

Acquired from th	ne NY Island	lers for D D	ylan Reec	e on Mar. 1, 2	2010.
Vear	GP	G	٨	PTS	±/_

Year	GP	G	Α	PTS	+/-	PIM
2009-10	4	0	0	0	0	0
Total	4	0	0	0	0	0

Selected 21st overall in the 2009 Draft. Traded to the NY Rangers with C Derick Brassard, RW Derek Dorsett and a sixth round pick in the 2014 Draft for RW Marian Gaborik, D Steve Delisle and D Blake Parlett on Apr. 3, 2013.

Year	GP	G	Α	PTS	+/-	PIM
2010-11	2	0	0	0	0	0
2011-12	67	2	5	7	-23	8
2012-13	17	0	1	1	-5	2
Total	86	2	6	8	-28	10

		М			

Signed as a fre	e agent on Ju	ne 5, 2000.				
Year	GP	G	Α	PTS	+/-	PIM
2001-02	3	0	0	0	0	0
2003-04	2	1	1	2	-1	2
Total	5	1	1	2	-1	2

ETHAN MOREAU, LW

Claimed off waivers	from Edmonton on Jur	ne 30 2010

Year	GP	G	Α	PTS	+/-	PIM
2010-11	37	1	5	6	-9	24
Total	37	1	5	6	-9	24

JEREMY MORIN, LW

Acquired from Chicago for D Tim Erixon on Dec. 14, 2014. Traded to Chicago with C Artem Anisimov, C Marko Dano, LW Corey Tropp and a fourth round pick in the 2016 Draft for LW Brandon Saad, D Michael Paliotta and C Alex Broadhurst on June 30, 2015.

Year	GP	G	Α	PTS	+/-	PIM
2014-15	28	2	4	6	1	13
Total	28	2	4	6	1	13

JOE MOTZKO, RW

Signed as a free agent on May 15, 2003. Traded to Anaheim with C Mark Hartigan and a fourth round pick in the 2007 Draft for C Zenon Konopka and a conditional seventh round pick in the 2007 Draft on Jan. 26, 2007.

Year	GP	G	Α	PTS	+/-	PIM
2003-04	2	0	0	0	0	0
2005-06	2	0	0	0	-2	0
2006-07	7	1	0	1	0	0
Total	11	1	0	1	-2	0

ANDREW MURRAY, C

Selected 242n	d overall in th	e 2001 Dra	ft.			
Year	GP	G	Α	PTS	+/-	PIM
2007-08	39	6	4	10	0	12
2008-09	67	8	3	11	-6	10
2009-10	46	5	2	7	-6	6
2010-11	29	4	4	8	2	4
Total	181	23	13	36	-10	32

RYAN MURRAY, D

Selected secor	na overall in ti	ne Zu i Z Dri	art.			
Year	GP	G	Α	PTS	+/-	PIM
2013-14	66	4	17	21	4	10
2014-15	12	1	2	3	1	8
2015-16	82	4	21	25	-10	40
2016-17	60	2	9	11	3	24
Total	220	11	49	60	-2	82

RICK NASH, LW

Selected first overall in the 2002 Draft. Traded to the NY Rangers with D Steve Delisle and a conditional third round pick for C Brandon Dubinsky, C Artem Anisimov, D Tim Erixon and a first round pick in the 2013 draft on July 23, 2012.

Year	GP	G	Α	PTS	+/-	PIM
2002-03	74	17	22	39	-27	78
2003-04	80	41	16	57	-35	87
2005-06	54	31	23	54	5	51
2006-07	75	27	30	57	-8	73
2007-08	80	38	31	69	2	95
2008-09	78	40	39	79	11	52
2009-10	76	33	34	67	-2	58
2010-11	75	32	34	66	2	34
2011-12	82	30	29	59	-19	40
Total	674	289	258	547	-71	568

ANDREJ NEDOROST, C

Selected 286th	noverall in the	e 2000 Draf	t.			
Year	GP	G	Α	PTS	+/-	PIM
2001-02	7	0	2	2	-3	2
2002-03	12	0	1	1	-6	4
2003-04	9	2	0	2	0	6
Total	28	2	3	5	-9	12

CHRIS NIELSEN, RW

Acquired from the NY Islanders for fourth and ninth round picks in the 2000 Draft on May 11, 2000. Traded to Atlanta with the rights of D Petteri Nummelin for RW Tomi Kallio and D Pauli Levokari on Dec. 2, 2002.

Year	GP	G	Α	PTS	+/-	PIM
2000-01	29	4	5	9	4	4
2001-02	23	2	3	5	-3	4
Total	52	6	8	14	1	8

NIKITA NIKITIN. D

Acquired from St. Louis for D Kris Russell on Nov. 11, 2011. Traded to Edmonton for a fifth round pick in the 2014 Draft on June 25, 2014.

Year	GP	G	A	PTS	+/-	PIM
2011-12	54	7	25	32	-5	14
2012-13	38	3	6	9	2	17
2013-14	66	2	13	15	9	20
Total	158	12	44	56	6	51

FREDRIK NORRENA, G

FREDRIK NURF	KENA, G					
Acquired from T	ampa Bay wi	ith LW Fred	drik Modin i	for G Marc D	enis on Jui	ne 20, 2006.
Year	GP	G	Α	PTS	+/-	PIM
2006-07	55	0	0	0		6
2007-08	37	0	1	1		0
2008-09	8	0	0	0		0
Total	100	0	1	1		6

FILIP NOVAK, D

Signed as a fre	e agent on Au	ig. 8, 2006.				
Year	GP	G	Α	PTS	+/-	PIM
2006-07	6	0	0	0	1	2
Total	6	0	0	0	1	2

JIRI NOVOTNY, C

Signed as a fre	ee agent on Ju	ly 3, 2007.				
Year	GP	G	Α	PTS	+/-	PIM
2007-08	65	8	14	22	-10	24
2008-09	42	4	3	7	4	14
Total	107	12	17	29	-6	38

PETTERI NUMMELIN, D

Selected 133rd overall in the 2000 Draft. Traded to Atlanta with RW Chris Nielsen for RW Tomi Kallio and D Pauli Levokari on Dec. 2, 2002.

Year	GP	G	Α	PTS	+/-	PIM
2000-01	61	4	12	16	-11	10
Total	61	4	12	16	-11	10
MARKUS NUT	VAARA, D					

Selected 189th overall in the 2015 Draft.

Year	GP	G	Α	PTS	+/-	PIM
2016-17	61	4	12	16	-11	10
Total	61	4	12	16	-11	10

LYLE ODELEIN, D

Selected in the Expansion Draft on June 23, 2000. Signed on June 29, 2000. Traded to Chicago for D Jaroslav Spacek and a second round pick in the 2003 Draft on Mar.

17, 2002.						
Year	GP	G	Α	PTS	+/-	PIM
2000-01	81	3	14	17	-16	118
2001-02	65	2	14	16	-28	89
Total	146	5	28	33	-44	207

KRZYSZTOF OLIWA, LW

Acquired from New Jersey for third round pick in the 2001 Draft and future considerations on June 12, 2000. Traded to Pittsburgh for third round pick in the 2001 Draft on Jan. 14, 2001.

Year	GP	G	Α	PTS	+/-	PIM
2000-01	10	0	2	2	1	34
Total	10	0	2	2	1	34

NATHAN PAETSCH, D

Acquired from Buffalo with a second round pick in 2010 Draft for LW Raffi Torres on Mar. 3, 2010.

Year	GP	G	Α	PTS	+/-	PIM
2009-10	10	0	0	0	-5	6
Total	10	0	0	0	-5	6

ALL-TIME PLAYER REGISTER

SAMUEL PAHLSSON, C

Signed as a free agent on July 1, 2009. Traded to Vancouver for D Taylor Ellington and two fourth round picks in the 2012 Draft on Feb. 27, 2012.

Year	GP	G	Α	PTS	+/-	PIM
2009-10	79	3	13	16	-9	32
2010-11	82	7	13	20	-13	30
2011-12	61	2	9	11	-6	22
Total	222	12	35	47	-28	84



MICHAEL PALIOTTA, D

Acquired from Chicago with LW Brandon Saad and C Alex Broadhurst for C Artem Anisimov, C Marko Dano, LW Corey Tropp, LW Jeremy Morin and a fourth round pick in the 2016 NHL Draft on June 30, 2015.

Year	GP	Ġ	Α	PTS	+/-	PIM
2015-16	1	0	0	0	0	4
Total	1	0	0	0	0	4

MIKE PANDOLFO, LW

Rights acquired from Buffalo along with the 30th overall pick in the 2002 Draft for the 20th overall pick in the 2002 Draft on June 22, 2002. Signed on July 8, 2002.

Year	GP	G	Α	PTS	+/-	PIM
2003-04	3	0	0	0	-2	0
Total	3	0	0	0	-2	0

MICHAEL PECA, C

Signed as a free agent on Aug. 23, 2007.

	g							
Year	GP	G	Α	PTS	+/-	PIM		
2007-08	75	8	26	34	-1	64		
2008-09	71	4	18	22	-6	58		
Total	146	12	44	56	-7	122		

ALEXANDRE PICARD, LW

Selected eighth overall in the 2004 Draft. Traded to Phoenix for C Chad Kolarik on Mar. 3, 2010.

Year	GP	G	Α	PTS	+/-	PIM
2005-06	17	0	0	0	-2	14
2006-07	23	0	1	1	-3	6
2007-08	3	0	0	0	0	2
2008-09	15	0	1	1	-1	26
2009-10	9	0	0	0	-3	10
Total	67	0	2	2	-9	58

ADAM PINEAULT, RW

Selected 46th overall in the 2004 Draft. Traded to Chicago for RW Michael Blunden on Jan. 10, 2009.

Year	GP	G	Α	PTS	+/-	PIM
2007-08	3	0	0	0	-2	0
Total	3	0	0	0	-2	0

LASSE PIRJETA, LW

Selected 133rd overall in the 2002 Draft. Traded to Pittsburgh for C Brian Holzinger on Mar 9, 2004

011 Mai. 7, 2004	+.					
Year	GP	G	Α	PTS	+/-	PIM
2002-03	51	11	10	21	-4	12
2003-04	57	2	8	10	-6	20
Total	108	13	18	31	-10	32

GEOFF PLATT. C

Signed as a free agent on Nov. 25, 2005. Traded to Anaheim for D Clay Wilson and D

Adi oli itolile ol	11404. 15, 200	<i>/</i> .				
Year	GP	G	Α	PTS	+/-	PIM
2005-06	15	0	5	5	-4	16
2006-07	26	4	5	9	1	10
Total	41	4	10	14	-3	26

TOMAS POPPERLE, G

Selected 131st overall in the 2005 Draft. PTS **PIM** Year GP G 2006-07 2 0 0 ... 2 0 0 0 0 Total

SEAN PRONGER, C

Claimed off waivers from the NY Islanders on May 18, 2001. Traded to Vancouver for D Zenith Komarniski on Oct. 30, 2003.

Year	GP	G	Α	PTS	+/-	PIM
2001-02	26	3	1	4	-4	4
2002-03	78	7	6	13	-26	72
Total	104	10	7	17	-30	76

VINNY PROSPAL, LW

Signed as a free agent on July 23, 2011.

Year	GP	G	Α	PTS	+/-	PIM
2011-12	82	16	39	55	-11	36
2012-13	38	12	18	30	3	32
Total	130	28	57	85	-8	68

DALTON PROUT, D

Selected 154th overall in the 2010 Draft. Traded to New Jersey for D Kyle Quincey on Mar. 1, 2017.

Year	GP	G	Α	PTS	+/-	PIM
2011-12	5	0	0	0	1	0
2012-13	28	1	6	7	15	25
2013-14	49	2	4	6	-7	37
2014-15	63	0	8	8	-14	85
2015-16	64	3	6	9	-6	102
2016-17	15	0	3	3	4	14
Total	224	6	27	33	-7	263

MARTIN PRUSEK, G

Signed as a me	e agent on Au	ig. 4, 2005.				
Year	GP	G	Α	PTS	+/-	PIM
2005-06	9	0	0	0		0
Total	9	0	0	0		0

JAMIE PUSHOR, D

Selected in the Expansion Draft on June 23, 2000. Traded to Pittsburgh for a fourth round pick in the 2003 Draft on Mar. 15, 2002. Signed as a free agent on Dec. 10, 2003. Traded to the NY Rangers for an eighth round pick in the 2004 Draft on Jan. 23, 2004.

Year	ĞP	Ğ	A [']	PTS	+/-	PIM
2000-01	75	3	10	13	7	94
2001-02	61	0	6	6	-10	54
2003-04	7	0	0	0	-2	2
2005-06	4	1	2	3	1	0
Total	147	4	18	22	-4	150

KYLE QUINCEY, D

Acquired from	New Jersey to	or D Dalton	Prout on I	Mar. 1, 2017.		
Year	GP	G	Α	PTS	+/-	PIM
2016-17	20	2	1	3	0	12
Total	20	2	1	3	n	

DERON QUINT, D

Acquired from	i New Jersey i	or past con	isideration	s on June 23	5, ZUUU.	
Year	GP	G	Α	PTS	+/-	PIM
2000-01	57	7	16	23	-19	16
2001-02	75	7	18	25	-34	26
Total	132	14	34	48	-53	42

JOHN RAMAGE, D

Signed as a fre	ee agent on J	uly 3, 2015).			
Year	GP	G	Α	PTS	+/-	PIM
2015-16	1	0	0	0	-2	0
Totoal	1	0	0	0	-2	0

JEREMY REICH, LW

Year	GP	ay 17, 2000. G	Δ	PTS	+/-	PIM
2003-04	9	0	î	1	-3	20
Total	9	0	1	1	-3	20

ant on May 17 2000

LUKE RICHARDSON, D

Signed as a free agent on July 4, 2002. Traded to Toronto for a conditional pick on March 8, 2006.

Year	GP	G	Α	PTS	+/-	PIM
2002-03	82	0	13	13	-16	73
2003-04	64	1	5	6	-11	48
2005-06	44	1	6	7	-18	30
Total	190	2	24	26	-45	151



CRAIG RIVET, D

Claimed off wa	aivers from Bı	uffalo on Fe	eb. 26, 2011	l.		
Year	GP	G	Α	PTS	+/-	PIM
2010-11	14	1	0	1	-7	23
Total	14	1	0	1	-7	23

TODD ROHLOFF, D

Signed as a free agent on Sept. 5, 2003. Claimed off waivers by Washington on Jan. 9, 2004.

/, _						
Year	GP	G	Α	PTS	+/-	PIM
2003-04	24	0	2	2	-12	8
Total	24	0	2	2	-12	8

AARON ROME, D

Acquired with D Clay Wilson from Anaheim for C Geoff Platt on Nov. 15, 2007. GP Year G Α PTS +/-2007-08 17 2 1 -4 33 2008-09 0 0 25 33 Total

MATHIEU ROY, D

Signed as a fre	e agent on Ju	ly 14, 2009				
Year	GP	G	Α	PTS	+/-	PIM
2009-10	31	0	10	10	-2	17
Total	31	0	10	10	-2	17

MICHAEL RUPP. C

Acquired from Phoenix with LW Jason Chimera and D Cale Hulse for LW Geoff Sanderson and RW Tim Jackman on Oct. 8, 2005.

Year	GP	G	Α	PTS	+/-	PIM
2005-06	39	4	2	6	-3	58
Total	39	4	2	6	-3	58

KRIS RUSSELL, D

Selected 67th overall in the 2005 Draft. Traded to St. Louis for D Nikita Nikitin on Nov. 11, 2012.

Nov. 11, 2012.						
Year	GP	G	Α	PTS	+/-	PIM
2007-08	67	2	8	10	-12	14
2008-09	66	2	19	21	-10	28
2009-10	70	7	15	22	3	32
2010-11	73	5	18	23	-9	37
2011-12	12	2	1	3	-1	13
Total	288	18	61	79	-29	124

RYAN RUSSELL, LW

Acquired from	Montreal for	RW Mike B	lunden on	July 7, 2011.		
Year	GP	G	Α	PTS	+/-	PIM
2011-12	41	2	0	2	-7	2
Total	41	2	0	2	-7	2

KERBY RYCHEL. LW

Selected 19th overall in the 2013 Draft. Traded to Toronto for D Scott Harrington on June 25, 2016.

Year	GP	G	Α	PTS	+/-	PIM
2014-15	5	0	3	3	3	2
2015-16	32	2	7	9	5	15
Total	37	2	10	12	8	17

BRANDON SAAD, LW

Acquired from Chicago with D Michael Paliotta and C Alex Broadhurst for C Artem Anisimov, C Marko Dano, LW Corey Tropp, LW Jeremy Morin and a fourth round pick in the 2016 NHL Draft on June 30, 2015. Traded to Chicago with G Anton Forsberg and a fifth round selection in the 2018 NHL Draft for LW Artemi Panarin, LW Tyler Motte and a sixth round pick in the 2017 NHL Draft on June 23, 2017.

Year	GP	G	Α	PTS	+/-	PIM
2015-16	78	31	22	53	1	14
2016-17	82	24	29	53	23	8
Total	160	55	51	106	24	22

GEOFF SANDERSON, LW

Selected in the Expansion Draft on June 23, 2000. Traded to Vancouver for a third round pick in the 2004 Draft on Mar. 9, 2004. Claimed off waivers from Vancouver on June 28, 2004. Traded to Phoenix with RW Tim Jackman for LW Jason Chimera, C Michael Rupp and D Cale Hulse on Oct. 8, 2005.

Year	GP	G	Α	PTS	+/-	PIM
2000-01	68	30	26	56	4	46
2001-02	42	11	5	16	-15	12
2002-03	82	34	33	67	-4	34
2003-04	67	13	16	29	-9	34
2005-06	2	0	0	0	-1	0
Total	261	88	80	168	-25	126

CURTIS SANFORD, G

Year	GP	ry 1, ZUII.	٨	PTS	+/-	PIM
2011-12	36	0	Ô	0		0
Total	36	0	0	0		0

PETER SARNO, C

Signed as a free	e agent on Au	g. 22, 2005				
Year	GP	G	Α	PTS	+/-	PIM
2005-06	1	0	0	0	0	0
Total	1	0	0	0	0	0

DAVID SAVARD, D Selected 94th overall in the 2009 Draft.

Year	GP	G	Α	PTS	+/-	PIM
2011-12	31	2	8	10	0	16
2012-13	4	0	0	0	-3	0
2013-14	70	5	10	15	+2	28
2014-15	82	11	25	36	0	71
2015-16	65	4	21	25	-7	45
2016-17	74	6	17	23	33	44
Total	326	28	81	109	25	204

NICK SCHULTZ, D

Acquired from Edmonton in exchange for a fifth round pick in the 2014 NHL Draft on Mar. 5, 2014.

Year	GP	G	Α	PTS	+/-	PIM
2013-14	9	0	1	1	-2	4
Total	9	0	1	1	-2	4

DARREL SCOVILLE, D

Signed as a rre	e agent on Ju	ty 10, 2001.				
Year	GP	G	Α	PTS	+/-	PIM
2002-03	2	0	0	0	0	4
2003-04	8	0	1	1	-4	6
Total	10	0	1	1	-4	10

LUKAS SEDLAK, C

	, •					
Selected 158th	n overall in the	e 2011 NHL	Draft			
Year	GP	G	Α	PTS	+/-	PIM
2016-17	62	7	6	13	10	25
Total	62	7	6	13	10	25

ALL-TIME PLAYER REGISTER

AI E	VANDED	SELIVANOV	DIM

LLIVANOV,	. **				
e agent on No	v. 27, 2000				
GP	G	Α	PTS	+/-	PIM
59	8	11	19	-11	38
59	8	11	19	-11	38
	e agent on No GP 59	GP G 59 8	e agent on Nov. 27, 2000. GP G A 59 8 11	e agent on Nov. 27, 2000. GP G A PTS 59 8 11 19	e agent on Ńov. 27, 2000. GP G A PTS +/- 59 8 11 19 -11

SEAN SELMSER, LW

Signed as a fre	e agent on Al	ig. 3, 2000.				
Year	GP	G	Α	PTS	+/-	PIM
2000-01	1	0	0	0	0	5
Total	1	0	0	0	0	5

TOM SESTITO, LW

Selected 85th overall in the 2006 Draft. Traded to Philadelphia for RW Greg Moore and C Michael Chaput on Feb. 28, 2011.

Year	GP	G	Α	PTS	+/-	PIM
2007-08	1	0	0	0	0	17
2009-10	3	0	0	0	0	7
2010-11	9	2	2	4	-4	40
Total	13	2	2	4	-4	64

CAM SEVERSON, LW

Acquired from	Calgary for D	Cale Huls	e on Feb. 2	8, 2006.		
Year	GP	G	Α	PTS	+/-	PIM
2005-06	4	0	0	0	0	5
Total	4	0	0	0	0	5

JODY SHELLEY, LW

Signed as a free agent on Jan. 31, 2001. Traded to San Jose for a sixth round pick in the 2009 Draft on Jan. 29, 2008.

Year	GP	G	Α	PTS	+/-	PIM
2000-01	1	0	0	0	0	10
2001-02	52	3	3	6	1	206
2002-03	68	1	4	5	-5	249
2003-04	76	3	3	6	-10	228
2005-06	80	3	7	10	-4	163
2006-07	72	1	1	2	-6	125
2007-08	31	0	0	0	-2	44
Total	380	11	18	29	-26	1,025



MIKE SILLINGER, C

Signed as a free agent on July 7, 2001. Traded to Dallas with a second round draft pick in the 2004 Draft for D Darryl Sydor on July 22, 2003.

III tile 2004 Di e	iitioi D Daii)	t Sydol oli	July 22, 20	00.		
Year	GP	G	Α	PTS	+/-	PIM
2001-02	80	20	23	43	-35	54
2002-03	75	18	25	43	-21	52
Total	155	38	48	86	-56	106

BEN SIMON, C

Signed as a fre	e agent on Au	ıg. 11, 2005				
Year	GP	G	Α	PTS	+/-	PIM
2005-06	13	0	0	0	-4	4
Total	13	0	0	0	-4	4

JACK SKILLE, RW

Signed as a free agent on July 7, 2013. Claimed off waivers from NY Islanders on Oct. 5, 2017.

3, 2014.						
Year	GP	G	Α	PTS	+/-	PIM
2013-14	16	4	0	4	2	6
2014-15	45	6	2	8	-18	16
Total	61	10	2	12	-16	22

BLAKE SLOAN, RW

Claimed off waivers from Dallas on Mar. 13, 2001. Traded to Calgary for D Jamie Allison on Mar. 19, 2002.

/ tetison on mai	,,					
Year	GP	G	Α	PTS	+/-	PIM
2000-01	14	1	0	1	-2	13
2001-02	60	2	7	9	-18	46
Total	74	3	7	10	-20	59

JAROSLAV SPACEK, D

Acquired from Chicago with a second round pick in the 2003 Draft for D Lyle Odelein on Mar. 19, 2002.

Year	GP	G	Α	PTS	+/-	PIM
2001-02	14	2	3	5	-9	24
2002-03	81	9	36	45	-23	70
2003-04	58	5	17	22	-13	45
Total	153	16	56	72	-45	139

MARTIN SPANHEL, LW

Signed as a free agent on May 20, 2000

Signed as a me	e ayent on Ma	ay 30, 2000				
Year	GP	G	Α	PTS	+/-	PIM
2000-01	6	1	0	1	-1	2
2001-02	4	1	0	1	-2	2
Total	10	2	0	2	-3	4

ANTON STRALMAN, D

Acquired from	Calgary for a	third roun	d pick in th	e 2010 Draft	t on Sept. 2	8, 2009.
Year	GP	G	Α	PTS	+/-	PIM
2009-10	73	6	28	34	-17	37
2010-11	51	1	17	18	-11	22
Total	124	7	45	52	-28	59

FREDERIC ST-DENIS, D

Signed as a fre	ee agent on Ju	ly 7, 2013.				
Year	GP	G	Α	PTS	+/-	PIM
2014-15	4	0	1	1	-1	0
Total	4	0	1	1	-1	0

RADOSLAV SUCHY, D

Acquired from Phoenix with a sixth round pick in the 2005 Draft for a fourth round pick in the 2005 Draft.

Year	GP	G	Α	PTS	+/-	PIM
2005-06	79	1	7	8	-8	30
Total	79	1	7	8	-8	30

ALEXANDER SVITOV, C

Acquired from Tampa Bay along with a third round pick in the 2004 Draft for D Darryl Sydor and a fourth round pick in the 2004 Draft on Jan. 27, 2004.

Year	GP	G	Α	PTS	+/-	PIM		
2003-04	29	2	6	8	-8	16		
2006-07	76	7	11	18	-10	145		
Total	105	9	17	26	-18	161		

DARRYL SYDOR, D

Acquired from Dallas for Mike Sillinger and a second round pick in the 2004 Draft on July 22, 2003. Traded to Tampa Bay along with a fourth round pick in the 2004 Draft for C Alexander Svitov and a third round pick in the 2004 Draft on Jan. 27, 2004.

Year	GP	G	. A	PTS	+/-	PIM
2003-04	49	2	13	15	-19	26
Total	49	2	13	15	-19	26

DICK TARNSTROM, D

Acquired from Edmonton for LW Curtis Glencross on Feb. 1, 2008.

Year	GP	G	Α	PTS	+/-	PIM
2007-08	48	3	11	14	-11	52
Total	48	3	11	14	-11	52

MATTIAS TIMANDER, D

Selected in the Expansion Draft on June 23, 2000. Traded to NY Islanders for a fourth round pick in 2002 Draft on June 22, 2002.

GP	G	Α	PTS	+/-	PIM
76	2	9	11	-8	24
78	4	7	11	-34	44
154	6	16	22	-42	68
	76 78	76 2 78 4	76 2 9 78 4 7	76 2 9 11 78 4 7 11	76 2 9 11 -8 78 4 7 11 -34



OLE-KRISTIAN TOLLEFSEN, D

Selected 65th overall in the 2002 Draft. **PTS** PIM Year GP 2005-06 5 0 0 -2 2006-07 70 5 2 123 2 3 2007-08 51 2 2 4 111 2008-09 19 0 1 37 -7 Total 145 6 10 273



RAFFI TORRES, LW

Acquired from Edmonton for C Gilbert Brule on July 1, 2008. Traded to Buffalo for D Nathan Paetsch and a second round pick in the 2010 Draft on Mar. 3, 2010.

Year	GP	G	Α	PTS	+/-	PIM		
2008-09	51	12	8	20	-4	23		
2009-10	60	19	12	31	-8	32		
Total	111	31	20	51	-12	55		

COREY TROPP, RW

Claimed off waivers from Buffalo on Nov. 28, 2013. Traded to Chicago with C Artem Anisimov, C Marko Dano, LW Jeremy Morin and a fourth round pick in the 2016 Draft for LW Brandon Saad, D Michael Paliotta and C Alex Broadhurst on June 30, 2015.

Year	GP	G	Α	PTS	+/-	PIM
2013-14	44	2	8	10	11	37
2014-15	61	1	7	8	-14	76
Total	105	3	15	18	-3	113

RON TUGNUTT, G

Signed as a free agent on July 4, 2000. Traded to Dallas with a second round pick in the 2002 Draft for a first round pick in the 2002 Draft on June 17, 2002.

Year	GP	Ġ	Α	PTS	+/-	PIM
2000-01	53	0	1	1		2
2001-02	44	0	1	1		0
Total	97	0	2	2		2

T.J. TYNAN, C

C 1 1 1///		0044 NULL P				
Selected 66th	overall in the	ZUTT NHL L	Jraft.			
Year	GP	G	Α	PTS	+/-	PIM
2016-17	3	0	0	0	-1	0
Total	3	0	0	0	-1	0

DANA TYRELL, C

Acquired from Tampa Bay with D Matt Taormina for LW Jonathan Marchessault and LW Dalton Smith on Mar. 3, 2014.

Year	GP	G	Α	PTS	+/-	PIM
2014-15	3	0	0	0	-1	0
Total	3	0	0	0	-1	0

FEDOR TYUTIN, D

Acquired with D Christian Backman from the NY Rangers for RW Nikolai Zherdev and RW Dan Fritsche on July 2, 2008, Rought out on June 29, 2016

and IVV Dan in	tacine on aut	7 Z, Z000. L	ougni oui i	/// Julie 2/, /	2010.	
Year	GP	G	Α	PTS	+/-	PIM
2008-09	82	9	25	34	1	81
2009-10	80	6	26	32	-7	49
2010-11	80	7	20	27	-12	32
2011-12	66	5	21	26	-21	49
2012-13	48	4	18	22	9	28
2013-14	69	4	22	26	6	44
2014-15	67	3	12	15	8	40
2015-16	61	1	2	3	-6	28
Total	553	39	146	185	-22	351

R.J. UMBERGER, C

Acquired with a fourth round pick in the 2008 Draft from Philadelphia for a first round pick and a third round pick in the 2008 Draft on June 20, 2008. Traded with a fourth round pick in the 2015 Draft to Philadelphia for LW Scott Hartnell on June 23, 2014.

Year	GP	G	Α	PTS	+/-	PIM
2008-09	82	26	20	46	-10	53
2009-10	82	23	32	55	-16	40
2010-11	82	25	32	57	3	38
2011-12	77	20	20	40	-10	27
2012-13	48	8	10	18	3	16
2013-14	74	18	16	34	-3	26
Total	446	120	130	250	-27	200

SCOTTIE UPSHALL, RW

Acquired with D Sami Lepisto from Phoenix for D Rostislav Klesla and C Dane Byers on Feb. 28, 2011.

Year	GP	G	Α	PTS	+/-	PIM
2010-11	21	6	1	7	-12	10
Total	21	6	1	7	-12	10

DARREN VAN IMPE, D

Signed as a me	e ageni on Ja	11. 20, 2003				
Year	GP	G	Α	PTS	+/-	PIM
2002-03	14	1	1	2	-6	10
Total	14	1	1	2	-6	10

ANTOINE VERMETTE, C

Acquired from Ottawa for G Pascal Leclaire and a second round pick in the 2009 Draft on Mar. 4, 2009. Traded to Phoenix for G Curtis McElhinney, a second round pick in 2012 and a conditional fifth round pick in 2013 on Feb. 22, 2012.

Year	GP	G	Α	PTS	+/-	PIM
2008-09	17	7	6	13	5	8
2009-10	82	27	38	65	2	32
2010-11	82	19	28	47	0	60
2011-12	60	8	19	27	-17	12
Total	241	61	91	152	-10	112

JAKUB VORACEK, RW

Selected seventh overall in the 2006 Draft. Traded to Philadelphia with a first round pick and a third round pick in the 2011 Draft for C Jeff Carter on June 22, 2007.

Year	GP	G	Α	PTS	+/-	PIM
2008-09	80	9	29	38	11	44
2009-10	81	16	34	50	-7	26
2010-11	80	14	32	46	-3	26
Total	241	39	95	134	1	96

DAVID VYBORNY, RW

Signed as a free agent on June 8, 2000. **PTS PIM** GP Year G -9 2000-01 79 13 19 32 22 2001-02 75 13 18 31 -14 6 79 12 2002-03 20 26 46 16 2003-04 82 22 31 53 -26 40 2005-06 80 22 -9 43 50 65 2006-07 82 16 48 64 6 60 2007-08 66 7 19 26 -8 34

113

DERRICK WALSER, D

Total

543

Signed as a free agent on Sept. 17, 2001. Traded to Carolina with a fourth round pick in the 2006 Draft for a fourth round pick in the 2005 Draft on July 30, 2005. Acquired from Carolina for D Mark Flood on Nov. 29, 2006.

204

317

-48

228

Year	GP	G	Α	PTS	+/-	PIM
2001-02	2	1	0	1	-2	0
2002-03	53	4	13	17	-9	34
2003-04	27	1	8	9	-6	22
2006-07	9	2	0	2	-1	0
Total	91	8	21	29	-18	56

ALEXANDER WENNBERG, C

Selected 14th	overall in the	2013 Draft.				
Year	GP	G	Α	PTS	+/-	PIM
2014-15	68	4	16	20	-19	22
2015-16	69	8	32	40	-1	2
2016-17	80	13	46	59	9	21
Total	217	25	94	119	-11	45

ZACH WERENSKI, D

Selected eighti	n overall in th	ie Zu 15 Dra	ITT.			
Year	GP	G	Α	PTS	+/-	PIM
2016-17	78	11	36	47	36	47
Total	78	11	36	47	36	47

DUVIE WESTCOTT, D

Signed as a fre	e agent on Ma	ay 10, 2001				
Year	GP	G	Α	PTS	+/-	PIM
2001-02	4	0	0	0	-2	2
2002-03	39	0	7	7	-3	77
2003-04	34	0	7	7	-15	39
2005-06	78	6	22	28	1	133
2006-07	23	4	6	10	-13	18
2007-08	23	1	3	4	-10	30
Total	211	11	45	56	-42	299

KYLE WILSON, C

Signed as a fre	e agent on Ju	ly 2, 2010.				
Year	GP	G	Α	PTS	+/-	PIM
2010-11	32	4	7	11	-3	12
Total	32	4	7	11	-3	12

RAY WHITNEY, LW

Acquired from Florida with future considerations for C Kevyn Adams and a fourth round pick in the 2001 Draft on Mar. 13, 2001.

Year	GP	G	Α	PTS	+/-	PIM
2000-01	3	0	3	3	-1	2
2001-02	67	21	40	61	-22	12
2002-03	81	24	52	76	-26	22
Total	151	45	95	140	-49	36

JASON WILLIAMS, C

Acquired from Atlanta for D Clay Wilson and a sixth round pick in the 2009 Draft on Jan. 14, 2009.

Year	GP	G	Α	PTS	+/-	PIM
2008-09	39	12	17	29	5	16
Total	39	12	17	29	5	16

CLAY WILSON, D

Acquired with D Aaron Rome from Anaheim for C Geoff Platt on Nov. 15, 2007. Traded to Atlanta with a sixth round pick in the 2009 Draft in exchange for C Jason Williams on Jan. 14, 2009.

Year	GP	G	Α	PTS	+/-	PIM
2007-08	7	1	1	2	3	2
2008-09	5	0	1	1	-2	0
Total	12	1	2	3	1	2

JAMES WISNIEWSKI, D

Rights acquired from Montreal for a fifth round pick in the 2012 Draft on June 29, 2011. Signed on July 1, 2011. Traded to Anaheim with a third round pick in the 2015 Draft for LW Rene Bourque, C William Karlsson and a second round pick in the 2015 Draft on Mar. 2, 2015.

GP	G	Α	PTS	+/-	PIM
48	6	21	27	-13	37
30	5	9	14	-1	15
75	7	44	51	0	61
56	8	21	29	-10	34
209	26	95	121	-24	147
	48 30 75 56	48 6 30 5 75 7 56 8	48 6 21 30 5 9 75 7 44 56 8 21	48 6 21 27 30 5 9 14 75 7 44 51 56 8 21 29	48 6 21 27 -13 30 5 9 14 -1 75 7 44 51 0 56 8 21 29 -10

TYLER WRIGHT, C

Selected in the Expansion Draft on June 23, 2000. Traded to Anaheim with D Francois Beauchemin for C Sergei Fedorov and a fifth round pick in the 2006 Draft on Nov. 15, 2005

2005.						
Year	GP	G	Α	PTS	+/-	PIM
2000-01	76	16	16	32	-9	140
2001-02	77	13	11	24	-40	100
2002-03	70	19	11	30	-25	113
2003-04	68	9	9	18	-19	63
2005-06	18	0	4	4	-3	20
Total	309	57	51	108	-96	436

MIKE YORK, C

Signed as a free agent on July 25, 2008.										
Year	GP	G	Α	PTS	+/-	PIM				
2008-09	1	0	0	0	0	0				
Total	1	0	n	Ο	n	Λ				

NIKOLAI ZHERDEV, RW

Selected fourth overall in the 2003 Draft. Traded to the NY Rangers with RW Dan Fritsche for D Fedor Tyutin and D Christian Backman on July 2, 2008.

Trische for Breadi Tyatin and Boll Istian Backman on Saty 2, 2000.								
Year	GP	G	Α	PTS	+/-	PIM		
2003-04	57	13	21	34	-11	54		
2005-06	73	27	27	54	-13	50		
2006-07	71	10	22	32	-19	26		
2007-08	82	26	35	61	-9	34		
Total	283	76	105	181	-33	164		



GOALTENDERS

SERGEI BOBROVSKY

Acquired from Philadelphia in exchange for second and fourth round picks in the 2012 Draft and a fourth round pick in the 2013 Draft on June 22, 2012.

Di ait anu a ioui tii iounu pick iii the 2013 Di ait on June 22, 2012.										
Year	GP	MIN	W	L	OT	S0	GA	SV	GAA	SV%
2012-13	38	2,219	21	11	6	4	74	1,010	2.00	.932
2013-14	58	3,299	32	20	5	5	131	1,568	2.38	.923
2014-15	51	2,994	30	17	3	2	134	1,498	2.69	.918
2015-16	37	2,116	15	19	1	1	97	952	2.75	.908
2016-17	63	3,708	41	17	5	7	127	1,727	2.06	.931
Total	247	14,336	139	84	20	19	563	6,755	2.36	.923

BRIAN BOUCHER

Claimed off waivers from Chicago on Feb. 27, 2007.											
Year	GP	MIN	W	L	OT.	S0	GA	SV	GAA	SV%	
2006-07	18	969	2	11	3	1	54	402	3.34	.882	
Total	18	969	2	11	3	1	54	402	3.34	.882	

FRED BRATHWAITE

Signed as a free agent on June 2, 2003.

Year	GP o	MIN	W	L	OT	S0	GA	SV	GAA	SV%
2003-04	21	1,050	4	11	1	0	59	574	3.37	.897
Total	21	1,050	4	11	1	0	59	574	3.37	.897

TY CONKLIN

Signed as a free agent on July 6, 2007. Traded to Buffalo for a fifth round pick in the 2007 Draft on Feb. 27.

Year	GP	MIN	W	L	OT	S0	GA	SV	GAA	SV%
2006-07	11	491	2	3	2	0	27	183	3.30	.871
Total	11	491	2	3	2	0	27	183	3.30	.871

MARC DENIS

Acquired from Colorado for a second round pick in the 2000 Draft on June 7, 2000.

Traded to Tampa Bay for LW Fredrik Modin and G Fredrik Norrena on June 30, 2006.

Year GP MIN W I OT SO GA SV GAA SV%

iraded to ra	mpa t	bay for Lw	Freuri	K MOO	ıın an	ו א ט ט	earik iv	orrena or	ı June sı	J, ZUUO.
Year	ĞΡ	MIN	W	L	OT	S0	GA	SV	GAA	SV%
2000-01	32	1,830	6	20	4	0	99	841	3.25	.895
2001-02	42	2,335	9	24	5	1	121	1,076	3.11	.899
2002-03	77	4,511	27	41	8	5	232	2,172	3.09	.903
2003-04	66	3,796	21	36	7	5	162	1,970	2.56	.918
2005-06	49	2,786	21	25	1	1	151	1,354	3.25	.900
Total	266	15,258	84	146	25	12	765	7,413	3.01	.90

WADE DU	DIELEW	UC7									DAVID LEI	MEVELL									
Claimed of			/ Iclan	dorco	n lan	17 2	nno				Signed as		ont on Jul	v 7 20	10						
Year	GP	MIN	W	L	OT	S0	GA	sv	GAA	SV%	Year	GP	MIN	w W	L	ОТ	S0	GA	sv	GAA	SV%
2008-09	3	169	1	2	0	0	10	67	3.55	.870	2010-11	1	20	0	0	0	0	2	10	6.00	.833
Total	3	169	1	2	0	0	10	67	3.55	.870	Total	1	20 20	0	0	0	0	2	10	6.00	.833
TOTAL	3	107	'	2	U	U	10	0/	3.55	.070	IUIAI		20	U	U	U	U	2	10	0.00	.033
ANTON FO	NDCDED	G									STEVE MA	N C O N									
Selected 1			o 2011	Draft	t Tra	dod w	i+h \// [Orandan :	Caad an	d = 2010	Selected 6		all in the 2	יחול דו	anft T	rado	d to Dh	امامامانا	nia for G N	Michael I	oighton
fifth round											and a third								iia iui u i	viiciiaet L	eigiitoii
round sele	•	•		AILE	ıııı ı a	ııaı ııı,	LVV Iyu	ei Motte	allu a Z	OI7 IIIIII	Year	GP	MIN	2013 D W	L	OT	50	GA	sv	GAA	SV%
Year	GP	MIN	W W	L	ОТ	S0	GA	sv	GAA	SV%	2008-09	61	3.664	33	20	7	10	140	1,518	2.29	.916
2014-15	5	256	0	4	0	0	20	129	4.69	.866	2009-10	58	3,201	20	26	9	5	163	1,490	3.06	.901
2014-13	4	178	1	3	0	0	9	88	3.03	.907	2010-11	54	3,201	24	21	7	3	153	1,388	3.03	.901
2013-10	1	59	0	1	0	0	4	23	4.07	.852	2010-11	46	2,534	16	26	3	1	143	1,212	3.39	.894
Total	10	492	1	8	0	0	33	240	4.07	.879	2011-12	13	712	3	6	1	0	35	311	2,95	.899
Totat	10	4/2		0	U	U	33	240	4.02	.077	Total	232	13,137	96	99	26	27	634	5,919	2,70	.903
MATHIEU	GARON										Totat	232	13,137	70	//	20	21	034	3,717	2.70	.703
Signed as		iont on lu	lv 1 20	ากจ							CURTIS M	cel HIN	NEV								
Year	GP	MIN	W	L	ОТ	SO	GA	SV	GAA	SV%	Acquired f			a with	two d	raft n	irks n	n Feb 2	2 2012 i	n evchan	ne for C
2009-10	35	1.771	12	9	6	2	83	775	2.81	.903	Antoine Ve									ii exciiai	ge ioi o
2010-11	36	1,938	10	14	6	3	88	779	2.72	.901	Year	GP	MIN	W	L	OT	SO	GA	SV	GAA	SV%
Total	71	3,709	22	23	12	5	171	1,574	2.77	.902	2013-14	28	1,423	10	11	1	2	64	639	2.70	.909
Totat	/ 1	3,707	22	23	12	J	171	1,374	2.77	./02	2013-14	32	1,423	12	14	2	0	82	867	2.88	.914
SHAWN H	IIINWICI										2015-16	18	835	2	7	3	0	46	371	3.31	.890
Signed as			20 201	2							2016-17	7	836	2	1	2	0	15	183	2.39	.924
Year	GP	MIN	W W	2. L	ОТ	S0	GA	sv	GAA	SV%	Total	85	4,345	26	33	8	2	207	2,060	2.86	.909
2011-12	1	3	0	0	0	0	0	0	0.00	.000	iotat	00	4,545	20	33	٥	~	207	2,000	2.00	./0/
Total	1	3	Ö	Ö	0	0	Ö	Ô	0.00	.000	MIKE McK	(FNNA									
Totat		•	٠	٠	٠	٠	·	•	0.00	.000	Signed as		ent on lui	v 5 20	14						
JEAN-FR	ANCOIS	I ARRE									Year	GP	MIN	W W	L	ОТ	S0	GA	SV	GAA	SV%
Acquired f			re for	N Ror	t Roh	arteer	n on No	v 9 2001	1		2013-14	4	219	1	1	1	0	11	103	3.01	.904
Year	GP	MIN	W	L	OT	S0	GA	SV. 7, 2000	GAA	SV%	Total	4	219	1	1	1	0	11	103	3.01	.904
2001-02	3	117	1	1	0	0	6	62	3.08	.912	Total	-	-17	•			•		100	0.01	.,,,,
2001-02	11	451	2	4	Ö	0	27	206	3.59	.884	FREDRIK	NORRFI	NΔ								
Total	14	568	3	5	Ö	0	33	268	3.49	.890	Acquired f			ith I W	Fredi	rik Mr	ndin fo	r G Mar	r Denis n	n lune 2	0 2006
Totat	1-7	300	•	•	٠	٠	55	200	5.47	.070	Year	GP	MIN	W	L	OT	S0	GA	SV	GAA	SV%
JOONAS K	ORPISAI	١.									2006-07	55	2.952	24	23	3	3	137	1,283	2.78	.904
Selected 6			2012 [)raft							2007-08	37	1.960	10	19	6	2	89	767	2.72	.896
Year	GP	MIN	W	L	ОТ	SO	GA	SV	GAA	SV%	2008-09	8	323	1	3	2	0	17	116	3.16	.872
2015-16	31	1.803	16	11	4	0	78	891	2.60	.920	Total	100	5,235	35	45	11	5	243	2,166	2.79	.899
2016-17	14	791	7	5	1	1	38	363	2.88	.905	Totat	100	3,233	33	40		•	243	2,100	2.77	.077
Total	45	2,594	23	16	5	1	116	1,254	2.68	.915	TOMAS PO	OPPERI	F								
Totat	40	2,074	20	10	•		110	1,204	2.00	.710	Selected 1			2005 [Oraft						
DAN LaCC	OSTΔ										Year	GP	MIN	W	L L	ОТ	S0	GA	SV	GAA	SV%
Selected 9		all in the	2004 [raft							2006-07	2	44	0	Ō	0	0	1	13	1.33	.929
Year	GP	MIN	W	L	ОТ	SO	GA	SV	GAA	SV%	Total	2	44	Ö	Ö	Ö	Ö	1	13	1.33	.929
2007-08	1	13	Ö	Ō	0	0	0	5	0.00	1.000	Total	-		•	•	•	•		10	1.00	., .,
2008-09	3	156	2	Ö	Ö	1	4	76	1.54	.950	MARTIN F	RIISEK									
Total	4	169	2	n	n	1	7	81	1.42	.953	Signed as		ient on Aii	n 4 20	ากร						
Total	7	107	-	•	٠		7	01	1.42	.,,,,	Year	GP	MIN	W W	L	ОТ	S0	GA	SV	GAA	SV%
PASCAL L	FCI AIR	F									2005-06	9	373	3	3	0	0	20	165	3.22	.870
Selected e			e 2001	Draft	t Trad	ded to	Ottawa	with a se	cond ro	und nick	Total	9	373	3	3	Ö	Ö	20	165	3.22	.870
in the 2009								***************************************	.coma r o	ana pien	Total	•	0,0	•	•	•	•			0.22	1070
Year	GP	MIN	W	L	ОТ	SO	GA	SV	GAA	SV%	CURTIS S	ΔΝΕΩΡΙ)								
2003-04	2	119	0	2	0	0	7	62	3.53	.899	Signed as			v 1 20	11						
2005-06	33	1,804	11	15	3	0	97	987	3.23	.911	Year	GP	MIN	W	L	ОТ	S0	GA	SV	GAA	SV%
2006-07	24	1,315	6	15	2	1	65	564	2.97	.897	2011-12	36	1,983	10	18	4	1	86	885	2.60	.911
2007-08	54	2,986	24	17	6	9	112	1,267	2.25	.919	Total	36	1,983	10	18	4	1	86	885	2.60	.911
2008-09	12	674	4	6	1	Ó	43	281	3.83	.867	Total		1,700			7		00	000	2.00	.,,,,
Total	125	6,898	45	55	12	10	324	3,161	2.82	.907	RON TUGI	TTIIN									
Total	120	0,070	40	00		10	024	0,101	2.02	.,,,,	Signed as		nent on lu	lv 4 2	nnn -	Trade	d to Da	allas wi	th a seco	nd roun	l nick in
1				- 178		-			. 0		the 2002 D										- hiev iii
MARGARE					, ?	XX			-	14	Year	GP	MIN	W	L	OT	SO	GA	SV	GAA	SV%
MAXILIT	HH	JH.	X	XX	1		TAT	H	111		2000-01	53	3,129	22	25	5	4	127	1,401	2.44	.917
MMMT4+	HHH	$\mathcal{H}\mathcal{H}$	TAT	XX			1	414	$\Pi\Pi$		2001-02	44	2,502	12	27	3	2	119	1,076	2.85	.900
111112102			XV	X	*	A. Commercial designation of the com	VA				Total	97	5,631	34	52	8	6	246	2,477	2.62	.910
	1	1	1				Ca	1		-	····	,,	5,001	-	52	•	•	0	-,-//		., .,
11/19/10 1					33		1				ALLEN YO	RK									
18/19/15 3-1-4		0			4			M	-		Selected 1		rall in the	2007	Draft						
11/11/2-1-17			-		7			1			Year	GP	MIN	W	L		S0	GA	SV	GAA	SV%
104451			(2011-12	11	417	3	2	0	0	16	183	2.30	.920
	VAL				٨						Total	11	/17	3	2	0	0	1/	100	2.00	020

.920

2.30

Total

ALL-TIME NUMERICAL ROSTER

1

J.F. Labbe, 2001-02 Tomas Popperle, 2006-07 Steve Mason, 2008-13

2

Anders Eriksson, 2003-04; 2006-07 Kris Russell, 2007-08 Nate Guenin, 2010-11 Andrew Bodnarchuk, 2015-16

3

Frantisek Kucera, 2000-01 Jaroslav Spacek, 2001-04 Marc Methot, 2008-12 Jordan Leopold, 2014-15 Seth Jones, 2015-

4

Lyle Odelein, 2000-02 Bryan Berard, 2005-07 Clay Wilson, 2007-09 Nathan Paetsch, 2009-10 Sami Lepisto, 2010-11 John Moore, 2011-13 Kevin Connauton, 2014-16

5

Jamie Pushor, 2000-02; 2005-06 Darryl Sydor, 2003-04 Christian Backman, 2008-09 Aaron Johnson, 2011-12 Jack Skille, 2013-14

6

Jamie Heward, 2000-02 Jamie Pushor, 2003-04 Ron Hainsey, 2005-08 Anton Stralman, 2009-11 Nikita Nikitin, 2011-14 7

Deron Quint, 2000-02 Scott Lachance, 2002-04 John Moore, 2010-11 Jeff Carter, 2011-12 Jack Johnson, 2011-

8

Geoff Sanderson, 2000-06 Jan Hejda, 2007-10 Maksim Mayorov, 2011-12 Nathan Horton, 2013-15 Zach Werenski, 2016-

9

David Vyborny, 2000-08 Scottie Upshall, 2010-11 Colton Gillies, 2011-13 Jeremy Morin, 2014-15 Gregory Campbell, 2015-16

10

Serge Aubin, 2000-02 Trevor Letowski, 2003-06 Duvie Westcott, 2006-08 Kris Russell, 2008-11 Mark Letestu, 2012-13 Marian Gaborik, 2013-14 Jack Skille, 2014-15 Alexander Wennberg, 2016-

11

Kevin Dineen, 2000-03 Curtis Glencross, 2007-08 Craig MacDonald, 2008-09 Chris Clark, 2009-11 Matt Calvert, 201012

Ted Drury, 2000-01 Sean Pronger, 2001-02 Mathieu Darche, 2002-03 Jiri Novotny, 2007-09 Mike Blunden, 2009-11 Ryan Craig, 2013-15

13

Nikolai Zherdev, 2003-08 Cam Atkinson, 2011-

14

Ray Whitney, 2000-03 Greg Mauldin, 2003-04 Raffi Torres, 2008-10 Grant Clitsome, 2010-12 Blake Comeau, 2013-14

15


Mike Maneluk, 2000-01 Kent McDonell, 2002-03 Duvie Westcott, 2003-06 Derek Dorsett, 2008-13 Nick Schultz, 2013-14

16

Mike Sillinger, 2001-03 Alexander Svitov, 2003-04; 2006-07 Derick Brassard, 2007-13

17

Steve Maltais, 2000-01 Paul Manning, 2002-03 Tomi Kallio, 2002-03 David Ling, 2003-04 Gilbert Brule, 2005-08 Andrew Murray, 2008-11 Mark Letestu, 2011-12 Brandon Dubinsky, 2012-



18

Robert Kron, 2000-02 Zenith Komarniski, 2003-04 Geoff Platt, 2005-06 R.J. Umberger, 2008-14 David Clarkson, 2014-15 Rene Bourque, 2015-16

19

Mathieu Darche, 2000-02 Sean Pronger, 2002-03 Joe Motzko, 2003-04 Brian Holzinger, 2003-04 Alexandre Picard, 2005-07 Michael Peca, 2007-09 Ethan Moreau, 2010-11 Ryan Johansen, 2011-16

20

Martin Spanhel, 2000-02 Lasse Pirjeta, 2002-04 Michael Rupp, 2005-06 Curtis Glencross, 2006-07 Kristian Huselius, 2008-12 Tim Erixon, 2013-2014 William Karlsson, 2014-15 Brandon Saad, 2015-17

21

Espen Knutsen, 2000-04 Radoslav Suchy, 2005-06 Alexandre Picard, 2007-10 James Wisniewski, 2011-15 Kerby Rychel, 2015-16

22

Chris Nielsen, 2000-02 Luke Richardson, 2002-06 Mike Commodore, 2008-11 Vinny Prospal, 2011-13 Sonny Milano, 2015-

23

Kevin Dahl, 2000-01 Alex Selivanov, 2000-01 Derrick Walser, 2001-04; 2006-07 Dick Tarnstrom, 2007-08 Milan Jurcina, 2009-10 Tom Sestito, 2009-11 Andrew Joudrey, 2011-12 Brett Lebda, 2011-12 Matt Frattin, 2013-14 Brian Gibbons, 2014-15 David Clarkson, 2015-17

24

Michael Gaul, 2000-01 Hannes Hyvonen, 2002-03 Todd Rohloff, 2003-04 Francois Beauchemin, 2005-06 Cam Severson, 2005-06 Kris Beech, 2007-08 Aaron Rome, 2008-09 Derek MacKenzie, 2009-14

25

Bruce Gardiner, 2000-01 Andrew Cassels, 2002-04 Jason Chimera, 2005-10 Kyle Wilson, 2010-11 Ryan Russell, 2011-12 Luke Adam, 2014-15 William Karlsson, 2015-17

26

Andrej Nedorost, 2001-03 Todd Marchant, 2003-06 Derek MacKenzie, 2007-09 Samuel Pahlsson, 2009-12 Corey Tropp, 2013-15 Kyle Quincey, 2016-17

27

Blake Sloan, 2000-02 Darren Van Impe, 2002-03 Manny Malhotra, 2003-09 Ryan Murray, 2013-

28

Tyler Wright, 2000-06 Zenon Konopka, 2006-08 Nikita Filatov, 2008-11 Frédéric St-Denis, 2014-15 Oliver Bjorkstrand, 2015-

29

Krzysztof Oliwa, 2000-01 Cody Goloubef, 2014-16 Lauri Korpikoski, 2016-17

30

Marc Denis, 2000-06 Fredrik Norrena, 2006-08 Curtis Sanford, 2011-12 Mike McKenna, 2013-14 Curtis McElhinney, 2014-17

31

Ron Tugnutt, 2000-02 Pascal Leclaire, 2003-08 David LeNeveu, 2010-11 Shawn Hunwick, 2011-12 Curtis McElhinney, 2013-2014 Anton Forsberg, 2014-17

32

Radim Bicanek, 2000-02 Kent McDonell, 2003-04 Cale Hulse, 2005-06 Mathieu Garon, 2009-11 Cody Bass, 2011-14 Adam Cracknell, 2014-15 Rene Bourque, 2014-15

33

Petteri Nummelin, 2000-01 Jamie Allison, 2001-03 Jeremy Reich, 2003-04 Fredrik Modin, 2006-10 Tomas Kubalik, 2010-12 Adrian Aucoin, 2012-13 Markus Hannikainen, 2015-17

34

J.L. Grand-Pierre, 2000-04 Dan LaCosta, 2007-08 Dane Byers, 2011-12 Nick Drazenovic, 2012-13 Dana Tyrell, 2014-15 Josh Anderson, 2015-

35

J.F. Labbe, 2002-03 Martin Prusek, 2005-06 Ty Conklin, 2006-07 Brian Boucher, 2006-07 Jan Hejda, 2010-11 Jeremy Smith, 2013-14

36

Sean Selmser, 2000-01 Don MacLean, 2003-04 Mathieu Roy, 2009-10 Jonathan Audy-Marchessault, 2012-14 Michael Paliotta, 2015-16

37

Mattias Timander, 2000-02 Darrel Scoville, 2002-04 Joe Motzko, 2005-07 Darcy Campbell, 2006-07 Sean Collins, 2014-15

38

Blake Bellefeuille, 2001-03 Jan Hrdina, 2005-06 Andrej Nedorost, 2003-04 Joakim Lindstrom, 2006-08 Trevor Frischmon, 2009-10 Boone Jenner, 2013-

39

Mike Pandolfo, 2003-04 Steven Goertzen, 2005-07 Greg Moore, 2009-10 Michael Chaput, 2013-16

ALL-TIME NUMERICAL ROSTER

40

Bill Bowler, 2000-01 Brad Moran, 2001-02 Duvie Westcott, 2001-02 Fred Brathwaite, 2003-04 Jaroslav Balastik, 2005-07 Jared Boll, 2007-16

41

Matt Davidson, 2000-03 Brad Moran, 2003-04 Ben Simon, 2005-06 Adam Pineault, 2007-08 Allen York, 2011-12 Alexander Wennberg, 2014-16

42

Kevyn Adams, 2000-01 Brett Harkins, 2001-02 Duvie Westcott, 2002-03 Mark Hartigan, 2003-06 Chad Kolarik, 2009-11 Artem Anisimov, 2012-15

43

Jan Caloun, 2000-01 David Ling, 2001-03 Tom Sestito, 2007-08 Maksim Mayorov, 2008-11 Darryl Boyce, 2011-12 Sean Collins, 2012-2014 Scott Hartnell, 2014-17

44

Rostislav Klesla, 2000-04 Peter Sarno, 2005-06 Aaron Johnson, 2006-07 Aaron Rome, 2007-08 Grant Clitsome, 2009-10 Justin Falk, 2014-16

45

Jody Shelley, 2000-08 Lukas Sedlak, 2016-

46

Tim Jackman, 2003-04 Filip Novak, 2006-07 Tomas Kana, 2009-10 Dean Kukan, 2015-

47

Aaron Johnson, 2003-07 Geoff Platt, 2006-07 Dalton Prout, 2011-17

48

Cody Goloubef, 2011-14

49

Dan Fritsche, 2003-08 Michael Leighton, 2013 T.J. Tynan, 2016-17

50

Joakim Lindstrom, 2005-06 Antoine Vermette, 2008-12

51

Andy Delmore, 2005-06 Andrew Murray, 2007-08 Fedpr Tyutin, 2008-16

52

Adam Foote, 2005-08 Craig Rivet, 2010-11 Kerby Rychel, 2014-15

53

Josh Anderson, 2014-15 Gabriel Carlsson, 2016-

54

Scott Harrington, 2016-17

55

Ole-Kristian Tollefsen, 2005-09 Mark Letestu, 2013-15 John Ramage, 2015-

56

Marko Dano, 2014-15

57

Steve Heinze, 2000-01

58

David Savard, 2011-

61

Rick Nash, 2002-12

65

Markus Nutivaara, 2016-

70

Joonas Korpisalo, 2015-

71

Chris Clark, 2010-11 Nick Foligno, 2012-

72

Sergei Bobrovsky, 2012-

77

Anson Carter, 2006-07 Chris Gratton, 2008-09

78

Mike York, 2008-09

89

Sam Gagner, 2016-17

91

Sergei Fedorov, 2005-08

93

Jakub Voracek, 2008-11

97

Rostislav Klesla, 2005-11

PLAYERS WHO'VE WORN MULTIPLE NUMBERS

Josh Anderson	53, 34
Rene Bourque	32, 18
David Clarkson	18, 23
Chris Clark	11, 71
Grant Clitsome	44, 14
Sean Collins	43, 37
Mathieu Darche	19, 12
Curtis Glencross	20, 11
Cody Goloubef	48, 29
Jan Hejda	8, 35
Aaron Johnson	47, 44, 5
William Karlsson	20, 25
Rostislav Klesla	44,97
Mark Letestu	17, 10, 55
Joakim Lindstrom	50, 38
David Ling	43, 17
Derek MacKenzie	26, 24
Maksim Mayorov	43,8
Kent McDonell	32, 15
Curtis McElhinney	31, 30
John Moore	7, 4
Joe Motzko	19, 37
Andrew Murray	51, 17
Andrej Nedorost	26,38
Alexandre Picard	19, 21
Sean Pronger	12, 19
Jamie Pushor	5, 6
Aaron Rome	44, 24
Kris Russell	2, 10
Kerby Rychl	52, 21
Tom Sestito	43, 23
Jack Skille	5, 10
Alexander Wennberg	41, 10
Duvie Westcott	40, 42, 15, 10

2017 DRAFT

June 23-24.	Chicago	Illinaia	(Haitad	Conton
June 23-24.	Unicado.	Illinois	IUnitea	centeri

Player	Position	Round	Overall	Team
Alexandre Texier	С	2	45*	Grenoble (France)
Daniil Tarasov	G	3	86	UFA 2 (Russia Jr.)
Emil Bemstrom	С	4	117	Leksand Jr. (Sweden Jr.)
Kale Howarth	LW	5	148	Trail (BCHL)
Jonathan Davidsson	RW	6	170@	Djurgarden (Sweden)
Carson Meyer	RW	6	179	Miami (NCHC)
Robbie Stucker	D	7	210	St. Thomas (High-MN)

* Acquired from Vegas (Originally Tampa Bay's pick) @ Acquired from Chicago (Originally NY Islanders' pick)

2016 DRAFT

June 24-25, Buffalo, New York (First Niagara Center)

Player	Position	Round	Overall	Team
Pierre-Luc Dubois	C/LW	1	3	Cape Breton (QMJHL)
Andrew Peeke	D	2	34	Green Bay (USHL)
Vitaly Abramov	RW	3	65	Gatineau (QMJHL)
Peter Thome	G	6	155	Aberdeen (NAHL)
Calvin Thurkauf	С	7	185	Kelowna (WHL)

2015 DRAFT

June 26-27, Sunrise, Florida (BB&T Center)

Julie 20-27, Julii 136, 1	toriua (DDC	ki Center	,	
Player	Position	Round	Overall	Team
Zach Werenski	D	1	8	Michigan (Big Ten)
Gabriel Carlsson	D	1	29*	Linkoping HC (SHL)
Paul Bittner	LW	2	38	Portland (WHL)
Kevin Stenlund	С	2	580	HV71 (J20 SuperElit)
Keegan Kolesar	RW	3	69	Seattle (WHL)
Sam Ruopp	D	5	129	Prince George (WHL)
Veeti Vainio	D	5	141^	Espoo Blues (Finland Jr.)
Vladislav Gavrikov	D	6	159	Yaroslavl (KHL)
Markus Nutivaara	D	7	189	Karpat (Finland)
	Player Zach Werenski Gabriel Carlsson Paul Bittner Kevin Stenlund Keegan Kolesar Sam Ruopp Veeti Vainio Vladislav Gavrikov	PlayerPositionZach WerenskiDGabriel CarlssonDPaul BittnerLWKevin StenlundCKeegan KolesarRWSam RuoppDVeeti VainioDVladislav GavrikovD	PlayerPositionRoundZach WerenskiD1Gabriel CarlssonD1Paul BittnerLW2Kevin StenlundC2Keegan KolesarRW3Sam RuoppD5Veeti VainioD5Vladislav GavrikovD6	Zach Werenski D 1 8 Gabriel Carlsson D 1 29* Paul Bittner LW 2 38 Kevin Stenlund C 2 58@ Keegan Kolesar RW 3 69 Sam Ruopp D 5 129 Veeti Vainio D 5 141^ Vladislav Gavrikov D 6 159

* Acquired from Toronto @ Acquired from Anaheim ^ Acquired from Minnesota

2014 DRAFT

June 27-28, Philadelphia, Pennsylvania (Wells Fargo Center)

Position	Round	Overall	Team					
LW	1	16	USNDP USHL)					
D	2	47	USNDP (USHL)					
G	3	76*	Lugano (Swiss-1)					
D	3	77	Niagara (OHL)					
LW	4	107	Cape Breton (QMJHL)					
RW	5	137	Kimball Union (USHS)					
D	7	197	Saint John (QMJHL)					
	Position LW D G D LW	Position Round LW 1 D 2 G 3 D 3 LW 4	Position Round Overall LW 1 16 D 2 47 G 3 76* D 3 77 LW 4 107 RW 5 137					

* Acquired from Detroit

2013 DRAFT

June 30 Newark New Jersey (Prudential Center)

Julie 30, Newalk, New	Jei sey (Fi	uuenilal	Jeniter)	
Player	Position	Round	Overall	Team
Alexander Wennberg	С	1	14	Djurgarden (SWE-1)
Kerby Rychel	LW	1	19*	Windsor (OHL)
Marko Dano	С	1	27@	Bratislava (KHL)
Dillon Heatherington	D	2	50^	Swift Current (WHL)
Oliver Bjorkstrand	RW	3	89^	Portland (WHL)
Nick Moutrey	С	4	105	Saginaw (OHL)
Marcus Soberg	LW	6	165	Frolunda (SWE Jr.)
Peter Quenneville	С	7	195	Dubuque (USHL)

* Acquired from NY Rangers @ Acquired from Los Angeles

^ Acquired from Pittsburgh

2012 DRAFT

June 22-23, Pittsburgh, Pennsylvania (CONSOL Energy Center)

Julie 22 20,1 ktoburgh, r chiloytrama (Gortooz Zhergy Genter)								
Player	Position	Round	Overall	Team				
Ryan Murray	D	1	2	Everett (WHL)				
Oscar Dansk	G	2	31	Brynas Jr. (Sweden Jr.)				
Joonas Korpisalo	G	3	62	Jokerit Jr. (Finland Jr.)				
Josh Anderson	LW	4	95*	London (OHL)				
Daniel Zaar	RW	6	152	Rogle Jr. (Sweden Jr.)				
Gianluca Curcuruto	D	7	182	Sault Ste. Marie (OHL)				

* Acquired from Vancouver

NHL DRAFT HISTORY

2011 DRAFT

June 24-25, St. Paul, Minnesota (Xcel Energy Center)									
Player	Position	Round	Overall	Team					
Boone Jenner	С	2	37	Oshawa (OHL)					
T.J. Tynan	С	3	66*	Notre Dame (CCHA)					
Mike Reilly	D	4	98	St. Mary's (High-MN)					
Seth Ambroz	RW	5	128	Omaha (USHL)					
Lukas Sedlak	С	6	158	Ceske (Czech U-20)					
Anton Forsberg	G	7	188	MODO (Sweden Jr.)					

* Acquired from Ottawa

2010 DRAFT

June 25-26, Los Angeles, California (STAPLES Center)

,	,		•
Position	Round	Overall	Team
С	1	4	Portland (WHL)
LW	2	34	Ottawa (OHL)
RW	2	55*	Rimouski (QMJHL)
D	4	94	Sault Ste. Marie (OHL)
G	4	102ര	Halifax (QMJHL)
D	5	124	Kamloops (WHL)
D	6	154	Barrie (OHL)
G	7	184	Kimball Union (High-NH)
	Position C LW RW D G D	Position Round C 1 LW 2 RW 2 D 4 G 4 D 5 D 6	C 1 4 LW 2 34 RW 2 55* D 4 94 G 4 1020 D 5 124 D 6 154

* Acquired from Buffalo © Acquired from Anaheim

2009 DRAFT

June 26-27, Montreal, Quebec (Bell Centre)

Player	Position	Round	Overall	Team
John Moore	D	1	21*	Chicago (USHL)
Kevin Lynch	С	2	560	USA U-18 (USDP)
David Savard	D	4	94#	Moncton (QMJHL)
Thomas Larkin	D	5	137	Exeter (USHS-NH)
Anton Blomqvist	D	6	167	Malmo Jr. (Sweden Jr.)
Kyle Neuber	RW	7	197	Mississauga (OHL)

* Acquired from Anaheim @ Acquired from NY Islanders # Acquired from Colorado

2008 DRAFT

June 20-21, Ottawa, Ontario (Scotiabank Place)

Julie Lo Li, Ottama, o	1114110 (000	cia saiiic i	tace,	
Player	Position	Round	Overall	Team
Nikita Filatov	LW	1	6	CSKA (RUS)
Cody Goloubef	D	2	37	Wisconsin (WCHA)
Steven Delisle	D	4	107*	Gatineau (QMJHL)
Drew Olson	D	4	118ര	Brainerd (USHS)
Matt Calvert	LW	5	127	Brandon (WHL)
Tomas Kubalik	C/RW	5	135#	Plzen (CZE)
Brent Regner	D	5	137*	Vancouver (WHL)
Cam Atkinson	RW	6	157	Avon Old Farms (USHS)
Sean Collins	LW	7	187	Waywayseecappo (MJHL)

* Acquired from Boston @ Acquired from Philadelphia # Acquired from Carolina

2007 DRAFT

June 22-23, Columbus, Ohio (Nationwide Arena)

Player	Position	Round	Overall	Team
Jakub Voracek	RW	1	7	Halifax (QMJHL)
Stefan Legein	RW	2	37	Niagara (OHL)
Will Weber	D	2	53*	Gaylord, MI (USHS)
Jake Hansen	RW/LW	3	68	Sioux Falls (USHL)
Maksim Mayorov	RW/LW	4	94 a	Leninogorsk (Russia)
Allen York	G	6	158	Camrose (AJHL)
Trent Vogelhuber	RW	7	211#	St. Louis (NAHL)

* Acquired from San Jose @ Acquired from Dallas

Acquired from Anaheim (conditional)

2006 DRAFT

June 24, Vancouver, British Columbia (General Motors Place)

		,		
Player	Position	Round	Overall	Team
Derick Brassard	С	1	6	Drummondville (QMJHL)
Steve Mason	G	3	69	London (OHL)
Tom Sestito	LW	3	85	Plymouth (OHL)
Ben Wright	D	4	113*	Lethbridge (WHL)
Robert Nyholm	D	5	129	IFK Jr. (Finland)
Nick Sucharski	LW	5	136@	Michigan State (CCHA)
Maxime Frechette	D	5	142#	Drummondville (QMJHL)
Jesse Dudas	D	6	159	Prince George (WHL)
Derek Dorsett	RW	7	189	Medicine Hat (WHL)
Matt Marquardt	LW	7	194^	Moncton (QMJHL)

*Acquired from San Jose # Acquired from Anaheim ^ Acquired from Toronto

2005 DRAFT

June 30, Ottawa, Ontario (Westin Hotel)

Player	Position	Round	Overall	Team
Gilbert Brule	С	1	6	Vancouver (WHL)
Adam McQuaid	D	2	55	Sudbury (OHL)
Kris Russell	D	3	67	Medicine Hat (WHL)
Jared Boll	RW	4	101*	Lincoln (USHL)
Tomas Popperle	G	5	131	Sparta (Czech)
Derek Reinhart	D	6	177+	Regina (WHL)
Kirill Starkov	С	6	189	Frolunda Jr. (Sweden)
Trevor Hendrikx	D	7	201	Peterborough (OHL)

* Acquired from Carolina

+ Acquired from Phoenix

2004 DRAFT

June 26-27, Raleigh, North Carolina (RBC Center)

June Lo Li, Matergin, i	tor ar our oa	(, ,	
Player	Position	Round	Overall	Team
Alexandre Picard	LW	1	8*	Lewiston (QMJHL)
Adam Pineault	RW	2	46+	Boston College (HEA)
Kyle Wharton	D	2	59*	Ottawa (OHL)
Dan LaCosta	G	3	93#	Owen Sound (OHL)
Andrey Plekhanov	D	3	96	Nizhnekamsk 2 (Russia)
Petr Pohl	RW	5	133	Gatineau (QMJHL)
Rob Page	D	6	167	Blake School (USHS)
Lennart Petrell	С	6	190ര	IFK Jr. (Finland)
Justin Vienneau	D	7	198	Shawinigan (WMJHL)
Brian McGuirk	LW	8	231	Gov. Drummer Aca. (USHS)
Matt Greer	LW	8	233-	White Bear Lake (USHS)
Grant Clitsome	D	9	271^	Nepean (CJHL)

* Acquired from Carolina

+ Acquired from Calgary @ Acquired from Boston

Acquired from Vancouver

- Acquired from NY Rangers

^ Acquired from Los Angeles

2003 DRAFT

June 21-22, Nashville, Tennessee (Gaylord Entertainment Center)						
Player	Position	Round	Overall	Team		
Nikolai Zherdev	RW	1	4	CSKA (Russia)		
Dan Fritsche	С	2	46*	Sarnia (OHL)		
Dmitry Kosmachev	D	3	71	CSKA (Russia)		
Kevin Jarman	LW	4	103#	Stouffville (Ont. Jr. A)		
Philippe Dupuis	С	4	104	Hull (QMJHL)		
Arsi Piispanen	RW	5	138+	Jokerit (Finland)		
Marc Methot	D	6	168+	London (OHL)		
Alexander Guskov	D	7	200	Yaroslavl (Russia)		
Mathieu Gravel	LW	8	233	Shawinigan (QMJHL)		
Trevor Hendrikx	D	9	283^	Peterborough (OHL)		

^{*} Acquired from Chicago # Acquired from Pittsburgh

⁺ Acquired from Carolina

[^] Acquired from Los Angeles

2002 DRAFT

June 22-23, Toronto, Ontario (Air Canada O	Centre	
--	--------	--

Player	Position	Round	Overall	Team
Rick Nash	LW	1	1*	London (OHL)
Joakim Lindstrom	LW/RW	2	41#	MODO (Sweden)
Ole-Kristian Tollefsen	D	3	65	Lillehammer (Norway)
Jeff Genovy	LW	3	96#	Des Moines (USHL)
Ivan Tkachenko	LW	4	98	Yaroslavl (Russia)
Jekabs Redlihs	D	4	119+	Apple Core, N.Y. (EJHL)
Lasse Pirjeta	LW/C	5	133	Karpat (Finland)
Tim Konsorada	RW	6	168	Brandon (WHL)
Jaroslav Balastik	RW	6	184^	Zlin (Czech)
Greg Mauldin	С	7	199	UMass-Amherst (HEA)
Steven Goertzen	RW	7	225^	Seattle (WHL)
Jaroslav Kracik	RW	8	231	Plzen Jr. (Czech)
Sergei Mozyakin	LW	9	263*	CSKA (Russia)

2001 DRAFT

June 23-24, Sunrise, Florida (National Car Rental Center)

Julie 23-24, Sulli ise, Florida (National Car Rental Center)						
Player	Position	Round	Overall	Team		
Pascal Leclaire	G	1	8	Montreal (QMJHL)		
Tim Jackman	RW	2	38	Minn-Mankato (WCHA)		
Kiel McLeod	С	2	53*	Kelowna (WHL)		
Aaron Johnson	D	3	85*	Rimouski (QMJHL)		
Per Mars	С	3	87#	Brynas (Sweden)		
Cole Jarrett	D	5	141	Plymouth (OHL)		
Justin Aikins	С	6	173	Langley (BCJHL)		
Artem Vostrikov	С	6	187+	Togliatti (Russia Jr.)		
Raffaele Sannitz	С	7	204	Lugano (Switz.)		
Ryan Bowness	RW	8	236	Brampton (OHL)		
Andrew Murray	С	8	242	Selkirk (MJHL)		

2000 ENTRY DRAFT

lune 2/-25 Calgary Alberta (Saddledome)

June 24-25, Catgary, Alberta (Saudtedonie)						
	Player	Position	Round	Overall	Team	
	Rostislav Klesla	D	1	4	Brampton (OHL)	
	Ben Knopp	RW	3	69	Moose Jaw (WHL)	
	Petteri Nummelin	D	5	133	HC Davos (Switz.)	
	Scott Heffernan	D	5	138*	Sarnia (OHL)	
	Tyler Kolarik	С	5	150	Deerfield Academy (USHSE)	
	Shane Bendera	G	6	169	Red Deer (WHL)	
	Janne Jokila	LW	7	200	TPS (Finland)	
	Peter Zingoni	С	8	231	New England (EJHL)	
	Martin Paroulek	LW	9	278#	Vsetin HC (Czech)	
	Andrej Nedorost	С	9	286+	ESC Essen (Germany)	
	Louis Mandeville	D	9	292^	Rouyn-Noranda (QMJHL)	

2000 EXPANSION DRAFT June 23, 2000 (Calgary, Alberta)

June 23, 2000 (Calgary, Alb							
Goaltenders	Pick	Overall	Team	Forwards	Pick	Overall	Team
Rick Tabaracci	1	1	Colorado	Geoff Sanderson	1	1	Buffalo
Frederic Chabot	2	4	Montreal	Turner Stevenson	2	4	Montreal
Dwayne Roloson	3	5	Buffalo	Robert Kron	3	6	Carolina
				Steve Heinze	4	7	Boston
Defensemen	Pick	Overall	Team	Tyler Wright	5	9	Pittsburgh
Mattias Timander	1	2	Boston	Kevvn Adams	6	12	Toronto
Bert Robertsson	2	3	Edmonton	Dmitri Subbotin	7	14	NY Rangers
Tommi Rajamaki	3	5	Toronto	Dallas Drake	8	16	Phoenix
Jamie Pushor	4	8	Dallas	Bruce Gardiner	9	17	Tampa Bay
Lyle Odelein	5	10	Phoenix	Barrie Moore	10	20	Washington
Radim Bicanek	6	11	Chicago	Martin Streit	11	22	Philadelphia
Mathieu Schneider	7	13	NY Rangers	Kevin Dineen	12	23	Ottawa
Jonas Andersson-Junkka	8	16	Pittsburgh	Jeff Williams	13	25	New Jersey
				Additional Players			
				Sergei Luchinkin	1	2	Dallas
				Ted Drury	2	4	NY Islanders

^{*} Acquired from Florida

[#] Acquired from Atlanta

⁺ Acquired from NY Islanders

[^] Acquired from Philadelphia

^{*} Acquired from Montreal (Originally San Jose's pick)

[#] Acquired from Buffalo

⁺ Acquired from Pittsburgh

^{*} Acquired from Boston

[#] Acquired from San Jose

⁺ Acquired from Florida

[^] Acquired from Detroit

GENERAL MANAGERS

 Doug MacLean
 Feb. 11, 1998-April 19, 2007

 Scott Howson
 June 15, 2007-Feb. 12, 2013

 Jarmo Kekalainen
 Feb. 13, 2013

HEAD COACHES

Dave King July 5, 2000-Jan. 7, 2003 Doug MacLean Jan. 7. 2003-Jan. 1. 2004 **Gerard Gallant** Jan. 1, 2004-Nov. 13, 2006 Gary Agnew (Interim) Nov. 14, 2006-Nov. 22, 2006 Nov. 22, 2006-Feb. 3, 2010 Ken Hitchcock Claude Noel (Interim) Feb. 3, 2010-Apr. 9, 2010 June 8, 2010-Jan. 9, 2012 Scott Arniel Todd Richards Jan. 9. 2012-Oct. 21. 2015 Oct. 21, 2015-John Tortorella

ASSISTANT COACHES

Newell Brown	2000-Jan. 6, 2004
Gerard Gallant	2000-Jan. 1, 2004
Rick Wamsley (goaltenders)	2000-06
Dean Blais	2004-06
Gord Murphy	2002-10
Gary Agnew	2006-10
Clint Malarchuk (goaltenders)	2006-09
Claude Noel	2007-10
Dave Rook (goaltenders)	2009-11
Bob Boughner	2010-11
Brad Berry	2010-12
Todd Richards	2011-12
Dan Hinote	2010-14
Ian Clark (goaltenders)	2011-
Craig Hartsburg (associate)	2012-16
Keith Acton	2012-13
Brad Larsen	2014-
Kenny McCudden	2015-
Brad Shaw	2016-

TEAM CAPTAINS

 Lyle Odelein
 2000-02

 Ray Whitney
 2002-03

 Luke Richardson
 2003-05

 Adam Foote
 2005-08

 Rick Nash
 2008-12

 Nick Foligno
 2015

ALTERNATE CAPTAINS

2000-04
2000-02, 2003-04
2002-03
2003-04
2003-04
2003-04
2005-06
2005-08
2005-08
2005-08
2008-09
2008-09
2008-10
2008-10
2009-12
2009-12
2010-11
2011-12
2011-12
2011-12

ALTERNATE CAPTAINS

James Wisniewski	2011-12
Adrian Aucoin	2012-13
Brandon Dubinsky	2012-
Jared Boll	2012-15
Jack Johnson	2012-15
Mark Letestu	2013-15
Boone Jenner	2015-

FIRST GAME

Home - Oct. 7, 2000 vs. Chicago Road - Oct. 12, 2000 at Calgary

OPENING NIGHT ROSTER

No.	Player	Position
3	Frantisek Kucera	Defense
4	Lyle Odelein	Defense
5	Jamie Pushor	Defense
6	Jamie Heward	Defense
8	Geoff Sanderson	Left Wing
9	David Vyborny	Right Wing
10	Serge Aubin	Center
11	Kevin Dineen	Right Wing
12	Ted Drury	Center
17	Steve Maltais	Left Wing
18	Robert Kron	Center
21	Espen Knutsen (Injured)	Center
25	Bruce Gardiner	Right Wing
28	Tyler Wright	Center
29	Krzysztof Oliwa	Left Wing
30	Marc Denis	Goaltender
31	Ron Tugnutt	Goaltender
32	Radim Bicanek	Defense
33	Petteri Nummelin	Defense
34	Jean-Luc Grand-Pierre	Defense
37	Mattias Timander	Defense
42	Kevyn Adams	Center
43	Jan Caloun	Right Wing
44	Rostislav Klesla	Defense
57	Steve Heinze	Right Wing

FIRST STARTING LINEUP

Center: Robert Kron
Left Wing/Right Wing: Geoff Sanderson / Steve Heinze
Defense: Lyle Odelein / Mattias Timander
Goaltender: Ron Tugnutt

FIRST WIN

Home - Oct. 27, 2000 vs. Washington (3-1)
Road - Oct. 12, 2000 at Calgary (3-2)

FIRST LOSS

Home - Oct. 7, 2000 vs. Chicago (3-5)
Road - Oct. 14, 2000 at Colorado (1-3)

FIRST TIE

Home - Dec. 21, 2000 vs. Ottawa (3-3)
Road - Nov. 4, 2000 at Ottawa (2-2)

FIRST OVERTIME WIN

Home - Dec. 8, 2000 vs. Boston (3-2) Road - Mar. 9, 2001 at Florida (7-6)

FIRST OVERTIME LOSS

Home - Oct. 22, 2000 vs. Detroit (1-2)
Road - Dec. 13, 2000 at Anaheim (4-5)

FIRST SHOOTOUT WIN

Home - Oct. 28, 2005 vs. Minnesota (2-1)

G - Martin Prusek, 7 saves, 8 attempts

Road - Nov. 30, 2005 at Minnesota (1-0)

G - Pascal Leclaire, 3 saves, 3 attempts

FIRST SHOOTOUT LOSS

Home - Nov. 22, 2006 vs. St. Louis (0-1)

G - Pascal Leclaire, 3 saves, 4 attempts

Road - Dec. 20, 2005 at Detroit (1-2)

G - Pascal Leclaire, O saves, 2 attempts

FIRST GOAL

Home - Bruce Gardiner (Krzysztof Oliwa, Kevyn Adams) at 7:34 of

1st period vs. Chicago's Jocelyn Thibault on Oct. 7,

2000

Road - Rostislav Klesla (Serge Aubin, Kevin Dineen) at 2:25 of 1st

period at Calgary's Mike Vernon on Oct. 12, 2000

FIRST GOAL AGAINST

Home - Reto Von Arx at 6:10 of 2nd period against Ron Tugnutt vs.

Chicago on Oct. 7, 2000

Road - Jarome Iginla at 10:10 of 1st period against Ron Tugnutt at

Calgary on Oct. 12, 2000

FIRST GOAL BY DEFENSEMAN

Home - Rostislav Klesla (Robert Kron, Mattias Timander) at 14:33 of 3rd period vs. San Jose's Evgeni Nabokov on Oct. 25,

2000

Road - Rostislav Klesla (Serge Aubin, Kevin Dineen) at 2:25 of 1st

period at Calgary's Mike Vernon on Oct. 12, 2000

FIRST POWER PLAY GOAL

Home - Tyler Wright (Petteri Nummelin, Mattias Timander) at 2:19

of 3rd period vs. Los Angeles on Oct. 9, 2000

Road - David Vyborny (Jamie Heward, Tyler Wright) at 17:43 of 1st

period at Colorado on Oct. 14, 2000

FIRST SHORTHANDED GOAL

Home - Jamie Pushor (Serge Aubin, Kevyn Adams) at 7:32 of 2nd

period vs. Vancouver on Nov. 19, 2000

Road - Robert Kron (Jamie Pushor) at 0:43 of OT at Florida on Mar.

9, 2001

FIRST GAME-WINNING GOAL

Home - Jamie Heward (Petteri Nummelin, Tyler Wright) at 6:37 of

1st period vs. Washington on Oct. 27, 2000

Road - Kevyn Adams (David Vyborny) at 4:13 of 3rd period at Cal-

gary on Oct. 12, 2000

FIRST GAME-TYING GOAL

Home - Serge Aubin (Kevin Dineen, Bruce Gardiner) at 5:12 of 3rd

period vs. Ottawa on Dec. 21, 2000

Road - Tyler Wright (Jamie Pushor, Steve Heinze) at 10:22 of 3rd

period at Toronto on Feb. 14, 2001

FIRST EMPTY NET GOAL

Home - Serge Aubin (Kevyn Adams, Steve Heinze) at 19:40 of 3rd

period vs. Los Angeles on Oct. 31, 2000

Road - Serge Aubin (Steve Heinze, Bruce Gardiner) at 19:52 of 3rd

period at NY Islanders on Dec. 23, 2000

FIRST OVERTIME GOAL

Home - Geoff Sanderson (Frantisek Kucera, Lyle Odelein) at 4:51 of

OT vs. Boston on Dec. 8, 2000

Road - Robert Kron (Jamie Pushor) at 0:43 of OT at Florida on Mar.

9, 2001

FIRST SHOOTOUT GOAL

Home - Mark Hartigan (against Dwayne Roloson, 3rd round) vs.

Minnesota on Oct. 28, 2005

Road - Jaroslav Balastik (against Manny Fernandez, 3rd round) at

Minnesota on Nov. 30, 2005

FIRST SHOOTOUT GAME-WINNING GOAL

Home - Trevor Letowski (against Dwayne Roloson, 3rd round) vs.

Minnesota on Oct. 28, 2005

Road - Jaroslav Balastik (against Manny Fernandez, 3rd round) at

Minnesota on Nov. 30, 2005

FIRST FACE-OFF

Robert Kron vs. Chicago's Alexei Zhamnov on Oct. 7, 2000 (won)

FIRST SHOT ON GOAL

Kevyn Adams at 1:41 of 1st period vs. Chicago on Oct. 7, 2000

FIRST MINOR PENALTY

Serge Aubin at 10:59 of 1st period vs. Chicago on Oct. 7, 2000 (Boarding)

FIRST MAJOR PENALTY

Jamie Pushor at 17:14 of 2nd period vs. Chicago on Oct. 7, 2000 (Fighting Vandenbussche)

FIRST MISCONDUCT PENALTY

Kevin Dineen at 20:00 of 3rd period at Colorado on Oct. 14, 2000 (Game)

FIRST GOALTENDER WIN

Home - Marc Denis, 32 saves vs. Washington on Oct. 27, 2000 (3-1)

Road - Ron Tugnutt, 19 saves at Calgary on Oct. 12, 2000 (3-2)

FIRST GOALTENDER LOSS

Home - Ron Tugnutt, 20 saves vs. Chicago on Oct. 7, 2000 (3-5)

Road - Marc Denis, 30 saves at Colorado on Oct. 14, 2000 (1-3)

FIRST SHUTOUT WIN

Home - Ron Tugnutt, 31 saves vs. Minnesota on Jan. 15, 2001 (3-0)
Road - Ron Tugnutt, 27 saves at Montreal on Dec. 18, 2000 (2-0)

FIRST SHUTOUT AGAINST

Home - Trevor Kidd, 30 saves vs. Florida on Nov. 17, 2000 (0-3)

Road - Ed Belfour, 14 saves at Dallas on Nov. 1, 2000 (0-4)

FIRST MULTI-POINT GAME

Home - Serge Aubin (2g) vs. Los Angeles on Oct. 31, 2000 Road - Kevyn Adams (2g) at Calgary on Oct. 12, 2000

FIRST TWO-GOAL GAME

Home - Serge Aubin vs. Los Angeles on Oct. 31, 2000 Road - Kevyn Adams at Calgary on Oct. 12, 2000

FIRST TWO-ASSIST GAME

Home - Steve Heinze (2a) vs. San Jose on Nov. 9, 2000 Road - Jan Caloun (2a) at Pittsburgh on Oct. 21, 2000

FIRST HAT TRICK

Home - Geoff Sanderson (3g) vs. Nashville on Feb. 10, 2001
Road - Deron Quint (3g) at Florida on Mar. 9, 2001

FIRST HAT TRICK AGAINST

Home - Bill Guerin (3g) vs. Boston on Feb. 4, 2002

Road - Marian Gaborik (3g) at Minnesota on Mar. 10, 2002

FIRST THREE-POINT GAME

Home - Geoff Sanderson (3g) vs. Nashville on Feb. 10, 2001

Road - Espen Knutsen (1g, 3a), Geoff Sanderson (2g, 1a), Serge

Aubin (2g, 1a) and Steve Heinze (1g, 2a) at NY Islanders on Dec. 23, 2000

FIRST THREE-ASSIST GAME

Home - Robert Kron (3a) vs. Phoenix on Feb. 28, 2001

Road - Espen Knutsen (3a) at NY Islanders on Dec. 23, 2000

FIRST FOUR-GOAL GAME

Home - none

Road - Geoff Sanderson (4g) at Calgary on Mar. 29, 2003

FIRST FOUR-POINT GAME

Home - Espen Knutsen (5a) vs. Calgary on Mar. 24, 2001
Road - Espen Knutsen (1g, 3a) at NY Islanders on Dec. 23, 2000

FIRST FOUR-ASSIST GAME

Home - Espen Knutsen (5a) vs. Calgary on Mar. 24, 2001 Road - Andrew Cassels (4a) at Calgary on Mar. 29, 2003

FIRST FIVE-POINT GAME

Home - Espen Knutsen (5a) vs. Calgary on Mar. 24, 2001

Road - Andrew Cassels (1g, 4a) and Geoff Sanderson (4g, 1a) at

Calgary on Mar. 29, 2003

FIRST FIVE-ASSIST GAME

Home - Espen Knutsen (5a) vs. Calgary on Mar. 24, 2001

Road - None

FIRST PENALTY SHOT

Home - Robert Kron (against Steve Shields at 5:34 of 1st period) vs.

San Jose on Nov. 9, 2000 (No Goal)

David Vyborny (against Tomas Vokoun at 18:01 of 3rd period)

vs. Nashville on Mar. 19, 2001 (Goal)

Road - David Vyborny (against Robbie Tallas at 7:16 of 2nd period) at

Chicago on Oct. 15, 2000 (Goal)

Andrej Nedorost (against Cristobal Huet at 16:09 of 2nd period) at Los Angeles on Mar. 25, 2003 (No Goal)

FIRST PENALTY SHOT AGAINST

Home - Jeremy Roenick (against Marc Denis at 17:06 of 2nd period)

vs. Phoenix on Feb. 28, 2001 (No Goal)

Tony Hrkac (against Marc Denis at 16:23 of 3rd period) vs.

Atlanta on Apr. 12, 2002 (Goal)

Road - Shjon Podein (against Marc Denis at 13:42 of 2nd period) at

Colorado on Dec. 12, 2001 (No Goal)

Jonathan Cheechoo (against Pascal Leclaire at 0:32 of 3rd period) at San Jose, Feb. 23, 2004 (Goal)



NHL ALL-STAR GAME PARTICIPANTS

Year	Site	Player	Team	Statistics	Results	
2002	Los Angeles, CA – STAPLES Center	Espen Knutsen	World	1g-2a=3pts	Won, 8-5	
2003	Sunrise, FL - Office Depot Center	Ray Whitney	West	0g-1a=1pt	Won, 6-5 SO	
2004	St. Paul, MN – Xcel Energy Center	Rick Nash	West	0g-0a=0pts	Lost, 6-4	
2007	Dallas, TX – American Airlines Center	Rick Nash	West	2g-2a=4pts	Won, 12-9	
2008	Atlanta GA – Philips Arena	Rick Nash	West	3g-0a=3pts	Lost, 8-7	
2009	Montreal, PQ – Bell Centre	Rick Nash	West	1g-2a=3pts	Lost, 12-11 SO	
2011	Raleigh, NC – RBC Center	Rick Nash	Team Staal	1g-1a=3pts	Lost, 11-10	
2015	COLUMBUS, OH - NATIONWIDE ARENA	Nick Foligno	Team Foligno	1g-1a=2pts	Lost, 12-17	
		Ryan Johansen	Team Foligno	2g-2a=4pts	Lost, 12-17	All-Star Game MVP
		Sergei Bobrovsky	unable to play due	to injury		
2016	Nashville, TN - Bridgestone Arena	Brandon Saad	Metropolitan	0g-1a=1pts	Lost, 6-9 in Semifin	als
2017	Los Angeles, CA - STAPLES Center	Cam Atkinson	Metropolitan	3g-2a=5pts (2 gm)	Won, 4-3 in Finals	
		Sergei Bobrovsky	Metropolitan	16 saves	Won, 4-3 in Finals	
		Seth Jones	Metropolitan	2g-0a=2pts (2 gm)	Won, 4-3 in Finals	

NHL YOUNGSTARS GAME PARTICIPANTS

Year	Site	Player	Team	Statistics	Results
2002	Los Angeles, CA – STAPLES Center	Rostislav Klesla	West	unable to play d	ue to injury
2003	Sunrise, FL – Office Depot Center	Rostislav Klesla	West	0g-0a=0pts	Lost, 8-3
		Rick Nash	West	2g-1a=3pts	Lost, 8-3
2004	St. Paul, MN – Xcel Energy Center	Nikolai Zherdev	West	1g-1a=2pts	Won, 7-3
2009	Montreal, PQ – Bell Centre	Steve Mason	West	unable to play d	ue to injury

NHL ALL-STAR WEEKEND ROOKIE PARTICIPANTS

Year	Site	Player	Team
2012	Ottawa, ON - Scotiabank Place	Ryan Johansen	Team Chara

NHL ALL-STAR TEAM

Year	Player	Position	Team
2008-09	Steve Mason	Goaltender	Second Team
2012-13	Sergei Bobrovsky	Goaltender	First Team
2016-17	Sergei Bobrovsky	Goaltender	First Team

NHL ALL-ROOKIE TEAM

Year	Player	Position
2001-02	Rostislav Klesla	Defense
2002-03	Rick Nash	Forward
2008-09	Steve Mason	Goaltender
2016-17	Zach Werenski	Defense

JACK ADAMS TROPHY

The Jack Adams Trophy is presented annually "to the NHL coach adjudged to have contributed the most to his team's success" as voted on by the National Hockey League Broadcasters Association.

2016-17 John Tortorella Finalists - Mike Babcock, Toronto; Todd McLellan, Edmonton

MAURICE "ROCKET" RICHARD TROPHY

The Maurice "Rocket" Richard Trophy is presented annually "to the player finishing the regular season as the League's goal-scoring leader." 2003-04 Rick Nash (41 goals) Shared with Atlanta's Ilya Kovalchuk and Calgary's Jarome Iginla

CALDER MEMORIAL TROPHY

The Calder Memorial Trophy is presented annually "to the player selected as the most proficient in his first year of competition in the National Hockey League." Winner selected in a poll by the Professional Hockey Writers' Association at the end of the regular schedule.

2002-03 Rick Nash (Finalist) Winner – Barret Jackman, St. Louis; Other Finalist – Henrik Zetterberg, Detroit

2008-09 Steve Mason Finalists - Bobby Ryan, Anaheim; Kris Versteeg, Chicago

2016-17 Zach Werenski (Finalist) Winner - Auston Matthews, Toronto; Other Finalist - Patrik Laine, Winnipeg

NHL FOUNDATION PLAYER AWARD

The NHL Foundation Player Award is presented annually to a player "in recognition of his commitment and service to charities in his community." 2008-09 Rick Nash Finalists – Dustin Brown, Los Angeles; Alex Kovalev, Montreal



VEZINA TROPHY

The Vezina Trophy is presented to the "goalkeeper adjudged to be the best at his position" as voted by the general managers of each of the 30 clubs.

2008-09 Steve Mason (Runner-Up) Winner - Tim Thomas, Boston; Other Finalist - Niklas Backstrom, Minnesota

2012-13 Sergei Bobrovsky Finalists - Henrik Lundqvist, NY Rangers; Antti Niemi, San Jose 2016-17 Sergei Bobrovsky Finalists - Braden Holtby, Washington; Carey Price, Montreal

BILL MASTERTON TROPHY

2000-01 Kevin Dineen (Finalist) Winner - Adam Graves, NY Rangers; Other Finalist - Ray Ferraro, Atlanta
2001-02 Kevin Dineen (Finalist) Winner - Saku Koivu, Montreal; Other Finalist - Ron Francis, Carolina

BILL MASTERTON TROPHY NOMINEES

The Columbus chapter of the Professional Hockey Writers' Association nominates players for the award, which is given annually to the player who best exemplifies the qualities of perseverance, sportsmanship and dedication to hockey.

2000-01	Kevin Dineen	2006-07	Fredrik Norrena	2011-12	Curtis Sanford	2016-17	Sergei Bobrovsky
2001-02	Kevin Dineen	2007-08	Pascal Leclaire	2012-13	Vinny Prospal		
2002-03	Luke Richardson	2008-09	Raffi Torres	2013-14	Nick Foligno		
2003-04	Manny Malhotra	2009-10	Jared Boll	2014-15	Nick Foligno		
2005-06	Duvie Westcott	2010-11	Derek MacKenzie	2015-16	Fedor Tyutin		

MARK MESSIER LEADERSHIP AWARD

The Mark Messier Leadership Award is presented annually to a player "in recognition of his commitment and service to charities in his community" as voted on by NHL HHOF forward Mark Messier.

2016-17 Nick Foligno Finalists - Ryan Getzlaf, Anaheim; Mark Giordano, Calgary

KING CLANCY MEMORIAL TROPHY

Manny Malhotra

2016-17 Nick Foligno

2006-07

KING CLANCY MEMORIAL TROPHY NOMINEES

2012-13

The King Clancy Memorial Trophy is presented to "the player who best exemplifies leadership qualities on and off the ice and has made a noteworthy contribution in his community." Team members nominate a player to represent each club in league-wide voting.

2000-01	Ron Tugnutt	2007-08	Manny Malhotra	2013-14	Derek MacKenzie
2001-02	Tyler Wright	2008-09	Rick Nash	2014-15	Nick Foligno
2002-03	Tyler Wright	2009-10	Rick Nash	2015-16	Boone Jenner
2003-04	Tyler Wright	2010-11	Rick Nash	2016-17	Nick Foligno
2005-06	Manny Malhotra	2011-12	Derek Dorsett		

Adrian Aucoin



NHL THREE STARS OF THE MONTH

Month	Player	Notes
-------	--------	-------

March 2009Rick Nash3rd Star – Tallied 10-7-17 in 15 games, including unassisted hat trick at Detroit on Mar. 7.March 2013Sergei Bobrovsky3rd Star – Went 9-2-3 with a 1.49 GAA, .950 SV% and three shutouts in 14 games.December 2014Sergei Bobrovsky3rd Star – Went 9-1-1 with a 2.13 GAA, .937 SV% and one shutouts in 10 games.

December 2016 Sergei Bobrovsky 1st Star - Went 12-0-0 with a 1.75 GAA and .939 SV% in 12 games.

March 2017 Sergei Bobrovsky 2nd Star - Went 9-1-1 with a 1.09 GAA, .967 SV% and four shutouts in 11 games.

NHL ROOKIE OF THE MONTH

Month Player Notes
November 2002 Rick Nash Tallied 4-5-9

November 2002 Rick Nash Tallied 4-5-9 in 14 games and had first career two-goal game vs. NY Rangers on Nov. 9.

October 2008 Derick Brassard Collected 4-5-9 in 10 games to lead all rookies in scoring during the month.

November 2008 Steve Mason Went 5-2-1 with a 2.09 GAA, .919 SV% and two shutouts in eight games.

Went 7-5-0 with a 1.41 GAA, .950 SV% and three shutouts in 12 games.

November 2016 Zach Werenski Posted 3-7-10 in 14 games to lead all rookie defensemen and fifth-T among all NHL blueliners in scoring.

NHL PLAYER/THREE STARS OF THE WEEK

NHL PLATEK/II	ikee jiak	OL THE MEEV
Week	Player	Notes
Dec. 4-10, 2000	Marc Denis	2-0-1, 1.58 GAA, .953 SV% in three games
Mar. 12-18, 2001	Ron Tugnutt	2-0-0, 0.00 GAA, 1.000 SV% in two games
Feb. 23-29, 2004	David Vyborny	3-6-9 in four games
Jan. 23-29, 2006	David Vyborny	3-6-9 in four games
Jan. 22-28, 2007	Fredrik Norrena	2nd Star - 2-0-0, 1.88 GAA, .949 SV% in two games
Jan. 21-27, 2008	Pascal Leclaire	3rd Star – 2-0-0, .1.00 GAA, .968 SV% in two games
Nov. 3-9, 2008	Steve Mason	2nd Star - 3-0-0, 2.61 GAA, .907 SV% in three games
Dec. 29-Jan. 4, 2009	Rick Nash	1st Star – 2-7-9 in four games
Mar. 2-8, 2009	Rick Nash	3rd Star – 4-2-6 in three games
Jan. 4-10, 2010	Mathieu Garon	3rd Star – 3-0-0, 1.46 GAA, .940 SV% in three games
Nov. 1-7, 2010	Mathieu Garon	2nd Star - 2-1-0, 1.01 GAA, .962 SV% in three games
Nov. 15-21, 2010	Rick Nash	1st Star - 6-0-6 in three games
Dec. 6-12, 2010	Rick Nash	3rd Star – 3-3-6 in three games
Feb. 21-27, 2011	Matt Calvert	3rd Star – 5-1-6 in three games
Mar. 4-10, 2013	Sergei Bobrovsky	1st Star – 4-0-0, 0.77 GAA, .972 SV% in four games
Mar. 11-17, 2013	Sergei Bobrovsky	3rd Star - 1-0-2, 0.62 GAA, .982 SV% in three games
Apr. 8-14, 2013	Sergei Bobrovsky	1st Star – 3-0-0, 0.97 GAA, .971 SV% in three games
Mar. 3-9, 2014	Artem Anisimov	2nd Star -4-0-4 (incl. 3 GWG) in four games
Mar. 10-16, 2014	Sergei Bobrovsky	1st Star - 2-0-1, 1.58 GAA, .950 SV% in three games
Apr. 7-13, 2014	Ryan Johansen	3rd Star - 2-4-6 in four games
Dec. 1-7, 2014	Sergei Bobrovsky	2nd Star - 3-0-0, 1.62 GAA, .956 SV% in three games
Jan. 19-25, 2015	Ryan Johansen	1st Star - Tallied 2-2-4 in ASG debut and named MVP of 2015 All-Star Game
Mar. 9-15, 2015	Scott Hartnell	1st Star - 5-0-5 in four games
Mar. 23-29, 2015	Cam Atkinson	2nd Star - 4-3-7, +6 in three games
Mar. 30-Apr. 5, 2015	Nick Foligno	3rd Star - 4-1-5 in three games
Jan. 25-31, 2016	Cam Atkinson	2nd Star - 4-1-5 in two games
Dec. 5-11, 2016	Sam Gagner	3rd Star - 3-3-6, +4 in three games
Feb. 27-Mar. 5, 2017	Sergei Bobrovsky	2nd Star - 2-0-1, 0.33 GAA, .989 SV%, two shutouts in three games

OLYMPIC GAMES PARTICIPANTS

Year	Player	Team	Statistics (medal)	Year	Player	Team	Statistics (medal)
2006	Adam Foote	Canada	0g-1a=1pt	2010	Samuel Pahlsson	Sweden	0g-1a-1pt
2006	Rick Nash	Canada	0g-1a=1pt	2010	Fedor Tyutin	Russia	0g-2a=2pts
2006	Radoslav Suchy	Slovakia	1g-1a=2pts	2014	Fedor Tyutin	Russia	0g-0a=0pts
2006	David Vyborny	Czech Republic	1g-3a=4pts (bronze)	2014	Artem Anisimov	Russia	0g-0a=0pts
2010	Jan Hejda	Czech Republic	0g-0a=0pts	2014	Sergei Bobrovsky	Russia	1-0-1, 1.15 GAA, .952 SV%
2010	Milan Jurcina	Slovakia	0g-0a=0pts	2014	Nikita Nikitin	Russia	0g-1a=1pt
2010	Fredrik Modin	Sweden	0g-1a=1pt	2014	Marian Gaborik	Slovakia	DNP (Injured)
2010	Rick Nash	Canada	2g-3a=5pts (gold)				



"JACKETS FANS"

MOST VALUABLE PLAYER AWARD

Awarded to the player deemed "most valuable" to the team as voted by fans via on-line voting since 2006-07.

2006-07: Fredrik Norrena 2007-08: Rick Nash 2008-09: Steve Mason

2009-10: Rick Nash 2010-11: R.J. Umberger 2011-12: Derek Dorsett

2012-13: Sergei Bobrovsky

2013-14: Ryan Johansen 2014-15: Nick Foligno

2015-16: Boone Jenner 2016-17: Sergei Bobrovsky

"JOHN H. McCONNELL" MOST COURAGEOUS PLAYER AWARD

Awarded to the player who "day in and day out exhibited hard work, dedication and a willingness to overcome obstacles in his commitment to the team," as voted by Blue Jackets players since 2006-07.

2006-07: Fredrik Modin

2007-08: Rick Nash 2008-09: Andrew Murray

2009-10: Jared Boll

2010-11: R.J. Umberger 2011-12: Derek Dorsett

2012-13: Sergei Bobrovsky

2013-14: Derek MacKenzie

2014-15: Sergei Bobrovsky 2015-16: Boone Jenner

2016-17: Sergei Bobrovsky

OUTSTANDING DEFENSEMAN AWARD

Awarded to the team's top defenseman, as voted on by members of the local media since 2006-07.

2006-07: Rostislav Klesla

2007-08: Jan Hejda 2008-09: Jan Hejda

2009-10: Kris Russell

2010-11: Fedor Tyutin 2011-12: Nikita Nikitin

2011-12: Nikita Nikitin 2012-13: Fedor Tyutin

2013-14: James Wisniewski 2014-15: David Savard

2015-16: Ryan Murray 2016-17: Seth Jones

MOST IMPROVED PLAYER AWARD

Awarded to the player deemed to have improved the most during the course of the regular season, as voted by the team's television and radio

broadcasters since 2006-07.

2006-07: Ole-Kristian Tollefsen

2007-08: Pascal Leclaire

2008-09: Marc Methot

2009-10: Kris Russell

2010-11: Derek MacKenzie

2011-12: Derek Dorsett

2012-13: Matt Calvert

2013-14: Ryan Johansen 2014-15: Nick Foligno

2015-16: Boone Jenner

2015-16: Boone Jenner

2016-17: Alexander Wennberg

THREE STARS AWARD

Awarded to the player who accumulated the most points in voting for the Three Stars of the Game throughout the course of the regular season (1st Star - 5 pts., 2nd Star - 3 pts., 3rd Star - 1 pt.) since 2000-01.

2000-01: Ron Tugnutt

2001-02: Ray Whitney

2002-03: Marc Denis

2003-04: Rick Nash 2005-06: Rick Nash

2006-07: Rick Nash

2007-08: Rick Nash

2008-09: Steve Mason

2009-10: Steve Mason

2010-11: Rick Nash

2011-12: Steve Mason

2012-13: Sergei Bobrovsky

2013-14: Sergei Bobrovsky

2014-15: Sergei Bobrovsky

2015-16: Boone Jenner

2016-17: Sergei Bobrovsky

COLUMBUS BLUE JACKETS PLAYER COMMUNITY SERVICE AWARD

Awarded to the player who went above and beyond off the ice in support of charitable initiatives benefiting those in need throughout the community, as selected by the Blue Jackets Foundation and community development staff since 2002-03.

2002-03: Tyler Wright

2003-04: Luke Richardson

2005-06: Manny Malhotra 2006-07: Jody Shelley

2007-08: Dan Fritsche

2008-09: Rick Nash

2009-10: R.J. Umberger

2010-11: Jared Boll

2011-12: Marc Methot


2012-13: Derek MacKenzie 2013-14: Derek MacKenzie

2014-15: Nick Foligno

2015-16: David Clarkson

2016-17: Nick Foligno

MEDIA INFORMATION





KAREN DAVIS, DIRECTOR OF COMMUNICATIONS

Karen Davis is the director of communications for the Columbus Blue Jackets and has spent the last 17 years leading and supporting publicity efforts of the club and Nationwide Arena. In her current role, she is responsible for non-hockey media relations and publicity efforts. She also supports the club's team services initiatives, including the management of player appearance requests.

Davis originally joined Nationwide Arena as public relations manager in June 2000, three months prior to the facility's grand opening. During her first ten years with the organization, she orchestrated public relations campaigns and served as the venue's primary media contact for the arena's numerous concerts, family shows and sporting events.

Before moving to Columbus, Davis spent six years with the Detroit Red Wings and two years at Detroit's Joe Louis Arena. She served in a variety of capacities with the club during her tenure that included back-to-back Stanley Cup championship seasons in 1996-97 and

A native of suburban Detroit, Davis is a graduate of Michigan State University.



GLENN ODEBRALSKI, MANAGER OF COMMUNICATIONS

Glenn Odebralski joined the Columbus Blue Jackets as manager of communications in August 2014 after spending the previous seven seasons with the Florida Panthers. In his current role, he assists in the creation of all hockey related media content including game notes and releases as well as the management of interview requests and other initatives.

Prior to joining the Blue Jackets organization, Odebralski served as the senior manager of communications and digital media for Sunrise Sports & Entertainment, the Florida Panthers and BB&T Center, overseeing various SS&E websites; creating and updating with written, video, photo and other content. He also helped direct media relations activities at home and on the road while providing daily hockey information.

A native of Corfu, N.Y., Odebralski, graduated from the State University of New York at Cortland with Bachelor's Degrees in sport management and business economics. He has also spent time in various grad assistant programs and internships, working for the Buffalo Sabres, Buffalo Bills, Batavia Muckdogs and the SUNY Cortland football team.

MEDIA CREDENTIALS

Press box seating at Nationwide Arena is assigned for each game. Requests for individual game passes will be issued on a priority basis to media on specific assignments only. Such requests should be submitted via email to Karen Davis at kdavis@BlueJackets.com no later than 5 p.m. the day before a home game. Photo ID will be required when picking up credentials. Media must visibly wear credentials at all times.

MEDIA ENTRANCE/CREDENTIAL PICKUP

Credentials can be picked up at the Tower Entrance, located on the south side of Nationwide Arena (corner of Nationwide and Marconi Blvds.) starting three hours prior to game time. After the game begins, credentials will be available at the Big Lots Box Office Will Call Window located at the southwest corner of the arena.

Media parking is available in the Arena District's Cinema Garage [245 Marconi Blvd., Columbus, OH 43215] for a reduced charge of \$4 per vehicle. This garage will require pre-paid parking using an online reservation system. Media members will receive a code upon confirmation of their requested credential from the Blue Jackets Communications Department. Media members can then visit www.arenadistrictparking.com and enter the code to receive the discounted rate. Purchasers may either print their parking pass or receive it on their mobile phone to present to the attendant upon arrival and exit. Additional media parking is available for \$5 at Lot H, located on Brodbelt Lane, just west of Express Live! and across the street from Huntington Park.

DINING FACILITIES

The Media Dining Room is located on the event level of Nationwide Arena. Admittance to this area is restricted to Blue Jackets game night staff, working media, visiting team and League officials. Please show your credential to the attendant for entrance. Meals will be served prior to all home games. The cost is \$10 per person.

GAME DAY INTERVIEWS

If the team has a morning skate, players and Head Coach John Tortorella will be available at its conclusion. When the team does not hold a morning skate, John Tortorella will meet the media 2 1/2 hours before game time with requested players available immediately after outside the team dressing room.

NO AUTOGRAPHS DURING MEDIA ACCESS PERIODS.

BROADCAST & LIVE SHOTS

Blue Jackets player and coach requests for that night's broadcast or live shots should be arranged prior to the end of the team's morning skate on game day if at all possible. If an intermission request is to be made during the course of the game, please notify a member of the Communications Department staff as soon as possible prior to the end of the period.

POST-GAME INTERVIEWS

Both team dressing rooms will be open to the media no later than five minutes after the game. Head Coach John Tortorella will meet with the media in the press conference room, located down the hall from team dressing rooms, as soon as all player interviews have concluded.

The press box is located above sections 213-219 on the south/southeast side of Nationwide Arena. An elevator is located near the ticket office. Private booths are assigned for NHL off-ice officials (PL023), video replay officials (PL027), home TV (PL019) and radio (PL018), visiting TV (PL020) and radio (PL021), as well as visiting team management (PL022). On most nights, two booths (PL014 and PL015) will be designated for print media.

Requests for photo credentials will be handled the same way as media passes. Photo positions are limited and will be assigned by the Blue Jackets Communications Department. Photographers must comply with space assignments and shooting regulations established by the club and the NHL and shoot from designated areas only. Photographers requiring additional information, including equipment and strobe rental, should contact Team Photographer Jamie Sabau at (614) 284-2205.

PRACTICES

The Blue Jackets conduct most practices at the OhioHealth Ice Haus, the club's official practice facility located on the west side of Nationwide Arena. Unless a team meeting is called, the dressing room will be open to the media immediately after the first player leaves the ice. Requests for interviews to be conducted at a location other than Nationwide Arena or outside regularly scheduled accessibility periods must be arranged through the Blue Jackets Communications Department.

STATISTICIANS

Television and radio rightsholders who need statisticians to assist with their broadcasts must contact the Blue Jackets Communications Department at least 24 hours. in advance of the game. Statisticians will be available and require compensation for their services.

PRESS BOX MICROSITE ON BLUEJACKETS.COM

The Blue Jackets "Press Box" microsite on Blue Jackets. com provides media and fans the latest comprehensive information on the team in one place. The "Press Box" contains links to club press releases, recent news articles, daily clips, game notes, post-game notes, Jackets TV video features, post-game audio, weekly reports, media guide, season in review guide, as well as apply for single game credentials. Visit the site at BlueJackets.com/PressBox. Media can also get the latest updates via the PR twitter account @ BlueJacketsPR.

GAME NOTES

Complete sets of NHL game notes will be available in the Press Room and Press Box on game days. NHL game notes, along with League statistics, will also be available online at BlueJackets.com/PressBox and NHLmedia.com. A weekly report will also be distributed and available online each Monday during the season by 5 p.m. ET. If members of the media are not currently receiving team news via e-mail and would like to be added to the club's distribution list, please contact Glenn Odebralski at godebralski@BlueJackets.com.

STAFF CONTACT INFORMATION

The Blue Jackets office number is (614) 246-4625. To reach members of the Communications Department:

Todd Sharrock

Vice President of Communications & Team Services (614) 246-4157 / tsharrock@BlueJackets.com Twitter: @ToddSharrock

Karen Davis Director of Communications (614) 246-4310 / kdavis@BlueJackets.com Twitter: @KarenDavisCBJ

Glenn Odebralski Manager of Communications (614) 246-0288 / godebralski@BlueJackets.com Twitter: @GlennOdebralski

Chris Krenn Communications Assistant (813) 210-3376 / ckrenn@BlueJackets.com

Twitter: @Chris Krenn



NHL NEW YORK OFFICE & NHL ENTERPRISES, L.P.

1185 Avenue of the Americas, 15th Floor New York, NY 10036 Phone: 212-789-2000 Fax: 212-789-2020

NHL MONTREAL OFFICE

1800 McGill College Avenue Suite 2600 Montreal, Que. H3A 3J6 Phone: 514-841-9220 Fax: 514-841-1070

NHL TORONTO OFFICE & NHL CANADA, L.P.

50 Bay Street, 11th Floor Toronto, Ont. M5J 2X8 Phone: 416-359-7900 Fax: 416-981-2779 PR Fax: 416-981-2769



NHL COMMISSIONER GARY B. BETTMAN



DEPUTY COMMISSIONER BILL DALY

EXECUTIVE

Commissioner:	Gary B. Bettman
Deputy Commissioner:	
Senior Executive Vice President of Hockey Operations:	Colin Campbell

COMMUNICATIONS	
Executive Vice President, Communications	Gary Meagher
Group Vice President, Communications	Frank Brown
Group Vice President, Communications	John Dellapina
Senior Vice President, Event Communications & Player Development	Jamey Horan
Vice President, Corporate Communications	Jennifer Neziol
Statistician & Information Officer	
Senior Director, News Services	Greg Inglis
Director, Communications	Nirva Milord
Director, Communications	Jennifer Moad
Director, Event Communications & Player Development	
Director, Communications	Julie Young
Senior Manager, Communications	Trevor Bjergso
Senior Manager, Communications	
Manager, Communications	Chris Ackroyd
Manager, Communications	Josh Bernstein
Manager, Event Communications & Player Development	
Manager, Communications	Brendon Crossman
Manager, Communications	Jasmine Ghafour
Coordinator, Communications	Dylan Cooper
Coordinator, Event Communications & Player Development	Megan Cooper
Coordinator, Event Communications & Player Development	
Assistant, Event Communications & Player Development	Gina Morra

REFEREES

Name	. Number
Anderson, Reid*	
Brenk, Jacob	26
Charron, Francis	
Chmielewski, Tom	18
Dwyer, Gord	19
Furlatt, Eric	27
Hanson, Trevor	14
Hebert, Ghislain	22
Hebert, Jean	15
Jackson, Dave	8
Joannette, Marc	25
Kowal, Tom	32
Kozari, Steve	
Lambert, Pierre*	

L'Ecuyer, Frederick	17
Lee, Chris	28
Leggo, Mike	3
Luxmore, Thomas John	21
MacDougall, Peter*	45
McCauley, Wes	4
McIsaac, Jon	2
Meier, Brad	
Morton, Dean	36
Nicholson, Kendrick	30
O'Halloran, Dan	
O'Rourke, Dan	9
Peel, Tim	20
Pochmara, Brian	

Name......Number

Name	Number
Pollock, Kevin	33
Rank, Garrett	7
Rehman, Kyle	10
Romasko, Evgeny*	39
Rooney, Chris	
Schlenker, Chris*	48
Skilliter, Graham	
South, Furman*	44
St-Laurent, Francois	38
St. Pierre, Justin	12
Sutherland, Kelly	11
Voss, Cameron*	41
Walsh, lan	
Watson, Brad	23

LINESMEN

Name	Number
Alphonso, Shandor	52
Amell, Derek	75
Barton, Steve	59
Berg, Devin	87
Brisebois, David	96
Cameron, Lonnie	
Cherrey, Scott	50
Cormier, Michel	76
Daisy, Ryan	81
Devorski, Greg	
Driscoll, Scott	
Galloway, Ryan	82
Gawryletz, Brandon	

Gibbons, Ryan	58
Gibbs, Darren	
Henderson, Don	9 [,]
Heyer, Shane	5!
Knorr, Trent	
Kovachik, Brad	7 ⁻
Mach, Brian	78
MacPherson, Matt	
Miller, Steve	
Mills, Bevan*	5
Murchison, Kiel	
Murphy, Brian	
Murray lonny	

Name	
Nagy, Kory	97
Nansen, Derek	70
Nowak, Tim	77
Pancich, Bryan	94
Racicot, Pierre	65
Rody, Vaughan	
Sericolo, Anthony	84
Smith, Andrew	51
Shewchyk, Mark	92
Suchanek, Libor*	60
Wheler, Mark	56

indicates minor league official

SEPTEM	BER	JANUAR)	<u></u>
21	2017 NHL China Games™: Los Angeles Kings vs. Vancouver	1	2018 Bridgestone NHL Winter Classic®: Buffalo Sabres
	Canucks (Mercedez-Benz Arena, Shanghai, China)	•	at New York Rangers (Citi Field, New York, NY)
21	6th Annual CCM/USA Hockey All-American Prospects	Week of 15th	NHL Central Scouting Mid-Season Rankings release
	Game (KeyBank Center, Buffalo, NY)	20	18th Annual Scotiabank Hockey Day in Canada (Host:
23	2017 NHL China Games™: Vancouver Canucks vs. Los		Corner Brook, Nfld.)
	Angeles Kings (Wukesong Arena, Beijing, China)	25	CHL/NHL Top Prospects Game (Guelph, Ont.)
24	2017 Kraft Hockeyville™ USA: Pittsburgh Penguins vs. St.	26-29	NHL All-Star Break (no games played)
	Louis Blues (UPMC Lemieux Sports Complex, Cranberry	26-28	No scheduled practices – dressing rooms closed
	Township, Penn.)	27-29	2018 NHL All-Star Weekend (Amalie Arena, Tampa Bay,
25	2017 Kraft Hockeyville Canada: Ottawa Senators vs. New		Fla.)
	Jersey Devils (Credit Union Place, Summerside, PEI)	30	NHL regular season resumes
OCTOBE	R	FEBRUAR	RY
3	Opening day playing rosters set (5 p.m. ET)	1	Hockey Is for Everyone Month
4	Opening night of 2017-18 NHL regular season (4 games)	26	2018 NHL Trade Deadline (3 p.m. ET)
4	Pittsburgh Penguins raise Stanley Cup banner (vs. St.		
	Louis Blues)	MARCH	
5	First regular-season game at Little Caesars Arena	1	NHL Green Month
	(Minnesota Wild @ Detroit Red Wings)	2-4	Hockey Week Across America (USA Hockey)
6	First NHL game for Vegas Golden Knights (vs. Dallas	3	2018 Coors Light NHL Stadium Series™: Toronto Maple
	Stars)	•	Leafs at Washington Capitals (Navy-Marine Corps
10	First NHL home game for Golden Knights at T-Mobile		Memorial Stadium, Annapolis, Md.)
00	Arena (vs. Arizona Coyotes)	19-21	NHL General Managers' Meeting (Boca Raton, Fla.)
23	NHL Alumni Awards Gala – Honorees: Mario Lemieux,	23-25	NCAA Regionals
	Wendy McCreary (Toronto, Ont.)		_
NOVEMB	ER	APRIL	
1	Hockey Fights Cancer Awareness Month	5-7	NCAA Frozen Four (Xcel Energy Center, Saint Paul, Minn.)
10-11	2017 SAP NHL Global Series™: Colorado Avalanche &	7	Last day of regular season
	Ottawa Senators (Ericsson Globe, Stockholm, Sweden)	Week of 9th	3 3
10	Hockey Hall of Fame Game: Boston Bruins at Toronto	11 19-29	Stanley Cup Playoffs begin
	Maple Leafs	17-27	IIHF Under-18 World Championship (Chelyabinsk/ Magnitogorsk, Russia)
13	Hockey Hall of Fame Induction Ceremony (Toronto, Ont.):	TBA	2018 NHL Draft Lottery
	Inductees: Dave Andreychuk, Danielle Goyette, Paul	IDA	2010 MIL Draft Lottery
	Kariya, Mark Recchi, Teemu Selanne (Player category);	MAV	
	Clare Drake, Jeremy Jacobs (Builder category); Cam	MAY	HILE World Observation ship (Osmanla man/Hamilan Damanla)
	Cole, Dave Strader (Media honorees).	4-20	IIHF World Championship (Copenhagen/Herning, Denmark)
17	NHL General Managers' Meeting (Le Windsor Hotel,	17-27	CHL Memorial Cup (Brandt Centre, Regina, Sask.)
27	Montreal, Que.)	27-June 2	2018 NHL Scouting Combine (Buffalo, N.Y.)
24	2017 Discover NHL Thanksgiving Showdown™: Pittsburgh Penguins at Boston Bruins	HINE	
26	NHL Founders Day (1917)	JUNE	
20	NITE I VUITUEIS Day (1717)	13	Last possible day for 2018 Stanley Cup Final
DECEMB	ED.	22-23	2018 NHL Draft™ (American Airlines Center, Dallas, Tex.)
DECEMB		TBA	2018 NHL Awards
1	Signing deadline for Group 2 free agents (5 p.m. ET)		
13	U.S. Hockey Hall of Fame Induction (Inductees: Kevin	JULY	
	Collins, Jack Parker, Ben Smith, Ron Wilson, Scott Young)	1	Free agency begins (12 p.m. ET)
	and Celebration of Lester Patrick (Recipients: TBA)	5	Deadline for player-elected salary arbitration notification
16	(Boston, Mass.) 2017 Scotiabank NHL 100 Classic™: Montreal Canadiens		(5 p.m. ET)
10	at Ottawa Senators (Lansdowne Park, Ottawa, Ont.)	6	Deadline for club-elected salary arbitration notification (5
19	100th Anniversary of League's first games played	00.4	p.m. ET)
19-27	Holiday roster freeze in effect: For all players on an NHL	20-Aug. 4	Salary arbitration hearings held
., _,	active roster, injured reserve, or with non-roster and injured		
	non-roster status as of midnight (local time) Dec. 19, a	AUGUST	
	roster freeze shall apply through midnight (local time) Dec.	6	Deadline for salary arbitration decisions to be rendered
	27 with respect to waivers, trades and leans, subject to the		

27, with respect to waivers, trades and loans, subject to the

Holiday break (no scheduled practices - dressing rooms

IIHF World Junior Championship (Orchard Park/Buffalo, NY)

exceptions provided for in CBA Article 16.5 (d).

24-26

26-Jan. 5

closed)



BlueJackets.com









